2023



BSE Limited

Member User Manual for Cyber Incident Reporting (CIR)



System Requirement:

1. Microsoft Excel (version 2007 and above)


Procedure for reporting the Cyber Incident Reporting on BEFS:

There are two types of Cyber Incident reporting

- **A) Quarterly Incident Reporting:** Designated Officer shall submit the Quarterly report within 15 days after the end of the respective quarter through BEFS.
- **B)** Immediate Incident Reporting: All Cyber-attacks, threats, cyber-incidents and breaches experienced by member should be reported by Designated Officer within 6 hours of receipt of such Information through BEFS.

A) Quarterly Incident Reporting:

Open BEFS portal through URL given below and login through member credential.
 URL: https://befs.bseindia.com/Login.aspx

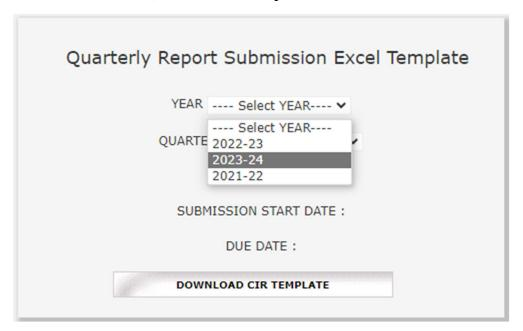


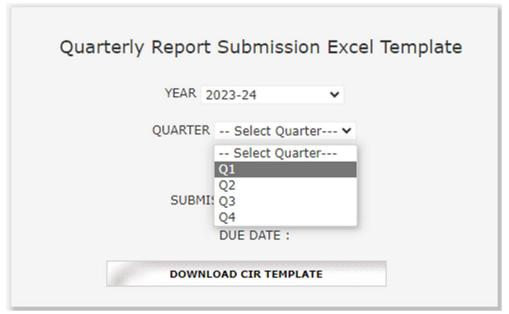
- 2. For Downloading CIR form and filing information by Member
 - i. Select Cyber Incident report > Quarterly Incident Reporting





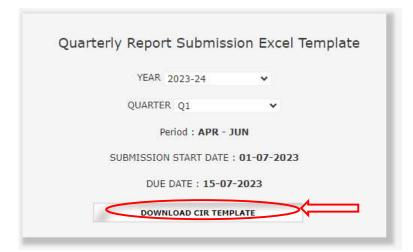
ii. To download CIR form, select *Year* and *Quarter*.



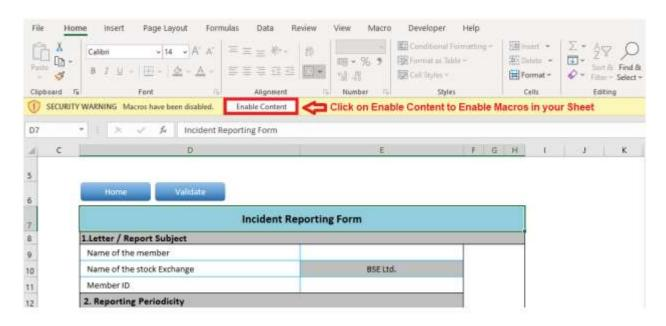


iii. Now click on **Download CIR Template** to download CIR template.





iv. Once the template is downloaded open it and enable macros



3. Details to be filled in the template in case of *No* Cyber- Attack or in case Cyber Attack Observed.

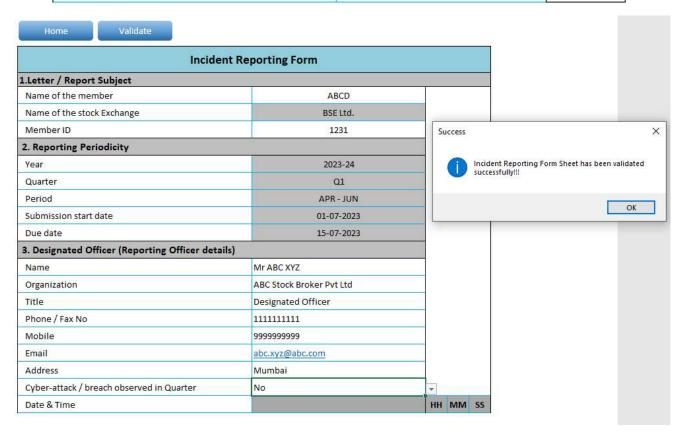
In case of No Cyber-Attack/ breach observed in Quarter select **No** from the drop down in the field "Cyber -attack/breach observed in quarter" and fill other details related to designated officer. After filling all details click on "Validate "button.



Home

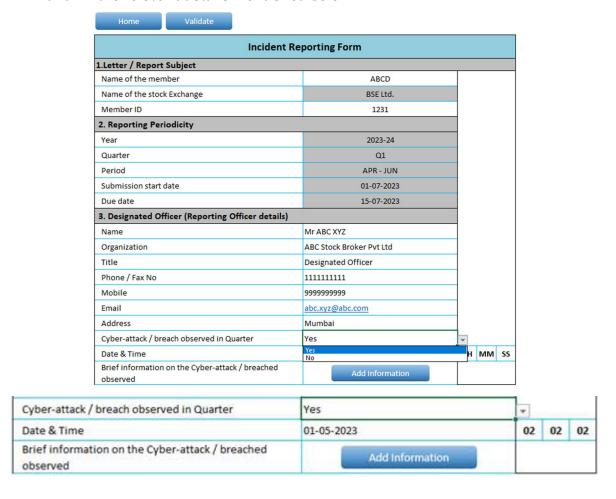
Validate

Incident F	Reporting Form				
1.Letter / Report Subject					
Name of the member	ABCD				
Name of the stock Exchange	BSE Ltd.				
Member ID	1231				
2. Reporting Periodicity					
Year	2023-24				
Quarter	Q1				
Period	APR - JUN				
Submission start date	01-07-2023				
Due date					
3. Designated Officer (Reporting Officer details)					
Name	Mr ABC XYZ				
Organization	ABC Stock Broker Pvt Ltd				
Title	Designated Officer				
Phone / Fax No	1111111111				
Mobile	e 999999999				
Email	abc.xyz@abc.com				
Address	Mumbai				
Cyber-attack / breach observed in Quarter		~			
Date & Time	Yes No	н	ММ	SS	
Brief information on the Cyber-attack / breached observed	Add Information				

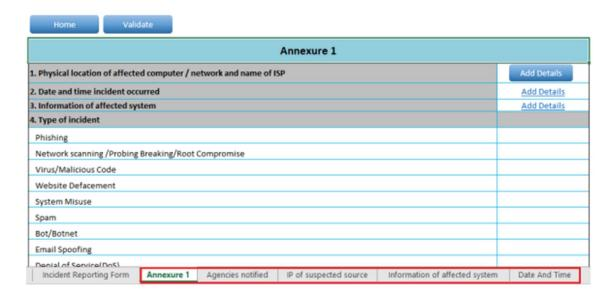




- 4. Details to be filled in the template in case of *Yes* Cyber- Attack or in case Cyber Attack Observed.
 - i. In case of Cyber-Attack/ breach observed in Quarter select Yes from the drop down and fill the relevant details mentioned below.



ii. Fill in all the details required in all the sheet.





iii. Wherever there is an add details button you have to click and enter the details in message box and click on Save.




iv. You can add and delete records.



v. After filling the data, Click on *Home* Button and then Click on *Validate* All the Sheet.


Once all the sheets are validated successfully save the file.





5. Uploading CIR form

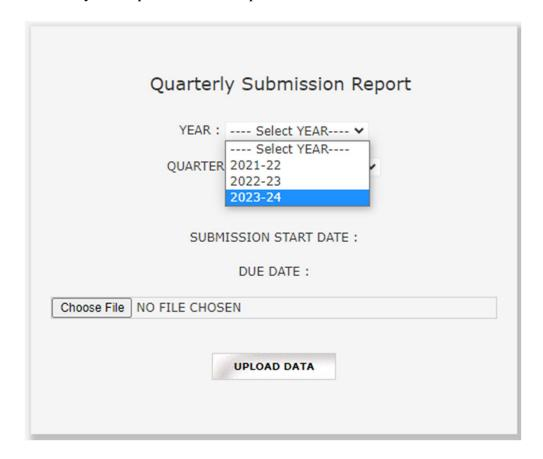
i. Login Into BEFS portal and select *Cyber Incident report > Quarterly incident Report.*



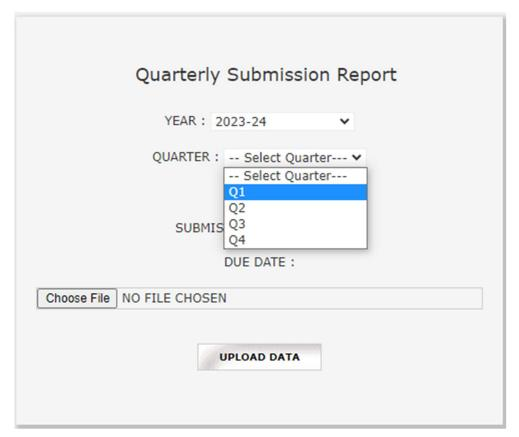
ii. Click on *CIR* tab.



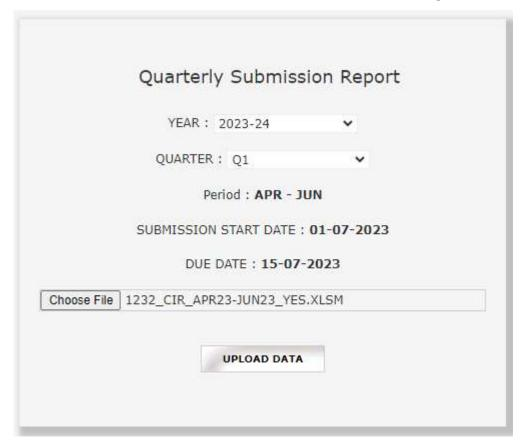
iii. Select the year & quarter from drop down.



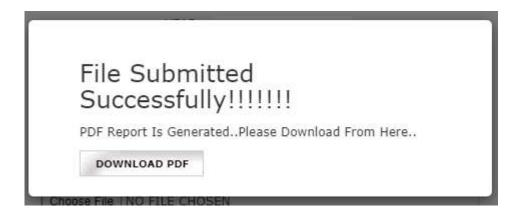




iv. Now select the excel file from *Choose File* button and click on *Upload Data* button.







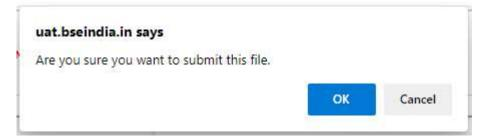
v. Once the Excel template gets uploaded it gets converted into Pdf file. Download the PDF and save the file. The saved PDF file should be *Digitally Signed* by designated officer.



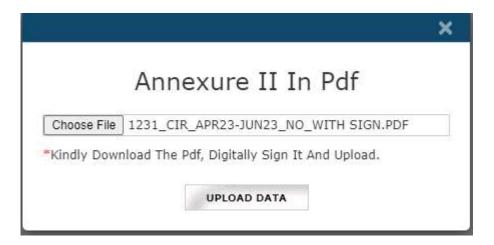
vi. Once your document is ready click on the submit option as mentioned below:



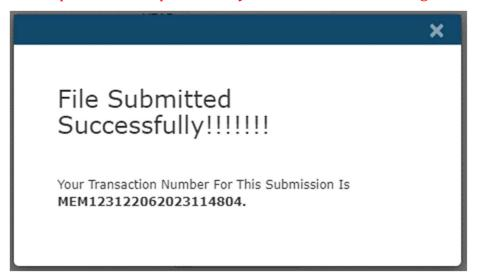
vii. Once you click on submit, one pop-up box will be opened. Kindly browse your digitally signed pdf and upload it.







viii. Once the digitally signed pdf file is uploaded you will receive the pop-up message as mentioned below and system generated acknowledgement email will be sent to Compliance Officer and e mail id of designated officer filled in XBRL sheet. Please note that submission process is complete when you receive the acknowledgement email.



Acknowledgement Of Quarterly incident reporting of Cyber-attack (Clearing No. - 1231).





Dear Stock Broker (Member Name - ABCD)(Clearing No. - 1231)

This is confirmation mail. You have successfully submitted the Quarterly incident reporting of Cyber-attack for the quarter 01-04-2023 to 30-06-2023 through BEFS, on Date 22/06/2023 11:48:06.

Your Transaction Number for this submission is MEM123122062023114804.




Quarterly Report Submission History

Member Id	Year	Quarter	Uploaded Date	File Name	BEFS Status	BEFS Rejection Reason	XBRL Utility	XBRL Utility Converted Into Pdf File	Cyber Incident Report Scanned, Signed & Stamped	Submit Cyber Incident Report Scanned, Signed & Stamped
1231	2023- 24	Q1	22-06-2023 11:26:06	1231_CIR_APR23- JUN23_22062023112605.Xism			Download	<u>Download</u>	<u>View</u>	Submitted

B) Immediate Incident Reporting

- 1. Downloading and Filing the Immediate Incident Report
 - i. Open BEFS portal on Browser and take login through member credentials.



ii. To upload Immediate Incident Report, select *Cyber Incident report > ImmediateIncident Reporting.*

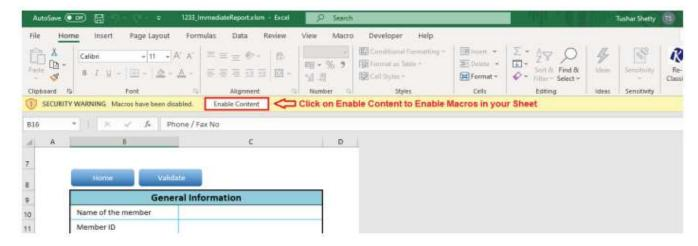


iii. Kindly download the Immediate Incident Reporting Template below



iv. Once the template is downloaded open it and enable macros



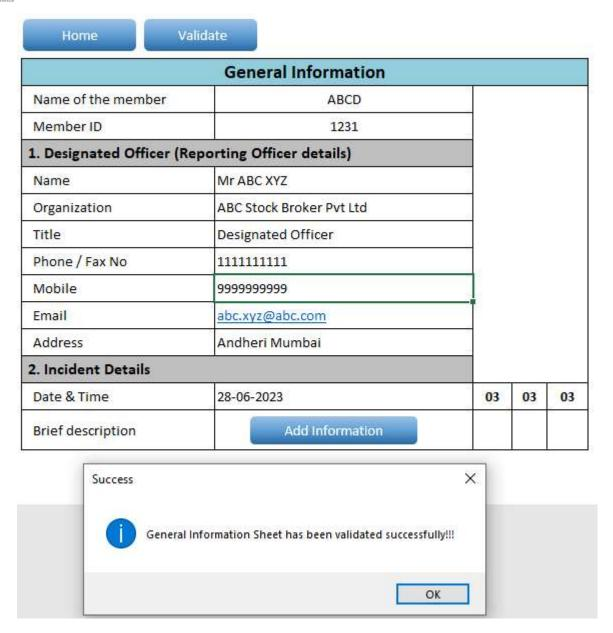


v. Now fill the required data given in template.



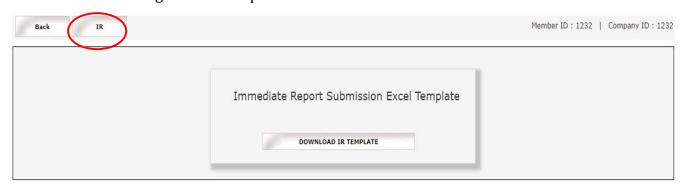
vi. After filling the data, Click on *Home* Button and then Click on *Validate All the Sheet*. Once all the sheets are validated successfully save the file.





2. Uploading Immediate Incident Report

i. Take Login into BEFS portal and click on *IR* tab.

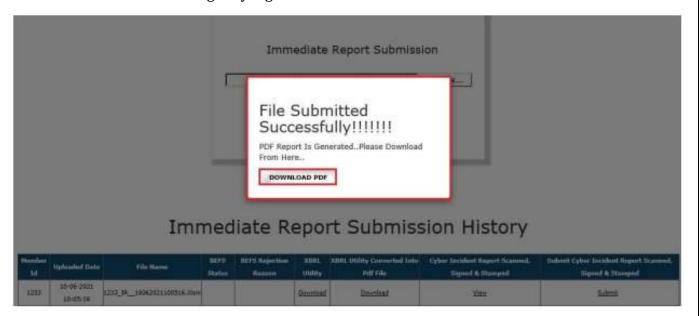


ii. Click on *IR* and select the excel file from browse button and click on *Upload data* button.





iii. Once the Excel template gets uploaded it gets converted into Pdf file. Download the PDF and Digitally Sign it.

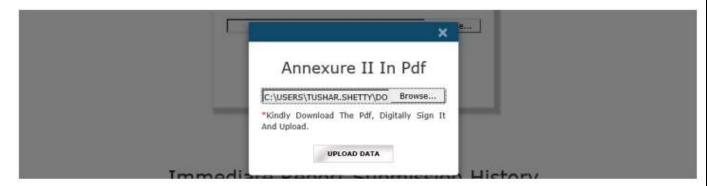


iv. Once your document is ready click on the submit option as mentioned below:

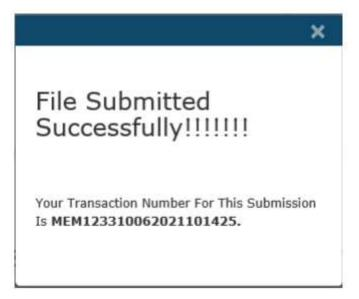
Immediate Report Submission History Member Id Uploaded Date File Name BEFS Status Reason Utility Research Signed & Stamped S

v. Once you click on submit one pop-up box will be opened. Kindly browse your digitally signed pdf and upload it.





vi. Once the digitally signed pdf file is uploaded you will receive the pop-up message as mentioned below and system generated email will be sent to Compliance Officer and Designated Director.



Acknowledgement Of Immediate incident reporting ...



Dear Stock Broker (Member Name - ABC Ltd)(Clearing No. - 1233)

This is confirmation mail. You have successfully submitted the Immediate incident reporting of Cyber-attack through BEFS, on Date 10/06/2021 22:14:28.

Your Transaction Number for this submission is MEM123310062021101425.

End of Document