







CIN: L24231GJ1988PLC011652

#### February 13, 2025

To,

**BSE Limited** 

Listing Compliance & Legal Regulatory Phiroze Jeejeebhoy Towers, Dalal Street, Mumbai - 400 001

Stock Code: 543233

Dear Sir/Madam,

To,

National Stock Exchange of India Limited

Listing & Compliance

Exchange Plaza, Bandra-Kurla Complex,

Bandra East, Mumbai 400 051

**Stock Symbol: CHEMCON** 

#### **Sub: Investor Presentation**

Pursuant to Regulation 30 of the Securities and Exchange Board of India (Listing obligations and Disclosure Requirements), Regulations, 2015, please find enclose herewith the "Investor Presentation" for February 2025.

The aforementioned presentation is also being uploaded on the Company's website at <a href="https://www.cscpl.com">www.cscpl.com</a>.

We request you to take the above on your records.

Thanking you,
Yours faithfully,
For Chemcon Speciality Chemicals Limited

Shahilkumar Kapatel
Company Secretary & Compliance Officer

Membership No.: A52211

Corporate Office: 9th Floor, Onyx Business Center, Akshar Chowk, Old Padra Road, Vadodara - 390 020. INDIA Tel.: +91 265 2981195/

2983754, Email: info@cscpl.com

Regd. Office : Block No. 355, Manjusar - Kunpad Road, Village: Manjusar, Taluka: Savli, Dist.: Vadodara - 391 775. INDIA

Tel.: +91 2667 264104



















**Chemcon Speciality Chemicals Limited Investor Presentation – February 2025** 

### Safe Harbor



This presentation and the accompanying slides (the "Presentation"), which have been prepared by **Chemcon Speciality Chemicals Limited (the "Company")**, have been prepared solely for information purposes and do not constitute any offer, recommendation or invitation to purchase or subscribe for any securities, and shall not form the basis or be relied on in connection with any contract or binding commitment whatsoever. No offering of securities of the Company will be made except by means of a statutory offering document containing detailed information about the Company.

This Presentation has been prepared by the Company based on information and data which the Company considers reliable, but the Company makes no representation or warranty, express or implied, whatsoever, and no reliance shall be placed on, the truth, accuracy, completeness, fairness and reasonableness of the contents of this Presentation. This Presentation may not be all inclusive and may not contain all of the information that you may consider material. Any liability in respect of the contents of, or any omission from, this Presentation is expressly excluded.

This presentation contains certain forward looking statements concerning the Company's future business prospects and business profitability, which are subject to a number of risks and uncertainties and the actual results could materially differ from those in such forward looking statements. The risks and uncertainties relating to these statements include, but are not limited to, risks and uncertainties regarding fluctuations in earnings, our ability to manage growth, competition (both domestic and international), economic growth in India and abroad, ability to attract and retain highly skilled professionals, time and cost over runs on contracts, our ability to manage our international operations, government policies and actions regulations, interest and other fiscal costs generally prevailing in the economy. The Company does not undertake to make any announcement in case any of these forward looking statements become materially incorrect in future or update any forward looking statements made from time to time by or on behalf of the Company.

# Q3 & 9M FY25 Performance Highlights



### Q3 & 9M FY25 Performance Highlights



"Despite global challenges and subdued demand, we recorded a total revenue of Rs. 54.4 crores, marking a 3% year-on-year growth. Our key organic chemicals, including HMDC, CMIC, and Bromobenzene, were impacted by lower realizations and weak demand from pharmaceutical and agrochemical clients. Meanwhile, our inorganic chemicals division experienced volatility due to fluctuating crude oil prices amid ongoing global uncertainties. Our other newly introduced organic chemicals products have received multiple enquiries and are still in approval stage. These approvals are anticipated in the coming quarters and will cater to the import substitution market in India.

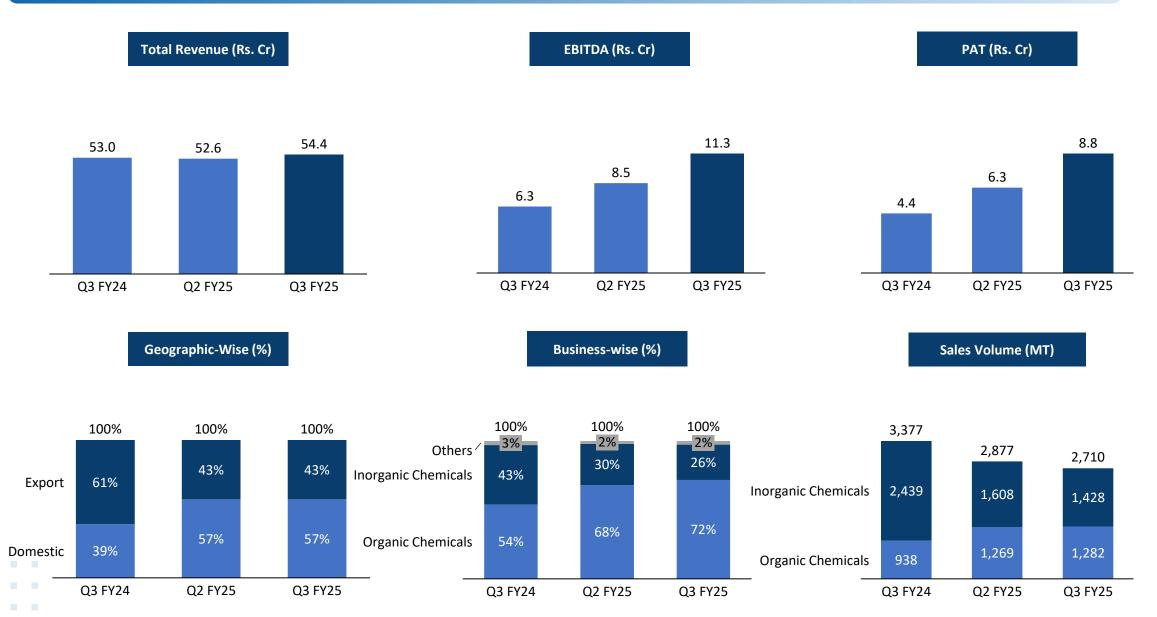
We are also in the process of expanding our product portfolio as part of our strategy to mitigate risks and diversify. Significant investments have been made in these new products, which will be manufactured at our upcoming P10 and P11 facilities. These additions will enable us to better serve our clients and enhance our product offerings in next financial year."

Mr. Kamal Aggarwal,

Chairman & Managing Director

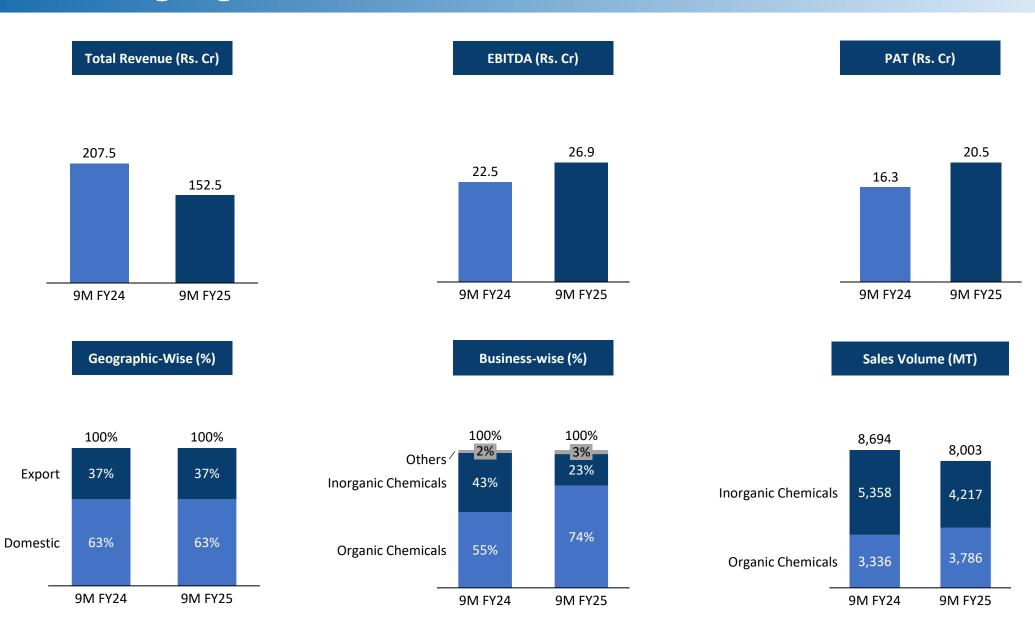
### Financial Highlights





### Financial Highlights





### **Profit & Loss Statement**



Particulars (Rs. Crs)	Q3 FY25	Q3 FY24	Y-o-Y	Q2 FY25	Y-o-Y	9M FY25	9M FY24	Y-o-Y
Revenue from Operations	54.4	53.0	3%	52.6	3%	152.5	207.5	-26%
Cost of Goods Sold	28.8	34.3		31.6		86.5	147.6	
Employee Cost	4.9	4.2		4.7		14.4	13.2	
Other Expenses	9.4	8.2		7.7		24.7	24.2	
EBITDA	11.3	6.3	78%	8.5	33%	26.9	22.5	20%
EBITDA Margin	20.8%	12.0%		16.2%		17.6%	10.8%	
Other Income	4.0	3.3		3.5		11.3	9.8	
Depreciation	2.7	2.6		2.5		7.8	7.8	
EBIT	12.6	7.1	77%	9.5	33%	30.4	24.5	24%
Finance Cost	0.7	1.0		0.9		2.7	2.4	
Profit before Tax	11.9	6.1	95%	8.5	39%	27.7	22.1	26%
Tax	3.0	1.6		2.2		7.2	5.8	
PAT	8.8	4.4	98%	6.3	39%	20.5	16.3	26%
PAT Margin %	16.2%	8.4%		12.0%		13.4%	7.9%	
Basic EPS	2.40	1.21		1.73		5.60	4.45	

# **Company Overview**



### **Company Snapshot**



Incorporated in 1988

Manufacturer of Speciality Chemicals



Business Verticals: Organic Chemicals and Inorganic Chemicals

Manufacturing Facilities near Manjusar, Vadodara, Gujarat

9 Operational Plants, 6 Owned Warehouses















**Only Manufacturer of HMDS in India** 



**3rd Largest** Manufacturer of HMDS Worldwide



**Largest** Manufacturer of CMIC worldwide



Only Manufacturer of Zinc Bromide in India



**Largest** Manufacturer of Calcium Bromide in India

### **Evolution**



#### **FY89**

» Company was incorporated as Gujarat Quinone Private Limited

#### FY95-98

- » First sale of few chemical products
- Pyridine Hydrobromide
- Para Nitro Benzyl Bromide
- Methyl Iodide
- GA-1

#### FY01-03

- » Commenced HMDS Business in 2001
- Discontinued few products due to lower demand

#### **FY05**

- » First export shipment of HMDS
- » Amalgamation of Chemcon Engineers Private Limited with Gujarat Quinone Private Limited; name changed to "Chemcon Speciality Chemicals Private Limited"

#### FY14-16

- » First sale of CMIC
- » First sale of Calcium Bromide (Solution)
- » First sale of Zinc Bromide (Solution)

#### **FY17**

- » First sale of Calcium Bromide (Powder)
- » First sale of Sodium Bromide (Solution)











#### **FY18**

- » Increase in annual installed production capacity for
- CMIC from 600 to 1,200 MTPA;
- Oilwell Completion Chemicals from 7,200 to 14,400 MTPA

#### **FY19**

» Increase in annual installed production capacity for CMIC from 1,200 MTPA to 1,800 MTPA

#### **FY20**

» Increase in HMDS Capacity by commissioning of plant P7

#### **FY21**

» Plant P2 commissioned with a capacity to manufacture ancillary product of HMDS

#### FY22-24


- » Increase in CMIC & TMCS Capacity by commissioning of plant
- Increase in bromobenzene capacity by commissioning plant P-9

#### FY25

Added new product,2 Bromo with a capacity of 600 MTPA

### Global Market Presence







## **Key Countries**

- » United States of
- » Japan

America

» United Arab

» Italy

- **Emirates**
- » South Korea
- » Russia
- » Germany
- » Spain
- » People's Republic of » Thailand
  - China

» Malaysia

Over Two Decades of

Manufacturing

**Experience in Chemicals** •

**Exports** 



**Well Equipped to Seize Upcoming Opportunities** 

### Key Long-Term Relationships



**Organic Chemicals** 

**Inorganic Chemicals** 

















Shree Radha CC Gran Limited
Overseas Liability Company

Longstanding Clients



**Strong Base** 



New Product Development



New Customer Reach

Top 5 customers contribute ~40%

Top 10 customers contribute ~55%

Few customers age more than 2 decades with us

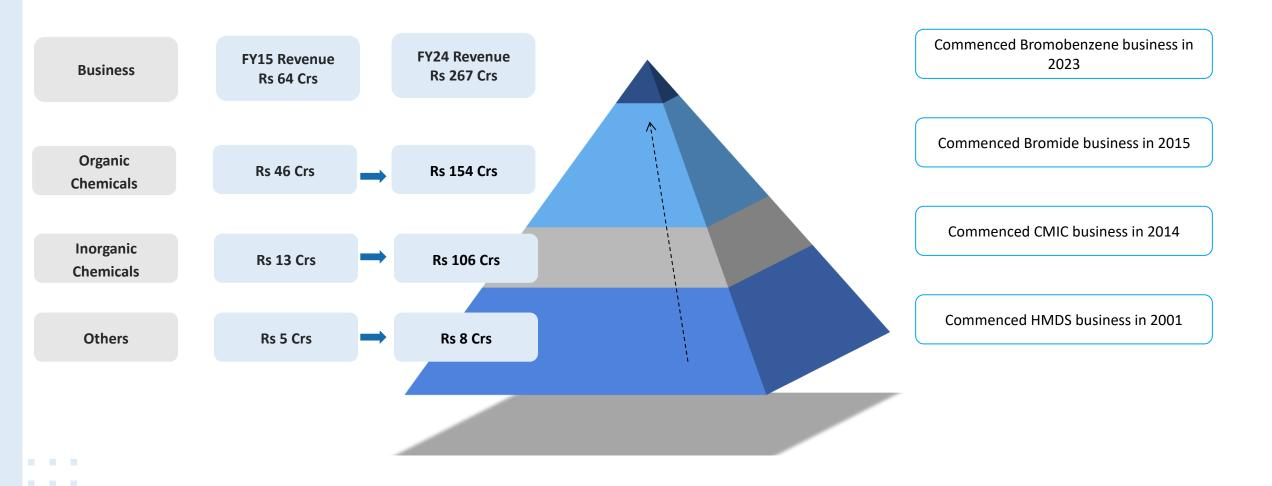
Major customers have been with us for more than 5 years

Well equipped to retain market presence

Leading to increase in new product base and reach out to new customers

### Moving up the Value Chain





### **Key Certifications**



**Key Certificates** 







R&D

#### In-house laboratory to test

- » Raw materials procured
- » New Products & Innovation
- » Final products testing at the various stages of the manufacturing process
- » Well equipped with new instruments & machinery



#### **Environment**

#### **Complying All Environment Laws**

- » The Environment (Protection) Act, 1986
- » Water Prevention and Control of Pollution Act
- » Air Prevention and Control of Pollution Act, 1981
- » We are a zero-discharge company



## Product Overview



### **Product Portfolio**



#### **Organic Chemicals**

#### **HMDS**

- HMDS, an organosilicon compound, is a reagent and a precursor to bases that are popular in organic synthesis and organometallic chemistry
- HMDS is widely used in the pharmaceutical industry as a silylating agent in the process of manufacture of pharmaceutical drugs of the Penicillin group

#### **CMIC**

- CMIC is an antiviral drug intermediate product, which is a key intermediate for anti-AIDS and anti-hepatitis B drug Tenofovir
- The downstream product of CMIC, Tenofovir is a nucleotide antiviral drug developed by Gilead Corporation of the United States.

#### Bromobenzene

Bromobenzene, is a clear, colourless or pale-yellow liquid. It is manufactured through bromination of benzene in presence of iron and has form of heavy, mobile, colorless liquid having a pungent odor.

#### **Inorganic Chemicals**

#### **Bromides**

- **Oilwell Completion Chemicals** are used to complete the well and is normally a salty solution made up of chlorides or bromides
- Company manufacture a range of inorganic bromides, namely: Calcium Bromide (solution and powder), Zinc Bromide (solution) & Sodium Bromide (solution and powder)

**End User** Industry

**Key Products** 

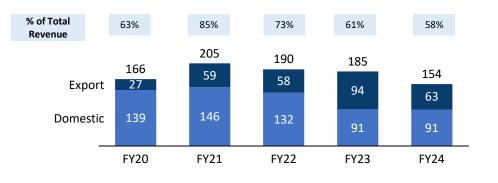
Pharmaceuticals & Others

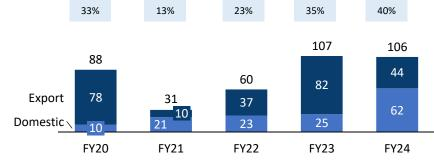
**Pharmaceuticals** 

**Agrochemicals** 

#### Oil Drilling & Fluids

#### **Business Performance** (Rs in cr)





### Manufacturing Facilities



Sr No	Product categories	Key Products	Installed Capacity (MTPA)
1		HMDS, CMIC, Bromobenzene, 2 Bromo and other ancillary products	11,400
2	Organic Chemicals	Proposed P-10 unit	H1FY26e
3		Proposed P-11 unit	H1FY26e
4	Inorganic Chemicals	Range of Inorganic Bromides	15,000

Located at Manjusar near Vadodara, Gujarat

9 Operational Plants

2 Proposed Expansion Plant under process

In-House R&D Laboratory

**6 Owned Warehouses** 

### Located at Manjusar near Vadodara, Gujarat





### **Growth Drivers**



#### **Capacity Expansion**

We plan to add additional manufacturing capacity P10 unit and P11 unit. These additional capacity will manufacture organic chemicals

#### **Exploring New Applications**

» Plan to expand the new products to have diversified product portfolio with diversified client base

#### **Import Substitution**

» Aims to capitalize on the potential growth of Organic Chemicals in India and to substitute imports

#### **Cost Efficiencies**

» Ongoing improvement in cost-efficiencies in the production process through Process re-engineering for efficient raw material consumption and through economies of scale

### Way Forward



**Moderate Growth in** 

**Organic Chemicals** 



**Healthy Growth in** 

**Inorganic Chemicals** 



**Exploring Opportunities in** 

**New Products** 



**Leading to Long Term Sustainable Growth** 

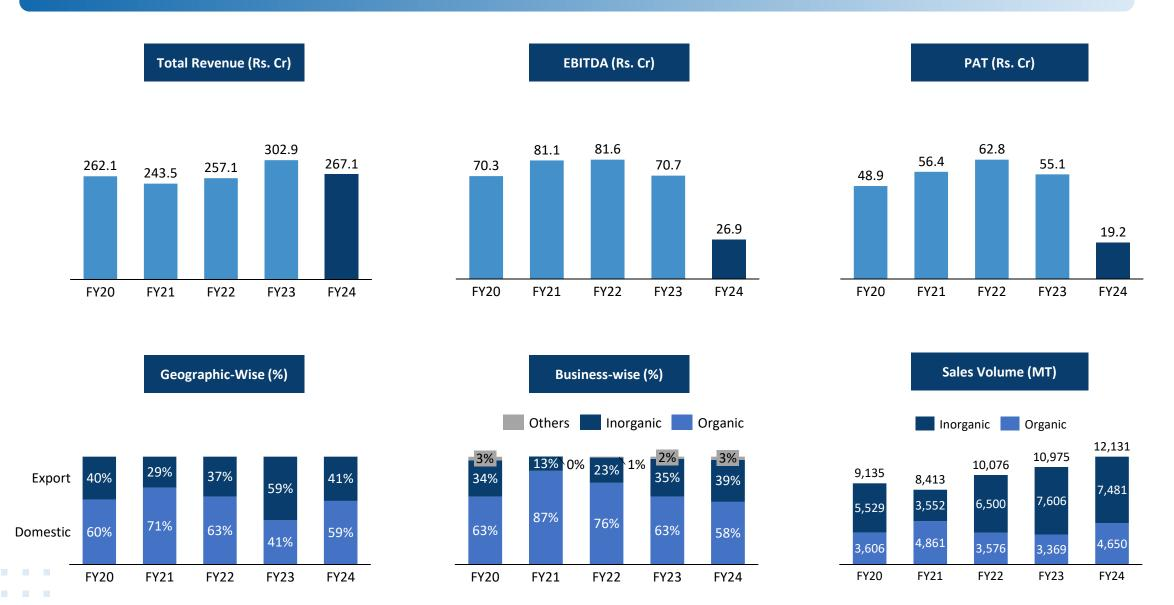
**New Products, New Clients, New Applications, New Opportunities** 

# Financial Highlights



### **Financial Trends**





### Balance Sheet



ASSETS (Rs. Crs)	Mar-24	Mar-23	
Non-Current Assets			
a) Property, Plant And Equipment	146.5	141.4	
b) Capital Work in Progress	42.4	13.6	
c) Right Of Use Asset	0.0	0.0	
d) Intangible Assets	0.0	0.0	
e) Other Financial Assets	0.9	84.0	
f) Other Non-Current Assets	2.3	3.0	
Sub-Total - Non-Current Assets	192.1	242.0	
Current Assets			
a) Inventories	61.6	79.0	
b) Financial Assets			
i)Trade Receivables	81.9	67.6	
ii) Cash And Cash Equivalents	7.1	44.4	
iii) Bank Balances	163.5	86.4	
iv) Other Financial Assets	9.6	4.3	
c) Other Current Assets	21.8	24.4	
d) Current tax assets	7.7	5.1	
Sub-Total - Current Assets	353.2	311.4	
Total - Assets	545.2	553.4	

EQUITY AND LIABILITIES	Mar-24	Mar-23
EQUITY AND LIABILITIES		
Equity		
a) Equity Share Capital	36.6	36.6
b) Other Equity	439.8	420.7
Total Equity	476.4	457.4
Liabilities		
Non-Current Liabilities		
a) Financial Liabilities		
i) Borrowings	0.4	0.7
ii) Lease Liabilities	0.0	0.0
iii) Other financial liabilities	0.0	0.8
b) Non current Provisions	0.3	0.1
c) Deferred Tax Liabilities (Net)	4.4	3.1
Sub-Total - Non-Current Liabilities	5.1	4.7
Current Liabilities		
a) Financial Liabilities		
i) Borrowing	42.3	63.2
ii) Trade Payables	12.1	21.4
iii) Other Financial Liabilities	5.5	4.1
iv) Lease Liabilities	0.0	0.0
b) Other Current Liabilities	3.6	2.4
c) Short Term Provisions	0.2	0.0
d) Current tax Liabilities	0.0	0.0
Sub-Total - Current Liabilities	63.7	91.3
Total - Equity And Liabilities	545.2	553.4

### **Thank You**





#### **Chemcon Speciality Chemicals Ltd.**

CIN - L24231GJ1988PLC011652

Mr. Rajesh Gandhi - CFO

Email – <u>rajesh@cscpl.com</u>

www.cscpl.com

### $SGA^{\underline{\tt Strategic\ Growth\ Advisors}}$

#### Strategic Growth Advisors Pvt. Ltd.

CIN - U74140MH2010PTC204285

Mr. Shrikant Sangani / Ms. Shaily Patwa

Email - <a href="mailto:shrikant.sangani@sgapl.net/">shrikant.sangani@sgapl.net/</a> <a href="mailto:shrikant.sangani@sgapl.net/">shrikant.sangani@sgapl.net/</a> <a href="mailto:shrikant.sangani@sgapl.net/">shrikant.sangani@sgapl.net/</a>

+91 9619595686 /+91 9819494608

www.sgapl.net

