

Talk: +91 161 5039999 Fax: +91 161 5038800 Visit: tridentindia.com

TRIDENT/CS/2025 January 29, 2025

National Stock Exchange of India Limited

Exchange Plaza, Plot No. C/1, G Block Bandra Kurla Complex, Bandra (E), Mumbai – 400 051

Scrip Code: TRIDENT

BSE Limited

Phiroze Jeejeebhoy Towers Dalal Street, Mumbai - 400 001 Scrip Code: 521064

Sub: Earnings' Presentation

Dear Sir/ Madam,

In compliance of SEBI (Listing Obligations and Disclosure Requirements) Regulations, 2015, please find attached herewith copy of Earnings' Presentation with respect to the performance of the Company for the quarter and nine months ended on December 31, 2024.

The same is also available on the website of the Company i.e. www.tridentindia.com

Thanking you

Yours faithfully For **Trident Limited**

[Sushil Sharma] **Company Secretary Membership No- F6535**

Encl: As above

Disclaimer :- The details of the authorised signatories are uploaded on the official website of the Company. You may authenticate the authority of the signatory before relying upon the contents of this communication by visiting https://www.tridentindia.com/authority-matrix/ or may write to us on corp@tridentindia.com.

29/01/2025 TL/2025/056895

Trident Limited, Regd. Office: Trident Group, Sanghera, Barnala-148101

CIN L99999PB1990PLC010307

corp@tridentindia.com



SAFE HARBOUR



This presentation has been prepared by Trident Limited (the "Company") for general information purposes only, without regard to any specific objectives, suitability, financial situations and needs of any particular person and does not constitute any recommendation or form part of any offer or invitation, directly or indirectly, in any manner, or inducement to sell or issue, or any solicitation of any offer to purchase or subscribe for, any securities of the Company, nor shall it or any part of it or the fact of its distribution form the basis of, or be relied on in connection with, any contract or commitment therefor. This presentation does not solicit any action based on the material contained herein. Nothing in this presentation is intended by the Company to be construed as legal, accounting or tax advice.

This presentation has been prepared by the Company based upon information available in the public domain. This presentation has not been approved and will not or may not be reviewed or approved by any statutory or regulatory authority in India or by any Stock Exchange in India. This presentation may include statements which may constitute forward-looking statements. The actual results could differ materially from those projected in any such forward-looking statements because of various factors. The Company assumes no responsibility to publicly amend, modify or revise any forward-looking statements, on the basis of any subsequent developments, information or events, or otherwise.

This presentation contains certain forward-looking statements relating to the business, financial performance, strategy and results of the Company and/ or the industry in which it operates. Forward-looking statements are statements concerning future circumstances and results, and any other statements that are not historical facts, sometimes identified by the words including, without limitation "believes", "expects", "predicts", "intends", "projects", "plans", "estimates", "aims", "foresees", "anticipates", "targets", and similar expressions. The forward-looking statements, including those cited from third party sources, contained in this presentation are based on numerous assumptions and are uncertain and subject to risks. A multitude of factors including, but not limited to, changes in demand, competition and technology, can cause actual events, performance or results to differ significantly from any anticipated development. Neither the Company nor its affiliates or advisors or representatives nor any of its or their parent or subsidiary undertakings or any such person's officers or employees guarantees that the assumptions underlying such forward-looking statements are free from errors not dose either accept any responsibility for the future accuracy of the forward-looking statements contained in this presentation or the actual occurrence of the forecasted developments. Forward-looking statements speak only as of the date of this presentation and are not guarantees of future performance. As a result, the Company expressly disclaims any obligation or undertaking to release any update or revisions to any forward-looking statements in this presentation as a result of any change in expectations or any change in events, conditions, assumptions or circumstances on which these forward-looking statements are based. Given these uncertainties and other factors, viewers of this presentation are cautioned not to place undue reliance on these forward-looking statements.

The information contained in these materials has not been independently verified. None of the Company, its directors, promoter or affiliates, nor any of its or their respective employees, advisers or representatives or any other person accepts any responsibility or liability whatsoever, whether arising in tort, contract or otherwise, for any errors, omissions or inaccuracies in such information or opinions or for any loss, cost or damage suffered or incurred howsoever arising, directly or indirectly, from any use of this presentation or its contents or otherwise in connection with this presentation, and makes no representation or warranty, express or implied, for the contents of this presentation including its accuracy, fairness, completeness or verification or for any other statement made or purported to be made by any of them, or on behalf of them, and nothing in this presentation or at this presentation shall be relied upon as a promise or representation in this respect, whether as to the past or the future. Past performance is not a guide for future performance. The information contained in this presentation is current, and if not stated otherwise, made as of the date of this presentation. The Company undertakes no obligation to update or revise any information in this presentation as a result of new information, future events or otherwise. Any person/ party intending to provide finance/ invest in the shares/ businesses of the Company shall do so after seeking their own professional advice and after carrying out their own due diligence procedure to ensure that they are making an informed decision.

This presentation is not a prospectus, a statement in lieu of a prospectus, an offering circular, an advertisement or an offer document under the Companies Act, 2013, as amended, the Securities and Exchange Board of India (Issue of Capital and Disclosure Requirements) Regulations, 2009, as amended, or any other applicable law in India.

This presentation is strictly confidential and may not be copied or disseminated, in whole or in part, and in any manner or for any purpose. No person is authorized to give any information or to make any representation not contained in or inconsistent with this presentation and if given or made, such information or representation must not be relied upon as having been authorized by any person. Failure to comply with this restriction may constitute a violation of the applicable securities laws. Neither this document nor any part or copy of it may be distributed, directly or indirectly, in the United States. The distribution of this document in certain jurisdictions may be restricted by law and persons in to whose possession this presentation comes should inform themselves about and observe any such restrictions. By reviewing this presentation, you agree to be bound by the foregoing limitations. You further represent and agree that you are located outside the USA, and you are permitted under the laws of your jurisdiction to receive this presentation.

This presentation is not an offer to sell or a solicitation of any offer to buy the securities of the Company in the United States or in any other jurisdiction where such offer or sale would be unlawful. Securities may not be offered, sold, resold, pledged, delivered, distributed or transferred, directly or indirectly, in to or within the United States absent registration under the Securities Act, except pursuant to an exemption from, or in a transaction not subject to, the registration requirements of the Securities Act and in compliance with any applicable securities laws of any state or other jurisdiction of the United States. The Company's securities have not been and will not be registered under the United States Securities Act of 1933, as amended.



OUR VISION

Inspired by **challenge**, we will add **value** to life, and together **prosper** globally.

OUR VALUES

To provide customer satisfaction, through teamwork, based on honesty & integrity, for continuous growth & development.








- 01 COMPANY OVERVIEW
- 02 INDUSTRY OVERVIEW
- COMMITTED TO ESG & WOMEN EMPOWERMENT
- 04 QUARTERLY & OPERATIONAL OVERVIEW
- SUMMARY OF FINANCIAL STATEMENTS





COMPANY OVERVIEW

YARN | BED & BATH LINEN | PAPER | CHEMICALS | ENERGY



TRIDENT'S JOURNEY @ A GLANCE





Leading Integrated Home Textile

Manufacturers With 30+ Year Track Record

В

World's Largest Wheat Straw-based Paper Manufacturer in North India for Branded

Copier segment



World-Class Infrastructure & Technology

D

Globally Best-in-Class Business Partners



Featured in TIME Magazine



TRIDENT'S TRANSFORMATION JOURNEY





- Inception: Started as a yarn manufacturer in 1990 with just 17k spindles
- Forayed into Terry Towel in 1998-99



Transition & **Diversification Phase**

- Entered Paper, Chemical & **Energy segment**
- Enhanced capacity expansion in Yarn and Terry towel



2010-

2020

Going Forward

Digital Trident - Completing Industry 4.0 Journey

- E-Sourcing
- Real Time Performance Monitoring
- Ai-enabled Projects
- Digitalization of Products
- Virtual Showrooms
- Secured 4 Additional **Patents**

Making Trident a **National Brand**

- E-commerce Website
- Retail Outlets
- Social Media Presence
- Diversified Products

2020-

2025





Value Addition & Consolidation Phase

- Horizontal diversification into segments such as Bed Linen
- Strengthened presence in E-commerce and domestic market
- Secured 10 patents



COMPETITIVE ADVANTAGE



Favorable Government Policies

- Focus on 'Make in India'
- Export enhancement
- Scheme of setup of Mega Textile Parks

Cotton quality and availability

- Largest producer of cotton
- Surplus available for export

Qualified and skilled manpower

- Large, young and talented workforce
- Competitive though increasing cost of labor

Competitive cost of production

- Competitive labor, power and raw material cost
- Access to advanced technology under textile upgradation fund

INDIA GEOGRAPHY OF CHOICE FOR HOME TEXTILES

Textiles: A dominant industry

- Employs 45 million people across the value chain
- Strong government support to industry

Backward Integration with yarn

- Lower variance in profitability
- Hedge against raw material price fluctuations
- Maintenance of high-quality standards
- Traceability of origin
- Consistent delivery of products

Global friendly environment

- Stable democracy and comfort with global languages
- Evolving practices in line with MNCs

KEY EVENTS





HEIMTEXTIL

Trident Group showcased an elegant range of its latest eco-smart collections at its Booth at Hiemtextil 2025 held from 14th-17th January at Messe Frankfurt, Germany.



NISTI-IIT

The Trident Group team presented innovative case studies showcasing our innovation and environmental stewardship in the textile industry at NISTI-IIT Delhi Conference on Sustainability in Textiles and Clothing.

AWARDS & RECOGNITION

































OWNED BRAND ACROSS THE SPECTRUM



Our International Home Textile Brands

Committed to holistic approach of adding value, our product portfolio comprises of an extensive range of in-house brand making us a one-stop solution for home textile.















PROSPERING GLOBALLY WITH OUR CLIENTELE



Our products are loved across the world and our lasting partnerships have been nurtured over the decades through our international offices in US, UK, Gulf and India.





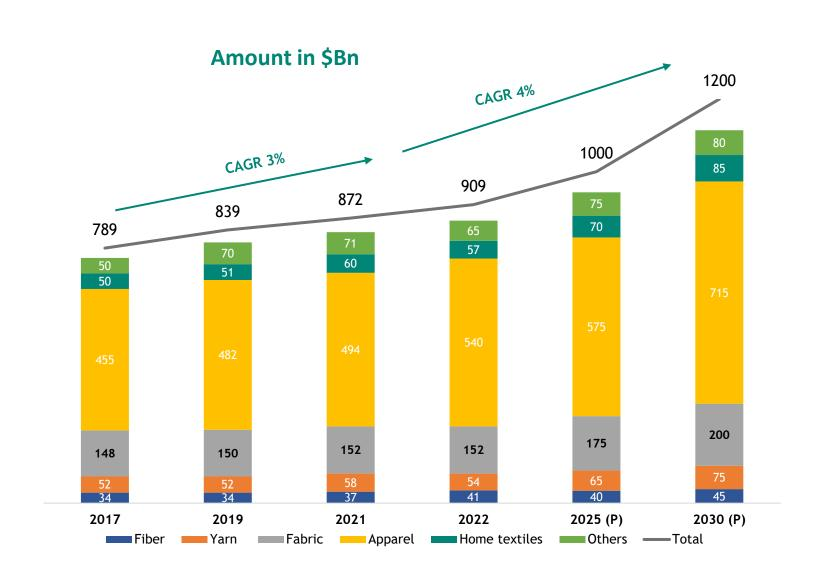
GLOBAL MARKET- OVERVIEW



In 2022, the global textile and apparel trade was US\$ 909 bn. having grown at approx. 3% CAGR since 2017.

It is expected to reach US\$ 1.2 trillion by 2030 growing at a CAGR of 4%.

Data Source: UN Comtrade and Wazir Analysis



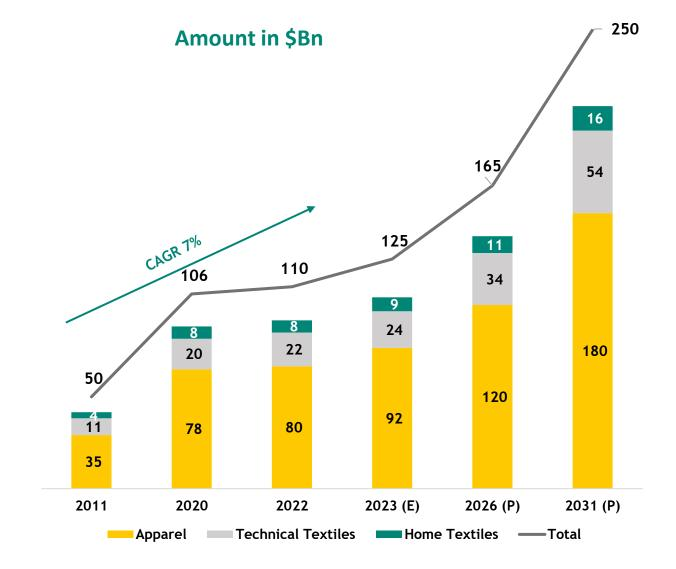
INDIA'S DOMESTIC INDUSTRY OVERVIEW





India's domestic textile & apparel has grown from US\$ 50 bn in 2010-11 to US\$ 110 bn in 2022, registering a growth of 7% CAGR.

The market is further expected to grow at 10% CAGR from 2021-22 to reach US\$ 250 bn. by 2030-31.



Data Source: Wazir Analysis

HOME TEXTILE MARKET SIZE



Home Textile Market
Market Size in USD Billion
CAGR 5.54%

The Home Textile Market size is estimated at USD 134.13 billion in 2024, and is expected to reach USD 175.64 billion by 2029, growing at a CAGR of 5.54% during the forecast period (2024-2029).

Indian Home Textile Market
Market Size in USD Billion
CAGR 9.84%

The India Home Textile Market size is estimated at USD 9.60 billion in 2024, and is expected to reach USD 15.36 billion by 2029, growing at a CAGR of 9.84% during the forecast period (2024-2029).



Source: Mordor Intelligence

USD 15.36 B

USD 9.60 B

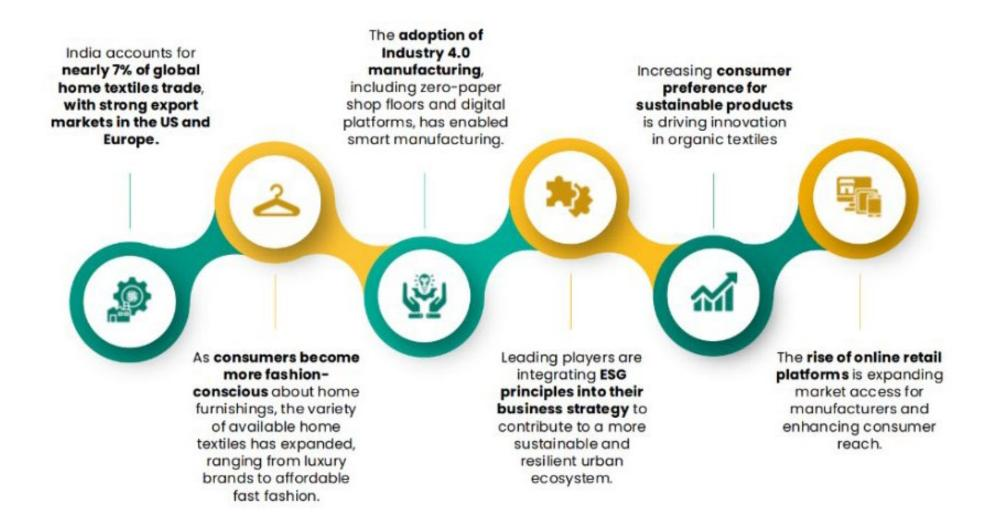
2024

2029

Source: Mordor Intelligence

INDUSTRY LANDSCAPE | INDIA HOME TEXTILE MARKET





TRENDS AND CONVERSATIONS | INDIA HOME TEXTILE MARKET



India's home textiles industry to see 6-8 pc growth this fiscal -

Resilient demand from the US and expansion in the domestic market (Source - <u>Crisil report</u>)





Sustainability standards to shape future of global trade Textile exports to remain strong amid global shifts - FTA negotiations with UK and EU will offer additional growth opportunities



PLI Scheme - The Production Linked Incentive scheme for textiles aims to boost production and export

Э́

'Make in India, for the World' – Industry Player's Core Focus





markets



Companies are leveraging AI for trend forecasting and creating bespoke designs for global Circular Economy -Emphasis on

Emphasis on recycling and upcycling of textile waste is gaining traction







Trident Limited scored 56 out of 100 in the S&P Global Corporate Sustainability Assessment



Installation of **16.4MWp Rooftop Solar** in Nov. This addition to existing solar capacity of 40.9 MWp, **solar power in Budhni increased to 15%**





CSR: As part of our unwavering commitment to enhancing healthcare access, **four ambulance services** have been launched in Punjab and MP with a combined investment of **INR 1.22 Cr**.



Converted **1212.07 MT of Parali (post-harvest Agri residue) to bioenergy** in our boilers (Oct-Dec 24), preventing stubble burning and subsequent release of harmful pollutants in the air



Share of **Renewable Energy** in overall energy mix stands at **44%** and **Biomass Consumption in Fuel mix stands at 41.3%**, as of Dec 2024

EFFICIENT CORPORATE GOVERNANCE



National Award For Excellence In Corporate Governance

Times Stood Among The Top 25 Indian Corporates Adopting Good Corporate Governance

3 Times National Recognition For Good Corporate Governance

India Rating

AA (Stable
Outlook): NonConvertible
Debentures

CARE

AA (Stable
Outlook): LT
Borrowings
A1+: ST Borrowings

CRISIL

AA (Stable
Outlook): LT
Borrowings
A1+: ST Borrowings

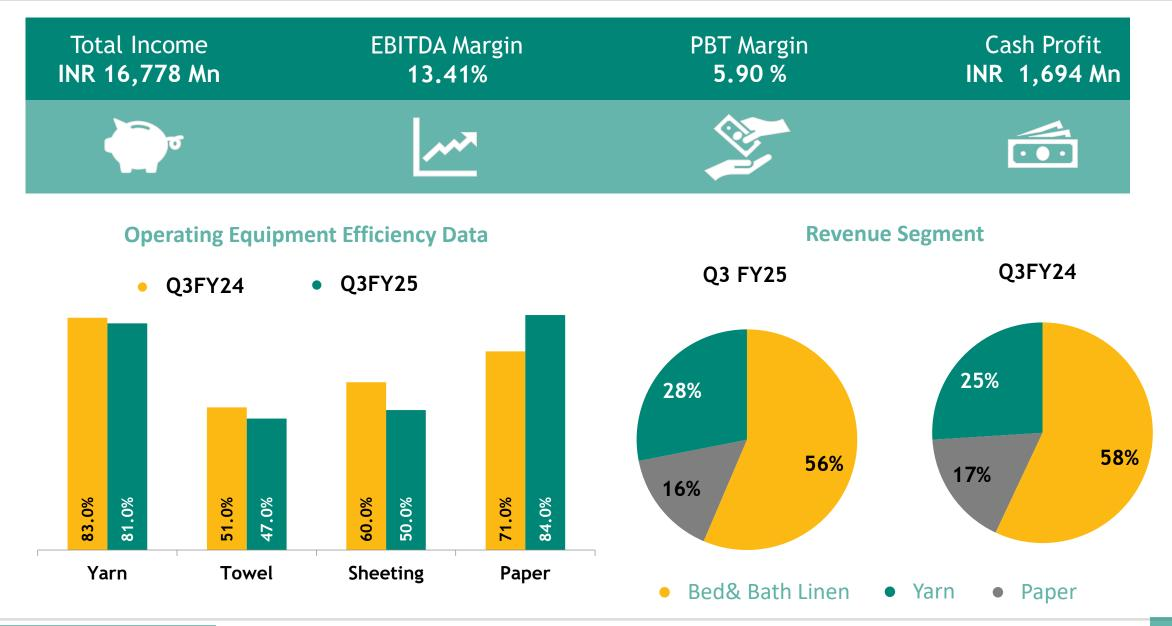
D&B

5A1: Business Rating



FINANCIAL SNAPSHOT Q3 FY25





QUARTERLY HIGHLIGHTS (P&L)



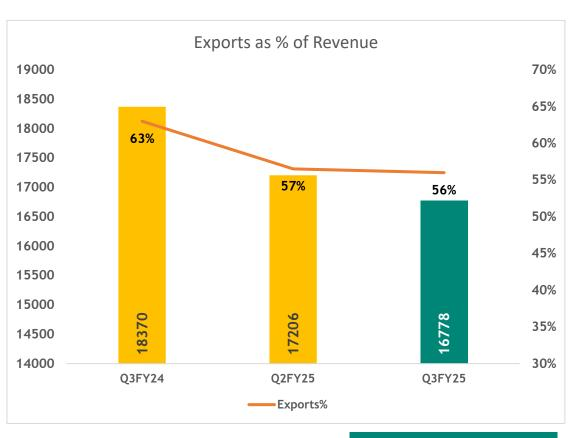
Figures in INR Million

Particulars	Q3FY25	Q2FY25	QoQ Change	Q3FY24	YoY Change
Total Income	16,778	17,205	-2.5%	18,370	-8.7%
EBITDA	2,250	2,361	-4.7%	2,732	-17.7%
Depreciation	915	908	0.8%	893	2.5%
Finance Cost	345	462	-25.3%	400	-13.8%
PBT	990	991	-0.1%	1,439	-31.2%
Net Profit	779	835	-6.7%	1,074	-27.5%
Cash Profit	1,694	1,742	-2.8%	1,967	-13.9%
EPS (Rs.)	0.15	0.17	-11.8%	0.21	-28.6%

QUARTERLY MARGINS (P&L)





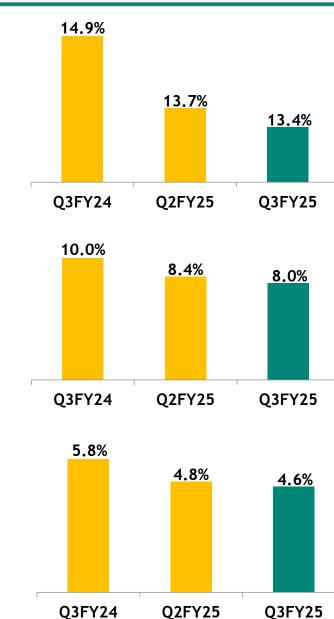




EBITDA MARGIN

EBIT MARGIN

PAT MARGIN



BUSINESS KEY RATIOS



Particulars	Q3FY25	Q2FY25
Current Ratio (with Current maturity of LT Debt)	1.80	1.74
Current Ratio (without Current maturity of LT Debt)	1.94	1.91
TOL/TNW	0.59	0.59
Debt Equity Ratio	0.34	0.37
Interest Coverage Ratio	3.87	3.15

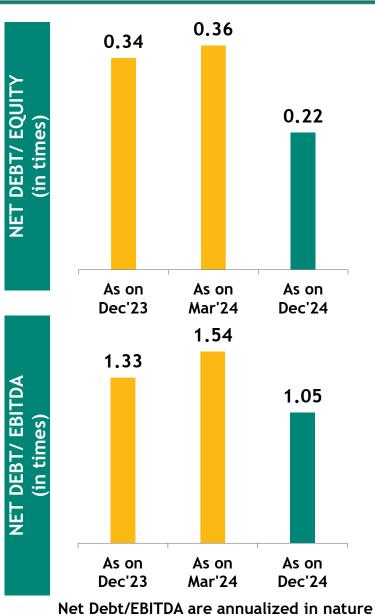
26

QUARTERLY HIGHLIGHTS (B/S)



Particulars	As on Dec-23	As on Mar-24	As on Dec-24	
Net Worth	42,484	43,091	43,670	
Short Term Loans	6,238	8,018	3,474	
Long Term Loans	12,820	12,590	11,008	
Gross Debt	19,057	20,608	14,482	
Cash & Cash Equivalents	4,493	5,270	5,029	
Net Debt	14,564	15,338	9,453	
Total Assets	74,029	75,223	69,378	

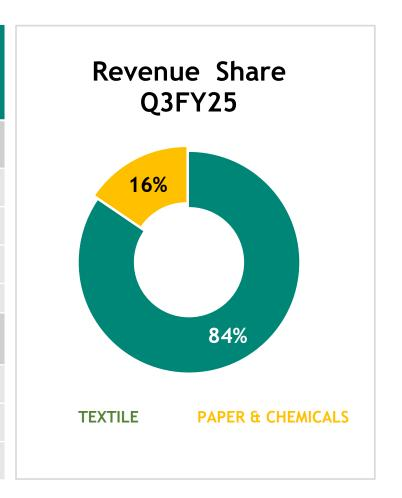
Figures in INR Millions



SEGMENT HIGHLIGHTS (P&L)



Particulars	Q3FY25	Q3 FY24	Y-o-Y	Q2FY25	Q-o-Q
			Change		Change
Textile					
Revenue	14,049	15,143	-7.23%	14,757	-4.80%
EBIT	1,012	1,405	-27.96%	1,366	-25.89%
EBIT Margin	7.21%	9.28%	(207bps)	9.26%	(205bps)
Paper & Chemical					
Revenue	2,577	3,089	-16.57%	2,334	10.41%
EBIT	541	741	-26.99%	665	-18.65%
EBIT Margin	20.99%	24.00%	(301bps)	28.50%	(751bps)



Figures in INR Million



HISTORICAL P&L STATEMENT



Particulars	FY20	FY21	FY22	FY23	FY24	9MFY25
Total Income	47,240	45,353	69,415	62,913	67,903	51,476
EBITDA	8,653	8,270	15,100	9,418	9,949	6,996
Depreciation	3,333	3,365	3326	3,102	3,602	2,729
EBIT	5,320	4,905	11,774	6,316	6,347	4,267
Finance cost	1,108	720	857	773	1,545	1,270
Profit before tax	4,212	4,451	10,917	5,543	5,163	2,996
Tax	794	994	2,767	1,324	1,267	646
Profit after tax	3,418	3,457	8,150	4,219	3,896	2,350
EPS (Actuals)	0.67	0.68	1.63	0.84	0.78	0.47
Cash Profit	6,751	6,822	11,224	7,321	7,498	5,079

Figures in INR Million

Recent performance and growth

- ✓ Total Revenue for the 9MFY25 stood at INR 51,476 Mn against INR 50,907 Mn for the 9MFY24.
- ✓ EBITDA Margin stood at 13.6 % in 9MFY25.
- ✓ PBT stood at 5.8% in 9MFY25.
- ✓ EPS stood at 0.47 for 9MFY25.

Margin improvement initiatives

- ✓ Developing new differentiated and innovative products leveraging consumer sentiments and behavior to earn premium.
- ✓ Catering to luxury, fashion accents, & sports segments.
- ✓ Increasing capacity utilization of plants through digitization of processes and adopting lean practices.

HISTORICAL BALANCE SHEET

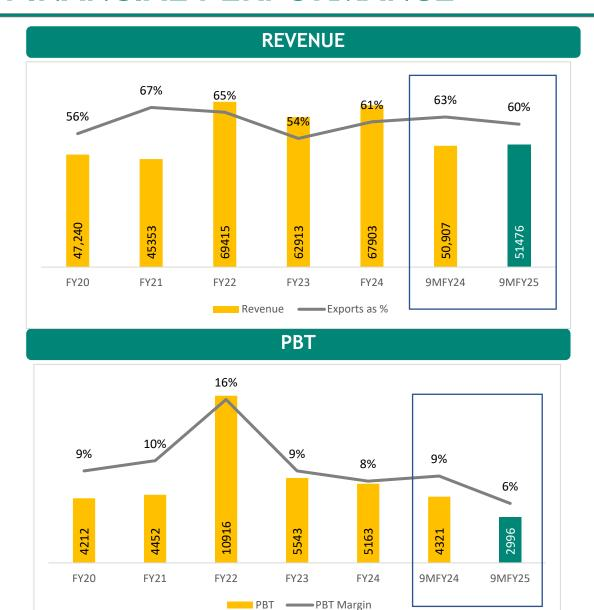


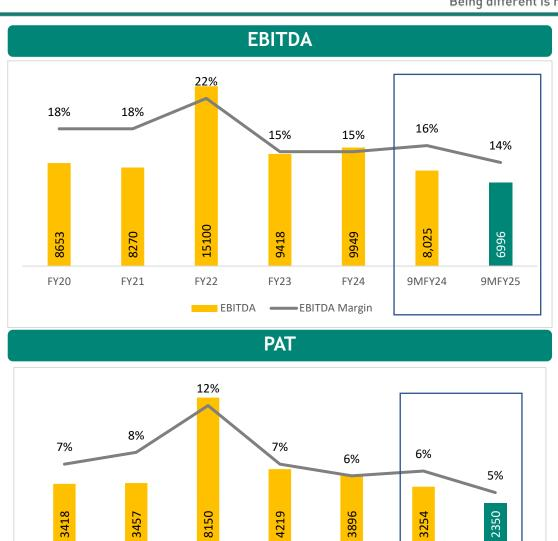
Particulars	As on March 31, 2020	As on March 31, 2021	As on March 31, 2022	As on March 31, 2023	As on March 31, 2024	As on December 31, 2024
CAPITAL AND LIABILITIES						
Capital	5,096	5,096	5,096	5,096	5,096	5,096
Reserves and surplus	24,573	28,070	32,876	36,162	37,995	38,574
Borrowings	19,518	15,355	15,706	13,741	20,608	14,482
Deferred tax liabilities	3,367	3,208	3,039	3,003	3,098	2,867
Other liabilities and provisions	4,630	5,813	7,590	9,130	8,426	8,359
TOTAL	57,184	57,542	64,307	67,132	75,223	69,378
ASSETS						
Cash and cash equivalents	3,183	984	2,520	1,134	222	111
Balances with bank	190	139	214	2,383	5,048	4,918
Inventory	9,120	10,083	12,904	10,343	13,831	11,155
Trade receivables	2,785	4,545	5,285	2,720	4,137	3,417
Property, plant & equipment	35,734	36,979	36,202	39,638	44,617	43,426
Other assets	6,172	4,812	7,182	10,914	7,368	6,351
TOTAL	57,184	57,542	64,307	67,132	75,223	69,378

Figures in INR Million

FINANCIAL PERFORMANCE







FY23

PAT ——PAT Margin

FY24

9MFY24

9MFY25

Figures in INR Millions

FY21

FY22

FY20

RATIOS SUMMARY



Туре	Parameters	FY20	FY21	FY22	FY23	FY24	9MFY25
	Net Debt/Equity	0.54	0.42	0.34	0.25	0.36	0.22
Solvency Ratios	Net Debt/EBITDA	1.87	1.72	0.86	1.09	1.54	1.05
	Interest Coverage Ratio	7.81	11.49	17.62	12.17	6.44	5.51
Operational Ratios	Current ratio	1.04	0.99	1.25	1.35	1.58	1.80
	Fixed asset turnover	1.3	1.21	1.89	1.44	1.46	1.53
	Inventory days	71	81	68	60	75	59
	Debtor days	22	37	28	16	22	18
Return Ratios	ROE	11.5%	10.4%	21.5%	10.2%	9.2%	7.2%
	ROCE	10.8%	10.1%	21.9%	11.5%	10.4%	10.0%

Net Debt/Equity, Net Debt/EBITDA, ROE, ROCE are annualized

REVENUE SPLIT



TEXTILES

Largest Player in terms of Terry Towel Capacity & One of the largest players in Home Textile Space in India





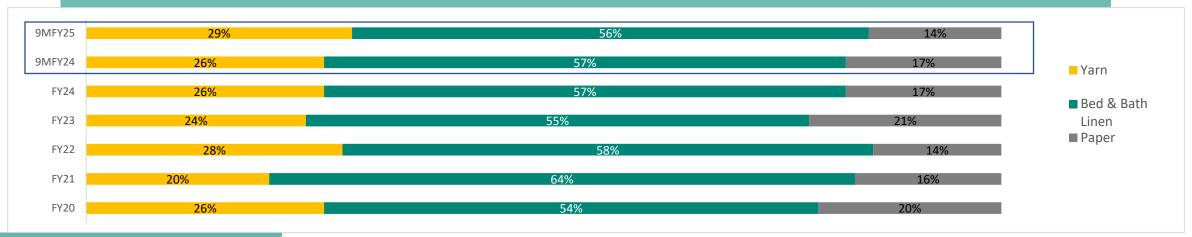


PAPER

Highest Operating Margin among Key Listed Players in India



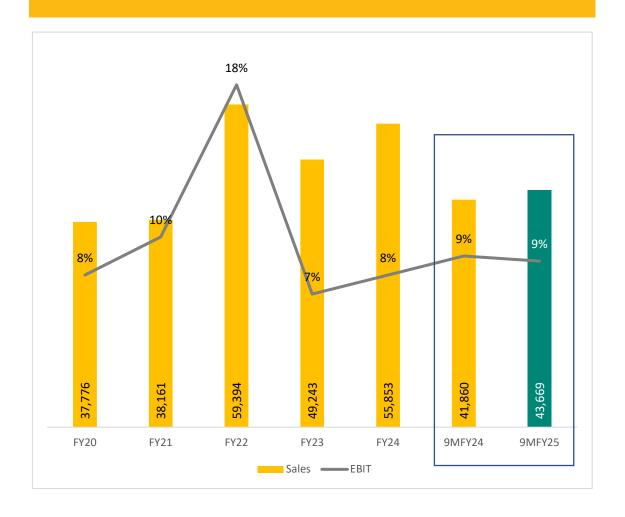
REVENUE SPLIT BETWEEN SEGMENTS



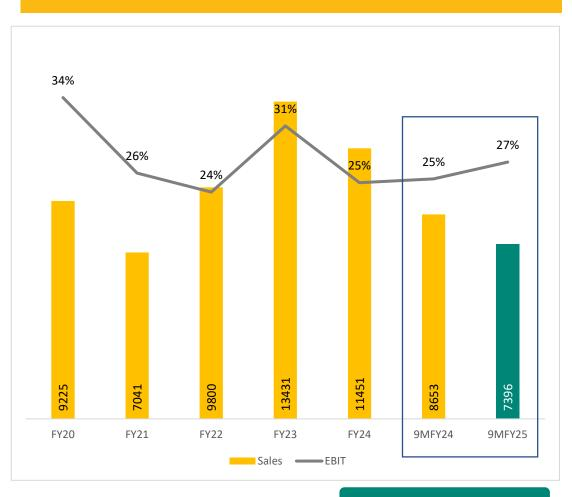
SEGMENTAL PERFORMANCE ANNUAL



TEXTILES



PAPER



Figures in INR Million



THANK YOU

GET IN TOUCH

Investor Relations, Trident Limited

Tel: +91 9878997534

Fax: +91 161 5039 900

Email: jaydipchowdhury@tridentindia.com

Visit us @ www.tridentindia.com









