

DIGICONTENT LIMITED

Registered Office: Hindustan Times House (2nd Floor) 18-20, Kasturba Gandhi Marg, New Delhi 110 001, India T: +9111 66561355

W: www.digicontent.co.in E: investor@digicontent.co.in CIN: L74999DL2017PLC32214

29th August, 2024

BSE Limited
Phiroze Jeejeebhoy Towers,
Dalal Street,
Mumbai - 400 001

National Stock Exchange of India Limited Exchange Plaza, 5th Floor, Plot No. C-1, Block G,

Bandra-Kurla Complex, Bandra (E),

Mumbai - 400 051

Scrip Code: 542685 Trading Symbol: DGCONTENT

Sub: Notice of 7th Annual General Meeting (AGM) of the Company and Annual Report for the Financial Year 2023-24 (FY-24)

Dear Sir/Madam,

This is to inform that the 7th AGM of the Company will be held on Monday, 23rd September, 2024 at 11:00 AM (IST) through Video Conferencing/Other Audio-Visual Means.

In terms of Regulation 34 of SEBI (Listing Obligations and Disclosure Requirements) Regulations, 2015, we are enclosing the following:

- 1. Notice convening the 7th AGM of the Company; and
- 2. Annual Report of the Company for FY-24

The aforesaid documents are also hosted on the website of the Company viz. www.digicontent.co.in and are being dispatched to all eligible Members whose e-mail id is registered with the Company/ Depository Participants/ Registrar & Share Transfer Agent.

We request you to take the above information on record.

Thanking you,

Yours faithfully, For **Digicontent Limited**

(Arjit Gupta)
Company Secretary

Encl.: As above



Registered Office: Hindustan Times House (2nd Floor), 18-20, Kasturba Gandhi Marg, New Delhi - 110 001

Ph.: +91-11-6656 1355; E-mail: investor@digicontent.co.in; website: www.digicontent.co.in

Corporate Office: 5th Floor, Lotus Tower, A Block, Community Centre, New Friends Colony, New Delhi-110025

Ph.: +91-11-6656 1234

NOTICE OF 7TH ANNUAL GENERAL MEETING

NOTICE is hereby given that the Seventh Annual General Meeting (fifth post listing of equity shares) of the Members of **Digicontent Limited** will be held on **Monday**, **September 23, 2024** at **11:00 A.M.** (IST) through Video Conferencing ("VC")/Other Audio-Visual Means ("OAVM"), to transact the following business:

ORDINARY BUSINESS

ITEM NO. 1

Adoption of Audited Financial Statements (Standalone & Consolidated)

To consider and adopt:

- a) the Audited Standalone Financial Statements of the Company for the financial year ended March 31, 2024 together with the Reports of the Board of Directors and Auditors thereon; and
- b) the Audited Consolidated Financial Statements of the Company for the financial year ended March 31, 2024 together with the Report of the Auditors thereon.

ITEM NO. 2

Re-appointment of a Director, retiring by rotation

To re-appoint Mr. Praveen Someshwar (DIN: 01802656) as a Director, who retires by rotation, and being eligible, offers himself for re-appointment.

ITEM NO. 3

Appointment of M/s. S.R. Batliboi & Associates LLP, Chartered Accountants (Firm Registration No. 101049W/E300004) as Statutory Auditor of the Company and to fix their remuneration

To consider and, if thought fit, to pass with or without modification(s), the following resolution as an **Ordinary Resolution**:

"RESOLVED THAT pursuant to the provisions of Sections 139, 142 and other applicable provisions, if any, of the Companies Act, 2013, read with the Companies (Audit and Auditors) Rules, 2014, and on recommendation of Audit Committee and the Board of Directors, M/s. S.R. Batliboi & Associates LLP, Chartered Accountants (Firm Registration No. 101049W/E300004) be and is hereby appointed as Statutory Auditor of the Company w.e.f. August 21, 2024, to fill the casual vacancy arising out of resignation of M/s. B S R and Associates [Firm Registration No. 128901W].

RESOLVED FURTHER THAT pursuant to the provisions of Section 139, 142 and other applicable provisions, if any of the Companies Act, 2013 read with the Companies (Audit and Auditors) Rules, 2014 (including any statutory modification thereof for the time being in force and as may be enacted from time to time), approval of the members of the Company be and is hereby accorded for appointment of M/s. S.R. Batliboi & Associates LLP, Chartered Accountants (Firm Registration No. 101049W/E300004) as Statutory Auditors of the Company to hold office for a term of five years from the conclusion of this Annual General Meeting until the conclusion of Annual General Meeting to be held in the calendar year 2029 at a remuneration to be decided by the Board of Directors (including its Committees thereof), as detailed in explanatory statement annexed hereto

RESOLVED FURTHER THAT for the purpose of giving effect to the foregoing resolution, the Board of Directors (which term shall be deemed to include any Committee of the Board authorised in the said behalf) be and is hereby authorised to do all such acts, deeds and things, as it may in its absolute discretion deem necessary; proper or desirable, and to settle any question, difficulty or doubt that may arise in respect of aforesaid, without being required to seek any further consent or approval of Members of the Company; or otherwise to the end and intent that they shall be deemed to have given their approval thereto expressly by the authority of this resolution."

SPECIAL BUSINESS

ITEM NO. 4

Appointment of Mr. Sandeep Rao (DIN: 08711910) as a Non-Executive Director, liable to retire by rotation

To consider and, if thought fit, to pass with or without modification(s), the following resolution as an **Ordinary Resolution**:

"RESOLVED THAT pursuant to the provisions of Sections 149, 152 and any other applicable provisions, if any, of the Companies Act, 2013 ("the Act") and rules made thereunder and any other applicable regulations, if any, of Securities and Exchange Board of India (Listing Obligations and Disclosure Requirements) Regulations, 2015 (in each case including any statutory modification(s) or amendment(s) thereto or re-enactment(s) thereof for the time being in force) and on the recommendation of the Nomination & Remuneration Committee and the Board of Directors, Mr. Sandeep Rao (DIN: 08711910) be and is hereby appointed as Non-Executive Director of the Company, liable to retire by rotation w. e. f. September 23, 2024.

RESOLVED FURTHER THAT for the purpose of giving effect to the foregoing resolution, the Board of Directors (which term shall be deemed to include any Committee of the Board authorised in the said behalf) be and is hereby authorised to do all such acts, deeds and things, as it may in its absolute discretion deem necessary; proper or desirable, and to settle any question, difficulty or doubt that may arise in respect of aforesaid, without being required to seek any further consent or approval of Members of the Company; or otherwise to the end and intent that they shall be deemed to have given their approval thereto expressly by the authority of this resolution."

Approval of material Related Party Transactions between HT Digital Streams Limited (wholly-owned subsidiary Company) and HT Media Limited (fellow subsidiary company) for the Financial Year 2024-25, 2025-26, 2026-27 and 2027-28

To consider and, if thought fit, to pass with or without modification(s), the following resolution as an **Ordinary Resolution**:

"RESOLVED THAT pursuant to the provisions of Regulation 23 of Securities and Exchange Board of India (Listing Obligations and Disclosure Requirements) Regulations, 2015 ("SEBI Listing Regulations"), and other applicable provisions, if any, [including any statutory modification(s) or amendment(s) thereto or re-enactment(s) thereof, for the time being in force], Policy on Materiality of and dealing with Related party transactions and on the basis of approval and recommendation of Audit Committee and Board of Directors of the Company, the approval of Members of the Company be and is hereby accorded to the following material related party transactions entered/to be entered into by HT Digital Streams Limited ('HTDS'), wholly-owned subsidiary company with HT Media Limited ('HTML'), fellow subsidiary company, related parties within the meaning of Section 2(76) of the Companies Act, 2013 and Regulation 2(1)(zb) of the SEBI Listing Regulations, as applicable, during the financial years 2024-25, 2025-26, 2026-27 and 2027-28 upto an aggregate value of Rs. 167.40 Crore, Rs. 184.10 Crore, Rs. 202.83 and Rs. 211.04 Crore (excluding applicable taxes / levies), respectively, on such terms & conditions, as detailed in the explanatory statement to this Resolution and as may be mutually agreed between HTDS and HTML, provided that the said arrangements shall be carried out on arm's length basis and in the ordinary course of business of the Company:

Sharing of External Revenue:

a. Agreement for Sharing of revenue/combos

Cost/revenue Items:

- b. Services rendered/ Products sold
 - Agreement for Sale/purchase of Goods/ Products/ Services
 - Agreement for Cost plus Arrangement
- c. Agreement for Reimbursement / Recovery of expenses incurred with respect to goods/services/ product/spares

Capital Items:

- d. Others
 - Agreement for Sale/ Purchase of assets
 - Asset Lease Arrangement

RESOLVED FURTHER THAT for the purpose of giving effect to the foregoing resolution, the Board of Directors (which term shall be deemed to include any Committee of the Board authorised in the said behalf) be and is hereby authorised to do all such acts, deeds and things, as it may in its absolute discretion deem necessary; proper or desirable, and to settle any question, difficulty or doubt that may arise in respect of aforesaid, without being required to seek any further consent or approval of Members of the Company; or otherwise to the end and intent that they shall be deemed to have given their approval thereto expressly by the authority of this resolution."

ITEM NO. 6

Approval of material Related Party Transactions between HT Digital Streams Limited (wholly-owned subsidiary Company) and Hindustan Media Ventures Limited (fellow subsidiary company) for the Financial Year 2024-25, 2025-26, 2026-27 and 2027-28

To consider and, if thought fit, to pass with or without modification(s), the following resolution as an **Ordinary Resolution**:

"RESOLVED THAT pursuant to the provisions of Regulation 23 of the Securities and Exchange Board of India (Listing Obligations and Disclosure Requirements) Regulations, 2015 ("SEBI Listing Regulations"), and other applicable provisions, if any, [including any statutory modification(s) or amendment(s) thereto or re-enactment(s) thereof, for the time being in force], Policy on Materiality of and dealing with Related party transactions and on the basis of approval and recommendation of Audit Committee and Board of Directors of the Company, the approval of Members of the Company be and is hereby accorded to the following material related party transactions entered/to be entered into by HT Digital Streams Limited ('HTDS'), wholly-owned subsidiary company with Hindustan Media Ventures Limited ('HMVL'), fellow subsidiary company, related parties within the meaning of Section 2(76) of the Companies Act, 2013 and Regulation 2(1)(zb) of the SEBI Listing Regulations, as applicable, during the financial years 2024-25, 2025-26, 2026-27 and 2027-28 upto an aggregate value of Rs. 115.60 Crore, Rs. 126.97 Crore, Rs. 139.87 and Rs. 154.11 Crore (excluding applicable taxes / levies), respectively, on such terms & conditions, as detailed in the explanatory statement to this Resolution and as may be mutually agreed between HTDS and HMVL, provided that the said arrangements shall be carried out on arm's length basis and in the ordinary course of business of the Company:

Sharing of External Revenue:

a. Agreement for Sharing of revenue/combos

Cost/revenue Items:

- b. Services rendered/ Products sold
 - Agreement for Sale/purchase of Goods/ Products/ Services
 - Agreement for Cost plus Arrangement
- c. Agreement for Reimbursement / Recovery of expenses incurred with respect to goods/services/ product/spares

Other Items:

- d. Others
 - Agreement for Sale/ Purchase of assets
 - Asset Lease Arrangement

RESOLVED FURTHER THAT for the purpose of giving effect to the foregoing resolution, the Board of Directors (which term shall be deemed to include any Committee of the Board authorised in the said behalf) be and is hereby authorised to do all such acts, deeds and things, as it may in its absolute discretion deem necessary; proper or desirable, and to settle any question, difficulty or doubt that may

arise in respect of aforesaid, without being required to seek any further consent or approval of Members of the Company; or otherwise to the end and intent that they shall be deemed to have given their approval thereto expressly by the authority of this resolution."

Place: New Delhi

Date: August 21, 2024

By Order of the Board For **Digicontent Limited**

(Arjit Gupta) Company Secretary Membership No. A30696

NOTES:

- 1. Pursuant to recent circular dated September 25, 2023 issued by the Ministry of Corporate Affairs ("MCA Circular") and circular dated October 07,2023 issued by the Securities and Exchange Board of India ("SEBI Circular") and in compliance with the provisions of the Companies Act, 2013 ("the Act") and the Securities and Exchange Board of India (Listing Obligations and Disclosure Requirements) Regulations, 2015 ("SEBI Listing Regulations"), the 7th AGM of the Company is being conducted through VC/OAVM facility, which does not require physical presence of Members at the venue of the Annual General Meeting ('AGM'). Registered Office of the Company shall be deemed to be the venue of this AGM.
- 2. Since the ensuing AGM is being held pursuant to the MCA and SEBI Circulars through VC/OAVM which does not require physical attendance of Members at the AGM, the facility to appoint proxy by the Members will not be available for this AGM and therefore, Proxy Form and Attendance Slip are not annexed to this Notice.
- 3. Since AGM will be held through VC/ OAVM, the Route Map is not required and hence, not annexed to this Notice.
- 4. The Explanatory Statement pursuant to Section 102 of the Act, is annexed hereto.
- 5. Members are requested to carefully read "The instructions for Members for remote e-voting and joining Annual General Meeting" given below in this Notice.
- 6. Members attending the AGM through VC/OAVM shall be counted for the purpose of reckoning the quorum under Section 103 of the Act.
- 7. Members of the Company under the category of Institutional Investors are encouraged to attend and vote at the AGM through VC/ OAVM facility. Institutional/ Corporate Shareholders (i.e. other than individuals/HUF, NRI, etc.) are required to send a certified scanned copy (PDF/ JPG Format) of its Board or governing body Resolution/authorization etc., authorizing their representative to attend the AGM through VC/OAVM on their behalf and to vote via. e-voting during the meeting (venue voting). The said resolution/authorization together with attested specimen signature(s) of the duly authorized representative(s), shall be sent by e-mail to the Scrutinizer at e-mail id: sanketjaincs@gmail.com with a copy marked to evoting@nsdl.com. Institutional/Corporate Shareholders can also upload their Board Resolution / Power of Attorney / Authority Letter etc. by clicking on "Upload Board Resolution / Authority Letter" displayed under "e-voting" tab in their login.
- 8. Pursuant to the provisions of Regulation 36 of the SEBI Listing Regulations and Secretarial Standard on General Meetings (SS-2) issued by the Institute of Company Secretaries of India, details of Directors seeking appointment/re-appointment at this AGM, is given as **Annexure A** to this notice.

9. All investor related communication may be addressed to Kfin Technologies Limited (Kfin/RTA) at the following address:

Kfin Technologies Limited Unit: Digicontent Limited

Ramky Selenium Building, Tower B, Plot No. 31 & 32, Financial District, Nanakramguda, Serilingampally,

Hyderabad, Rangareddy, Telangana, India – 500032

Toll Free No.: 1800-309-4001

WhatsApp Number: +91-9100094099

KPRISM (Web Application): https://kprism.kfintech.com/

E-mail id: einward.ris@kfintech.com

Corporate Website: https://www.kfintech.com

Website: https://ris.kfintech.com

- 10. In compliance with above mentioned MCA and SEBI circulars, the Notice calling this AGM along with the Annual Report for FY-24 is being sent only by electronic mode to those Members whose e-mail addresses are registered with the Depository Participants or the Company's RTA as on Monday, August 26, 2024. Additionally, hard copies of Notice and Annual Report for FY-24 are also being send to only those Members who have requested for the same. Members may kindly note that the Notice of AGM and Annual Report for FY-24 will also be available on the Company's website viz. www.digicontent.co.in and website of the stock exchanges i.e. BSE Limited and National Stock Exchange of India Limited (www.bseindia.com www.nseindia.com) respectively and the website of National Securities Depository Limited (NSDL) at www.evoting.nsdl.com.
- 11. Members holding shares in physical form can avail the facility of nomination on their shareholding pursuant to the provisions of Section 72 of the Act and for the same, they are advised to send their nomination in the prescribed Form No. SH-13 to Kfin at the above-mentioned address. Members holding shares in electronic form may contact their respective Depository Participants for availing this facility. The Members may also visit Company's website viz. https://www.digicontent.co.in/?page_id=129 and website of RTA viz. https://ris.kfintech.com/clientservices/isc/isrforms.aspx for downloading Form SH-13 and other Nomination and KYC related documents.
- 12. In case of joint holders attending the meeting, only such joint holder who is higher in the order of names will be entitled to vote.
- 13. Securities Exchange Board of India ("SEBI") has mandated submission of Permanent Account Number (PAN) by every participant in securities market. Members holding shares in electronic mode are, therefore, requested to submit their PAN to their Depository Participants with whom they are maintaining their demat accounts. However, Members holding shares in physical mode can submit their PAN to the Company/Kfin.
- 14. SEBI vide its Circular No. SEBI/HO/MIRSD/MIRSD_RTAMB/P/CIR/2022/8 dated January 25, 2022 has mandated the listed companies to issue securities in demat form only, while processing service requests viz. Issue of duplicate securities certificate;

claim from Unclaimed Suspense Account; Renewal/ Exchange of securities certificate; Endorsement; Sub-division/Splitting of securities certificate; Consolidation of securities certificates/folios; Transmission and Transposition. Accordingly, Members are requested to make service requests by submitting a duly filled and signed Form No. ISR-4, the format of which is available on the Company's website under the weblink at https://www.digicontent.co.in/?page_id=129 and on the website of the Company's RTA at https://ris.kfintech.com/clientservices/isc/isrforms.aspx. It may be noted that any service request can be processed only after the folio is KYC compliant.

- 15. Members holding shares in physical form in identical order of names in more than one folio are requested to send to the Company or RTA, details of such folios together with the share certificates and KYC proof(s) viz. PAN, Aadhar etc. for consolidating their holding in one folio. Requests for consolidation of share certificates shall be processed in dematerialized form.
- 16. Members are requested to send their queries, if any, on the financial statements/operations of the Company, via e-mail to the Company Secretary at investor@digicontent.co.in, atleast 7 days before the AGM, so that the information can be compiled in advance.
- 17. The documents referred to in this Notice are available for inspection electronically without any fee by the Members on all business days (except Saturday, Sunday and Public Holidays) upto the date of AGM. The Register of Directors, Key Managerial Personnel and their shareholding maintained under Section 170 of the Act and the Register of Contracts and Arrangements, in which Directors are interested, maintained under Section 189 of the Act, will be available for inspection electronically by the members during the AGM. Members seeking to inspect such documents may send request from their e-mail id registered with the Company/RTA, to the Company at investor@digicontent.co.in.
- 18. Pursuant to the provisions of Section 108 of the Act read with the Rule 20 of the Companies(Management and Administration) Rules, 2014 & the MCA Circulars and Regulation 44 of SEBI Listing Regulations, the Company is providing facility of remote e-voting to its Members in respect of the business to be transacted at the AGM. For this purpose, the Company has entered into an agreement with NSDL for facilitating voting through electronic means, as the authorized agency. The facility of casting votes by a member using remote e-voting system as well as venue voting on the date of the AGM will be provided by NSDL.
- 19. The remote e-voting facility will be available during the following period:

Commencement of remote	From 9.00 a.m. (Server time) on September 19, 2024
e-voting	(Thursday)
End of remote e-voting	Up to 5.00 p.m. (Server time) on September 22, 2024
	(Sunday)

Remote e-voting will not be allowed beyond the aforesaid date and time and the remote e-voting module shall be forthwith disabled by NSDL upon expiry of aforesaid period.

- 20. Persons whose name appears in the Register of Member/list of Beneficial Owners as on Monday, September 16, 2024 (Cut-off date) shall be entitled to cast their vote by remote e-voting on the resolutions set forth in this Notice or participating at the AGM and venue voting. Any person who is not a Member as on the Cut-off date should treat this Notice for information purpose only.
- 21. The Board of Directors has appointed Mr. Sanket Jain, Company Secretary-in-Practice (C.P. No. 12583) or failing him Mr. N. C. Khanna, Company Secretary in practice (C.P. No. 5143) as Scrutinizer to scrutinize the remote e-voting and venue voting process in a fair and transparent manner and they have communicated their willingness to get appointed and will be available for the said purpose.
- 22. After conclusion of e-voting at the AGM, Scrutinizer will scrutinize the votes cast during remote e-voting and venue voting, and make a consolidated Scrutinizer's Report for submission to the Chairman or any other person authorized by him.
- 23. The result of e-voting (remote e-voting and venue voting) will be declared within two working days of the conclusion of AGM and the same, along with the consolidated Scrutinizer's Report, will be placed on Company's website viz. www.digicontent.co.in and on the website of NSDL viz. www.evoting.nsdl.com. The result will be simultaneously communicated to the stock exchanges viz. BSE Limited, National Stock Exchange of India Limited, NSDL and Central Depository Services (India) Limited. The Company will also display the result at its Registered Office.
- 24. The resolutions as set out in the notice of AGM shall be deemed to be passed on the date of AGM, subject to receipt of requisite number of votes in favour of the resolution(s).
- 25. Any person holding shares in physical form, and non-individual Members who acquire shares of the Company and become Members of the Company after the Notice is sent and holding shares as of the cut-off date, i.e. **Monday, September 16, 2024**, may obtain the login ID and password by sending a request at **evoting@nsdl.com**. However, if he / she is already registered for remote e-voting, then he / she can use his / her existing user ID and password for casting the vote. In case of individual Members holding securities in demat mode, who acquire shares of the Company and become Members of the Company after the Notice is sent and holding shares as of the cut-off date i.e. **Monday, September 16, 2024**, may follow steps as below.

THE INSTRUCTIONS FOR MEMBERS FOR REMOTE E-VOTING AND JOINING ANNUAL GENERAL MEETING ARE AS UNDER:

The way to vote electronically on NSDL e-voting system consists of "Two Steps" which are mentioned below:

Step 1: Access to NSDL e-voting system

A) Login method for e-voting and joining virtual meeting for Individual Members holding securities in demat mode

In terms of SEBI Circular no. SEBI/HO/CFD/CMD/CIR/P/2020/242 dated December 9, 2020 on e-voting facility provided by Listed Companies, Individual Members holding securities in demat mode are allowed to vote through their demat account maintained with Depository Participants. Members are advised to update their mobile number and e-mail id in their demat accounts in order to access e-voting facility.

The login method for Individual Members holding securities in demat mode for e-voting and joining virtual meeting is given below:

Type of	Login Method			
Members	Login Method			
Individual Members holding securities in demat mode with NSDL	 Existing IDeAS user can visit the e-Services website of NSDL viz. https://eservices.nsdl.com either on a Personal Computer or on a mobile. On the e-Services home page click on the "Beneficial Owner" icon under "Login" which is available under 'IDeAS' section, this will prompt you to enter your existing User ID and Password. After successful authentication, you will be able to see e-voting services under Value added services. Click on "Access to e-voting" under e-voting services and you will be able to see e-voting page. Click on company name or e-voting service provider i.e. NSDL and you will be re-directed to e-voting website of NSDL for casting your vote during the remote e-voting period or joining virtual meeting & voting during the meeting. If you are not registered for IDeAS e-Services, option to register is available at https://eservices.nsdl.com. Select "Register Online for IDeAS Portal" or click at https://eservices.nsdl.com/SecureWeb/IdeasDirectReg.jsp 			
	3. Alternatively, the user can visit the e-voting website of NSDL. Open web browser by typing the following URL: https://www.evoting.nsdl.com/ either on a Personal Computer or on a mobile. Once the home page of e-voting system is launched, click on the icon "Login" which is available under 'Shareholder/Member' section. A new screen will open. You will have to enter your User ID (i.e. your sixteen digit demat account number hold with NSDL), Password/OTP (One Time Password) and a			

Verification Code as shown on the screen. After successful authentication, you will be redirected to NSDL Depository site wherein you can see e-voting page. Click on company name or e-voting service provider i.e. NSDL and you will be redirected to e-voting website of NSDL for casting your vote during the remote e-voting period or joining virtual meeting & voting during the meeting.

 Members can also download NSDL Mobile App "NSDL Speede" facility by scanning the QR code mentioned below for seamless voting experience.

NSDL Mobile App is available on









Individual
Members
holding
securities in
demat mode
with CDSL

- 1. Users who have opted for CDSL Easi / Easiest facility, can login through their existing user id and password. Option will be made available to reach e-voting page without any further authentication. The users to login Easi /Easiest are requested to visit CDSL website www.cdslindia.com and click on login icon & New System Myeasi Tab and then use your existing my easi username & password.
- 2. After successful login the Easi / Easiest user will be able to see the e-voting option for eligible companies where the e-voting is in progress as per the information provided by company. On clicking the e-voting option, the user will be able to see e-voting page of the e-voting service provider for casting your vote during the remote e-voting period or joining virtual meeting & voting during the meeting. Additionally, there are also links provided to access the system of all e-voting Service Providers, so that the user can visit the e-voting service providers' website directly.
- 3. If the user is not registered for Easi/Easiest, option to register is available at CDSL website **www.cdslindia.com** and click on login & New System Myeasi Tab and then click on registration option.
- 4. Alternatively, the user can directly access e-voting page by providing Demat Account Number and PAN No. from e-voting link available on www.cdslindia.com home page. The system will authenticate the user by sending OTP on registered Mobile & e-mail as recorded in the Demat Account. After successful authentication, user will be able to see the e-voting option where the e-voting is in progress and also able to directly access the system of all e-voting Service Providers.

Individual	You can also login using the login credentials of your demat account
Members	through your Depository Participant registered with NSDL/CDSL for
(holding	e-voting facility. upon logging in, you will be able to see e-voting option.
securities in	Click on e-voting option, you will be redirected to NSDL/CDSL
demat mode)	Depository site after successful authentication, wherein you can see
login through	e-voting feature. Click on company name or e-voting service provider
their Depository	i.e., NSDL and you will be redirected to e-voting website of NSDL for
Participants	casting your vote during the remote e-voting period or joining virtual
	meeting & voting during the meeting.

Important note: Members who are unable to retrieve User ID/ Password are advised to use Forget User ID and Forget Password option available at abovementioned website.

Helpdesk for Individual Members holding securities in demat mode for any technical issues related to login through Depository i.e., NSDL and CDSL.

Login type	Helpdesk details
Individual Members holding securities in demat mode with NSDL	Members facing any technical issue in login can contact NSDL helpdesk by sending a request at evoting@nsdl.com or call at 022 - 4886 7000
Individual Members holding securities in demat mode with CDSL	Members facing any technical issue in login can contact CDSL helpdesk by sending a request at helpdesk.evoting@cdslindia.com or contact at toll free no. 1800-21-099 11.

B) Login Method for e-voting and joining virtual meeting for Members other than Individual Members holding securities in demat mode and Members holding securities in physical mode

The login method for Members other than Individual Members holding securities in demat mode and Members holding securities in physical mode for e-voting and joining virtual meeting is given below:

- 1. Visit the e-voting website of NSDL. Open web browser by typing the following URL: https://www.evoting.nsdl.com/ either on a Personal Computer or on a mobile.
- 2. Once the home page of e-voting system is launched, click on the icon "Login" which is available under 'Shareholder/Member' section.
- 3. A new screen will open. You will have to enter your User ID, your Password/OTP and a Verification Code as shown on the screen.

Alternatively, if you are registered for NSDL eservices i.e. IDEAS, you can log-in at https://eservices.nsdl.com/ with your existing IDEAS login. Once you log-in to NSDL eservices after using your log-in credentials, click on e-voting and you can proceed to Step 2 i.e. Cast your vote electronically.

4. Your User ID details are given below:

Manner of holding shares i.e. Demat (NSDL or CDSL) or Physical	Your User ID is:
a) For Members who hold shares in demat account with NSDL.	8 Character DP ID followed by 8 Digit Client ID For example if your DP ID is IN300*** and Client ID is 12***** then your user ID is IN300***12******.
b) For Members who hold shares in demat account with CDSL.	16 Digit Beneficiary ID For example if your Beneficiary ID is 12*************** then your user ID is 12************************************
c) For Members holding shares in Physical Form.	EVEN Number followed by Folio Number registered with the company For example if folio number is 001*** and EVEN is 101456 then user ID is 101456001***

- 5. Password details for Members other than Individual Members are given below:
 - a) If you are already registered for e-voting, then you can use your existing password to login and cast your vote.
 - b) If you are using NSDL e-voting system for the first time, you will need to retrieve the 'initial password' which was communicated to you. Once you retrieve your 'initial password', you need to enter the 'initial password' and the system will force you to change your password.
 - c) How to retrieve your 'initial password'?
 - (i) If your e-mail id is registered in your demat account or with the company, your 'initial password' is communicated to you on your e-mail id. Trace the e-mail sent to you from NSDL from your mailbox. Open the e-mail and open the attachment i.e. a pdf file. The password to open the .pdf file is your 8 digit client ID for NSDL account, last 8 digits of client ID for CDSL account or folio number for shares held in physical form. The .pdf file contains your 'User ID' and your 'initial password'.
 - (ii) If your e-mail id is not registered, please follow steps mentioned below in process for those Members whose e-mail ids are not registered.
- 6. If you are unable to retrieve or have not received the "Initial password" or have forgotten your password:
 - a) Click on "Forgot User Details/Password?" (If you are holding shares in your demat account with NSDL or CDSL) option available on www.evoting.nsdl.com.
 - b) "Physical User Reset Password?" (If you are holding shares in physical mode) option available on www.evoting.nsdl.com.

- c) If you are still unable to get the password by aforesaid two options, you can send a request at **evoting@nsdl.com** mentioning your demat account number/folio number, your PAN, your name and your registered address etc.
- d) Members can also use the OTP based login for casting the votes on the e-voting system of NSDL.
- 7. After entering your password, tick on Agree to "Terms and Conditions" by selecting on the check box.
- 8. Now, you will have to click on "Login" button.
- 9. After you click on the "Login" button, Home page of e-voting will open.

Step 2: Cast your vote electronically and join General Meeting on NSDL e-voting system

- 1. After successful login at Step 1, you will be able to see all the companies "EVEN" in which you are holding shares and whose voting cycle and General Meeting is in active status.
- Select "EVEN" of company for which you wish to cast your vote during the remote
 e-voting period and casting your vote during the General Meeting. For joining virtual
 meeting, you need to click on "VC/OAVM" link placed under "Join Meeting".
- 3. Now you are ready for e-voting as the Voting page opens.
- 4. Cast your vote by selecting appropriate options i.e., assent or dissent, verify/modify the number of shares for which you wish to cast your vote and click on "Submit" and also "Confirm" when prompted.
- 5. Upon confirmation, the message "Vote cast successfully" will be displayed.
- 6. You can also take the printout of the votes cast by you by clicking on the print option on the confirmation page.
- Once you confirm your vote on the resolution, you will not be allowed to modify your vote.

General Guidelines for Members

- 1. It is strongly recommended not to share your password with any other person and take utmost care to keep your password confidential. Login to the e-voting website will be disabled upon five unsuccessful attempts to key in the correct password. In such an event, you will need to go through the "Forgot User Details/Password?" or "Physical User Reset Password?" option available on www.evoting.nsdl.com to reset the password.
- In case of any queries, you may refer the Frequently Asked Questions (FAQs) for Members and e-voting user manual for Members available at the download section of www.evoting.nsdl.com or call on.: 022 - 4886 7000 or send a request to Ms. Pallavi Mhatre, Senior Manager (NSDL) at evoting@nsdl.com

Process for those Members whose e-mail ids are not registered with the depositories/RTA for procuring user id and password and registration of e-mail ids for e-voting for the resolutions set out in this notice:

- 1. Members holding shares in physical form and who have not registered/updated their KYC details including e-mail id with the Company or RTA, may register/update such details by downloading the relevant forms from the said link https://ris.kfintech.com/clientservices/isc/isrforms.aspx and sending the same physically along with the request letter duly filled with the details therein and attaching such documents as required in the forms to KFin Technologies Limited, Unit: Digicontent Limited, Ramky Selenium Building, Tower B, Plot No. 31 & 32, Financial District, Nanakramguda, Serilingampally, Hyderabad, Rangareddy, Telangana, India 500032.
- 2. Members holding shares in dematerialized mode and have not registered/ updated their e-mail address, can register/ update their email address with the Depository Participants where they maintain their demat accounts.

If you are an Individual Members holding securities in demat mode, you are requested to refer to the login method explained at **Step 1 (A)** i.e. **Login method for e-voting and joining virtual meeting for Individual Members holding securities in demat mode**.

3. Alternatively, Members may send a request to **evoting@nsdl.com** for procuring user id and password for e-voting by providing above mentioned documents.

THE INSTRUCTIONS FOR MEMBERS FOR E-VOTING ON THE DAY OF THE AGM ARE AS UNDER:

- 1. The procedure for e-voting on the day of the AGM is explained at **Step 1** i.e. **Access to NSDL e-voting system**.
- Only those Members, who will be present in the AGM through VC/OAVM facility and have not cast their vote on the Resolutions through remote e-voting and are otherwise not barred from doing so, shall be eligible to vote through e-voting at AGM i.e. venue voting.
- 3. Members who have voted through remote e-voting will be eligible to attend the AGM. However, they will not be eligible to vote at the AGM.
- 4. The details of the person who may be contacted for any grievances connected with the facility for e-voting on the day of the AGM are given below:

Ms. Pallavi Mhatre, Senior Manager (NSDL)

Address: National Securities Depository Limited,

301, 3rd Floor, Naman Chambers,

G Block, Plot No- C-32,

Bandra Kurla Complex, Bandra East,

Mumbai- 400051

E-mail id: evoting@nsdl.com Contact No.: 022 - 4886 7000

THE INSTRUCTIONS FOR MEMBERS FOR ATTENDING THE AGM THROUGH VC/OAVM ARE AS UNDER:

- 1. Member will be provided with a facility to attend the AGM through VC/OAVM through the NSDL e-voting system. Members may follow the Step 1 mentioned above i.e. Access to NSDL e-voting system. After successful login, you can see link of "VC/OAVM" placed under "Join meeting" menu against company name. You are requested to click on VC/OAVM link placed under Join Meeting menu. The link for VC/OAVM will be available in Shareholder/Member login where the EVEN of Company will be displayed. Please note that the members who do not have the User ID and Password for e-voting or have forgotten the User ID and Password may retrieve the same by following the remote e-voting instructions mentioned above in the notice to avoid last minute rush.
- 2. Members are encouraged to join the Meeting through laptops for better experience.
- 3. Members will be required to use Internet with good speed to avoid any disturbance during the meeting. Please note that Participants Connecting from Mobile Devices or Tablets or through Laptop connecting via Mobile Hotspot may experience Audio/Video loss due to Fluctuation in their respective network. It is therefore recommended to use Stable Wi-Fi or LAN Connection to mitigate any kind of aforesaid glitches.
- 4. Members who would like to express their views/have questions may send their questions in advance mentioning their name demat account number/folio number, e-mail id, mobile number at investor@digicontent.co.in. The same will be replied by the company suitably.
- 5. Members who would like to express their views or ask questions during the AGM may pre-register themselves as a speaker by sending their request from their registered e-mail address mentioning their name, DP ID and Client ID/folio number, PAN, mobile number at investor@digicontent.co.in between September 18, 2024 (9:00 a.m. IST) to September 20, 2024 (5:00 p.m. IST). Only those Members who have registered themselves as speaker will be allowed to express their views or ask questions at the AGM. The Company reserves the right to restrict the number of questions and speakers, depending upon availability of time as appropriate for smooth conduct of the AGM. Members are requested to wait for their turn during the Question-and-Answer Session. Due to inherent limitation of transmission and coordination during the AGM, the Company may have to dispense with or curtail the Question-and-Answer Session. Hence, Members are encouraged to get themselves registered in advance to ask questions/queries etc. at the AGM.

EXPLANATORY STATEMENT IN RESPECT OF THE ORDINARY/SPECIAL BUSINESS PURSUANT TO SECTION 102 OF THE COMPANIES ACT, 2013

Item No 3:

The Board of Directors after considering the audit alignment with HT Group Companies (HT Media Limited and its subsidiaries) and on the recommendation of Audit Committee appointed M/s. S.R. Batliboi & Associates LLP, Chartered Accountants (Firm Registration No. 101049W/E300004) (SRB) as the Statutory Auditor w.e.f. August 21, 2024 to fill the casual vacancy arising out of resignation of M/s. B S R and Associates [Firm Registration No. 128901W], subject to approval of members of the Company.

In terms of the provisions of Section 139 of the Companies Act, 2013 read with rules made thereunder, appointment of Statutory Auditor in causal vacancy caused due to resignation of the existing Auditor, shall also be approved by the Company in a general meeting convened within three months of appointment/recommendation of the Board, and such Auditor shall hold office till the conclusion of the next Annual General Meeting (AGM).

Accordingly, the Board of Directors has recommended for approval of the members, appointment of SRB as Statutory Auditor of the Company

- (i) to fill the casual vacancy arising out of resignation of the existing statutory auditor, w.e.f. August 21, 2024; and
- (ii) for a period of 5 years commencing from the conclusion of this AGM till conclusion of the AGM to be held in calendar year 2029.

SRB has given consent to act as Statutory Auditor of the Company, and have confirmed that their appointment, if made, will be in accordance with the conditions prescribed under Sections 139 and 141 of the Companies Act, 2013.

The proposed remuneration to SRB is Rs.10,00,000 /- (including limited review for Q2&Q3FY-25) payable in one or more installments and reimbursement of expenses, to conduct the audit for the financial year 2024-25, and thereafter, on payment of such remuneration and reimbursement of expenses, as may be mutually agreed between the Company and the said Statutory Auditors. The proposed remuneration for FY-25 is less than the fee being paid to the outgoing Auditors.

The Board of Directors, in consultation with the Audit Committee, may alter and vary the terms and conditions of appointment, including remuneration, in such manner and to such extent as may be mutually agreed with the Statutory Auditors.

Brief profile of SRB is as under:

SRB a limited liability partnership firm incorporated in India, is a firm of Chartered Accountants registered with the Institute of Chartered Accountants of India ("ICAI") with (ICAI Firm Registration No. 101049W/E300004). The Firm is part of S. R. Batliboi & Affiliates, a network of firms registered with the ICAI. The Firm has its registered office in Kolkata and has offices across key cities in India. The Firm has a valid Peer Review certificate.

All the network firms including the Firm are primarily engaged in providing audit and assurance services to its clients. They along-with its network firms audit several large listed and private companies across diverse market segments including Industrial, Infrastructure, Consumer Products, Financial Services, Technology, Media and Entertainment, Telecommunications and Professional Services.

None of the Directors and Key Managerial Personnel of the Company and their relatives are concerned or interested, financially or otherwise, in passing the said Resolution.

The Board of Directors commends the Ordinary Resolution set out at Item No. 3 of the Notice for approval of Members.

Item No. 4

In terms of the applicable provisions of the Companies Act, 2013 ("the Act"), Rules made thereunder, Articles of Association of the Company and upon due recommendation of Nomination and Remuneration Committee ("NRC"), the Board of Director had recommended the appointment of Mr. Sandeep Rao (DIN: 08711910) as a Non-Executive Director of the Company w.e.f. September 23, 2024, to the members at the ensuing Annual General Meeting ("AGM").

The Company has received a notice from a Member in writing under Section 160 of the Act proposing his candidature for the office of Director. Mr. Rao has also provided relevant disclosures including consent to act as Director and a declaration that he is not disqualified to act as Director in terms of provisions of the Act.

Brief Profile of Mr. Sandeep Rao is mentioned below:

Mr. Sandeep Rao is the Group Chief Strategy Officer for HT Media Limited (fellow subsidiary Company). He works on all core strategic imperatives across business units, including new initiatives, strategic investments, alliances and new business incubation. Prior to joining HT Media, Sandeep was a management consultant with McKinsey and Company and worked with them across their Indian and US offices. He holds a Bachelors in Engineering from University of Adelaide, Australia and an MBA from IIM Bangalore.

Further, details in pursuant to Regulation 36 of SEBI (Listing Obligations and Disclosure Requirements) Regulations, 2015 ("SEBI Listing Regulations") and Secretarial Standard on General Meetings (SS-2) are provided in **Annexure A** to this Notice.

Mr. Sandeep Rao is interested in the resolution set out at Item no. 4 with regard to his appointment as Director. His relatives may also be deemed to be interested in the resolution, to the extent of their shareholding interest, if any, in the Company.

Save and except the above, none of the Directors or Key Managerial Personnel and their relatives are, in any way, concerned or interested, financially or otherwise, in this resolution.

The Board is of the view that Mr. Rao's knowledge, skills, expertise and experience will be of immense benefit and value to the Company and pursuant to the recommendation of the NRC, commends his appointment as a Director (Non-Executive) of the Company as set out in the Ordinary Resolution at Item No. 4 for approval by the Members.

Item No. 5 and 6

In terms of the provisions of SEBI (Listing Obligations and Disclosure Requirements) Regulations, 2015 ('SEBI Listing Regulations') and Company's 'Policy on materiality of and dealing with Related Party Transactions' ('RTP Policy'), a transaction between the subsidiary of the listed entity and related party of such listed entity shall be considered material, if the transaction(s) to be entered into individually or taken together with the previous transactions during a financial year, exceeds Rs. 1000 crore or ten per cent of the annual consolidated turnover of the listed entity as per the last audited financial statements of the listed entity, whichever is lower, and such material transactions shall require prior approval of the Members of the listed entity and no related party shall vote to approve such resolutions whether the entity is a related party to the particular transaction or not.

HTDS & HTML:

HT Digital Streams Limited ('HTDS'), wholly-owned subsidiary company of Digicontent Limited (DCL/Company), is engaged in business activities pertaining to Multi-Media Content Management Undertakings which includes gathering, producing and processing platform agnostic news for use in Newspaper, websites, Mobile apps etc.

On the other hand, HT Media Limited ('HTML'), fellow subsidiary company of DCL, is engaged, *inter-alia*, in the business of printing & publication of newspapers & periodicals, digital space and broadcasting of FM Radio.

HTML also *inter-alia* carries the digital space business and hence closely works with HTDS to achieve the business objectives, resulting into various operational transactions, as related party transactions. Both HTML and HTDS acknowledges that the related party transactions, *inter se,* will help them to carry out their business operations in seamless manner. Group's exposure and in-depth reach to the customer base, helps HTDS, and ultimately the Company, in achieving its business objective in an effective manner.

In order to reap the benefits of synergies in the business(es) and to leverage each other's strengths & competencies, HTDS & HTML have entered into various arrangements (being related party transactions) from time to time and the Company has further obtained the approval of the members of the Company at the Annual General Meeting held on August 30, 2022 for entering into various transactions between HTDS & HTML for a period up to March 31, 2025.

HTDS & HMVL:

Hindustan Media Ventures Limited ('HMVL'), fellow subsidiary company of DCL, is engaged, inter-alia, in the business of publishing 'Hindustan', a Hindi daily, and Hindi Magazines and undertakes commercial printing jobs. HMVL closely works with HTDS to achieve the business objectives, resulting into various operational transactions, as related party transactions. Both HMVL and HTDS acknowledges that the related party transactions, *inter se,* will help them to carry out their business operations in seamless manner. Group's exposure and in-depth reach to the customer base, helps HTDS, and ultimately the Company, in achieving its business objective in an effective manner.

In order to reap the benefits of synergies in the business(es) and to leverage each other's strengths & competencies, HTDS & HMVL have entered into various arrangements (being related party transactions) from time to time and the Company has further obtained the approval of the members of the Company at the Annual General Meeting held on August 30, 2022 for entering into various transactions between HTDS & HMVL for a period up to March 31, 2025.

Justification for transactions between HTDS & HTML and HTDS & HMVL:

These arrangements are continuing over a period of time and have yielded, inter-alia, the following benefits to the HTML, HMVL and HTDS:

- Considerable operational & cost efficiencies on account of:
 - greater business opportunities, enabling better economies of scale & synergies
 - administrative, managerial & scale efficiencies through optimisation of existing infrastructure facilities
 - leveraging the expertise of senior management employees to implement best practices, avoid duplication of costs & standardize the processes across all group companies in the same line of business
- o Synergies for revenue generation, through:
 - increased access and reach to advertisers
 - enablement of wider and holistic products and solutions for its customers

The members are further informed that the Company, after seeking approval of the Audit Committee of HTML, HMVL and the Company, have simplified the related party transaction approach from a transaction-by-transaction analysis to bucketing the different transactions into a single transaction type basis on the commonality and benchmarking them with the best industry practices. The details along with value of proposed transactions (excluding applicable taxes / levies) entered into by HTDS with HTML and HMVL, are given below as **Part-A** and **Part-B** for reference of the members:

The aforesaid approach would result in following benefits to HTDS & HMVL and HTDS & HTML:

- 1. Simplify the current mechanism
- 2. Apply standardized TP rules across multiple transactions wherever possible
- 3. Ensure consistency and comprehensiveness in transactions
- 4. Streamline approval process
- 5. Imbibing best practices

It is submitted that management estimates that the aggregate value of all related party transactions referred in Item No. 5 and 6 between HTDS & HTML and HTDS & HMVL, respectively, during the financial years (*viz.* FY 2024-25, 2025-26, 2026-27 and 2027-28) under the aforesaid arrangements, are expected to exceed the aggregate value of Rs. 1000 crore or 10% of annual consolidated turnover of the Company whichever is lower as per the last audited financial statements of the Company and projected annual consolidated turnover for FY 2024-25, 2025-26 and 2026-27 respectively. The annual consolidated turnover for financial years 2024-25, 2025-26 and 2026-27 are basis estimates currently.

Accordingly, approval of Members of DCL is sought for (i) material related party transactions between HTDS & HTML during financial years 2024-25, 2025-26, 2026-27 and 2027-28upto an aggregate amount of Rs. 167.40 Crore, Rs. 184.10 Crore, Rs. 202.83 and Rs. 211.04 Crore (excluding applicable taxes/levies), respectively, and (ii) material related party transactions between HTDS & HMVL during financial years 2024-25, 2025-26, 2026-27 and 2027-28 upto an aggregate amount of Rs. 115.60 Crore, Rs. 126.97 Crore, Rs. 139.87 and Rs. 154.11 Crore (excluding applicable taxes/levies), respectively.

The above limits for transactions between HTDS & HTML and HTDS & HMVL are reciprocal in nature and therefore, the above values are taken on gross basis i.e. without netting it off against the reciprocal transaction.

Further, HTDS & HTML and HTDS & HMVL shall continue to carry the transactions in terms of the existing shareholders approval till September 30, 2024 and post the shareholder's approval, new agreements shall be executed.

An external independent Transfer Pricing expert has evaluated the key commercial terms of the aforesaid arrangements and has confirmed that the same are on arm's length compliant terms from Indian transfer pricing law perspective.

Further, the management has provided the Audit Committee with the relevant details, as required under law, of proposed related party transaction including material terms and basis of pricing. The related party transaction as set out in this Notice have been unanimously approved by the Audit Committee after satisfying itself that the related party transactions are at arm's length and in the ordinary course of business.

Audit Committee and Board of Directors of your Company have reviewed the aforesaid arrangements and concurred that the same are on 'ordinary course of business' & 'arm's length' compliant terms. Further, the Board of Directors of your Company has recommended the aforesaid material related transactions, for consideration & approval of the Members of the Company.

The aforesaid related party transactions shall also be reviewed/ monitored by the Audit Committee of HTML and HMVL as per the relevant requirements and shall remain within the limits as approved by the members. Any subsequent material modifications in the proposed transactions shall be placed before the members for approval, in terms of Company's Policy on materiality of and dealing with Related Party Transactions, as may be formulated/ updated / amended by the Audit Committee or the Board, from time to time.

The related party transactions shall not, in any manner, be detrimental to the interest of minority members and shall be in the best interest of the Company and its members

Save & except the above and to the extent of shareholding interest, if any, of Directors, Key Managerial Personnel ('KMP') & their relatives in DCL, none of the Directors, KMP & their relatives are concerned or interested, financially or otherwise, in the resolution. Further, no related party of DCL shall vote to approve this resolution whether such person/ entity is a party to the aforesaid transaction(s) or not.

The Board commends the Ordinary Resolution set out at Item No. 5 & 6 of this Notice for approval of Members.

Place: New Delhi Date: August 21, 2024

By Order of the Board For **Digicontent Limited**

(Arjit Gupta) Company Secretary Membership No. A30696

Part-A (HTDS & HTML)

Category of	Type/Nature of	Key Commercial terms
Transaction	transaction	, , , , , , , , , , , , , , , , , , , ,
Sharing of Extern	al Revenue:	
a) Agreement for Sharing of revenue/combos		This transaction will involve: - Sharing of revenue in case of combos such as combo-ad orders, combo subscription sales and sponsorship event contracts; or - Any other combo deal among group entities including but not limited to pooling of ad-space for further resale to advertisers. HTML and HTDS to share revenues in the ratio of average sale price from exclusive deals entered with independent third parties.
		Provided that in case of combo deals involving print subscription, the sale price of print subscription will be allocated basis cover price (cannot be lower than cover price) of the publications in compliance with the guidelines and requirements of Audit Bureau of Circulation ('ABC').
Cost/Revenue Iter	ms	
b)(i) Services Rendered/ Product Sold (Agreement for	Customer Onboarding Customer Onboarding as	These transactions between HTML and HTDS will involve: A. Customer Onboarding
Sale/purchase of Goods/ Products/ Services)	an agent - One HT 2. Payment for right to use content, logo, brand and trademark - Right to use content - Licensing of software/ technology 3. Sale/purchase of goods/ services/ product	 1. Customer Onboarding as an agent 1.1. Provision/Availing of customer onboarding support services (reciprocal) HTML and HTDS may enter into a reciprocal arrangement for procurement of exclusive/ combo Ad orders/ sponsorship event contracts/ any other similar product or subscription from third parties for each other. For providing the above marketing support services, the procuring entity receives a service fee basis the value of the Ad order/ sponsorship event contract. Sourcing entity to receive an arm's length service fee of 2% (two percent) of the Net Revenue.

1.2. Provision / availing of collection support services

HTML and HTDS may enter into a reciprocal arrangement for procurement of exclusive/ combo Ad orders/ sponsorship event contracts/any other similar product or subscription from third parties for each other.

For providing collection support services, the procuring entity would receive a service fee basis the value of the Ad order/ sponsorship event contract.

Procuring entity will receive an arm's length service fee of 0.3% of the amount collected.

2. One HT Sales

This arrangement involves pooling of resources by the participating entities as part of One HT team to work on an integrated basis to achieve an overall increase in revenue & market share.

Since, all the participating entities benefit in terms of increased revenues and efficiencies in cost due to the integrated approach, they may share the consolidated cost of sales, solutioning and marketing team of One HT in the ratio of targeted revenue of each business.

B. Payment for right to use content, logo, brand and trademark

1. Right to use content

1.1 Procuring content with right to alter

This transaction involves HTML and HTDS granting right to use its content to each other.

These transactions involve an entity obtaining the right to use content (user entity) created by another entity (creator entity). The role of creator entity is to create content. The manner of delivery including usage of such content, how to deliver it, whether to package it as part of a larger programme, etc is completely upto the user entity.

The license fee of 10% (ten percent) on revenue earned using the content will be charged by creator entity.

1.2 Procuring content without right to alter

This transaction will involve licensing and distributing/resale of content. The role of Receiving/Distributor entity is to only distribute/resell the content.

Receiver/ Distributor entity shall not edit, modify, use, copy, transmit or display the digital content in any way except as set out by Content creator entity. Receiver/ Distributor entity shall ensure that the content, meaning and tone of the digital content is not altered in any way and the content is monetized on as is basis through various external platforms.

The fee by the content creating entity will be of 80% (Eighty percent) on Net Revenue earned by Distributor of Company/ HTDS from monetization of content procured.

1.3 Content Support Services

In case HTDS captively develops the news content on the instructions/directions of HTML for their specific use, the same would essentially be in the nature of support services provided by inhouse team of creator entity and therefore such entity would be remunerated at cost plus 10%. Such arrangement is covered separately in the cost-plus arrangement in the next subcategory in the separate bucket.

2. Licensing of software/ patented technology

This transaction involves licensing of software/patented technology by HTML to a HTDS or vice versa.

Third-party arrangements/prices with similar terms and conditions, said price will be considered.

		If third-party rates/prices are not available/not comparable, arm's length rate is to be determined basis the external comparable search. C. Sale/purchase of goods/products/services
		- Purchase/sale of Ad space from related parties This transaction involves purchase/ sale of Ad-space on media platforms HTML and HTDS to promote the services and products of each other or to promote third party product offerings.
		- Provision/receipt of digital advertising services This transaction will involve provision/ receipt of digital advertising services such as microsite development and digital marketing services.
		- Other Product and services for instance:
		(a) Provision of services through Shine portal This transaction will involve provision of services by HTML (through its website www.shine.com) which include Database services, Bulk SMS/ E- mailers, Branding services (online advertisement space Logo and Banners), Shine verified Services.
		b) Sale/purchase of any other goods, services or products (such as, but not limited to podcast, audiobook, digital product, etc.)
		Third party comparable prices are available will be used. If third party rates/ price are not available/not comparable, arm's length rate is to be determined basis an external comparable search.
b)(ii)Services Rendered/ Product Sold (Agreement for Cost plus Arrangement)	Support Services provided by one entity to other	Under this arrangement, following services shall be included: > Liaison and coordination support. > Licensing of news content > Shared Support services > Marketing support including but not limited to: • employee/ third party incentive for selling each other's products/services; • collection of market data for creating / developing database for use by other entities > Management support services > Operation and maintenance of database

c)Reimbursement of expenses/ Recovery of expense incurred with respect to goods/services/ product/spares	Reimbursement of expenses incurred / Recovery of expense incurred with respect to goods/services/ product/spares	 ➢ Infrastructure support services for seat sharing ➢ Coordination Support on third party software ➢ Advertisement support services ➢ Personnel Deputation ➢ Any other support services (viz. HR, accounting, legal, development etc.) All of above services shall be charged at Cost+10% mark up. HTML and HTDS incur expenses on behalf of each other including but not limited to HR related expenses, IT SAP support and salesforce expenses and other operative expenses. In such cases, the role of either of the party incurring expenses is limited to facilitate the payment on behalf of the other entity and not in the nature of rendering/availing services to/from each other. There may be instances where expenses are incurred by one entity for the benefit of its own as well as other group entities. For instance, expenses may be incurred to acquire specific rights for use in business
		operations by the group entities. Such rights may be acquired by either party to run co-branded promotions and/or contests with the approval of third party.
		Also, HTML and HTDS may transfer spares, stores (and other material held for business promotion, from/ to each other on a reciprocal basis to meet their immediate requirements. These transactions are undertaken only for the administrative convenience and no services are being rendered between them.
		Expenses incurred on behalf of each other in the normal course of business will be recovered / reimbursed on a cost-to-cost basis without charging any mark-up.
Capital Items		
d)Others	Asset Sale/ Purchase	These transactions between HTML and HTDS will involve purchase/ sale of fixed assets by HTML from/ to HTDS.
		The consideration for sale of fixed assets shall be computed on the basis of valuation undertaken by an independent consultant or third-party quotations.
	Asset on Lease	These transactions will involve: - leasing of assets (for example laptops) between Company and HTDS in the ordinary course of business

HTML/ HTDS ("the lessee") may target to pay to the
lessors a lease rent not exceeding the lease rent
charged/proposed to be charged by independent third
parties for similar lease arrangements.

The value of transactions (excluding applicable taxes / levies) entered/to be entered into by HTDS with HTML are given below:

	_							F	igures in La	acs
S.	Bucket Name		FY24-25		FY25	5-26	FY26	5-27	FY	27-28
No.		Value	(%) *	(%) **	Value	(%) ***	Value	(%) ***	Value	(%) ***
1	Sharing of external Revenue	380	0.92%	0.92%	425	0.93%	510	1.01 %	366	0.65%
2(a)	Income from goods/services/ product	2,500	6.03%	6.05%	2,750	6.01%	3,025	5.97 %	513	0.92%
2(b)	Cost plus arrangements	13,300	32.08%	32.21%	14,630	31.99%	16,093	31.76 %	15,524	27.76%
3	Reimbursement of expenses	420	1.01%	1.02%	465	1.02%	515	1.02 %	4,591	8.21%
4(a)	Asset Sale/ Purchase	100	0.24%	0.24%	100	0.22%	100	0.20 %	70	0.13%
4(b)	Asset on Lease	40	0.10%	0.10%	40	0.09%	40	0.08 %	40	0.07%

^{*} As % of DCL's actual consolidated turnover for FY 2023-2024

Part-B (HTDS & HMVL)

Type/Nature of transaction Revenue Items	Key Commercial terms
Revenue Items	
Sharing of Revenue (other than OTT combo) Sharing of Revenue (OTT combo)	 This transaction will involve: Sharing of Revenue (other than OTT combo) Sharing of revenue in case of combos such as combo-ad orders, combo subscription sales and sponsorship event contracts; or Any other combo deal among group entities including but not limited to pooling of ad-space for further resale to advertisers. HMVL and HTDS to share revenues in the ratio of average sale price from exclusive deals entered with independent third parties.
	Sharing of Revenue (other than OTT combo) Sharing of Revenue (OTT

^{**} As % of HTDS's actual standalone turnover for FY 2023-2024
***Proposed transaction value for a financial year as % of DCL's estimated consolidated turnover for the previous financial year

Provided that in case of combo deals involving print subscription, the sale price of print subscription will be allocated basis cover price (cannot be lower than cover price) of the publications in compliance with the guidelines and requirements of Audit Bureau of Circulation ('ABC').

2. Sharing of Revenue (OTT combo)

This transaction involves sale of existing products/ subscriptions along with OTTplay subscription by HTDS to their subscribers at a subsidized price.

The subscription fee earned by HTDS from their subscribers opting for combo deal over-and-above the average six-month sale price of the principal product and the incremental marketing expense incurred towards the combo sale shall be attributed towards OTTplay subscription fee.

If the third party rates/ price are not available/not comparable, arm's length rate is to be determined basis the external comparable search.

Provided that in case of combo deals involving print subscription, the sale price of print subscription will be allocated basis cover price (cannot be lower than cover price) of the publications in compliance with the guidelines and requirements of Audit Bureau of Circulation ('ABC').

Cost/Revenue Items

b)(i)Services Rendered/ Product Sold (Agreement for Sale/purchase of Goods/ Products/ Services)

- 1. Customer
 Onboarding
 - Customer
 Onboarding as
 an agent
 One HT
- 2. Payment for right to use content, logo,

These transactions between HMVL and HTDS will involve:

- A. Customer Onboarding
- 1. Customer Onboarding as an agent
- 1.1. Provision/Availing of customer onboarding support services (reciprocal)

HMVL and HTDS may enter into a reciprocal arrangement for procurement of exclusive/ combo Ad orders/ sponsorship event contracts/ any other similar product or subscription from third parties for each other.

brand and trademark

- Right to use content
- Licensing of software/ technology
- 3. Sale/purchase of goods/ services/ product
- Other than OTT
- OTTplay

For providing the above marketing support services, the procuring entity receives a service fee basis the value of the Ad order/ sponsorship event contract.

Procuring entity to receive an arm's length service fee of 2% (two percent) of the Net Revenue.

1.2. Provision / availing of collection support services

HMVL and HTDS may enter into a reciprocal arrangement for procurement of exclusive/ combo Ad orders/ sponsorship event contracts/any other similar product or subscription from third parties for each other.

For providing collection support services, the procuring entity would receive a service fee basis the value of the Ad order/ sponsorship event contract.

Sourcing entity will receive an arm's length service fee of 0.3% of the amount collected.

2. One HT Sales

This arrangement involves pooling of resources by the participating entities as part of One HT team to work on an integrated basis to achieve an overall increase in revenue & market share.

Since, all the participating entities benefit in terms of increased revenues and efficiencies in cost due to the integrated approach, they may share the consolidated cost of sales, solutioning and marketing team of One HT in the ratio of targeted revenue of each business.

B. Payment for right to use content, logo, brand and trademark

- 1. Right to use content
- 1.1 Procuring content with right to alter

This transaction involves HMVL and HTDS granting right to use its content to each other.

These transactions involve an entity obtaining the right to use content (user entity) created by another entity (creator entity). The role of creator entity is to create content. The manner of delivery including usage of such content, how to deliver it, whether to package it as part of a larger programme, etc is completely upto the user entity.

The license fee of 10% (ten percent) on revenue earned using the content will be charged by creator entity.

1.2 Procuring content without right to alter

This transaction will involve licensing and distributing/resale of content. The role of Receiving/Distributor entity is to only distribute/resell the content.

Receiver/ Distributor entity shall not edit, modify, use, copy, transmit or display the digital content in any way except as set out by Content creator entity. Receiver/ Distributor entity shall ensure that the content, meaning and tone of the digital content is not altered in any way and the content is monetized on as is basis through various external platforms.

The fee by the content creating entity will 80% (Eighty percent) on Net Revenue earned by Distributor of Company/ HTDS from monetization of content procured.

1.3 Content Support Services

In case HTDS captively develops the news content on the instructions/directions of HMVLfor their specific use, the same would essentially be in the nature of support services provided by inhouse team of creator entity and therefore such entity would be remunerated at cost plus 10%. Such arrangement is covered separately in the cost-plus arrangement in the next subcategory in the separate bucket.

2. Licensing of software/ patented technology

This transaction involves licensing of software/patented technology by HMVL to a HTDS or vice versa.

The third-party arrangements/prices with similar terms and conditions, said price will be considered.

If third-party rates/prices are not available/not comparable, arm's length rate is to be determined basis the external comparable search.

C. Sale/purchase of goods/products/services

- 1. Other than OTT
- Printing of publications in mutually agreed territories

The transaction involves printing of publications of one entity by the other.

- Purchase/sale of Ad space from related parties
 This transaction involves purchase/ sale of Ad-space
 on media platforms HMVL and HTDS to promote the
 services and products of each other or to promote third
 party product offerings.
- **Provision/receipt of digital advertising services**This transaction will involve provision/ receipt of digital advertising services such as microsite development and digital marketing services.
- Other Product and services for instance:

Sale/purchase of any other goods, services or products (such as, but not limited to podcast, audiobook, digital product, etc.)

Third party comparable prices will be used. If third party rates/ price are not available/not comparable, arm's length rate is to be determined basis an external comparables search.

2. OTTplay

In the case of existing active packages, HMVL and HTDS should adopt below mentioned pricing arrangements:

The price should be 50% (fifty percent) of price as per third party agreements.

In the case of new packages, HTDS should pay 50% (Fifty percent) of the proposed revenue rate. The proposed revenue rate is determined by applying the

b)(ii)Services Rendered/ Product Sold (Agreement for Cost plus Arrangement)	Support Services provided by one entity to other	average discount ratio to the list price from third party arrangement. If the third party rates/ price are not available/not comparable, arm's length rate is to be determined basis the external comparable search. Under this arrangement, following services shall be included: > Liaison and coordination support. > Licensing of news content > Shared Support services > Marketing support including but not limited to: • employee/ third party incentive for selling each other's products/services; • collection of market data for creating / developing database for use by other entities > Management support services > Operation and maintenance of database > Infrastructure support services for seat sharing > Coordination support on third party software > Advertisement support services > Personnel Deputation > Any other support services (viz. HR, accounting, legal, development etc.)
c)Reimbursement of expenses/ Recovery of expense incurred with respect to goods/services/ product/spares,	Reimbursement of expenses incurred / Recovery of expense incurred with respect to goods/services/ product/spares	All of above services shall be charged at Cost+10% mark up. HMVL and HTDS incur expenses on behalf of each other including but not limited to HR related expenses, IT SAP support and salesforce expenses and other operative expenses. In such cases, the role of either of the party incurring expenses is limited to facilitate the payment on behalf of the other entity and not in the nature of rendering/availing services to/from each other. There may be instances where expenses are incurred by one entity for the benefit of its own as well as other group entities. For instance, expenses may be incurred to acquire specific rights for use in business operations by the group entities. Such rights may be acquired by either party to run co-branded promotions and/or contests with the approval of third party. Also, HMVL and HTDS may transfer spares, stores and other material held for business promotion, from/

		to each other on a reciprocal basis to meet their immediate requirements. These transactions are undertaken only for the administrative convenience and no services are being rendered between them.					
		Expenses incurred on behalf of each other in the normal course of business will be recovered / reimbursed on a cost-to-cost basis without charging any mark-up.					
Capital Items	Capital Items						
d)Others	Asset Sale/ Purchase	These transactions between HMVL and HTDS will involve purchase/ sale of fixed assets by HMVL from/ to HTDS.					
		The consideration for sale of fixed assets shall be computed on the basis of valuation undertaken by an independent consultant or third-party quotations.					
	Asset on Lease	These transactions will involve leasing of assets (for example laptops) between Company and HTDS in the ordinary course of business					
		HMVL/ HTDS ("the lessee") may target to pay to the lessors a lease rent not exceeding the lease rent charged/proposed to be charged by independent third parties for similar lease arrangements.					

The value of transactions (excluding applicable taxes / levies) entered/to be entered into by HTDS with HMVL are given below:

Figures in Lacs

						Tigures in Lucs				
		FY24-25		FY25-26		FY26-27		FY27-28		
S.	Bucket Name	Valu	(%) *	(%) **	Valu	(%) ***	Value	(%) ***	Value	(%) ***
No.		е	(**)	(11)	е	(**)		(**)		(**)
1	Sharing of	300	0.72%	0.73%	330	0.72%	400	0.79%	480	0.86%
	External									
	Revenue									
2(a	Income from	2,370	5.72%	5.74%	2,607	5.70%	2,870	5.66%	3,160	5.65%
)	goods/services/									
′	product									
2(b	Cost plus	8,300	20.02	20.10	9,130	19.96	10,04	19.82	11,04	19.76
)	arrangements		%	%		%	3	%	9	%
3	Reimbursemen	400	0.96%	0.97%	440	0.96%	484	0.96%	532	0.95%
	t of expenses									
4(a	Asset Sale/	150	0.36%	0.36%	150	0.33%	150	0.30%	150	0.27%
)	Purchase									
4(b	Asset on Lease	40	0.10%	0.10%	40	0.09%	40	0.08%	40	0.07%
)										

^{*} As % of DCL's actual consolidated turnover for FY 2023-2024

^{**} As % of HTDS's actual standalone turnover for FY 2023-2024
***Proposed transaction value for a financial year as % of DCL's estimated consolidated turnover for the previous financial year

Annexure A (Annexure to Item No 2 and 4)

Details of the Directors pursuant to the provisions of Regulation 36 of SEBI (Listing Obligations and Disclosure Requirements) Regulations. 2015 and Secretarial Standard on General Meetings (SS-2) issued by the Institute of Company Secretaries of India, as applicable

Name of Director	Mr. Praveen Someshwar	Mr. Sandeep Rao		
	(Non-Executive Director)	(Non-Executive Director)		
Age	57 years	43 years		
Relationship with other Directors <i>inter-se</i> and Key Managerial Personnel	None	None		
Date of Appointment	March 29, 2019	September 23, 2024		
Brief resume, experience, expertise in specific functional areas	Mr. Praveen Someshwar is the Managing Director and Chief Executive Officer of HT Media Group. Under Mr. Someshwar's sleadership, HT Media Group is evolving into a new-age media group driven by digital transformation and innovation. Over the past four years at the Group, he has built a highly effective, collaborative leadership team committed to securing long-term value for all shareholders. With a career spanning nearly three decades, he has a proven track record of planning and executing strategies that capture minds, hearts, and market shares while maximizing shareholder value. He has spearheaded PepsiCo's business in the food and beverage sector across Asia. During his 24-year tenure at PepsiCo, Praveen held multiple leadership roles, such as Senior Vice President and GM based in Hong Kong, where he managed all PepsiCo businesses across Asia, excluding China and India.			

	Mr. Praveen Someshwar is a	
	Chartered Accountant and Cost	
	Accountant by profession.	
	Expertise: Strategic Leadership,	
	Business & Finance	
Terms and conditions of	Non-executive Director, liable to	Non-executive Director,
appointment/		liable to retire by rotation
re-appointment	retire by rotation	habic to retire by rotation
No. of Equity Shares of	Niil	Nil
Rs.2/- each held in the	T VIII	1411
Company or on behalf of		
any other person on		
beneficial basis	N.P.	
Remuneration last drawn	Nil	Not applicable
(including sitting fee		
during		
FY-24) (Rs. in lacs)		
Remuneration proposed	Nil	Nil
to be paid		
Directorship held in other	i) HT Media Limited (Listed)	i) Next Mediaworks
companies (along with	ii) Hindustan Media Ventures	Limited (Listed)
listed entities from which	Limited (Listed)	ii) HT Digital Streams
the person has resigned	iii) Next Mediaworks Limited	Limited
in the past three years)	(Listed)	iii) HT Mobile Solutions
{excluding foreign	,	Limited
companies}#	iv) Next Radio Limited	
	v) Audit Bureau of Circulation	iv) Mosaic Media
	vi) The Press Trust of India	Ventures Private
	Limited	Limited
	vii) The Indian Newspaper	v) Next Radio Limited
	Society	
	viii) HT Digital Streams Limited	
	Mr. Praveen Someshwar has not	Mr. Sandeep Rao has not
	resigned from any listed entity in	resigned from any listed
	the past three years	entity in the past three
	and past united years	vears
List of the Committees of	HT Media Limited	Next Mediaworks
Board of Directors	i) Audit Committee - Member	Limited
(across all companies) in	'	i) Stakeholders'
which Chairmanship/	ii) Stakeholders' Relationship	Relationship
Membership is held*#	Committee - Member	Committee - Member
listing is field		Communee - Member
	Digicontent Limited	
	i) Stakeholders' Relationship	
	Committee - Member	
	ii) Audit Committee - Member	

	Hindustan Media Ventures Limited	
	i) Stakeholders' Relationship	
	Committee - Member	
	ii) Audit Committee - Member	
	Next Mediaworks Limited	
	i) Stakeholders' Relationship	
	Committee - Chairman	
	ii) Audit Committee - Member	
	Next Radio Limited	
	i) Audit Committee - Member	
No. of Board Meetings	5	Not applicable
attended during FY- 24		

^{*} As per latest disclosure received from the Director.

^{*}In terms of SEBI (Listing Obligations and Disclosure Requirements) Regulations, 2015, only two Committees viz. Audit Committee and Stakeholders' Relationship Committee have been considered.



REACHING MILLIONS ONLINE

ANNUAL REPORT 2023-2024



CORPORATE INFORMATION

Board of Directors

Mr. Priyavrat Bhartia

Chairman (Non-Executive Director)

Mr. Mannu Bhatia
Independent Director

Ms. Suchitra Rajendra Independent Director

Mr. Lloyd Mathias

Independent Director

Mr. Praveen Someshwar Non-Executive Director

Mr. Samudra Bhattacharya
Non-Executive Director

Chief Executive Officer

Mr. Puneet Jain

Chief Financial Officer

Mr. Ajay Sivaraman Nair

Company Secretary

Mr. Arjit Gupta

Statutory Auditor

S.R. Batliboi & Associates LLP, Chartered Accountants

Registered Office

Tel: +91-11-6656 1355

Hindustan Times House, 2nd Floor, 18-20, Kasturba Gandhi Marg, New Delhi – 110001

E-mail: <u>investor@digicontent.co.in</u> **Website:** www.digicontent.co.in

Corporate Office

5th Floor, Lotus Tower, A Block, Community Centre, New Friends Colony, New Delhi-110025 Tel: +91-11 - 6656 1234

Registrar and Share Transfer Agent

KFin Technologies Limited
Ramky Selenium Building, Tower
B, Plot No. 31 & 32, Financial
District, Nanakramguda, Ramky
Serilingampally Hyderabad,
Rangareddy, Telangana, India - 500032
Toll Free No.: 1800-309-4001
Email: einward.ris@kfintech.com

Website: https://www.kfintech.com



To view the report online, please log on to: www.digicontent.co.in

Contents

Corporate Overview

N1 — About Us

Statutory Reports

02 — Management Discussion and Analysis

14 — Board's Report

29 —— Report on Corporate
Governance

Financial Statements

44 — Standalone Financials
Statements

98 — Consolidated Financials Statements

Cautionary Statements

Certain statements in the MDA section concerning future prospects may be forward- looking statements which involve a number of underlying identified / non-identified risks and uncertainties that could cause actual results to differ materially. In addition to the changes in the macro-environment, ongoing global conflicts may pose unforeseen, unprecedented, unascertainable and constantly evolving risk[s], inter-alia, to the Company and the environment in which it operates. The results of these assumptions, relying on available internal and external information, constitute the basis for determining certain facts and figures stated in the report. Since the factors underlying these assumptions are subject to change over time, the estimates on which they are based, are also subject to change accordingly. These forward looking statements represent only the Company's current intentions, beliefs or expectations, and any forward-looking statement speaks only as of the date on which it was made. The Company assumes no obligation to revise or update any forward-looking statements, whether as a result of new information, future events, or otherwise.

Disclaimer: All macro / market data used in the MD&A is primarily based on publicly available sources, and discrepancies, if any, are incidental and unintentional.

ABOUT US

Digicontent Limited (DCL) proudly curates a diverse portfolio tailored to the ever-evolving digital news and media landscape. We excel in content sourcing and play a pivotal role in delivering news, information, and entertainment across a wide array of digital platforms. DCL manages the content and advertising for esteemed English, Hindi, and Business news websites, including Hindustan Times, Hindustan, and Mint, along with their respective mobile applications. We cater to the varied preferences of a broad audience through our vernacular news websites in multiple Indian languages and niche platforms that cover diverse interests and entertainment genres. Driven by our passion for creativity and quality, we are strategically positioned to leverage emerging trends and lead the digital media landscape with content innovation and journalistic credibility.

Key Brands

News









Niche & Interests









healthshots

Vernacular











Management Discussion and Analysis

Indian Economy

India's economy showcased significant growth in FY 2023-24, with the National Statistical Office (NSO) reporting an estimated real GDP growth of 8.2%. This represents a notable increase from the 7.0% growth recorded in FY 2022-23, with the latest fiscal's growth realised on the back of impressive economic performance, driven by extensive public investments in transport and energy infrastructure, along with a vibrant services export sector. The government's strategic focus on capital expenditure played a critical role in this upswing. Infrastructure development, particularly in highways, railways, and airports, has streamlined logistics and enhanced economic and commercial efficiency. This focus not only boosted public investments but also encouraged private sector participation.

During this period, private consumption experienced a resurgence, as evidenced by increased industrial production of consumer durables and higher sales of passenger vehicles and two-wheelers. Improved infrastructure and rising consumer confidence have bolstered the domestic market's recovery.

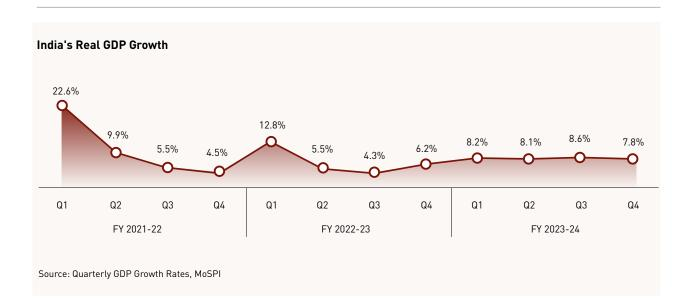
Additionally, the Reserve Bank of India (RBI) continues to support this economic growth with its close monitoring of

medium-term CPI inflation rate. The 2024 Union Budget set a fiscal deficit target of 4.9% of GDP for FY 2024-25, reflecting the government's balanced approach to fiscal consolidation and economic growth.

Despite these positive trends, private consumption has lagged behind other sectors. Indicators such as E-way bills and vehicle sales suggest rising economic activity, yet digital payments and cement output have remained flat. While the stock market has reached new highs, supporting discretionary consumption, uneven growth across sectors poses challenges. Addressing these disparities will require a sustained focus on infrastructure development and strategic fiscal and monetary policies.

India's economic performance in FY 2023-24 has been marked by substantial growth and strategic investments in infrastructure. However, maintaining this momentum and addressing sectoral disparities will necessitate continuous emphasis on infrastructure development and prudent economic policies. The government's balanced approach to managing inflation and fiscal health while supporting growth will be crucial in sustaining India's economic resilience.

Source: India Calling: PWC Report 2023, OECD Economic Outlook, RBI Annual Report 2023-24



Outlook

India's economic outlook for the coming years is highly positive, with GDP growth expected to continue on a strong trajectory. Following a robust growth in FY 2023-24, the economy is set to benefit from substantial public investment and resilient domestic demand for consumer and business services. The government's strategic focus on capital expenditure, especially in transport and energy infrastructure, is likely to further stimulate private investment and enhance economic growth.

Private investments are anticipated to accelerate due to improved global liquidity conditions as central banks worldwide ease their monetary policies. The expected global recovery will bolster exports and increase capital flows, driving higher levels of investment and consumption. This favourable environment may prompt the Indian government to reallocate expenditures, potentially accelerating fiscal deficit reduction and boosting private investment.

The banking and financial sectors are experiencing robust growth, with increased credit demand from retail and SME segments. This trend, combined with strong service exports, supports the positive economic outlook.

Despite the positive outlook, inflation concerns are expected to persist. Demand is likely to outpace supply in the short term, with higher food prices adding pressure to overall price levels. The Reserve Bank of India aims to maintain CPI inflation within its target band of 2-6%, but persistent high food prices may challenge this goal. As private investment increases, the supply side is expected to improve, gradually reducing inflationary pressures. However, inflation rates are projected to remain above the RBI's medium-term target of 4% through FY 2024-25 and FY 2025-26.

The government's efforts to improve fiscal health, are crucial for maintaining economic stability. Strategic fiscal management, continued investment in infrastructure, and structural reforms will be key to sustaining growth, managing inflation, and ensuring sustainable economic development in India.

India's economic outlook for the coming years is optimistic, with strong GDP growth projected. Substantial public investment, resilient domestic demand, and strategic fiscal management will play crucial roles in driving economic growth. While inflation concerns persist, ongoing investments

in infrastructure and structural reforms are expected to support sustained economic development. The government's balanced approach to managing fiscal health and stimulating private investment will be essential in maintaining economic stability and fostering long-term growth.

Source: RBI Annual Report 2023-24

Corporate Overview

Media and Entertainment Industry of India

India's media and entertainment (M&E) industry has experienced significant growth in recent years, driven by diverse segments and innovative platforms. In CY 2023, the sector expanded by 8%, reaching INR 2,317 bn. This growth was primarily fuelled by digital media and online gaming, highlighting a notable shift in consumer preferences towards online content. The emergence of digital platforms has significantly altered traditional media consumption patterns in India.

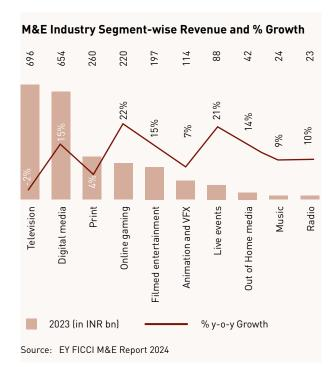
Digital media's contribution to the M&E sector increased to 28% emphasizing the growing dominance of online platforms. The sector's pivot towards digital is clear, with digital media expected to surpass television by CY 2024. This shift underscores the increasing preference for digital content among consumers.

Despite the digital shift, television remains the largest segment within the M&E sector. However, it faced stagnant growth in CY 2023. Traditional media formats, including television, print, radio, and cinema, continued to see growth and profitability, maintaining their popularity due to accessibility and affordability.

The Indian M&E industry is poised for continued growth, driven by digital innovation, resilient traditional media, and evolving consumer preferences. The sector's diverse segments, coupled with the transformative impact of digital platforms, ensure that the industry will continue to thrive and adapt to changing market dynamics.

India's M&E industry has shown remarkable performance, driven by digital media and online gaming. While digital platforms are becoming increasingly dominant, traditional media formats continue to thrive. The sector's diverse segments and adaptability to changing consumer preferences ensure its ongoing growth and evolution.

Source: EY FICCI M&E Report 2024



Outlook

India's media and entertainment (M&E) sector is poised for sustained growth, driven primarily by the rapid expansion of digital and ancillary platforms. As digital media becomes increasingly embedded in daily consumption habits, its contribution to the M&E sector is expected to rise significantly, reflecting shifting consumer preferences and the growing influence of digital platforms in shaping the industry's future.

The dynamic expansion of digital media highlights its increasing dominance within the M&E sector. This growth is a testament to changing consumer behaviours and the widespread adoption of digital platforms for content consumption.

Traditional media, including television, print and radio will continue to grow, supported by their long standing acceptance among the broader market. The increasing popularity of live sporting events and ad-supported video-on-demand platforms will further enhance the sector, driving higher engagement and revenue streams. These formats benefit from their broad reach and ability to attract diverse audiences.

The Indian M&E industry is set to thrive through innovation and evolving consumer preferences. Continued investment in infrastructure and content will be crucial in sustaining this growth trajectory. The sector's ability to adapt to changing

market dynamics and leverage new opportunities will determine its long-term success.

In summary, the future of India's M&E sector looks promising, with digital media leading the charge. The resilience of traditional media, combined with the innovative potential of new platforms, sets the stage for sustained growth and development. As consumer preferences evolve, the industry's ability to meet these demands through strategic investments and innovative approaches will be key to its continued success.

Source: EY FICCI M&E Report 2024

Digital Advertising & Subscription

The digital advertising ecosystem has undergone significant transformations in recent years. The sector experienced remarkable growth in CY 2023, with revenues increasing by 15% to INR 576 bn. The remarkable growth in digital advertising has been primarily driven by e-commerce advertising and social media, with search and social media together comprising 72% of total ad revenues. This shift highlights the increasing reliance on online platforms for reaching target audiences effectively. Performance advertising on platforms like Google, Meta, and various e-commerce sites has played a crucial role, attracting between 800 k and 1 mn small and medium-sized enterprises (SMEs) and long-tail advertisers, who collectively spent over INR 200 bn on digital media.

A significant portion of digital ad revenue comes from SMEs and long-tail advertisers, emphasizing the democratization of advertising opportunities in the digital age. These advertisers, focusing primarily on performance advertising, leverage the extensive reach and targeting capabilities of major platforms like Google and Meta. This approach not only maximizes their advertising budget but also ensures higher engagement and conversion rates, which are vital for their business growth and sustainability.

Digital media has become a key component of advertising strategies across various sectors. Notably, eight advertising categories spent over 30% of their budgets on digital media. This substantial allocation underscores the effectiveness and growing importance of digital platforms in reaching diverse consumer segments. As businesses continue to prioritize digital channels, the advertising landscape is expected to evolve further, driven by innovation and changing consumer behaviours.

In CY 2023, video subscription revenues saw a modest growth of 6%, reaching INR ~73 bn. This slower growth rate was primarily due to premium cricket properties being moved

Corporate Overview

behind paywalls, which deterred some users. As a result, despite an increase in paid subscribers across OTT platforms, the total number of paid video subscriptions decreased by 2 mn, bringing the total paid video OTT subscriptions to 97 mn across 43 mn subscribing households in India.

For video OTT platforms, paying subscribers constituted less than 15% of the total consumer base, while for audio platforms, the figure was under 5%. This indicates a significant opportunity for growth in converting free users to paid subscribers, which could be achieved through enhanced content offerings and better user engagement strategies.

Conversely, audio subscriptions experienced significant growth, with revenues increasing by 55% in CY 2023. The number of paying audio consumers surpassed 7 mn, driven by substantial industry efforts to attract subscribers. This robust growth indicates a rising willingness among consumers to pay for premium audio content, reflecting successful strategies by audio streaming platforms to convert free users into paying subscribers.

Digital news subscriptions generated INR 2 bn, primarily driven by the demand for premium and exclusive content. However, the overall penetration of paying subscribers remained low. India had 456 mn digital news consumers in the reported year, with over 80% of them accessing news through their mobile phones. This trend underscores the widespread adoption of mobile technology for information consumption. The convenience and accessibility of mobile devices have made them the primary medium for digital news, reflecting the changing preferences of Indian consumers towards on-the-go news consumption.

Despite the large audience, monetization of digital news remains a significant challenge. Digital news platforms generated only INR 19 bn in ad revenue and approximately INR 2 bn from subscriptions. This disparity highlights the difficulty in converting high user engagement into substantial revenue. The challenge lies in developing effective strategies to monetize digital content, ensuring that news platforms can sustain their operations and invest in quality journalism.

Addressing these monetization challenges requires innovative approaches. Digital news platforms need to explore diversified revenue models, including premium content subscriptions, partnerships, and enhanced advertising solutions. Focusing on improving user experience and leveraging data analytics to provide personalized content can attract more subscribers and advertisers. Additionally, implementing robust paywalls and offering exclusive content

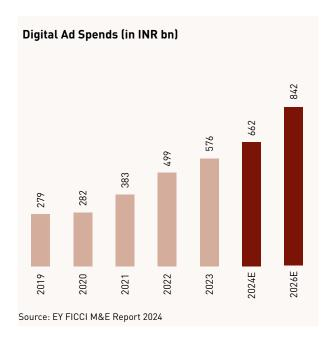
could incentivize users to pay for digital news, contributing to a more sustainable revenue stream for the industry.

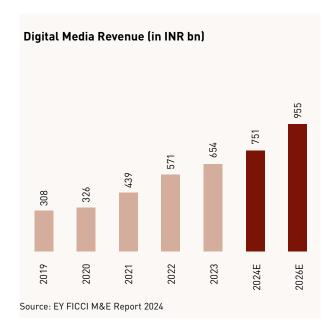
It is estimated that the digital segment will grow to INR 955 bn by 2026, achieving a compound annual growth rate (CAGR) of 13.5%. In CY 2023, it was the second-largest segment, steadily closing the gap with television. It is expected to surpass television to become the largest segment in CY 2024. This growth trajectory underscores the increasing dominance of digital platforms in the media and entertainment landscape.

Digital advertising is projected to grow at a 13.5% CAGR, reaching INR 842 bn by 2026. This growth will be driven by improved governance and the rising importance of digital platforms for advertisers. The shift towards digital advertising reflects the changing media consumption habits, with more businesses recognizing the value of targeting consumers through online channels.

Subscription revenues in the digital segment are expected to grow at a 13% CAGR, reaching INR 114 bn by CY 2026. This growth will be influenced by the increasing focus on ad-supported platforms, which offer consumers free or lower-cost access to content while generating revenue through advertisements. As digital platforms continue to innovate and improve their offerings, the subscription base is likely to expand, contributing to the overall growth of the digital segment.

Source: EY FICCI M&E Report 2024, Dentsu E4M Digital Advertising Report 2024





Company Overview

Digicontent Limited (DCL) is a leader in providing comprehensive content-sourcing services. Together with its wholly-owned subsidiary HT Digital Streams Ltd. (HTDSL), DCL maintains a diverse product portfolio, playing a crucial role in distributing content across various digital media platforms. With its strong capabilities, the Company is well-positioned for significant growth in the coming years.

DCL operates in several ventures within the entertainment and new-age digital sectors. The Company manages news and media content, as well as advertising time and space on prestigious news websites such as 'hindustantimes.com,' livemint.com,' and 'livehindustan.com.' Additionally, DCL's product offerings extend to mobile applications associated with these websites, enhancing their digital footprint and accessibility.

Beyond English language news and business content, DCL also provides vernacular digital news and media content across multiple Indian languages, catering to a broad spectrum of consumers. This strategic approach not only broadens their audience base but also reinforces DCL's commitment to serving diverse linguistic communities, solidifying its presence in the digital media landscape.

Key Product Portfolio

Digital Content Business

DCL's primary websites include 'hindustantimes.com,' 'livemint.com,' and 'livehindustan.com,' delivering

English general news, business news, and Hindi general news, respectively. Each core site offers section-level categorization, extending beyond general news to provide comprehensive coverage on various topics. Niche sites such as HT Auto, HT Tech, Desimartini and Healthshots cater to specific user cohorts, addressing specialized interests and needs.

To further broaden its reach, DCL has introduced regional language websites that cater to local audiences in their native languages. This strategic expansion allows the Company to connect with a more diverse audience, providing news and content that resonate with regional preferences and cultural nuances. By offering content in multiple languages, DCL ensures greater accessibility and engagement across India's vast linguistic landscape.

hindustantimes.com

hindustantimes.com is a premier Indian news website offering extensive coverage of national and international news, politics, business, sports, entertainment, lifestyle, and technology. As the digital extension of the esteemed Hindustan Times newspaper, the site provides in-depth analysis, expert opinions, and real-time updates on current events. Renowned for its journalistic integrity, hindustantimes.com features a rich array of multimedia content, including videos, podcasts, and interactive features, making it a trusted source of reliable and engaging news for millions of readers globally.

hindustantimes.com has firmly established its position in the evolving market for digital news and information consumption in India, reaching an ever-growing number of monthly active users. Unlike many competitors, it has positioned itself as a serious news destination without voyeurism and sensationalism. In an era dominated by concerns over fake news and the need for fact-checking, hindustantimes.com stands out as a credible and authentic news source.

hindustantimes.com has not only attracted a substantial domestic audience but has also seen increased traction from international markets, particularly the U.S. and Canada. It remains the leading publisher on YouTube among English news video publishers. Noteworthy advancements in technology and design highlight the website's commitment to delivering personalized user experiences, further enhancing its appeal to a global audience.

Ranked No. 3

English news site*

(*based on Mar'24 unique users as per ComScore)

livehindustan.com

livehindustan.com, with a vast user base, is a leading Hindi news and information website. It consistently ranks among the top platforms for Hindi news consumers online. The website offers exclusive multimedia content crafted by its dedicated online editorial team and updated continuously to provide the latest news. Livehindustan.com leverages the legacy strengths of its print flagship brand, delivering credible and authentic content to a loyal audience.

livehindustan.com excels in real-time content delivery, addressing the diverse needs of its audience. The website focuses on key content categories such as entertainment, astrology, cricket, and news stories. It offers a smart and interactive multimedia experience, enriching user engagement and retention. The platform's ability to provide timely updates and relevant information makes it a preferred destination for Hindi news consumers.

The platform capitalizes on hyperlocal content to meet the demands of its Hindi-speaking audience. This approach ensures that the content resonates with users familiar with the Hindi language, enhancing their connection to the website. By catering to regional preferences and providing a personalized user experience, livehindustan.com continues to strengthen its position as a leading Hindi news source.

Ranked No. 3

Hindi news site*

(*based on Mar'24 unique users as per ComScore)

livemint.com

livemint.com stands as one of India's foremost business and market news platforms, offering insightful analyses and actionable information. Established 17 years ago, the brand has grown to provide comprehensive coverage through its presence across print, web, app, podcast, video, and newsletters. livemint.com ranks among India's top business news website in terms of audience engagement.

The dedicated online editorial team ensures real-time content generation, along with evolving coverage on all aspects business. Users are offered an immersive media experience with long-form articles, videos, podcasts, and newsletters. livemint.com prioritizes personalization to enhance the user experience, employing engaging market-oriented widgets to sustain user engagement. This multifaceted approach allows users to access information in various formats, catering to their diverse preferences.

livemint.com has undertaken various initiatives aimed at enriching the user experience. These include continuing partnerships with esteemed organizations, revamping both the app and website to improve user engagement, and enhancing personalization features to tailor content to individual preferences. Further, the platform has implemented several initiatives to enhance the user experience. These include offering bundled subscriptions with leading global media business publications, improving both the app and web platform, and utilizing artificial intelligence for personalized content. By focusing on user-centric improvements and strategic content delivery. livemint.com maintains its position as a leading source of business news in India.

Ranked No. 3

Corporate Overview

Business news site*

(*based on Mar'24 unique users as per ComScore)

healthshots.com

healthshots.com is a leading digital platform catering to the health and wellness needs of India's GenZ and millennial women. Since its launch, the platform has gained significant popularity, boasting a considerable audience of monthly active users. Available in both English and Hindi, healthshots. com provides customized and credible content on holistic wellness, making it a trusted resource for preventive health information.

The website offers expert-backed information across a wide range of health topics, ensuring users receive reliable and actionable advice. healthshots.com also hosts 'She Slays,' an awards event featuring prominent businesswomen, national figures, and influencers. This event highlights the achievements of women and adds to the platform's appeal. Additionally, the website leverages engaging photo stories and web stories, covering various intriguing subjects to enhance user engagement and retention.

By focusing on holistic wellness, healthshots.com addresses the diverse health needs of its audience. The platform's commitment to providing expert-backed, preventive health information ensures that users have access to valuable insights and advice along with a dedicated AI chatbot to address user's health queries and an array of wellness tools that further enrich the user experience, making healthshots. com a comprehensive destination for health and wellness content tailored specifically for young women in India.

desimartini.com

desimartini.com is a prominent entertainment website dedicated to Bollywood enthusiasts and movie lovers in India. It offers a diverse range of content, including the latest news, reviews, and updates on movies, celebrities, and TV shows. Known for its engaging and user-friendly platform, desimartini.com enables users to rate and review movies, providing a community-driven perspective on the latest releases.

The site features trailers, interviews, and exclusive behindthe-scenes content, making it a comprehensive destination for entertainment aficionados. Users can access a wide array of multimedia content that enhances their experience and keeps them informed about the latest happenings in the entertainment world.

desimartini.com stands out for its community engagement, allowing users to actively participate by rating and reviewing movies. This interactive feature fosters a sense of community among movie lovers and provides valuable insights into the latest releases from a user perspective. By connecting fans with the vibrant world of Indian cinema, Desimartini.com continues to be a go-to source for Bollywood and entertainment news.

HT Tech

HT Tech is a premier destination for tech enthusiasts. providing the latest information on product launches. cutting-edge gadgets, upcoming releases, and insightful reviews to aid in informed purchase decisions. Catering to the discerning needs of its audience, HT Tech has established itself as one of the best in the technological sector. The YouTube channel of HT Tech offers comprehensive insights, comparisons, and updates on new launches, focusing on cutting-edge products. This content is widely distributed across social media platforms, reaching a diverse audience across various locations. The channel's engaging and informative videos make it a valuable resource for tech lovers seeking the latest trends and developments in technology. HT Tech ranks among the go-to online destinations in tech category, underscoring its prominence and influence in the industry. By consistently delivering high-quality content that resonates with its audience, HT Tech has built a loyal following. Its commitment to providing detailed and reliable information ensures that tech enthusiasts have a trusted source for all their technology-related inquiries and updates.

HT Auto

HT Auto is a premier destination for automotive news and reviews, providing the latest updates and expert insights into the automotive industry. Covering a wide array of topics, the website includes new vehicle launches, detailed expert reviews, comprehensive comparisons, industry trends, and technological advancements. Designed to cater to both automotive enthusiasts and industry professionals, HT Auto offers authoritative content and high-quality multimedia.

The website's user-friendly interface ensures easy navigation, and its commitment to providing reliable, upto-date information has established HT Auto as a trusted resource in the automotive world. Whether users are seeking the latest news, in-depth analyses, or practical advice, HT Auto serves as a go-to source for all things automotive. The platform's detailed and expert-driven content ensures that users receive thorough and accurate information to stay informed about the dynamic world of automobiles. HT Auto has successfully built a strong social media presence, remaining among the top auto categories in India. This presence enhances its reach and influence, allowing it to engage with a wider audience. By consistently delivering high-quality content and leveraging social media, HT Auto has solidified its position as a leading platform for automotive news and insights.

HT Vernacular Languages

The Company is steadily fortifying its position in regional markets through HT Bangla, HT Tamil, HT Telugu, HT Kannada, and HT Marathi. These portals cover local news and contribute significantly to regional language journalism in India. By operating in various languages, the Company has seen substantial growth in the number of users and page views across all these platforms.

HT Vernacular Language offerings cover a wide range of topics, including astrology, entertainment, sports, and cricket. This diverse content has gained acclamation and traction among users, reflecting the Company's ability to cater to regional preferences and interests effectively. The comprehensive coverage ensures that audiences receive relevant and engaging information in their preferred language. Through these regional platforms, the Company is enhancing its reach and influence in local markets. The growth in user numbers indicates a successful strategy in

Corporate Overview

regional language journalism, solidifying the Company's position as a leader in providing localized content. By continuing to expand and improve its regional offerings, the Company is poised to further strengthen its presence in India's diverse media landscape.

Digital Subscription Business

The subscription business of Digicontent Limited (DCL) revolves around offering premium content and services to subscribers for a recurring fee. This model provides readers with exclusive access to in-depth articles, adfree experiences, newsletters, and other specialized features. DCL offers subscription services for its core digital platforms—Hindustan Times, Mint, and Hindustan available on both the website and app. Subscribers benefit from premium and exclusive content on each platform, along with a personalized browsing experience.

The number of subscribers has shown significant growth across all core platforms. This growth in subscribers and associated revenue highlights the increasing value that users place on accessing exclusive, high-quality content. Improved user funnel strategies, cohort-level targeting, and B2B partnerships have been key drivers of this growth.

DCL's strategic partnerships with prestigious publications of global repute, has enhanced the value of its subscription offerings by bundling premium content. These collaborations ensure the delivery of quality content and have contributed to DCL's strong market position. Overall, the Company is poised to be among the top players in the industry, reflecting its successful subscription strategy and commitment to providing exceptional content to its users.

Editorial Highlights

hindustantimes.com

The platform has rolled out several editorial initiatives in FY 2023-24 aimed at enhancing news delivery and editorial quality. A major focus has been on ensuring timely and accurate reporting to establish itself as the leading source for breaking news. This effort involves rigorous factchecking protocols and leveraging a vast network of print reporters to deliver news as it happens. By emphasizing the importance of being the first to report on key events without compromising accuracy, hindustantimes.com aims to maintain its credibility and reliability.

The platform has also implemented robust editorial standards and quality control measures to minimize inaccuracies in reporting. This includes more intensive

training for journalists and editors and the use of advanced digital tools to catch errors before publication. These steps have significantly reduced errors, thereby enhancing the overall quality of the news content. Additionally, the website has expanded its news coverage both geographically and in terms of topic depth. This includes more detailed coverage of international news, business, trends, and lifestyle, aiming to cater to a broader audience and provide comprehensive news coverage.

Social media engagement has been another area of focus for hindustantimes.com. The platform has boosted its capabilities in breaking news with faster updates and realtime engagement with its audience through social media. This strategy has positioned it above its competitors in social media engagement, allowing it to reach readers immediately as news unfolds. By utilizing social media platforms effectively, it has enhanced its ability to engage with a wider audience and deliver timely news updates.

Over the past year, several special coverages have been delivered that have significantly impacted its readership. One of the major events covered was the inauguration of the Ram Mandir, which included elaborate pre-consecration rituals and attendance by various celebrities and political figures. This extensive coverage captured the cultural and political facets surrounding the inauguration, drawing significant attention from readers.

The coverage of the Cricket World Cup was another highlight, where hindustantimes.com provided detailed updates, analyses, and live scores. This comprehensive coverage made it a go-to source for cricket enthusiasts worldwide during the tournament period. Additionally, the end-ofyear celebrations were marked by a special feature on New Year's Eve, which included best wishes, quotes, and images, catering to the festive spirit of its readers.

During the board exam season from April to June, last year, it offered unparalleled coverage, providing students and parents with essential updates, tips, and result announcements. This made it a critical resource during the exam period, boosting engagement on the platform. These special coverages not only increased readership but also underscored hindustantimes.com's commitment to covering a wide range of topics that resonate with a diverse reader base.

livehindustan.com

Throughout the year, livehindustan.com covered a plethora of news and delivered engaging content to its online reader

base. The platform provided comprehensive coverage of the Assembly Elections, offering voters insightful analysis, live updates, candidate profiles, and results. This detailed approach ensured that the audience stayed informed and engaged throughout the crucial election period. For cricket fans, a dedicated IPL page was created, featuring live scores, match reports, expert commentary, and player profiles. This one-stop shop kept fans updated on all the action, catering to their enthusiasm for the sport.

Another significant initiative was the launch of a special microsite dedicated to the Ram Mandir in Ayodhya. This immersive experience explored the rich history of Ayodhya, tracing its significance and the legal battles that shaped its journey. The comprehensive page provided readers with an in-depth understanding of the cultural and historical context of the Ram Mandir.

Several engaging and interactive features were introduced to enhance user experience. The Surkhian Quiz, a year-end quiz contest, ran for 30 days and saw participation that helped boost user engagement and provide an entertaining way for readers to interact with the platform.

Additionally, Anokhi Magazine was launched as a dedicated subsection of the Lifestyle section on livehindustan.com. This serves as a central hub for all Anokhi magazine's print stories and has the potential to become a prominent lifestyle digital destination. This initiative expands the platform's lifestyle content, catering to readers' diverse interests.

During the Holi festival, the platform offered an interactive game called "Play Holi with Kanha." Users could choose colours to virtually paint Lord Krishna and share their colourful creations on social media. This engaging feature provided a fun and festive way for users to interact with the platform and share their experience with friends and family. These initiatives highlight Hindustan's commitment to providing comprehensive, engaging, and interactive content to its readers.

livemint.com

During the reported year, livemint.com completely overhauled its processes, streamlined communications, and reorganized team structures. The platform focused on breaking news, analysis, and trends, emphasizing the addition of value to

each story. This steadfast approach significantly improved the platform's performance and reader engagement.

For its annual special features' coverage, the business news portal concentrated on the most critical and impactful aspects of the of Indian economic story i.e. Budget and Elections. This focused approach on high-impact events demonstrated the effectiveness of quality over quantity – and such a targeted & detailed coverage resonated with readers helping garner credible surge in user engagement across key performance metrics and helped solidifying its position as a trusted news source.

Marketing and Sales

The marketing function is dedicated to driving the Company's Key Performance Indicators (KPIs), with a focus on metrics such as awareness, brand preference, and brand imagery for each core website. The Company aims to enhance brand funnels by progressing from mere awareness to becoming the most frequently used brand. Efforts are made to reduce reliance on search channels and encourage user engagement through subscriptions to the Company's websites.

The Company has developed an effective strategy to identify important consumer drivers within the brand funnels and implement relevant campaigns to enhance them. Marketing efforts are undertaken to recognize drivers and barriers for product adoption, with the goal of reinforcing positive perceptions among consumers. Significant event coverages are leveraged to enhance brand presence, and the marketing team promotes various digital Intellectual Properties (IPs) to the existing user base through appropriate channels, ensuring continued engagement and value delivery.

In the near term, hindustantimes.com aims to elevate its brand and increase user engagement through various campaigns, including brand awareness for Hindustan Times's 100-year celebration and deep focus on growing number of sporting events as well as upcoming state elections season. The business portal livemint.com looks to focus on boosting brand awareness and leadership imagery with campaigns around Annual Budget implications and associated finance business coverage, and India's heating equity market. The Hindi digital publication livehindustan.com plans to enhance its market leader image and promote engagement-driven events like the Education Olympiad and Fitness Doublothon that have become annual staple among its audience base.

On the sales front, the Company focused on strengthening direct sales initiatives, leading to significant growth in direct-led advertising sales and an increased share of overall advertising revenue. Efforts were directed towards expanding client coverage, increasing revenue per client, and improving eCPMs (effective cost per mille). The Company enhanced ad volumes by fostering strong client relationships and maximizing returns from top clients.

Additionally, the Company upgraded its targeting capabilities and technology to enhance user experience. Key advertisers and partners were onboarded on both direct and programmatic fronts, supported by a new pricing strategy that surpassed industry standards. The fiscal year under consideration saw expanded client coverage across various regions and notable growth in eCPMs. The ongoing momentum from commercial events and branded content initiatives is expected to drive continued growth in direct advertising revenue.

Financial Overview (Consolidated)

Revenue from Operations

The Company's revenue from operations stood at INR 415 crore in FY 2023-24 posting a rise of 18.7% as compared to INR 349 crore in FY 2022-23.

Profitability

During the fiscal year under review, the Earnings before Interest, Tax and Depreciation (EBITDA) margin increased to 11.7% as compared to 5.7% in FY 2022-23 on the back of steeper increase in revenue coupled with modest rise in operating costs. On similar lines, the Profit after Tax (PAT) margin improved to 1.4% in FY 2023-24 from -3.6% in FY 2022-23. Return on Networth could not be ascertained due to negative Net Worth of the Company in both fiscal years FY 2023-24 and FY 2022-23.

Earnings per Share

Earnings per Share (EPS) for FY 2023-24 came in at INR 1.0 as compared to INR -2.2 in FY 2022-23, on the back of rise in profitability for the concluded fiscal year.

Debtors Turnover Ratio

Debtors Turnover Ratio increased to 6.1 times in FY 2023-24 from 5.8 times in FY 2022-23 due to relatively higher rise in operating revenue vis-à-vis average accounts receivables.

Inventory Turnover Ratio

Inventory Turnover ratio could not be ascertained as the Company does not hold inventory.

Interest Coverage Ratio

Interest Coverage Ratio improved to 1.7 times in FY 2023-24, from 0.2 times in FY 2022-23, on account of increase in EBIT level profitability and only a mild rise in interest expense.

Current Ratio

Corporate Overview

Current Ratio continued to further increase to 1.6 times in FY 2023-24, from 1.2 times in FY 2022-23, primarily on account of increase in current assets and reduction in borrowings led current liabilities.

Debt Equity

Debt Equity Ratio stood at 77.1 for FY 2023-24 albeit on a low equity base, while the ratio could not be ascertained for FY 2022-23 due to negative shareholder's equity.

Debt Service Coverage Ratio

Debt Service Coverage Ratio also further improved during the fiscal FY 2023-24 to 2.7 times, on the back of rise in EBIT level profitability, as compared to 0.3 times in FY 2022-23.

Return on Capital Employed

Return on Capital Employed rose to 34.8% in FY 2023-24 owing to EBIT level profitability improvement, as compared to 4.4% in the prior fiscal FY 2022-23.

Return on Equity

Return on Equity stood at 500% for FY 2023-24 albeit on a low equity base, while the ratio could not be ascertained for FY 2022-23 due to negative shareholder's equity.

Human Resources

Digicontent Ltd. (DCL) acknowledges the relentless efforts of its workforce in driving the Company to new heights. To ensure the value of its employees is never undermined, DCL is committed to cultivating a dynamic workforce through talent acquisition, management, and development initiatives. Human Resource (HR) plays a key role in shaping organizational culture and advancing the Company's objectives, aspiring to create an exceptional work environment characterized by inclusivity, performance, forward-thinking, and ongoing progress.

To facilitate employee development, DCL provides a comprehensive range of benefits, including competitive health insurance, long-term bonuses, internal job postings, and tailored career growth programs. An employee engagement survey is conducted to gather feedback, and a robust recognition and rewards program acknowledges employee contributions and achievements. The Company is dedicated to maintaining a healthy, safe, and unbiased environment.

DCL believes in the holistic development of its employees and promotes their overall well-being through various initiatives. To promote overall well-being, DCL introduced various initiatives such as engaging activities for health and mental wellness, team sports events, and challenges that foster employee participation, camaraderie, and team spirit.

By implementing engagement strategies that foster a holistic organizational culture, upskill the workforce, and encourage collaboration, the Company aims to be an employer of choice. DCL is dedicated to elevating productivity and engagement, especially within a hybrid work environment, by establishing clear Key Performance Indicators (KPIs) and providing tools for excellence. This approach fosters healthy connections with employees, improves morale, and incorporates engaging activities designed to enhance customer service through both physical in-office sessions and remote interactions.

The employee strength of the Company, along with its subsidiaries, stood at 1,676 as on March 31, 2024.

Safety of Women at Workplace

The Company has established a robust policy in line with the Sexual Harassment of Women at Workplace (Prevention, Prohibition, and Redressal) Act and Rules 2013. The Company is committed to creating a safe, equitable, and healthy work environment for its employees.

Strict measures are in place to prevent and address sexual harassment, with policies easily accessible to all employees. An internal committee handles issues related to women's safety, underscoring the Company's dedication. Regular training programs for employees and committee members ensure awareness and compliance, fostering a culture of respect and safety.

In FY 2023-24, DCL received no complaints, highlighting its effectiveness in providing a secure workplace for women. This

outcome reflects the Company's commitment to maintaining a safe and supportive environment for all employees.

Risk Management

The Company has established a robust risk management framework to identify and mitigate risks from both external and internal sources. Periodic risk assessments evaluate financial, operational, sectoral, sustainability, information, and cyber security risks to determine their potential impact on the business. Recognizing the inherent risks of cyber threats and data breaches, which could damage the Company's reputation, DCL also considers the challenges posed by dynamic regulatory frameworks and increased competition from OTT platforms and social media applications. The reliance on third-party cookies for targeted advertising and declining readership further underscores the need for proactive risk management.

To foster innovation and compete effectively, DCL emphasizes delivering mobile-friendly content and expanding its reach into new segments and geographic areas. The Company is transitioning towards emerging content delivery formats like live blogs, gamification, podcasts, and vernacular websites to cater to evolving consumer preferences.

DCL has implemented comprehensive security measures, including multi-factor authentication, EDR (Next Generation Antivirus), CASB (Cloud Access Security Broker), and DLP (Data Leakage Protection) solutions. A 24/7 Security Operations Centre (SOC) team is in place to address potential risks, along with routine vulnerability assessments and penetration testing, and IT security awareness training for employees.

To enhance data accumulation capabilities, the Company has developed the proprietary "HT One Audience" database program to build user profiles. To mitigate talent-related risks, DCL has implemented employee engagement initiatives such as regular leadership town halls, tailored recognition and reward programs, and an AI-powered Learning Management System (LMS). The Company has also embraced Generation AI (GenAI) for content creation, establishing an in-house team dedicated to structured experimentation.

Internal Control

Digicontent Ltd. (DCL) has implemented a robust internal control system tailored to its scale, business scope, and operational intricacies. This framework includes a clearly

defined organizational structure with a precise authority and responsibility matrix, supported by comprehensive policies, guidelines, and procedures for each business area and function. These controls aim to protect the Company's and stakeholders' assets and interests while ensuring strict compliance with policies, procedures, and regulatory frameworks. A structured Code of Conduct (CoC) and Whistleblower mechanism, approved by the Board of Directors, are in place, with a dedicated CoC Committee overseeing and evaluating complaints, reporting to the Audit Committee when necessary.

The Company leverages technology and automated controls to strengthen its control framework, using a robust Enterprise Resource Planning (ERP) system integrated with Customer Relationship Management (CRM) applications and ad scheduling systems for accounting across various revenue streams. The Shared Service Centre (SSC) centralizes processes and activities to enhance operational efficiency. These integrated systems ensure the reliability of financial and operational data through system-driven control mechanisms, minimizing manual intervention, ensuring segregation of duties, and enforcing stringent controls.

DCL conducts regular operational and IT audits to assess adherence to established processes and controls. The internal audit function, supported by external audit firms, performs comprehensive risk-focused audits to evaluate the effectiveness of the internal control structure across all functions. Additionally, a centralized Revenue Assurance function at the group level streamlines and fortifies revenue recognition controls. An internal financial control framework periodically evaluates the effectiveness of controls across critical processes, including rigorous testing and rationalization of existing controls. The Company also employs a workflow-based online compliance management tool and has a concurrent audit mechanism for diligent compliance oversight. An Audit Committee reviews internal control systems, accounting processes, financial information, internal audit findings, and other pertinent areas to ensure their adequacy and effectiveness.

Way Ahead

Corporate Overview

The Company aims to capitalize on the thriving digital media industry by focusing on advertising revenue growth and exploring avenues of high-potential non-advertising revenue streams. For advertising, the Company looks to enhance client outreach and conversion through integrated selling channels, expand its market coverage across critical user cohorts, and increase emphasis on branded content and native format sales. Additionally, DCL plans to create and execute flagship events under its premium news platform brands to bring together renowned stakeholders under one umbrella. The Company will further boost revenue by looking to adding new ad partners, improving performance in critical markets, optimizing ad delivery, and experimenting with different ad formats.

On the non-advertising front, DCL shall work to intensify efforts in the subscription business, driving growth through multi-channel sales of digital subscriptions. The Company continues to focus on diversifying product categories and the overall portfolio on offer under its subscription catalogue. Furthermore, the Company continues to explore growth avenues beyond the realms of traditional subscription via innovative partnerships and product builds. These strategies aim to unlock new revenue streams and strengthen DCL's position in the digital media landscape.

Overall, the Company looks to put in place a wholistic approach designed to unlock new revenue streams and reinforce DCL's leadership in the digital media landscape. By focusing on both advertising and non-advertising avenues, the Company aims to diversify its income sources. Enhanced client outreach, market expansion, and innovative ad formats will drive advertising growth, while new subscription models and transaction-focused products will build strong alternative revenue streams. These initiatives will likely ensure that DCL remains competitive and well-positioned in the rapidly evolving digital media industry.

BOARD'S REPORT

Dear Members,

Your Directors are pleased to present their Seventh Report together with the Audited Financial Statements (Standalone & Consolidated) for the financial year ended on March 31, 2024.

FINANCIAL RESULTS

Your Company's performance during the financial year ended on March 31, 2024, along with previous year's figures is summarized below:

(₹ in Lacs)

Particulars	Standalo	ne	Consolidated	
Particulars	2023-24	2022-23	2023-24	2022-23
Total Income	253	248	41,729	35,476
Earnings /(Loss) before interest, tax, depreciation and	(167)	(272)	4,871	2,035
amortization (EBITDA) from continuing operations				
Less: Depreciation	-	1	1,847	1,729
Less: Finance cost	1,330	1,161	1,754	1,543
Profit/(Loss) before tax from continuing operations	(1,497)	(1,434)	1,270	(1,237)
Less: Tax Expense				
Current tax	-	-	847	148
Deferred tax charge/(credit)	-		(151)	(100)
Total tax expense	-	<u> </u>	696	48
Profit/(Loss) for the year from continuing operations	(1,497)	(1,434)	574	(1,285)
Profit/(Loss) for the year	(1,497)	(1,434)	574	(1,285)
Add: Other Comprehensive Income (net of tax)				
 Items that will not to be reclassified to Profit /(Loss) 	4	4	134	133
 Items that will be reclassified to Profit /(Loss) 	-	-	-	
Total Comprehensive Income/(Loss) for the year (net of tax)	(1,493)	(1,430)	708	(1,152)
Opening balance in Retained Earnings	(6,171)	(4,742)	(8,699)	(7,548)
Add: Profit/(Loss) for the year	(1,497)	(1,434)	574	(1,285)
Less: Items of other Comprehensive Income recognized	-	-	-	-
directly in Retained Earnings				
Re-measurements of post-employment benefit obligation (net of tax)	2	5	132	134
Total Retained Earnings	(7,666)	(6,171)	(7,993)	(8,699)

DIVIDEND

Your Directors have not recommend any dividend on the Equity Shares of the Company for the financial year ended on March 31, 2024.

COMPANY PERFORMANCE AND FUTURE OUTLOOK

A detailed analysis and insight into the financial performance & operations of your Company for the year under review and future outlook is appearing under the Management Discussion and Analysis Report, which forms part of the Annual Report.

RISK MANAGEMENT

Your Company has an established risk management framework to identify, evaluate and mitigate business risks. The identified risks and appropriateness of management's response to significant risks are reviewed periodically by the Audit Committee. A detailed statement indicating development and implementation of a Risk Management policy for the Company, including identification of various elements of risk, is appearing in the Management Discussion and Analysis Report.

Corporate Overview

SUBSIDIARY AND ASSOCIATE COMPANY

During the year under review and as at the end of the reporting period, your Company has one wholly-owned material subsidiary company namely, HT Digital Streams Limited (HTDSL). Your Company does not have any associate or joint venture company within the meaning of Section 2(6) of the Companies Act, 2013 ('the Act'), during the year under review.

In terms of the applicable provisions of Section 136 of the Act, Financial Statements of HTDSL for the financial year ended on March 31, 2024 are available on the Company's https://www.digicontent.co.in/wp-content/ uploads/2024/08/HTDS-FS-March-Unsigned-pages.pdf.

A report on the performance and financial position of HTDSL in the prescribed Form AOC-1, is annexed to the Consolidated Financial Statements of the Company and hence, not reproduced here. The 'Policy for determining Material Subsidiary(ies)' is available on the Company's website viz. https://www.digicontent.co.in/wp-content/uploads/2019/07/ Policy-for-detrmining-Material-Subsidiary.pdf#toolbar=0.

The contribution of HTDSL to the overall performance of your Company is outlined in Note no. 34 of the Consolidated Financial Statements of the Company for the financial year ended March 31, 2024.

No subsidiary, associate or joint venture has been acquired /ceased/ sold/ liquidated during the financial year ended on March 31, 2024.

DEPOSITORY SYSTEM

The Company's equity shares are compulsorily tradeable in electronic form. As on March 31, 2024, 99.999% of the Company's total paid-up capital representing 5,81,86,723 equity shares are in dematerialized form.

DIRECTORS AND KEY MANAGERIAL PERSONNEL

Directors

The Board of Directors, on the recommendation of Nomination & Remuneration Committee (NRC) and after considering the integrity, expertise and experience of Ms. Suchitra Rajendra (DIN:07962214) and Mr. Mannu Bhatia (DIN:10192896), accorded its approval to the following:

(a) re-appointment of Ms. Suchitra Rajendra as an Independent Director of the Company, not liable to retire by rotation, for second term w.e.f. April 01, 2024 till March 31, 2029, which was approved by the

- members at the Annual General Meeting (AGM) held on September 19, 2023; and
- appointment of Mr. Mannu Bhatia as an Independent Director of the Company, not liable to retire by rotation, for a period effective from April 01, 2024 till March 31, 2029, which was approved by the members via postal ballot on June 12, 2024

During the year under review, the tenure of Mr. Vivek Mehra (DIN: 00101328) as an Independent Director of the Company has expired on March 31, 2024.

Mr. Samudra Bhattacharya (DIN: 02797819), Non-Executive Director shall retire at the ensuing AGM of the Company.

The Board of Directors based on the recommendation of NRC, recommended the appointment of Mr. Sandeep Rao (DIN: 08711910) as a Non-Executive Director of the Company, liable to retire by rotation, w.e.f. September 23, 2024, to the members at ensuing AGM. The Company has received notice in writing under Section 160 of the Act from a member proposing candidature of Mr. Rao for the office of Non-Executive Director. Your Directors commend the appointment of Mr. Rao as a Non-Executive Director, for approval of the members, at the ensuing AGM.

In accordance with the applicable provisions of the Act, Mr. Praveen Someshwar (DIN:01802656), Director liable to retire by rotation at the ensuing AGM, being eligible, has offered himself for re-appointment. Your Directors commend the re-appointment of Mr. Someshwar as Director, for approval of the members, at the ensuing AGM.

The disclosures in respect to appointment/re-appointment of Directors as required under Regulation 36 of SEBI (Listing Obligations and Disclosure Requirements) Regulations, 2015 ('SEBI Listing Regulations') and the Secretarial Standards on General Meeting ('SS-2') are given in the Notice of ensuing AGM, forming part of the Annual Report.

The Independent Directors of the Company have confirmed that they:

- meet the criteria of independence as prescribed under the Act and SEBI Listing Regulations;
- b) abide by the code of Independent Directors as provided in the Schedule IV of the Act; and
- have registered themselves with the databank of Independent Directors maintained by the Indian Institute of Corporate Affairs.

In the opinion of the Board, there has been no change in the circumstances which may affect the status of an Independent Directors of the Company and also they hold highest standards of integrity and possess requisite expertise and experience required to fulfill their duties as an Independent Directors.

All the Directors have confirmed adherence to the Company's 'Code of Conduct'.

Your Company recognizes that Board diversity is a pre-requisite to meet the challenges of globalization, ever-evolving technology and balanced care of all stakeholders and therefore has appointed Directors from diverse backgrounds. Your Company has a Woman Director (Independent Director) on its Board as per the requirement of Section 149(1) of the Act.

Key Managerial Personnel

During the year under review, there was no change in Key Managerial Personnel.

PERFORMANCE EVALUATION

In line with the requirements of the Act and SEBI Listing Regulations, the Board undertook a formal annual evaluation of its own performance and that of its Committees, Directors (including Independent Directors) & the Chairman.

Nomination & Remuneration Committee framed questionnaires for evaluation of performance of the Board as a whole, Board Committees, Directors (including Independent Directors) and the Chairman.

The Directors were evaluated on various parameters such as, value addition to discussions, level of preparedness, willingness to appreciate the views of fellow directors, commitment to processes which include risk management, compliance and control, commitment to all stakeholders (shareholders, employees, vendors, customers etc.), familiarization with relevant aspects of company's business / activities amongst other matters. Similarly, the Board as a whole was evaluated on parameters which included its composition, strategic direction, focus on governance, risk management and financial controls.

A summary report of the feedback of Directors on the questionnaire(s) was considered by the Independent Directors, Nomination & Remuneration Committee and Board of Directors meetings respectively. On the basis of outcome of evaluation questionnaire and discussion of the

Board, the performance of the Board as a whole, Board committees, Directors (including Independent Directors) and the Chairman have been assessed as satisfactory.

A separate meeting of Independent Directors was also held to review:

- Performance of the Non Independent Directors and the Board as a whole:
- Performance of the Chairman of the Company considering the views of other Directors of the Company; and
- Assess the quality, quantity and timeliness of flow of information between the company management and the Board that is necessary for the Board to effectively and reasonably perform their duties.

AUDIT & AUDITORS

Statutory Auditor

M/s. B S R and Associates, Chartered Accountants [Firm Registration No. 128901W] ('BSR') were appointed as Statutory Auditor of the Company, for a term of 5 (five) consecutive years, at the AGM held on August 25, 2020.

The Auditor's Report of BSR on Annual Financial Statements (Standalone and Consolidated) for the financial year ended on March 31, 2024, does not contain any qualification, reservation, adverse remark or disclaimer.

Secretarial Auditor

Pursuant to the provisions of Section 204 of the Act and rules made thereunder, the Board of Directors had appointed Ms. Malavika Bansal, Practicing Company Secretary, (C.P. No. 9159) as Secretarial Auditor, to conduct Secretarial Audit for the financial year ended March 31, 2024. The Secretarial Audit Report of the Company for FY-24 is annexed herewith as "Annexure - A" and it does not contain any qualification, reservation, adverse remark or disclaimer.

Further, Secretarial Audit of the material unlisted subsidiary Company viz. HT Digital Streams Limited for the financial year ended March 31, 2024, as required under Regulation 24A of SEBI Listing Regulations, has been conducted by Mr. N.C. Khanna, Practicing Company Secretary (C.P. No. 5143). The said Secretarial Audit Report is annexed herewith as "Annexure - B" and it does not contain any qualification, reservation, adverse remark or disclaimer.

Corporate Overview

RELATED PARTY TRANSACTIONS

All contracts/ arrangements/ transactions entered into by the Company with related parties during the year under review, were in ordinary course of business of the Company and on arms' length terms. The related party transactions were placed before the Audit Committee for review and/or approval. During the year, the Company did not enter into any contracts/ arrangements/ transactions with related party, which could be considered material in accordance with the Company's 'Policy on Materiality of and dealing with Related Party Transactions' and accordingly, the disclosure of related party transactions in Form AOC-2 is not applicable.

The aforesaid policy is available on the Company's website viz. https://www.digicontent.co.in/wp-content/uploads/2020/04/ RPT-Policy.pdf.

Reference of Members are invited to Note nos. 28 and 29 of the Standalone Financial Statements, which set out the related party disclosures as per IND AS-24.

DIRECTORS' RESPONSIBILITY STATEMENT

Pursuant to Section 134(5) of the Act, your Directors state that:

- (i) in the preparation of the annual accounts for the financial year ended on March 31, 2024, the applicable accounting standards have been followed and there are no material departures;
- (ii) such accounting policies have been selected and applied consistently and judgments and estimates have been made that are reasonable and prudent so as to give a true and fair view of the state of affairs of the Company as on March 31, 2024 and of the loss of the Company for the year ended on March 31, 2024;
- (iii) proper and sufficient care has been taken for the maintenance of adequate accounting records in accordance with the provisions of the Act for safeguarding the assets of the Company and for preventing and detecting fraud and other irregularities;
- (iv) the annual accounts have been prepared on a 'going concern' basis:
- (v) proper internal financial controls were in place and that such internal financial controls were adequate and operating effectively; and
- (vi) systems have been devised to ensure compliance with the provisions of all applicable laws and that such systems were adequate and operating effectively.

DISCLOSURES UNDER THE COMPANIES ACT, 2013

Borrowings and Debt Servicing: During the year under review, your Company has met all its obligations towards repayment of principal and interest on loans availed.

Particulars of investment made and loans/quarantee/ **security given:** The details of investments made and loans/ quarantees/security given, as applicable, are given in note no. 5 of the Standalone Financial Statements.

Board Meetings: A yearly calendar of Board meetings is prepared and circulated in advance to the Directors. During the financial year ended March 31, 2024, the Board met five times on May 17, 2023, July 24, 2023, November 07, 2023, January 15, 2024 and March 28, 2024. For further details regarding these meetings, Members may please refer the Report on Corporate Governance which forms part of the Annual Report.

Committees of the Board: At present, four standing Committees of the Board of Directors are in place viz. Audit Committee, Nomination & Remuneration Committee, Stakeholders' Relationship Committee and Banking & Finance Committee which have been constituted in accordance with the applicable provisions of the Act and SEBI Listing Regulations. During the year under review, recommendations of these Committees, if any, were accepted by the Board of Directors. For further details on the composition of the committees and meetings held during the year, the Members may please refer the Report on Corporate Governance which forms part of the Annual Report.

Remuneration Policy: The Remuneration Policy of the Company on appointment and remuneration of Directors, Key Managerial Personnel (KMPs) & Senior Management, as prescribed under Section 178(3) of the Act and SEBI Listing Regulations, is available on the Company's website viz. https://www.digicontent.co.in/wp-content/uploads/2019/08/ Remuneration-Policy.pdf. The Remuneration Policy includes, inter-alia, criteria for appointment of Directors, KMPs, Senior Management Personnel and other employees, their remuneration structure and disclosures in relation thereto. There was no change in the Remuneration Policy during the year under review.

Vigil Mechanism: The Vigil Mechanism, as envisaged in the Act & rules made thereunder and SEBI Listing Regulations, is addressed in the Company's "Whistle Blower Policy". In terms of the Policy, directors/employees/stakeholders of the Company may report concerns about unethical behaviour, actual or suspected fraud or any violation of the Company's Code of Conduct and any incident of leak or suspected leak

of Unpublished Price Sensitive Information (UPSI). The Policy provides for adequate safeguards against victimization of the Whistle Blower. The Policy is available on the Company's website viz. https://www.digicontent.co.in/wp-content/uploads/2023/05/Whistle Blower Policy.pdf.

Particulars of employees and related disclosures: In accordance with the provisions of Section 197(12) of the Act, read with Rule 5(2) & (3) of the Companies (Appointment and Remuneration of Managerial Personnel) Rules, 2014, details of employee's remuneration forms part of this Report. Having regard to the provisions of the second proviso to Section 136(1) of the Act, the Annual Report excluding the aforesaid information is being sent to the members of the Company. Any member interested in obtaining such information may address their email to investor@digicontent.co.in.

Disclosures under Section 197(12) of the Act, read with Rule 5(1) of the Companies (Appointment and Remuneration of Managerial Personnel) Rules, 2014 is annexed herewith as "Annexure - C".

Annual Return: In terms of Section 92(3) read with Section 134(3)(a) of the Act, the Annual Return (Form MGT-7) for FY 24 is available on the company website viz https://www.digicontent.co.in/wp-content/uploads/2024/08/DCL_Draft-Annual-Return-MGT-7_2024-1.pdf

CONSERVATION OF ENERGY & TECHNOLOGY ABSORPTION

The Company is in the business of Entertainment and Digital Innovation, which does not involve any manufacturing process. Accordingly, most of the information required under Section 134(3)(m) of the Act are not applicable. However, the information, as applicable, is outlined as under:

Conservation of Energy

The Company has taken necessary steps in order to conserve energy wherever possible. There is a heightened effort undertaken to ensure that the available resources are put into optimal utilization and also ensure that energy is conserved at the different locations in which the Company operates. Some of these initiatives are as under:

- Use of energy efficient electronic devices to curtail energy consumption, as much as possible;
- Installation of star rated energy efficient air conditioners; and

 Replacement of conventional lighting system with LED lighting.

Technology Absorption

During the year under review, the Company has not invested in any specific technology apart from the normal end user devices. Also, the Company takes adequate measures at the time of disposing of the device(s) at the end of life of the particular asset.

Foreign exchange earnings and outgo

- Foreign Exchange earned in terms of actual inflows during the year: Nil
- Foreign Exchange outgo in terms of actual outflows during the year: ₹ 26,92,218

SECRETARIAL STANDARDS

Your Directors state that the Secretarial Standards (i.e. SS-1 and SS-2), relating to 'Meetings of the Board of Directors' and 'General Meetings', have been followed by the Company.

CORPORATE GOVERNANCE

The report on Corporate Governance in terms of SEBI Listing Regulations, forms part of this Annual Report. The certificate dated July 22, 2024 issued by Ms. Malavika Bansal, Practicing Company Secretary, is annexed herewith as "Annexure – D".

INTERNAL FINANCIAL CONTROL

Your Company has in place, adequate internal financial controls with reference to the financial statements, which helps in periodically reviewing the effectiveness of controls laid down across all critical processes. The Company has also in place Internal control system which is supplemented by an extensive program of internal audits and their review by the management. The in-house internal audit function, supported by professional external audit firms, conduct comprehensive risk focused audits and evaluates the effectiveness of the internal control structure across locations and functions on a regular basis. The Company also has an online Compliance Management tool with a centralized repository to cater to its statutory compliance requirements.

GENERAL

Your Directors state that during the year under review:

- There were no deposits accepted by the Company under Chapter V of the Act;
- 2. The Company had not issued any shares (including sweat equity shares) to directors or employees of the Company under any scheme;
- 3. The provisions related to Corporate Social Responsibility (CSR), enshrined under Section 135 of the Act, were not applicable on the Company;
- 4. The Company does not have any Employee Stock Option Scheme;
- 5. There was no change in the share capital of the Company;
- The Company had not issued any equity shares with differential rights as to dividend, voting or otherwise;
- The Company has not transferred any amount to the General Reserve;
- 8. The Statutory Auditor and the Secretarial Auditor have not reported any instance of fraud pursuant to Section 143(12) of the Act and rules made thereunder;
- No material changes/commitments of the Company have occurred after the end of the financial year 2023-24 and till the date of this report, which affect the financial position of your Company;
- No significant or material order was passed by any Regulator, Court or Tribunal which impact the 'going concern' status and Company's operations in future;
- 11. There was no change in the nature of business of the Company;
- 12. The Company is not required to maintain cost records as per Section 148(1) of the Act;

- There were no proceedings initiated/ pending against your Company under the Insolvency and Bankruptcy Code, 2016; and
- There was no instance of onetime settlement with any Bank or Financial Institution.

PREVENTION OF SEXUAL HARRASSMENT OF WOMEN AT WORKPLACE

The Company has zero tolerance for sexual harassment at workplace and has adopted a Policy on Prevention of Sexual Harassment at workplace in line with the provisions of the Sexual Harassment of Women at Workplace (Prevention, Prohibition and Redressal) Act, 2013 and Rules framed thereunder. Internal Committee (IC) is in place for all works and offices of the Company to redress complaints received regarding sexual harassment. The Company's policy in this regard, is available on the employee's intranet. The Company conducts regular classroom training sessions for employees and members of IC and has also rolled-out an online module for employees to increase awareness. No instance or complaint was reported to IC during the year under review.

ACKNOWLEDGEMENT

Your Directors place on record their sincere appreciation for the co-operation extended by all stakeholders, including government authorities, shareholders, investors, customers, banks, vendors and suppliers.

Your Directors also place on record their deep appreciation of the committed services of the executives and employees of the Company.

For and on behalf of the Board

Priyavrat Bhartia

Place: New Delhi (Chairman)
Date: July 22, 2024 DIN: 00020603

ANNEXURE – A TO BOARD'S REPORT

SECRETARIAL AUDIT REPORT

For the Financial Year ended March 31, 2024

[Pursuant to Section 204(1) of the Companies Act, 2013 and Rule 9 of the Companies (Appointment and Remuneration of Managerial Personnel) Rules, 2014]

Τo,

The Members.

Digicontent Limited

CIN: L74999DL2017PLC322147

Regd. Office: Hindustan Times House, 2nd Floor,

18-20, Kasturba Gandhi Marg,

New Delhi-110001

I have conducted the secretarial audit of the compliance of applicable statutory provisions and the adherence to good corporate practices by **Digicontent Limited** (hereinafter referred to as 'the Company'), having its Registered Office situated at Hindustan Times House, 2nd Floor, 18-20, Kasturba Gandhi Marg, New Delhi-110001. Secretarial Audit was conducted in a manner that provided me with a reasonable basis for evaluating the corporate conducts/ statutory compliances and expressing my opinion thereon.

Based on my verification of the Company's books, papers, minute books, forms and returns filed and other records maintained by the Company and also the information provided by the Company, its officers, agents and authorized representatives during the conduct of Secretarial Audit, I hereby report that in my opinion, the Company has, during the audit period covering the Financial Year ended on March 31, 2024, complied with the statutory provisions listed hereunder and also that the Company has proper Board processes and compliance mechanism in place to the extent, in the manner and subject to the reporting made hereinafter:

I have examined the books, papers, minute books, forms and returns filed and other records as maintained by the Company for the financial year ended on March 31, 2024, according to the provisions of:

- The Companies Act, 2013 ('the Act') and the rules made thereunder:
- The Securities Contracts (Regulation) Act, 1956 ('SCRA') and the rules made thereunder;

- iii. The Depositories Act, 1996 and the Regulations and Bye-laws framed thereunder by the Depositories with regard to dematerialization of securities and reconciliation of records of dematerialized securities with all securities issued by the Company;
- iv. Foreign Exchange Management Act, 1999 and the rules and regulations made thereunder to the extent of Foreign Direct Investment, however, no FDI inflow observed during the year. Further, there was no transaction of Overseas Direct Investment and External Commercial Borrowings which was required to be reviewed during the period under audit;
- v. The following Regulations and Guidelines prescribed under the Securities and Exchange Board of India Act, 1992 ('SEBI Act'):
 - (a) The Securities and Exchange Board of India (Substantial Acquisition of Shares and Takeovers) Regulations, 2011, including the provisions with regard to disclosures and maintenance of records required under the said Regulations;
 - (b) The Securities and Exchange Board of India (Prohibition of Insider Trading) Regulations, 2015;
 - (c) The Securities and Exchange Board of India (Issue of Capital and Disclosure Requirements) Regulations, 2018 [Not Applicable as the Company has not issued any further share capital during the period under review];

- (d) The Securities and Exchange Board of India (Share Based Employee Benefits and Sweat Equity) Regulations, 2021 [Not applicable as the Company has not offered any shares or granted any options pursuant to any employee benefit scheme during the period under review];
- (e) The Securities and Exchange Board of India (Registrars to an Issue and Share Transfer Agents) Regulations, 1993 regarding the Companies Act and dealing with client to the extent of securities issued [Not applicable as the Company is not registered as Registrar to an Issue and Share Transfer Agent];
- The Securities and Exchange Board of India (Delisting of Equity Shares) Regulations, 2021 [Not applicable as the company has not delisted / proposed to delist its Equity Shares from any Stock Exchange during the period under review];
- (g) The Securities and Exchange Board of India (Buy-back of Securities) Regulations, 2018 [Not applicable as the Company has not bought back/ proposed to 10 buy-back any of its securities during the period under review]; and
- (h) The Securities and Exchange Board of India (Issue and Listing of Non-Convertible Securities) Regulations, 2021 [Not applicable as the Company has not issued any non-convertible securities during the period under review].
- Laws specifically applicable to the industry to which the Company belongs, as identified by the management, are as follows:
 - The Information Technology Act, 2000;
 - The Information Technology (Reasonable security practices and procedures and sensitive personal data or information) Rules, 2011; and
 - Information Technology (The Indian Computer Emergency Response Team and Manner of Performing Functions and Duties) Rules, 2013.

For the compliances of applicable Environmental Laws, Labour Laws & other General Laws, my examination and reporting is based on the records, information and explanations provided by the officers and management of the Company and to the best of my judgment and understanding of the applicability of the different enactments upon the

Company, in my opinion there are systems and processes existing in the Company to monitor and ensure compliance with applicable Environmental Laws, Labour Laws & other General Laws, rules, regulations and guidelines.

I have also examined compliance with the applicable clauses of the following:

- Securities and Exchange Board of India (Listing Obligations and Disclosure Requirements) Regulations, 2015 ["SEBI (LODR) Regulations, 2015"]; and
- Secretarial Standards with respect to Meetings of the Board of Directors (SS-1) and General Meeting (SS-2) issued by the Institute of Company Secretaries of India.

During the period under review, the Company has complied with the provisions of the Act, Rules, Regulations, Guidelines, Secretarial Standards, Circulars, Notification etc. mentioned above.

I further report that:

Corporate Overview

- The Board of Directors of the Company is constituted with the Non-Executive Directors, which includes Woman Director and Independent Directors. The changes in the composition of the Board of Directors that took place during the period under review were carried out in compliance with the provisions of the Act/ SEBI (LODR) Regulations, 2015;
- b) Adequate notice(s) were given to all Directors to schedule the Board/Committee Meetings, agenda and detailed notes on agenda thereto, were sent at least seven days in advance and with requisite compliances for holding of a Board/Committee Meeting at a shorter notice in case of urgency, and a system exists for seeking and obtaining further information and clarifications on the agenda items before the meeting and for meaningful participation at the meeting. Majority decision is carried through, while the dissenting members' views, if any, are captured and recorded as part of the minutes;
- As per the records, the Company has filed all the forms, returns, documents and resolutions as were required to be filed with the Registrar of Companies, SEBI and other authorities; and
- The company has duly complied with the provisions of Regulation 3(5) and 3(6) of SEBI (Prohibition of Insider Trading Regulations), 2015 with respect to maintenance of Structural Digital Database.

I further report that, based on the information provided and the representation made by the Company and also on the review of compliance reports / certificates taken on record by the Board of Directors of the Company, in my opinion, there are adequate systems and processes in the company commensurate with the size and operations of the Company to monitor and ensure compliance with applicable laws, rules, regulations and guidelines.

I further report that during the audit period, the Company has following specific events/actions having a major bearing on the Company's affairs in pursuance of the above referred laws, rules, regulations, guidelines, standards etc.

- (a) Ms. Suchitra Rajendra (DIN:07962214) was re-appointed by the Board in its Board Meeting dated May 17, 2023, as an Independent Director for a second term of 5 consecutive years w.e.f. April 1, 2024, subject to approval of the Members of the Company. The Members accorded their approval to the said appointment at the Annual General Meeting held on September 19, 2023;
- (b) Mr. Vivek Mehra (DIN: 00101328) was re-appointed by the Board in its Board Meeting dated May 17, 2023, as an Independent Director for a second term of 5 consecutive

- years w.e.f. April 1, 2024, subject to approval of the Members at the ensuing Annual General Meeting of the Company. However, he expressed his unwillingness to seek re-appointment as an Independent Director for the second consecutive term. He ceased as an Independent Director on March 31, 2024, consequent to expiry of his first term; and
- (c) Upon recommendation of the Nomination & Remuneration Committee, the Board at its meeting held on March 28, 2024, appointed Mr. Mannu Bhatia (DIN:10192896) as an Additional Director in the category of Independent Director, for a term of 5 years w.e.f. April 1, 2024, subject to approval of the Members of the Company. Notice of Postal Ballot for obtaining member's approval has been circulated for the said appointment.

Malavika Bansal

Practicing Company Secretary
Place: New Delhi FCS: 8231
Date: July 22, 2024 COP No.: 9159
UDIN:F008231F000794643 Peer Review No.: 5419/2024

This report is to be read with 'Annexure' attached herewith and forms an integral part of this report.

Annexure

Τo,

The Members.

Digicontent Limited

CIN: L74999DL2017PLC322147

Regd. Office: Hindustan Times House, 2nd Floor,

18-20, Kasturba Gandhi Marg,

New Delhi-110001

Our Secretarial Audit Report of even date, for the financial year ended on March 31, 2024 is to be read along with this letter:

1. Maintenance of secretarial record is the responsibility of the management of the Company. My responsibility is to express an opinion on these secretarial records based on my audit carried as per applicable auditing standards.

Corporate Overview

- 2. I have followed the audit practices and process as were appropriate to obtain reasonable assurance about the correctness of the contents of the secretarial records. I believe that the process and practices I followed provide a reasonable basis for my opinion.
- I have also relied upon the books, records and documents made available by the Company to us through electronic means and the management explanations and clarifications given to me from time to time in the process of Audit, including on-site inspection of hard copies of secretarial records required to be maintained as per the Companies Act, 2013.
- 4. I have not verified the correctness and appropriateness of financial records and Books of Accounts of the Company.
- 5. Wherever required, I have obtained the Management representation about the compliance of laws, rules and regulations and happening of events etc.
- 6. The compliance with the provisions of all applicable laws and regulations, and to ensure that the systems are adequate and operating effectively is the responsibility of management.
- 7. The Secretarial Audit report is neither an assurance as to the future viability of the Company nor of the efficacy or effectiveness with which the management has conducted the affairs of the Company.

Malavika Bansal

Practicing Company Secretary FCS: 8231

COP No.: 9159

Peer Review No.: 5419/2024

Place: New Delhi Date: July 22, 2024 UDIN:F008231F000794643

ANNEXURE - B TO BOARD'S REPORT

SECRETARIAL AUDIT REPORT

For the Financial Year ended March 31, 2024

[Pursuant to section 204(1) of the Companies Act, 2013 and Rule 9 of the Companies (Appointment and Remuneration of Managerial Personnel) Rules, 2014]

Τo,

The Members

HT DIGITAL STREAMS LIMITED

CIN: U74900BR2015PLC025243 Regd. Office: Budh Marg, P.S. Kotwali, Patna – 800001. Bihar

I have conducted the secretarial audit of the compliance of applicable statutory provisions and the adherence to good corporate practices by **HT Digital Streams Limited** (hereinafter called the 'Company'). Secretarial Audit was conducted in a manner that provided me a reasonable basis for evaluating the corporate conducts/statutory compliances and expressing my opinion thereon.

Based on my verification of the Company's books, papers, minute books, forms and returns filed and other records maintained by the company and also the information provided by the Company, its officers, agents and authorized representatives during the conduct of secretarial audit. I hereby report that in my opinion, the company has, during the audit period covering the financial year ended on March 31, 2024('Audit Period'), complied with the statutory provisions listed hereunder and also that the Company has proper Board-processes and compliance-mechanism in place to the extent, in the manner and subject to the reporting made hereinafter:

I have examined the books, papers, minute books, forms and returns filed and other records maintained by the Company for the financial year ended on March 31, 2024, according to the provisions of:

- (i) The Companies Act, 2013 ('the Act') and the rules made there under;
- (ii) The Securities Contracts (Regulation) Act, 1956 ('SCRA') and the rules made there under;
- (iii) The Depositories Act, 1996 and the Regulations and Bye-laws Framed there under;

- (iv) Foreign Exchange Management Act, 1999 and the rules and regulations made thereunder to extent of Foreign Direct Investment, Overseas Direct Investment and External Commercial borrowings. [Not applicable]
- (v) The following Regulations and Guidelines prescribed under the Securities and Exchange Board of India Act, 1992 ('SEBI Act'):-*
 - The Securities and Exchange Board of India (Substantial Acquisition of Shares and Takeovers) Regulations, 2011;
 - The Securities and Exchange Board of India (Prohibition of Insider Trading) Regulations, 2015;
 - The Securities and Exchange Board of India (Issue of Capital and Disclosure Requirements)
 Regulations, 2018;
 - The Securities and Exchange Board of India (Share Based Employee Benefits and Sweat Equity) Regulations, 2021;
 - e) The Securities and Exchange Board of India (Issue and Listing of Non-Convertible Securities) Regulations, 2021;
 - f) The Securities and Exchange Board of India (Registrars to an Issue and Share Transfer Agents) Regulations, 1993 regarding the Companies Act and dealing with client;
 - The Securities and Exchange Board of India (Delisting of Equity Shares) Regulations, 2021; and

Corporate Overview

- h) The Securities and Exchange Board of India (Buyback of Securities) Regulations, 2018;
- (vi) Other applicable laws such as:#
 - (a) Information Technology Act, 2000 and the rules made thereunder.

#the company has a proper monitoring system for compliance of Industry specific laws. There are no regular compliances under these acts. However, as and when an event arose the company has attended the same promptly.

I have also examined compliance with the applicable clauses of the following:

- Secretarial Standards issued by The Institute of Company Secretaries of India;
- II. The Listing Agreements entered into by the Company with BSE Limited and National Stock Exchange of India Limited and SEBI (Listing Obligations and Disclosure Requirements) Regulations, 2015. *

*[Not Applicable as the Company is not Listed Entity during the financial year under review]

During the period under review, the Company has complied with the provisions of the Act, Rules, Guidelines, Secretarial Standards, Circulars, Notifications etc. as mentioned above.

I further report that

The Board of Directors of the Company is constituted only with the Non-Executive Directors which includes Independent Directors and Woman Director during the period under review. There was no change in the composition of the Board of Directors that took place during the period under review.

Adequate notice is given to all directors to schedule the Board Meetings, agenda and detailed notes on agenda were sent at least seven days in advance, and a system exists for seeking and obtaining further information and clarifications on the agenda items before the meeting and for meaningful

participation at the meeting. Majority decision is carried through while the dissenting members' views are captured and recorded as part of the minutes.

I further report that there are adequate systems and processes in the company commensurate with the size and operations of the company to monitor and ensure compliance with applicable laws, rules, regulations and guidelines.

I further report that during the audit period:

- The Board of Directors has approved the buy-back of up to 22,11,386 fully paid-up equity shares at Rs. 86.75 per share, representing 14.23% of the company's total paid-up share capital, for a total of Rs. 19,18,37,772/. This buy-back is in accordance with the Companies Act, 2013, the company's Articles of Association, and subject to shareholder approval and other necessary approvals, and falls within the statutory limit of 25% of the company's paid-up equity share capital and free reserves as of September 30, 2023;
- Ms. Kamna Tomar, Company Secretary (KMP), resigned and was relieved on November 8, 2023. According to Section 203 of the Companies Act, 2013, the vacancy must be filled within six months. Ms. Sonia Thakur (ICSI Membership no. A57393) was appointed as new Company Secretary (KMP) effective January 15, 2024, with terms and conditions as presented to the Board.

N C Khanna

Practicing Company Secretary FCS No.:4268 COP No.:5143

Date: July 22, 2024 UDIN:F004268F000794486

Place: New Delhi

This report is to be read with 'Annexure' attached herewith and forms an integral part of this report.

Annual Report 2023-24 **Digicontent Limited**

Annexure

To.

The Members,

HT DIGITAL STREAMS LIMITED

CIN: U74900BR2015PLC025243 Regd. Office: Budh Marg, P.S.- Kotwali

Patna - 800001, Bihar

Our Secretarial Review Report of even date, for the financial year ended March 31, 2024 is to be read along with this letter.

Management's Responsibility

It is the responsibility of the management of the Company to maintain secretarial records, devise proper systems to ensure compliance with the provisions of all applicable laws and regulations and to ensure that the systems are adequate and operate effectively.

Auditor's Responsibility

- Our responsibility is to express an opinion on these secretarial records, standards and procedures followed by the Company with respect to secretarial compliances.
- 3. We believe that audit evidence and information obtained from the Company's management is adequate and appropriate for us to provide a basis for our opinion.
- Wherever required, we have obtained the management's representation about the compliance of laws, rules and regulations and happening of events etc.

Disclaimer

- The Secretarial Audit Report is neither an assurance as to the future viability of the Company nor of the efficacy or effectiveness with which the management has conducted the affairs of the Company.
- We have not verified the correctness and appropriateness of financial records and books of account of the Company.

N C Khanna

Practicing Company Secretary

FCS No.: 4268

COP No.:5143

Date: July 22, 2024 UDIN:F004268F000794486

Place: New Delhi

ANNEXURE – C TO BOARD'S REPORT

Details pertaining to remuneration as required under Section 197(12) of the Companies Act, 2013 read with Rule 5(1) of the Companies (Appointment and Remuneration of Managerial Personnel) Rules, 2014

The ratio of remuneration of each Director to the median remuneration of the employees and percentage increase in remuneration of each Director and KMP viz. Chief Executive Officer, Chief Financial Officer and Company Secretary in the financial year ended on March 31, 2024, is as under:

Name of Director/KMP & designation	Remuneration for FY-24 (₹ in Lacs)	% increase in remuneration in FY-24	Ratio of remuneration of each Director to the median remuneration of the employees in FY-24 ^a
Ms. Suchitra Rajendra	9.00*	20.00%	1.52
Independent Director			
Mr. Vivek Mehra	8.50*	21.43%	1.44
Independent Director^			
Mr. Lloyd Mathias	7.50*	15.38%	1.27
Independent Director			
Mr. Arjit Gupta	21.66	46.15%	Not Applicable
Company Secretary			

[®] The median remuneration of employees during FY-24 was ₹ 5.90 Lacs.

Note: (a) Perguisites have been valued as per the Income Tax Act, 1961.

- Save and except the above, no remuneration was paid by the Company to any Director during FY-24.
- Mr. Puneet Jain appointed as CEO of the Company and its subsidiary company i.e. HT Digital Streams Limited (HTDS) w.e.f. July 15, 2020. He draws remuneration from HTDS.
- (d) Mr. Ajay S. Nair appointed as CFO of the Company and HTDS w.e.f. January 14, 2021 and January 13, 2021, respectively. He draws remuneration from HTDS.
- (ii) There was an increase of 9% in the median remuneration of the employees of the Company in FY-24.
- (iii) As on March 31, 2024, there were 18 permanent employees on the rolls of the Company.
- (iv) Average percentage increase in remuneration of employees during FY-24 is 9%. Further, no managerial remuneration was paid during FY-24.
- (v) It is hereby affirmed that the remuneration paid during the year is as per the Remuneration Policy of the Company.

For and on behalf of the Board

Priyavrat Bhartia

(Chairman) DIN:00020603

Place: New Delhi Date: July 22, 2024

^{*}Sitting fee paid for attending Board/Committee meetings.

[^] The tenure of Mr. Vivek Mehra as an Independent Director of the Company has expired on March 31, 2024

ANNEXURE - D TO BOARD'S REPORT

COMPLIANCE CERTIFICATE

[Pursuant to Regulation 34(3) read with Schedule V Para E of the Securities and Exchange Board of India (Listing Obligations and Disclosure Requirements) Regulations, 2015]

To.

The Members,

Digicontent Limited

CIN: L74999DL2017PLC322147

Regd. Office: Hindustan Times house, 2nd Floor,

18-20, Kasturba Gandhi Marg,

New Delhi-110001

I have examined the compliance of conditions of Corporate Governance of **Digicontent Limited** (hereinafter referred to as 'the Company'), having its Registered Office situated at Hindustan Times House, 2nd Floor, 18-20, Kasturba Gandhi Marg, New Delhi -110001, for the financial year ended on March 31, 2024, as stipulated in the relevant provisions of the Securities and Exchange Board of India (Listing Obligations and Disclosure Requirements) Regulations, 2015, as amended from time to time (hereinafter referred to as "SEBI (LODR) Regulations, 2015").

The compliance of conditions of Corporate Governance is the ultimate responsibility of the Management. My examination was limited to a review of procedures and implementation thereof, adopted by the Company for ensuring compliance with the conditions of Corporate Governance. It is neither an audit nor an expression of opinion on the financial statements of the Company.

In my opinion and to the best of my information and according to the explanations given to me, I certify that the Company has complied with the conditions of Corporate Governance as stipulated in the above-mentioned SEBI (LODR) Regulations, 2015.

I further state that this certificate is neither an assurance as to the future viability of the Company nor of the efficacy or effectiveness with which the Management has conducted the affairs of the Company.

Malavika Bansal

Practicing Company Secretary FCS: 8231

COP No.: 9159

Peer Review No.: 5419/2024

Date: July 22, 2024

Place: New Delhi

UDIN:F008231F000794731

REPORT ON CORPORATE GOVERNANCE

COMPANY'S CORPORATE GOVERNANCE PHILOSOPHY

In your Company, Corporate Governance embraces the tenets of trusteeship, accountability and transparency. Adherence to each of these principles has set a culture in the Company, wherein good Corporate Governance underlines interface with all stakeholders. In addition to compliance with regulatory requirements, the Company endeavors to ensure that highest standards of ethical and responsible conduct are met across the organization. With this belief, the Company has implemented various measures for balanced care for all stakeholders.

A report on Corporate Governance, in accordance with the Securities and Exchange Board of India (Listing Obligations and Disclosure Requirements) Regulations, 2015 ('SEBI Listing Regulations'), is outlined below.

BOARD OF DIRECTORS

Composition of the Board

As on March 31, 2024, the Board of Directors comprised of six Directors, including three Non-Executive Non-Independent Directors and three Independent Directors. The Chairman of the Board is Non-Executive Director (Promoter). The Company also has one Woman Director (Independent) on the Board. The composition of the Board is in conformity with Regulation 17 of SEBI Listing Regulations.

The composition of the Board of Directors as on March 31, 2024 is as follows:

Name of the Director	Date of first appointment	Relationship between Directors, <i>inter-se</i>	Director Identification Number (DIN)
Non-Executive Non-Independent Directors			
Mr. Priyavrat Bhartia, <i>Chairman</i>	August 14, 2017	None	00020603
Mr. Praveen Someshwar	March 29, 2019	None	01802656
Mr. Samudra Bhattacharya*	June 1, 2022	None	02797819
Independent Directors			
Ms. Suchitra Rajendra	April 18, 2019	None	07962214
Mr. Vivek Mehra^	April 18, 2019	None	00101328
Mr. Lloyd Mathias	December 28, 2021	None	02879668

^{*}Mr. Samudra Bhattacharya shall retire at the ensuing Annual General Meeting.

Except Mr. Priyavrat Bhartia, who holds 1 (one) equity share jointly with The Hindustan Times Limited, none of the other Non-Executive Directors hold share(s) and convertible instrument(s) of the Company as on March 31, 2024.

Further, none of the Directors on the Board have been debarred or disqualified from being appointed or continuing as director of a Company by Securities and Exchange Board of India ('SEBI') / Ministry of Corporate Affairs or any other statutory authority. The certificate dated July 22, 2024 of Ms. Malavika Bansal, Practicing Company Secretary (Secretarial Auditor) certifying the same, is appearing in this report as "Annexure – I".

The Directors hold qualifications, and possess requisite skills, expertise, competence and experience in general corporate management, finance, legal, banking, economics and other allied fields, which enable them to contribute effectively to the Company. Brief profile of the Directors is available on the Company's website viz. https://www.digicontent.co.in/?page_id=31.

[^]The tenure of Mr. Vivek Mehra as an Independent Director has expired on March 31, 2024. Mr. Mannu Bhatia has been appointed as an Independent Director of the Company w.e.f. April 1, 2024 till March 31, 2029.

Matrix setting out the core skills/expertise/competence of the Board

The core skills, expertise and competencies identified by the Board of Directors as required in the context of Company's business to function effectively and said skills available with the Board are as under:

			Name of t	he Director		
Area of skill/expertise/competence	Mr. Priyavrat Bhartia	Mr. Vivek Mehra	Ms. Suchitra Rajendra	Mr. Lloyd Mathias	Mr. Praveen Someshwar	Mr. Samudra Bhattacharya
Part A - Industry knowledge/experience						
Knowledge of Entertainment & Digital Innovation Industry	V	V	V	V	V	V
Understanding of laws, rules, regulations and policies applicable to Entertainment & Digital Innovation Industry	V	V	√	V	V	V
Part B - Technical skills/experience				. ,		
General management	√	√	√	<u>√</u>	√	V
Accounting & Finance	V	V	-	V	V	V
Strategic planning/ business development	V	V	V	V	V	V
Information technology	✓	V	V	✓	V	V
Talent management	V	V	V	V	√	V
Compliance & risk management	V	V	V	V	√	V
Part C - Behavioural Competencies						
Integrity and ethical standards	V	V	V	V	V	V
Decision making	√	V	V	V	V	V
Problem solving skills	V	V	V	V	V	V

DIRECTORS' ATTENDANCE AND DIRECTORSHIPS HELD

Five Board meetings were held during the financial year ended on March 31, 2024, details whereof are as follows:

Date of Board Meeting	Board strength	Number of Directors present	Number of Independent Directors present
May 17, 2023	6	6	3 out of 3
July 24, 2023	6	5	3 out of 3
November 07, 2023	6	5	3 out of 3
January 15, 2024	6	4	3 out of 3
March 28, 2024	6	5	3 out of 3

Attendance record of Directors at the above Board meetings and details of other directorships/committee positions held by them as on March 31, 2024, in Indian Public Limited Companies (including deemed Public Companies) are as follows:

Name of the Director	No. of Board meetings attended during FY-24	No. of other Directorships	Committee positions held in other Companies^		Directorship in other listed Companies
Name of the Director		held @	Chairperson Member		and category of Directorship
Mr. Priyavrat Bhartia	1	7	-	4	 (i) Hindustan Media Ventures Limited (Non-Executive Director) (ii) HT Media Limited (Non-Executive Director) (iii) Jubilant Ingrevia Limited (Non-Executive Director) (iv) Jubilant Pharmova Limited (Managing Director) (v) Jubilant Industries Limited (Non-Executive Director)

Name of the Director	No. of Board meetings	No. of other Directorships	Committee po		Directorship in other listed Companies
Nume of the Birector	attended during FY-24	held @	Chairperson	Member	and category of Directorship
Ms. Suchitra Rajendra	5	3	1	3	(i) Next Mediaworks Limited (Independent Director)
Mr. Vivek Mehra	5	7	2	5	 [i] Jubilant Pharmova Limited (Independent Director) [ii] HT Media Limited (Independent Director) [iii] DLF Limited (Independent Director) [iv] Havells India Limited (Independent Director) [v) Chambal Fertilizers and Chemicals Limited (Independent Director)
Mr. Praveen Someshwar	5	6	1	7	 (i) Hindustan Media Ventures Limited (Managing Director) (ii) HT Media Limited (Managing Director & CEO) (iii) Next Mediaworks Limited (Non-Executive Director)
Mr. Lloyd Mathias	5	4	1	4	 (i) Next Mediaworks Limited (Independent Director) (ii) Protean Egov Technologies Limited (Independent Director)
Mr. Samudra Bhattacharya	4	3	-	-	(i) Next Mediaworks Limited (Non-Executive Director)

Corporate Overview

The number of Directorships, Committee Membership(s)/ Chairmanship(s) of all the Directors is within the respective limits prescribed under the Act and SEBI Listing Regulations.

All the Directors, except Mr. Priyavrat Bhartia and Mr. Samudra Bhattacharya, Non-Executive Directors of the Company, attended the last Annual General Meeting of Members of the Company held on September 19, 2023, through video conferencing.

BOARD PROCEDURE

Detailed agenda notes, setting out the business(es) to be transacted at Board/Committee meeting(s) are supplied in advance, and decisions are taken after due deliberations. In case where it is not practicable to forward the relevant document(s) with the agenda papers, the same are circulated before the meeting or placed at the meeting. Also, document(s) containing Unpublished Price Sensitive Information (UPSI) are circulated to the Board and Committee Members, at a shorter notice, as per the general consent granted by the Board. The Directors are provided with video-conferencing facility to enable them to join Board/Committee meeting(s).

Open discussions and participation by all Directors and Invitees are encouraged at Board/Committee meetings. The Board engages with the management during business reviews, and provides constructive suggestions and guidance on various issues, including strategy, as required from time to time.

In order to meet business exigencies, matters which requires board/committee approval, are approved by way of resolution(s) passed by circulation, which is permissible by law to be passed as such.

[@] excluding foreign companies, private limited companies and companies under Section 8 of the Companies Act, 2013 ('Act')

[^]Only Audit Committee and Stakeholders' Relationship Committee of public limited companies have been considered

The Board gives due attention to governance and compliance related issues, including the efficacy of systems of internal financial controls, risk management, avoidance of conflict of interest, and redressal of employee/ stakeholder grievances, among others.

In line with Para 4 of Schedule B of SEBI (Prohibition of Insider Trading) Regulations, 2015, it is the endeavour of the Company that the gap between the recommendation of financials/ accounts by audit committee and approval at the board meeting is as narrow as possible.

The information provided to the Board from time to time, *inter-alia*, include the item(s) mentioned under Regulation 17(7) read with Schedule II of SEBI Listing Regulations.

DETAILS OF REMUNERATION PAID TO DIRECTORS

During the financial year ended on March 31, 2024, the Independent Directors were paid sitting fee 0.7000 and 0.700 per Board and Committee Meeting, respectively.

The details of sitting fee paid during FY-24 are as under:

(₹ in Lacs)

Name of the Director	Amount
Ms. Suchitra Rajendra	9.00
Mr. Vivek Mehra	8.50
Mr. Lloyd Mathias	7.50

The criteria of making payment to Non-Executive Director(s) forms part of the Remuneration Policy of the Company. Remuneration Policy is available on the Company's website viz. https://www.digicontent.co.in/wp-content/uploads/2019/08/Remuneration-Policy.pdf.

During the year under review, none of the Directors were paid remuneration, except as stated above. Further, none of the Non-Executive Directors had any material pecuniary relationship or transactions vis-à-vis the Company, during the year under review, other than payment of sitting fee as mentioned above.

BOARD COMMITTEES

As at the year end, following four standing committees of the Board of Directors were in place, which were delegated requisite powers to discharge their functions. These committees are as follows:

- (a) Audit Committee:
- (b) Stakeholders' Relationship Committee;
- (c) Nomination & Remuneration Committee; and
- (d) Banking & Finance Committee

The terms of reference, composition of the committees, date on which meetings were held during the financial year ended 2023-24 and attendance of Directors thereat, are given hereunder.

(a) Audit Committee

Audit Committee of the Board of Directors comprises four members, including three Independent Directors. The Audit Committee acts as the link between the Statutory and Internal Auditors and Board of Directors of the Company.

The terms of reference of the Audit Committee are in accordance with the Act and SEBI Listing Regulations which includes, inter-alia, oversight of Company's financial reporting process and disclosure of financial information to ensure that the financial statements are correct, sufficient and credible; recommending appointment, re-appointment, remuneration and terms of appointment of auditors and approval of payment for other services rendered by statutory auditor; reviewing with the management quarterly results and annual financial statements before submission to the Board for approval; approval or subsequent modification of transactions with related parties; review and monitor the auditor's independence and performance and effectiveness of audit process; scrutiny of inter-corporate loans and investments; valuation of undertakings or assets of the Company, whenever it is necessary; evaluation of internal financial controls and risk management system; reviewing with the management, performance of statutory and internal auditors and adequacy of the internal control systems; and reviewing the functioning of the whistle blower mechanism.

The Committee further reviews the processes and controls including compliance with laws, Code of Conduct and Insider Trading Code, Whistle Blower Policies and related cases thereto. During the year under review, there were no instances when the recommendations of the Audit Committee were not accepted by the Board. The Audit Committee reviews the consolidated financial statements of the Company and the investments made by its unlisted subsidiary company. Pursuant to Regulation 23 of SEBI Listing Regulations, members of the Audit Committee, who are Independent Directors, approve related party transactions of the Company.

During the financial year ended on March 31, 2024, four meetings of the Audit Committee were held. The composition of Audit Committee, date on which the meetings were held and details of attendance of Directors at the said meetings are enumerated in the below table:

Corporate Overview

Name of the Director	Designation	Attendance at the meetings held on			
Name of the Director	Designation	17.05.2023	24.07.2023	07.11.2023	15.01.2024
Mr. Vivek Mehra* (Chairman)	Independent Director	V	V	V	V
Ms. Suchitra Rajendra	Independent Director	V	V	V	V
Mr. Lloyd Mathias	Independent Director	V	V	V	V
Mr. Praveen Someshwar	Non - Independent Director	V	V	V	V

^{*} Mr. Mehra ceased to be the Member and Chairman of the Committee w.e.f. March 31, 2024, due to expiry of his tenure as an Independent Director

Mr. Mannu Bhatia, Independent Director, was elected as the Member and Chairman of the Committee w.e.f. April 01, 2024 and May 02, 2024, respectively.

Chairman of the Audit Committee is an Independent Director and is a Chartered Accountant by qualification.

All members of the Audit Committee are financially literate. The Committee also fulfills the criteria of two-third of its members being Independent Directors.

Chief Executive Officer, Chief Financial Officer and Internal Auditor also attended the meetings of Committee as invitees.

Representatives of Statutory Auditor are permanent invitees to the meetings of Committee. Company Secretary acts as Secretary to the Committee.

(b) Stakeholders' Relationship Committee

Stakeholders' Relationship Committee (SRC) of the Board of Directors comprises of three members. Chairperson of the Committee is an Independent Director.

The terms of reference of SRC are in accordance with the Act and SEBI Listing Regulations, as amended. The role of SRC includes, inter-alia, resolving the grievances of the security holders of the Company including complaints related to transfer/transmission of shares, non-receipt of annual report, non-receipt of declared dividends, issue of new/duplicate certificates, general meetings etc; review of measures taken for effective exercise of voting rights by shareholders; review of adherence to the service standards adopted by the Company in respect of various services rendered by the Registrar & Share Transfer Agent; and review of the various measures and initiatives taken by the Company for reducing the quantum of unclaimed dividends and ensuring timely receipt of dividend warrants/ annual reports/statutory notices by the shareholders of the Company.

The Committee also discharges such other function(s) as may be delegated by the Board from time to time.

During the financial year ended on March 31, 2024, one meeting of SRC was held. The composition of SRC, date on which the meeting was held and detail of attendance of Directors at the said meeting are enumerated in the below table:

Name of the Director	Designation	Attendance at the meeting held on 18.01.2024
Ms. Suchitra	Independent	V
Rajendra	Director	
(Chairperson)		
Mr. Praveen	Non - Independent	V
Someshwar	Director	
Mr. Samudra	Non - Independent	-
Bhattacharya*	Director	
*Mn Dhattachamia		A

^{*}Mr. Bhattacharya shall retire ensuing Annual General Meeting

Mr. Arjit Gupta, Company Secretary is the Compliance Officer of the Company.

The status of investor complaints for FY-24 is as follows:

Opening Balance	Received	Resolved	Closing Balance
0	0	0	0

The status of investor complaints, is reported to the Board of Directors from time to time.

(c) Nomination & Remuneration Committee

Nomination & Remuneration Committee (NRC) comprises of three members including two Independent Directors. Chairperson of NRC is an Independent Director.

The terms of reference of NRC are in accordance with the requirements of the Act and SEBI Listing Regulations, which include, inter-alia, identifying persons who are qualified to become directors and who may be appointed in senior management in accordance with the criteria laid down and recommend to the Board their appointment and removal; for appointment of IDs, evaluate balance of skill, knowledge and experience and prepare roles and capabilities; carry out evaluation of every director's performance; formulate the criteria for determining qualifications, positives attributes and independence of a director; recommend to the Board a policy, relating to the remuneration for the directors, key managerial personnel and other employees; and recommend to the Board all remuneration in whatever form, payable to Senior management.

Also, the Board of Directors has adopted the Remuneration Policy for Directors, Senior Management Personnel including Key Managerial Personnel and other employees. This Policy has been framed to attract, motivate and retain talent by offering an appropriate remuneration package, and also by way of providing a congenial & healthy work environment. The Remuneration Policy is available on the Company's website viz. https://www.digicontent.co.in/wp-content/uploads/2019/08/Remuneration-Policy.pdf.

During the period under review the performance of the Board, its Committees, individual Directors (including Independent Directors) and the Chairman was evaluated by the Nomination and Remuneration Committee and Board.

The process followed for evaluation of performance of the Board, its Committees, individual Directors (including Independent Directors) and the Chairman for the financial year ended on March 31, 2024 along-with criteria for the same, is outlined in the Board's Report.

During the financial year ended on March 31, 2024, two meetings of NRC were held. The composition of NRC, date on which the meetings were held and detail of attendance of Directors at the said meetings are enumerated in the below table:

Name of the	Designation		ice at the s held on
Director		17.05.2023	28.03.2024
Ms. Suchitra	Independent	V	V
Rajendra	Director		
(Chairperson)			
Mr. Vivek	Independent	V	V
Mehra*	Director		
Mr. Praveen	Non -	V	V
Someshwar	Independent		
	Director		

^{*} Mr. Mehra ceased to be the Member of the Committee w.e.f. March 31, 2024, due to expiry of his tenure as an Independent Director

Mr. Mannu Bhatia, Independent Director, was elected as the Member of the Committee w.e.f. April 01, 2024.

(d) Banking & Finance Committee

Banking & Finance Committee (BFC) of the Board has been entrusted with functions/ powers relating to banking and finance matters.

During the financial year ended on March 31, 2024, no meeting of the Committee was held. The composition of BFC is enumerated in the below table:

Name of the Director	Designation
Mr. Praveen Someshwar	Non - Independent
(Chairman)	Director
Ms. Suchitra Rajendra	Independent Director
Mr. Priyavrat Bhartia	Non - Independent
	Director
Mr. Samudra Bhattacharya*	Non - Independent
	Director

^{*}Mr. Samudra Bhattacharya shall retire at the ensuing Annual General Meeting

SENIOR MANAGEMENT

The Senior Management of the Company includes the members of its core management team, officers and personnel at one level below the Chief Executive Officer, functional heads, the Company Secretary and the Chief Financial Officer.

During the year under review, there was no change in the Senior Management of the Company.

GENERAL BODY MEETINGS

Details of date, time and venue of last three Annual General Meetings are as under:

Date & Time	September 19, 2023 at 11:00 A.M.	August 30, 2022 at 11:00 A.M.	September 21, 2021 at 11:00 A.M.
Venue	Meetings c	onducted through V	'ideo
	Conferencing a	nd other Audio-Visu	al Means
Special	Re-appointment	Appointment of	None
Resolution(s)	of Ms. Suchitra	Mr. Lloyd Mathias	
passed	Rajendra	(DIN: 02879668)	
	(DIN:07962214)	as an	
	as an	Independent	
	Independent	Director, not	
	Director, not	liable to retire by	
	liable to retire by	rotation	
	rotation		

During the last three financial years, no Extra-Ordinary General Meeting was held.

Postal Ballot

During the year under review, the Board of Directors of the Company at its meeting held on March 28, 2024, approved the appointed Mr. Mannu Bhatia (DIN: 10192896) as an Additional Director (Independent) of the Company, not liable to retire by rotation, for a period effective from April 01, 2024 till March 31, 2029, subject to approval of Members of the Company.

The Company sought approval of Mr. Bhatia's appointment as an Independent Director from the Members by way of Special Resolution via postal ballot. The said resolution was passed by the Members on June 12, 2024 with 99.9952% votes cast in favour of the resolution.

Mr. Sanket Jain. Company Secretary-in-Practice (CP No. 12583) acted as a Scrutinizer to scrutinize the voting through remote e-voting process, in a fair and transparent manner.

Postal ballot was carried out in compliance with Regulation 44 of SEBI Listing Regulations and Sections 108, 110 and other applicable provisions of the Act, read with the rules made thereunder.

At present, no special resolution is proposed to be passed through Postal Ballot.

DISCLOSURES

Corporate Overview

During the financial year ended on March 31, 2024, all transactions entered into with the Related Parties as defined under the Act and Regulation 23 of SEBI Listing Regulations were in the ordinary course of business and on arm's length terms, and they do not attract the provisions of Section 188 of the Act. There was also no materially significant related party transaction that may have a potential conflict with the interests of the Company at large. The Audit Committee reviews the statement containing details of transactions with the related parties, on quarterly basis.

The required disclosures on related parties and transactions with them, are appearing in Note No. 28 and 29 of the Standalone Financial Statements. The Company has formulated the 'Policy on Materiality of and dealing with Related Party Transactions', which is available on the Company's website viz. https://www.digicontent.co.in/wpcontent/uploads/2020/04/RPT-Policy.pdf.

No penalty or stricture was imposed on the Company by any stock exchanges, SEBI or any other statutory authorities for non-compliance on any matter related to capital markets, during the last three years.

There is no agreement which either directly or indirectly or potentially or whose purpose and effect may impact the management or control of the Company.

The Company has prepared the financial statements to comply in all material aspects, with the Accounting Standards notified under Section 133 of the Act read with Companies (Accounts) Rules, 2014. The CEO/CFO certificate in terms of Regulation 17(8) of SEBI Listing Regulations has been placed before the Board.

The Independent Directors have the requisite qualifications and experience which enable them to contribute effectively. Terms and conditions of appointment of Independent Directors are available on the Company's website viz. https://www.digicontent.co.in/wp-content/uploads/2019/05/ Appointment-Letter Independent-Director.pdf.

In the opinion of the Board, all the Independent Directors meet criteria of independence specified in the Act and SEBI Listing Regulations, and are independent of the management. Further, all the Independent Directors have confirmed that they have registered themselves with the databank maintained by the Indian Institute of Corporate Affairs in compliance of the provisions of Rule 6 of Companies (Appointment and Qualifications of Directors) Rules, 2014.

During the year under review, the Company has complied with all mandatory requirements of Corporate Governance as specified in sub-paras (2) to (10) of Part C of Schedule V of SEBI Listing Regulations, and disclosures on compliance with corporate governance requirements specified in Regulations 17 to 27 have been included in the relevant section of this report.

The Company has complied with some of the non-mandatory requirements of SEBI Listing Regulations on Corporate Governance. Chairman's office is separate from that of the Chief Executive Officer.

The Whistle Blower Policy provides opportunity to the directors/employees/stakeholders of the Company to report concerns about unethical behavior, actual or suspected fraud by any Director and/or employee of the Company or any violation of the Company's Code of Conduct and any incident of leak or suspected leak of Unpublished Price Sensitive Information (UPSI). The policy provides for adequate safeguards against victimization of the Whistle Blower. The Policy is available on the Company's website viz. https://www.digicontent.co.in/wp-content/uploads/2023/05/Whistle Blower Policy.pdf. No person was denied access to the Audit Committee.

During the year under review, your Company has not raised any funds through preferential allotment or qualified institutional placement, as specified under Regulation 32(7A) of SEBI Listing Regulations.

During the year under review, all the recommendations of various committee(s) of directors have been duly accepted by the Board of Directors.

The Company has one material wholly-owned subsidiary Company viz. HT Digital Streams Limited (HTDS). HTDS was incorporated in Patna, Bihar on November 2, 2015 and M/s B S R and Associates, Chartered Accountants, [Firm Registration No. 128901W] were appointed as Statutory Auditor of HTDS w.e.f. September 19, 2019. HTDS is managed by its Board of Directors, which is entrusted with the responsibility to manage the affairs in the best interest of stakeholders. The Company has formulated the "Policy for determining Material Subsidiary(ies)" in compliance of SEBI Listing Regulations, which is available on the Company's website viz. https://www.digicontent.co.in/wpcontent/uploads/2019/07/Policy-for-detrmining-Material-Subsidiary.pdf#toolbar=0.

During the year under review, neither the Company nor its subsidiary viz. HTDS has provided Loans and advances

to firms/companies in which directors of the Company and HTDS were interested.

CODE OF CONDUCT

The Company has adopted a "Code of Conduct" governing the conduct of Directors and employees, which is available on the Company's website viz. https://www.digicontent.co.in/wp-content/uploads/2021/02/Code-of-Conduct DCL.pdf.

The Board Members and Senior Management Personnel are expected to adhere to the Code, and have accordingly, affirmed compliance of the same during FY-24. The declaration of CEO affirming compliance of the Code by the Board Members and Senior Management Personnel of the Company during FY-24, is appearing at the end of this report as "Annexure – II".

PREVENTION OF SEXUAL HARASSMENT OF WOMEN AT WORKPLACE

During the year under review, no complaint was filed, under the Sexual Harassment of Women at Workplace (Prevention, Prohibition and Redressal) Act, 2013.

FEE PAID/PAYABLE TO STATUTORY AUDITORS

Details of fee paid/payable by the Company and its subsidiary Company viz. HTDS for FY-24 on a consolidated basis, to M/s B S R and Associates, Chartered Accountants, the Statutory Auditor and to all entities in the network firm/network entity of which the Statutory Auditor is a part, for all services rendered by them, are as follows:

(₹ in Lacs)

Particulars	Amount *
Audit Fee	36.50
Limited Review	10.10
Total	46.60

^{*}excluding reimbursement out of pocket expenses and other statutory levy

FAMILIARIZATION PROGRAMME

Your Company has an induction and familiarization programme for Independent Directors. The Company, through such programme, familiarizes the Independent Directors with the background of the Company, nature of the industry in which it operates, business model, business operations, etc. The programme also includes interactive sessions with senior leadership team for better understanding of business strategy, operational performance, product offerings, marketing initiatives etc.

Corporate Overview

Details of the familiarization programme for Independent Directors are available on the Company's website viz. https://www.digicontent.co.in/wp-content/uploads/2024/04/Familiarization-Programme DCL FY24.pdf.

MEETING OF INDEPENDENT DIRECTORS

A separate meeting of Independent Directors was held on May 02, 2024 without the presence of Non-Independent Directors and Members of the management, wherein performance of Non - Independent Directors and the Board as a whole was evaluated. The Independent Directors at their meeting also reviewed the performance of the Chairman after taking into account the views of other Directors. They also assessed the quality, quantity and timeliness of flow of information between the company management and the Board that is necessary for the Board to effectively and reasonably perform their duties.

PROHIBITION OF INSIDER TRADING

In compliance of SEBI (Prohibition of Insider Trading) Regulations, 2015, the Company has in place, the "Code of Conduct to Regulate, Monitor and Report Trading by Designated Persons" and "Code for Fair Disclosure of Unpublished Price Sensitive Information".

CREDIT RATING

The Company has not issued any debt instrument, fixed deposit programme or scheme or proposal involving mobilization of funds, whether in India or abroad. Thus, credit rating was not required to be obtained.

MEANS OF COMMUNICATION

- Financial results The quarterly, half yearly and annual financial results of the Company are published in 'Hindustan' (Hindi newspaper) and 'Mint' (English Business newspaper).
- Company's Website Important shareholders' information such as Annual Report, financial results etc. are displayed on the website of the Company viz. www.digicontent.co.in.
- Official News releases, shareholding pattern etc.
 Official news releases, shareholding pattern etc.
 are also available on the Company's website viz.
 www.digicontent.co.in.

- Stock Exchange filings All disclosures are filed electronically on the web-based application of Stock Exchanges i.e. BSE and NSE.
- Management Discussion and Analysis Management Discussion and Analysis covering the operations of the Company, forms part of this Annual Report.
- Designated e-mail id The Company has designated e-mail id viz. <u>investor@digicontent.co.in</u>, for sending investor requests/ complaints.

GENERAL SHAREHOLDER INFORMATION

Forthcoming Annual General Meeting (AGM)

Day, Date & Time	Monday,	September	23,	2024	at
	11:00 A.M	1. (IST)			
Venue	AGM will be conducted through Video				
	Conferen	cing / Other	- Au	dio-Vis	ual
	Means. F	or details, pl	ease	refer	the
	Notice of	this AGM.			

As required under Regulation 36(3) of SEBI Listing Regulations and Secretarial Standard-2 (General Meetings), particulars of Director(s) seeking appointment/re-appointment at this AGM are given in the Annexure to the Notice convening this AGM.

FINANCIAL YEAR

April 1 of each year to March 31 of next year.

FINANCIAL CALENDAR (TENTATIVE)

Results for quarter ended June 30, 2024	July, 2024
Results for quarter and half-year	November, 2024
ending September 30, 2024	
Results for quarter and nine months	January, 2025
ending December 31, 2024	
Results for the quarter and year ending	May, 2025
March 31, 2025	
Annual General Meeting	September, 2025

DIVIDEND

Your Directors have not recommend any dividend on the Equity Shares of the Company for the financial year ended on March 31, 2024.

SHARE TRANSFER SYSTEM

In terms of Regulation 40(1) of SEBI Listing Regulations, as amended, equity shares can be transferred only in dematerialized form. Members are advised, in their own interest, to dematerialise the shares held by them in physical form. Transfer of equity shares in electronic form is effected through the depositories i.e. National Securities Depository Limited (NSDL) and Central Depository Services (India) Limited (CDSL). Whereas, requests of dematerialization of shares (if any received) are processed within the time period prescribed under the law if all the documents are valid and in order.

The Board has authorized the Stakeholders' Relationship Committee to sub-delegate its powers to the Officers of the Company for prompt reply/redressal of investor requests/complaints.

As required under Regulation 40(9) of SEBI Listing Regulations, the Company obtains a certificate on annual basis from a Company Secretary-in-Practice, regarding share transfer formalities, which is filed with the stock exchanges.

LISTING OF EQUITY SHARES ON STOCK EXCHANGES AND STOCK CODES

The Equity Shares of the Company are listed on the following Stock Exchanges:

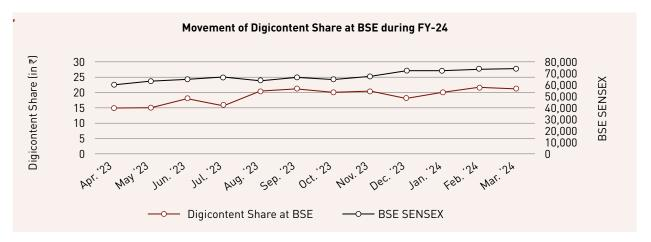
Name of the Stock Exchange	Scrip Code/ Trading Symbol
BSE Limited (BSE)	542685
Phiroze Jeejeebhoy Tower,	
Dalal Street, Mumbai - 400 001	
National Stock Exchange of	DGCONTENT
India Limited (NSE)	
Exchange Plaza, Bandra-Kurla Complex,	
Bandra (East), Mumbai - 400 051	

The annual listing fee for the financial year 2024-25 has been paid to both BSE and NSE. The ISIN of the Equity Shares of the Company is 'INE03JI01017'

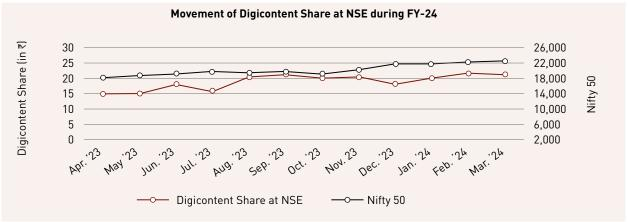
STOCK PRICE DATA

	BSE			NSE				
Month	DGCON	TENT	SEN:	SEX	DGCON	TENT	NIFT	Y 50
	High (in ₹)	Low (in ₹)	High	Low	High (in ₹)	Low (in ₹)	High	Low
Apr.'23	18.00	13.52	61,209.46	58,793.08	18.50	14.00	18,089.15	17,312.75
May'23	18.00	13.55	63,036.12	61,002.17	18.20	14.50	18,662.45	18,042.40
Jun.'23	24.50	14.60	64,768.58	62,359.14	22.95	14.80	19,201.70	18,464.55
Jul.'23	17.35	14.20	67,619.17	64,836.16	17.75	14.65	19,991.85	19,234.40
Aug.'23	22.00	14.06	66,658.12	64,723.63	22.60	14.65	19,795.60	19,223.65
Sep.'23	21.99	18.93	67,927.23	64,818.37	22.30	18.35	20,222.45	19,255.70
Oct.'23	21.79	18.90	66,592.16	63,092.98	21.80	19.05	19,849.75	18,837.85
Nov.'23	21.50	18.55	67,069.89	63,550.46	22.00	18.15	20,158.70	18,973.70
Dec.'23	21.36	18.05	72,484.34	67,149.07	21.00	18.05	21,801.45	20,183.70
Jan.'24	20.94	18.35	73,427.59	70,001.60	20.80	18.05	22,124.15	21,137.20
Feb.'24	25.41	18.90	73,413.93	70,809.84	25.40	19.05	22,297.50	21,530.20
Mar.'24	22.30	18.26	74,245.17	71,674.42	22.70	18.30	22,526.60	21,710.20

Performance in comparison to broad-based indices (month-end closing)



Corporate Overview



Distribution of shareholding by size as on March 31, 2024

No. of Equity Shares held	No. of Shareholders	% of total No. of Shareholders	No. of Equity Shares held	% of total No. of Shares
Upto 500	20,421	94.76	11,14,640	1.92
501 – 1,000	458	2.13	3,67,502	0.63
1,001 – 5,000	476	2.21	10,94,851	1.88
5,001 – 10,000	81	0.38	5,95,679	1.02
10,001 & above	112	0.52	5,50,14,406	94.55
TOTAL	21,548	100.00	5,81,87,078	100.00

Note: Pursuant to SEBI's circular, shareholding is consolidated on the basis of PAN and accordingly, number of shareholders stand reduced from 21,884 to 21,548

Category of Shareholders as on March 31, 2024

Category	No. of Equity Shares held	% of Shareholding
Promoter & Promoter Group (A)	3,88,76,364	66.81
Public Shareholding (B)		
Insurance Company	26,369	0.05
Foreign Institutional Investors (FIIs)	36,749	0.06
Non-Resident Indians	3,99,781	0.69
Bodies Corporate	64,76,072	11.14
Public	1,19,12,496	20.47
Clearing members	1,020	0.00
HUF	2,90,882	0.50
Trusts	45	0.00
IEPF	2,643	0.00
Total Public Shareholding (B)	1,91,46,057	32.91
Non Promoter - Non Public(C)		
Trustee of HT Media Employee Welfare Trust	1,64,657	0.28
Total Shareholding (A+B+C)	5,81,87,078	100.00

Dematerialization of Shares and liquidity as on March 31, 2024

Category	No. of Equity Shares held	% of Shareholding
Shares held in Demat form	5,81,86,723	100.00
Shares held in Physical form	355	0.00
TOTAL	5,81,87,078	100.00

Equity Shares in the Unclaimed Suspense Account

Details of equity shares lying in Unclaimed Suspense Account are as follows:

Particulars	Issued in Demat form		
Particulars	No. of Shareholders	No. of Equity Shares	
Aggregate number of shareholders and outstanding shares in the unclaimed suspense account lying as on 01.04.2023	2	112	
Number of shareholders who approached the Company for transfer of shares from unclaimed suspense account during the year	0	0	
Number of shareholders to whom shares were transferred from unclaimed suspense account during the year	0	0	
Aggregate number of shareholders and outstanding shares in the unclaimed suspense account lying as on 31.03.2024	2	112	

Note: The voting rights on these shares shall remain frozen till the rightful owner of such shares claims the shares

Number of outstanding GDRs/ADRs/Warrants or any convertible instruments

No GDRs/ADRs/Warrants or any convertible instruments have been issued by the Company during FY-24.

Commodity price risk or foreign exchange risk and hedging activities

The Company had no exposure to commodity and foreign exchange risk and hedging activities during the period under review.

Plant Locations

The Company did not carry out any manufacturing activity during the year under review.

Address for correspondence

Company Secretary and Compliance Officer Digicontent Limited

Corporate Office

5th Floor, Lotus Tower, A Block, Community Centre, New Friends Colony, New Delhi-110025

Tel: +91-11 - 6656 1234

Email: <u>investor@digicontent.co.in</u> Website: <u>www.digicontent.co.in</u>

Compliance Officer

Mr. Arjit Gupta, Company Secretary Tel: + 91 -11 - 6656 1234

Registrar and Share Transfer Agent

KFin Technologies Limited
Unit: Digicontent Limited
Ramky Selenium Building, Tower B,
Plot No. 31 & 32, Financial District,

Nanakramguda, Serilingampally

Corporate Overview

Hyderabad, Rangareddy, Telangana, India - 500032

Toll Free No.: 1800-309-4001 WhatsApp Number: +91-9100094099

KPRISM (Web Application): https://kprism.kfintech.com/

E-mail id: einward.ris@kfintech.com

Corporate Website: https://www.kfintech.com

Website: https://ris.kfintech.com

Company Registration Details

The Company is registered with the office of Registrar of Companies, Delhi. The Corporate Identification Number allotted to the Company by the Ministry of Corporate Affairs is L74999DL2017PLC322147.

Compliance Certificate

Certificate dated July 22, 2024 of Ms. Malavika Bansal, Practicing Company Secretary, regarding compliance of conditions of 'Corporate Governance' as stipulated under Schedule V of SEBI Listing Regulations, is annexed to the Board's Report.

Nomination facility

In terms of Section 72 of the Act, shareholders, in their own interest, register their nomination with Depository Participant or Registrar and Share Transfer Agent (RTA) of the Company in Form SH-13. The investors are requested to visit Company's website viz. www.digicontent.co.in and website of RTA viz. www.kfintech.com for downloading Form SH-13 and other Nomination and KYC related documents.

Trading Suspension

During the year under review, the securities of the Company were not suspended from trading by SEBI and/or stock exchanges.

ANNEXURE-I TO REPORT ON CORPORATE GOVERNANCE

CERTIFICATE OF NON-DISQUALIFICATION OF DIRECTORS

[Pursuant to Regulation 34(3) read with Schedule V Para C clause (10)(i) of the Securities and Exchange Board of India (Listing Obligations and Disclosure Requirements) Regulations, 2015]

To.

The Members.

Digicontent Limited

CIN: L74999DL2017PLC322147

Regd. Office: Hindustan Times House, 2nd Floor,

18-20, Kasturba Gandhi Marg,

New Delhi-110001

I have examined the relevant registers, records, forms, returns and disclosures received from the Directors of **Digicontent Limited** having its Registered Office at Hindustan Times House, 2nd Floor, 18-20, Kasturba Gandhi Marg, New Delhi-110001 (hereinafter referred to as "the Company"), produced before me for the purpose of issuing this certificate, in accordance with Regulation 34(3) read with Schedule V Para C Sub-clause 10(i) of the Securities Exchange Board of India (Listing Obligations and Disclosure Requirements) Regulations, 2015, as amended from time to time.

In my opinion and to the best of my information and according to the verifications and examination of the disclosures maintained under sections 149, 164 and 184 of the Companies Act, 2013 including Directors Identification Number (DIN) status at the portal www.mca.gov.in as considered necessary and explanations furnished to me by the Company and its officers, I hereby certify that none of the Directors on the Board of the Company as stated below for the Financial Year ending on March 31, 2024 have been debarred or disqualified from being appointed or continuing as Director of Company by the Securities and Exchange Board of India, Ministry of Corporate Affairs, or any such other Statutory Authority.

S. No.	Name of the Directors	DIN	Date of Appointment
1	Mr. Priyavrat Bhartia	00020603	14.08.2017
2	Mr. Praveen Someshwar	01802656	29.03.2019
3	Ms. Suchitra Rajendra	07962214	18.04.2019
4	Mr. Vivek Mehra*	00101328	18.04.2019
5	Mr. Samudra Bhattacharya	02797819	01.06.2022
6	Mr. Lloyd Mathias	02879668	28.12.2021

^{*}Ceased as Director of the Company w.e.f. March 31, 2024

Ensuring the eligibility for the appointment/re-appointment/ continuity of every Director on the Board is the responsibility of the management of the Company. My responsibility is to express an opinion on the basis of the disclosures/ information provided by the management of the Company. This certificate is neither an assurance as to the future viability of the Company nor of the efficacy or effectiveness with which the management has conducted the affairs of the Company.

Malavika Bansal

Practicing Company Secretary FCS: 8231

COP No.: 9159

Peer Review No.: 5419/2024

Place: New Delhi Date: June 22, 2024 UDIN:F008231F000794797

ANNEXURE-II TO REPORT ON CORPORATE GOVERNANCE

Declaration of Compliance with 'Code of Conduct' of the Company

I, Puneet Jain, Chief Executive Officer of the Company, do hereby confirm that all the Board members and Senior Management Personnel of the Company have complied with the 'Code of Conduct' during the financial year ended 2023-24.

This declaration is based on and is in pursuance of the individual affirmations received in writing from the Board members and the Senior Management Personnel of the Company.

Place: New Delhi
Date: April 22, 2024

Chief Executive Officer)

Independent Auditor's Report

To The Members of Digicontent Limited

Report on the Audit of the Standalone Financial Statements

Opinion

We have audited the standalone financial statements of Digicontent Limited (the "Company") which comprise the standalone balance sheet as at 31 March 2024, and the standalone statement of profit and loss (including other comprehensive income), standalone statement of changes in equity and standalone statement of cash flows for the year then ended, and notes to the standalone financial statements, including material accounting policies and other explanatory information.

In our opinion and to the best of our information and according to the explanations given to us, the aforesaid standalone financial statements give the information required by the Companies Act, 2013 ("Act") in the manner so required and give a true and fair view in conformity with the accounting principles generally accepted in India, of the state of affairs of the Company as at 31 March 2024, and its loss and other comprehensive income, changes in equity and its cash flows for the year ended on that date.

Impairment assessment of Investment in subsidiary

See Note 4 to standalone financial statements

The key audit matter

The Company has identified investment in its wholly owned subsidiary company of ₹ 13,630 lakhs as a separate cash generating unit ('CGU'). The Company has performed an impairment assessment on its investment in subsidiary as at 31 March 2024.

The recoverable amount of the CGU which is based on value in use ('VIU') has been derived from discounted cash flow model. The model uses several key assumptions.

Basis for Opinion

We conducted our audit in accordance with the Standards on Auditing (SAs) specified under Section 143(10) of the Act. Our responsibilities under those SAs are further described in the Auditor's Responsibilities for the Audit of the Standalone Financial Statements section of our report. We are independent of the Company in accordance with the Code of Ethics issued by the Institute of Chartered Accountants of India together with the ethical requirements that are relevant to our audit of the standalone financial statements under the provisions of the Act and the Rules thereunder, and we have fulfilled our other ethical responsibilities in accordance with these requirements and the Code of Ethics. We believe that the audit evidence we have obtained is sufficient and appropriate to provide a basis for our opinion on the standalone financial statements.

Key Audit Matter(s)

Key audit matters are those matters that, in our professional judgment, were of most significance in our audit of the standalone financial statements of the current period. These matters were addressed in the context of our audit of the standalone financial statements as a whole, and in forming our opinion thereon, and we do not provide a separate opinion on these matters.

How the matter was addressed in our audit

Our audit procedures included:

- 1. Tested design, implementation and operating effectiveness of key controls over the impairment assessment process.
- We assessed the value in use (VIU) as determined by the Company as under:
 - Assessed the method of determining VIU and key assumptions used therein through historical information, budgets / projections, externally derived data and other relevant information.

The key audit matter

Considering the inherent uncertainty, complexity and judgment involved and the significance of the value of the asset, impairment assessment of the above-mentioned investment has been considered as a key audit matter.

How the matter was addressed in our audit

- b. Challenged the key assumptions within the build up and methodologies used by the Company.
- c. Assessed the sensitivity of the outcome of impairment assessment to changes in key assumptions.

Other Information

The Company's Management and Board of Directors are responsible for the other information. The other information comprises the information included in the Company's annual report, but does not include the financial statements and auditor's report thereon. The Company's annual report is expected to be made available to us after the date of this auditor's report.

Our opinion on the standalone financial statements does not cover the other information and we will not express any form of assurance conclusion thereon.

In connection with our audit of the standalone financial statements, our responsibility is to read the other information identified above when it becomes available and, in doing so, consider whether the other information is materially inconsistent with the standalone financial statements or our knowledge obtained in the audit, or otherwise appears to be materially misstated.

When we read the annual report, if we conclude that there is a material misstatement therein, we are required to communicate the matter to those charged with governance and take necessary actions, as applicable under the relevant laws and regulations.

Management's **Board** Directors' Responsibilities for the Standalone Financial **Statements**

The Company's Management and Board of Directors are responsible for the matters stated in Section 134(5) of the Act with respect to the preparation of these standalone financial statements that give a true and fair view of the state of affairs, profit/ loss and other comprehensive income, changes in equity and cash flows of the Company in accordance with the accounting principles generally accepted in India, including the Indian Accounting Standards (Ind AS) specified under Section 133 of the Act. This responsibility also includes maintenance of adequate accounting records in accordance with the provisions of the Act for safeguarding of the assets of the Company and for preventing and detecting frauds and other irregularities; selection and application of appropriate accounting policies; making judgments and estimates that

are reasonable and prudent; and design, implementation and maintenance of adequate internal financial controls, that were operating effectively for ensuring the accuracy and completeness of the accounting records, relevant to the preparation and presentation of the standalone financial statements that give a true and fair view and are free from material misstatement, whether due to fraud or error.

In preparing the standalone financial statements, the Management and Board of Directors are responsible for assessing the Company's ability to continue as a going concern, disclosing, as applicable, matters related to going concern and using the going concern basis of accounting unless the Board of Directors either intends to liquidate the Company or to cease operations, or has no realistic alternative but to do so.

The Board of Directors is also responsible for overseeing the Company's financial reporting process.

Auditor's Responsibilities for the Audit of the Standalone Financial Statements

Our objectives are to obtain reasonable assurance about whether the standalone financial statements as a whole are free from material misstatement, whether due to fraud or error, and to issue an auditor's report that includes our opinion. Reasonable assurance is a high level of assurance, but is not a guarantee that an audit conducted in accordance with SAs will always detect a material misstatement when it exists. Misstatements can arise from fraud or error and are considered material if, individually or in the aggregate. they could reasonably be expected to influence the economic decisions of users taken on the basis of these standalone financial statements.

As part of an audit in accordance with SAs, we exercise professional judgment and maintain professional skepticism throughout the audit. We also:

Identify and assess the risks of material misstatement of the standalone financial statements, whether due to fraud or error, design and perform audit procedures responsive to those risks, and obtain audit evidence that is sufficient and appropriate to provide a basis for our opinion. The risk of not detecting a material misstatement resulting from fraud is higher than for one resulting from error, as fraud may involve collusion, forgery, intentional omissions, misrepresentations, or the override of internal control.

- Obtain an understanding of internal control relevant to the audit in order to design audit procedures that are appropriate in the circumstances. Under Section 143(3) (i) of the Act, we are also responsible for expressing our opinion on whether the company has adequate internal financial controls with reference to financial statements in place and the operating effectiveness of such controls.
- Evaluate the appropriateness of accounting policies used and the reasonableness of accounting estimates and related disclosures made by the Management and Board of Directors.
- Conclude on the appropriateness of the Management and Board of Directors use of the going concern basis of accounting in preparation of standalone financial statements and, based on the audit evidence obtained, whether a material uncertainty exists related to events or conditions that may cast significant doubt on the Company's ability to continue as a going concern. If we conclude that a material uncertainty exists, we are required to draw attention in our auditor's report to the related disclosures in the standalone financial statements or, if such disclosures are inadequate, to modify our opinion. Our conclusions are based on the audit evidence obtained up to the date of our auditor's report. However, future events or conditions may cause the Company to cease to continue as a going concern.
- Evaluate the overall presentation, structure and content
 of the standalone financial statements, including the
 disclosures, and whether the standalone financial
 statements represent the underlying transactions and
 events in a manner that achieves fair presentation.

We communicate with those charged with governance regarding, among other matters, the planned scope and timing of the audit and significant audit findings, including any significant deficiencies in internal control that we identify during our audit.

We also provide those charged with governance with a statement that we have complied with relevant ethical requirements regarding independence, and to communicate with them all relationships and other matters that may reasonably be thought to bear on our independence, and where applicable, related safeguards.

From the matters communicated with those charged with governance, we determine those matters that were of most significance in the audit of the standalone financial statements of the current period and are therefore the key audit matters. We describe these matters in our auditor's report unless law or regulation precludes public disclosure about the matter or when, in extremely rare circumstances, we determine that a matter should not be communicated in our report because the adverse consequences of doing so would reasonably be expected to outweigh the public interest benefits of such communication.

Report on Other Legal and Regulatory Requirements

- As required by the Companies (Auditor's Report) Order, 2020 ("the Order") issued by the Central Government of India in terms of Section 143(11) of the Act, we give in the "Annexure A" a statement on the matters specified in paragraphs 3 and 4 of the Order, to the extent applicable.
- 2 A. As required by Section 143(3) of the Act, we report that:
 - a. We have sought and obtained all the information and explanations which to the best of our knowledge and belief were necessary for the purposes of our audit.
 - b. In our opinion, proper books of account as required by law have been kept by the Company so far as it appears from our examination of those books except for the matters stated in the paragraph 2B(f) below on reporting under Rule 11(g) of the Companies (Audit and Auditors) Rules, 2014.
 - c. The standalone balance sheet, the standalone statement of profit and loss (including other comprehensive income), the standalone statement of changes in equity and the standalone statement of cash flows dealt with by this Report are in agreement with the books of account.
 - d. In our opinion, the aforesaid standalone financial statements comply with the Ind AS specified under Section 133 of the Act.
 - e. On the basis of the written representations received from the directors as on 31 March 2024 taken on record by the Board

- of Directors, none of the directors is disqualified as on 31 March 2024 from being appointed as a director in terms of Section 164(2) of the Act.
- f. the modification relating to the maintenance of accounts and other matters connected therewith are as stated in the paragraph 2A(b) above on reporting under Section 143(3)(b) and paragraph 2B(f) below on reporting under Rule 11(g) of the Companies (Audit and Auditors) Rules, 2014.
- g. With respect to the adequacy of the internal financial controls with reference to financial statements of the Company and the operating effectiveness of such controls, refer to our separate Report in "Annexure B".
- B. With respect to the other matters to be included in the Auditor's Report in accordance with Rule 11 of the Companies (Audit and Auditors) Rules, 2014, in our opinion and to the best of our information and according to the explanations given to us:
 - a. The Company does not have any pending litigations which would impact its financial position.
 - The Company did not have any long-term contracts including derivative contracts for which there were any material foreseeable losses.
 - There were no amounts which were required to be transferred to the Investor Education and Protection Fund by the Company.
 - d (i) The management has represented that, to the best of its knowledge and belief, as disclosed in the Note 35(vi) to the standalone financial statements. no funds have been advanced or loaned or invested (either from borrowed funds or share premium or any other sources or kind of funds) by the Company to or in any other person(s) entity(ies), including foreign entities ("Intermediaries"), with the understanding, whether recorded in writing or otherwise, that the

- Intermediary shall directly or indirectly lend or invest in other persons or entities identified in any manner whatsoever by or on behalf of the Company ("Ultimate Beneficiaries") or provide any guarantee, security or the like on behalf of the Ultimate Beneficiaries.
- (ii) The management has represented that, to the best of its knowledge and belief, as disclosed in the Note 35(vii) to the standalone financial statements. no funds have been received by the Company from any person(s) entity(ies), including foreign entities ("Funding Parties"), with the understanding, whether recorded in writing or otherwise, that the Company shall directly or indirectly, lend or invest in other persons or entities identified in any manner whatsoever by or on behalf of the Funding Parties ("Ultimate Beneficiaries") or provide any quarantee, security or the like on behalf of the Ultimate Beneficiaries.
- (iii) Based on the audit procedures performed that have been considered reasonable and appropriate in the circumstances, nothing has come to our notice that has caused us to believe that the representations under sub-clause (i) and (ii) of Rule 11(e), as provided under (i) and (ii) above, contain any material misstatement.
- e. The Company has neither declared nor paid any dividend during the year.
- f. Based on our examination which included test checks, except for the instances mentioned below, the Company has used accounting softwares for maintaining its books of account, which have a feature of recording audit trail (edit log) facility and the same has operated throughout the year for all relevant transactions recorded in the respective softwares:
 - (i) The feature of recording audit trail (edit log) facility was not enabled

- at the database level to log any direct data changes.
- (ii) In the absence of Type 2 reports in relation to controls at service organisation for accounting softwares used for maintaining the books of account relating to revenue process, which is operated by a third-party software service provider, we are unable to comment whether audit trail feature of the said software was enabled and operated throughout the year for all relevant transactions recorded in the software.

Further, we did not come across any instance of the audit trail feature being tampered with, except for (ii) above for which we are unable to comment whether the audit trail feature was tampered with. In case of (i) above, the question of audit trail feature being tampered with does not arise since audit trail (edit log) facility was not available or not enabled.

- C. With respect to the matter to be included in the Auditor's Report under Section 197(16) of the Act:
 - In our opinion and according to the information and explanations given to us, the Company has not paid any remuneration to its directors during the year. The Ministry of Corporate Affairs has not prescribed other details under Section 197(16) of the Act which are required to be commented upon by us.

For **B S R and Associates**

Chartered Accountants Firm's Registration No.:128901W

David Jones

Partner Membership No.: 098113 ICAI UDIN:24098113BKFLW02348

Place: Gurugram Date: 02 May 2024

Annexure A to the Independent Auditor's Report on the Standalone Financial Statements of Digicontent Limited for the year ended 31 March 2024 (Referred to in paragraph 1 under 'Report on Other Legal and Regulatory Requirements' section of our report of even date)

Corporate Overview

- (i) (a) (A) The Company has maintained proper records showing full particulars, including quantitative details and situation of Property, Plant and Equipment.
 - (B) The Company has maintained proper records showing full particulars of intangible assets.
- (i) (b) According to the information and explanations given to us and on the basis of our examination of the records of the Company, the Company has a regular programme of physical verification of its Property, Plant and Equipment by which all property, plant and equipment are verified in a phased manner over a period of three years. In accordance with this programme, certain property, plant and equipment were verified during the year. In our opinion, this periodicity of physical verification is reasonable having regard to the size of the Company and the nature of its assets. No discrepancy was noticed on such verification.
 - (c) The Company does not have any immovable property (other than immovable properties where the Company is the lessee and the leases agreements are duly executed in favour of the lessee). Accordingly, clause 3(i)(c) of the Order is not applicable.
 - (d) According to the information and explanations given to us and on the basis of our examination of the records of the Company, the Company has not revalued its Property, Plant and Equipment (including Right of Use assets) or intangible assets or both during the year.
 - (e) According to the information and explanations given to us and on the basis of our examination of the records of the Company, there are no proceedings initiated or pending against the Company for holding any benami property under the Prohibition of Benami Property Transactions Act, 1988 and rules made thereunder.
- (ii) (a) The Company is a service company, primarily rendering advertisement services. Accordingly, it does not hold any physical inventories. Accordingly, clause 3(ii)(a) of the Order is not applicable.

- According to the information and explanations given to us and on the basis of our examination of the records of the Company, the Company has not been sanctioned any working capital limits in excess of five crore rupees in aggregate from banks and financial institutions on the basis of security of current assets at any point of time of the year. Accordingly, clause 3(ii)(b) of the Order is not applicable to the Company.
- (iii) According to the information and explanations given to us and on the basis of our examination of the records of the Company, the Company has not made any investments, provided guarantee or security or granted any loans or advances in the nature of loans, secured or unsecured, to companies, firms, limited liability partnerships or any other parties during the year. Accordingly, provisions of clauses 3(iii)(a) to 3(iii)(f) of the Order are not applicable to the Company.
- (iv) According to the information and explanations given to us and on the basis of our examination of the records of the Company, the Company has not given any loans, or provided any quarantee or security as specified under Section 185 and 186 of the Companies Act, 2013 ("the Act"). In respect of the investments made by the Company, in our opinion the provisions of Section 186 of the Act have been complied with.
- The Company has not accepted any deposits or amounts which are deemed to be deposits from the public. Accordingly, clause 3(v) of the Order is not applicable.
- (vi) According to the information and explanations given to us, the Central Government has not prescribed the maintenance of cost records under Section 148(1) of the Act for the services provided by it. Accordingly, clause 3(vi) of the Order is not applicable.
- (vii) (a) The Company does not have liability in respect of Service tax, Duty of excise, Sales tax and Value added tax during the year since effective 1 July 2017, these statutory dues has been subsumed into GST.

According to the information and explanations given to us and on the basis of our examination of the records of the Company, in our opinion amounts deducted / accrued in the books of account in respect of undisputed statutory dues including Goods and Service Tax, Provident Fund, Income-Tax, or Cess or other statutory dues have been regularly deposited by the Company with the appropriate authorities.

As explained to us, the Company did not have any dues on account of Duty of Customs and Employee's State Insurance.

According to the information and explanations given to us and on the basis of our examination of the records of the Company, no undisputed amounts payable in respect of Goods and Service Tax, Provident Fund, Income-Tax, or Cess or other statutory dues were in arrears as at 31 March 2024 for a period of more than six months from the date they became payable.

- (b) According to the information and explanations given to us and on the basis of our examination of the records of the Company, there are no statutory dues relating to Goods and Service Tax, Provident Fund, Employees State Insurance, Income-Tax, Duty of Customs or Cess or other statutory dues, which have not been deposited with the appropriate authorities on account of any dispute.
- (viii) According to the information and explanations given to us and on the basis of our examination of the records of the Company, the Company has not surrendered or disclosed any transactions, previously unrecorded as income in the books of account, in the tax assessments under the Income Tax Act, 1961 as income during the year.
- (ix) (a) According to the information and explanations given to us and on the basis of our examination of the records of the Company, the Company has not defaulted in repayment of loans and borrowing or in the payment of interest thereon to any lender.
 - (b) According to the information and explanations given to us and on the basis of our examination of the records of the Company, the Company has not been declared a wilful defaulter by any bank or financial institution or government or government authority.
 - (c) In our opinion and according to the information and explanations given to us by the management, term loans were applied for the purpose for which the loans were obtained.

- (d) According to the information and explanations given to us and on an overall examination of the balance sheet of the Company, we report that no funds raised on short-term basis have been used for long-term purposes by the Company.
- (e) According to the information and explanations given to us and on an overall examination of the standalone financial statements of the Company, we report that the Company has not taken any funds from any entity or person on account of or to meet the obligations of its subsidiary as defined under the Act.
- (f) According to the information and explanations given to us and procedures performed by us, we report that the Company has not raised loans during the year on the pledge of securities held in its subsidiary company (as defined under the Act).
- (x) (a) The Company has not raised any moneys by way of initial public offer or further public offer (including debt instruments). Accordingly, clause 3(x)(a) of the Order is not applicable.
 - (b) According to the information and explanations given to us and on the basis of our examination of the records of the Company, the Company has not made any preferential allotment or private placement of shares or fully or partly convertible debentures during the year. Accordingly, clause 3(x)(b) of the Order is not applicable.
- (xi) (a) Based on examination of the books and records of the Company and according to the information and explanations given to us, no fraud by the Company or on the Company has been noticed or reported during the course of the audit.
 - (b) According to the information and explanations given to us, no report under sub-section (12) of Section 143 of the Act has been filed by the auditors in Form ADT-4 as prescribed under Rule 13 of the Companies (Audit and Auditors) Rules, 2014 with the Central Government.
 - (c) As represented to us by the management, there are no whistle blower complaints received by the Company during the year.
- (xii) According to the information and explanations given to us, the Company is not a Nidhi Company. Accordingly, clause 3(xii) of the Order is not applicable.

Corporate Overview

- (xiii) In our opinion and according to the information and explanations given to us, the transactions with related parties are in compliance with Section 177 and 188 of the Act, where applicable, and the details of the related party transactions have been disclosed in the standalone financial statements as required by the applicable accounting standards.
- (xiv) (a) Based on information and explanations provided to us and our audit procedures, in our opinion, the Company has an internal audit system commensurate with the size and nature of its business.
 - (b) We have considered the internal audit reports of the Company issued till date for the period under audit.
- (xv) In our opinion and according to the information and explanations given to us, the Company has not entered into any non-cash transactions with its directors or persons connected to its directors and hence, provisions of Section 192 of the Act are not applicable to the Company.
- (xvi) (a) The Company is not required to be registered under Section 45-IA of the Reserve Bank of India Act, 1934. Accordingly, clause 3(xvi)(a) of the Order is not applicable.
 - (b) The Company is not required to be registered under Section 45-IA of the Reserve Bank of India Act, 1934. Accordingly, clause 3(xvi)(b) of the Order is not applicable.
 - (c) The Company is not a Core Investment Company (CIC) as defined in the regulations made by the Reserve Bank of India. Accordingly, clause 3(xvi) (c) of the Order is not applicable.
 - (d) According to the information and explanations provided to us by management of the Company, the Group (as per the provisions of the Core Investment Companies (Reserve Bank) Directions, 2016) does not have more than one CIC (which is not required to be registered with RBI as not being Systemically Important CIC) as detailed in note 35(viii) to the standalone financial statements. We have not, however, separately evaluated whether the information provided by the management is accurate and complete.

- (xvii) The Company has incurred cash losses of ₹ 210 Lakhs in the current financial year and ₹ 1,080 Lakhs in the immediately preceding financial year.
- (xviii) There has been no resignation of the statutory auditors during the year. Accordingly, clause 3(xviii) of the Order is not applicable.
- (xix) According to the information and explanations given to us and on the basis of the financial ratios, ageing and expected dates of realisation of financial assets and payment of financial liabilities, our knowledge of the Board of Directors and management plans and based on our examination of the evidence supporting the assumptions, nothing has come to our attention, which causes us to believe that any material uncertainty exists as on the date of the audit report that the Company is not capable of meeting its liabilities existing at the date of balance sheet as and when they fall due within a period of one year from the balance sheet date. We, however, state that this is not an assurance as to the future viability of the Company. We further state that our reporting is based on the facts up to the date of the audit report and we neither give any guarantee nor any assurance that all liabilities falling due within a period of one year from the balance sheet date, will get discharged by the Company as and when they fall due.

Also refer to the Other Information paragraph of our main audit report which explains that the other information comprising the information included in Company's Annual Report is expected to be made available to us after the date of this auditor's report.

(xx) The requirements as stipulated by the provisions of Section 135 are not applicable to the Company. Accordingly, clauses 3(xx)(a) and 3(xx)(b) of the Order are not applicable.

For **B S R and Associates** Chartered Accountants

Firm's Registration No.:128901W

David Jones

Partner Membership No.: 098113

Place: Gurugram Membership No.: 098113 Date: 02 May 2024 ICAI UDIN:24098113BKFLW02348

Annexure B to the Independent Auditor's Report on the standalone financial statements of Digicontent Limited for the year ended 31 March 2024

Report on the internal financial controls with reference to the aforesaid standalone financial statements under Clause (i) of Sub-section 3 of Section 143 of the Act

(Referred to in paragraph 2(A)(f) under 'Report on Other Legal and Regulatory Requirements' section of our report of even date)

Opinion

We have audited the internal financial controls with reference to financial statements of Digicontent Limited ("the Company") as of 31 March 2024 in conjunction with our audit of the standalone financial statements of the Company for the year ended on that date.

In our opinion, the Company has, in all material respects, adequate internal financial controls with reference to financial statements and such internal financial controls were operating effectively as at 31 March 2024, based on the internal financial controls with reference to financial statements criteria established by the Company considering the essential components of internal control stated in the Guidance Note on Audit of Internal Financial Controls Over Financial Reporting issued by the Institute of Chartered Accountants of India (the "Guidance Note").

Management's and Board of Directors' Responsibilities for Internal Financial Controls

The Company's Management and the Board of Directors are responsible for establishing and maintaining internal financial controls based on the internal financial controls with reference to financial statements criteria established by the Company considering the essential components of internal control stated in the Guidance Note. These responsibilities include the design, implementation and maintenance of

adequate internal financial controls that were operating effectively for ensuring the orderly and efficient conduct of its business, including adherence to company's policies, the safeguarding of its assets, the prevention and detection of frauds and errors, the accuracy and completeness of the accounting records, and the timely preparation of reliable financial information, as required under the Act.

Auditor's Responsibility

Our responsibility is to express an opinion on the Company's internal financial controls with reference to financial statements based on our audit. We conducted our audit in accordance with the Guidance Note and the Standards on Auditing, prescribed under Section 143(10) of the Act, to the extent applicable to an audit of internal financial controls with reference to financial statements. Those Standards and the Guidance Note require that we comply with ethical requirements and plan and perform the audit to obtain reasonable assurance about whether adequate internal financial controls with reference to financial statements were established and maintained and if such controls operated effectively in all material respects.

Our audit involves performing procedures to obtain audit evidence about the adequacy of the internal financial controls with reference to financial statements and their operating effectiveness. Our audit of internal financial controls with reference to financial statements included obtaining an understanding of internal financial controls with reference to financial statements, assessing the risk that a material weakness exists, and testing and evaluating the design and operating effectiveness of internal control based on the assessed risk. The procedures selected depend on the auditor's judgement, including the assessment of the risks of material misstatement of the standalone financial statements, whether due to fraud or error.

We believe that the audit evidence we have obtained is sufficient and appropriate to provide a basis for our audit opinion on the Company's internal financial controls with reference to financial statements.

Meaning of Internal Financial Controls with Reference to Financial Statements

A company's internal financial controls with reference to financial statements is a process designed to provide reasonable assurance regarding the reliability of financial reporting and the preparation of financial statements for external purposes in accordance with generally accepted accounting principles. A company's internal financial controls with reference to financial statements include those policies and procedures that (1) pertain to the maintenance of records that, in reasonable detail, accurately and fairly reflect the transactions and dispositions of the assets of the company; (2) provide reasonable assurance that transactions are recorded as necessary to permit preparation of financial statements in accordance with generally accepted accounting principles, and that receipts and expenditures of the company are being made only in accordance with authorisations of management and directors of the company; and (3) provide reasonable assurance regarding prevention or timely detection of unauthorised acquisition, use, or disposition of the company's assets that could have a material effect on the financial statements.

Inherent Limitations of Internal Financial Controls with Reference to Financial Statements

Because of the inherent limitations of internal financial controls with reference to financial statements, including the possibility of collusion or improper management override of controls, material misstatements due to error or fraud may occur and not be detected. Also, projections of any evaluation of the internal financial controls with reference to financial statements to future periods are subject to the risk that the internal financial controls with reference to financial statements may become inadequate because of changes in conditions, or that the degree of compliance with the policies or procedures may deteriorate.

For **B S R and Associates**

Chartered Accountants Firm's Registration No.:128901W

David Jones

Partner

Place: Gurugram Membership No.: 098113 Date: 02 May 2024 ICAI UDIN:24098113BKFLW02348

Balance Sheet

as at March 31, 2024

(₹ in Lakh)

articulars	Note	As at March 31, 2024	As at March 31, 2023
ASSETS			
1) Non-current assets			
(a) Intangible assets*	3	-	1
(b) Investment in subsidiaries	4	13,630	13,630
(c) Financial assets			
(i) Investments	5	7	5
(d) Non-current tax assets (net)	10	3	22
Total Non- current assets		13,640	13,658
2) Current assets			
(a) Financial assets			
(i) Trade receivables	6	50	69
(ii) Cash and cash equivalents	7	46	42
(iii) Bank balances other than (ii) above*	8A	-	-
(iv) Other financial assets	8B	1,399	1,524
(b) Other current assets	9	117	141
Total current assets		1,612	1,776
TOTAL ASSETS		15,252	15,434
EQUITY AND LIABILITIES			
1) Equity			
(a) Equity share capital	11	1,164	1,164
(b) Other equity	12	3,039	4,532
Total equity		4,203	5,696
2) Liabilities			
Non-current liabilities			
(a) Financial liabilities			
(i) Borrowings	13	10,924	9,583
(b) Provisions	17	7	8
Total non- current liabilities		10,931	9,591
Current liabilities			
(a) Financial liabilities			
(i) Trade payables			
a) Total outstanding dues of micro enterprises and small	14	-	-
enterprises			
b) Total outstanding dues of creditors other than micro enterprises	14	97	118
and small enterprises			
(ii) Other financial liabilities	15	7	23
(b) Other current liabilities	16A	2	-
(c) Contract liabilities	16B	10	4
(d) Provisions	17	2	2
Total current liabilities		118	147
Total liabilities		11,049	9,738
TOTAL EQUITY AND LIABILITIES		15,252	15,434
Summary of material accounting policies	2		

^{*}INR less than 50,000/- has been rounded off to Nil.

See accompanying notes to the standalone financial statements. In terms of our report of even date attached

For BSR and Associates

Chartered Accountants (ICAI Firm registration Number: 128901W)

David Jones

Partner

Membership No. 098113

For and on behalf of the Board of Directors of Digicontent Limited

Arjit Gupta

Company Secretary

Puneet Jain

Chief Executive Officer

Priyavrat Bhartia

Director (DIN: 00020603)

Place: New Delhi Date: 2 May 2024

Ajay Sivaraman Nair Chief Financial Officer

Praveen Someshwar

Director (DIN: 01802656)

Place: Gurugram Date: 2 May 2024

Statement of Profit and Loss

for the year ended March 31, 2024

(₹ in Lakh)

Particulars	Note	Year ended March 31, 2024	Year ended March 31, 2023
I Income			
a) Revenue from operations	19	158	158
b) Other income	20	95	90
		253	248
II Expenses			
a) Employee benefits expense	21	159	209
b) Finance costs	22	1,330	1,161
c) Depreciation and amortisation expense*	23	=	1
d) Other expenses	24	261	311
Total Expenses		1,750	1,682
III Loss before tax (I-II)		(1,497)	(1,434)
IV (Loss) before interest, tax, depreciation and amortization		(167)	(272)
(EBITDA) [III+II(b)+II(c)]			
V Tax expense			
Current tax	18	-	-
Deferred tax	18	-	-
Total tax expense		-	-
VI Loss for the year (III-V)		(1,497)	(1,434)
VII Other comprehensive income			
Items that will not to be reclassified to profit or loss	25		
Remeasurement (loss)/gain on defined benefit plans		2	5
Fair value changes on equity investments through OCI		2	(1)
Other comprehensive income for the year		4	4
VIII Total comprehensive loss for the year (VI+VII)		(1,493)	(1,430)
IX Loss per share (INR)	26		
Basic (Nominal value of share INR 2/-)		(2.57)	(2.46)
Diluted (Nominal value of share INR 2/-)		(2.57)	(2.46)
Summary of material accounting policies	2		
*IND loss than 50 000/ has been rounded off to Nil			

^{*}INR less than 50,000/- has been rounded off to Nil.

See accompanying notes to the standalone financial statements.

In terms of our report of even date attached

For B S R and Associates

Chartered Accountants

(ICAI Firm registration Number: 128901W)

David Jones

Partner

Membership No. 098113

For and on behalf of the Board of Directors of Digicontent Limited

Arjit Gupta

Company Secretary

Puneet Jain

Chief Executive Officer

Priyavrat Bhartia

Director (DIN: 00020603)

Place: New Delhi Date: 2 May 2024

Ajay Sivaraman Nair

Chief Financial Officer

Praveen Someshwar

Director

(DIN: 01802656)

Place: Gurugram Date: 2 May 2024

Statement of Cash Flows

for the year ended March 31, 2024

(₹ in Lakh)

		(₹ in Lakh)		
Particulars	Year ended March 31, 2024	Year ended March 31,2023		
Cash flows from operating activities:				
Loss before tax from operations:	(1,497)	(1,434)		
Adjustments to reconcile loss before tax to net cash flows:				
Interest income from deposits and and other interest received	(94)	(90)		
Depreciation and amortisation expense*	-	1		
Interest cost on inter corporate deposits	1,330	1,161		
Write back of advance received from customer	(2)	-		
Loss on account of buy back of equity shares by wholly owned subsidiary (refer note 36)	-	21		
Unclaimed balances/liabilities written back (net)	(1)	-		
Loss allowance for doubtful debts and advances	7	17		
Cash flows (used in) operating activities before changes in following assets	(257)	(324)		
and liabilities				
Changes in operating assets and liabilities				
(Increase)/decrease in trade and other receivables	12	(50)		
(Increase)/decrease in current and non-current financial assets and other	25	(53)		
current and non-current assets				
Increase/(decrease) in current and non-current financial liabilities and other	(23)	7		
current and non-current liabilities and provisions				
Cash (used in) from operations	(243)	(420)		
Income taxes refund	19	2		
Net cash (outflows) from operating activities (A)	(224)	(418)		
Cash flows from investing activities:				
Interest received	98	114		
Fixed deposits matured	120	200		
Realisation on account of buy back of equity shares by wholly owned subsidiary (refer note 36)	-	2,000		
Net cash inflows from investing activities (B)	218	2,314		
Cash flows from financing activities:		,		
Interest paid	(52)	(848)		
Inter corporate deposits received	62	1,795		
Repayment of inter corporate deposits	-	(2,822)		
Net cash inflows/(outflows) from financing activities (C)	10	(1,875)		
Net increase in cash and cash equivalents (D= A+B+C)	4	21		
Cash and cash equivalents at the beginning of the year (E)	42	21		
Cash and cash equivalents at year end (D+E)	46	42		

Statement of Cash Flows

for the year ended March 31, 2024

(₹ in Lakh)

Particulars	Year ended March 31, 2024	Year ended March 31,2023
Components of cash & cash equivalents as at end of the year		
Cash in hand	-	-
Balances with banks		
- deposits with original maturity of less than three months	2	18
- on current accounts	44	24
Total cash and cash equivalents	46	42

^{*}INR less than 50.000/- has been rounded off to Nil.

Note: Refer note 13 for debt reconciliation disclosure.

See accompanying notes to the standalone financial statements. In terms of our report of even date attached

For B S R and Associates

Chartered Accountants

(ICAI Firm registration Number: 128901W)

For and on behalf of the Board of Directors of Digicontent Limited

David Jones

Partner

Membership No. 098113

Arjit Gupta

Company Secretary

Ajay Sivaraman Nair

Chief Financial Officer

Puneet Jain

Chief Executive Officer

Priyavrat Bhartia

Director

(DIN: 00020603)

Praveen Someshwar

Director

(DIN: 01802656)

Place: Gurugram Date: 2 May 2024 Place: New Delhi Date: 2 May 2024

Statement of Changes in Equity

for the year ended March 31, 2024

A. Equity Share Capital (Refer Note 11)

Equity Shares of INR 2 each issued, subscribed and fully paid up

(₹ in Lakh)

Particulars	Number of shares	Amount
Balance as at April 1, 2022	5,81,87,078	1,164
Changes during the year		=
Balance as at March 31, 2023	5,81,87,078	1,164
Changes during the year		
Balance as at March 31, 2024	5,81,87,078	1,164

B. Other Equity attributable to equity holders (Refer Note 12)

(₹ in Lakh)

Particulars	Retained earnings	Capital Reserve	FVTOCI reserve	Total
Balance as at April 1, 2022	<u> </u>	10,703	1	5,962
Loss for the year	[1,434]	_	_	(1,434)
Items of other comprehensive income				
- Change in Fair value of investment	-	-	(1)	(1)
- Remeasurements of post-employment benefit	5	-	-	5
obligation, net of tax				
Balance as at March 31, 2023	(6,171)	10,703	_	4,532
Loss for the year	(1,497)	-	_	(1,497)
Items of other comprehensive income				
- Change in Fair value of investment	-	-	2	2
- Remeasurements of post-employment benefit	2	-	-	2
obligation, net of tax				
Balance as at March 31, 2024	(7,666)	10,703	2	3,039

See accompanying notes to the standalone financial statements.

In terms of our report of even date attached

For BSR and Associates

Chartered Accountants

(ICAI Firm registration Number: 128901W)

For and on behalf of the Board of Directors of Digicontent Limited

David Jones

Partner

Membership No. 098113

Arjit Gupta

Company Secretary

Ajay Sivaraman Nair

Chief Financial Officer

Puneet Jain

Director

Chief Executive Officer

Priyavrat Bhartia

(DIN: 00020603)

Place: New Delhi Date: 2 May 2024

Praveen Someshwar

Director

(DIN: 01802656)

Place: Gurugram Date: 2 May 2024

Notes to Standalone Financial Statements

Corporate Overview

for the year ended March 31, 2024

1. Corporate information

Digicontent Limited ("DCL" or "the Company"), is company domiciled in India and incorporated on 14 August, 2017 under the provisions of the Companies Act, 2013.

The Company is engaged in "Entertainment & Digital Innovation Business". It includes the following-

Fever	Carries out:	
Audio Tool	 Aggregation and creation of audio and multi-screen videos 	
	 Audio feed which plays music inside across various stores 	
	 Distribution of in-house creative and niche celeb based content to mobile and digital users 	
Desi	Carries out internet related business for	
Martini providing movie reviews and ratin		
	the name of www.desimartini.com	
Photo	Maintains Repository of the copyrighted	
Library	images	

The registered office of the Company is located at 18-20, K.G. Marg, New Delhi-110001.

Information on related party relationship of the Company is provided in Note 28 and 29.

The financial statements of the Company for the year ended March 31, 2024 are approved for issue in accordance with a resolution of the Board of Directors on May 2, 2024.

Material accounting policies followed by company

2.1 Basis of preparation

The standalone financial statements of the Company have been prepared in accordance with the Indian Accounting Standards ('Ind AS') specified in the Companies (Indian Accounting Standards) Rules, 2015 (as amended) under Section 133 of the Companies Act 2013 (the "accounting principles generally accepted in India").

The accounting policies are applied consistently to all the periods presented in the financial statements.

The standalone financial statements have been prepared on a historical cost basis, except for the following assets and liabilities which have been measured at fair value:

Certain financial assets and liabilities are measured at fair value (refer accounting policy regarding financial instruments).

All amounts disclosed in the financial statements and notes have been rounded off to the nearest lakhs as per the requirement of Schedule III, unless otherwise stated.

The standalone financial statements are presented in Indian Rupees (INR), which is also the Company's functional currency.

2.2 Summary of material accounting policies

Current versus non-current classification

The Company presents assets and liabilities in the balance sheet based on current/ noncurrent classification. An asset is treated as current when it is:

- Expected to be realised or intended to sold or consumed in normal operating cycle
- Held primarily for the purpose of trading
- Expected to be realised within twelve months after the reporting period, or
- Cash or cash equivalent unless restricted from being exchanged or used to settle a liability for at least twelve months after the reporting period.

All other assets are classified as non-current.

A liability is current when:

- It is expected to be settled in normal operating cycle
- It is held primarily for the purpose of trading
- It is due to be settled within twelve months after the reporting period, or
- There is no unconditional right to defer the settlement of the liability for at least twelve months after the reporting period

Notes to Standalone Financial Statements

for the year ended March 31, 2024

The Company classifies all other liabilities as non-current

Deferred tax assets and liabilities are classified as non-current assets and liabilities.

The Company has identified twelve months as its operating cycle.

b) Foreign currencies

Transactions and Balances

Transactions in foreign currencies are initially recorded by the Company at their respective functional currency spot rates at the date the transaction first qualifies for recognition. However, for practical reasons, the Company uses monthly average rate if the average approximates the actual rate at the date of the transaction.

Monetary assets and liabilities denominated in foreign currencies are translated at the functional currency spot rates of exchange at the reporting date.

Exchange differences arising on the settlement of monetary items or on restatement of the Company's monetary items at rates different from those at which they were initially recorded during the period, or reported in previous financial statements, are recognized as income or as expenses in the period in which they arise. They are deferred in equity if they relate to qualifying cash flow hedges.

Non-monetary items that are measured in terms of historical cost in a foreign currency are translated using the exchange rates at the dates of the initial transactions.

c) Fair value measurement

The Company measures financial instruments, such as, derivatives and certain investments at fair value at each reporting/ balance sheet date.

Fair value is the price that would be received to sell an asset or paid to transfer a liability in an orderly transaction between market participants at the measurement date. The fair value measurement is based on the presumption that the transaction to sell the asset or transfer the liability takes place either:

- In the principal market for the asset or liability, or
- In the absence of a principal market, in the most advantageous market for the asset or liability

The principal or the most advantageous market must be accessible by the Company.

The fair value of an asset or a liability is measured using the assumptions that market participants would use when pricing the asset or liability, assuming that market participants act in their economic best interest.

A fair value measurement of a non-financial asset takes into account a market participant's ability to generate economic benefits by using the asset in its highest and best use or by selling it to another market participant that would use the asset in its highest and best use.

The Company uses valuation techniques that are appropriate in the circumstances and for which sufficient data are available to measure fair value, maximising the use of relevant observable inputs and minimising the use of unobservable inputs.

All assets and liabilities for which fair value is measured or disclosed in the financial statements are categorised within the fair value hierarchy, described as follows, based on the lowest level input that is significant to the fair value measurement as a whole:

- Level 1 Quoted (unadjusted) market prices in active markets for identical assets or liabilities
- Level 2 Valuation techniques for which inputs are inputs other than quoted prices included within Level 1 that are observable for the asset or liability, either directly or indirectly

Notes to Standalone Financial Statements

for the year ended March 31, 2024

 Level 3 — Valuation techniques for which inputs are unobservable inputs for the asset or liability

For assets and liabilities that are recognised in the financial statements on a recurring basis, the Company determines whether transfers have occurred between levels in the hierarchy by reassessing categorisation (based on the lowest level input that is significant to the fair value measurement as a whole) at the end of each reporting period.

For the purpose of fair value disclosures, the Company has determined classes of assets and liabilities on the basis of the nature, characteristics and risks of the asset or liability and the level of the fair value hierarchy as explained above.

Other fair value related disclosures are given in the relevant notes :

- Disclosures for valuation methods, significant estimates and assumptions (Note 32)
- Quantitative disclosures of fair value measurement hierarchy (Note 32)
- Financial instruments (including those carried at amortised cost) (Note 32)

d) Revenue recognition and other income

Revenue is recognised to the extent that it is probable that the economic benefits will flow to the Company and the revenue can be reliably measured, regardless of when the payment is being made.

Revenue towards satisfaction of a performance obligation is measured at the amount of transaction price (net of variable consideration) allocated to that performance obligation. The transaction price of goods sold and services rendered is net of variable consideration on account of various discounts and schemes offered by the Company as part of the contract. Invoices are usually payable within 30-60 days

The Company applies the practical expedient to not to disclose the amount of the remaining

performance obligations for contracts with original expected duration of less than one year.

Revenue excludes taxes collected from customers. The Company has concluded that it is the principal in all of its revenue arrangements since it is the primary obligor in all the revenue arrangements as it has pricing latitude and is also exposed to inventory and credit risks.

Goods and Services Tax (GST) is not received by the Company on its own account. Rather, it is tax collected on behalf of the government. Accordingly, it is excluded from revenue.

Contract asset and unbilled receivables

Contract asset represents the Company's right to consideration in exchange for services that the Company has transferred to a customer when that right is conditioned on something other than the passage of time.

When there is unconditional right to receive cash, and only passage of time is required to do invoicing, the same is presented as unbilled receivable.

A contract liability is recognised if a payment is received or a payment is due (whichever is earlier) from a customer before the Company transfers the related goods or services and the Company is under an obligation to provide only the goods or services under the contract. Contract liabilities are recognised as revenue when the Company performs under the contract (i.e., transfers control of the related goods or services to the customer).

The specific recognition criteria described below must also be met before revenue is recognised:

Online Advertising

Revenue from digital platforms by display of internet advertisements is typically contracted for a period of one to twelve months. Revenue in this respect is recognized as and when advertisement is published/ displayed. Unearned revenues are reported on the balance sheet as deferred revenue/ contract liability.

Notes to Standalone Financial Statements

for the year ended March 31, 2024

Revenue from Content Selling

Revenue from Content Selling is recognized as and when the content is published/ circulated by the customer.

Interest income

Interest income is recorded using the effective interest rate (EIR). EIR is the rate that exactly discounts the estimated future cash payments or receipts over the expected life of the financial instrument or a shorter period, where appropriate, to the gross carrying amount of the financial asset or to the amortised cost of a financial liability. When calculating the effective interest rate, the Company estimates the expected cash flows by considering all the contractual terms of the financial instrument (for example, prepayment, extension, call and similar options) but does not consider the expected credit losses. Interest income is included in finance income in the statement of profit and loss.

e) Taxes

Current income tax

Tax expense is the aggregate amount included in the determination of profit or loss for the period in respect of current tax and deferred tax.

Current income tax is measured at the amount expected to be paid to the tax authorities in accordance with the Income Tax Act. 1961.

Current income tax assets and liabilities are measured at the amount expected to be recovered from or paid to the taxation authorities. The tax rates and tax laws used to compute the amount are those that are enacted or substantively enacted, at the reporting date.

Current income tax relating to items recognised outside profit or loss is recognised outside profit or loss (either in other comprehensive income or in equity). Current tax items are recognised is correlation to the underlying transaction either in OCI or directly in equity. Management periodically evaluates positions taken in the tax returns with respect to situations in which applicable tax

regulations are subject to interpretation and establishes provisions where appropriate.

Appendix C to Ind AS 12, Income Taxes dealing with accounting for uncertainty over income tax treatments does not have any material impact on financial statements of the Company.

Deferred tax

Deferred tax is provided using the liability method on temporary differences between the tax bases of assets and liabilities and their carrying amounts for financial reporting purposes at the reporting date.

Deferred tax liabilities are recognised for all taxable temporary differences.

Deferred tax assets are recognised for all deductible temporary differences, the carry forward of unused tax credits and any unused tax losses. Deferred tax assets are recognised to the extent that it is probable that taxable profit will be available against which the deductible temporary differences, and the carry forward of unused tax credits and unused tax losses can be utilised.

The carrying amount of deferred tax assets is reviewed at each reporting date and reduced to the extent that it is no longer probable that sufficient taxable profit will be available to allow all or part of the deferred tax asset to be utilised.

Deferred tax relating to items recognised outside profit or loss is recognised outside profit or loss. Deferred tax items are recognised in correlation to the underlying transaction either in OCI or directly in equity.

Deferred tax assets and deferred tax liabilities are offset if and only if it has a legally enforceable right to set off current tax assets and current tax liabilities and the deferred tax assets and deferred tax liabilities relate to income taxes levied by the same taxation authority on either the same taxable entity or different taxable entities which intend either to settle current tax liabilities and assets on a net basis, or to realise the assets

Notes to Standalone Financial Statements

Corporate Overview

for the year ended March 31, 2024

and settle the liabilities simultaneously, in each future period in which significant amounts of deferred tax liabilities or assets are expected to be settled or recovered.

GST/ value added taxes paid on acquisition of assets or on incurring expenses

Expenses and assets are recognised net of the amount of GST/ value added taxes paid, except:

- When the tax incurred on a purchase of assets or services is not recoverable from the taxation authority, in which case, the tax paid is recognised as part of the cost of acquisition of the asset or as part of the expense item, as applicable
- When receivables and payables are stated with the amount of tax included

The net amount of tax recoverable from, or payable to, the taxation authority is included as part of receivables or payables in the balance sheet.

Property, plant and equipment

Construction in progress is stated at cost, net of accumulated impairment losses, if any. Plant and equipment is stated at cost, net of accumulated depreciation and accumulated impairment losses, if any. Such cost includes the cost of replacing part of the plant and equipment and borrowing costs for long-term construction projects if the recognition criteria are met.

Cost comprises the purchase price, borrowing costs if capitalization criteria are met and any directly attributable cost of bringing the asset to its working condition for the intended use. Any trade discounts and rebates are deducted in arriving at the purchase price.

Recognition:

The cost of an item of property, plant and equipment shall be recognised as an asset if, and only if:

(a) it is probable that future economic benefits associated with the item will flow to the entity; and

the cost of the item can be measured reliably.

All other expenses on existing assets, including day- to- day repair and maintenance expenditure and cost of replacing parts, are charged to the Statement of Profit and Loss for the period during which such expenses are incurred.

Depreciation methods, estimated useful life and residual value

Depreciation is calculated on a straight-line basis over the estimated useful life of the assets as follows:

Type of asset	Useful life estimated by management (Years)
Office Equipment	2-5

The Company, based on technical assessment made by the management depreciates certain assets over estimated useful lives which are different from the useful life prescribed in Schedule ll to the Companies Act, 2013. The management believes that these estimated useful lives are realistic and reflect fair approximation of the period over which the assets are likely to be used.

Property, Plant and Equipment which are added/ disposed off during the period, depreciation is provided on pro-rata basis with reference to the month of addition/deletion.

An item of property, plant and equipment and any significant part initially recognised is derecognised upon disposal or when no future economic benefits are expected from its use or disposal. Any gain or loss arising on de-recognition of the asset (calculated as the difference between the net disposal proceeds and the carrying amount of the asset) is included in the income statement when the asset is derecognised.

Subsequent expenditure can be capitalised only if it is probable that future economic benefits associated with the expenditure will flow to the company and cost of the item can be measured reliably.

Notes to Standalone Financial Statements

for the year ended March 31, 2024

The residual values, useful life and methods of depreciation of property, plant and equipment are reviewed at each financial year end and adjusted prospectively, if appropriate.

g) Intangible assets

Intangible assets acquired separately are measured on initial recognition at cost. The cost of intangible assets acquired in a business combination is their fair value at the date of acquisition. Following initial recognition, intangible assets are carried at cost less any accumulated amortisation and accumulated impairment losses. Internally generated intangibles, excluding capitalised development costs, are not capitalised and the related expenditure is reflected in profit or loss in the period in which the expenditure is incurred.

The useful life of intangible assets is assessed as either finite or indefinite.

Intangible assets with indefinite useful life are not amortised, but are tested for impairment annually, either individually or at the cash-generating unit level. The assessment of indefinite life is reviewed annually to determine whether the indefinite life continues to be supportable. If not, the change in useful life from indefinite to finite is made on a prospective basis.

An intangible asset is derecognised upon disposal (i.e., at the date the recipient obtains control) or when no future economic benefits are expected from its use or disposal. Any gain or loss arising upon derecognition of the asset (calculated as the difference between the net disposal proceeds and the carrying amount of the asset) is included in the statement of profit or loss.

Intangible assets with finite life are amortized on straight line basis using the estimated useful life as follows:

Intangible Assets	Useful life (in years)
Software	1 - 6

Gains or losses arising from de-recognition of an intangible asset are measured as the difference between the net disposal proceeds and the

carrying amount of the asset and are recognised in the statement of profit or loss when the asset is derecognised.

Subsequent expenditure is capitalised only when it increases the future economic benefits embodied in the specific asset to which it relates. All other expenditure is recognised in profit or loss as incurred.

h) Borrowing costs

Borrowing costs directly attributable to the acquisition, construction or production of an asset that necessarily takes a substantial period of time to get ready for its intended use or sale are capitalised as part of the cost of the asset. All other borrowing costs are expensed in the period in which they occur. Borrowing costs consist of interest and other costs that an entity incurs in connection with the borrowing of funds. Borrowing cost also includes exchange differences to the extent regarded as an adjustment to the borrowing costs.

i) Leases

A contract is, or contains, a lease if the contract conveys the right to control the use of an identified asset for a period of time in exchange for consideration.

Company as a lessee

The Company recognises right-of-use asset representing its right to use the underlying asset for the lease term at the lease commencement date. The cost of the right-of-use asset measured at inception shall comprise of the amount of the initial measurement of the lease liability adjusted for any lease payments made at or before the commencement date less any lease incentives received, plus any initial direct costs incurred and an estimate of costs to be incurred by the lessee in dismantling and removing the underlying asset or restoring the underlying asset or site on which it is located. The rightof-use assets is subsequently measured at cost less any accumulated depreciation, accumulated impairment losses, if any and adjusted for any remeasurement of the lease liability. The right-

Notes to Standalone Financial Statements

Corporate Overview

for the year ended March 31, 2024

of-use assets is depreciated using the straightline method from the commencement date over the shorter of lease term or useful life of rightof-use asset. The estimated useful lives of rightof-use assets are determined on the same basis as those of property, plant and equipment. Rightof-use assets are tested for impairment whenever there is any indication that their carrying amounts may not be recoverable. Impairment loss, if any, is recognised in the statement of profit and loss.

The Company measures the lease liability at the present value of the lease payments that are not paid at the commencement date of the lease. The lease payments are discounted using the interest rate implicit in the lease, if that rate can be readily determined. If that rate cannot be readily determined, the Company uses incremental borrowing rate. The lease payments shall include fixed payments, variable lease payments, residual value guarantees, exercise price of a purchase option where the Company is reasonably certain to exercise that option and payments of penalties for terminating the lease, if the lease term reflects the lessee exercising an option to terminate the lease. After the commencement date, the amount of lease liabilities is increased to reflect the accretion of interest and reduced for the lease payments made. The lease liability is subsequently remeasured by increasing the carrying amount to reflect interest on the lease liability, reducing the carrying amount to reflect the lease payments made and remeasuring the carrying amount to reflect any reassessment or lease modifications or to reflect revised in-substance fixed lease payments. The Company recognises the amount of the re-measurement of lease liability due to modification as an adjustment to the rightof-use asset and statement of profit and loss depending upon the nature of modification. Where the carrying amount of the right-of-use asset is reduced to zero and there is a further reduction in the measurement of the lease liability, the Company recognises any remaining amount of the re-measurement in statement of profit and loss.

The Company has elected not to apply the requirements of Ind AS 116 to short-term leases

of all assets that have a lease term of 12 months or less and leases for which the underlying asset is of low value. The lease payments associated with these leases are recognised as an expense on a straight-line basis over the lease term.

As a practical expedient a lessee (the company) has elected, by class of underlying asset, not to separate lease components from any associated non-lease components. A lessee (the company) accounts for the lease component and the associated non-lease components as a single lease component.

Company as a lessor

At the inception of the lease the Company classifies each of its leases as either an operating lease or a finance lease. The Company recognises lease payments received under operating leases as income on a straight-line basis over the lease term. In case of a finance lease, finance income is recognised over the lease term based on a pattern reflecting a constant periodic rate of return on the lessor's net investment in the lease.

j) Employee benefits

Short term employee benefits and defined contribution plans:

All employee benefits payable/available within twelve months of rendering the service are classified as short-term employee benefits. Benefits such as salaries, wages and bonus etc. are recognised in the statement of profit and loss in the period in which the employee renders the related service.

Retirement benefit in the form of provident fund is a defined contribution scheme. The Company has no obligation, other than the contribution payable to the provident fund. The Company recognizes contribution payable to the provident fund scheme as an expense, when an employee renders the related service. If the contribution payable to the scheme for service received before the balance sheet date exceeds the contribution already paid, the deficit payable to the scheme is recognized as a liability after deducting the contribution already

Notes to Standalone Financial Statements

for the year ended March 31, 2024

paid. If the contribution already paid exceeds the contribution due for services received before the balance sheet date, then excess is recognized as an asset to the extent that the pre-payment will lead to, for example, a reduction in future payment or a cash refund.

Gratuity

Gratuity is a defined benefit scheme. The defined benefit obligation is Computed by actuaries using the projected unit credit method.

Re-measurements, comprising of actuarial gains and losses, the effect of the asset ceiling, excluding amounts included in net interest on the net defined benefit liability and the return on plan assets (excluding amounts included in net interest on the net defined benefit liability), are recognised immediately in the balance sheet with a corresponding debit or credit to retained earnings through OCI in the period in which they occur. Re-measurements are not reclassified to profit or loss in subsequent periods.

Past service costs are recognised in profit or loss on the earlier of:

- The date of the plan amendment or curtailment, and
- The date that the Company recognises related restructuring cost

Net interest is calculated by applying the discount rate to the net defined benefit liability or asset.

The Company recognises the following changes in the net defined benefit obligation as an expense in the Statement of profit and loss:

- Service costs comprising current service costs, past-service costs, gains and losses on curtailments and non-routine settlements; and
- Net interest expense or income

Termination benefits

The Company recognizes termination benefit as a liability and an expense when the Company has a

present obligation as a result of past event, it is probable that an outflow of resources embodying economic benefits will be required to settle the obligation and a reliable estimate can be made of the amount of the obligation. If the termination benefits fall due more than 12 months after the balance sheet date, they are measured at present value of future cash flows using the discount rate determined by reference to market yields at the balance sheet date on government bonds.

Compensated Absences

Accumulated leave, which is expected to be utilized within the next 12 months, is treated as short term employee benefit. The Company measures the expected cost of such absences as the additional amount that it expects to pay as a result of the unused entitlement that has accumulated at the reporting date.

The company treats leaves expected to be carried forward for measurement purposes. Such compensated absences are provided for based on the actuarial valuation using the projected unit credit method at the year-end. Actuarial gains/ losses are immediately taken to the statement of profit and loss and are not deferred. The company presents the entire leave as a current liability in the balance sheet, since it does not have an unconditional right to defer its settlement for 12 months after the reporting date. Where Company has the unconditional legal and contractual right to defer the settlement for a period beyond 12 months, the same is presented as non-current liability.

k) Impairment of non-financial assets

The Company assesses, at each reporting date, whether there is an indication that an asset may be impaired. If any indication exists, or when annual impairment testing for an asset is required, the Company estimates the asset's recoverable amount. An asset's recoverable amount is the higher of an asset's or cashgenerating unit's (CGU) fair value less costs of disposal and its value in use. Recoverable amount is determined for an individual asset, unless the asset does not generate cash inflows that are

Notes to Standalone Financial Statements

for the year ended March 31, 2024

largely independent of those from other assets or groups of assets. When the carrying amount of an asset or CGU exceeds its recoverable amount, the asset is considered impaired and is written down to its recoverable amount.

In assessing value in use, the estimated future cash flows are discounted to their present value using a pre-tax discount rate that reflects current market assessments of the time value of money and the risks specific to the asset. In determining fair value less costs of disposal, recent market transactions are taken into account. If no such transactions can be identified, an appropriate valuation model is used. These calculations are corroborated by valuation multiples, quoted share prices for publicly traded Company's or other available fair value indicators.

The Company bases its impairment calculation on detailed budgets and forecast calculations, which are prepared separately for each of the Company's CGUs to which the individual assets are allocated. These budgets and forecast calculations generally cover a period of five years. For longer periods, a long-term growth rate is calculated and applied to project future cash flows after the fifth year. To estimate cash flow projections beyond periods covered by the most recent budgets/forecasts, the Company extrapolates cash flow projections in the budget using a steady or declining growth rate for subsequent years, unless an increasing rate can be justified. In any case, this growth rate does not exceed the long-term average growth rate for the products, industries, or country or countries in which the entity operates, or for the market in which the asset is used.

An assessment is made at each reporting date to determine whether there is an indication that previously recognised impairment losses no longer exist or have decreased. If such indication exists, the Company estimates the asset's or CGU's recoverable amount. A previously recognised impairment loss is reversed only if there has been a change in the assumptions used to determine the asset's recoverable amount since the last impairment loss was recognised. The reversal is limited so that the carrying amount of the asset does not exceed its recoverable amount, nor exceed the carrying amount that would have been determined, net of depreciation, had no impairment loss been recognised for the asset in prior years. Such reversal is recognised in the statement of profit or loss unless the asset is carried at a revalued amount, in which case, the reversal is treated as a revaluation increase.

Intangible assets with indefinite useful lives are tested for impairment annually at the CGU level, as appropriate, and when circumstances indicate that the carrying value may be impaired.

Investments in subsidiaries

An investor, regardless of the nature of its involvement with an entity (the investee), shall determine whether it is a parent by assessing whether it controls the investee.

An investor controls an investee when it is exposed, or has rights, to variable returns from its involvement with the investee and has the ability to affect those returns through its power over the investee.

Thus, an investor controls an investee if and only if the investor has all the following:

- power over the investee:
- exposure, or rights, to variable returns from its involvement with the investee and
- (c) the ability to use its power over the investee to affect the amount of the investor's returns.

An associate is an entity over which the Company has significant influence. Significant influence is the power to participate in the financial and operating policy decisions of the investee, but is not control or joint control over those policies.

The considerations made in determining significant influence are similar to those necessary to determine control over subsidiaries.

The Company has elected to recognize its investments in subsidiary companies at cost in

Notes to Standalone Financial Statements

for the year ended March 31, 2024

accordance with the option available in Ind-AS 27, 'Separate Financial Statements'. Except where investments accounted for at cost shall be accounted for in accordance with Ind-AS 105, Non-current Assets Held for Sale and Discontinued Operations, when they are classified as held for sale.

Investment carried at cost will be tested for impairment as per Ind-AS 36.

m) Provisions

Provisions are recognised when the Company has a present obligation (legal or constructive) as a result of a past event, it is probable that an outflow of resources embodying economic benefits will be required to settle the obligation and a reliable estimate can be made of the amount of the obligation. When the Company expects some or all of a provision to be reimbursed, for example, under an insurance contract, the reimbursement is recognised as a separate asset, but only when the reimbursement is virtually certain. The expense relating to a provision is presented in the statement of profit and loss net of any reimbursement.

If the effect of the time value of money is material, provisions are discounted using a current pre-tax rate that reflects, when appropriate, the risks specific to the liability. When discounting is used, the increase in the provision due to the passage of time is recognized as a finance cost.

n) Financial Instruments

A financial instrument is any contract that gives rise to a financial asset of one entity and a financial liability or equity instrument of another entity.

Financial assets

Initial recognition and measurement

All financial assets are recognized initially at fair value plus, in the case of financial assets not recorded at fair value through profit or loss, transaction costs that are attributable to the acquisition of the financial asset. A trade receivable without a significant financing component is initially measured at the transaction price.

Equity investments

All equity investments in scope of Ind-AS 109 are measured at fair value. Equity instruments which are held for trading and contingent consideration recognised by an acquirer in a business combination to which Ind-AS 103 applies are Ind-AS classified as at FVTPL. For all other equity instruments, the Company may make an irrevocable election to present in other comprehensive income subsequent changes in the fair value. The Company makes such election on an instrument-by-instrument basis. The classification is made on Initial recognition and is irrevocable.

If the Company decides to classify an equity instrument as at FVTOCI, then all fair value changes on the instrument, excluding dividends, are recognized in the OCI. There is no recycling of the amounts from OCI to P&L, even on sale of investment. However, the Company may transfer the cumulative gain or loss within equity.

Equity instruments included within the FVTPL category are measured at fair value with all changes recognized in the P&L.

Derecognition

A financial asset (or, where applicable, a part of a financial asset or part of a Company of similar financial assets) is primarily derecognized (i.e. removed from the Company's balance sheet) when:

- The rights to receive cash flows from the asset have expired, or
- The Company has transferred its rights to receive cash flows from the asset or has assumed an obligation to pay the received cash flows in full without material delay to a third party under a 'pass-through' arrangement; and either (a) the Company has transferred substantially all the risks and rewards of the asset, or (b) the Company has neither transferred nor retained substantially all the risks and rewards of the asset, but has transferred control of the asset.

Notes to Standalone Financial Statements

for the year ended March 31, 2024

When the Company has transferred its rights to receive cash flows from an asset or has entered into a pass-through arrangement, it evaluates if and to what extent it has retained the risks and rewards of ownership. When it has neither transferred nor retained substantially all of the risks and rewards of the asset, nor transferred control of the asset, the Company continues to recognize the transferred asset to the extent of the Company's continuing involvement. In that case, the Company also recognizes an associated liability. The transferred asset and the associated liability are measured on a basis that reflects the rights and obligations that the Company has retained.

Continuing involvement that takes the form of a guarantee over the transferred asset is measured at the lower of the original carrying amount of the asset and the maximum amount of consideration that the Company could be required to repay.

Impairment of financial assets

In accordance with Ind-AS 109, the Company applies expected credit loss (ECL) model for measurement and recognition of impairment loss on the following financial assets and credit risk exposure:

- Financial assets are measured at amortized cost e.g., loans, debt securities, deposits, trade receivables and bank balance
- b) Trade receivables or any contractual right to receive cash or another financial asset that result from transactions that are within the scope of Ind-AS 115 (referred to as 'contractual revenue receivables' in these financial statements)

The Company follows 'simplified approach' for recognition of impairment loss allowance on trade receivables or contract revenue receivables.

The application of simplified approach does not require the Company to track changes in credit risk. Rather, it recognises impairment loss allowance based on lifetime ECLs at each reporting date, right from its initial recognition.

For recognition of impairment loss on other financial assets and risk exposure, the Company determines that whether there has been a significant increase in the credit risk since initial recognition. If credit risk has not increased significantly, 12-month ECL is used to provide for impairment loss. However, if credit risk has increased significantly, lifetime ECL is used. If, in a subsequent period, credit quality of the instrument improves such that there is no longer a significant increase in credit risk since initial recognition, then the entity reverts to recognising impairment loss allowance based on 12-month ECL.

Lifetime ECL are the expected credit losses resulting from all possible default events over the expected life of a financial instrument. The 12-month ECL is a portion of the lifetime ECL which results from default events that are possible within 12 months after the reporting date.

As a practical expedient, the Company uses a provision matrix to determine impairment loss allowance on portfolio of its trade receivables. The provision matrix is based on its historically observed default rates over the expected life of the trade receivables and is adjusted for forward-looking estimates. At every reporting date, the historical observed default rates are updated and changes in the forward-looking estimates are analysed.

ECL impairment loss allowance (or reversal) recognized during the period is recognized as income/ expense in the Statement of Profit and Loss. This amount is reflected under the head 'other expenses' in the Statement of Profit and Loss. The balance sheet presentation for various financial instruments is described below:

• Financial assets measured as at amortized cost, contractual revenue receivables and lease receivables: ECL is presented as an allowance, i.e., as an integral part of the measurement of those assets in the balance sheet. The allowance reduces the net carrying amount. Until the asset meets write-off criteria, the Company does not reduce impairment allowance from the gross carrying amount. For assessing

Notes to Standalone Financial Statements

for the year ended March 31, 2024

increase in credit risk and impairment loss, the Company combines financial instruments on the basis of shared credit risk characteristics with the objective of facilitating an analysis that is designed to enable significant increases in credit risk to be identified on a timely basis.

Financial liabilities

Initial recognition and measurement

Financial liabilities are classified, at initial recognition, as financial liabilities at fair value through profit or loss, loans and borrowings, payables, as appropriate. All financial liabilities are recognised initially at fair value and, in the case of loans and borrowings and payables, net of directly attributable transaction cos

The Company's financial liabilities include trade and other payables, loans and borrowings.

Subsequent measurement

Loans and borrowings

After initial recognition, interest-bearing loans and borrowings are subsequently measured at amortized cost using the EIR method. Gains and losses are recognised in profit and loss when the liabilities are derecognised as well as through the EIR amortisation process.

Amortized cost is calculated by taking into account any discount or premium on acquisition and fees or costs that are an integral part of the EIR. The EIR amortization is included as finance costs in the Statement of Profit and Loss. This category generally applies to borrowings.

De-recognition

A financial liability is derecognised when the obligation under the liability is discharged or cancelled or expires. When an existing financial liability is replaced by another from the same lender on substantially different terms, or the terms of an existing liability are substantially modified, such an exchange or modification is treated as the de-recognition of the original liability and the recognition of a new liability. The

difference in the respective carrying amounts is recognised in the Statement of Profit and Loss.

Offsetting of financial instruments

Financial assets and financial liabilities are offset and the net amount is reported in the balance sheet if there is a currently enforceable legal right to offset the recognised amounts and there is an intention to settle on a net basis, to realise the assets and settle the liabilities simultaneously.

o) Contingent liabilities

A contingent liability is a possible obligation that arises from past events whose existence will be confirmed by the occurrence or non-occurrence of one or more uncertain future events beyond the control of the Company or a present obligation that is not recognized because it is not probable that an outflow of resources will be required to settle the obligation. A contingent liability also arises in extremely rare cases where there is a liability that cannot be recognized because it cannot be measured reliably. The Company does not recognize a contingent liability but discloses its existence in the financial statements. Contingent assets are only disclosed when it is probable that the economic benefits will flow to the entity.

p) Cash and cash equivalents

Cash and cash equivalent in the balance sheet comprise cash at banks and on hand and shortterm deposits with an original maturity of three months or less, which are subject to an insignificant risk of changes in value.

For the purpose of the statement of cash flows, cash and cash equivalents consist of cash and short-term deposits, as defined above, net of outstanding bank overdrafts as they are considered an integral part of the Company's cash management. Cash flows from operating activities are being prepared as per the Indirect method mentioned in Ind AS 7.

q) Measurement of EBITDA

The Company has elected to present earnings before interest expense, tax, depreciation and

for the year ended March 31, 2024

amortization (EBITDA) as a separate line item on the face of the statement of profit and loss. The Company measures EBITDA on the face of profit/ (loss) from continuing operations. In the measurement, the Company does not include depreciation and amortization expense, finance costs and tax expense.

r) Earnings per Share

Basic earnings per share

Basic earnings per share are calculated by dividing:

- the profit attributable to owners of the Company
- by the weighted average number of equity shares outstanding during the financial year, adjusted for bonus elements in equity shares issued during the year and excluding treasury shares.

Diluted earnings per share

Diluted earnings per share adjust the figures used in the determination of basic earnings per share to take into account:

- the after income tax effect of interest and other financing costs associated with dilutive potential equity shares, and
- the weighted average number of additional equity shares that would have been outstanding assuming the conversion of all dilutive potential equity shares.

2.3. Significant accounting judgements, estimates and assumptions

The preparation of the Company's financial statements requires management to make judgements, estimates and assumptions that affect the reported amounts of revenues, expenses, assets and liabilities, and the accompanying disclosures, and the disclosure of contingent liabilities. Uncertainty about these assumptions and estimates could result in outcomes that require a material adjustment to the carrying amount of assets or liabilities affected in future periods.

The areas involving critical estimates are as below:

Defined benefit plans

The cost of the defined benefit gratuity plan and the present value of the gratuity obligation are determined using actuarial valuations. An actuarial valuation involves making various assumptions that may differ from actual developments in the future. These include the determination of the discount rate, future salary increases and mortality rates. Due to the complexities involved in the valuation and its long-term nature, a defined benefit obligation is highly sensitive to changes in these assumptions. All assumptions are reviewed at each reporting date.

The parameter most subject to change is the discount rate. In determining the appropriate discount rate for plans operated in India, the management considers the interest rates of government bonds in currencies consistent with the currencies of the post-employment benefit obligation.

The mortality rate is based on publicly available mortality tables for the specific countries. Those mortality tables tend to change only at interval in response to demographic changes. Future salary increases and gratuity increases are based on expected future inflation rates for the respective countries.

Further details about gratuity obligations are given in Note 27.

The areas involving critical judgement are as below:

Impairment of financial assets

The impairment provisions for financial assets are based on assumptions about risk of default and expected loss rates. The Company uses judgement in making these assumptions and selecting the inputs to the impairment calculation, based on Company's past history, existing market conditions as well as forward looking estimates at the end of each reporting period.

Taxes

Uncertainties exist with respect to the interpretation of complex tax regulations, changes in tax laws, and

Notes to Standalone Financial Statements

for the year ended March 31, 2024

the amount and timing of future taxable income. Given the wide range of business relationships and the long-term nature and complexity of existing contractual agreements, differences arising between the actual results and the assumptions made, or future changes to such assumptions, could necessitate future adjustments to tax income and expense already recorded. The Company establishes provisions, based on reasonable estimates. The amount of such provisions is based on various factors, such as experience of previous tax assessments and differing interpretations of tax regulations by the taxable entity and the responsible tax authority. Such differences of interpretation may arise on a wide variety of issues depending on the conditions prevailing in the respective domicile of the Companies.

Deferred tax assets are recognised for unused tax losses to the extent that it is probable that taxable profit will be available against which the losses can be utilised. Significant management judgement is required to determine the amount of deferred tax assets that can be recognised, based upon the likely timing and the level of future taxable profits together with future tax planning strategies.

Fair value measurement of financial instruments

When the fair values of financial assets and financial liabilities recorded in the balance sheet cannot be measured based on quoted prices in active markets, their fair value is measured using valuation techniques including the DCF model. The inputs to these models

are taken from observable markets where possible, but where this is not feasible, a degree of judgement is required in establishing fair values. Judgements include considerations of inputs such as liquidity risk, credit risk and volatility. Changes in assumptions about these factors could affect the reported fair value of financial instruments.

Impairment of non-financial assets

The Company assesses at each reporting date whether there is an indication that an asset may be impaired. If any indication exists, or when annual impairment testing for an asset is required, the Company estimates the asset's recoverable amount. An asset's recoverable amount is the higher of an asset's or CGU's fair value less costs of disposal and its value in use. It is determined for an individual asset, unless the asset does not generate cash inflows that are largely independent of those from other assets or group of assets. Where the carrying amount of an asset or CGU exceeds its recoverable amount, the asset is considered impaired and is written down to its recoverable amount. In assessing value in use, the estimated future cash flows are discounted to their present value using a pretax discount rate that reflects current market assessments of the time value of money and the risks specific to the asset. In determining fair value less costs of disposal, recent markets transactions are taken into account. If no such transactions can be identified, an appropriate valuation model is used. These calculations are corroborated by valuation multiples, quoted share prices for publicly traded subsidiaries or other available fair value indicators.

for the year ended March 31, 2024

Note 3: Intangible assets

(₹ in Lakh)

Particulars	Number of shares	Amount
Gross carrying amount		
As at 1 April, 2022	62	62
Change during the year	-	-
As at March 31, 2023	62	62
Change during the year	-	-
As at March 31, 2024	62	62
Accumulated amortisation		
As at 1 April, 2022	60	60
Add: Charge for the year	1	1
As at March 31, 2023	61	61
Add: Charge for the year*	-	-
As at March 31, 2024	62	62
Net carrying amount		
As at March 31, 2024*	-	-
As at March 31, 2023	1	1

^{*}INR less than 50,000/- has been rounded off to Nil.

Note 4: Investments in subsidiaries

Particulars	March 31, 2024	March 31, 2023
Investment in subsidiary (at cost)		
Unquoted		
HT Digital Streams Limited (refer note 29 and 36)	13,630	13,630
155.45 Lakhs (previous Year 155.45 Lakhs) equity shares of INR 10/- each fully paid up		
Total	13,630	13,630
Provision for impairment in value of investment (B)	-	-
Total investment in subsidiary (A) - (B)	13,630	13,630
Current	-	-
Non - Current	13,630	13,630
Aggregate book value of unquoted investments	13,630	13,630
Aggregate amount of impairment in value of investments	-	-

for the year ended March 31, 2024

Financial Assets

Note 5 : Investments

(₹ in Lakh)

Particulars	March 31, 2024	March 31, 2023
Investments at Fair Value through OCI		
Quoted		
Investment in equity instruments (refer note 32):		
Reliance Industries Limited	4	3
125 (Previous Year: 125) equity shares of INR 10 each fully paid up		
Tata Consultancy Services Limited	3	2
80 (Previous Year: 80) equity shares of INR 1 each fully paid up		
Total investments	7	5
Current	-	
Non - Current	7	5
Aggregate book value of quoted investments	7	5
Aggregate market value of quoted investments	7	5

Note 6: Trade receivables

(₹ in Lakh)

Particulars	March 31, 2024	March 31, 2023
Trade receivables	93	106
Unbilled revenue	1	1
Loss allowance for bad & doubtful receivables	[44]	(38)
Total	50	69
Current	50	69
Non - Current	-	-

Particulars	March 31, 2024	March 31, 2023
Considered good – Secured	-	-
Considered good – Unsecured	94	107
Trade Receivables which have significant increase in credit risk	-	-
Trade Receivables – credit impaired	-	-
Total	94	107
Loss allowance for bad & doubtful receivables	(44)	(38)
Net Trade receivables	50	69

Corporate Overview

Notes to Standalone Financial Statements

for the year ended March 31, 2024

Trade Receivables ageing schedule March 31, 2024

								(₹ in Lakh)
			ō	ıtstanding fo	r following	periods fron	Outstanding for following periods from the due date	ď.
Particulars	Unbilled	Not Due	Less than 6 months	6 months -1 year	1-2 years	1-2 years 2-3 years	More than 3 years	Total
(i) Undisputed Trade receivables – considered good	_	13	29	8	20	15	8	76
(ii) Undisputed Trade Receivables – which have significant increase	1	1	ı	I	ı	1	1	1
in credit risk								
(iii) Undisputed Trade Receivables – credit impaired	1	1	1	1	1	1	ı	'
(iv) Disputed Trade Receivables-considered good	1	1	1	1	1	1	ı	'
(v) Disputed Trade Receivables – which have significant increase in	1	1	1	1	1	1	ı	'
credit risk								
(vi) Disputed Trade Receivables – credit impaired	•	1	1	1	1	1	ı	•
Total	-	13	29	ω	20	15	ω	76
Less: Loss allowance for bad & doubtful receivables	1	1	_	7	16	15	∞	77
Net Trade receivables	-	13	28	က	5	•	1	20

Trade Receivables ageing schedule March 31, 2023

							•	
			0	utstanding fo	r following	periods fron	Outstanding for following periods from the due date	-
Particulars	Unbilled	Not Due	Less than 6 months	Less than 6 months 6 months	1-2 years	1-2 years 2-3 years	More than 3 years	Total
(i) Undisputed Trade receivables – considered good		25	37	17	16	7	7	107
(ii) Undisputed Trade Receivables – which have significant increase	1	1	1	1	1	1	1	1
in credit risk								
(iii) Undisputed Trade Receivables – credit impaired	1		1	1	1		1	
(iv) Disputed Trade Receivables-considered good	1		1	1	1		1	•
(v) Disputed Trade Receivables – which have significant increase in	1		1	1	1		1	
credit risk								
(vi) Disputed Trade Receivables – credit impaired	1	•	1	1	1		1	•
Total	1	25	37	17	16	7	4	107
Less: Loss allowance for bad & doubtful receivables	'	'	'	11	16	7	4	38
Net Trade receivables	-	25	37	9	•	•	•	69

No trade or other receivable are due from directors or other officers of the company or any of them either severally or jointly with any other person or debts due by firms or private companies respectively in which any director is a partner or a director or a member.

for the year ended March 31, 2024

Note 7: Cash and cash equivalents

(₹ in Lakh)

Particulars	March 31, 2024	March 31, 2023
Balance with banks :		
- On current accounts	44	24
- Deposits with original maturity of less than three months	2	18
Total	46	42

Short-term deposits are made for varying periods of between one day and three months, depending on the immediate cash requirements of the Company and earn interest at the respective short-term deposit rates.

Note 8A: Other bank balances

(₹ in Lakh)

Particulars	March 31, 2024	March 31, 2023
- Unclaimed dividend account*	-	-
Total	-	-

^{*}INR 10,462.76/- balance in unclaimed dividend account for the year ended March 31, 2024 has been rounded off to Nil.

Note 8B: Other financial assets

(₹ in Lakh)

Particulars	March 31, 2024	March 31, 2023
Bank deposits with more than 12 months maturity	1,398	1,523
Security Deposit given	1	1
Total	1,399	1,524
Current	1,399	1,524
Non - Current	-	

Break up of financial assets carried at amortised cost

(₹ in Lakh)

Particulars	March 31, 2024	March 31, 2023
Trade receivables (Note 6)	50	69
Cash and cash equivalents (Note 7)	46	42
Other financial assets (Note 8B)	1,399	1,524
Total financial assets carried at amortised cost	1,495	1,635

Break up of financial assets carried at fair value through other comprehensive income

Particulars	March 31, 2024	March 31, 2023
Investments (Note 5)	7	5
Total financial assets carried at fair value through other comprehensive	7	5
income		

Corporate Overview

for the year ended March 31, 2024

Note 9: Other current assets

(₹ in Lakh)

Particulars	March 31, 2024	March 31, 2023
Advances given	4	2
Prepaid expenses	2	1
Balance with statutory/government authorities	111	138
Total	117	141

Note 10: Non-current tax assets (net)

(₹ in Lakh)

Particulars	March 31, 2024	March 31, 2023
Other income tax assets (net)	3	22
Total	3	22
Current	-	-
Non-Current	3	22

Note 11 : Share capital

Authorised Share Capital

(₹ in Lakh)

Particulars	Number of shares	Amount
As at 1 April, 2022	6,00,00,000	1,200
Changes during the year	-	-
As at March 31, 2023	6,00,00,000	1,200
Changes during the year	-	-
As at March 31, 2024	6,00,00,000	1,200

Terms/ rights attached to equity shares

The Company has only one class of equity shares having par value of INR 2 per share. Each holder of equity shares is entitled to one vote per share.

In the event of liquidation of the Company, the holders of equity shares will be entitled to receive remaining assets of the Company, after distribution of all preferential amounts. The distribution will be in proportion to the number of equity shares held by the shareholders.

Issued and subscribed capital

Equity shares of INR 2 each issued, subscribed and fully paid

Particulars	Number of shares	Amount
As at 1 April, 2022	5,81,87,078	1,164
Changes during the year	-	-
As at March 31, 2023	5,81,87,078	1,164
Changes during the year	-	-
As at March 31, 2024	5,81,87,078	1,164

Notes to Standalone Financial Statements

for the year ended March 31, 2024

Reconciliation of the equity shares outstanding at the beginning and at the end of the year

(₹ in Lakh)

	As at March 31, 2024		As at March 31, 2023	
Particulars	Number of shares	Amount	Number of shares	Amount
Shares outstanding at the beginning of the year	5,81,87,078	1,164	5,81,87,078	1,164
Changes during the year	-	-	-	-
Shares outstanding at the end of the year	5,81,87,078	1,164	5,81,87,078	1,164

Shares held by holding/ultimate holding company and/or their subsidiaries/associates

Out of equity shares issued by the Company, shares held by its holding company, subsidiary of holding company are as below:

(₹ in Lakh)

Particulars	As at March 31, 2024	As at March 31, 2023
The Hindustan Times Limited, the holding company		
38,876,364 (March 31, 2023- 37,764,521) equity shares of INR 2 each fully paid	778	755

Shareholding of Promoters as below

As at 31 March 2024

Promoter name	No. of shares at the beginning of the year	Change during the year	No. of shares at the end of the year	%of total shares	% Change during the year
The Hindustan Times Limited, the holding company*	3,77,64,521	11,11,843	3,88,76,364	66.81%	2.94%
Total	3,77,64,521	11,11,843	3,88,76,364	66.81%	2.94%

As at 31 March 2023

Promoter name	No. of shares at the beginning of the year	Change during the year	No. of shares at the end of the year	%of total shares	% Change during the year
The Hindustan Times Limited, the holding company*	3,77,64,521	-	3,77,64,521	64.90%	0.00%
Total	3,77,64,521	-	3,77,64,521	64.90%	0.00%

Details of shareholders holding more than 5% shares in the Company

	As at Marc	h 31, 2024	As at March 31, 2023	
Particulars	Number of shares	% holding	Number of shares	% holding
Equity shares of INR 2 each fully paid				
The Hindustan Times Limited, the holding company*	3,88,76,364	66.81%	3,77,64,521	64.90%

^{*}As per records of the Company, including its register of shareholders/members and other declaration received from the shareholders regarding beneficial interest, the above shareholding represents both legal and beneficial ownerships of shares.

for the year ended March 31, 2024

Note 12: Other equity

(₹ in Lakh)

Particulars	March 31, 2024	March 31, 2023
Retained earnings	(7,666)	(6,171)
Capital reserve	10,703	10,703
FVTOCI reserve	2	-
Total	3,039	4,532

Retained earnings

(₹ in Lakh)

Particulars	Amount
As at 1 April, 2022	(4,742)
Net loss for the year	(1,434)
Add: Items of other comprehensive income recognised directly in retained earnings	
- Remeasurements of defined benefits obligation, net of tax	5
As at March 31, 2023	(6,171)
Net loss for the year	(1,497)
Add: Items of other comprehensive income recognised directly in retained earnings	
- Remeasurements of defined benefits obligation, net of tax	2
As at March 31, 2024	(7,666)

Capital reserve*

(₹ in Lakh)

Particulars	Amount
As at March 31, 2022	10,703
As at March 31, 2023	10,703
As at March 31, 2024	10,703

^{*} Origination of INR 10,703 Lakhs is in relation to common control acquisition of entertainment & digital business from HT Media Limited.

FVTOCI reserve*

Particulars	Amount
As at 1 April, 2022	1
Changes during the year	[1]
As at March 31, 2023	
Changes during the year	2
As at March 31, 2024	2

 $[\]ensuremath{^{*}}$ In relation to investments classified at Fair Value through OCI

for the year ended March 31, 2024

Note 13: Borrowings (at amortised cost)

(₹ in Lakh)

Particulars	March 31, 2024	March 31, 2023
Unsecured		
Non-current borrowings		
Inter corporate deposits (note (i) below) (refer note 29 and 36)	8,850	7,770
Inter corporate deposits (note (ii) below) (refer note 29 and 36)	2,074	1,813
Aggregate Unsecured Loans	10,924	9,583
Current	-	
Non- Current	10,924	9,583

- (i) Intercompany loan from HT Media Limited along with outstanding interest was due for repayment in December 2022 (First Tranche) and in March 2023 (Second Tranche). The same has got extended for period of 5 years and are due for repayment after 5 years from the original due date along with rate of interest of Overnight MIBOR + 655 bps compounded on monthly basis.
- (ii) Intercompany loan from HT Digital Streams Limited was drawn in various tranches at an interest of 1 year MIBOR + 435 bps compounded annually repayable within 60 months from drawn date.

Debt reconciliation:

(₹ in Lakh)

Particulars	Current Borrowings	Non-current Borrowings	Total
As at 1 April, 2022	10,297	-	10,297
Re-classification of borrowing	(5,572)	5,572	-
Add : Drawdowns	-	1,795	1,795
Less : Repayments	(1,245)	(1,577)	(2,822)
Add : Existing borrowings got extended	(3,480)	3,482	2
Add: Interest accrued movement	-	311	311
Balance as at March 31, 2023	-	9,583	9,583
Add : Drawdowns	-	62	62
Add: Interest accrued movement	-	1,279	1,279
Balance as at March 31, 2024	-	10,924	10,924

Note 14: Trade payables

Particulars	March 31, 2024	March 31, 2023
(i) Total outstanding dues of micro enterprises and small enterprises (refer note 30)	-	-
(ii) total outstanding dues of creditors other than micro enterprises and small enterprises		
- payable to related parties (refer note 29)	31	33
- Payable to others	66	85
Other than micro enterprises and small enterprises	97	118
Total	97	118
Current	97	118
Non- Current	-	-

for the year ended March 31, 2024

Trade Payables ageing schedule

As at March 31, 2024

			Outstanding for following periods from the du				ue date
Particulars	Unbilled	Not Due	Less than 1 year	1-2 years	2-3 years	More than 3 years	Total
(i) MSME	-	-	-	-	-	-	-
(ii) Others*	48	32	17	-	-	-	97
(iii) Disputed dues – MSME	-	-	-	-	-	-	-
(iv) Disputed dues - Others	-	-	-	-	-	-	-
Total	48	32	17	-	-	-	97

^{*}INR less than 50,000/- has been rounded off to Nil.

As at March 31, 2023

			Outstanding for following periods from the due date				
Particulars	Unbilled	Not Due	Less than 1 year	1-2 years	2-3 years	More than 3 years	Total
(i) MSME	-	-	-	-	-	-	-
(ii) Others	81	33	4	-	-	-	118
(iii) Disputed dues – MSME	-	-	-	-	-	-	-
(iv) Disputed dues - Others	-	-	-	-	-	_	-
Total	81	33	4	-	_		118

Note 15: Other financial liabilities

(₹ in Lakh)

Particulars	Non- Current		Current	
rai ticulai s	March 31, 2024 March 31, 2023		March 31, 2024	March 31, 2023
I. Other financial liabilities at amortised cost				
Employee related provisions	-	-	7	23
Total	-	-	7	23

Break up of financial liabilities carried at amortised cost

(₹ in Lakh)

Particulars	March 31, 2024	March 31, 2023
Borrowings (Note 13)	10,924	9,583
Trade payables (Note 14)	97	118
Others (Note 15)	7	23
Total	11,028	9,724

Note 16A: Other current liabilities

Particulars	March 31, 2024	March 31, 2023
Statutory dues	2	-
Total	2	

Notes to Standalone Financial Statements

for the year ended March 31, 2024

Note 16B: Contract liabilities

(₹ in Lakh)

Particulars	March 31, 2024	March 31, 2023
Customers and agents credit balances	10	4
Total	10	4
Current	10	4
Non- Current	-	

Reconciliation:

(₹ in Lakh)

Particulars	March 31, 2024	March 31, 2023
Opening balance as at April 1	4	2
Add: Accrued during the year	10	2
Less: Revenue recognised from opening contract liability	4	=
Closing balance as at March 31	10	4

Note 17: Provisions

(₹ in Lakh)

Particulars	Non- C	urrent	Current	
Particulars	March 31, 2024	March 31, 2023	March 31, 2024	March 31, 2023
Provision for employee benefits				
Provision for gratuity (refer note 27)	7	8	1	1
Provision for leave encashment (refer note 27)	-	-	1	1
Total	7	8	2	2

Note 18: Deferred tax assets (net)

The major components of income tax expense for the year ended 31 March 2024 are :

Statement of profit and loss:

Profit or loss section

(₹ in Lakh)

Particulars	March 31, 2024	March 31, 2023
Current income tax :		
Current income tax charge	-	-
Deferred tax :		
Deferred tax charge	-	-
Income tax expense reported in the statement of profit or loss	-	_

OCI section:

Deferred tax related to items recognised in OCI during in the year :

Particulars	March 31, 2024	March 31, 2023
Net loss/(gain) on remeasurements of defined benefit plans	-	-
Income tax charged to OCI	-	

for the year ended March 31, 2024

Reconciliation of tax expense and the accounting profit multiplied by India's domestic tax rate for March 31, 2024 and March 31, 2023:

(₹ in Lakh)

Particulars	March 31, 2024	March 31, 2023
Accounting loss before income tax	(1,497)	(1,434)
At India's statutory income tax rate of 25.17%	(377)	(361)
At the effective income tax rate	(377)	(361)
Non-recognition of deferred tax asset	377	361
Income tax expense reported in the statement of profit and loss	-	_

Deductible temporary differences, unused tax losses, and unused tax credits for which no deferred tax asset is recognised in the balance sheet as on March 31, 2024 and March 31, 2023:

(₹ in Lakh)

Particulars	March 31, 2024	March 31, 2023
Temporary differences arising on:		
Unutilised brought forward business losses expire based on the year -		
FY 2025-26*	-	-
FY 2026-27	137	137
FY 2027-28	234	234
Thereafter	1,517	1,146
Unabsorbed depreciation (Available for infinite period)	13	12
Provision for doubtful debts and advances (available on write off/collection)	11	10
Differences in depreciation in block of fixed assets as per tax books and	3	4
financial books (available in due course)		
Effect of expenditure debited to Statement of profit and loss in the period but	7	8
allowed for tax purposes in following period (available on payment basis)		
Deferred tax Asset	1,922	1,551

^{*}INR less than 50.000/- has been rounded off to Nil.

Note 19: Revenue from operations

(₹ in Lakh)

Particulars	March 31, 2024	March 31, 2023
Sale of services		
- Revenue from digital services	156	158
Other operating revenues		
- Other Operating Miscellaneous income	2	-
Total	158	158

Note 20: Other income

Particulars	March 31, 2024	March 31, 2023
Interest income on effective interest rate (EIR) method		
- Bank deposit	92	89
- Interest on income tax refund	2	1
Other non - operating income		
Unclaimed balances/liabilities written back (net)	1	-
Total	95	90

for the year ended March 31, 2024

Note 21: Employee benefits expense

(₹ in Lakh)

Particulars	March 31, 2024	March 31, 2023
Salaries, wages and bonus	150	198
Contribution to provident and other funds (refer note 27)	5	7
Gratuity expense (refer note 27)	3	3
Workmen and staff welfare expenses	1	1
Total	159	209

Note 22: Finance costs

(₹ in Lakh)

Particulars	March 31, 2024	March 31, 2023
Interest on inter corporate deposit measured at amotised cost(refer note 29)	1,330	1,161
Total	1,330	1,161

Note 23: Depreciation and amortisation expense

(₹ in Lakh)

Particulars	March 31, 2024	March 31, 2023
Amortization of intangible assets (refer note 3)*	-	1
Total	-	1

^{*}INR less than 50,000/- has been rounded off to Nil.

Note 24: Other expenses

Particulars	March 31, 2024	March 31, 2023
Advertising and sales promotion	49	16
Communication costs	4	2
News service and dispatches	5	24
Repairs and maintenance:		
Plant and machinery	39	30
Loss allowance for doubtful debts and advances (refer note II)	7	17
Legal and professional fees	70	101
Payment to auditor (refer note I)	15	13
Insurance	3	4
Rent*(refer note 29)	19	22
Director's sitting fees (refer note 29)	25	21
Travelling and conveyance	9	23
Loss on account of buy back of equity shares by wholly owned subsidiary	-	21
(refer note 36)		
Miscellaneous expenses	16	17
Total	261	311

^{*}Expenses related to short term leases.

for the year ended March 31, 2024

Note I: Payment to auditors

(₹ in Lakh)

Particulars	March 31, 2024	March 31, 2023
As auditor :		
- Audit fee	10	8
- Limited review	4	4
Reimbursement of expenses	1	1
Total	15	13

Note II: Allowances for doubtful receivables and advances (includes bad debts written off):

(₹ in Lakh)

Particulars	March 31, 2024	March 31, 2023
Opening balance of provision for doubtful receivables and advances	38	30
Provisions created (net)	7	17
Bad debt written off	[1]	(9)
Closing balance of provision for doubtful receivables and advances	44	38

Note 25: Other comprehensive income

The disaggregation of changes to OCI by each type of reserve in equity is shown below :

During the year ended March 31, 2024

(₹ in Lakh)

Particulars	Retained earnings	FVTOCI Reserve	Total
Re- measurement gains(losses) on defined benefit plans	2	-	2
Change in Fair value of investment	-	2	2
Tax impact	-	-	-
Total	2	2	4

During the year ended March 31, 2023

(₹ in Lakh)

Particulars	Retained earnings	FVTOCI Reserve	Total
Re- measurement gains(losses) on defined benefit plans	5	-	5
Change in Fair value of investment	-	(1)	(1)
Tax impact	=	=	=
Total	5	(1)	4

Note 26: Earnings per Share (EPS) computation

Basic EPS amounts are calculated by dividing the profit for the year attributable to equity holders by the weighted average number of equity shares outstanding during the year.

Diluted EPS amounts are calculated by dividing the profit attributable to equity holders by the weighted average number of equity shares outstanding during the year plus the weighted average number of equity shares that would be issued on conversion of all the dilutive potential equity shares into equity shares.

Notes to Standalone Financial Statements

for the year ended March 31, 2024

The following reflects the income and share data used in the basic and diluted EPS computations:

(₹ in Lakh)

Particulars	March 31, 2024	March 31, 2023
Loss attributable to equity holders (INR Lakhs)	(1,497)	(1,434)
Number of outstanding Equity shares for basic and diluted EPS	5,81,87,078	5,81,87,078
Loss per share for continuing and discontinued operations		
Basic EPS	(2.57)	(2.46)
Diluted EPS	(2.57)	(2.46)

Note 27 : Gratuity

(₹ in Lakh)

Particulars	March 31, 2024	March 31, 2023
Gratuity plan	8	9
Total	8	9
Current	1	1
Non- Current	7	8

The Company has a defined benefit gratuity plan in India. The gratuity plan is governed by the Payment of Gratuity Act, 1972. Under the act, employee who has completed five years of service is entitled to specific benefit. The level of benefits provided depends on the member's length of service and salary at retirement age.

The following tables summaries the components of net benefit expense recognised in the statement of profit or loss and amounts recognised in the balance sheet for the respective plans:

Defined gratuity plan

Changes in the defined benefit obligation as at March 31, 2024 :

Present value of Obligation

(₹ in Lakh)

Particulars	March 31, 2024	March 31, 2023
Opening Balance	9	14
Current Service Cost	2	2
Interest Expense or cost	1	1
Re-measurement (or Actuarial) (gain) / loss arising from:		
- change in demographic assumptions	-	-
- change in financial assumptions*	-	[1]
- experience variance (i.e. Actual experience vs. assumptions)	(2)	(4)
Benefits Paid	(2)	[4]
Transfer In/(Out)#	-	1
Total	8	9

^{*}INR less than 50,000/- has been rounded off to Nil.

#In relation to transfer of employees from fellow subsidiary

for the year ended March 31, 2024

The principal assumptions used in determining gratuity obligation for the Company's plans are shown below:

(₹ in Lakh)

Particulars	March 31, 2024 %	March 31, 2023 %
Discount Rate	7.10%	7.40%
Salary Growth Rate	10.00%	10.00%
Mortality rate	100% of IALM	100% of IALM
	2012-14	2012-14
Normal retirement age	58 Years	58 Years
Withdrawal Rate		
Up to 30 years	10.00%	10.00%
31 - 44 years	10.00%	10.00%
Above 44 years	10.00%	10.00%
Mortality Rate	100% IALM 2012-14	100% IALM 2012-14

A quantitative sensitivity analysis for significant assumption as at March 31, 2024 is as shown below:

(₹ in Lakh)

Particulars	March 31, 2024 %	March 31, 2023 %
Defined Benefit Obligation (Base)	8	9

Impact on defined benefit obligation

(₹ in Lakh)

Particulars	March 31, 2024		March 3	11, 2023
Assumptions	Decrease	Increase	Decrease	Increase
Discount Rate (-/+ 1%)*	-	-	2	_
Salary Growth Rate (-/+ 1%)*	-	-	-	2
Attrition Rate (-/+ 50%)	1	(1)	2	-
Mortality Rate (-/+ 10%)*	-	-	1	1

^{*}INR less than 50,000/- has been rounded off to Nil.

The sensitivity analysis above has been determined based on reasonably possible changes of the assumptions occurring at the end of the reporting period, while holding all other assumptions constant.

The following payments are maturity profile of Defined Benefit Obligations in future years:

Particulars	March 31, 2024	March 31, 2023
Within the next 12 months (next annual reporting period)	1	1
Between 2 and 5 years	4	6
Between 6 and 10 years	3	4
Beyond 10 years	4	6
Total expected payments	12	17

Notes to Standalone Financial Statements

for the year ended March 31, 2024

Average duration of the defined benefit plan obligation

(₹ in Lakh)

Particulars	March 31, 2024 March 31, 2023
Range of Duration	5 Years 6 Years
Defined Contribution Plan	
	(₹ in Lakh)
Particulars	March 31, 2024 March 31, 2023
Contribution to Provident funds	

Leave Encashment (unfunded)

Charged to statement of profit and loss

The Company recognises the leave encashment expenses in the Statement of Profit & Loss based on actuarial valuation.

The expenses recognised in the Statement of Profit & Loss and the Leave encashment liability at the beginning and at the end of the year:

(₹ in Lakh)

Particulars	March 31, 2024	March 31, 2023
Liability at the beginning of the year	1	3
Benefits paid during the year*	-	(2)
Provided/(Reversed) during the year*	-	-
Liability at the end of the year	1	1

^{*}INR less than 50,000/- has been rounded off to Nil.

Note 28: Related party transactions

i) List of Related Parties and Relationships:-

Parties having direct or indirect control over the Company (Holding Company)	Earthstone Holding (Two) Private Limited (Ultimate controlling party is the Promoter Group)#
Holding Company	The Hindustan Times Limited
Subsidiary (with whom transactions have occurred during the year)	HT Digital Streams Limited
Fellow Subsidiaries (with whom transactions have occurred during the year)	HT Media Limited Hindustan Media Ventures Limited
Key Managerial Persons (with whom transactions have occurred during the year)	Mr. Vivek Mehra (Non- Executive independent Director) till 31.03.2024
	Ms. Suchitra Rajendra (Non- Executive independent Director)
	Mr. Lloyd Mathias (Non-Executive independent Director)

Earthstone Holding (Two) Private Limited (formerly known as Earthstone Holding (Two) Limited) is the holding Company of The Hindustan Times Limited.

for the year ended March 31, 2024

ii) Transactions with related parties

Refer Note 29

iii) Terms and conditions of transactions with related parties

The sales to and purchases from related parties are made on terms equivalent to those that prevail in arm's length transactions. Outstanding balances at the year-end are unsecured and interest free and settlement occurs in cash (other than Inter-corporate Deposit taken Refer note 13).

r the year ended March 31, 2024

Note 29: Related party Transactions

							_	(₹ in Lakh)
					Key Managerial	agerial		
	Subsidiary	diary	Fellow S	Fellow Subsidiary	Personnel	onnel S:	2	Total
Particulars					(KMP's) / Directors	Directors		
	March 31, 2024	March 31, 2023	March 31, 2024	March 31, 2023	March 31, 2024	March 31, 2023	March 31, 2024	March 31, 2023
Transactions during the year with related parties								
REVENUE TRANSACTIONS								
INCOME								
Share of revenue received on joint sale	11	29	ī	2	1	1	11	31
EXPENSE								
Infrastructure support services	1	1	19	22	1		19	22
Advertisement expenses, sales promotion	1	1	21	14	1	1	21	14
Share of Revenue given on Joint Sales	1	1	1	2	1		1	2
Interest on Inter corporate deposit taken	212	19	1,118	1,142	1	1	1,330	1,161
Commission charges	1	_	1	1	1	1	1	_
Treasury & management support services	ı	ı	25	13			25	13
Non Executive Director's sitting fee and commission	1	ı	1	1	25	21	25	21
OTHERS								
Reimbursement of expenses incurred on behalf of the company by parties	45	40	1		ı	1	45	41
Reimbursement of expenses incurred on behalf of the parties by company	1	9	7	9	1	1	7	12
Realisation on account of buy back of Equity shares by wholly owned	ı	2,000	1	ı	I	1	İ	2,000
substition y Renewal of intercorporate Loan taken by the company (extension of old loan	1	1	ı	9,054	1	1	1	9,054
including interest accrued)								
Inter corporate loan taken by the Company	62	1,795	1	1	1	1	62	1,795
Repayment of inter corporate deposit	1	1	1	2,822	1	1	1	2,822
BALANCE OUTSTANDING								
Investment in Shares (including premium)*	13,630	13,630	1		1	1	13,630	13,630
Trade payables	16	17	15	16		1	31	33
Inter corporate deposit taken & interest accrued on it	2,074	1,813	8,850	7,771	ī	1	10,924	9,584
*Description of the state of the state of Equipment by the state of Equipment by the state of th								

^{*}Represents amount after buy back of Equity shares by wholly owned subsidiary

Note A: The amounts above do not include GST component.

for the year ended March 31, 2024

Note 30: Based on the information available with the Company, Details of dues to Micro and Small Enterprises as defined under the MSMED Act, 2006

(₹ in Lakh)

Particulars	As at March 31, 2024	As at March 31, 2023
Principal amount	-	
Interest due thereon at the end of the accounting year	-	-
The amount of interest paid by the buyer in terms of Section 16, of the MSMED Act, 2006 along with the amounts of the payment made to the supplier beyond the appointed day during each accounting year	-	-
The amount of interest due and payable for the year for delay in making payment (which have been paid but beyond the appointed day during the year) but without adding the interest specified under MSMED Act, 2006.	-	-
The amount of interest accrued and remaining unpaid at the end of the accounting year	-	-
The amount of further interest remaining due and payable even in the succeeding years, until such date when the interest dues as above are actually paid to the small enterprise for the purpose of disallowance as a deductible expenditure under Section 23 of MSMED Act, 2006.	-	-

Note 31: Capital management

For the purpose of the Company's capital management, capital includes issued equity capital, share premium and all other equity reserves. The primary objective of the Company's capital management is to maximise the shareholder value.

The Company manages its capital structure and makes adjustments in light of changes in economic conditions and the requirements of the financial covenants. To maintain or adjust the capital structure, the Company may adjust the dividend payment to shareholders, return capital to shareholders or issue new shares. The Company monitors capital using a gearing ratio, which is net debt divided by total capital and net debt. The Company includes within net debt and interest bearing loans and borrowings.

(₹ in Lakh)

Particulars	March 31, 2024	March 31, 2023
Borrowings (refer Note 13)	10,924	9,583
Debt	10,924	9,583
Equity & other equity	4,203	5,696
Total capital employed	15,127	15,279
Less: Intangible Assets	-	[1]
Net capital employed	15,127	15,278
Gearing ratio	72%	63%

No changes were made in the objectives, policies or processes for managing capital during the years ended March 31, 2024 and March 31, 2023.

Notes to Standalone Financial Statements

for the year ended March 31, 2024

Note 32: Fair values

Set out below, is a comparison by class of the carrying amounts and fair value of the Company's financial instruments:

Particulars	Subsidiary		Fellow Subsidiary		Fair value mechanism
	31-Mar-24	31-Mar-23	31-Mar-24	31-Mar-23	Hierarchy level
Financial assets measured at fair value through OCI					
Quoted Equity Investments (refer note 5)	7	5	7	5	Level 1*
Financial liabilities for measured at amortised cost					
Borrowings (refer note 13)	10,924	9,583	-	-	

The management assessed that fair value of trade receivables, cash and cash equivalents, other bank balances, other current financial assets, trade payables and other current financial liabilities approximate their carrying amounts largely due to the short-term maturities of these instruments.

The following methods and assumptions were used to estimate the fair values:

*Investments in quoted equity shares are valued at closing price of stock on recognised stock exchange.

Note 33: Segment Information

The Company operations comprise of only one segment i.e. "Entertainment & Digital Innovation Business". The Chief operating decision maker (CODM) uses "Entertainment and Digital Business" as single segment to assess performance and for allocating resources. In view of the same separate segment information is not required to be given as per the requirement of Ind AS 108 on "Operating Segments".

There is one customer which represent 10% or more of the Company's total revenue with total amounting to $\stackrel{?}{_{\sim}}$ 31 lakhs for the year ended March 31, 2024 and two customer (including related party) with total amounting to $\stackrel{?}{_{\sim}}$ 50 lakhs for the year ended March 31, 2023 respectively."

Note 34: Financial risk management objectives and policies

The Company's principal financial liabilities comprise loans and borrowings, trade and other payables. The main purpose of these financial liabilities is to finance the company's operations and to support its operations. The company's principal financial assets include loans, trade and other receivables, and cash and cash equivalents that derive directly from its operations.

Market risk

Market risk is the risk that the fair value of future cash flows of a financial instrument will fluctuate because of changes in market prices. Market risk comprises three types of risk: interest rate risk, currency risk and other price risk, such as equity price risk and commodity risk.

Foreign currency risk

Foreign currency risk is the risk that the fair value or future cash flows of an exposure will fluctuate because of changes in foreign exchange rates. Currently, the Company does not have any foreign currency risk exposure.

for the year ended March 31, 2024

Interest rate risk

Interest rate risk is the risk that the fair value or future cash flows of a financial instrument will fluctuate because of changes in market interest rates. The companies exposure to the risk of changes in market interest rates relates primarily to long-term Borrowings with floating interest rates (refer note 14).

The sensitivity to a reasonably possible change in interest rates on that portion of loans and borrowings affected, with all other variables held constant, on floating rate borrowings is as follows:

For year ended March 31, 2024	Increase/ Decrease in basis points	Effect on profit before tax (INR Lakhs)
Interest rate	+50	49
Interest rate	-50	(49)

For year ended March 31, 2023	Increase/ Decrease in basis points	Effect on profit before tax (INR Lakhs)
Interest rate	+50	12
Interest rate	-50	(12)

(iii) Equity price risk

The Company invests in listed and non-listed equity securities which are susceptible to market price risk arising from uncertainties about future values of the investment securities. The Group manages the equity price risk through diversification and by placing limits on individual and total equity instruments. Reports on the equity portfolio are submitted to the Company's senior management on a regular basis. The Company's Investment Committee reviews and approves all equity investment decisions.

Credit risk

Credit risk is the risk that counterparty will not meet its obligations under a financial instrument or customer contract, leading to a financial loss. The Company is exposed to credit risk from its operating activities (primarily trade receivables) and from its financing activities, including deposits with banks and financial institutions.

Trade receivables and other financial assets

An impairment analysis is performed at each reporting date on an individual basis for major clients. The maximum exposure to credit risk at the reporting date is the carrying value of each class of financial assets disclosed in Note 6 and Note 8B. The Company does not hold collateral as security.

The Company evaluates the concentration of risk with respect to trade receivables and other financial assets as low, as its customers are located in several jurisdictions and industries and operate in largely independent markets.

Financial instruments and cash deposits

Credit risk from balances with banks and financial institutions is managed by the Company's treasury department in accordance with the Company's policy. Investments of surplus funds are made as per guidelines and within limits approved by Board of Directors. Board of Directors/ Management reviews and update guidelines, time to time as per requirement. The guidelines are set to minimize the concentration of risks and therefore mitigate financial loss through counterparty's potential failure to make payments.

Notes to Standalone Financial Statements

for the year ended March 31, 2024

Liquidity risk

The Company monitors its risk of a shortage of funds using a liquidity planning tool.

Loan will mature in less than one year at March 31, 2024 based on the carrying value of borrowings reflected in the financial statements.

The table below summarizes the maturity profile of the Company's financial liabilities based on contractual undiscounted payments:

(₹ in Lakh)

Particulars	With in 1 year	More than 1 years	Total
As at March 31, 2024			
Borrowings (refer note 13)	-	10,924	10,924
Trade payables (refer note 14)	97	-	97
Other financial liabilities (refer note 15)	7	=	7
As at March 31, 2023			
Borrowings (refer note 13)	-	9,583	9,583
Trade payables (refer note 14)	118	-	118
Other financial liabilities (refer note 15)	23	-	23

Note 35: Statutory Information

- (i) No proceeding has been initiated or pending against the company for holding any benami property under the Benami Transactions (Prohibition) Act, 1988 (45 of 1988) and rules made thereunder.
- (ii) The Company has not been declared as wilful defaulter by any bank or financial Institution or other lender.
- (iii) The Company has not entered into any transactions with companies struck off under section 248 of the Companies Act, 2013 or section 560 of Companies Act, 1956.
- (iv) There are no transaction which has been surrendered or disclosed as income during the year in the tax assessments under the Income Tax Act, 1961.
- (v) There are no charges or satisfaction yet to be registered with ROC beyond the statutory period.
- (vi) There are no funds which have been advanced or loaned or invested (either from borrowed funds or share premium or any other sources or kind of funds) by the Company to or in any other persons or entities, including foreign entities ("Intermediaries"), with the understanding, whether recorded in writing or otherwise, that the Intermediary shall:
 - a) directly or indirectly lend or invest in other persons or entities identified in any manner whatsoever ("Ultimate Beneficiaries") by or on behalf of the Company or
 - b) provide any guarantee, security or the like to or on behalf of the Ultimate Beneficiaries.
- (vii) There are no funds which have been received by the Company from any persons or entities, including foreign entities ("Funding Parties"), with the understanding, whether recorded in writing or otherwise, that the Company shall:
 - a) directly or indirectly, lend or invest in other persons or entities identified in any manner whatsoever ("Ultimate Beneficiaries") by or on behalf of the Funding Party or
 - b) provide any guarantee, security or the like from or on behalf of the Ultimate Beneficiaries.
- (viii) The Group (as per the provisions of the Core Investment Companies (Reserve Bank) Directions, 2016) has one CICs as part of the Group but is exempted from registration with RBI being not a Systemically Important Core Investment Company (SI-CIC).

for the year ended March 31, 2024

Note 36 : During the year ended March 31, 2023, HT Digital Streams Limited (HTDSL), a wholly owned subsidiary of the Company, has carried out buy back of its 23.05 lacs fully paid up equity shares of INR 10 each held by the Company (representing 12.92% of total equity share capital of HTDSL), at a price of INR 86.75 per equity share. Impact of the buy back had been considered in Company's standalone financial statements. The aforesaid buy-back had not entailed any change in the shareholding pattern of HTDSL, as it continued to be a wholly-owned subsidiary of the Company.

Note 37: Standards issued but not yet effective:

Ministry of Corporate Affairs ("MCA") notifies new standard or amendments to the existing standards. There is no such notification which would have been applicable from April 1, 2024.

Note 38: Ratios

Ratios	March 31, 2024	March 31, 2023	Variation	Remarks
Current ratio (in times) (Current assets / Current liabilities)	13.63	12.09	13%	Mainly on account of decrease in current assets by 9% and decrease in current liability by 20% in the current year as compared to the previous year.
Debt-equity ratio (in times) (Total Debt/ Total Equity) Total Debt = Debt comprises of current borrowings (including current maturities of long term borrowings), non-current borrowings and interest accrued on borrowings. Total Equity = Shareholders' Equity	2.60	1.68	54%	Mainly on account of decrease in Equity by 26% and increase in Total Debt by 14% in the current year as compared to the previous year.
Debt service coverage ratio (in times) (EBIT i.e. EBITDA - Depreciation and amortization expense)/ (Debt service i.e. Debt payable within one year + Interest on debt)	(0.13)	(0.23)	-47%	Mainly on account of increase in Debt service by 15% and decrease in negative EBIT by 39% in the current year as compared to the previous year.
Return on Equity Ratio (%) (Profit/(loss) after tax/Average shareholder equity)	-30.25%	-23.37%	29%	Mainly on account of decrease in Average Shareholder Equity by 23% in the current year as compared to the previous year.
Inventory turnover ratio (times) (Cost of goods sold /average Inventory) COGS = Cost of materials consumed + Changes in inventories of finished goods, work-in-progress and stock-in-trade	Not applicable	Not applicable		
Trade receivables turnover ratio (in times) (Revenue from operations /average trade receivables)	2.65	3.01	-12%	Mainly on account of increase in average net trade receivables by 13% in the current year as compared to the previous year.

for the year ended March 31, 2024

Ratios	March 31, 2024	March 31, 2023	Variation	Remarks
Trade payables turnover ratio (in times)	2.37	2.42	-2%	
(Other expenses* / Average trade payables)				
*Excluding allowance for doubtful				
debts and advances and loss on buy				
back of equity shares				
Net capital turnover ratio (in times)	0.11	0.10	9%	
(Operating Revenue from				
operations/ Working Capital)				
Net profit ratio (%)	-591.01%	-578.18%	2%	
{Net profit/(loss) after tax / Total				
Income}				
Return On Capital Employed (%)	-1.10%	-1.78%	-38%	Mainly on account of decrease in
(Earnings Before Interest and Tax /				negative EBIT by 39% in the current
Capital Employed)				year as compared to the previous year.
Return on investment (%)	6.37%	5.47%	16%	Mainly on account of decrease in
(Income from investments/ Average				Investment by 9% in the current year
investments)				as compared to the previous year.

In terms of our report of even date attached

For B S R and Associates

Chartered Accountants

(ICAI Firm registration Number: 128901W)

David Jones

Partner

Membership No. 098113

For and on behalf of the Board of Directors of Digicontent Limited

Arjit Gupta

Company Secretary

Puneet Jain

Chief Executive Officer

Priyavrat Bhartia

Director

(DIN: 00020603)

Place: New Delhi Date: 2 May 2024

Praveen Someshwar

Ajay Sivaraman Nair

Chief Financial Officer

Director

(DIN: 01802656)

Place: Gurugram Date: 2 May 2024



Consolidated Financials Statements

Independent Auditor's Report

To The Members of Digicontent Limited

Report on the Audit of the Consolidated Financial Statements

Opinion

We have audited the consolidated financial statements of Digicontent Limited (hereinafter referred to as the "the Company" or "Holding Company") and its subsidiary (Holding Company and its subsidiary together referred to as "the Group"), which comprise the consolidated balance sheet as at 31 March 2024, and the consolidated statement of profit and loss (including other comprehensive income), consolidated statement of changes in equity and consolidated statement of cash flows for the year then ended, and notes to the consolidated financial statements, including material accounting policies and other explanatory information (hereinafter referred to as "the consolidated financial statements").

In our opinion and to the best of our information and according to the explanations given to us, the aforesaid consolidated financial statements give the information required by the Companies Act, 2013 ("Act") in the manner so required and give a true and fair view in conformity with the accounting principles generally accepted in India, of the consolidated state of affairs of the Group as at 31 March 2024, of its consolidated profit and other comprehensive income, consolidated changes in equity and consolidated cash flows for the year then ended.

Revenue Recognition

See Note 19 to consolidated financial statements

The key audit matter

We have identified revenue as a key audit matter on account of the following:

As disclosed in Note 19 to the Consolidated Financial Statements, the Group's revenue from digital services for the year ended 31 March 2024 was ₹ 26,060 Lakhs (Previous year ₹ 20,594 Lakhs).

Basis for Opinion

We conducted our audit in accordance with the Standards on Auditing (SAs) specified under Section 143(10) of the Act. Our responsibilities under those SAs are further described in the Auditor's Responsibilities for the Audit of the Consolidated Financial Statements section of our report. We are independent of the Group in accordance with the ethical requirements that are relevant to our audit of the consolidated financial statements in terms of the Code of Ethics issued by the Institute of Chartered Accountants of India and the relevant provisions of the Act, and we have fulfilled our other ethical responsibilities in accordance with these requirements. We believe that the audit evidence we have obtained is sufficient and appropriate to provide a basis for our opinion on the consolidated financial statements.

Key Audit Matter(s)

Key audit matters are those matters that, in our professional judgment, were of most significance in our audit of the consolidated financial statements of the current period. These matters were addressed in the context of our audit of the consolidated financial statements as a whole, and in forming our opinion thereon, and we do not provide a separate opinion on these matters.

How the matter was addressed in our audit

Our audit procedures included:

Assessed the Group's accounting policy for revenue recognition as per the relevant accounting standard;

 Evaluated the design and implementation of key internal financial controls with respect to revenue recognition process and tested the operating effectiveness of such controls for a sample of transactions;

The key audit matter

Revenue is recognized upon transfer of control of promised services to the customers and when the collection of consideration by the Group is "probable". In specific, revenue for digital services is recognized on the display/ delivery of advertisement. There is a risk of revenue being recognized for services before the service to customer is delivered or revenue not being recorded in the correct accounting period.

There is a presumption of fraud risk with regard to revenue recognition as per the Standards on Auditing. Also, revenue is one of the key performance indicators of the Company which makes it susceptible to misstatement.

In view of the above, we have identified revenue recognition as a key audit matter.

How the matter was addressed in our audit

Corporate Overview

- Involved our IT specialists to assist us in testing of key IT system controls which impact revenue recognition
- Performed detailed testing by selecting samples of revenue transactions recorded during and after the year. For such samples, verified the underlying documents with respect to revenue recognition in the correct accounting year.
- Tested sample journal entries for revenue recognized during the year, selected based on specified risk-based criteria, to identify unusual transactions.

Other Information

The Holding Company's Management and Board of Directors are responsible for the other information. The other information comprises the information included in the Company's annual report, but does not include the financial statements and auditor's reports thereon. The Company's annual report is expected to be made available to us after the date of this auditor's report.

Our opinion on the consolidated financial statements does not cover the other information and we will not express any form of assurance conclusion thereon.

In connection with our audit of the consolidated financial statements, our responsibility is to read the other information identified above when it becomes available and, in doing so, consider whether the other information is materially inconsistent with the consolidated financial statements or our knowledge obtained in the audit, or otherwise appears to be materially misstated.

When we read the annual report, if we conclude that there is a material misstatement therein, we are required to communicate the matter to those charged with governance and take neccesary actions applicable under the applicable laws and regulations.

Management's and Board of Directors' Responsibilities for the Consolidated Financial Statements

The Holding Company's Management and Board of Directors are responsible for the preparation and presentation of these consolidated financial statements in term of the

requirements of the Act that give a true and fair view of the consolidated state of affairs, consolidated profit/ loss and other comprehensive income, consolidated statement of changes in equity and consolidated cash flows of the Group in accordance with the accounting principles generally accepted in India, including the Indian Accounting Standards (Ind AS) specified under Section 133 of the Act. The respective Management and Board of Directors of the companies included in the Group are responsible for maintenance of adequate accounting records in accordance with the provisions of the Act for safeguarding the assets of each company and for preventing and detecting frauds and other irregularities; the selection and application of appropriate accounting policies; making judgments and estimates that are reasonable and prudent; and the design, implementation and maintenance of adequate internal financial controls. that were operating effectively for ensuring the accuracy and completeness of the accounting records, relevant to the preparation and presentation of the consolidated financial statements that give a true and fair view and are free from material misstatement, whether due to fraud or error, which have been used for the purpose of preparation of the consolidated financial statements by the Management and Board of Directors of the Holding Company, as aforesaid.

In preparing the consolidated financial statements, the respective Management and Board of Directors of the companies included in the Group are responsible for assessing the ability of each company to continue as a going concern, disclosing, as applicable, matters related to going concern and using the going concern basis of accounting unless the respective Board of Directors either intends to liquidate the Company or to cease operations, or has no realistic alternative but to do so.

The respective Board of Directors of the companies included in the Group are responsible for overseeing the financial reporting process of each company.

Auditor's Responsibilities for the Audit of the Consolidated Financial Statements

Our objectives are to obtain reasonable assurance about whether the consolidated financial statements as a whole are free from material misstatement, whether due to fraud or error, and to issue an auditor's report that includes our opinion. Reasonable assurance is a high level of assurance, but is not a guarantee that an audit conducted in accordance with SAs will always detect a material misstatement when it exists. Misstatements can arise from fraud or error and are considered material if, individually or in the aggregate, they could reasonably be expected to influence the economic decisions of users taken on the basis of these consolidated financial statements.

As part of an audit in accordance with SAs, we exercise professional judgment and maintain professional skepticism throughout the audit. We also:

- Identify and assess the risks of material misstatement of the consolidated financial statements, whether due to fraud or error, design and perform audit procedures responsive to those risks, and obtain audit evidence that is sufficient and appropriate to provide a basis for our opinion. The risk of not detecting a material misstatement resulting from fraud is higher than for one resulting from error, as fraud may involve collusion, forgery, intentional omissions, misrepresentations, or the override of internal control.
- Obtain an understanding of internal control relevant to the audit in order to design audit procedures that are appropriate in the circumstances. Under Section 143(3) (i) of the Act, we are also responsible for expressing our opinion on whether the company has adequate internal financial controls with reference to financial statements in place and the operating effectiveness of such controls.
- Evaluate the appropriateness of accounting policies used and the reasonableness of accounting estimates and related disclosures made by the Management and Board of Directors.
- Conclude on the appropriateness of the Management and Board of Directors use of the going concern basis of accounting in preparation of consolidated financial

statements and, based on the audit evidence obtained, whether a material uncertainty exists related to events or conditions that may cast significant doubt on the appropriateness of this assumption. If we conclude that a material uncertainty exists, we are required to draw attention in our auditor's report to the related disclosures in the consolidated financial statements or, if such disclosures are inadequate, to modify our opinion. Our conclusions are based on the audit evidence obtained up to the date of our auditor's report. However, future events or conditions may cause the Group to cease to continue as a going concern.

Evaluate the overall presentation, structure and content
of the consolidated financial statements, including the
disclosures, and whether the consolidated financial
statements represent the underlying transactions and
events in a manner that achieves fair presentation.

We communicate with those charged with governance of the Holding Company and such other entities included in the consolidated financial statements of which we are the independent auditors regarding, among other matters, the planned scope and timing of the audit and significant audit findings, including any significant deficiencies in internal control that we identify during our audit.

We also provide those charged with governance with a statement that we have complied with relevant ethical requirements regarding independence, and to communicate with them all relationships and other matters that may reasonably be thought to bear on our independence, and where applicable, related safeguards.

From the matters communicated with those charged with governance, we determine those matters that were of most significance in the audit of the consolidated financial statements of the current period and are therefore the key audit matters. We describe these matters in our auditor's report unless law or regulation precludes public disclosure about the matter or when, in extremely rare circumstances, we determine that a matter should not be communicated in our report because the adverse consequences of doing so would reasonably be expected to outweigh the public interest benefits of such communication.

Report on Other Legal and Regulatory Requirements

 As required by the Companies (Auditor's Report) Order, 2020 ("the Order") issued by the Central Government of India in terms of Section 143(11) of the Act, we **Corporate Overview**

give in the "Annexure A" a statement on the matters specified in paragraphs 3 and 4 of the Order, to the extent applicable.

- 2 A. As required by Section 143(3) of the Act, we report, to the extent applicable, that:
 - a. We have sought and obtained all the information and explanations which to the best of our knowledge and belief were necessary for the purposes of our audit of the aforesaid consolidated financial statements.
 - b. In our opinion, proper books of account as required by law relating to preparation of the aforesaid consolidated financial statements have been kept so far as it appears from our examination of those books except for the matters stated in the paragraph 2B(f) below on reporting under Rule 11(g) of the Companies (Audit and Auditors) Rules, 2014.
 - c. The consolidated balance sheet, the consolidated statement of profit and loss (including other comprehensive income), the consolidated statement of changes in equity and the consolidated statement of cash flows dealt with by this Report are in agreement with the relevant books of account maintained for the purpose of preparation of the consolidated financial statements.
 - d. In our opinion, the aforesaid consolidated financial statements comply with the Ind AS specified under Section 133 of the Act.
 - e. On the basis of the written representations received from the directors of the Holding Company as on 31 March 2024 taken on record by the Board of Directors of the Holding Company and its subsidiary company incorporated in India, none of the directors of the Group companies incorporated in India is disqualified as on 31 March 2024 from being appointed as a director in terms of Section 164(2) of the Act.
 - f. the modification relating to the maintenance of accounts and other matters connected therewith are as stated in the paragraph 2A(b) above on reporting under Section 143(3)(b) and paragraph 2B(f) below on

- reporting under Rule 11(g) of the Companies (Audit and Auditors) Rules, 2014.
- g. With respect to the adequacy of the internal financial controls with reference to financial statements of the Holding Company and its subsidiary company incorporated in India and the operating effectiveness of such controls, refer to our separate Report in "Annexure B".
- B. With respect to the other matters to be included in the Auditor's Report in accordance with Rule 11 of the Companies (Audit and Auditors) Rules, 2014, in our opinion and to the best of our information and according to the explanations given to us:
 - There were no pending litigations as at 31 March 2024 which would impact the consolidated financial position of the Group.
 - The Group did not have any material foreseeable losses on long-term contracts including derivative contracts during the year ended 31 March 2024.
 - c. There are no amounts which are required to be transferred to the Investor Education and Protection Fund by the Holding Company or its subsidiary company incorporated in India during the year ended 31 March 2024.

d

The management has represented that, to the best of its knowledge and belief, as disclosed in the Note 39(vi) to the consolidated financial statements. no funds have been advanced or loaned or invested (either from borrowed funds or share premium or any other sources or kind of funds) by the Holding Company or its subsidiary company to or in any other person(s) or entity(ies), including foreign entities ("Intermediaries"), with the understanding, whether recorded in writing or otherwise, that the Intermediary shall directly or indirectly lend or invest in other persons or entities identified in any manner whatsoever by or on behalf of the Holding Company or its subsidiary company ("Ultimate Beneficiaries") or provide any guarantee, security

or the like on behalf of the Ultimate Beneficiaries.

- The management has represented that, to the best of its knowledge and belief, as disclosed in the Note 39(vii) to the consolidated financial statements, no funds have been received by the Holding Company or its subsidiary company from any person(s) entity(ies), including foreign entities ("Funding Parties"), with the understanding, whether recorded in writing or otherwise, that the Holding Company or its subsidiary company shall directly or indirectly, lend or invest in other persons or entities identified in any manner whatsoever by or on behalf of the Funding Parties ("Ultimate Beneficiaries") or provide any quarantee, security or the like on behalf of the Ultimate Beneficiaries.
- (iii) Based on the audit procedures performed that have been considered reasonable and appropriate in the circumstances, nothing has come to our notice that has caused us to believe that the representations under sub-clause (i) and (ii) of Rule 11(e), as provided under (i) and (ii) above, contain any material misstatement.
- The Holding Company and its subsidiary company incorporated in India have neither declared nor paid any dividend during the year.
- f. Based on our examination which included test checks, except for the instances mentioned below, the Group has used accounting softwares for maintaining its books of account, which have a feature of recording audit trail (edit log) facility and the same has operated throughout the year for all relevant transactions recorded in the respective softwares:
 - (i) The feature of recording audit trail (edit log) facility was not enabled at the database level to log any direct data changes.

(ii) In the absence of Type 2 reports in relation to controls at service organisation for accounting softwares used for maintaining the books of account relating to revenue process, which is operated by a third-party software service provider, we are unable to comment whether audit trail feature of the said software was enabled and operated throughout the year for all relevant transactions recorded in the software.

Further, we did not come across any instance of the audit trail feature being tampered with, except for (ii) above for which we are unable to comment whether the audit trail feature was tampered with. In case of (i) above, the question of audit trail feature being tampered with does not arise since audit trail (edit log) facility was not available or not enabled.

C. With respect to the matter to be included in the Auditor's Report under Section 197(16) of the Act:

In our opinion and according to the information and explanations given to us, there are no directors in Holding Company and its Subsidiary Company to whom remuneration is paid/payable in accordance with Sec 197 of the Act. The Ministry of Corporate Affairs has not prescribed other details under Section 197(16) of the Act which are required to be commented upon by us.

For **B S R and Associates** Chartered Accountants Firm's Registration No.:128901W

David Jones

Partner Membership No.: 098113 ICAI UDIN:24098113BKFLWM1714

Place: Gurugram Date: 02 May 2024

Annexure A to the Independent Auditor's Report on the Consolidated Financial Statements of Digicontent Limited for the year ended 31 March 2024

(Referred to in paragraph 1 under 'Report on Other Legal and Regulatory Requirements' section of our report of even date)

(i) In our In our opinion and according to the information and explanations given to us, there are no other qualifications or adverse remarks by the respective auditor in the Companies (Auditor's Report) Order, 2020 reports of the companies incorporated in India and included in the consolidated financial statements, except as mentioned below:

Sr. No.	Name of the entities	CIN	Holding Company/ Subsidiary/ JV/ Associate	Clause number of the CARO report which is unfavourable or qualified or adverse	Remarks
1	Digicontent Limited	L74999DL2017PLC322147	Holding	Clause (xvii)	The Company has incurred cash losses of ₹ 210 Lakhs in the current financial year and ₹ 1,080 Lakhs in the immediately preceding financial year.

For **B S R and Associates**

Chartered Accountants Firm's Registration No.:128901W

David Jones

Partner

Membership No.: 098113 ICAI UDIN:24098113BKFLWM1714

Place: Gurugram Date: 02 May 2024

Annexure B to the Independent Auditor's Report on the consolidated financial statements of Digicontent Limited for the year ended 31 March 2024

Report on the internal financial controls with reference to the aforesaid consolidated financial statements under Clause (i) of Sub-section 3 of Section 143 of the Act

(Referred to in paragraph 2(A)(f) under 'Report on Other Legal and Regulatory Requirements' section of our report of even date)

Opinion

In conjunction with our audit of the consolidated financial statements of Digicontent Limited (hereinafter referred to as "the Holding Company") as of and for the year ended 31 March 2024, we have audited the internal financial controls with reference to financial statements of the Holding Company and such company incorporated in India under the Act which is its subsidiary company, as of that date.

In our opinion, the Holding Company and such company incorporated in India which is its subsidiary company, have, in all material respects, adequate internal financial controls with reference to financial statements and such internal financial controls were operating effectively as at 31 March 2024, based on the internal financial controls with reference to financial statements criteria established by such companies considering the essential components of such internal controls stated in the Guidance Note on Audit of Internal Financial Controls Over Financial Reporting issued by the Institute of Chartered Accountants of India (the "Guidance Note").

Management's and Board of Directors' Responsibilities for Internal Financial Controls

The respective Company's Management and the Board of Directors are responsible for establishing and maintaining internal financial controls based on the internal financial controls with reference to financial statements criteria established by the respective company considering the

essential components of internal control stated in the Guidance Note. These responsibilities include the design, implementation and maintenance of adequate internal financial controls that were operating effectively for ensuring the orderly and efficient conduct of its business, including adherence to the respective company's policies, the safeguarding of its assets, the prevention and detection of frauds and errors, the accuracy and completeness of the accounting records, and the timely preparation of reliable financial information, as required under the Act.

Auditor's Responsibility

Our responsibility is to express an opinion on the internal financial controls with reference to financial statements based on our audit. We conducted our audit in accordance with the Guidance Note and the Standards on Auditing, prescribed under Section 143(10) of the Act, to the extent applicable to an audit of internal financial controls with reference to financial statements. Those Standards and the Guidance Note require that we comply with ethical requirements and plan and perform the audit to obtain reasonable assurance about whether adequate internal financial controls with reference to financial statements were established and maintained and if such controls operated effectively in all material respects.

Our audit involves performing procedures to obtain audit evidence about the adequacy of the internal financial controls with reference to financial statements and their operating effectiveness. Our audit of internal financial controls with reference to financial statements included obtaining an understanding of internal financial controls with reference to financial statements, assessing the risk that a material weakness exists, and testing and evaluating the design and operating effectiveness of internal control based on the assessed risk. The procedures selected depend on the auditor's judgement, including the assessment of the risks of material misstatement of the consolidated financial statements, whether due to fraud or error.

We believe that the audit evidence we have obtained is sufficient and appropriate to provide a basis for our audit opinion on the internal financial controls with reference to financial statements.

Meaning of Internal Financial Controls with Reference to Financial Statements

A company's internal financial controls with reference to financial statements is a process designed to provide reasonable assurance regarding the reliability of financial reporting and the preparation of financial statements for external purposes in accordance with generally accepted accounting principles. A company's internal financial controls with reference to financial statements include those policies and procedures that (1) pertain to the maintenance of records that, in reasonable detail, accurately and fairly reflect the transactions and dispositions of the assets of the company; (2) provide reasonable assurance that transactions are recorded as necessary to permit preparation of financial statements in accordance with generally accepted accounting principles, and that receipts and expenditures of the company are being made only in accordance with authorisations of management and directors of the company; and (3) provide reasonable assurance regarding prevention or timely detection of unauthorised acquisition, use, or disposition of the company's assets that could have a material effect on the financial statements.

Inherent Limitations of Internal Financial Controls with Reference to Financial Statements

Because of the inherent limitations of internal financial controls with reference to financial statements, including the possibility of collusion or improper management override of controls, material misstatements due to error or fraud may occur and not be detected. Also, projections of any evaluation of the internal financial controls with reference to financial statements to future periods are subject to the risk that the internal financial controls with reference to financial statements may become inadequate because of changes in conditions, or that the degree of compliance with the policies or procedures may deteriorate.

For **B S R and Associates**

Chartered Accountants Firm's Registration No.:128901W

David Jones

Partner

Place: Gurugram Membership No.: 098113 Date: 02 May 2024 ICAI UDIN:24098113BKFLWM1714

Consolidated Balance Sheet

as at March 31, 2024

(₹ in Lakh)

3 3 26A 4	March 31, 2024 175 1,018	March 31, 202
26A 4	1,018	
26A 4	1,018	
26A 4	1,018	
26A 4		31
4	6,895	8,45
	273	3
	-	19
6A	17	1
6B	224	20
		1,12
		58
	.,	1,18
6C		
	11,220	12,10
	1.000	
6A		1,5
/		6,3
		3
		1,5
		2
		5
		10,5
		22,6
	20,700	22,0
11	1.164	1,1
12		(1,75
	115	(59
13A	8,850	7,7
13B	6,691	6,6
15		
16		
	15,652	14,3
100	455	
13B	155	8
1/		1
14	2,340	2,1
		2,5
		1,3
		5
10		1,1
		8,8
		23,2
2	23,700	22,0.
	6B 9A 18 18 5 6C 6A 7 8A 8B 9A 9B 10 11 11 12	6B 224 9A 85 18 690 5 1,842 6C 1 11,220 6A 1,009 7 7,202 8A 555 8B 9A 3,052 9B 47 10 820 12,685 23,905 11 1,164 12 (1,049) 15 15 104 16 7 15,652

^{*}INR less than 50,000/- has been rounded off to Nil.

See accompanying notes to the standalone financial statements. In terms of our report of even date attached

For BSR and Associates

Chartered Accountants (ICAI Firm registration Number: 128901W)

David Jones

Membership No. 098113

For and on behalf of the Board of Directors of Digicontent Limited

Arjit Gupta Company Secretary

Puneet Jain

Chief Executive Officer

Priyavrat Bhartia

Director (DIN: 00020603)

Place: New Delhi Date: 2 May 2024 **Ajay Sivaraman Nair** Chief Financial Officer

Praveen Someshwar

Director (DIN: 01802656)

Place: Gurugram Date: 2 May 2024

Consolidated Statement of Profit and Loss

for the year ended March 31, 2024

(₹ in Lakh)

Particulars	Note	Year ended March 31, 2024	Year ended March 31, 2023
l Income			
a) Revenue from operations	19	41,456	34,927
b) Other income	20	273	549
Total Income		41,729	35,476
II Expenses			
a) Employee benefits expense	21	19,176	18,189
b) Finance costs	22	1,754	1,543
c) Depreciation and amortisation expense	23	1,847	1,729
d) Other expenses	24	17,682	15,252
Total Expenses		40,459	36,713
III Profit/ (Loss) before tax (I-II)		1,270	(1,237)
IV Earnings before interest, tax, depreciation and amortisation		4,871	2,035
(EBITDA) [III+II(b)+II(c)]			
V Tax expense			
Current tax charge	18	847	148
[Adjustment of tax credit related to earlier years of INR (2) lakhs			
(Previous year INR (6) lakhs)]			
Deferred tax (credit)	18	(151)	(100)
[Adjustment of deferred tax charge related to earlier years of INR 2			
lakhs (Previous year INR 8 lakhs)]			
Total tax expense	····	696	48
VI Profit/ (Loss) for the year (III-V)		574	(1,285)
VII Other comprehensive Income	25		
Items that will not to be reclassified to profit or loss			
i) Remeasurement gain/(loss) on defined benefit plans		176	178
ii) Fair value changes on equity investments through OCI		2	(1)
iii) Income tax relating to items that will not be reclassified to		[44]	(44)
profit or loss		` ,	, ,
Other comprehensive income for the year		134	133
VIII Total comprehensive income/(loss) for the year (VI+VII)		708	(1,152)
IX Earnings/ (Loss) per share (INR)		700	(1,102)
Basic (Nominal value of share INR 2/-)	26	0.99	(2.21)
Diluted (Nominal value of share INR 2/-)	26	0.99	(2.21)
Summary of material accounting policies	2	5.77	(2.2.1)

See accompanying notes to the standalone financial statements. In terms of our report of even date attached

For BSR and Associates

Chartered Accountants

(ICAI Firm registration Number: 128901W)

David Jones

Partner

Membership No. 098113

For and on behalf of the Board of Directors of Digicontent Limited

Arjit Gupta

Company Secretary

Puneet Jain

Chief Executive Officer

Priyavrat Bhartia

Director (DIN: 00020603)

Place: New Delhi Date: 2 May 2024

Ajay Sivaraman Nair Chief Financial Officer

Praveen Someshwar

Director (DIN: 01802656)

Place: Gurugram Date: 2 May 2024

Consolidated Statement of Cash Flows

for the year ended March 31, 2024

Particulars	Year ended March 31, 2024	Year ended March 31,2023
Cash flows from operating activities:		
Profit/(Loss) before tax:	1,270	(1,237)
Adjustments to reconcile profit/(loss) before tax to net cash flows:	·	•
Interest income from deposits and others	(223)	(315)
Depreciation and amortisation expense	1,847	1,729
Interest on inter corporate deposit and lease liabilities	1,754	1,543
Loss allowance for doubtful debts and advances	170	103
Unclaimed balances/liabilities written back (net)	(4)	(53)
Write back of advance received from customer	(21)	-
Unrealised exchange differences (net)	10	2
Net gain on disposal of property, plant and equipment	(6)	(2)
Finance income from debt instruments at FVTPL	(38)	(36)
Cash flows from operating activities before changes in following assets and	4,759	1,734
liabilities		
Changes in operating assets and liabilities		
(Increase) in trade receivables	(1,085)	(716)
(Increase) in current and non-current financial assets and other current and	(139)	(334)
non-current assets		
Increase in current and non-current financial liabilities and other current and	232	1,694
non-current liabilities and provisions		
Cash generated from operations	3,767	2,378
Income taxes refund/(paid) [net]	(1,506)	81
Net cash inflows from operating activities (A)	2,261	2,459
Cash flows from investing activities:	,	,
Interest Income	102	277
Fixed deposits matured	120	1,500
Inter-corporate deposits given	-	(400)
Inter corporate deposits received	-	400
Proceeds from sale of investments	2,330	3,058
Purchase of investments	(1,800)	(1,502)
Purchase of property, plant and equipment & intangible assets (including	(998)	(296)
intangible under development)		
Net cash inflows/ (outflows) from investing activities (B)	(246)	3,037
Cash flows from financing activities:		
Proceeds from Short -term borrowings	-	1,000
Repayment from Short -term borrowings	-	(1,000)
Repayment of long-term borrowings	-	(2,822)
Repayment of lease liabilities	(1,116)	(1,411)
Interest paid	(675)	(1,247)
Net cash (outflows) from financing activities (C)	(1,791)	(5,480)
Net increase in cash and cash equivalents (D= A+B+C)	224	16
Cash and cash equivalents at the beginning of the year (E)	331	315
Cash and cash equivalents at year end (D+E)	555	331

Consolidated Statement of Cash Flows

for the year ended March 31, 2024

(₹ in Lakh)

Particulars	Year ended March 31, 2024	Year ended March 31,2023
Components of cash & cash equivalents as at end of the year		
Cash in hand*	-	-
Balances with banks		
- deposits with original maturity of less than three months	5	217
- on current accounts	550	114
Total cash and cash equivalents	555	331

^{*}INR less than 50,000/- has been rounded off to Nil.

Note: Refer note 13A for debt reconciliation and note 26A for movement on lease liabilities.

See accompanying notes to the standalone financial statements. In terms of our report of even date attached

For B S R and Associates

Chartered Accountants

(ICAI Firm registration Number: 128901W)

David Jones

Partner

Membership No. 098113

Place: Gurugram

Date: 2 May 2024

For and on behalf of the Board of Directors of Digicontent Limited

Arjit Gupta

Company Secretary

Puneet Jain

Chief Executive Officer

Priyavrat Bhartia

Director

(DIN: 00020603)

Place: New Delhi Date: 2 May 2024

Ajay Sivaraman Nair

Chief Financial Officer

Praveen Someshwar

Director

(DIN: 01802656)

Annual Report 2023-24 **Digicontent Limited**

Consolidated Statement of Changes in Equity

for the year ended March 31, 2024

A. Equity Share Capital (Refer Note 11)

Equity Shares of INR 2 each issued, subscribed and fully paid up

(₹ in Lakh)

Particulars	Number of shares	Amount
Balance as at 1 April, 2022	5,81,87,078	1,164
Changes during the year		=
Balance as at March 31, 2023	5,81,87,078	1,164
Changes during the year		
Balance as at March 31, 2024	5,81,87,078	1,164

B. Other Equity attributable to equity holders (Refer Note 12)

(₹ in Lakh)

Particulars	Retained earnings	Capital Reserve	FVTOCI reserve	Total
Balance as at 1 April, 2022	(7,548)	6,942	1	(605)
Loss for the year	(1,285)	-	-	(1,285)
Items of other comprehensive income				
- Remeasurements of post-employment benefit obligation, net of tax	134	-	-	134
- Change in fair value of investment, net of tax	-	-	(1)	(1)
Balance as at March 31, 2023	(8,699)	6,942	_	(1,757)
Profit for the year	574	-	-	574
Items of other comprehensive income				
- Remeasurements of post-employment benefit obligation, net of tax	132	-	-	132
- Change in fair value of investment, net of tax	-	-	2	2
Balance as at March 31, 2024	(7,993)	6,942	2	(1,049)

See accompanying notes to the standalone financial statements.

In terms of our report of even date attached

For B S R and Associates

Chartered Accountants

(ICAI Firm registration Number: 128901W)

For and on behalf of the Board of Directors of Digicontent Limited

David Jones

Partner

Membership No. 098113

Arjit Gupta

Company Secretary

Ajay Sivaraman Nair

Chief Financial Officer

Puneet Jain

Chief Executive Officer

Priyavrat Bhartia

Director (DIN: 00020603)

Place: New Delhi

Date: 2 May 2024

Praveen Someshwar

Director

(DIN: 01802656)

Place: Gurugram

Date: 2 May 2024

Corporate Overview

for the year ended March 31, 2024

Corporate information

Digicontent Group consists of Digicontent Limited ("the Company" or "the Parent Company") and its wholly owned subsidiary (HT Digital Streams Limited) [hereinafter referred to as "the Group"].

The Group is engaged in "Entertainment & Digital Innovation Business". It includes the following-

Fever	Carries out:		
Audio Tool	 Aggregation and creation of audio and multi-screen videos 		
	 Audio feed which plays music inside across various stores 		
	 Distribution of in-house creative and niche celeb based content to mobile and digital users 		
Desi	Carries out internet related business for		
Martini	providing movie reviews and ratings in		
	the name of www.desimartini.com		
Photo	Maintains Repository of the copyrighted		
Library	images		

The business operations of HT Digital Streams Limited (subsidiary) are dissemination of news, knowledge, information, entertainment and content of general interest in English, Hindi or any other language, globally through various digital and electronic media; and management of advertising time and space on its news websites namely hindustantimes.com, livemint. com and livehindustan.com.

Information on related party relationship of the Company is provided in Note 28 and 29.

The registered office of the Company is located at Hindustan Times House, 2nd Floor, 18-20, K.G. Marg, New Delhi-110001.

The consolidation financial statement of the group for the year ended March 31, 2023 are approved for issue in accordance with a resolution of the board of directors on May 2, 2024.

Material accounting policies followed by the Group

2.1 Basis of preparation

The Consolidated financial statements (CFS) of the Group have been prepared in accordance with the Indian Accounting Standards ('Ind-AS') specified in the Companies (Indian Accounting Standards) Rules, 2015 (as amended) under Section 133 of the Companies Act 2013 (the "accounting principles generally accepted in India").

The accounting policies are applied consistently to all the periods presented in the Consolidated financial statements.

The consolidated financial statements have been prepared on a historical cost basis, except for the following assets and liabilities which have been measured at fair value:

- Certain financial assets and liabilities are measured at fair value (refer accounting policy regarding financial instruments).
- Defined benefit plans plan assets are measured at fair value. The fair value of plan assets is deducted from present value of Defined benefit obligation in determining deficit or surplus.

The consolidated financial statements and notes have been rounded off to the nearest lakhs as per the requirement of Schedule III, unless otherwise stated.

2.2 Basis of consolidation

The consolidated financial statements comprise the financial statements of the Company and its subsidiary. Control is achieved when the Group is exposed, or has rights, to variable returns from its involvement with the investee and has the ability to affect those returns through its power over the investee. Specifically, the Group controls an investee if and only if the Group has:

- Power over the investee (i.e. existing rights that give it the current ability to direct the relevant activities of the investee)
- Exposure, or rights, to variable returns from its involvement with the investee, and
- The ability to use its power over the investee to affect its returns

Notes to Consolidated Financial Statements

for the year ended March 31, 2024

Generally, there is a presumption that a majority of voting rights result in control. To support this presumption and when the Group has less than a majority of the voting or similar rights of an investee, the Group considers all relevant facts and circumstances in assessing whether it has power over an investee, including:

- The contractual arrangement with the other vote holders of the investee
- Rightsarisingfromothercontractualarrangements
- The Group's voting rights and potential voting rights
- The size of the group's holding of voting rights relative to the size and dispersion of the holdings of the other voting rights holders

The Group re-assesses whether or not it controls an investee if facts and circumstances indicate that there are changes to one or more of the three elements of control. Consolidation of a subsidiary begins when the Group obtains control over the subsidiary and ceases when the Group loses control of the subsidiary. Assets, liabilities, income and expenses of a subsidiary acquired or disposed of during the year are included in the consolidated financial statements from the date the Group gains control until the date the Group ceases to control the subsidiary.

Consolidated financial statements are prepared using uniform accounting policies for like transactions and other events in similar circumstances. If a member of the group uses accounting policies other than those adopted in the consolidated financial statements for like transactions and events in similar circumstances, appropriate adjustments are made to that group member's financial statements in preparing the consolidated financial statements to ensure conformity with the group's accounting policies.

The financial statements of all entities used for the purpose of consolidation are drawn up to same reporting date as that of the parent, i.e., year ended on 31 March. When the end of the reporting period of the parent is different from that of a subsidiary, the subsidiary prepares, for consolidation purposes, additional financial information as of the same date as the financial statements of the parent to enable the parent to consolidate the financial information of the subsidiary, unless it is impracticable to do so.

Consolidation procedure:

i) Subsidiary:

- (a) Combine like items of assets, liabilities, equity, income, expenses and cash flows of the parent with those of its subsidiaries.
- (b) Offset (eliminate) the carrying amount of the parent's investment in each subsidiary and the parent's portion of equity of each subsidiary. Business combinations policy explains how to account for any related goodwill.
- (c) Eliminate in full intragroup assets and liabilities, equity, income, expenses and cash flows relating to transactions between entities of the group (profits or losses resulting from intragroup transactions that are recognised in assets, such as property, plant and equipment are eliminated in full). Ind-AS 12 Income Taxes applies to temporary differences that arise from the elimination of profits and losses resulting from intragroup transactions.

Profit or loss and each component of other comprehensive income (OCI) are attributed to the equity holders of the parent of the Group and to the non-controlling interests, even if this results in the non-controlling interests having a deficit balance. When necessary, adjustments are made to the financial statements of subsidiaries to bring their accounting policies into line with the Group's accounting policies. All intra-group assets and liabilities, equity, income, expenses and cash flows relating to transactions between members of the Group are eliminated in full on consolidation.

A change in the ownership interest of a subsidiary, without a loss of control, is accounted for as an equity transaction. If the Group loses control over a subsidiary, it:

- Derecognises the assets (including goodwill) and liabilities of the subsidiary
- Derecognises the carrying amount of any non-controlling interests

for the year ended March 31, 2024

- Derecognises the cumulative translation differences recorded in equity
- Recognises the fair value of the consideration received
- Recognises the fair value of any investment retained
- Recognises any surplus or deficit in profit or loss
- Reclassifies the parent's share of components previously recognised in OCI to profit or loss or retained earnings, as appropriate, as would be required if the Group had directly disposed of the related assets or liabilities

2.3 Summary of material accounting policies

a) Business combinations and goodwill

Business combinations are accounted for using the acquisition method, other than common control transactions. The cost of an acquisition is measured as the aggregate of the consideration transferred measured at acquisition date fair value and the amount of any non-controlling interests in the acquiree. For each business combination, the Group elects whether to measure the non-controlling interests in the acquiree at fair value or at the proportionate share of the acquiree's identifiable net assets. Acquisition-related costs are expensed as incurred.

At the acquisition date, the identifiable assets acquired and the liabilities assumed are recognised at their acquisition date fair values. For this purpose, the liabilities assumed include contingent liabilities representing present obligation and they are measured at their acquisition fair values irrespective of the fact that outflow of resources embodying economic benefits is not probable. However, the following assets and liabilities acquired in a business combination are measured at the basis indicated below:

 Deferred tax assets or liabilities, and the assets or liabilities related to employee benefit arrangements are recognised

- and measured in accordance with Ind-AS 12 Income Tax and Ind-AS 19 Employee Benefits respectively.
- Liabilities or equity instruments related to share based payment arrangements of the acquiree or share – based payments arrangements of the Group entered into to replace share-based payment arrangements of the acquiree are measured in accordance with Ind-AS 102 Share-based Payments at the acquisition date.

If the business combination is achieved in stages, any previously held equity interest is re-measured at its acquisition date fair value and any resulting gain or loss is recognised in profit or loss or OCI, as appropriate.

Any contingent consideration to be transferred by the acquirer is recognised at fair value at the acquisition date. Contingent consideration classified as an asset or liability that is a financial instrument and within the scope of Ind-AS 109 Financial Instruments, is measured at fair value with changes in fair value recognised in profit or loss. If the contingent consideration is not within the scope of Ind-AS 109, it is measured in accordance with the appropriate Ind-AS. Contingent consideration that is classified as equity is not re-measured at subsequent reporting dates and subsequent its settlement is accounted for within equity.

Goodwill is initially measured at cost, being the excess of the aggregate of the consideration transferred and the amount recognised for non-controlling interests, and any previous interest held, over the net identifiable assets acquired and liabilities assumed. If the fair value of the net assets acquired is in excess of the aggregate consideration transferred, the Group re-assesses whether it has correctly identified all of the assets acquired and all of the liabilities assumed and reviews the procedures used to measure the amounts to be recognised at the acquisition date. If the reassessment still results in an excess of the fair value of net assets acquired over the

Notes to Consolidated Financial Statements

for the year ended March 31, 2024

aggregate consideration transferred, then the gain is recognised in OCI and accumulated in equity as capital reserve. However, if there is no clear evidence of bargain purchase, the entity recognises the gain directly in equity as capital reserve, without routing the same through OCI.

After initial recognition, goodwill is measured at cost less any accumulated impairment losses. For the purpose of impairment testing, goodwill acquired in a business combination is, from the acquisition date, allocated to each of the Group's cash-generating units that are expected to benefit from the combination, irrespective of whether other assets or liabilities of the acquiree are assigned to those units.

A cash generating unit to which goodwill has been allocated is tested for impairment annually, or more frequently when there is an indication that the unit may be impaired. If the recoverable amount of the cash generating unit is less than its carrying amount, the impairment loss is allocated first to reduce the carrying amount of any goodwill allocated to the unit and then to the other assets of the unit pro rata based on the carrying amount of each asset in the unit. Any impairment loss for goodwill is recognised in profit or loss. An impairment loss recognised for goodwill is not reversed in subsequent periods.

Where goodwill has been allocated to a cashgenerating unit and part of the operation within that unit is disposed of, the goodwill associated with the disposed operation is included in the carrying amount of the operation when determining the gain or loss on disposal. Goodwill disposed in these circumstances is measured based on the relative values of the disposed operation and the portion of the cash-generating unit retained.

If the initial accounting for a business combination is incomplete by the end of the reporting period in which the combination occurs, the Group reports provisional amounts for the items for which the accounting is incomplete. Those provisional amounts are adjusted through goodwill during the measurement period, or

additional assets or liabilities are recognised, to reflect new information obtained about facts and circumstances that existed at the acquisition date that, if known, would have affected the amounts recognized at that date. These adjustments are called as measurement period adjustments. The measurement period does not exceed one year from the acquisition date.

Business combinations - common control transactions

Common control business combination means a business combination involving entities or businesses in which all the combining entities or businesses are ultimately controlled by the same party or parties both before and after the business combination, and that control is not transitory.

Common control business combination are accounted for using the pooling of interests method as follows:

- The assets and liabilities of the combining entities are reflected at their carrying amounts.
- No adjustments are made to reflect fair values, or recognise any new assets or liabilities. Adjustments are only made to harmonise accounting policies.
- The financial information in the financial statements in respect of prior periods is restated as if the business combination had occurred from the beginning of the preceding period in the financial statements, irrespective of the actual date of the combination. However, where the business combination had occurred after that date, the prior period information is restated only from that date.
- The balance of the retained earnings appearing in the financial statements of the transferor is aggregated with the corresponding balance appearing in the

Corporate Overview

for the year ended March 31, 2024

financial statements of the transferee or is adjusted against general reserve.

- The identity of the reserves are preserved and the reserves of the transferor become the reserves of the transferee.
- The difference, if any, between the amounts recorded as share capital issued plus any additional consideration in the form of cash or other assets and the amount of share capital of the transferor is transferred to capital reserve and is presented separately from other capital reserves

Current versus non-current classification

The Group presents assets and liabilities in the balance sheet based on current/ noncurrent classification. An asset is treated as current when it is:

- Expected to be realised or intended to sold or consumed in Company's operating cycle
- Held primarily for the purpose of trading
- Expected to be realised within twelve months after the reporting period, or
- Cash or cash equivalent unless restricted from being exchanged or used to settle a liability for at least twelve months after the reporting period.

All other assets are classified as non-current.

A liability is current when:

- It is expected to be settled in Company's operating cycle
- It is held primarily for the purpose of trading
- It is due to be settled within twelve months after the reporting period, or
- There is no unconditional right to defer the settlement of the liability for at least twelve months after the reporting period

The Group classifies all other liabilities as non-current.

Deferred tax assets and liabilities are classified as non-current assets and liabilities.

The operating cycle is the time between the display of advertisement on websites and delivery of content and their realization in cash and cash equivalents. The Group has identified twelve months as its operating cycle.

Foreign currencies

The Group's consolidated financial statements are presented in INR, which is also the parent Company's functional currency. For each entity the Group determines the functional currency and items included in the financial statements of each entity are measured using that functional currency. The Group uses the direct method of consolidation and on disposal of a foreign operation the gain or loss that is reclassified to profit or loss reflects the amount that arises from using this method.

Transactions and Balances

Transactions in foreign currencies are initially recorded by the Group at their respective functional currency spot rates at the date the transaction first qualifies for recognition. However, for practical reasons, the Group uses monthly average rate if the average approximates the actual rate at the date of the transaction.

Monetary assets and liabilities denominated in foreign currencies are translated at the functional currency spot rates of exchange at the reporting date.

Exchange differences arising on the settlement or translation of monetary items are recognised in profit or loss.

Exchange differences arising on the settlement of monetary items or on restatement of the Group's monetary items at rates different from those at which they were initially recorded during the period, or reported in previous financial

Notes to Consolidated Financial Statements

for the year ended March 31, 2024

statements, are recognized as income or as expenses in the period in which they arise. They are deferred in equity if they relate to qualifying cash flow hedges.

Non-monetary items that are measured in terms of historical cost in a foreign currency are translated using the exchange rates at the dates of the initial transactions. Non-monetary items measured at fair value in a foreign currency are translated using the exchange rates at the date when the fair value is determined. The gain or loss arising on translation of non-monetary items measured at fair value is treated in line with the recognition of the gain or loss on the change in fair value of the item (i.e., translation differences on items whose fair value gain or loss is recognised in OCI or profit or loss, respectively).

d) Fair value measurement

The Group measures financial instruments, such as, derivatives and certain investments at fair value at each reporting/ balance sheet date.

Fair value is the price that would be received to sell an asset or paid to transfer a liability in an orderly transaction between market participants at the measurement date. The fair value measurement is based on the presumption that the transaction to sell the asset or transfer the liability takes place either:

- In the principal market for the asset or liability, or
- In the absence of a principal market, in the most advantageous market for the asset or liability

The principal or the most advantageous market must be accessible by the Group.

The fair value of an asset or a liability is measured using the assumptions that market participants would use when pricing the asset or liability, assuming that market participants act in their economic best interest.

A fair value measurement of a non-financial asset takes into account a market participant's ability to generate economic benefits by using the asset in its highest and best use or by selling it to another market participant that would use the asset in its highest and best use.

The Group uses valuation techniques that are appropriate in the circumstances and for which sufficient data are available to measure fair value, maximising the use of relevant observable inputs and minimising the use of unobservable inputs.

All assets and liabilities for which fair value is measured or disclosed in the financial statements are categorised within the fair value hierarchy, described as follows, based on the lowest level input that is significant to the fair value measurement as a whole:

- Level 1 Quoted (unadjusted) market prices in active markets for identical assets or liabilities
- Level 2 Valuation techniques for which inputs are inputs other than quoted prices included within Level 1 that are observable for the asset or liability, either directly or indirectly
- Level 3 Valuation techniques for which inputs are unobservable inputs for the asset or liability

For assets and liabilities that are recognised in the financial statements on a recurring basis, the Group determines whether transfers have occurred between levels in the hierarchy by reassessing categorisation (based on the lowest level input that is significant to the fair value measurement as a whole) at the end of each reporting period.

For the purpose of fair value disclosures, the Group has determined classes of assets and liabilities on the basis of the nature, characteristics and risks of the asset or liability and the level of the fair value hierarchy as explained above.

for the year ended March 31, 2024

Other fair value related disclosures are given in the relevant notes:

- Disclosures for valuation methods, significant estimates and assumptions (Note 32)
- Quantitative disclosures of fair value measurement hierarchy (Note 32)
- Financial instruments (including those carried at amortised cost) (Note 32)

e) Revenue recognition and other income

Revenue is recognised to the extent that it is probable that the economic benefits will flow to the Group and the revenue can be reliably measured, regardless of when the payment is being made.

Revenue towards satisfaction of a performance obligation is measured at the amount of transaction price (net of variable consideration) allocated to that performance obligation. The transaction price of goods sold and services rendered is net of variable consideration on account of various discounts and schemes offered by the Company as part of the contract. Invoices are usually payable within 30-90 days

The Group applies the practical expedient to not to disclose the amount of the remaining performance obligations for contracts with original expected duration of less than one year.

Revenue excludes taxes collected from customers. The Group has concluded that it is the principal in all of its revenue arrangements since it is the primary obligor in all the revenue arrangements as it has pricing latitude and is also exposed to inventory and credit risks.

Goods and Services Tax (GST) is not received by the Group on its own account. Rather, it is tax collected on behalf of the government. Accordingly, it is excluded from revenue.

Contract asset and unbilled receivables

Contract asset represents the Company's right to consideration in exchange for services that the Company has transferred to a customer when that right is conditioned on something other than the passage of time.

When there is unconditional right to receive cash, and only passage of time is required to do invoicing, the same is presented as unbilled receivable.

A contract liability is recognised if a payment is received or a payment is due (whichever is earlier) from a customer before the Company transfers the related goods or services and the Company is under an obligation to provide only the goods or services under the contract. Contract liabilities are recognised as revenue when the Company performs under the contract (i.e., transfers control of the related goods or services to the customer).

The specific recognition criteria described below must also be met before revenue is recognised:

Revenue from digital services-

Online Advertising

Revenue from digital platforms by display of internet advertisements is typically contracted for a period of one to twelve months. Revenue in this respect is recognized as and when advertisement is published/ displayed. Unearned revenues are reported on the balance sheet as deferred revenue/ contract liability.

Revenue from Syndication

Revenue from Content Selling is recognized basis report shared by customer on usage and monetization of content.

Revenue from subscription

Revenue from subscription is typically contracted for a period ranging between one to twenty four months. Revenue in this respect is recognized over the period of the subscription, in accordance with the established principles of accrual accounting. Unearned revenues are reported on the balance sheet as deferred revenue.

Revenue from multi-media content management services-

Revenue from Content Selling

Notes to Consolidated Financial Statements

for the year ended March 31, 2024

Revenue from Content Selling is recognized as and when the content is published/circulated by the customer.

Interest income

Interest income is recorded using the effective interest rate (EIR). EIR is the rate that exactly discounts the estimated future cash payments or receipts over the expected life of the financial instrument or a shorter period, where appropriate, to the gross carrying amount of the financial asset or to the amortised cost of a financial liability. When calculating the effective interest rate, the Group estimates the expected cash flows by considering all the contractual terms of the financial instrument (for example, prepayment, extension, call and similar options) but does not consider the expected credit losses. Interest income is included in finance income in the statement of profit and loss.

f) Taxes

Current income tax

Tax expense is the aggregate amount included in the determination of profit or loss for the period in respect of current tax and deferred tax.

Current income tax is measured at the amount expected to be paid to the tax authorities in accordance with the Income Tax Act. 1961.

Current income tax assets and liabilities are measured at the amount expected to be recovered from or paid to the taxation authorities. The tax rates and tax laws used to compute the amount are those that are enacted or substantively enacted, at the reporting date.

Current income tax relating to items recognised outside profit or loss is recognised outside profit or loss (either in other comprehensive income or in equity). Current tax items are recognised is correlation to the underlying transaction either in OCI or directly in equity. Management periodically evaluates positions taken in the tax returns with respect to situations in which applicable tax

regulations are subject to interpretation and establishes provisions where appropriate.

Appendix C to Ind AS 12, Income Taxes dealing with accounting for uncertainty over income tax treatments does not have any material impact on financial statements of the Company.

Deferred tax

Deferred tax is provided using the liability method on temporary differences between the tax bases of assets and liabilities and their carrying amounts for financial reporting purposes at the reporting date.

Deferred tax liabilities are recognised for all taxable temporary differences except :

- When the deferred tax liability arises from the initial recognition of goodwill or an asset or liability in a transaction that is not a business combination and, at the time of the transaction, affects neither the accounting profit nor taxable profit or loss
- In respect of taxable temporary differences associated with investments in subsidiaries, when the timing of the reversal of the temporary differences can be controlled and it is probable that the temporary differences will not reverse in the foreseeable future
 - Deferred tax assets are recognised for all deductible temporary differences, the carry forward of unused tax credits and any unused tax losses. Deferred tax assets are recognised to the extent that it is probable that taxable profit will be available against which the deductible temporary differences, and the carry forward of unused tax credits and unused tax losses can be utilised, except:
- When the deferred tax asset relating to the deductible temporary difference arises from the initial recognition of an asset or liability in a transaction that is not a business combination and, at the time of the

for the year ended March 31, 2024

transaction, affects neither the accounting profit nor taxable profit or loss

 In respect of deductible temporary differences associated with investments in subsidiaries, deferred tax assets are recognised only to the extent that it is probable that the temporary differences will reverse in the foreseeable future and taxable profit will be available against which the temporary differences can be utilised

The carrying amount of deferred tax assets is reviewed at each reporting date and reduced to the extent that it is no longer probable that sufficient taxable profit will be available to allow all or part of the deferred tax asset to be utilised. Unrecognised deferred tax assets are re-assessed at each reporting date and are recognised to the extent that it has become probable that future taxable profits will allow the deferred tax asset to be recovered.

Deferred tax assets and liabilities are measured at the tax rates that are expected to apply in the year when the asset is realised or the liability is settled, based on tax rates (and tax laws) that have been enacted or substantively enacted at the reporting date.

Deferred tax relating to items recognised outside profit or loss is recognised outside profit or loss. Deferred tax items are recognised in correlation to the underlying transaction either in OCI or directly in equity.

Deferred tax assets and deferred tax liabilities are offset if and only if it has a legally enforceable right to set off current tax assets and current tax liabilities and the deferred tax assets and deferred tax liabilities relate to income taxes levied by the same taxation authority on either the same taxable entity or different taxable entities which intend either to settle current tax liabilities and assets on a net basis, or to realise the assets and settle the liabilities

simultaneously, in each future period in which significant amounts of deferred tax liabilities or assets are expected to be settled or recovered.

Tax benefits acquired as part of a business combination, but not satisfying the criteria for separate recognition at that date, are recognised subsequently if new information about facts and circumstances change. Acquired deferred tax benefits recognised within the measurement period reduce goodwill related to that acquisition if they result from new information obtained about facts and circumstances existing at the acquisition date. If the carrying amount of goodwill is zero, any remaining deferred tax benefits are recognised in OCI/ capital reserve depending on the principle explained for bargain purchase gains. All other acquired tax benefits realised are recognised in profit or loss.

GST/ value added taxes paid on acquisition of assets or on incurring expenses

Expenses and assets are recognised net of the amount of GST/ value added taxes paid, except:

- When the tax incurred on a purchase of assets or services is not recoverable from the taxation authority, in which case, the tax paid is recognised as part of the cost of acquisition of the asset or as part of the expense item, as applicable
- When receivables and payables are stated with the amount of tax included

The net amount of tax recoverable from, or payable to, the taxation authority is included as part of receivables or payables in the balance sheet.

g) Property, plant and equipment

Construction in progress is stated at cost, net of accumulated impairment losses, if any. Plant and equipment is stated at cost, net of accumulated depreciation and accumulated impairment losses,

Notes to Consolidated Financial Statements

for the year ended March 31, 2024

if any. Such cost includes the cost of replacing part of the plant and equipment and borrowing costs for long-term construction projects if the recognition criteria are met.

Cost comprises the purchase price, borrowing costs if capitalization criteria are met and any directly attributable cost of bringing the asset to its working condition for the intended use. Any trade discounts and rebates are deducted in arriving at the purchase price.

Recognition:

The cost of an item of property, plant and equipment shall be recognised as an asset if, and only if:

- (a) it is probable that future economic benefits associated with the item will flow to the entity; and
- (b) the cost of the item can be measured reliably.

All other expenses on existing assets, including day- to- day repair and maintenance expenditure and cost of replacing parts, are charged to the Statement of Profit and Loss for the period during which such expenses are incurred.

Depreciation methods, estimated useful life and residual value

Depreciation is calculated on a straight-line basis over the estimated useful life of the assets as follows:

Type of asset	Useful life estimated by management (Years	
Plant and Machinery	3-6	
Office Equipment	2-5	

The management has estimated, supported by technical assessment, the useful lives of certain plant and machinery as 4 years and office equipment as 3 years. These useful lives are lower than those indicated in schedule II.

Leasehold improvements are depreciated over the shorter of their useful life or the lease term, unless the entity expects to use the assets beyond the lease term.

The Group, based on technical assessment made by the management depreciates certain assets over estimated useful lives which are different from the useful life prescribed in Schedule II to the Companies Act, 2013. The management believes that these estimated useful lives are realistic and reflect fair approximation of the period over which the assets are likely to be used.

Property, Plant and Equipment which are added/ disposed off during the period, depreciation is provided on pro-rata basis with reference to the month of addition/deletion.

An item of property, plant and equipment and any significant part initially recognised is derecognised upon disposal or when no future economic benefits are expected from its use or disposal. Any gain or loss arising on de-recognition of the asset (calculated as the difference between the net disposal proceeds and the carrying amount of the asset) is included in the income statement when the asset is derecognised.

Subsequent expenditure can be capitalised only if it is probable that future economic benefits associated with the expenditure will flow to the group and cost of the item can be measured reliably.

The residual values, useful life and methods of depreciation of property, plant and equipment are reviewed at each financial year end and adjusted prospectively, if appropriate.

h) Intangible assets

Intangible assets acquired separately are measured on initial recognition at cost. The cost of intangible assets acquired in a business combination is their fair value at the date of acquisition. Following initial recognition, intangible assets are carried at cost less any accumulated amortisation and accumulated impairment losses. Internally generated intangibles, excluding capitalised development costs, are not capitalised and the related

for the year ended March 31, 2024

expenditure is reflected in profit or loss in the period in which the expenditure is incurred.

The useful life of intangible assets is assessed as either finite or indefinite.

Intangible assets with finite life are amortised over the useful economic life and assessed for impairment whenever there is an indication that the intangible asset may be impaired. The amortisation period and the amortisation method for an intangible asset with a finite useful life are reviewed at least at the end of each reporting period. Changes in the expected useful life or the expected pattern of consumption of future economic benefits embodied in the asset are considered to modify the amortisation period or method, as appropriate, and are treated as changes in accounting estimates. The amortisation expense on intangible assets with finite life is recognised in the statement of profit and loss.

Intangible assets with indefinite useful life are not amortised, but are tested for impairment annually, either individually or at the cash-generating unit level. The assessment of indefinite life is reviewed annually to determine whether the indefinite life continues to be supportable. If not, the change in useful life from indefinite to finite is made on a prospective basis.

An intangible asset is derecognised upon disposal (i.e., at the date the recipient obtains control) or when no future economic benefits are expected from its use or disposal. Any gain or loss arising upon derecognition of the asset (calculated as the difference between the net disposal proceeds and the carrying amount of the asset) is included in the statement of profit or loss.

Intangible assets with finite life are amortized on straight line basis using the estimated useful life as follows:

Intangible Assets	Useful life (in years)
Software Licenses	1-6
Goodwill	5
Website Development	6

Subsequent expenditure is capitalised only when it increases the future economic benefits embodied in the specific asset to which it relates. All other expenditure is recognised in profit or loss as incurred.

i) Borrowing costs

Borrowing costs directly attributable to the acquisition, construction or production of an asset that necessarily takes a substantial period of time to get ready for its intended use or sale are capitalised as part of the cost of the asset. All other borrowing costs are expensed in the period in which they occur. Borrowing costs consist of interest and other costs that an entity incurs in connection with the borrowing of funds. Borrowing cost also includes exchange differences to the extent regarded as an adjustment to the borrowing costs.

i) Leases

A contract is, or contains, a lease if the contract conveys the right to control the use of an identified asset for a period of time in exchange for consideration.

Group as a lessee

The Group recognises right-of-use asset representing its right to use the underlying asset for the lease term at the lease commencement date. The cost of the right-of-use asset measured at inception shall comprise of the amount of the initial measurement of the lease liability adjusted for any lease payments made at or before the commencement date less any lease incentives received, plus any initial direct costs incurred and an estimate of costs to be incurred by the lessee in dismantling and removing the underlying asset or restoring the underlying asset or site on which it is located. The rightof-use assets is subsequently measured at cost less any accumulated depreciation, accumulated impairment losses, if any and adjusted for any remeasurement of the lease liability. The rightof-use assets is depreciated using the straightline method from the commencement date over the shorter of lease term or useful life of right-

Notes to Consolidated Financial Statements

for the year ended March 31, 2024

of-use asset. The estimated useful lives of rightof-use assets are determined on the same basis as those of property, plant and equipment. Rightof-use assets are tested for impairment whenever there is any indication that their carrying amounts may not be recoverable. Impairment loss, if any, is recognised in the statement of profit and loss.

The Group measures the lease liability at the present value of the lease payments that are not paid at the commencement date of the lease. The lease payments are discounted using the interest rate implicit in the lease, if that rate can be readily determined. If that rate cannot be readily determined, the Group uses incremental borrowing rate. The lease payments shall include fixed payments, variable lease payments, residual value guarantees, exercise price of a purchase option where the Group is reasonably certain to exercise that option and payments of penalties for terminating the lease, if the lease term reflects the lessee exercising an option to terminate the lease. After the commencement date, the amount of lease liabilities is increased to reflect the accretion of interest and reduced for the lease payments made. The lease liability is subsequently remeasured by increasing the carrying amount to reflect interest on the lease liability, reducing the carrying amount to reflect the lease payments made and remeasuring the carrying amount to reflect any reassessment or lease modifications or to reflect revised in-substance fixed lease payments. The Group recognises the amount of the re-measurement of lease liability due to modification as an adjustment to the rightof-use asset and statement of profit and loss depending upon the nature of modification. Where the carrying amount of the right-of-use asset is reduced to zero and there is a further reduction in the measurement of the lease liability, the Group recognises any remaining amount of the re-measurement in statement of profit and loss.

The Group has elected not to apply the requirements of Ind AS 116 to short-term leases of all assets that have a lease term of 12 months or less and leases for which the underlying asset is of low value. The lease payments associated

with these leases are recognised as an expense on a straight-line basis over the lease term.

As a practical expedient a lessee (the Group) has elected, by class of underlying asset, not to separate lease components from any associated non-lease components. A lessee (the Group) accounts for the lease component and the associated non-lease components as a single lease component.

Group as a lessor

At the inception of the lease the Group classifies each of its leases as either an operating lease or a finance lease. The Group recognises lease payments received under operating leases as income on a straight- line basis over the lease term. In case of a finance lease, finance income is recognised over the lease term based on a pattern reflecting a constant periodic rate of return on the lessor's net investment in the lease.

k) Provisions

Provisions are recognised when the Group has a present obligation (legal or constructive) as a result of a past event, it is probable that an outflow of resources embodying economic benefits will be required to settle the obligation and a reliable estimate can be made of the amount of the obligation. When the Group expects some or all of a provision to be reimbursed, for example, under an insurance contract, the reimbursement is recognised as a separate asset, but only when the reimbursement is virtually certain. The expense relating to a provision is presented in the statement of profit and loss net of any reimbursement.

If the effect of the time value of money is material, provisions are discounted using a current pre-tax rate that reflects, when appropriate, the risks specific to the liability. When discounting is used, the increase in the provision due to the passage of time is recognised as a finance cost.

Employee benefits

Corporate Overview

for the year ended March 31, 2024

Short term employee benefits and defined contribution plans:

All employee benefits payable/available within twelve months of rendering the service are classified as short-term employee benefits. Benefits such as salaries, wages and bonus etc. are recognised in the statement of profit and loss in the period in which the employee renders the related service.

Retirement benefit in the form of provident fund is a defined contribution scheme. The Group has no obligation, other than the contribution payable to the provident fund. The Group recognizes contribution payable to the provident fund scheme as an expense, when an employee renders the related service. If the contribution payable to the scheme for service received before the balance sheet date exceeds the contribution already paid, the deficit payable to the scheme is recognized as a liability after deducting the contribution already paid. If the contribution already paid exceeds the contribution due for services received before the balance sheet date, then excess is recognized as an asset to the extent that the pre-payment will lead to, for example, a reduction in future payment or a cash refund.

Gratuity

Gratuity is a defined benefit scheme. The defined benefit obligation is Computed by actuaries using the projected unit credit method.

Re-measurements, comprising of actuarial gains and losses, the effect of the asset ceiling, excluding amounts included in net interest on the net defined benefit liability and the return on plan assets (excluding amounts included in net interest on the net defined benefit liability), are recognised immediately in the balance sheet with a corresponding debit or credit to retained earnings through OCI in the period in which they occur. Re-measurements are not reclassified to profit or loss in subsequent periods.

Past service costs are recognised in profit or loss on the earlier of:

- The date of the plan amendment or curtailment, and
- The date that the Group recognises related restructuring cost

Net interest is calculated by applying the discount rate to the net defined benefit liability or asset.

The Group recognises the following changes in the net defined benefit obligation as an expense in the Statement of profit and loss:

- Service costs comprising current service costs, past-service costs, gains and losses on curtailments and non-routine settlements: and
- Net interest expense or income

Termination benefits

The Group recognizes termination benefit as a liability and an expense when the Group has a present obligation as a result of past event, it is probable that an outflow of resources embodying economic benefits will be required to settle the obligation and a reliable estimate can be made of the amount of the obligation. If the termination benefits fall due more than 12 months after the balance sheet date, they are measured at present value of future cash flows using the discount rate determined by reference to market yields at the balance sheet date on government bonds.

Compensated Absences

Accumulated leave, which is expected to be utilized within the next 12 months, is treated as short term employee benefit. The Group measures the expected cost of such absences as the additional amount that it expects to pay as a result of the unused entitlement that has accumulated at the reporting date.

The Group treats leaves expected to be carried forward for measurement purposes. Such

Notes to Consolidated Financial Statements

for the year ended March 31, 2024

compensated absences are provided for based on the actuarial valuation using the projected unit credit method at the year-end. Actuarial gains/ losses are immediately taken to the statement of profit and loss and are not deferred. The Group presents the entire leave as a current liability in the balance sheet, since it does not have an unconditional right to defer its settlement for 12 months after the reporting date. Where Group has the unconditional legal and contractual right to defer the settlement for a period beyond 12 months, the same is presented as non-current liability.

m) Impairment of non-financial assets

The Group assesses, at each reporting date, whether there is an indication that an asset may be impaired. If any indication exists, or when annual impairment testing for an asset is required, the Company estimates the asset's recoverable amount. An asset's recoverable amount is the higher of an asset's or cashgenerating unit's (CGU) fair value less costs of disposal and its value in use. Recoverable amount is determined for an individual asset, unless the asset does not generate cash inflows that are largely independent of those from other assets or groups of assets. When the carrying amount of an asset or CGU exceeds its recoverable amount, the asset is considered impaired and is written down to its recoverable amount.

In assessing value in use, the estimated future cash flows are discounted to their present value using a pre-tax discount rate that reflects current market assessments of the time value of money and the risks specific to the asset. In determining fair value less costs of disposal, recent market transactions are taken into account. If no such transactions can be identified, an appropriate valuation model is used. These calculations are corroborated by valuation multiples, quoted share prices for publicly traded Company's or other available fair value indicators.

The Company bases its impairment calculation on detailed budgets and forecast calculations, which are prepared separately for each of the Company's

CGUs to which the individual assets are allocated. These budgets and forecast calculations generally cover a period of five years. For longer periods, a long-term growth rate is calculated and applied to project future cash flows after the fifth year. To estimate cash flow projections beyond periods covered by the most recent budgets/forecasts, the Company extrapolates cash flow projections in the budget using a steady or declining growth rate for subsequent years, unless an increasing rate can be justified. In any case, this growth rate does not exceed the long-term average growth rate for the products, industries, or country or countries in which the entity operates, or for the market in which the asset is used.

An assessment is made at each reporting date to determine whether there is an indication that previously recognised impairment losses no longer exist or have decreased. If such indication exists, the Company estimates the asset's or CGU's recoverable amount. A previously recognised impairment loss is reversed only if there has been a change in the assumptions used to determine the asset's recoverable amount since the last impairment loss was recognised. The reversal is limited so that the carrying amount of the asset does not exceed its recoverable amount. nor exceed the carrying amount that would have been determined, net of depreciation, had no impairment loss been recognised for the asset in prior years. Such reversal is recognised in the statement of profit or loss unless the asset is carried at a revalued amount, in which case, the reversal is treated as a revaluation increase.

n) Financial instruments

A financial instrument is any contract that gives rise to a financial asset of one entity and a financial liability or equity instrument of another entity.

Financial assets

Initial recognition and measurement

All financial assets (other than trade receivable which is recognised at transaction price as per Ind AS 115) are recognised initially at fair value plus,

for the year ended March 31, 2024

in the case of financial assets not recorded at fair value through profit or loss, transaction costs that are attributable to the acquisition of the financial asset. A trade receivable without a significant financing component is initially measured at the transaction price.

Subsequent measurement

For purposes of subsequent measurement, financial assets are classified in following categories:

- Financial instruments (as per Ind AS 32,107 and 109) at amortised cost
- Financial instruments (as per Ind AS 32,107 and 109), derivatives and equity instruments at fair value through profit or loss (FVTPL)
- Equity instruments measured at fair value through other comprehensive income (FVTOCI)

Financial instruments (as per Ind AS 32,107 and 109) at amortised cost

A 'debt instrument' is measured at the amortised cost if both the following conditions are met:

- The asset is held within a business model whose objective is to hold assets for collecting contractual cash flows, and
- b) Contractual terms of the asset give rise on specified dates to cash flows that are solely payments of principal and interest (SPPI) on the principal amount outstanding

After initial measurement, such financial assets are subsequently measured at amortised cost using the effective interest rate (EIR) method. Amortised cost is calculated by taking into account any discount or premium on acquisition and fees or costs that are an integral part of the EIR. The EIR amortisation is included in finance income in the profit or loss. The losses arising from impairment are recognised in the profit or loss. This category generally applies to trade and other receivables. For more information on receivables, refer to Note 7.

Financial instruments (as per Ind AS 32,107 and 109) at FVTPL

FVTPL is a residual category for financial instruments (as per Ind AS 32,107 and 109). Any debt instrument, which does not meet the criteria for categorization as at amortized cost or as FVTOCI. is classified as at FVTPL.

In addition, the Group may elect to designate a debt instrument which otherwise meets amortized cost or FVTOCI criteria, as at FVTPL. However, such election is allowed only if doing so reduces or eliminates a measurement or recognition inconsistency (referred to as 'accounting mismatch').

The net changes in fair value are recognised in the statement of profit and loss. Mutual Funds Financial instruments (as per Ind AS 32,107 and 109) included within the FVTPL category are measured at fair value with all changes recognized in the Statement of Profit and Loss as "Finance income from financial instruments (as per Ind AS 32,107 and 109) at FVTPL" under the head "Other Income".

Equity investments

All equity investments in scope of Ind-AS 109 are measured at fair value. Equity instruments which are held for trading and contingent consideration recognised by an acquirer in a business combination to which Ind-AS 103 applies are Ind-AS classified as at FVTPL. For all other equity instruments, the Group may make an irrevocable election to present in other comprehensive income subsequent changes in the fair value. The Group makes such election on an instrument-by-instrument basis. The classification is made on Initial recognition and is irrevocable.

If the group decides to classify an equity instrument as at FVTOCI, then all fair value changes on the instrument, excluding dividends, are recognized in the OCI. There is no recycling of the amounts from OCI to P&L, even on sale of investment. However, the Group may transfer the cumulative gain or loss within equity.

Notes to Consolidated Financial Statements

for the year ended March 31, 2024

Equity instruments included within the FVTPL category are measured at fair value with all changes recognized in the statement of profit and loss.

De-recognition

A financial asset (or, where applicable, a part of a financial asset or part of a Group of similar financial assets) is primarily derecognised (i.e. removed from the Group's balance sheet) when:

- The rights to receive cash flows from the asset have expired, or
- The Group has transferred its rights to receive cash flows from the asset or has assumed an obligation to pay the received cash flows in full without material delay to a third party under a 'pass-through' arrangement; and either (a) the Group has transferred substantially all the risks and rewards of the asset, or (b) the Group has neither transferred nor retained substantially all the risks and rewards of the asset, but has transferred control of the asset

When the Group has transferred its rights to receive cash flows from an asset or has entered into a pass-through arrangement, it evaluates if and to what extent it has retained the risks and rewards of ownership. When it has neither transferred nor retained substantially all of the risks and rewards of the asset, nor transferred control of the asset, the Group continues to recognise the transferred asset to the extent of the Group continuing involvement. In that case, the Group also recognises an associated liability. The transferred asset and the associated liability are measured on a basis that reflects the rights and obligations that the Group has retained.

Continuing involvement that takes the form of a guarantee over the transferred asset is measured at the lower of the original carrying amount of the asset and the maximum amount of consideration that the Group could be required to repay.

Impairment of financial assets

In accordance with Ind-AS 109, the Group applies expected credit loss (ECL) model for measurement and recognition of impairment loss on the following financial assets and credit risk exposure:

- a) Financial assets are measured at amortised cost e.g., loans, debt securities, deposits, trade receivables and bank balance
- b) Trade receivables or any contractual right to receive cash or another financial asset that result from transactions that are within the scope of Ind AS 115 (referred to as 'contractual revenue receivables' in these financial statements)

The Group follows 'simplified approach' for recognition of impairment loss allowance on:

Trade receivables or contract revenue receivables; and

The application of simplified approach does not require the Group to track changes in credit risk. Rather, it recognises impairment loss allowance based on lifetime ECLs at each reporting date, right from its initial recognition.

For recognition of impairment loss on other financial assets and risk exposure, the Group determines that whether there has been a significant increase in the credit risk since initial recognition. If credit risk has not increased significantly, 12-month ECL is used to provide for impairment loss.

However, if credit risk has increased significantly, lifetime ECL is used. If, in a subsequent period, credit quality of the instrument improves such that there is no longer a significant increase in credit risk since initial recognition, then the entity reverts to recognising impairment loss allowance based on 12-month ECL.

Lifetime ECL are the expected credit losses resulting from all possible default events over

for the year ended March 31, 2024

the expected life of a financial instrument. The 12-month ECL is a portion of the lifetime ECL which results from default events that are possible within 12 months after the reporting date.

As a practical expedient, the Group uses a provision matrix to determine impairment loss allowance on portfolio of its trade receivables. The provision matrix is based on its historically observed default rates over the expected life of the trade receivables and is adjusted for forward-looking estimates. At every reporting date, the historical observed default rates are updated and changes in the forward-looking estimates are analysed.

ECL impairment loss allowance (or reversal) recognized during the period is recognized as income/ expense in the Statement of Profit and Loss. This amount is reflected under the head other expenses in the Statement of Profit and Loss. The balance sheet presentation for various financial instruments is described below:

Financial assets measured as at amortized cost, contractual revenue receivables and lease receivables: ECL is presented as an allowance, i.e., as an integral part of the measurement of those assets in the balance sheet. The allowance reduces the net carrying amount. Until the asset meets write-off criteria, the Group does not reduce impairment allowance from the gross carrying amount. For assessing increase in credit risk and impairment loss, the Group combines financial instruments on the basis of shared credit risk characteristics with the objective of facilitating an analysis that is designed to enable significant increases in credit risk to be identified on a timely basis.

Financial liabilities

Initial recognition and measurement

Financial liabilities are classified, at initial recognition, as financial liabilities at fair value through profit or loss, loans and borrowings, payables, as appropriate.

All financial liabilities are recognised initially at fair value and, in the case of loans and borrowings and payables, net of directly attributable transaction costs.

The Group's financial liabilities include trade and other payables, loans and borrowings.

Subsequent measurement

Loans and borrowings

After initial recognition, interest-bearing loans and borrowings are subsequently measured at amortized cost using the EIR method. Gains and losses are recognised in profit and loss when the liabilities are derecognised as well as through the EIR amortisation process.

Amortized cost is calculated by taking into account any discount or premium on acquisition and fees or costs that are an integral part of the EIR. The EIR amortization is included as finance costs in the Statement of Profit and Loss. This category generally applies to borrowings.

De-recognition

A financial liability is derecognised when the obligation under the liability is discharged or cancelled or expires. When an existing financial liability is replaced by another from the same lender on substantially different terms, or the terms of an existing liability are substantially modified, such an exchange or modification is treated as the de-recognition of the original liability and the recognition of a new liability. The difference in the respective carrying amounts is recognised in the Statement of Profit and Loss.

Offsetting of financial instruments

Notes to Consolidated Financial Statements

for the year ended March 31, 2024

Financial assets and financial liabilities are offset and the net amount is reported in the balance sheet if there is a currently enforceable legal right to offset the recognised amounts and there is an intention to settle on a net basis, to realise the assets and settle the liabilities simultaneously

o) Cash and cash equivalents

Cash and cash equivalent in the balance sheet comprise cash at banks and on hand and short-term deposits with an original maturity of three months or less, which are subject to an insignificant risk of changes in value.

For the purpose of the statement of cash flows, cash and cash equivalents consist of cash and short-term deposits, as defined above, net of outstanding bank overdrafts as they are considered an integral part of the Company's cash management. Cash flows from operating activities are being prepared as per the Indirect method mentioned in Ind AS 7.

p) Contingent Liabilities

A contingent liability is a possible obligation that arises from past events whose existence will be confirmed by the occurrence or non-occurrence of one or more uncertain future events beyond the control of the Group or a present obligation that is not recognized because it is not probable that an outflow of resources will be required to settle the obligation. A contingent liability also arises in extremely rare cases where there is a liability that cannot be recognized because it cannot be measured reliably. The Group does not recognize a contingent liability but discloses its existence in the financial statements. Contingent assets are only disclosed when it is probable that the economic benefits will flow to the entity.

g) Measurement of EBITDA

The Group has elected to present earnings before interest expense, tax, depreciation and amortization (EBITDA) as a separate line item on the face of the statement of profit and loss. The Group measures EBITDA on the face of profit/ (loss) from continuing operations. In

the measurement, the Group does not include depreciation and amortization expense, finance costs and tax expense.

r) Earnings per Share

Basic earnings per share

Basic earnings per share are calculated by dividing:

- the profit attributable to owners of the Group
- by the weighted average number of equity shares outstanding during the financial year, adjusted for bonus elements in equity shares issued during the year and excluding treasury shares.

Diluted earnings per share

Diluted earnings per share adjust the figures used in the determination of basic earnings per share to take into account:

- the after income tax effect of interest and other financing costs associated with dilutive potential equity shares, and
- the weighted average number of additional equity shares that would have been outstanding assuming the conversion of all dilutive potential equity shares.

2.3. Significant accounting judgements, estimates and assumptions

The preparation of the Group's financial statements requires management to make judgements, estimates and assumptions that affect the reported amounts of revenues, expenses, assets and liabilities, and the accompanying disclosures, and the disclosure of contingent liabilities. Uncertainty about these assumptions and estimates could result in outcomes that require a material adjustment to the carrying amount of assets or liabilities affected in future periods.

The areas involving critical estimates are as below:

Property, Plant and Equipment

The Group, based on technical assessment management estimate, depreciates certain assets over estimated useful lives which are different from the

Corporate Overview

for the year ended March 31, 2024

useful life prescribed in Schedule II to the Companies Act, 2013. The management has estimated, supported by technical assessment, the useful lives of certain plant and machinery as 4 years and office equipment as 3 years. These useful lives are lower than those indicated in schedule II. The management believes that these estimated useful lives are realistic and reflect fair approximation of the period over which the assets are likely to be used.

Defined benefit plans

The cost of the defined benefit gratuity plan and the present value of the gratuity obligation are determined using actuarial valuations. An actuarial valuation involves making various assumptions that may differ from actual developments in the future. These include the determination of the discount rate, future salary increases and mortality rates. Due to the complexities involved in the valuation and its long-term nature, a defined benefit obligation is highly sensitive to changes in these assumptions. All assumptions are reviewed at each reporting date.

The parameter most subject to change is the discount rate. In determining the appropriate discount rate for plans operated in India, the management considers the interest rates of government bonds in currencies consistent with the currencies of the post-employment benefit obliqation.

The mortality rate is based on publicly available mortality tables for the specific countries. Those mortality tables tend to change only at interval in response to demographic changes. Future salary increases and gratuity increases are based on expected future inflation rates for the respective countries.

Further details about gratuity obligations are given in Note 27.

The areas involving critical judgement are as below:

Impairment of financial assets

The impairment provisions for financial assets are based on assumptions about risk of default and expected loss rates. The Group uses judgement in making these assumptions and selecting the inputs to the impairment calculation, based on Group's past

history, existing market conditions as well as forward looking estimates at the end of each reporting period.

Taxes

Uncertainties exist with respect to the interpretation of complex tax regulations, changes in tax laws, and the amount and timing of future taxable income. Given the wide range of business relationships and the long-term nature and complexity of existing contractual agreements, differences arising between the actual results and the assumptions made, or future changes to such assumptions, could necessitate future adjustments to tax income and expense already recorded. The Group establishes provisions, based on reasonable estimates. The amount of such provisions is based on various factors, such as experience of previous tax assessments and differing interpretations of tax regulations by the taxable entity and the responsible tax authority. Such differences of interpretation may arise on a wide variety of issues depending on the conditions prevailing in the respective domicile of the Companies.

Deferred tax assets are recognised for unused tax losses to the extent that it is probable that taxable profit will be available against which the losses can be utilised. Significant management judgement is required to determine the amount of deferred tax assets that can be recognised, based upon the likely timing and the level of future taxable profits together with future tax planning strategies.

Further details on taxes are disclosed in Note 18.

Volume discounts and pricing incentives

The Group accounts for volume discounts and pricing incentives to customers as a reduction of revenue based on the rateable allocation of the discounts/ incentives amount to each of the underlying revenue transaction that results in progress by the customer towards earning the discount/ incentive. Also, when the level of discount varies with increases in levels of revenue transactions, the Group recognizes the liability based on its estimate of the customer's future purchases. If it is probable that the criteria for the discount will not be met, or if the amount thereof cannot be estimated reliably, then discount is not recognized until the payment is probable and the amount can be estimated

for the year ended March 31, 2024

reliably. The Group recognizes changes in the estimated amount of obligations for discounts in the period in which the change occurs

Fair value measurement of financial instruments

When the fair values of financial assets and financial liabilities recorded in the balance sheet cannot be measured based on quoted prices in active markets, their fair value is measured using valuation techniques including the DCF model. The inputs to these models are taken from observable markets where possible, but where this is not feasible, a degree of judgement is required in establishing fair values. Judgements include considerations of inputs such as liquidity risk, credit risk and volatility. Changes in assumptions about these factors could affect the reported fair value of financial instruments.

Impairment of non-financial assets

The Group assesses at each reporting date whether there is an indication that an asset may be impaired. If any indication exists, or when annual impairment testing for an asset is required, the Group estimates the asset's recoverable amount. An asset's recoverable amount is the higher of an asset's or CGU's fair value less costs of disposal and its value in use. It is determined for an individual asset, unless the asset does not generate cash inflows that are largely independent of those from other assets or group of assets. Where the carrying amount of an asset or CGU exceeds its recoverable amount, the asset is considered impaired and is written down to its recoverable amount. In assessing value in use, the estimated future cash flows are discounted to their present value using a pre-tax discount rate

that reflects current market assessments of the time value of money and the risks specific to the asset. In determining fair value less costs of disposal, recent markets transactions are taken into account. If no such transactions can be identified, an appropriate valuation model is used. These calculations are corroborated by valuation multiples, quoted share prices for publicly traded subsidiaries or other available fair value indicators.

Determining the lease term of contracts with renewal and termination options – as lessee

The Company determines the lease term as the noncancellable term of the lease, together with any periods covered by an option to extend the lease if it is reasonably certain to be exercised, or any periods covered by an option to terminate the lease, if it is reasonably certain not to be exercised.

The Company applies judgement in evaluating whether it is reasonably certain whether or not to exercise the option to renew or terminate the lease. That is, it considers all relevant factors that create an economic incentive for it to exercise either the renewal or termination. After the commencement date, the Company reassesses the lease term if there is a significant event or change in circumstances that is within its control and affects its ability to exercise or not to exercise the option to renew or to terminate.

The periods covered by termination options are included as part of the lease term only when they are reasonably certain not to be exercised.

For further details about leases, refer to accounting policy on leases and Note 26A.

for the year ended March 31, 2024

Note 3: Property, plant and equipment

(₹ in Lakh)

Particulars	Office equipment	Plant and machinery	Total	Capital work in progress (Leasehold Improvements)
Cost				
As at 1 April, 2022	57	953	1,010	-
Add: Additions during the year	4	170	174	-
Less : Disposals/ adjustments	-	94	94	-
As at March 31, 2023	61	1,029	1,090	-
Add: Additions during the year*	-	11	11	1,018
Less : Disposals/ adjustments	-	94	94	=
As at March 31, 2024	61	946	1,007	1,018
Accumulated depreciation/ Impairment				
As at 1 April, 2022	15	689	704	-
Add: Charge for the year	5	163	168	=
Less : Disposals/ adjustments*	-	94	94	-
As at March 31, 2023	20	758	778	-
Add: Charge for the year	5	142	147	
Less : Disposals/ adjustments*	-	93	93	
As at March 31, 2024	25	807	832	-
Net Block				
As at March 31, 2024	36	139	175	1,018
As at March 31, 2023	41	271	312	-

^{*} INR less than 50,000/- has been rounded off to Nil.

Note 4: Intangible assets and intangible assets under development

	Intangible	Intangible Assets		Intangible
Particulars	Website Development	Software Licenses	Total of Intangible Assets	Assets under development
Gross carrying amount				
As at 1 April, 2022	100	154	254	47
Additions during the year	-	2	2	151
As at March 31, 2023	100	156	256	198
Additions during the year	-	282	282	
Less : Disposals/ adjustments	-	_	-	(198)
As at March 31, 2024	100	438	538	-
Accumulated amortisation				
As at 1 April, 2022	74	115	189	_
Charge for the year	15	16	31	
As at March 31, 2023	89	131	220	
Charge for the year	1	44	45	
As at March 31, 2024	90	175	265	_
Net carrying amount				
As at March 31, 2024	10	263	273	-
As at March 31, 2023	11	25	36	198

Notes to Consolidated Financial Statements

for the year ended March 31, 2024

Note 5: Non-current tax assets (net)

(₹ in Lakh)

Particulars	March 31, 2024	March 31, 2023
Other income tax assets (net)	1,842	1,183
Total Income tax assets	1,842	1,183
Current	-	
Non-Current	1,842	1,183

Financial Assets

Note 6A: Investments

(₹ in Lakh)

Particulars	March 31, 2024	March 31, 2023
Non Current		
Investments at Fair Value through profit and loss		
Unquoted		
Investment in equity instruments	10	10
Investments at Fair Value through OCI		
Investment in Quoted equity instruments:		
Reliance Industries Limited	4	3
125 (Previous Year: 125) equity shares of INR 10 each fully paid up		
Tata Consultancy Services Limited	3	2
80 (Previous Year: 80) equity shares of INR 1 each fully paid up		
Current		
Investments at Fair Value through profit and loss		
Quoted		
Investment in Mutual Funds	1,009	1,501
Total investments	1,026	1,516
Current	1,009	1,501
Non - Current	17	15
Aggregate book value of quoted investments	1,016	1,506
Aggregate market value of quoted investments	1,016	1,506
Aggregate book value of unquoted investments	10	10

Note 6B: Loans (at amortised cost)

Particulars	March 31, 2024	March 31, 2023
Inter- corporate deposits given (refer note 29 and 39)	224	204
Total	224	204
Current	-	-
Non - Current	224	204

for the year ended March 31, 2024

(₹ in Lakh)

Particulars	March 31, 2024	March 31, 2023
Secured, considered good	-	-
Unsecured, considered good	224	204
Loans Receivables which have significant increase in credit risk	-	-
Loans Receivables – credit impaired	-	-
Total	224	204
Allowances for bad and doubtful loans	-	-
Net	224	204

The group has no loans and advances which are either repayable on demand or are without specifying any terms or period of repayment.

Note 6C: Other non-current assets (at amortised cost)

(₹ in Lakh)

Particulars	March 31, 2024	March 31, 2023
Capital advances	1	-
Total	1	

Note 7: Trade Receivables

(₹ in Lakh)

Particulars	March 31, 2024	March 31, 2023
Trade receivables	6,064	4,447
Receivables from related parties (refer note 29)	4	779
Unbilled receivable (refer note 29)	1,523	1,418
Loss allowance for bad & doubtful receivables	(389)	(326)
Total	7,202	6,318
Current	7,202	6,318
Non - Current	-	-

Particulars	March 31, 2024	March 31, 2023
Considered good – Secured	-	-
Considered good – Unsecured	7,591	6,644
Trade Receivables which have significant increase in credit risk	-	-
Trade Receivables – credit impaired	-	-
Total	7,591	6,644
Loss allowance for bad & doubtful receivables	(389)	(326)
Net Trade receivables	7,202	6,318

for the year ended March 31, 2024

Trade Receivables ageing schedule

As at March 31, 2024

							•	
			ŏ	utstanding fo	r following	periods fror	Outstanding for following periods from the due date	-
Particulars	Unbilled	Not Due	Less than 6 months	6 months -1 year	1-2 years	1-2 years 2-3 years	More than 3 years	Total
(i) Undisputed Trade receivables – considered good	1,523	3,704	2,028	103	123	41	24	7,547
(ii) Undisputed Trade Receivables – which have significant increase	1	1	Ĩ	I	I	1	ı	I
in credit risk								
(iii) Undisputed Trade Receivables – credit impaired	1	1	1	1	1	1	1	1
(iv) Disputed Trade Receivables-considered good	1	1	Î	1	1	7	41	45
(v) Disputed Trade Receivables – which have significant increase in	1	1	Ì	ı	ı	1	1	I
credit risk								
(vi) Disputed Trade Receivables – credit impaired	1	1	Ī	1	1	1	1	1
Total	1,523	3,704	2,028	103	123	45	99	7,592
Less: Loss allowance for bad & doubtful receivables	1	1	76	85	118	45	99	389
Net Trade receivables	1,523	3,704	1,952	18	വ	1	1	7,202

As at March 31, 2023

(₹ in Lakh)

			3	tstanding fo	r following	periods from	Outstanding for following periods from the due date	
Particulars	Unbilled	Not Due	Less than 6 months 6 months -1 year	6 months -1 year	1-2 years	2-3 years	More than 3 years	Total
(i) Undisputed Trade receivables – considered good	1,418	2,687	2,117	124	164	25	15	6,550
(ii) Undisputed Trade Receivables – which have significant increase	1	1	1	1			1	1
in credit risk								
(iii) Undisputed Trade Receivables – credit impaired			1	1	1	1	1	1
(iv) Disputed Trade Receivables-considered good			1	_	7	24	92	76
(v) Disputed Trade Receivables – which have significant increase in	1	1	1	1	1	1	1	1
credit risk								
(vi) Disputed Trade Receivables – credit impaired			1	1	1	ı	1	1
Total	1,418	2,687	2,117	125	168	67	80	6,644
Less: Loss allowance for bad & doubtful receivables			80	59	58	67	80	326
Net Trade receivables	1,418	2,687	2,036	99	110	•	•	6,318

No trade or other receivable are due from directors or other officers of the company or any of them either severally or jointly with any other person or debts due by firms or private companies respectively in which any director is a partner or a director or a member. For details of amount due from Related Parties refer note 29.

Corporate Overview

for the year ended March 31, 2024

Note 8A: Cash and Cash Equivalents

(₹ in Lakh)

Particulars	March 31, 2024	March 31, 2023
Balance with banks :		
- On current accounts	550	114
- Deposits with original maturity of less than three months	5	217
Total	555	331

Short-term deposits are made for varying periods of between one day and three months, depending on the immediate cash requirements of the Group and earn interest at the respective short-term deposit rates.

Note 8B: Other bank balances

(₹ in Lakh)

Particulars	March 31, 2024	March 31, 2023
- Unclaimed dividend account*	-	-
Total	-	

^{*}INR 10,462/- balance in unclaimed dividend account for the year ended March 31, 2024 has been rounded off to Nil.

Note 9A: Other financial assets

(₹ in Lakh)

Particulars	Non- C	urrent	Cur	rent
Particulars	March 31, 2024	March 31, 2023	March 31, 2024	March 31, 2023
Other Financial Assets at Amortised Cost				
Bank deposits with original maturity more than 12	-	-	1,398	1,523
months but remaining maturity less than 12 months				
Security deposits [includes given to related parties -	85	1,124	1,654	1
undiscounted value of INR 1,931 Lakhs (Previous Year				
March 31, 2023: INR 1,687 Lakhs)] (refer note 29)				
Employee receivables	-	-	-	26
Allowances for employees receivables	-	-	-	(21)
Total	85	1,124	3,052	1,529

Break up of financial assets carried at amortised cost

Particulars	March 31, 2024	March 31, 2023
Trade receivables (Note 7)	7,202	6,318
Cash and cash equivalents (Note 8A)	555	331
Other bank balances (Note 8B)	-	-
Other financial assets (Note 9A)	3,137	2,653
Loans (Note 6B)	224	204
Total	11,118	9,506

Notes to Consolidated Financial Statements

for the year ended March 31, 2024

Break up of financial assets at fair value through profit and loss

(₹ in Lakh)

Particulars	March 31, 2024	March 31, 2023
Investments (Note 6A)	1,019	1,511
Total	1,019	1,511

Break up of financial assets at fair value through other comprehensive income

(₹ in Lakh)

Particulars	March 31, 2024	March 31, 2023
Investments (Note 6A)	7	5
Total	7	5

Note 9B: Contract assets

(₹ in Lakh)

Particulars	March 31, 2024	March 31, 2023
Income accrued but not due	47	266
Total	47	266
Current	47	266
Non - Current	-	

Amount billed during FY 2023-2024 from contract assets at the beginning of the year is INR 266 lakhs. Balance of INR 47 Lakhs as at March 31, 2024 pertains to current year transactions.

Note 10: Other current assets

(₹ in Lakh)

Particulars	March 31, 2024	March 31, 2023
Prepaid expenses [(after offsetting lease liability of INR 434 Lakhs (Previous	418	276
Year March 31, 2023: INR 587 Lakhs)] (refer note 29)		
Advances Given	256	69
Goods and service tax (GST) credit receivable	146	229
Total	820	574

Note 11: Share Capital

Authorised Share Capital

(₹ in Lakh)

Particulars	Number of shares	Amount
As at April 1, 2022	6,00,00,000	1,200
Changes during the year	-	-
As at March 31, 2023	6,00,00,000	1,200
Changes during the year		
As at March 31, 2024	6,00,00,000	1,200

Terms/ rights attached to equity shares

The Company has only one class of equity shares having par value of INR 2 per share. Each holder of equity shares is entitled to one vote per share. The Company declares and pays dividends in Indian rupees. The dividend proposed by the Board of Directors is subject to the approval of the shareholders in the ensuing Annual General Meeting.

Corporate Overview

for the year ended March 31, 2024

In the event of liquidation of the Company, the holders of equity shares will be entitled to receive remaining assets of the Company, after distribution of all preferential amounts. The distribution will be in proportion to the number of equity shares held by the shareholders.

Issued and subscribed capital

Equity shares of INR 2 each issued, subscribed and fully paid

(₹ in Lakh)

Particulars	Number of shares	Amount
As at April 1, 2022	5,81,87,078	1,164
Changes during the year		-
As at March 31, 2023	5,81,87,078	1,164
Changes during the year		
As at March 31, 2024	5,81,87,078	1,164

Reconciliation of the equity shares outstanding at the beginning and at the end of the year

(₹ in Lakh)

	As at Marc	h 31, 2024	As at March 31, 2023	
Particulars	Number of shares	Amount	Number of shares	Amount
Shares outstanding at the beginning of the year	5,81,87,078	1,164	5,81,87,078	1,164
Shares Issued during the year	-	-	=	=
Shares outstanding at the end of the year	5,81,87,078	1,164	5,81,87,078	1,164

Shares held by holding/ultimate holding company and/or their subsidiaries/associates

Out of equity shares issued by the Company, shares held by its holding company is as below:

(₹ in Lakh)

Particulars	As at March 31, 2024	As at March 31, 2023
The Hindustan Times Limited, the holding company		
38,876,364 (March 31, 2023- 37,764,521) equity shares of INR 2 each fully paid	778	755

Shareholding of Promoters as below

As at 31 March 2024

Promoter name	No. of shares at the beginning of the year		No. of shares at the end of the year	%of total shares	% Change during the year
The Hindustan Times Limited, the holding company*	3,77,64,521	11,11,843	3,88,76,364	66.8%	2.94%
Total	3,77,64,521	11,11,843	3,88,76,364	66.8%	2.94%

As at 31 March 2023

Promoter name	No. of shares at the beginning of the year	Change during the year	No. of shares at the end of the year	%of total shares	% Change during the year
The Hindustan Times Limited, the holding company*	3,77,64,521	-	3,77,64,521	64.9%	0.00%
Total	3,77,64,521	-	3,77,64,521	64.9%	0.00%

for the year ended March 31, 2024

Details of shareholders holding more than 5% shares in the Company

(₹ in Lakh)

	March 3	1, 2024	March 31, 2023	
Particulars	Number of shares	% holding		% holding
Equity shares of INR 2 each fully paid				
The Hindustan Times Limited, the holding company*	3,88,76,364	66.8%	3,77,64,521	64.9%

^{*}As per records of the Company, including its register of shareholders/members and other declaration received from the shareholders regarding beneficial interest, the above shareholding represents both legal and beneficial ownerships of shares.

Note 12: Other equity

(₹ in Lakh)

Particulars	March 31, 2024	March 31, 2023
Retained earnings	(7,993)	(8,699)
Capital reserve	6,942	6,942
FVTOCI reserve	2	-
Total	(1,049)	(1,757)

Retained Earnings

(₹ in Lakh)

Particulars	Amount
As at April 1, 2022	(7,548)
Net profit for the year	(1,285)
Items of other comprehensive income recognised directly in retained earnings	
- Remeasurements of defined benefits obligation, net of tax	134
As at March 31, 2023	(8,699)
Net profit for the year	574
Items of other comprehensive income recognised directly in retained earnings	
- Remeasurements of defined benefits obligation, net of tax	132
As at March 31, 2024	(7,993)

Capital reserve*

(₹ in Lakh)

Particulars	Amount
As at April 1, 2022	6,942
Changes during the year	-
As at March 31, 2023	6,942
Changes during the year	-
As at March 31, 2024	6,942

 $^{^{}st}$ In relation to past business acquisition of entertainment & digital business from HT Media Limited.

FVTOCI reserve*

	, ==,
Particulars	Amount
As at April 1, 2022	1
Changes during the year	(1)
As at March 31, 2023	-
Changes during the year	2
As at March 31, 2024	2

 $[\]ensuremath{^{*}}$ In relation to investments classified at Fair Value through OCI

for the year ended March 31, 2024

Note 13A: Borrowings (at amotisation cost)

(₹ in Lakh)

Particulars	March 31, 2024	March 31, 2023
Unsecured		
Non-Current		
Inter corporate deposits (note below) (refer note 29 and 39)	8,850	7,771
Total	8,850	7,771
Aggregate Secured Loans	-	-
Aggregate Unsecured Loans	8,850	7,771
Current	-	-
Non- current	8,850	7,771

Intercompany loan from HT Media Limited along with outstanding interest was due for repayment in December 2022 (First Tranche) and in March 2023 (Second Tranche). The same has got extended for period of 5 years and are due for repayment after 5 years from the original due date along with rate of interest of Overnight MIBOR + 655 bps compounded on monthly basis.

Debt reconciliation:

(₹ in Lakh)

Particulars	Current Borrowings	Non-current Borrowings	Total
As at 1 April, 2022	6,817	-	6,817
Re-classification of borrowing	(5,572)	5,572	-
Less : Repayments	(1,245)	(1,577)	(2,822)
Add : Existing Borrowings got extended	-	3,482	3,482
Add: Interest accrued movement	-	294	294
Balance as at March 31, 2023	-	7,771	7,771
Less : Repayments	-	-	-
Add: Drawdowns	-	-	-
Add: Interest accrued movement	-	1,079	1,079
Balance as at March 31, 2024	-	8,850	8,850

Note 13B: Lease liabilities

Particulars	March 31, 2024	March 31, 2023
Unsecured		
Lease liabilities [(after offsetting prepaid expenses of INR 434 Lakhs (Previous	6,846	7,492
Year March 31, 2023: INR 587 Lakhs)][refer note 26A]		
Total	6,846	7,492
Current	155	890
Non- current	6,691	6,602

Notes to Consolidated Financial Statements

for the year ended March 31, 2024

Note 14: Trade payables

(₹ in Lakh)

Particulars	March 31, 2024	March 31, 2023
Trade payables		_
(i) Total outstanding dues of micro enterprises and small enterprises (refer note 30)	83	102
(ii) Total outstanding dues of creditors other than micro enterprises and small enterprises		
- Payable to related parties (refer note 29)	16	32
- Payable to others	2,532	2,143
Other than micro enterprises and small enterprises	2,548	2,175
Total	2,631	2,277
Current	2,631	2,277
Non- Current	-	-

Trade Payables ageing schedule

As at March 31, 2024

			Outstanding for following periods from the due date				
Particulars	Unbilled	lled Not Due	Less than 1 year	1-2 years	2-3 years	More than 3 years	Total
(i) MSME	-	81	2	-	-	-	83
(ii) Others	1,565	269	644	65	3	2	2,548
(iii) Disputed dues – MSME	-	-	-	-	-	-	-
(iv) Disputed dues - Others	-	-	-	-	-	-	-
Total	1,565	350	646	65	3	2	2,631

As at March 31, 2023

Outstanding for following period					s from the due date		
Particulars	Unbilled	Not Due	Less than 1 year	1-2 years	2-3 years	More than 3 years	Total
(i) MSME	-	102		_	-		102
(ii) Others	1,282	100	791	1	1	-	2,175
(iii) Disputed dues – MSME	-	-	-	-	-	-	-
(iv) Disputed dues - Others	-	-	-	-	-	-	-
Total	1,282	202	791	1	1	-	2,277

Note 15: Other financial liabilities

Particulars	Non- (Current	Current		
Particulars	March 31, 2024	March 31, 2023	March 31, 2024	March 31, 2023	
I. Other financial liabilities at amortised cost					
Employee payables	104	=	1,994	2,554	
Creditors for capital purchases	-	-	130	21	
Total	104	-	2,124	2,575	
Current	-	-	2,124	2,575	
Non- Current	104	-	-	-	

for the year ended March 31, 2024

Break up of financial liabilities carried at amortised cost

(₹ in Lakh)

Particulars	March 31, 2024	March 31, 2023
Borrowings (Note 13A)	8,850	7,771
Lease Liabilities (Note 13B)	6,846	7,492
Trade payables (Note 14)	2,631	2,277
Other financial liabilities (Note 15)	2,228	2,575
Total financial liabilities carried at amortised cost	20,555	20,115

Note 16: Provisions

(₹ in Lakh)

Particulars	Non- C	Current	Current		
	March 31, 2024	March 31, 2023	March 31, 2024	March 31, 2023	
Provision for gratuity (refer note 27)	7	8	1,226	1,167	
Provision for leave encashment (refer note 27)	-	-	29	32	
Total	7	8	1,255	1,199	
Current	-		1,255	1,199	
Non- Current	7	8	-	-	

Note 17A: Contract liabilities

(₹ in Lakh)

Particulars	March 31, 2024	March 31, 2023
Unearned revenue	858	627
Advances from customers	519	732
Total	1,377	1,359
Current	1,377	1,359
Non Current	-	

Amount of revenue recognised during FY 2023-24 from contract liabilities at the beginning of the year is ₹ 854 lakhs (Previous year ₹ 645 lakhs).

Amount accrued during FY 2023-24 amounts to ₹871 Lakhs (Previous year ₹1,277 Lakhs).

Note 17B: Other current liabilities

Particulars	March 31, 2024	March 31, 2023
Statutory dues	596	536
Total	596	536

Notes to Consolidated Financial Statements

for the year ended March 31, 2024

Note 18: Income tax

The major components of income tax expense for the year ended 31 March 2024 are:

Statement of profit and loss:

Profit or loss section

(₹ in Lakh)

Particulars	March 31, 2024	March 31, 2023
Current tax charge	849	154
Adjustments in respect of current tax credit of previous year	(2)	(6)
Deferred tax:		
Deferred tax (credit)	(153)	(108)
Adjustments in respect of deferred tax charge of previous year	2	8
Income tax expense reported in the statement of Profit or Loss	696	48

OCI section:

Deferred tax related to items recognised in OCI during in the year ended March 31, 2024:

(₹ in Lakh)

Particulars	March 31, 2024	March 31, 2023
Income tax charge on remeasurements of defined benefit plans	44	44
Income tax charge to OCI	44	44

Reconciliation of tax expense and the accounting profit multiplied by India's domestic tax rate for March 31, 2024 and March 31, 2023:

(₹ in Lakh)

Particulars	March 31, 2024	March 31, 2023
Accounting profit/(loss) before income tax	1,269	(1,237)
At India's domestic income tax rate of 25.17%	319	(311)
Non-recognition of deferred tax asset	377	357
CSR expenditure*	-	-
Adjustments in respect of current income tax credit of previous year	(2)	(6)
Adjustment of deferred tax charge in respect of previous year*	2	8
Others	-	1
At the effective income tax rate	696	48
Income tax expense reported in the statement of profit and loss	696	48

^{*}INR less than 50,000/-rounded off to Nil.

(a) Deferred tax assets comprises of:

Particulars	March 31, 2024	March 31, 2023
Deferred tax assets		
Lease Liabilities	1,832	2,033
Provision for doubtful debts and advances	87	78
Differences in depreciation in block of property, plant and equipment as per tax books and financial books	8	17
Effect of expenditure debited to Statement of profit and loss in the current year/earlier years but allowed for tax purposes in following year	504	581
Gross deferred tax assets	2,431	2,709

for the year ended March 31, 2024

(₹ in Lakh)

Particulars	March 31, 2024	March 31, 2023
Deferred tax liabilities		
Difference between tax base and book base on Investments*	7	-
Right-of-use asset	1,735	2,127
Gross deferred tax liabilities	1,742	2,127
Deferred tax assets (net)	690	582

Deferred tax

Movement of Deferred tax (assets)/liabilities as on March 31, 2024

(₹ in Lakh)

Particulars	Opening Balance	Recognised in Profit & Loss	Recognised in Other comprehensive Income	Closing balance
Deferred tax assets				
Unabsorbed depreciation				
Provision for doubtful debts and advances	78	9	-	87
Differences in depreciation in block of property, plant	17	(9)	-	8
and equipment as per tax books and financial books				
Effect of expenditure debited to Statement of profit	487	71	44	603
and loss in the current year/earlier years but allowed				
for tax purposes in following year				
Gross deferred tax assets	582	71	44	697
Deferred tax liabilities				
Difference between tax base and book base on	-	7	-	7
Investments*				
Gross deferred tax liabilities	-	7	-	7
Deferred tax assets (net)	582	64	44	690

Movement of Deferred tax (assets)/liabilities as on March 31, 2023

				(< III Lakii)
Particulars	Opening Balance	Recognised in Profit & Loss	Recognised in Other comprehensive Income	Closing balance
Deferred tax assets				
Unabsorbed depreciation				
Provision for doubtful debts and advances	72	6	=	78
Differences in depreciation in block of property, plant	14	3	-	17
and equipment as per tax books and financial books				
Effect of expenditure debited to Statement of profit	445	(1)	43	487
and loss in the current year/earlier years but allowed				
for tax purposes in following year				
Gross deferred tax assets	531	8	43	582
Deferred tax liabilities				
Difference between tax base and book base on	5	(5)	-	-
Investments*				
Gross deferred tax liabilities	5	(5)	-	-
Deferred tax assets (net)	526	13	43	582

Notes to Consolidated Financial Statements

for the year ended March 31, 2024

The Group offsets tax assets and liabilities if and only if it has a legally enforceable right to set off current tax assets and current tax liabilities and the deferred tax assets and deferred tax liabilities relate to income taxes levied by the same tax authority.

Deductible temporary differences, unused tax losses, and unused tax credits for which no deferred tax asset is recognised in the balance sheet as on 31 March 2024:

(₹ in Lakh)

Particulars	March 31, 2024	March 31, 2023
Temporary differences arising on:		
Unutilised brought forward business losses expire based on the year -		
FY 2025-26*	-	-
FY 2026-27	137	137
FY 2027-28	234	234
Thereafter	1,517	1,146
Unabsorbed depreciation (Available for infinite period)	13	12
Provision for doubtful debts and advances (available on write off/collection)	11	10
Differences in depreciation in block of fixed assets as per tax books and financial books (available in due course)	3	4
Effect of expenditure debited to Statement of profit and loss in the period but	7	8
allowed for tax purposes in following period (available on payment basis)		
Deferred tax Asset	1,922	1,551

^{*}INR less than 50,000/- has been rounded off to Nil.

Note 19: Revenue from operations

(₹ in Lakh)

Particulars	March 31, 2024	March 31, 2023
Sale of services		
- Revenue from digital services	26,060	20,594
- Revenue from multi-media content management services (refer note 29)	15,375	14,333
Other operating revenues		
- Other Operating Miscellaneous income	21	-
Total	41,456	34,927

Reconciliation of revenue recognised with the contracted price is as follows:

(₹ in Lakh)

Particulars	March 31, 2024	March 31, 2023
Contract price	42,658	35,829
Adjustments to the contract price	(1,202)	(902)
Revenue Recognised	41,456	34,927

The adjustments made to the contract price comprises of volume discounts.

for the year ended March 31, 2024

Note 20: Other income

(₹ in Lakh)

Particulars	March 31, 2024	March 31, 2023
Interest income on effective interest rate (EIR) method		
- Bank deposits	94	160
- Loan to related party (refer note 29)	22	16
- income tax refund	2	82
- Others	105	57
Other non - operating income		
Finance income from debt instruments at FVTPL*	38	36
Unclaimed balances/liabilities written back (net)	4	53
Net gain on disposal of property, plant and equipment	6	2
Income under cost contribution arrangement (refer note 29)	-	136
Miscellaneous income	2	7
Total	273	549

^{*}Gain on account of fair value movement (refer note 2.2 (n) Debt instruments at FVTPL)

Note 21: Employee benefits expense

(₹ in Lakh)

Particulars	March 31, 2024	March 31, 2023
Salaries, wages and bonus	18,126	17,189
Contribution to provident and other funds (refer note 27)	654	597
Gratuity expense (refer note 27)	328	331
Workmen and staff welfare expenses	68	72
Total	19,176	18,189

Note 22: Finance costs

(₹ in Lakh)

Particulars	March 31, 2024	March 31, 2023
Interest on inter corporate deposits measured at amortised cost (refer note 29)	1,118	1,142
Interest on borrowing from bank measured at amortised cost	4	18
Interest on lease liabilities (refer note 26A)	632	383
Total	1,754	1,543

Note 23: Depreciation and amortisation expense

Particulars	March 31, 2024	March 31, 2023
Depreciation of property, plan and equipments (refer note 3)	147	168
Depreciation of right-of-use assets (refer note 26A)	1,655	1,530
Amortisation of intangible assets (refer note 4)	45	31
Total	1,847	1,729

Notes to Consolidated Financial Statements

for the year ended March 31, 2024

Note 24: Other expenses

(₹ in Lakh)

Particulars	March 31, 2024	March 31, 2023
Advertising and sales promotion	1,300	1,448
Power and fuel	10	4
Communication Costs	101	92
Legal and professional fees	2,390	3,065
News service and dispatches	6,663	4,147
Repairs and maintenance		
Plant and machinery	2,864	2,861
Rates and taxes	2	3
Insurance	157	175
Rent (refer note 26A)	1,554	1,343
Travelling and conveyance	1,731	1,502
Loss allowance for bad & doubtful receivables (refer note I)	170	103
Exchange differences (net)	39	2
Director's sitting fees (refer note 29)	25	21
Payment to auditor	51	40
CSR Expenditure	-	1
Security Charges	15	18
Housekeeping charges	51	47
Expense under cost contribution arrangement (refer note 29)	261	192
Miscellaneous expenses	298	189
Total	17,682	15,252

^{*}INR less than 50,000/- has been rounded off to Nil.

Note I: Allowances for doubtful receivables and advances (includes bad debts written off):

(₹ in Lakh)

Particulars	March 31, 2024	March 31, 2023
Opening balance of provision for doubtful receivables and advances	326	316
Provisions created (net)	170	103
Bad debt written off	(107)	(93)
Closing balance of provision for doubtful receivables and advances	389	326

Note 25: Other comprehensive income

The disaggregation of changes to OCI by each type of reserve in equity is shown below :

During the year ended March 31, 2024

Particulars	Retained earnings	FVTOCI Reserve	Total
Remeasurement gain on defined benefit plans	176	-	176
Change in Fair value of investment	-	2	2
Tax impact	(44)	-	(44)
Total	132	2	134

for the year ended March 31, 2024

During the year ended March 31, 2023

(₹ in Lakh)

Particulars	Retained earnings	FVTOCI Reserve	Total
Remeasurement loss on defined benefit plans	178	-	178
Change in Fair value of investment	-	(1)	(1)
Tax impact	(44)	=	(44)
Total	134	(1)	133

Note 26: Earnings per share (EPS)

Basic and Diluted EPS amounts are calculated by dividing the profit for the period attributable to equity holders by the number of Equity shares outstanding during the year after considering the impact of the Scheme. As at March 31, 2024, there are no dilutive potential Equity Shares outstanding.

The following reflects the income and share data used in the basic and diluted EPS computations:

(₹ in Lakh)

Particulars	March 31, 2024	March 31, 2023
Profit/ (Loss) attributable to equity holders (INR Lakhs)	574	(1,285)
Weighted average number of equity shares for basic and diluted earnings per share	5,81,87,078	5,81,87,078
Earnings/ (Loss) per share (face value of ₹ 2/- Each)		
Basic EPS (INR)	0.99	(2.21)
Diluted EPS (INR)	0.99	(2.21)

Note 26A: Leases

The Group has taken office premises under lease arrangement.

i) The details of the right-of-use asset held by the Group is as follows:

Particulars	Buildings
Balance at 1 April 2022	482
Additions to right-of-use assets	9,499
Depreciation charge for the year	(1,530)
Balance at 31 March 2023	8,451
Additions to right-of-use assets	6,295
Derecognition of right-of-use assets	(1,655)
Depreciation charge for the year	(6,196)
Balance at 31 March 2024	6,895

for the year ended March 31, 2024

ii) Set out below are the carrying amounts of lease liabilities and the movements during the period:

(₹ in Lakh)

Particulars	Amount
Balance at 1 April 2022	28
Additions	8,875
Accretion of interest	383
Payments (considered below for cash flow)	(1,332)
Prepaid rent adjustment (considered below for cash flow)	(79)
Payment of interest	(383)
Balance at 31 March 2023	7,492
Additions	6,666
Derecognition during the year	(6,196)
Accretion of interest	632
Payments (considered below for cash flow)	(682)
Prepaid rent adjustment (considered below for cash flow)	(434)
Payment of interest	(632)
Balance at 31 March 2024	6,846
Current	155
Non- Current	6,691
Balance at 31 March 2023	7,492
Current	890
Non- Current	6,602

The maturity analysis of lease liabilities are disclosed in Note 33.

iii) Amounts recognised in statement of profit or loss:

(₹ in Lakh)

Particulars	March 31, 2024	March 31, 2023
Interest on lease liabilities	632	383
Depreciation expense of right-of-use assets	6,196	1,530
Expenses relating to short-term leases (refer note 24)	1,554	1,343

iv) Amounts recognised in statement of cash flows:

(₹ in Lakh)

Particulars	March 31, 2024	March 31, 2023
Total cash outflow for leases	1,116	1,411

Note 27: Defined Benefits Plan

A. Gratuity

Particulars	March 31, 2024	March 31, 2023
Gratuity	1,233	1,175
Total	1,233	1,175
Current	1,226	1,167
Non- Current	7	8

for the year ended March 31, 2024

The Company has a defined benefit gratuity plan. Every employee who has completed five years or more of services gets a gratuity on separation at 15 days salary (last drawn salary) for each completed year of service.

Multi-media Content Management Undertaking of HT Media Limited (HTML) and Hindustan Media Ventures Limited (HMVL) was transferred and vested to and in HTDSL, as going concern on slump exchange basis, with effect from closing hours of March 31, 2016 ('Appointed Date') ('the Scheme').

In terms of the aforesaid Scheme, certain employees of HTML and HMVL were transferred on a going concern basis. The Gratuity Trust (HTDSL Employees Gratuity Trust) related to these employees was incorporated by HTDSL during the year ended March 31, 2018. An amount equivalent to the amount recoverable from HTML and HMVL Gratuity Trust as appearing in HTDSL Employees Gratuity Trust Financial Statements represent plan assets for HTDSL. The return generated by HTML and HMVL Gratuity Trust is shared with HTDSL Employees Gratuity Trust on proportionate basis in proportion to share of HTDSL Employees Gratuity Trust in total plan assets of HTML and HMVL Gratuity Trust.

The board of directors of HTDSL has passed the resolution on 2 March, 2021 to dissolve the HTDSL Employees Gratuity Trust with effect from 15 March, 2021. As part of settlement, confirmation letter has been obtained from trustees of HTML and HMVL Gratuity Trust stating that-

- Amount recoverable from HTML and HMVL Gratuity Trust will represent plan assets for HTDSL
- The return generated by HTML and HMVL Gratuity Trust will be shared with HTDSL on proportionate basis in proportion to share of HTDSL in total plan assets of HTML and HMVL Gratuity Trust.

The following tables summaries the components of net benefit expense recognised in the statement of profit or loss and amounts recognised in the balance sheet for the respective plans:

A. Post employment obligations

Gratuity Plan

Changes in the defined benefit obligation and fair value of plan assets as at 31 March, 2024:

Present value of Obligation

Particulars	March 31, 2024 Present value of Obligation	March 31, 2023 Present value of Obligation
Opening balance	1,396	1,335
Current service cost	241	258
Interest expense or cost	103	86
Re-measurement (or actuarial) (gain) / loss arising from:		
- change in demographic assumptions	(19)	(36)
- change in financial assumptions	31	(112)
- experience variance (i.e. actual experience vs assumptions)	(176)	(36)
Benefits paid	(103)	(101)
Transfer In/(Out)*	9	2
Total	1,482	1,396

^{*}In relation to transfer of employees to fellow subsidiary

Notes to Consolidated Financial Statements

for the year ended March 31, 2024

Fair Value of Plan Assets

(₹ in Lakh)

Particulars	March 31, 2024	March 31, 2023
Opening balance	221	211
Investment income	16	14
Return on plan assets, excluding amount recognised in net interest	12	(4)
expenses		
Total	249	221

Reconciliation of fair value of plan assets and defined benefit obligation

(₹ in Lakh)

Particulars	March 31, 2024	March 31, 2023
Fair vlaue of plan assets at the end of the year	249	221
Defined benefit obligation at the end of the year	1,482	1,396
Amount recognised in provisions (refer note 16)	1,233	1,175

The major categories of plan assets of the fair value of the total plan assets are as follows:

(₹ in Lakh)

Particulars	Defined Gratuity Plan	
rai ticulai s	March 31, 2024	March 31, 2023
Investment in Funds managed by HTML and HMVL Gratuity Trust	100%	100%

The principal assumptions used in determining gratuity obligation for the Group's plans are shown below:

(₹ in Lakh)

Particulars	March 31, 2024 March 31, 2023 %
Discount Rate	7.10% 7.40%
Salary Growth Rate	10.00%
Withdrawal Rate	
Up to 30 years	10.00%
31-44 years	10.00%
Above 44 years	10.00%
Mortality Rate	100% IALM 2012-14 100% IALM 2012-14

A quantitative sensitivity analysis for significant assumption as at March 31, 2024 is as shown below:

(₹ in Lakh)

Particulars	March 31, 2024	March 31, 2023
Defined benefit obligation (Base)	1,482	1,396

Impact on defined benefit obligation

Particulars	March 3	1, 2024	March 3	31, 2023
Assumptions	Decrease	Increase	Decrease	Increase
Discount rate(-/+1%)	103	(92)	103	(90)
Salary growth rate(-/+1%)	(91)	99	(89)	99
Attrition rate (-/+ 50%)	160	(92)	132	130
Mortality Rate (-/+ 10%)*	=	[1]	131	131

^{*} INR less than 50,000/- has been rounded off to Nil.

for the year ended March 31, 2024

The sensitivity analysis above has been determined based on reasonably possible changes of the assumptions occurring at the end of the reporting period, while holding all other assumptions constant.

The following payments are maturity profile of Defined Benefit Obligations in future years:

(₹ in Lakh)

Particulars	March 31, 2024	March 31, 2023
Within the next 12 months (next annual reporting period)	186	174
Between 2 and 5 years	685	625
Between 6 and 10 years	717	690
Beyond 10 years	1,009	1,100
Total expected payments	2,597	2,589

Average duration of the defined benefit plan obligation

(₹ in Lakh)

Particulars	March 31, 2024	March 31, 2023
Weighted average duration	7 Years	7 Years

B. Defined Contribution Plan

(₹ in Lakh)

Particulars	March 31, 2024	March 31, 2023
Contribution to provident funds		
Charged to statement of profit and loss	654	597

C. Leave encashment (unfunded)

The Group recognizes the leave encashment expenses in the Statement of Profit & Loss based on actuarial valuation.

The expenses recognized in the Statement of Profit & Loss and the Leave encashment liability at the beginning and at the end of the year :

Particulars	March 31, 2024	March 31, 2023
Liability at the beginning of the year	32	40
Benefits paid during the year	(3)	(5)
Provided during the year	- "	(3)
Liability at the end of the year	29	32

Notes to Consolidated Financial Statements

for the year ended March 31, 2024

Note 28: Related party transactions

i) List of Related Parties and Relationships:-

Parties having direct or indirect control over the	Earthstone Holding (Two) Private Limited (Ultimate controlling
Company (Holding Company)	party is the Promoter Group)#
Holding Company	The Hindustan Times Limited
Fellow Subsidiaries (with whom transactions have	HT Media Limited
occurred during the year)	Hindustan Media Ventures Limited
	HT Overseas Pte. Ltd.
	Mosaic Media Ventures Limited
	HT Music and Entertainment Company Limited
	Next Radio Limited
	HT Mobile Solutions Limited
Key Managerial Persons (with whom transactions	Mr. Vivek Mehra
have occurred during the year)	Ms. Suchitra Rajendra
	Mr. Lloyd Mathias

[#] Earthstone Holding (Two) Private Limited (formerly known as Earthstone Holding (Two) Limited) is the holding Company of The Hindustan Times Limited .

ii) Transactions with related parties

Refer Note 29

iii) Terms and conditions of transactions with related parties

The sales to and purchases from related parties are made on terms equivalent to those that prevail in arm's length transactions. Outstanding balances at the year-end are unsecured and interest free and settlement occurs in cash (other than Inter-corporate Deposit refer note 6A and 13A).

Statutory Reports

Notes to Consolidated Financial Statements for the year ended March 31, 2024

Note 29: Related party transactions

Particulars March Including Company Feature March Including Peatures Feature March Including Including Peatures Feature March Including Includi								_	(₹ in Lakh)
March (1) March (2024) March (2024) <th>Darticulare</th> <th>Holding C</th> <th>ompany</th> <th>Fellow Su</th> <th>bsidiaries</th> <th>Key Mar Personne</th> <th>nagerial I (KMP's)</th> <th>D D</th> <th>tal</th>	Darticulare	Holding C	ompany	Fellow Su	bsidiaries	Key Mar Personne	nagerial I (KMP's)	D D	tal
- 624 754 - 624 754 - 624 - 624 754 - 624 754 - 624 754 - 624 754 - 624 754 - 624 754 - 624 754 - 624 754 - 624 754 - 624 754 - 624 754 - 625 75 75 75 75 75 75 75 75 75 75 75 75 75		March 31, 2024	March 31, 2023	March 31, 2024	March 31, 2023	March 31, 2024	March 31, 2023	March 31, 2024	March 31, 2023
- 624 754 - 624 - - 624 754 - 624 - - - 23 - - 624 - - - 23 - - 23 -	-								
- 624 754 - 624 - - 624 754 - 624 - - - 23 - - 624 - - - 23 - - 23 - - - - - - - - -	REVENUE TRANSACTIONS								
- 624 754 - 624 - 23 23 - 23 - - 15,375 14,333 - - 15,375 - - 62 262 - 62 23 - - - 136 - - 62 - - - - - - - - -	INCOME								
- 23 23 - 23 - 15,375 14,333 - - 15,375 - - 62 262 - - 62 -	Digital services	1	1	624	754	1	1	624	754
- 15,375 14,333 - 15,375 - 62 262 - 62 - - - - 62 - - - - - - - - - - - - - - - - - - - - - - - - - - - - - - - - - - - - - - - - - - - - -	Content license fees income	1	1	23	23	1	ı	23	23
- 62 262 - 62 - - - - - - - - - 136 - - - - - - 136 - - - - -	Multi-media content management services	1	1	15,375	14,333	ı	1	15,375	14,333
- -	Share of revenue received on joint sale	1	1	62	262	1	1	62	262
- 22 16 - 20 - 487 173 - 487 - - 20 20 - 487 - - 123 166 - - 1738 - - 1,588 1,376 - - 1,588 1,760 1,682 - - - 1,760 - - 1,118 1,142 - - 1,760 - - - - - 25 21 25 - - - 294 311 - - 294 - - - 261 - - 261 - - - 261 - - 261 - - - - - - 261 -	Income under cost contribution arrangement	1	1	1	136	1	1	1	136
- 487 173 - - 487 - - 20 20 - - 487 - - 123 166 - - 1,28 - - 1,376 - - 1,588 1,760 1,682 - - - 1,760 - - 1,118 - - - 1,760 - - - - - - 1,118 - - - - - - 294 - - - - - - 294 -		1	1	22	16	1	ı	22	16
- - 487 173 - - 487 - - 20 20 - - 20 - - 1,23 166 - - 1,23 - - 1,588 1,376 - - 1,588 - - - 1,760 - 1,760 - - - - 1,760 - - - - 1,118 - - - - 1,118 - - - - 294 - - - 294 - - - - - - - - - - - - - - - - - - - - - - - - - - - - - - - - - - - - - - - - - - - - - - - - - - - - - - </td <td>EXPENSE</td> <td></td> <td></td> <td></td> <td></td> <td></td> <td></td> <td></td> <td></td>	EXPENSE								
- - 20 20 - 20 - - 1,23 1,66 - - 1,588 - - - 1,760 - - 1,588 - - - - - 1,760 - - - - - 1,760 - - - - - 1,760 - - - - - 1,118 - - - - - 294 - - - - - 294 - - - - - - - - - - - - - - - - - - - - - - - - - - - - - - - - - - - - - - - - - - - - - - - - - - - - - - - - - - -	Advertisement expenses	1	1	487	173	1	1	487	173
- 1123 166 - 1128 - 1,582 - - 1,588 1,760 1,682 - - - 1,760 - - - - - 1,760 - - - - - 1,760 - - - - - 1,760 - - - - - 1,760 - - - - - 1,760 - - - - - 1,760 - - - - - - - - - - <td>Content license fees expenses</td> <td>1</td> <td>1</td> <td>20</td> <td>20</td> <td>ı</td> <td>1</td> <td>20</td> <td>20</td>	Content license fees expenses	1	1	20	20	ı	1	20	20
1,760 1,682 - - 1,760 - 1,760 - 1,760 - 1,760 - 1,760 - 1,760 - 1,760 - 1,760 - 1,760 - 1,760 - 1,760 - 1,760 - 1,760 - 1,760 - 1,760 - 1,760 - 1,760 - - 1,760 - - 1,760 - - 1,760 - - 2,64 - - - - 2,64 -	Share of revenue given on joint sale	1	1	123	166	İ	1	123	166
1,760 1,682 - - - - 1,760 - - 1,118 - - - 1,118 - - - - - 1,118 - - - - - 25 - - - - - 294 - - - - - - - -	Infrastructure support services	ı	1	1,588	1,376	I	1	1,588	1,376
- - 1,118 - - 1,118 - - - - - 1,118 - - - - - 25 21 25 - - - - - 294 - - 294 - - - - - 294 - - - 294 -	Rent & maintenance	1,760	1,682	ı	1	Ī	1	1,760	1,682
- - - 294 311 - - 294 - - 294 311 - - 294 - - 261 192 - - 294 - - 68 90 - - 68 - - 455 172 - - 455 - - - 9,054 - - - - - - - 400 - - - - - - - 400 - - - - - - - 3,222 - - - -	Interest accrued on inter corporate deposit	ı	1	1,118	1,142	Ī	1	1,118	1,142
- - 294 311 - - 294 - - 261 192 - - 261 - - 68 90 - - 68 - - 455 172 - - 455 - - - 9,054 - - - - - - - - - - - - - - - - - - - - - - - - - - - - - - - - - - - - - - - - - - - - - - - - - - - - - - - - - - - - - - - - - - - - - - - - - - - - - - - - - - - - - - - -	Non Executive Director's Sitting Fee	1	1	1	1	25	21	25	21
- - 261 192 - - 261 - - - 68 90 - - 68 - - - 455 172 - - 455 - - - - - 9,054 - - 9, - - - - - - 9, - - - - - 9, - - - - - - - - - - - - - - - - - - - - - - - - - - - - - - - - - - - - - - - - - - - - - - - - - - - - - - - - - - - - - - - - - - - - - - - - <td>Treasury & management support services</td> <td>ı</td> <td>1</td> <td>294</td> <td>311</td> <td>I</td> <td>1</td> <td>294</td> <td>311</td>	Treasury & management support services	ı	1	294	311	I	1	294	311
- - 68 90 - - 68 - - 455 172 - - 455 - - - - 455 - - - - - - - - - - - - - - - - - - - - - - - - - - - - - - - - - - - - - - - - - - - - -	Expense under cost contribution arrangement	1	1	261	192	İ	1	261	192
- - 68 90 - - 68 - - 455 172 - - 455 - - - 455 - - - 9,054 - - - - - - 9, - - - - - - 9, - - - - - - - - - - - - - - - - - - - - - - - - - - - - - - - - - - - - -	OTHERS								
- - 455 172 - - 455 - - - - - - 9, - - - - - - 9, - - - - - - 9, - - - - - - - - - - - - - - - - - - - - - - - - - - - - -		1	1	89	06	ı	1	89	06
9,054 9,054 9,054 9,054 3,222 3,222 3,222 - 3,222 - 3,222 - 3,222 - 3,222 - 3,222 - 3,222 - 3,222		ı	1	455	172	İ	1	455	172
Dany - - - - - - - - - - - - - - - - 3,222 - - - 3,	Renewal of intercorporate Loan taken by the company (extension of old loan	1	1	1	9,054	1	1	1	9,054
Dany 400 3,222 3,	including interest accrued)								
ompany 400 3,222 3,	Purchase of fixed assets by the Company*	1	1	1	1	1	1	1	1
3,222	Inter corporate deposits given by the Company	1	1	1	400	1	1	1	700
	Repayment of inter corporate deposits	1	1	1	3,222	ı	1	1	3,222

Notes to Consolidated Financial Statements for the year ended March 31, 2024

							_	(< In Lakn)
Dartirulare	Holding (Holding Company	Fellow Subsidiaries	bsidiaries	Key Managerial Personnel (KMP's)	nagerial I (KMP's)	P	Total
	March 31, 2024	March 31, 2023	March 31, 2024	March 31, 2023	March 31, 2024	March 31, 2023	March 31, 2024	March 31, 2023
BALANCE OUTSTANDING								
Trade receivables	ı		1,527	2,197	1		1,527	2,197
Trade payables	1	ı	12	32	7	1	16	32
Security deposit given (undiscounted value)	1,687	1,687	1		1	ı	1,687	1,687
Prepaid expenses	287	587	1	1	1	1	287	587
Inter corporate deposit given & interest accrued on it	1		224	204	1		224	204
Inter corporate deposit taken & interest accrued on it	1	1	8,850	7,771	1	1	8,850	7,771

^{*}INR less than 50,000/- has been rounded off to Nil.

for the year ended March 31, 2024

Note 30: Based on the information available with the Group, Details of dues to Micro and Small Enterprises as defined under the MSMED Act, 2006

(₹ in Lakh)

Particulars	March 31, 2024	March 31, 2023
Principal amount	83	102
Interest due thereon at the end of the accounting year	-	-
The amount of interest paid by the buyer in terms of Section 16, of the MSMED	-	-
Act, 2006 along with the amounts of the payment made to the supplier beyond		
the appointed day during each accounting year		
The amount of interest due and payable for the year for delay in making	-	-
payment (which have been paid but beyond the appointed day during the year)		
but without adding the interest specified under MSMED Act, 2006.		
The amount of interest accrued and remaining unpaid at the end of the	-	-
accounting year		
The amount of further interest remaining due and payable even in the	-	-
succeeding years, until such date when the interest dues as above are actually		
paid to the small enterprise for the purpose of disallowance as a deductible		
expenditure under Section 23 of MSMED Act, 2006.		

Note 31: Capital management

For the purpose of the Group's capital management, capital includes issued equity capital, securities premium and all other equity reserves. The primary objective of the Group's capital management is to maximise the shareholder value.

The Group manages its capital structure and makes adjustments in light of changes in economic conditions and the requirements of the financial covenants. To maintain or adjust the capital structure, the Group may adjust the dividend payment to shareholders, return capital to shareholders or issue new shares. The Group monitors capital using a gearing ratio, which is net debt divided by total capital and net debt. The Group includes within net debt, interest bearing loans and borrowings and interest accrued on borrowings.

(₹ in Lakh)

Particulars	March 31, 2024	March 31, 2023
Total Borrowings (Note 13A)	8,850	7,771
Debt	8,850	7,771
Equity & other equity	115	(593)
Total capital employed	8,965	7,178
Less: Intangible assets (including Intangible assets under development)	(273)	(234)
Net capital employed	8,692	6,944
Gearing ratio	102%	112%

No changes were made in the objectives, policies or processes for managing capital during the years ended March 31, 2024 and March 31, 2023.

Notes to Consolidated Financial Statements

for the year ended March 31, 2024

Note 32 : Fair values

Set out below, is a comparison by class of the carrying amounts and fair value of the Group's financial instruments:

	Carryin	g Value	Fair v	/alue	Fair value
Particulars	March 31, 2024	March 31, 2023	March 31, 2024	March 31, 2023	mechanism Hierarchy level
Financial assets measured at fair value through profit and loss (FVTPL)					
Unquoted Equity Investments (refer note 6A)	10	10	10	10	Level 3*
Quoted mutual funds Investment (refer note 6A)	1,009	1,501	1,009	1,501	Level 1**
Financial assets measured at fair value through OCI					
Quoted Equity Investments (refer note 6A)	7	5	7	5	Level 1**
Financial assets measured at amortised cost					
Bank deposits with more than 12 months maturity (refer note 9A)	1,398	1,523	-	-	
Security deposits given [Non-Current] (refer note 9A)	1,738	1,125	-	-	
Financial assets- loan (refer note 6B)	224	204	-	-	
Financial liabilities for measured at amortised cost					
Borrowings (refer note 13A)	8,850	7,771	-	-	

^{*}The sensitivity analysis disclosures in relation to Unquoted equity instrument classified at FVTPL is not been disclosed since the management believes that there is no movement in the fair value on the reporting date.

The management assessed that fair value of trade receivables, cash and cash equivalents, other bank balances, other current financial assets, short-term borrowings, lease liabilities, trade payables and other current financial liabilities approximate their carrying amounts largely due to the short-term maturities of these instruments.

The following methods and assumptions were used to estimate the fair values:

**Investments in quoted equity shares are valued at closing price of stock on recognised stock exchange. Investments in quoted mutual funds being valued at Net Asset Value.

Note 33: Financial risk management objectives and policies

The Group's principal financial liabilities comprise loans and borrowings, trade and other payables. The main purpose of these financial liabilities is to finance the Group's operations and to support its operations. The Group's principal financial assets include loans, trade and other receivables, and cash and cash equivalents that derive directly from its operations.

The Group is exposed to market risk, credit risk and liquidity risk. The Group's senior management oversees the mitigation of these risks. The Group's financial risk activities are governed by appropriate policies and procedures and that financial risks are identified, measured and managed in accordance with the Group's policies and risk objectives. The policies for managing each of these risks, which are summarized below:-

(1) Market risk

Market risk is the risk that the fair value of future cash flows of a financial instrument will fluctuate because of changes in market prices. Market risk comprises three types of risk: interest rate risk, currency risk and other price risk, such as equity price risk and commodity risk.

for the year ended March 31, 2024

(i) Interest rate risk

Interest rate risk is the risk that the fair value or future cash flows of a financial instrument will fluctuate because of changes in market interest rates. The companies exposure to the risk of changes in market interest rates relates primarily to long-term Borrowings with floating interest rates (refer note 13 A).

The sensitivity to a reasonably possible change in interest rates on that portion of loans and borrowings affected, with all other variables held constant, on floating rate borrowings is as follows:

For year ended March 31, 2024	Increase/ Decrease in basis points	Effect on profit before tax (INR Lakhs)
Interest rate	+50	49
Interest rate	-50	(49)

For year ended March 31, 2023	Increase/ Decrease in basis points	Effect on profit before tax (INR Lakhs)
Interest rate	+50	12
Interest rate	-50	(12)

(ii) Foreign currency risk

Foreign currency risk is the risk that the fair value or future cash flows of an exposure will fluctuate because of changes in foreign exchange rates. The Group's exposure to the risk of changes in foreign exchange rates relates primarily to the Company's operating activities (when revenue or expense is denominated in a foreign currency).

Foreign currency sensitivity

The following tables demonstrate the sensitivity to a reasonably possible change in exchange rates, with all other variables held constant. The impact on the Group's profit before tax is due to changes in the fair value of monetary assets and liabilities.

Particulars	Outsta bala	•	Change i curren	•		
rai ticutai S	March 31, 2024	March 31, 2023	March 31, 2024	March 31, 2023	March 31, 2024	March 31, 2023
Change in USD rate						
Trade Receivables	1,433	1,777	+/-1%	+/-1%	14	18

(iii) Equity price risk

The Group invests in listed equity securities which are susceptible to market price risk arising from uncertainties about future values of the investment securities. The Group manages the equity price risk through diversification and by placing limits on individual and total equity instruments. Reports on the equity portfolio are submitted to the Group's senior management on a regular basis. The Group's Investment Committee reviews and approves all equity investment decisions.

for the year ended March 31, 2024

(2) Credit risk

Credit risk is the risk that counterparty will not meet its obligations under a financial instrument or customer contract, leading to a financial loss. The Group is exposed to credit risk from its operating activities (primarily trade receivables) and from its financing activities, including deposits with banks and financial institutions and foreign exchange transactions.

Trade receivables and other financial assets

An impairment analysis is performed at each reporting date on an individual basis for major clients. The maximum exposure to credit risk at the reporting date is the carrying value of each class of financial assets disclosed in Note 7 and Note 9A. The group does not hold collateral as security.

The Group evaluates the concentration of risk with respect to trade receivables and other financial assets as low, as its customers are located in several jurisdictions and industries and operate in largely independent markets.

Financial instruments and cash deposits

Credit risk from balances with banks and financial institutions is managed by the Group's treasury department in accordance with the Group's policy. Investments of surplus funds are made as per guidelines and within limits approved by Board of Directors. Board of Directors/ Management reviews and update guidelines, time to time as per requirement. The guidelines are set to minimize the concentration of risks and therefore mitigate financial loss through counterparty's potential failure to make payments.

Liquidity risk

The Group monitors its risk of a shortage of funds using a liquidity mechanism.

The table below summarizes the maturity profile of the Group's financial liabilities based on contractual undiscounted payments:

			(TIT Earth)
Particulars	With in 1 year	More than 1 years	Total
As at March 31, 2024			
Borrowings (refer note 13A)	=	8,850	8,850
Lease liabilities	764	12,121	12,885
Trade payables (refer note 14)	2,631	-	2,631
Other financial liabilities (refer note 15)	2,124	104	2,228
As at March 31, 2023			
Borrowings (refer note 13A)	-	7,771	7,771
Lease liabilities	1,207	8,314	9,521
Trade payables (refer note 14)	2,277	-	2,277
Other financial liabilities (refer note 15)	2,575	=	2,575

Notes to Consolidated Financial Statements for the year ended March 31, 2024

Note 34:

Additional information as required under Schedule III of the Companies Act, 2013, of the enterprises consolidated as subsidiary.

	Net assets i.e. total assets minus total liabilities	e. total is total es	Share in Profit or Loss	it or Loss	Share in other Comprehensive income	er ncome	Share in total Comprehensive income	otal : income
Particulars	As % of consolidated net assets	Amount (INR Lakhs)	As % of consolidated profit or loss	Amount (INR Lakhs)	As % of consolidated other comprehensive income	Amount (INR Lakhs)	As % of total comprehensive income	Amount (INR Lakhs)
Current year : As on March 31, 2024								
l. Parent:								
Digicontent Limited	31%	4,203	-262%	(1,497)	3%	7	-212%	(1,493)
II. Subsidiary:								
Indian								
HT Digital Streams Limited	%69	9,539	362%	2,068	%26	130	312%	2,198
Subtotal	100%	13,743	100%	571	100%	134	100%	705
III. Adjustment arising out of consolidation				က		' 		က
		(13,628)						
Total		115		214		134		708
Current year : As on March 31, 2023								
l. Parent:								
Digicontent Limited	%77	2,696	-110%	(1,434)	3%	7	122%	(1,430)
II. Subsidiary:								
Indian								
HT Digital Streams Limited	26%	7,341	10%	130	%26	129	-22%	259
Subtotal	100%	13,037	-100%	(1,303)	100%	133	100%	(1,171)
III. Adjustment arising out of consolidation				19		'		19
		(13,630)						
Total		(283)		(1,285)		133		(1,152)

Notes to Consolidated Financial Statements

for the year ended March 31, 2024

Note 35: Segment reporting

The Group operations comprise of only one segment i.e. "Entertainment & Digital Innovation Business". The Chief Operating Decision Maker (CODM) uses "Entertainment and Digital Business" as single segment to assess performance and for allocating resources. In view of the same separate segment information is not required to be given as per the requirement of Ind AS 108 on "Operating Segments".

There are three customers (including related parties) which represent 10% or more of the Group's total revenue with total amounting to ₹ 20,631 lakhs and ₹ 18,980 lakhs for the year ended March 31, 2024 and March 31, 2023 respectively.

Note 36: Commitments

(₹ in Lakh)

Particulars	As at 31st March 2024	As at 31st March 2023
Estimated amount of contracts on capital account pending to be executed	481	164
(Net of advances INR Nil Lakhs (As at March 31, 2023: INR Nil lakhs)		

Note 37: Group Information

Information about subsidiary

The consolidated financial statements of the company includes subsidiary listed in the table below:

(₹ in Lakh)

		Country of	% equity	interest
Name	Principal activity	incorporation	As at 31st March 2024	As at 31st March 2023
HT Digital Streams Limited	Digital services	India	100	100

Note 38: Standards issued but not yet effective

Ministry of Corporate Affairs ("MCA") notifies new standard or amendments to the existing standards. There is no such notification which would have been applicable from April 1, 2024.

Note 39: Statutory Information

- (i) No proceeding has been initiated or pending against the Group for holding any benami property under the Benami Transactions (Prohibition) Act, 1988 (45 of 1988) and rules made thereunder.
- (ii) The Group has not been declared as wilful defaulter by any bank or financial Institution or other lender.
- (iii) The Group has not entered into any transactions with companies struck off under section 248 of the Companies Act, 2013 or section 560 of Companies Act, 1956.
- (iv) There are no transaction which has been surrendered or disclosed as income during the year in the tax assessments under the Income Tax Act, 1961.
- (v) There are no charges or satisfaction yet to be registered with ROC beyond the statutory period.

for the year ended March 31, 2024

- (vi) There are no funds which have been advanced or loaned or invested (either from borrowed funds or share premium or any other sources or kind of funds) by the Group to or in any other persons or entities, including foreign entities ("Intermediaries"), with the understanding, whether recorded in writing or otherwise, that the Intermediary shall:
 - a) directly or indirectly lend or invest in other persons or entities identified in any manner whatsoever ("Ultimate Beneficiaries") by or on behalf of the Group or
 - b) provide any guarantee, security or the like to or on behalf of the Ultimate Beneficiaries.
- (vii) There are no funds which have been received by the Group from any persons or entities, including foreign entities ("Funding Parties"), with the understanding, whether recorded in writing or otherwise, that the Group shall:
 - a) directly or indirectly, lend or invest in other persons or entities identified in any manner whatsoever ("Ultimate Beneficiaries") by or on behalf of the Funding Party or
 - provide any guarantee, security or the like from or on behalf of the Ultimate Beneficiaries.
- (viii) The Group (as per the provisions of the Core Investment Companies (Reserve Bank) Directions, 2016) does not have more than one CIC (which is not required to be registered with RBI as not being Systemically Important CIC).

In terms of our report of even date attached

For B S R and Associates

Chartered Accountants

(ICAI Firm registration Number: 128901W)

David Jones

Place: Gurugram Date: 2 May 2024

Partner

Membership No. 098113

For and on behalf of the Board of Directors of Digicontent Limited

Arjit Gupta

Company Secretary

Puneet Jain

Chief Executive Officer

Priyavrat Bhartia

Director

(DIN: 00020603)

Place: New Delhi Date: 2 May 2024

Praveen Someshwar

Ajay Sivaraman Nair

Chief Financial Officer

Director

(DIN: 01802656)

161

Notes to Consolidated Financial Statements

for the year ended March 31, 2024

Annexure

Statement containing salient features of the financial statement of subsidiaries or associate companies or joint ventures

PART "A": SUBSIDIARIES

(₹ in Lakh)

Sr. No.	1
Name of the Subsidiary Company	HT Digital Streams Limited
Date since when subsidiary was acquired	31-Mar-18
Reporting period for the subsidiary concerned, if different from the holding company's reporting period	Not applicable
Reporting currency and Exchange rate as on the last date of the relevant Financial year in	Not applicable
the case of foreign subsidiaries	
a) Share capital	1,554
b) Reserves and surplus	7,985
c) Total assets	24,372
d) Total liabilities	24,372
e) Investments	1,019
f) Turnover (d	41,687
g) Profit before taxation	2,764
h) Provision for tax expenses	696
i) Profit after taxation	2,068
j) Proposed dividend	-
Extent of shareholding (%)	100%

@ includes Other Income

PART "B": ASSOCIATES AND JOINT VENTURES

The Group doesn't have any associate and joint venture.

For and	d on b	ehalf of	the Boar	d of Direct	tors of Digicon	tent Limited
---------	--------	----------	----------	-------------	-----------------	--------------

Arjit Gupta
Company Secretary

Ajay Sivaraman Nair Chief Financial Officer

Puneet Jain

Chief Executive Officer

Priyavrat Bhartia

Director (DIN: 00020603)

Praveen Someshwar

Director (DIN: 01802656)

Place: New Delhi Date: 2 May 2024

Notes			

Notes		
_		

PERSISTENT EXPANSION OF OUR DIGITAL PRESENCE



March'24

69 UNIQUE USERS



453 Mn.

PAGE VIEWS





March'24

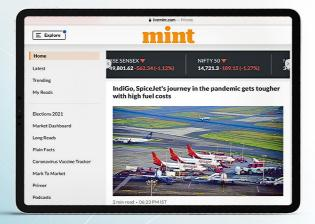
45 UNIQUE USERS



281 Mn.

PAGE VIEWS





March'24

31 Mn.

UNIQUE USERS



145 Mn.

PAGE VIEWS



Our flagship digital properties provide credible news and entertainment to 125 million+ unique visitors.



