

February 07, 2025

To, National Stock Exchange of India Ltd. Exchange Plaza, Bandra-Kurla Complex, Bandra (East), Mumbai-400 051 **Symbol: JLHL**  To, BSE Limited P. J. Towers, 25<sup>th</sup> Floor, Dalal Street, Fort Mumbai 400 001 **Code: 543980** 

#### Subject: Investor Presentation for the quarter and nine months ended December 31, 2024

#### Reference: <u>Unaudited Financial Results (Standalone and Consolidated) of the Company, for the</u> <u>quarter and nine months ended December 31, 2024</u>

Dear Sir/ Madam,

Pursuant to Regulation 30 of SEBI (Listing Obligations and Disclosure Requirements) Regulations, 2015, please find the enclosed investor presentation for the Unaudited (Standalone and Consolidated) Financial Results for the quarter and nine months ended December 31, 2024.

The same will be available on the website of the Company at <u>www.jupiterhospital.com</u>.

You are requested to kindly take the afore-mentioned on record and oblige.

Thanking you.

For JUPITER LIFE LINE HOSPITALS LIMITED

Suma Upparatti Company Secretary & Compliance Officer

Encl.: As stated above.

CIN: L85100MH2002PLC137908 GST No: 27AABCJ19821ZN Email: info@jupiterhospital.com Web: www.jupiterhospital.com Thane: Corporate Office: Eastern Express Highway, Thane (W) 400 601. © 022 6297 5585 Pune: Baner, Pune 411 045. © 020 2799 2211



### Bringing care into Healthcare.

Results Presentation Q3 & 9M FY25



Jupiter Hospital

This presentation and the accompanying slides (the "Presentation"), which have been prepared by **Jupiter Life Line Hospitals Limited** (the "Company"), have been prepared solely for information purposes and do not constitute any offer, recommendation or invitation to purchase or subscribe for any securities, and shall not form the basis or be relied on in connection with any contract or binding commitment whatsoever. No offering of securities of the Company will be made except by means of a statutory offering document containing detailed information about the Company.

This Presentation has been prepared by the Company based on information and data which the Company considers reliable, but the Company makes no representation or warranty, express or implied, whatsoever, and no reliance shall be placed on, the truth, accuracy, completeness, fairness and reasonableness of the contents of this Presentation. This Presentation may not be all inclusive and may not contain all of the information that you may consider material. Any liability in respect of the contents of, or any omission from, this Presentation is expressly excluded.

This presentation contains certain forward looking statements concerning the Company's future business prospects and business profitability, which are subject to a number of risks and uncertainties and the actual results could materially differ from those in such forward looking statements. The risks and uncertainties relating to these statements include, but are not limited to, risks and uncertainties regarding fluctuations in earnings, our ability to manage growth, competition (both domestic and international), economic growth in India and abroad, ability to attract and retain highly skilled professionals, time and cost over runs on contracts, our ability to manage our international operations, government policies and actions regulations, interest and other fiscal costs generally prevailing in the economy. The Company does not undertake to make any announcement in case any of these forward looking statements become materially incorrect in future or update any forward looking statements made from time to time by or on behalf of the Company.

### **Management Commentary**



#### Dr. Ankit Thakker ED & CEO

*"We are pleased to report a robust performance for 9MFY25, with Total Income growing by 19.5% YoY. EBITDA margin improved to 23.4%, primarily due to improved occupancy rates and higher ARPOB at our Indore and Pune hospitals.* 

*Our total volume growth, including IPD & OPD services and ARPOB, witnessed an growth of 12% and 10% respectively. This reflects sustained demand across our network.* 

We recently announced the acquisition of land in the Mira-Bhayandar locality within the MMR for our upcoming sixth hospital. This state-of-the-art facility will have a capacity of 300 beds with an estimated capital expenditure of Rs 400 crore. This expansion aligns with our medium-term objective of establishing a network of 2,500 beds, reinforcing our commitment to providing quality healthcare.

Additionally, we have successfully secured all necessary regulatory approvals for our second Pune hospital, with construction set to begin in March 2025. Further, we have expanded the bed capacity of our Indore hospital by 78 beds, bringing the total to 309. Our Dombivli hospital is progressing as planned, with the first phase expected to become operational by Q1FY27. Recognizing the tremendous growth potential in the Western region of India, we continue to explore strategic opportunities to expand our footprints."

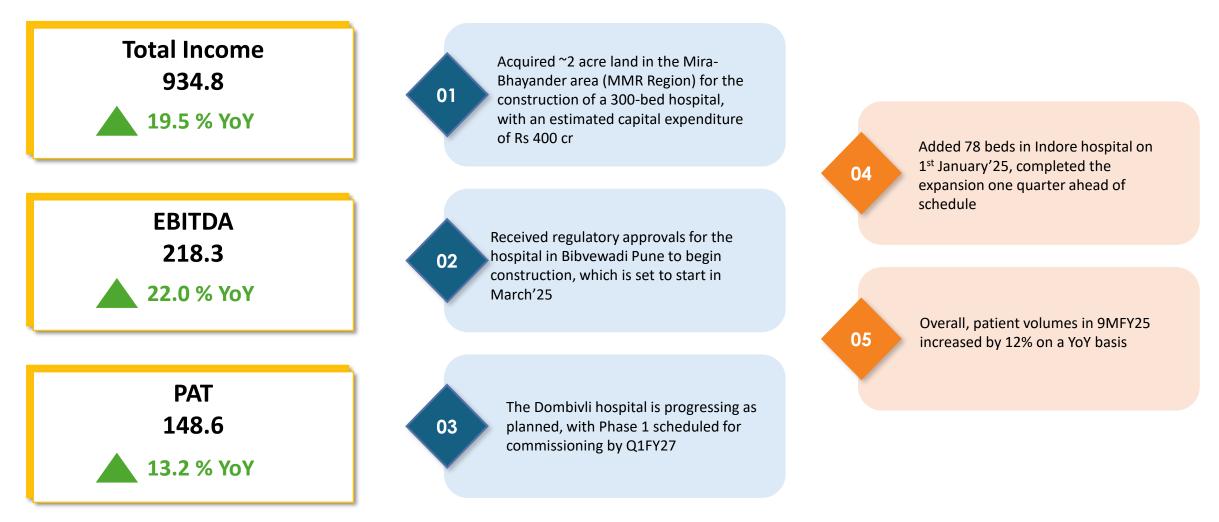




## **Key Highlights of 9M FY25**



#### **Rs in Crores**

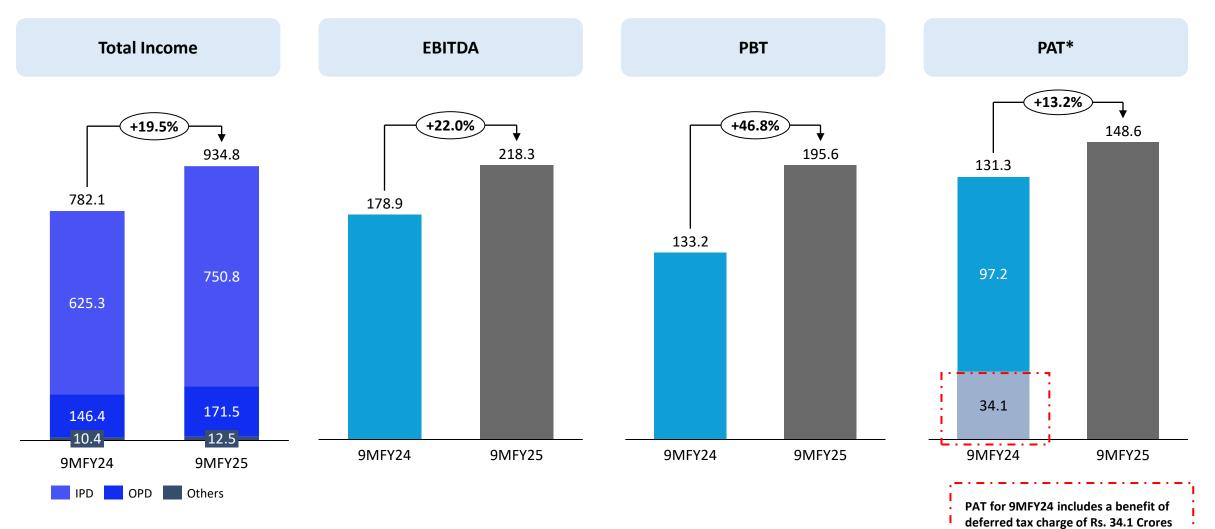


# **9M FY25 Performance Highlights**



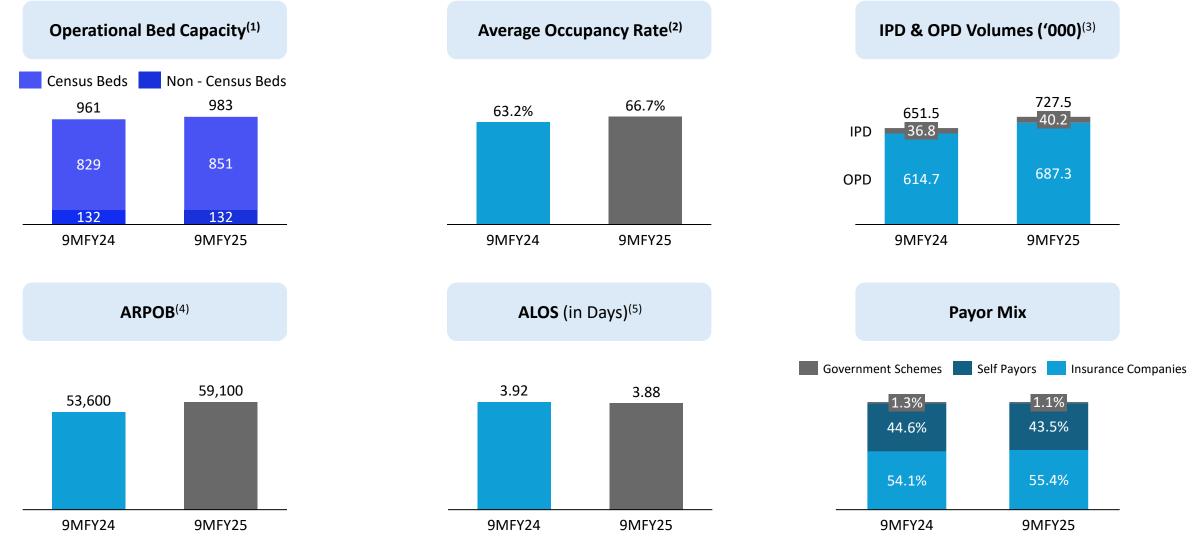
 $\rightarrow \rightarrow$ 

**Rs in Crores** 



### **9M FY25 Operating Metrics**

Jupiter Hospital



#### ARPOB rounded off to the nearest hundred

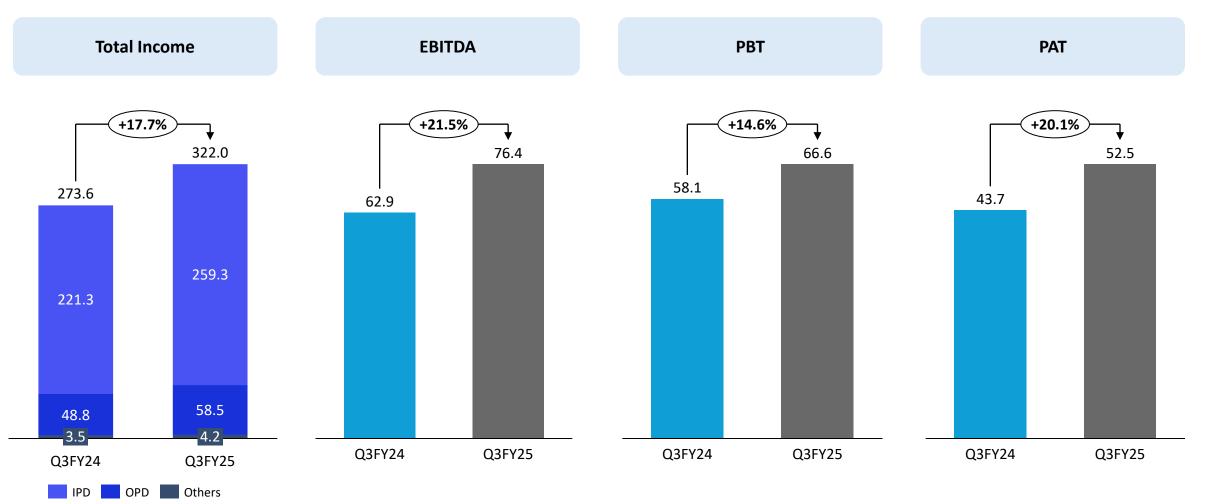
1) Operational beds includes census beds (bed available for mid-night occupancy such as intensive care units ("ICUs"), wards etc.) and non-census beds (all other bed available other than census beds, such as day-care beds, casualty beds etc.) (2) Average occupancy rate is calculated as census occupied bed days (i.e. midnight census of occupied census beds during the period) divided by available census bed days (i.e. census bed capacity multiplied by the applicable days in the relevant period) (3) Out-patient volume refers to the total number of Out-patient bills generated in a specific period. Inpatient volume refers to the total number of inpatient discharge in a specific period irrespective of admission date. (4) ARPOB is calculated as income from hospital services divided by census occupied bed days (i.e. midnight census of occupied census beds during the period) (5) ALOS is the average length of stay of patients in a specific period, calculated as census occupied bed days (i.e. midnight census beds during the period) divided by inpatient volume.

# **Q3 FY25 Performance Highlights**



 $\rightarrow \rightarrow \rightarrow$ 

**Rs in Crores** 



### **Operations at 3 Distinct Geographies**

Operating Avg. **ARPOB**<sup>(3)</sup> Beds<sup>(1)</sup> Occupancy<sup>(2)</sup> Thane 377 72.1% 68,300 (2007) Pune 375 65.1% 57,300 (2017) Indore 231 60.5% 44,200 (2020)



**Jupiter Hospital** 

Patient First

Thane, Pune, Indore are accredited for NABH Digital Health - Gold Standard

#### As on 31<sup>st</sup> December'24 ARPOB rounded off to the nearest hundred

1) Operational beds includes census beds (bed available for mid-night occupancy such as intensive care units ("ICUs"), wards etc.) and non-census beds (all other bed available other than census beds, such as day-care beds, casualty beds etc.) (2) Average occupancy rate is calculated as census occupied bed days (i.e. midnight census of occupied census beds during the period) divided by available census bed days (i.e. census bed capacity multiplied by the applicable days in the relevant period) (3) ARPOB is calculated as income from hospital services divided by census occupied bed days (i.e. midnight census of occupied census beds during the period)

Scaling up for better care: Setting up New hospital / Bed additions													
		Existing Hospital	S	U	Patient First								
Location	Thane	Pune I (Baner)	Indore	Dombivli	Pune II (Bibevadi)	Mira - Bhayander	Total						
Total Bed Capacity	377	386	431	500	500	300	2,494						
Operational Beds	377	375	309*	-	-	-	1,061						
Expected Bed Addition Phase I	-	11	11	200-220	200-220	150-170	572-632						
Expected Bed Addition Phase II	-		111	280-300	280-300	130-150	801-861						
Capex Estimated (Rs in cr)	-	2.5	2.5#	500	500	400	1,400-1,600						
Expected to Operationalise	-	-	-	Q1FY27	CY28	CY29							

### **Consolidated Profit & Loss Statement**



 $\sum$ 

Profit and Loss (in Rs. Crs)	Q3FY25	Q3FY24	YoY	Q2FY25	QoQ	9MFY25	9MFY24	ΥοΥ	FY24
Revenue from Operations	317.8	270.1	17.7%	320.0	-0.7%	922.3	771.7	19.5%	1,059.8
Other Income - Operational	4.2	3.5		4.2		12.5	10.4		13.6
Total Income	322.0	273.6	17.7%	324.2	-0.7%	934.8	782.1	19.5%	1,073.4
Cost of Goods Sold	58.8	48.1		60.0		169.0	136.7		189.5
Gross Profit	263.2	225.5	16.7%	264.2	-0.4%	765.8	645.4	18.7%	884.0
Gross Profit Margin	81.7%	82.4%		81.5%		81.9%	82.5%		82.3%
Employee Cost	55.5	50.1		53.9		160.7	138.5		189.9
Professional Fees	78.9	68.0		79.8		230.9	199.6		271.4
Other Expenses	52.4	44.5		53.9		155.9	128.3		180.6
EBITDA	76.4	62.9	21.5%	76.6	-0.3%	218.3	178.9	22.0%	242.1
EBITDA Margin	23.7%	23.0%		23.6%		23.4%	22.9%		22.6%
Depreciation	14.0	10.7		14.4		39.4	32.0		42.4
EBIT	62.4	52.2	19.5%	62.2	0.3%	178.9	146.9	21.8%	199.7
EBIT Margin	19.4%	19.1%		<b>19.2%</b>		19.1%	18.8%		18.6%
Other Income - Finance	6.9	7.0		7.8		21.6	14.0		22.0
Finance Cost	2.8	1.0		1.1		5.0	25.4		26.3
Exceptional Item Gain / (Loss)	0.0	-0.2		0.0		0.0	-2.3		0.0
РВТ	66.6	58.1	14.6%	68.9	-3.4%	195.6	133.2	46.8%	195.4
PBT Margin	20.7%	21.2%		21.3%		20.9%	17.0%		18.2%
Тах	14.0	14.4		17.4		47.0	1.9		18.8
PAT	52.5	43.7	20.1%	51.5	1.9%	148.6	131.3	13.2%	176.6
PAT Margin	16.3%	16.0%		15.9%		15.9%	16.8%		16.5%
Basic EPS*	8.01	6.56		7.86		22.67	22.16		28.65

#Includes benefit of deferred tax charge for 9MFY24 Rs 34.1 crores





### PATIENT FIRST

Jupiter Life Line Hospitals Limited

CIN: L85100MH2002PLC137908

investor.relations@jupiterhospital.com

 $SGA^{\underline{Strategic\ Growth\ Advisors}}$ 

Strategic Growth Advisors Pvt. Ltd.

CIN: U74140MH2010PTC204285

Rahul Agarwal / Mandar Chavan rahul.agarwal@sgapl.net / mandar.chavan@sgapl.net +91 98214 38864 / +91 96993 82195