where Passion meets Performance



🖂 info@pclindia.in

ili⊨ +91 217 2357645

www.pclindia.in

% +91 9168646531/32/33

CON L24231PN1992PLC067126

#### PCL/SEC/24-25/040

#### 19<sup>th</sup> August 2024

То,	То,
National Stock Exchange of India Limited,	BSE Limited,
"Exchange Plaza" 5 <sup>th</sup> Floor,	Phiroze Jeejeebhoy Towers,
Plot No. C-1, G Block,	Dalal Street,
Bandra Kurla Complex, Bandra (East),	Mumbai - 400001
Mumbai – 400051	
NSE Scrip Code - PRECAM	BSE Scrip Code – 539636

#### Subject: <u>Addendum to our letter number PCL/SEC/24-25/039 dated 17<sup>th</sup> August 2024 submitting</u> <u>Investor Presentation for Quarter ended 30<sup>th</sup> June 2024.</u>

Dear Sir/Madam,

With reference to the captioned subject, we wish to inform you that we have noticed that the figures of EBITDA of Subsidiaries of the Company i.e. MFT and EMOSS were not clearly visible on page 8 of the Investor Presentation due to their colour blending with the graph.

With reference to the above observation and pursuant to Clause 15 of Schedule III, Part A, Para A read with Regulation 30 (2) of Securities and Exchange Board of India (Listing Obligations and Disclosure Requirements) Regulations, 2015, we are submitting the revised Investor Presentation for the Quarter ended 30<sup>th</sup> June 2024 as enclosed below.

You are requested to take the same on record.

Thanking You.

For Precision Camshafts Limited

**Tanmay M. Pethkar** Company Secretary and Compliance Officer Membership No: <u>A53618</u>

### **Precision Camshafts Limited**

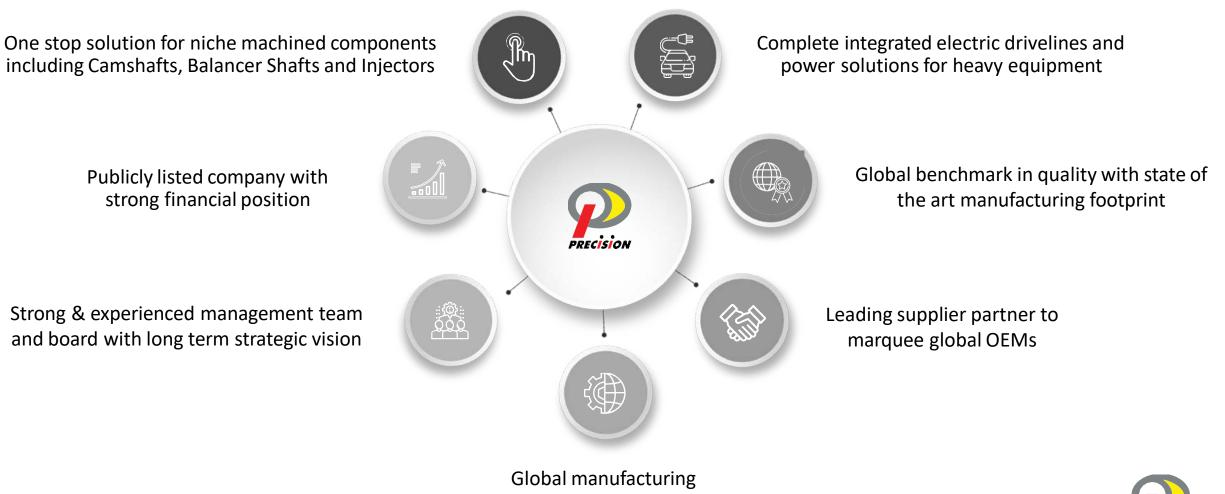
Solapur : D5 MIDC, Chincholi, Solapur, India – 413255
Solapur : E102 MIDC, Akkalkot Road, Solapur, India – 413006
Pune : 3'rd Floor, "Kohinoor B Zone Baner", Mumbai – Bangalore Highway, Baner, Pune – 411045



where **Passion** meets **Performance** 

# Investor Presentation – Q1FY25



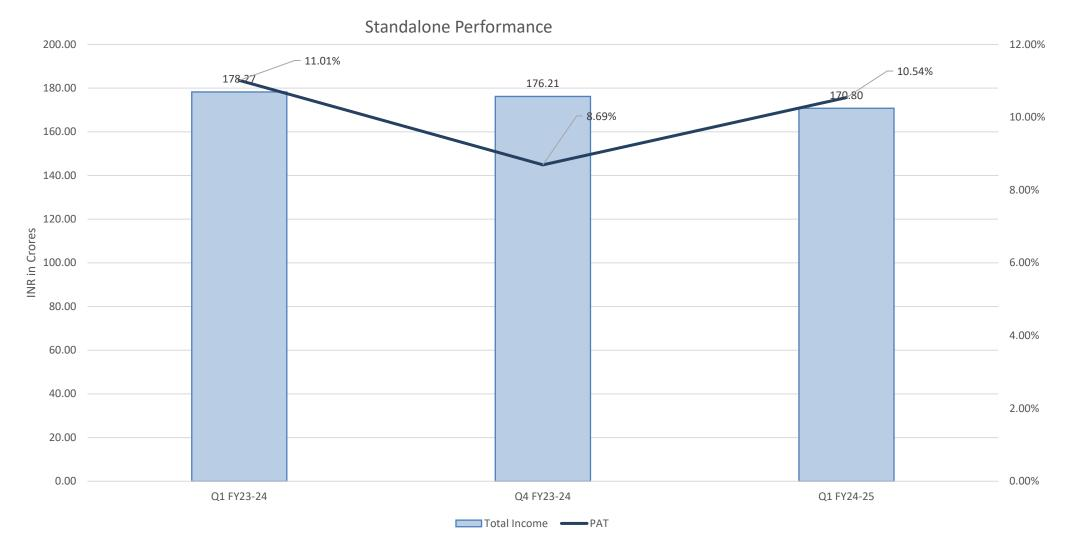


footprint



# Precision Group – Global Footprint





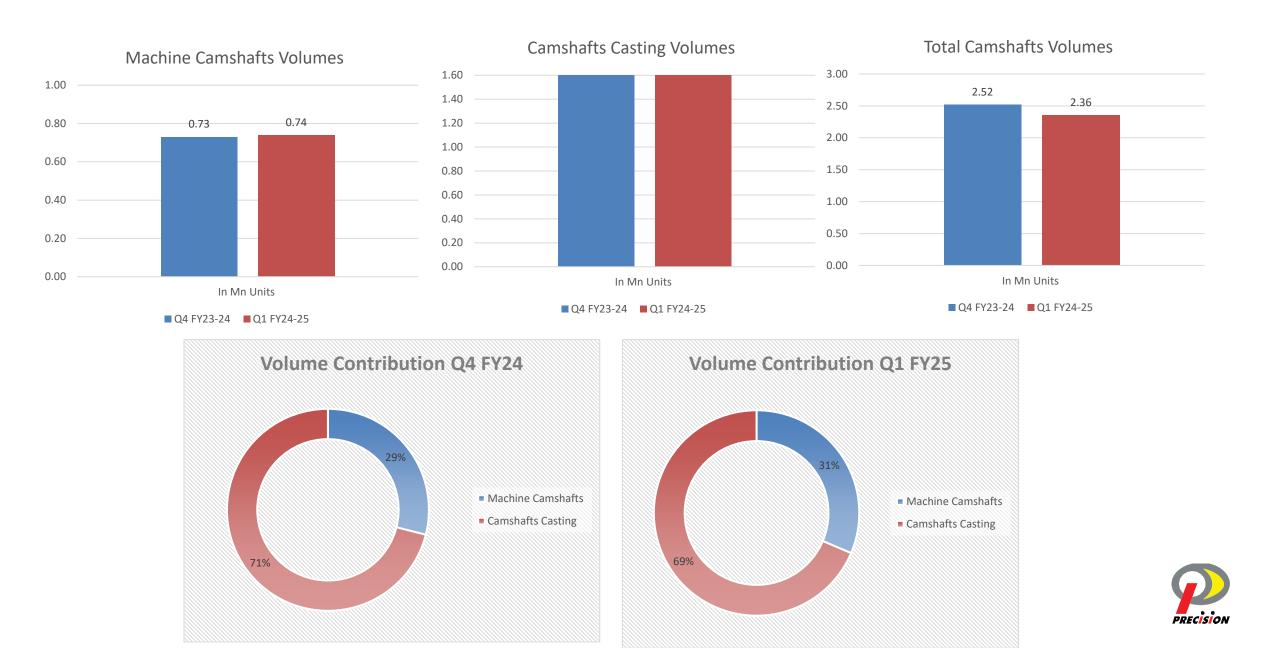


300.00 5% 4.42% 270.25 263.1⁄3 261.81 5% 250.00 4% 4% 200.00 3% INR in Crores 150.00 3% 2% 1.52% 1.28% 100.00 2% 1% 50.00 1% 0.00 0% Q1 FY23-24 Q4 FY23-24 Q1 FY24-25 Total Income — PAT

Consolidated Performance



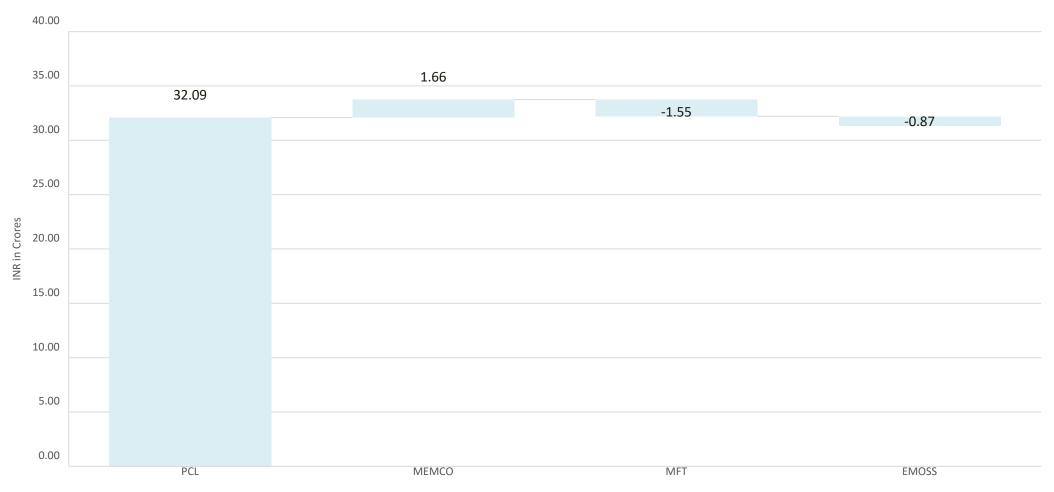
### Machined Camshafts vs Camshafts Casting – Q4FY24 vs Q1FY25



### **Individual Income**







**Individual EBITDA** 



# Disclaimer

Certain statements and opinions with respect to the anticipated future performance of the company in the presentation ("forward - looking statements"), which reflect various assumptions concerning the strategies, objectives and anticipated results may or may not prove to be correct. Such forward -looking statements involve a number of risks, uncertainties and assumptions which could cause actual results or events to differ materially from those expressed or implied by the forward - looking statements. These include, among other factors, changes in economic, political, regulatory, business or other market conditions. Such forward - looking statements only speak as at the date the presentation is provided to the recipient and the company is not under any obligation to update or revise such forward -looking statements to reflect new events or circumstances. No representation or warranty (whether express or implied) is given in respect of any information in this presentation or that this presentation is suitable for the recipient's purposes. The delivery of this presentation does not imply that the information herein is correct as at any time subsequent to the date hereof and the company has no obligation whatsoever to update any of the information or the conclusions contained herein or to correct any inaccuracies which may become apparent subsequent to the date hereof

