



07.11.2024

To,

BSE Limited

Phiroze JeeJeebhoy Towers, Dalal Street, Fort, Mumbai – 400 001

Scrip Code: 543318

Subject: Investor Presentation.

National Stock Exchange of India Limited

Exchange Plaza, Plot no. C/1, G Block, Bandra-Kurla Complex Bandra (E), Mumbai - 400 051 **Trading Symbol: CLEAN**

Dear Sir/Madam,

In accordance with Regulation 30 read with Schedule III of SEBI (Listing Obligations and Disclosure Requirements) Regulations, 2015, Financial Results presentation for the Quarter and half year ended 30th September, 2024 is enclosed.

The aforesaid presentation is also available on the Company's website.

You are requested to take the same on record.

Thanking You.

For Clean Science and Technology Limited

Ruchita Vij Company Secretary

Encl: As above





Clean Science and Technology Ltd.

Investor Presentation



This investor presentation has been prepared by Clean Science and Technology Limited ("CSTL") and does not constitute a prospectus or placement memorandum or an offer to acquire any securities. This presentation or any other documentation or information (or any part thereof) delivered or supplied, should not be deemed to constitute an offer.

No representation or warranty, express or implied, is made as to, and no reliance should be placed on, the fairness, accuracy, completeness or correctness of such information or opinions contained herein. The information contained in this presentation is only current as of its date. Certain statements made in this presentation may not be based on historical information or facts and may be "forward-looking statements", including those relating to the general business plans and strategy of Clean Science and Technology, its future financial condition and growth prospects, future developments in its industry and its competitive and regulatory environment, and statements which contain words or phrases such as 'will', 'expected to', 'horizons of growth', 'strong growth prospects', among many others, or similar expressions or variations of such expressions. These forward-looking statements involve a number of risks, uncertainties and other factors that could cause actual results, opportunities and growth potential to differ materially from those suggested by the forward-looking statements.

Clean Science and Technology Limited may alter, modify, or otherwise change in any manner, the content of this presentation, without obligation to notify any person of such revision or changes. This presentation cannot be copied and disseminated in any manner.



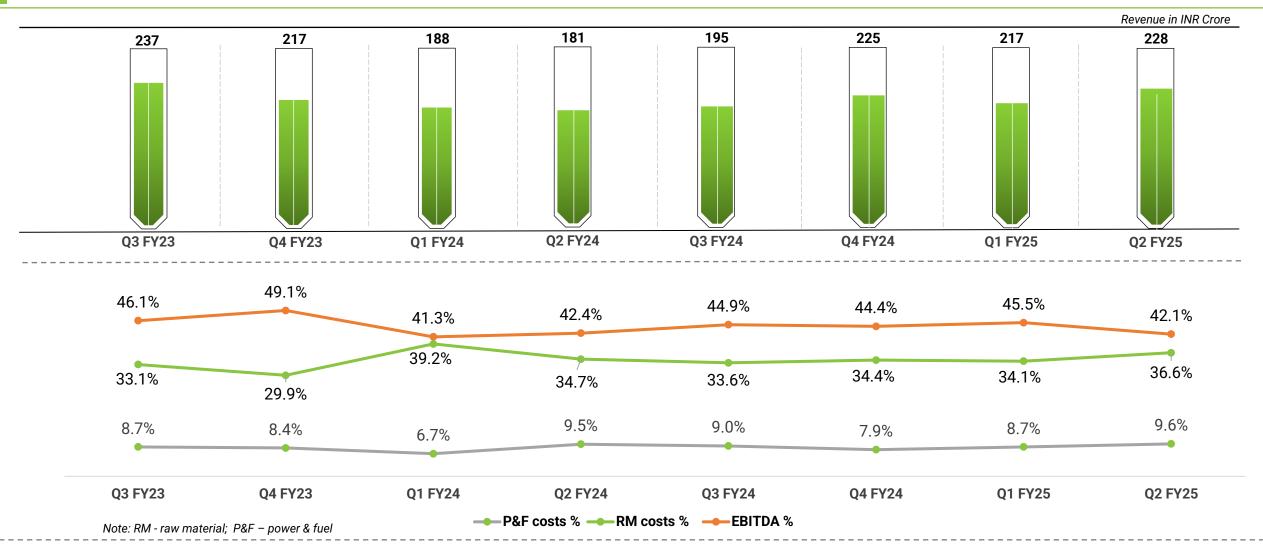


Q2 FY 2025 & H1 FY2025 Update

Q2 FY2025 UPDATE

Volume led y-o-y growth in revenue; EBITDA margins continue to be strong





CAPEX & BUSINESS UPDATE

- > Incurred total capex of ~ Rs. 155 crores during H1 FY2025 primarily towards investment in Clean Fino Chem Ltd. (CFCL), wholly owned subsidiary of CSTL
- > Secured Responsible Care certification for 3 years
- Plans on track to commercialize pharma intermediate during Q3 FY2025

Q2 FY2025 P&L OVERVIEW - STANDALONE

Growth momentum continues on annual basis; steady profitability on sequential basis



P&L (INR Crore)	Q2 FY2025	Q1 FY2025	Q-o-Q (%)	Q2 FY2024	Y-o-Y (%)
Sale of products	224.8	214.7	5%	178.1	26%
Other operating income	3.3	2.7		3.0	
Total Revenue	228.1	217.3	4%	181.1	26%
Raw material expenses	82.3	73.2	13%	61.8	33%
Raw material %	36.6%	34.1%		34.7%	
Other operating expenses	51.1	46.5	10%	10% 43.7	
EBITDA	94.6	97.6	(3)%	75.4	25%
EBITDA %	42.1%	45.5%		42.4%	
Depreciation expenses	11.2	11.1	1% 11.0		2%
Finance costs	0	0.0		0.2	
Other Income	10.4	9.6	8%	5.1	104%
Profit before tax (PBT)	93.7	96.2	(3)%	69.4	35%
PBT %	41.7%	44.8%		39.0%	
Profit after tax (PAT)	67.4	72.1	(7)%	51.9	30%
PAT%	30.0%	33.6%		29.1%	

H1 FY2025 FINANCIAL OVERVIEW - STANDALONE

Strong growth in profitability; healthy cash balance



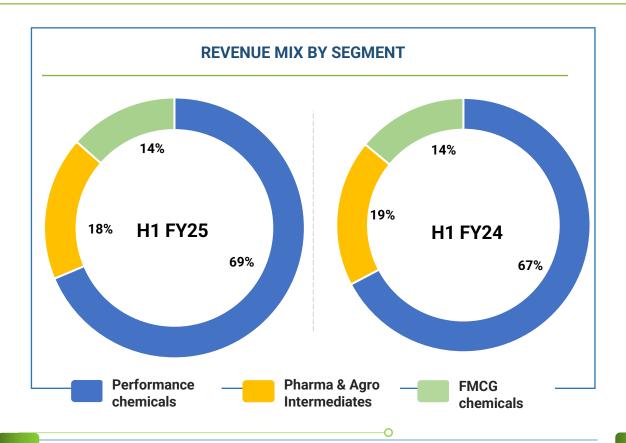
P&L (INR Crore)	H1 FY 2025	H1 FY 2024	Y-o-Y (%)	
Sale of products	439.5	363.3	21%	
Other operating income	5.9	5.9		
Total Revenue	445.4	369.2	21%	
Raw material expenses	155.4	134.4	16%	
Raw material %	35.4%	37.0%		
Other operating expenses	97.6	82.7	18%	
EBITDA	192.4	152.1	26%	
EBITDA %	43.8%	41.9%		
Depreciation expenses	22.3	21.6	3%	
Finance costs	0.1	0.2		
Other Income	20.0	17.4	15%	
Profit before tax (PBT)	190.0	147.7	29%	
PBT %	43.2%	40.6%		
Profit after tax (PAT)	139.6	110.5	26%	
PAT%	31.8%	30.4%		

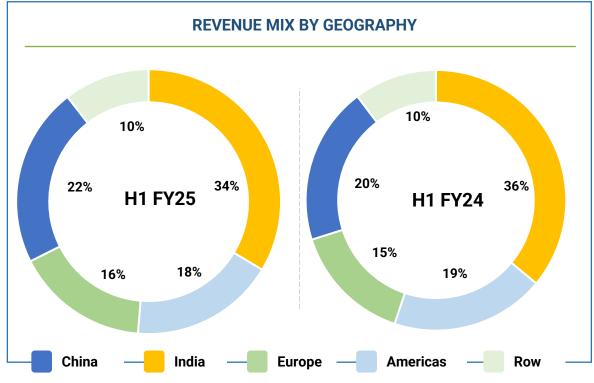
Balance Sheet (INR Crore)	As at 30-Sept2024	As at 31-March-2024					
Assets							
Non-current assets							
Fixed Assets	378.1	396.6					
Capital work-in-progress	2.6	1.8					
Right of use asset	3.8	3.8					
Other non-current assets	526.8	377.5					
Total non-current assets	911.3	779.7					
Current assets							
Inventories	122.3	110.5					
Investments	267.0	292.5					
Trade receivables	179.6	161.8					
Cash and bank balances	10.0	9.0					
Other current assets	10.7	16.9					
Total current assets	589.6	590.8					
Total assets	1,500.8	1,370.5					
Equity	and Liabilities						
Net-worth	1,324.7	1,215.5					
Non-current liabilities							
Borrowings	-	-					
Provisions	0.9	0.6					
Other non-current liabilities	38.1	33.7					
Total non-current liabilities	39.0	34.3					
Current liabilities							
Trade payables	96.7	93.7					
Other current liabilities	40.5	27.0					
Total current liabilities	176.1	120.7					
Total equity and liabilities	1,500.8	1,370.5					

H1 FY2025 - REVENUE PROFILE

Performance segment witnessed strong growth; product mix and geography mix continue to diversify







- Performance segment witnessed strong growth amongst all segments, led by increased volumes
- Pharma and FMCG segment witnessed similar growth which was volume led
- > HALS' sales volume and product mix improving

- China witnessed higher growth amongst all geographies, followed by Europe during H1
- For Q2 FY2025, Americas witnessed higher growth on sequential and y-o-y basis
- Domestic market share is steady

H1 FY2025 FINANCIAL OVERVIEW - CONSOLIDATED

Profitability to increase as the CFCL operations scale up



P&L (INR Crore)	H1 FY 2025	H1 FY 2025 H1 FY 2024	
Sale of products	456.1	363.3	26%
Other operating income	6.1	5.9	
Total Revenue	462.1	369.2	25%
Raw material expenses	167.0	134.4	24%
Raw material %	36.6%	37.0%	
Other operating expenses	110.8	83.9	32%
EBITDA	184.3	150.9	22%
EBITDA %	40.4%	41.5%	
Depreciation expenses	33.3	21.9	52%
Finance costs	0.2	0.3	
Other Income	21.0	19.4	8%
Profit before tax (PBT)	171.9	148.1	16%
PBT %	37.7%	40.8%	
Profit after tax (PAT)	124.6	111.1	12%
PAT%	27.3%	30.6%	

In INR Crore	As at	As at					
III INK CIOIE	30-Sept2024	31-March-2024					
Assets							
Non-current assets							
Fixed Assets	649.8	598.7					
Capital work-in-progress	30.0	57.3					
Right of use asset	36.3	36.6					
Other non-current assets	50.5	46.3					
Total non-current assets	766.6	739.0					
Current assets							
Inventories	147.6	123.7					
Investments	322.8	302.4					
Trade receivables	190.1	163.7					
Cash and bank balances	11.4	10.4					
Other current assets	62.3	59.5					
Total current assets	734.2	659.7					
Total assets	1,500.8	1,398.7					
Equit	y and Liabilities						
Net-worth	1,297.3	1,203.2					
Non-current liabilities							
Borrowings	-	-					
Provisions	1.1	0.8					
Other non-current liabilities	39.1	34.6					
Total non-current liabilities	40.1	35.5					
Current liabilities							
Trade payables	107.7	108.5					
Other current liabilities	55.7	51.6					
Total current liabilities	163.4	160.0					
Total equity and liabilities	1,500.8	1,398.7					





Corporate presentation





- > One of the fastest growing and among the most profitable fine and specialty chemical companies globally. Among the largest manufacturers of certain specialty chemicals developed in-house.
- > Among the few global organizations focused on developing ingenious technologies with unique, innovative, sustainable, and cost-effective catalytic manufacturing processes

















COMPANY EVOLUTION

Continuous R&D and Innovation has led to new product launches on a consistent basis



YEAR	2009	2011	2014	2018	2020	2021	2022	2023	2024
REVENUES (INR Crore)	1	19	120	241	419	512	685	936	789

Commercialized largest plant for Commercialized plant HALS from India 2023 2022 to manufacture P-BQ and TBHQ 2024 Commercialized unique Commercialized 2020 Expanded vapour phase route to plant to capacity of 2021 manufacture Anisole manufacture MEHQ, Guaiacol Backward integration HALS 770 & 701 and BHA by 50% for flagship products Technocrat Promoters Commercialized collaborated to develop unique technology to novel, clean and sustainable Commercialized chemical processes manufacture unique catalytic 2018 DCC > Aligned to the philosophy, technology to 2014 Company was named as manufacture 4-MAP Clean Science and Technology 2009 Commercialized unique 2011 catalytic forward integration to 2006 Commercialized unique manufacture BHA catalytic technology to manufacture MEHQ and Guaiacol

DIVERSIFIED PRODUCT PROFILE SERVING CRITICAL END-USER INDUSTRIES

Largest capacity in the world for our flagship products



PERFORMANCE CHEMICALS





MEHQ (Monomethyl Ether of Hydroquinone)

- Used as polymerization inhibitor in acrylic acids, acrylic esters, super absorbent polymers (diapers and sanitary pads)
- > Pre-cursor for agrochemical industry



in World & India



BHA (Butylated Hydroxy Anisole)

Used as anti-oxidant in food and feed industry



in World & India



AP (Ascorbyl Palmitate)

> Used in infant food formulations, breakfast cereals and cosmetics



in World & India



TBHQ (Tertiary Butyl Hydroquinone)

> Stabilizer in oil industry



in World & India



HALS (Hindered Amine light Stabilizers)

- HALS 701 is used in water treatment
- > HALS 770, 622, 944, 119, 783 is used for UV stabilization in a variety of polymers



in India

PHARMA AND AGRO INTERMEDIATES





Guaiacol

- Pre-cursor to manufacture APIs for cough syrup (pharma industry)
- > Key raw material to produce Vanillin



in World



in India



DCC (Dicyclohexyl Carbodiimide)

> Used as reagent in anti-retroviral



in World



in India



Veratrole

Intermediate in agrochemical industry



Amongst largest in India



p-BQ (Para Benzoquinone)

> Intermediate in agrochemical industry



in World



in India

FMCG CHEMICALS





4-MAP (4-Methoxy Acetophenone)

Used in UV blocker in sunscreens (cosmetics industry)



in World & India



Anisole

- Precursor to perfumes, insect pheromones, pharmaceuticals
- Majority of Anisole produced is used for captive consumption



in World & India

KEY DIFFERENTIATORS THAT ADD VALUE

Unique benefits that set our business apart from competition





INNOVATION

Strategic process innovation and new product development driven by a strong in-house R&D team



GLOBAL LEADERS

Among the largest producers globally of critical specialty chemicals with diversified applications



PREFERRED PARTNER OF CHOICE

Strong and long term relationships with a well diversified marquee customer base



STATE-OF-THE-ART

Multiple, automated manufacturing facilities with zero liquid discharge and strong focus on EHS



PROMOTERS

Technocrat promoters supported by an experienced workforce with extensive domain knowledge



FORMULATION

Unique, innovative, sustainable and costeffective catalytic manufacturing process



STATISTIC

Strong and consistent financial performance



Research and Development team's focus areas



Enhance our existing catalyst systems to further optimize yield and selectivity



Expand product portfolio in the performance chemical segment



Develop products with high demand which are produced by limited manufacturers globally

COMPETENCY ACROSS ~10+ CHEMISTRIES

Hydroxylation Hydrogenation

Grignard Reaction Chlorination

Oxidation Polymeric Reaction

Alkylation Esterification

Catalysis Halogenation

BACKED BY DIVERSE TECHNOLOGY

Continuous flow reaction

Vapour phase reaction

Tri-phasic reaction

Fixed bed reaction

LED BY EXEMPLARY R&D TEAM

March 2018 March 2024

1 PhD 9 PhDs

22 scientists 90 scientists

4 independent R&D labs with pilot facility

COHESIVE AND TECHNOCRAT PROMOTERS

Strong visibility on longevity of Promoters' engagement in the business





ASHOK BOOB
Managing Director
Key functions: Projects,
Manufacturing Capabilities

Over **28** years of work experience in the chemical industry.

Industry experience of over 5 decades

Bachelor of Chemical Engineering – Institute of Chemical Technology, Mumbai, India (formerly known as UDCT)



SIDDHARTH SIKCHI Executive Director Key functions: Marketing, R&D

Over **18** years of experience in the chemical industry.

Bachelor of Chemical Technology – Institute of Chemical Technology, Mumbai, India (formerly known as UDCT)

Master of Science in Organic Chemistry – University of Manitoba, Canada.



KRISHNA BOOB Executive Director Key functions: Public relations, Purchase

Over **23** years of expertise in the chemical industry.

Industry experience of over 5 decades

Bachelor of Pharmacy – University of Mumbai, India



PARTH MAHESHWARI
Executive Director
Key functions:
Business operations

Over **9** years of work experience in the chemical industry.

Bachelor of Chemical Engineering – Pune University, India

MBA - Babson College, USA

ROBUST CORPORATE GOVERNANCE

Distinguished Board of Directors and reputed financial market participants underscore sound governance



PROFILE OF NON-EXECUTIVE, INDEPENDENT DIRECTORS ON THE BOARD



PRADEEP RATHI

Chairman and Non-Executive Director B.Sc, M.S. (MIT, USA) MBA (Columbia, USA)

Chairman - Sudarshan Chemicals



PROF. G. D. YADAV

Non-Executive, Independent Director

B.Chem. Engineering, Ph.D Technology



Sanjay Kothari

Non-Executive, Non-Independent Director

B.Com (University of Calcutta)
Member of ICAI and ICSI



KEVAL DOSHI

Non-Executive, Independent Director B.Com. (University of Mumbai) Member of ICAI

Erstwhile Partner at Ernst & Young LLP



MADHU DUBHASHI

Non-Executive, Independent Director

PG in Business Administration (IIM Ahmedabad)

Balanced board ensures transparency and accountability

Highly experienced and diversified non-executive directors, are also board members of other reputed listed companies

Mr. Pradeep Rathi, Prof. G. D. Yadav, and Mr. Sanjay Kothari have been Board members for over a decade More than 1/3rd Board members are independent Non-executive directors form majority of all committees

Separate Chairman & Managing Director

CONTINUED COMMITMENT TOWARDS SUSTAINABILITY AND ESG

Sustainability and ESG initiatives are embedded in our long term growth strategy





ENVIRONMENT EMPATHY (E)

- Utilize resources efficiently, reduce waste and minimize emissions as part of our sustainability commitment
- > We aim to plant more than 50,000 trees over the next five years
- > 19.4 MW of solar capacity. Share of renewable energy in power consumption at 65%.
- > Reduced GHG emission by 3.5% y-o-y
- > Reduced water consumption by 2.3% y-o-y
- > Reduced energy consumption by 1.3% y-o-y

SOCIAL RESPONSIBILITY (S)

- > Total contribution towards CSR activities during last 3 years is INR 16 crores
- Health, safety and wellbeing of employees is integral part of all our activities
- Continual improvement in safety measures have resulted in zero casualties till date
- Our key initiatives include regular safety audits, safety trainings and health checkups among others



CORPORATE GOVERNANCE (G)

- > Highly experienced, competent and balanced Board driving corporate ethics and values
- > Long term & short term ratings by CRISIL are AA- (Stable) and A1+ respectively
- > Dividend track record with defined dividend payout policy
- > Received Maharashtra State Export award for 4 consecutive years
- > No auditor qualification or re-statements of financial statements till date

FOCUS ON SUSTAINABILITY



GreenCo Certificate





Together for Sustainability

Reduce

ecovadis



Recycle



Ecovadis

Reuse

FOCUS ON CSR ACTIVITIES

Healthcare



Vocational Skills



Environment Sustainability



Relief



Education

FOCUS ON GOVERNANCE



Audit Committee



Nomination And Remuneration Committee



Relationship Committee



Risk Management Committee

Corporate Social Responsibility Committee

ADVANCED MANUFACTURING FACILITIES DESIGNED BY IN-HOUSE ENGINEERING TEAM

3 independent functional units under CSTL at Kurkumbh Industrial Area, Maharashtra with dedicated lines for each product





UNIT 1

7 plants
Total area – 30,000 sq.m

UNIT 2

4 plants

Total area – **23,337 sq.m**

NO plant closure notice received from pollution control board

All Units are **ISO 9001**, **ISO 14001** and **ISO 45001** certified

Sustainable processes ensures **zero liquid discharge (ZLD)** facility



UNIT 3

5 plants

Total area – **40,343 sq.m**

- Multiple dedicated plants for key products. To that extent, each plant is immune to challenges in other plants
- > Independent plants for catalysts
- > Each unit has a separate R&D facility, warehouse, engineering and utility section

COMMERCIALIZED LARGEST FACILITY FOR HALS FROM INDIA

Largest facility of Clean Science Group housed in its wholly owned subsidiary, Clean Fino Chem Ltd. at Kurkumbh Industrial Area, Maharashtra







UNIT 4

Commercialized in March 2024

Total area – 1,32,700 sq.mtrs. (34 acres)

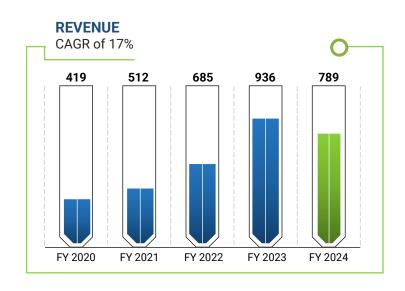
Cost advantage - Tax incentive

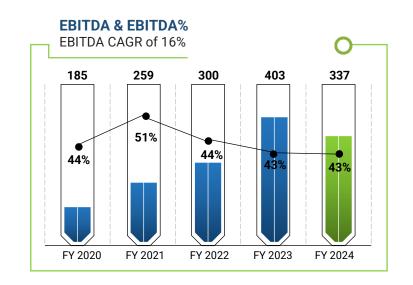
Sizeable benefits of integrated facility

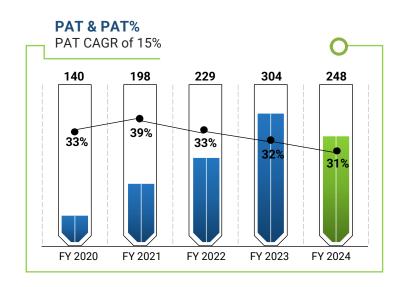
STRONG FINANCIAL PERFORMANCE

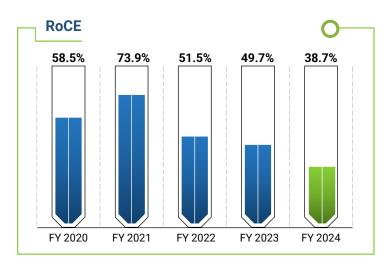
Resilient performance demonstrated over business cycles maintaining a debt free balance sheet



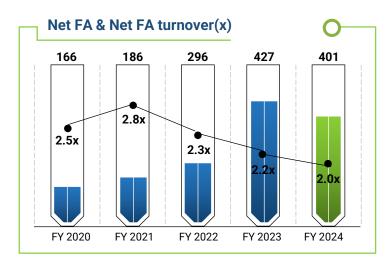












Note: RoCE = EBIT (ex. Other income)/capital employed (Gross FA + Working Capital); RoNW = PAT as % of net worth

Net Fixed Asset Turnover = Revenue from Operations/Net Fixed Assets; Net Fixed Assets include Property, plant and equipment, Right-of-use asset & Intangible Assets
(Nos. in INR crore)



FOCUS ON ESG AND SUSTAINABILITY

Capitalise on our core philosophy of clean and green chemistry to address opportunities arising from the shift in demand to sustainable chemistry.

STRENGTHEN IN INDIA

Focus on import substitution

export customers across

geographies

AND EXPAND GLOBALLY

opportunities in India and add new



SIGNIFICANT GREENFIELD CAPEX

Planned capex on track for commercialising new series of products

ADD NEW COMPETENCIES

Adding new chemistries and process technologies with significant focus on high value products that limited manufacturers produce globally

NEW PRODUCT DEVELOPMENT

Strategic investments towards developing products for new range of speciality chemicals that find applications across diverse and fast growing end user industries



THANK YOU

For further information, please contact:

PRATIK BORA

Email: pratik@cleanscience.co.in



Clean Science and Technology Limited

Website: https://www.cleanscience.co.in/