

GPT Healthcare Limited

Regd. Office: GPT Centre, JC-25, Sector III, Salt Lake, Kolkata – 700 106, India CIN : L70101WB1989PLC047402 Phone : +91-33-4050-7000, Email : info@gptgroup.co.in , Visit us: www.gptgroup.co.in

GPTHEALTH/CS/SE/2024-25

November 14, 2024

The Department of Corporate Services	National Stock Exchange of India Limited
BSE Limited,	Exchange Plaza, Plot no. C/1, G Block,
Phiroze Jeejeebhoy Towers,	Bandra-Kurla Complex, Bandra (E),
Dalal Street	Mumbai - 400 051
Mumbai - 400001	Scrip Symbol: GPTHEALTH
Scrip Code: 544131	
· ·	

Dear Sir/Madam

Subject: Investor Presentation:

In compliance with Regulation 30 read with Part A of Schedule III of the SEBI (Listing Obligations and Disclosure Requirements) Regulations, 2015, please find attached herewith a copy of Investor Presentation for the 2nd quarter and half year ended September 30, 2024 for dissemination to general public and Investors.

Kindly take the aforesaid information on record and oblige.

For GPT Healthcare Limited

Ankur Sharma Company Secretary and Compliance Officer M. No A31833

Encl: A/a



GPT Healthcare Limited

Investor Presentation - Q2 & H1FY25

NSE: GPTHEALTH | BSE: 544131



Safe Harbour



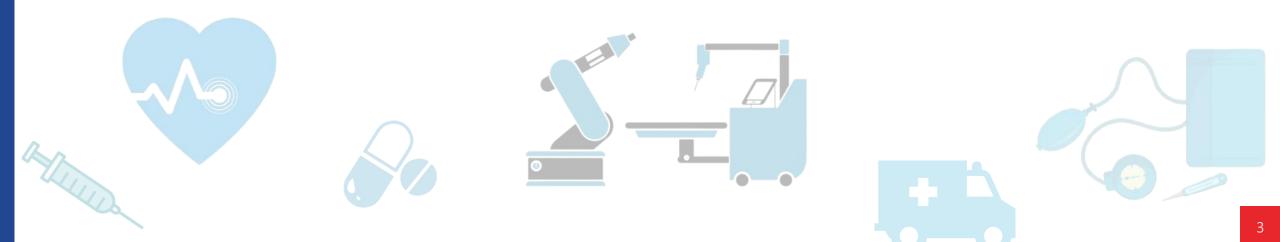
This presentation and the accompanying slides (the "Presentation"), which have been prepared by **GPT Healthcare Limited** (the "Company"), have been prepared solely for information purposes and do not constitute any offer, recommendation or invitation to purchase or subscribe for any securities, and shall not form the basis or be relied on in connection with any contractor binding commitment whatsoever. No offering of securities of the Company will be made except by means of a statutory offering document containing detailed information about the Company

This Presentation has been prepared by the Company based on information and data which the Company considers reliable, but the Company makes no representation or warranty, express or implied, whatsoever, and no reliance shall be placed on, the truth, accuracy, completeness, fairness and reasonableness of the contents of this Presentation. This Presentation may not be all inclusive and may not contain all of the information that you may consider material. Any liability in respect of the contents of, or any omission from, this Presentation is expressly excluded

Certain matters discussed in this Presentation may contain statements regarding the Company's market opportunity and business prospects that are individually and collectively forward-looking statements. Such forward-looking statements are not guaranteeing of future performance and are subject to known and unknown risks, uncertainties and assumptions that are difficult to predict. These risks and uncertainties include, but are not limited to, the performance of the Indian economy and of the economies of various international markets, the performance of the industry in India and world-wide, competition, the company's ability to successfully implement its strategy, the Company's future levels of growth and expansion, technological implementation, changes and advancements, changes in revenue, income or cash flows, the Company's market preferences and its exposure to market risks, as well as other risks. The Company's actual results, levels of activity, performance or achievements could differ materially and adversely from results expressed in or implied by this Presentation. The Company assumes no obligation to update any forward-looking information contained in this Presentation. Any forward-looking statements and projections made by third parties included in this Presentation are not adopted by the Company and the Company is not responsible for such third-party statements and projections.







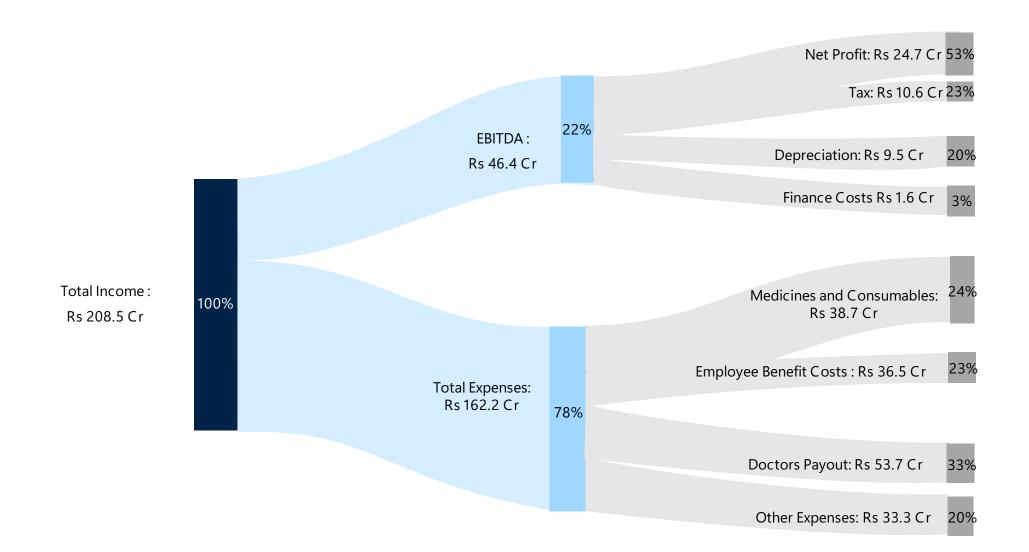
Q2 & H1FY25 Performance

Robust Performance Continues – Q2 & H1FY25





- ARPOB stood at Rs. 36,676 in Q2 FY25, and at Rs. 36,585 in H1FY25, from Rs. 32,979 in Q2FY24
- ALOS decreased to 3.51 for H1 FY25, further optimizing our operations
- The company declared dividend first interim dividend of Re 1 per share. The Record Date for the same has been fixed on November 28, 2024.



Hospital wise Performance – Q2 & H1FY25



Data as of Q2FY25		Bed Capacity		pancy Rate %)	ARPOB (Rs Per day)		
	Commission	(No. of Beds)	Q2FY25	H1FY25	Q2FY25	H1FY25	
Salt Lake Hospital	2000	85	59.8%	58.0%	39,172	39,491	
Agartala Hospital	2011	205	47.3%	46.9%	33,105	32,423	
Dum Dum Hospital	2013	155	70.8%	70.2%	41,406	41,076	
Howrah Hospital	2019	116	44.4%	40.9%	31,842	32,285	
Total		561	55.1%	53.8%	36,840	36,676	

Profit & Loss Highlights – Q2FY25



Particulars (Rs Cr)	Q2FY25	Q2FY24	YoY	Q1FY25	QoQ	H1FY25	H1FY24	ΥοΥ
Revenue from operations	105.7	108.0	-2.1%	97.8	8.1%	203.5	204.2	-0.3%
Other Income	2.8	1.1	154.5%	2.2	27.3%	5.0	2.5	101.6%
Total Income	108.5	109.1	-0.5%	100.1	8.4%	208.5	206.7	0.9%
Cost of materials consumed	20.3	22.4	-9.3%	18.4	10.4%	38.7	42.5	-8.9%
Employee benefits expense	17.7	17.4	1.9%	18.7	-5.2%	36.5	34.7	5.2%
Other expenses	44.2	43.5	1.6%	42.8	3.2%	87.0	83.4	4.3%
EBITDA	26.3	25.7	2.2%	20.2	30.0%	46.4	46.2	0.4%
EBITDA Margin	24.2%	23.6%	60 bps	20.2%	400 bps	22.2%	22.3%	-10 bps
Depreciation and amortisation expenses	4.8	4.4	9.1%	4.7	2.1%	9.5	8.7	9.0%
Finance Costs	0.7	1.8	-58.9%	0.9	-17.8%	1.6	3.8	-57.9%
Profit before tax	20.7	19.5	6.3%	14.7	41.0%	35.3	33.6	5.1%
Tax expense	5.9	6.0	-1.7%	4.7	25.5%	10.6	10.2	3.6%
РАТ	14.8	13.5	9.9%	10	48.3%	24.7	23.5	5.2%
PAT Margin	13.7%	12.4%	130 bps	10.0%	370 bps	11.9%	11.4%	50 bps
EPS (Rs per Share)	1.8	1.7	5.9%	1.2	50%	3.0	2.9	3.4%



Existing Hospitals

- ✓ New offering at Agartala Hospital: : Plans to open a new Cancer Care Department (Radiation Oncology) which is likely to be commissioned in FY25. It will the only one such unit in whole of Tripura.
- ✓ Ramp up Occupancy at Agartala and Howrah Hospitals: Plans to ramp up the current occupancy rate of 50% to optimum rate of 70-75%.

New Hospital

✓ Setting up hospitals on Asset-light basis where investment in land and building construction would be borne by the owner and the developer of the land in return for periodic rent payments:

Raipur, Chhattisgarh – 160 Beds; Estimated cost of Rs 55 Cr; Likely commencement in Q4FY25

 Plan to expand operations to other Tier II cities of near states such as Uttar Pradesh, Assam, and Odisha



Continued Investment in Infrastructure

- ✓ Installed cutting-edge robotic surgical technology in Salt Lake Hospital and performed 480+ robotic surgeries
- ✓ To commence orthopedic robotic surgeries at the Howrah Hospital in FY25.
- ✓ Set up a 3D imaging to enable interventional neurology cases at Dum Dum Hospital

ILS-MyHealth: Healthcare mobile app, to allow patients seamlessly book appointments and access medical information on a real time basis

Installed HMIS: Software to create an internal digitalized system for maintaining electronic medical records



Company Overview

GPT Healthcare – Key regional corporate healthcare companies in Eastern India



✓ Strategically located in Densely Populated Micro Markets of Kolkata and Howrah, and Agartala

✓ Established Right-Sized, Full-Service Hospitals according to each sub-region, aids High Return on Capital





Salt Lake Hospital (Year 2000)



Total 85 Beds, including 17 Beds across ICUs and HDUs along with 3 OTs



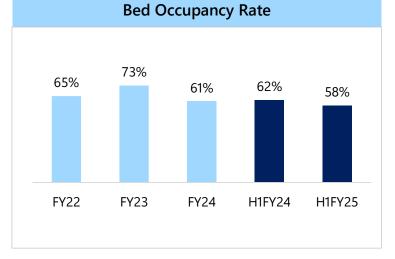
The Department of Minimal Access Surgery is **accredited by National Board of Examinations** for training of post-graduate surgeons under the Fellowship of National Board in Minimal Access Surgery

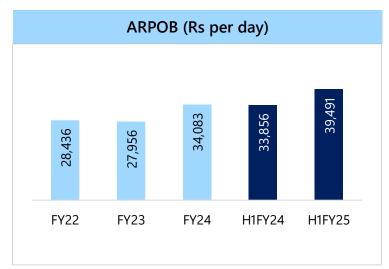


Awarded the title of 'Center of Excellence in Metabolic and Bariatric Surgery', by Surgical Review Corporation, USA & Received the 'Ananda Swasthya Samman 2022' from Ananda Bazar Patrika for excellence in customer care and support



Conducted various specialty surgeries including bariatric surgeries



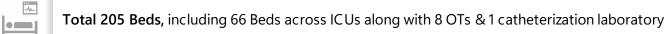


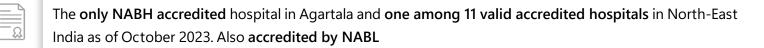






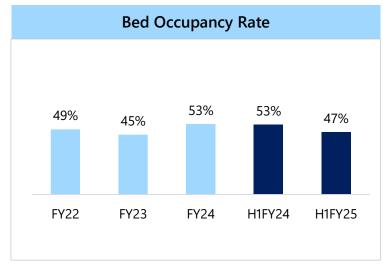
Agartala Hospital (Year 2011)

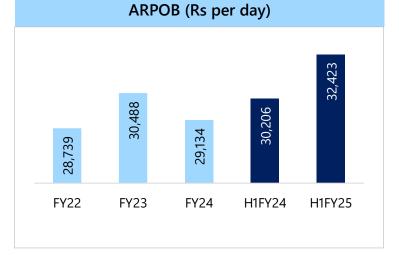




Received the **'Excellence in Community Engagement Award**' in 2021 from the Association of Healthcare Providers

Credited with having performed surgeries like **congenital heart disease** and **cochlear implant operations** on infants















Total 155 Beds, including 53 Beds across ICUs and HDUs along with 4 OTs &1 catheterization laboratory



NABH accredited and NABL accredited for complying with ISO 15189:2012 standards in the field of medical testing

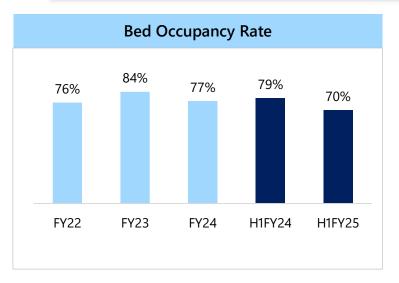


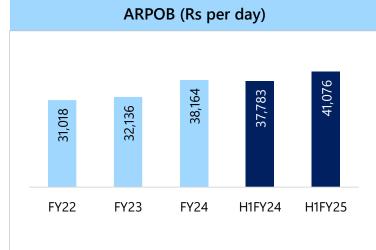
Recognized by the CII for Excellence in Nursing for their efforts, commitment and contribution during the COVID-19 pandemic



Licensed to perform renal transplants and performed 190 such surgeries in FY24







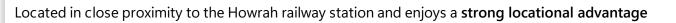


Howrah Hospital (Year 2019)

-4/-

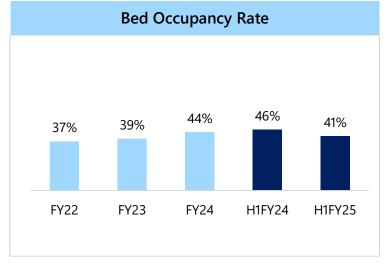
•

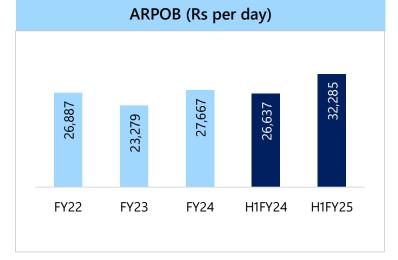
Total 116 Beds, including 43 Beds across ICUs and HDUs along with 3 OTs &1 catheterization laboratory



Recognized by the CII for Excellence in Nursing for their efforts, commitment and contribution during the COVID-19 pandemic

Immense potential in the region with the closest hospital being more than 5 km away





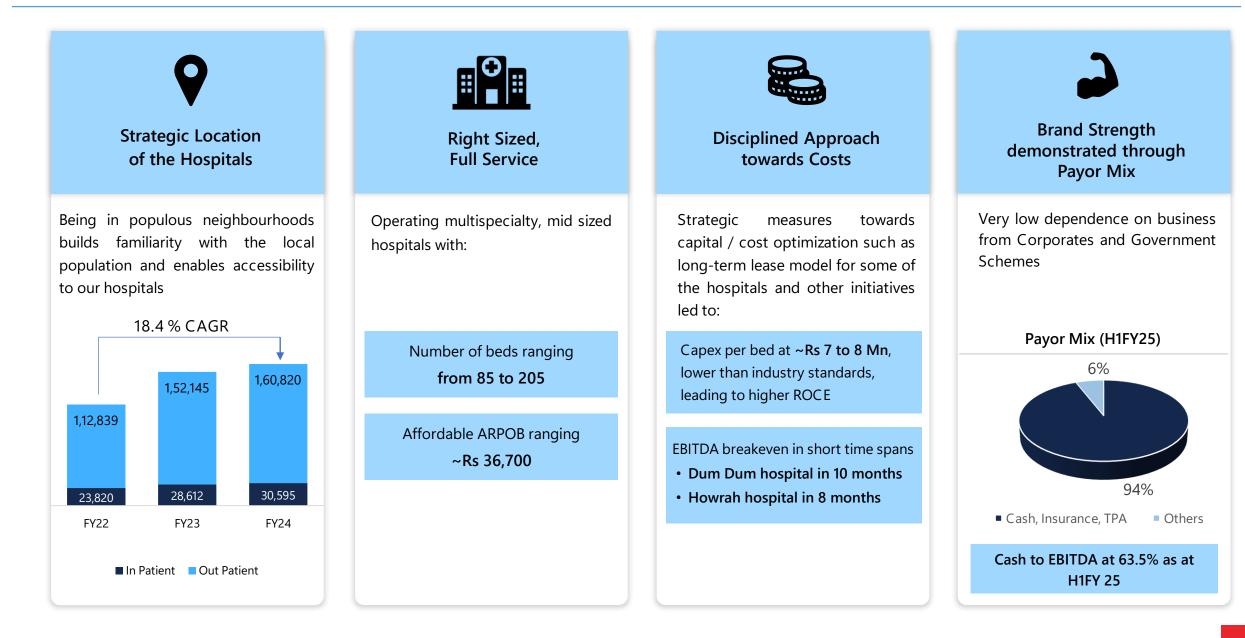






Business Highlights



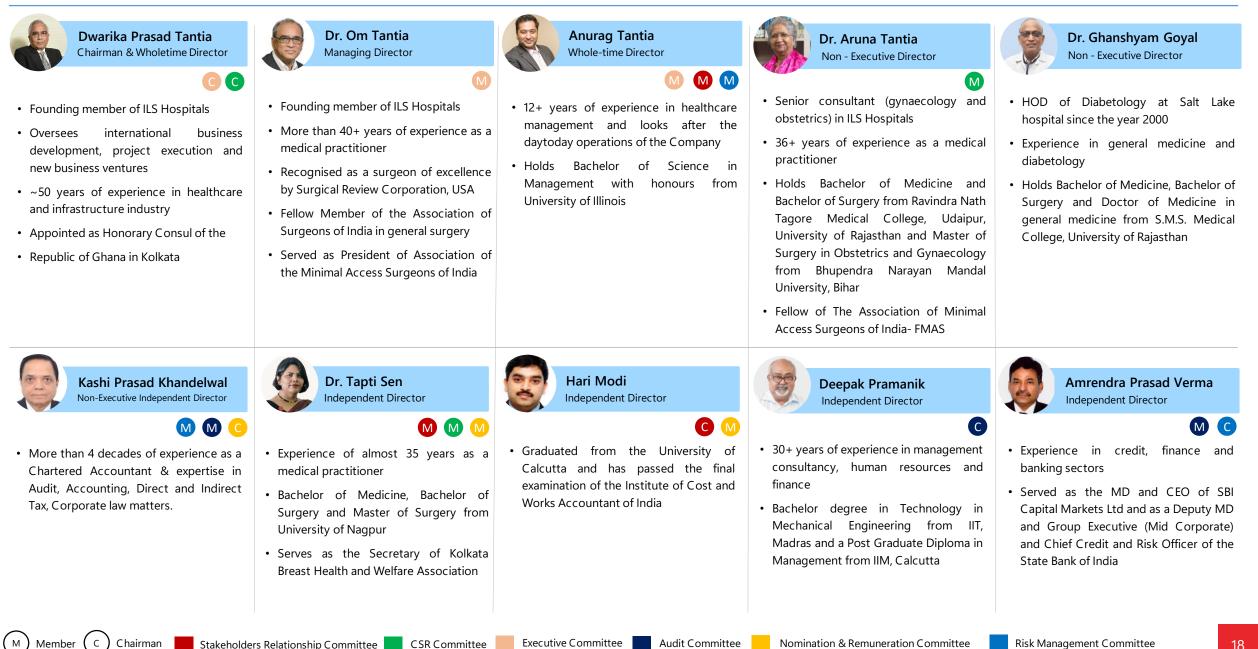


Professional and experienced leadership – Board of Directors

С

Member

Chairman

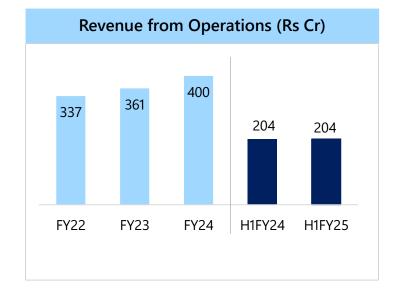


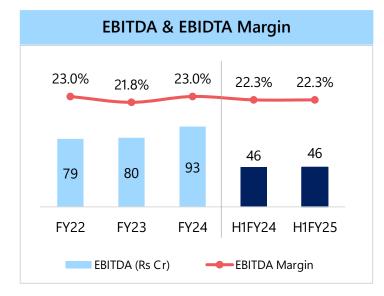
18

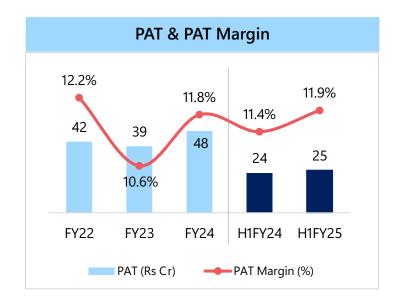
Annual Performance

Key Financial Metrics





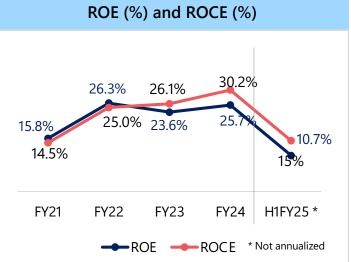




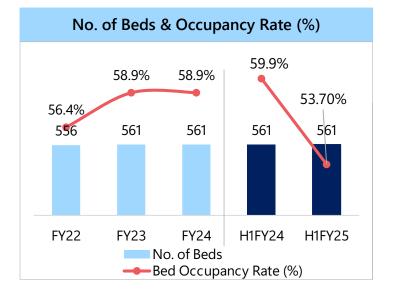
-0.15x

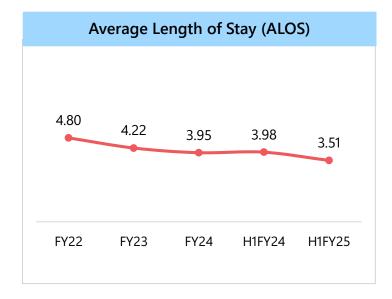
H1FY25

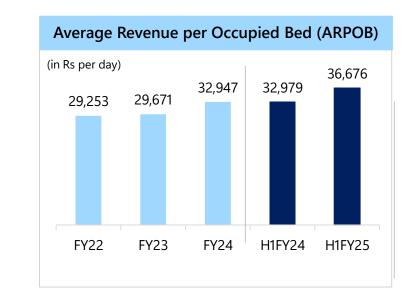


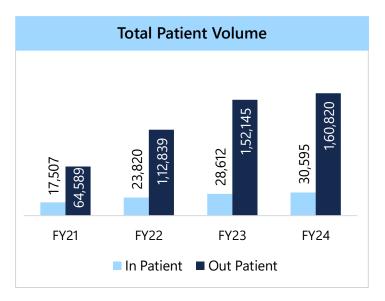


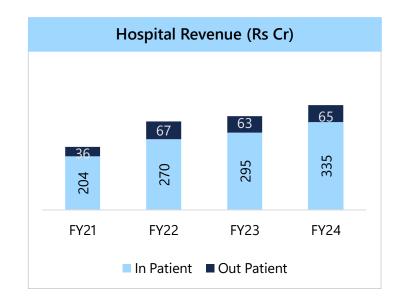












Profit & Loss



Particulars (Rs Cr)	FY23	FY24	H1FY25
Revenue from operations	361.0	400.2	203.5
Other Income	5.7	5.3	5.0
Total Income	366.7	405.5	208.5
Cost of materials consumed	75.9	83.0	38.7
Employee benefits expense	62.0	68.9	36.5
Other expenses	148.8	160.5	87.0
EBITDA	80.0	93.1	46.4
EBITDA Margin	21.8%	23.0%	22.2%
Depreciation and amortisation expenses	14.9	18.0	9.5
Finance costs	9.2	7.1	1.6
Profit before tax	56.0	68.0	35.3
Tax expense	17.0	20.3	10.6
РАТ	39.0	47.8	24.7
PAT Margin	10.8%	11.8%	11.9%
EPS (Rs per Share)	4.9	6.0	3.0

Balance Sheet



Assets (Rs Cr)	Mar-23	Mar-24	Sep-24
PPE	203.7	201.1	198.7
Other Non-Current Asset	36.6	45.1	55.4
Investments	5.2	19.2	22.9
Non-Current Assets	245.5	265.4	277.0
Inventories	8.9	8.2	9.1
Debtors	20.7	24.3	28.2
Cash Eq. and Bank	8.9	9.1	4.5
Loans	23.3	11.2	0.8
Investments	8.3	11.2	16
Other Current Assets	11.2	16.2	11.2
Current Assets	81.3	80.1	69.8
Total Assets	326.8	345.5	346.8

Liabilities (Rs Cr)	Mar-23	Mar-24	Sep-24
Share Capital	79.9	82.1	82.1
Other Equity	85.5	136.4	148.9
Total Equity	165.4	218.5	231
Borrowings	40.3	3.6	2.3
Lease Liabilities	16.5	15.3	15.4
Other Non-Current Liabilities	22.8	30.9	34.4
Non-Current Liabilities	79.6	49.8	52.1
Borrowings	24.4	8.7	6.8
Trade Payables	33.4	37.3	36.8
Provisions	8.2	1.5	2.2
Other Financial Liabilities	10.2	20	9.3
Other Current Liabilities	5.6	9.7	8.6
Current Liabilities	81.8	77.2	63.7
Total Liabilities	326.8	345.5	346.8

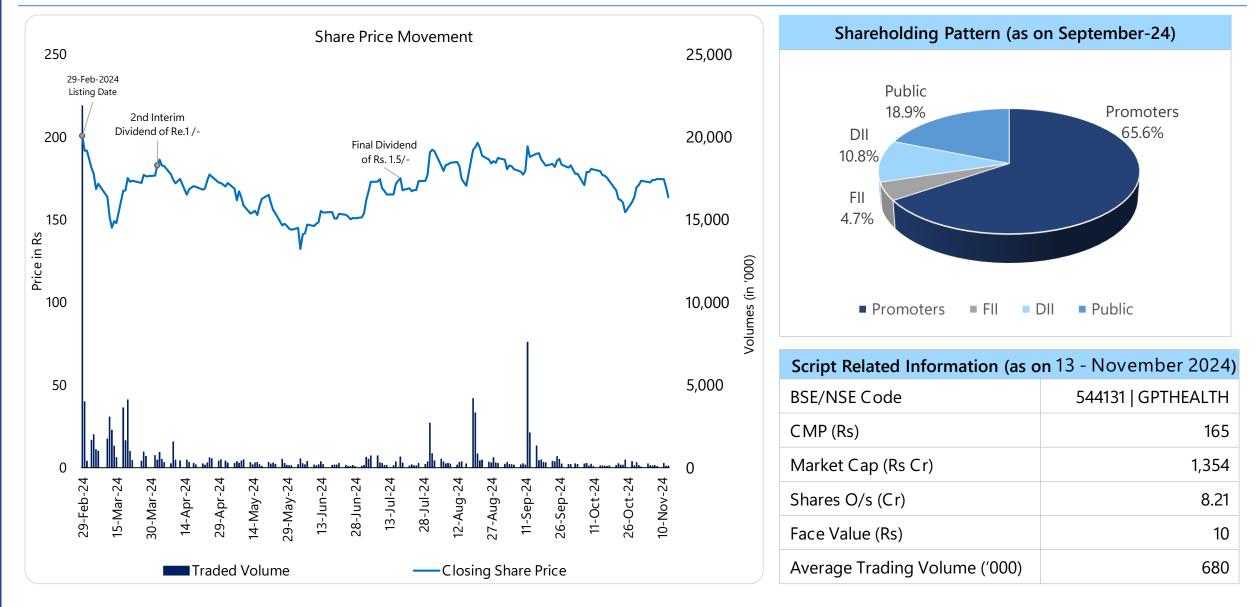
Cash Flow Statement



Particulars (in Cr)	Mar-23	Mar-24	Sep-24
Cash Flow from Operating Activities			
Profit before Tax	56.0	68.0	35.4
Adjustment from Non-Operating Items			
Operating Profit before Working Capital	74.6	90.0	44.1
(Increase)/decrease in Inventories	-1.6	0.8	-0.9
(Increase)/decrease in Trade Receivables	-7.7	-5.4	-5.8
(Increase)/decrease in Payables & other Adjustments	11.4	-1.5	21.4
Cash generated from Operations	76.6	83.8	29.4
Less: Direct Taxes Paid	-10.3	-15.0	-4.7
Net Cash from Operating Activities	66.4	68.8	24.7
Net Cash flow from Investing Activities	5.2	-25.2	-4.5
Net Cash flow from Financing Activities	-73.2	-48.5	-18.7
Net increase/(decrease) in Cash & Cash Equivalent	-1.7	-4.9	1.6
Add: Cash and Cash Equivalents as at 1st April	8.3	6.6	1.7
Cash and Cash Equivalents as at 31st March	6.6	1.7	3.3

Stock Information





Thank vou



GPT Healthcare Limited

CIN No.: U70101WB1989PLC047402

Mr. Anurag Tantia, Executive Director anurag@gptgroup.co.in

<u>ghl.cosec@gptgroup.co.in</u> For more details : <u>www.ilshospitals.com</u>



Stellar IR Advisors Pvt. Ltd.

Contact No.: 022 62398024

Ms. Pooja Sharma pooja.sharma@stellar-ir.com

Mr. Akhilesh Gandhi akhilesh@stellar-ir.com