Avenue Supermarts Limited

Plot No. B-72 & B-72A, Wagle Industrial Estate, Thane (West), Maharashtra, India - 400 604

Tel.: 91 22 33400500 • e-mail: info@dmartindia.com • Website: www.dmartindia.com

11th January, 2025

To,

BSE Limited

Corporate Services Department Phiroze Jeejeebhoy Towers, Dalal Street, Mumbai – 400 001

BSE Scrip Code: 540376

The National Stock Exchange of India Ltd.

Corporate Communications Department "Exchange Plaza", 5th Floor, Bandra – Kurla Complex, Bandra (East), Mumbai – 400 051

NSE Scrip Symbol: DMART

Sub: Investor Presentation

Dear Sir/ Madam,

Please find enclosed herewith Investor Presentation of the Company for the period ended 31st December, 2024.

Kindly take the same on your record.

Thanking you.

Yours faithfully,
For **Avenue Supermarts Limited**

Ashu Gupta
Company Secretary & Compliance Officer

Encl: As above



Corporate Presentation



9M FY 2025





Table of Contents



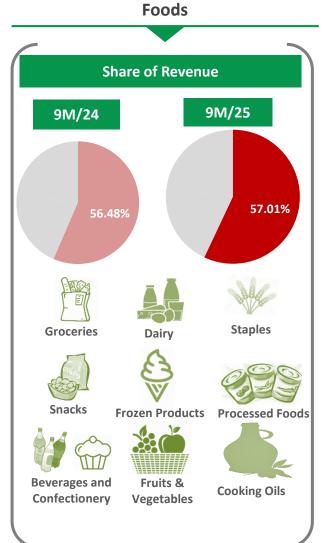
- 1. Business Overview
- 2. Operating Summary
- 3. Financial Summary



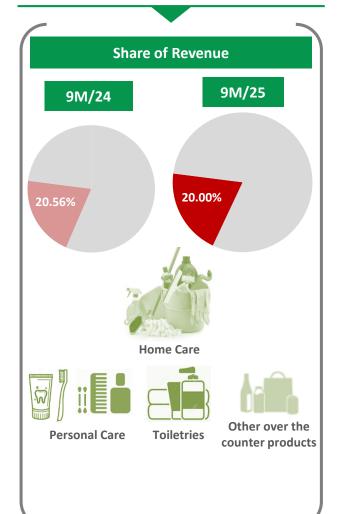
Business Overview



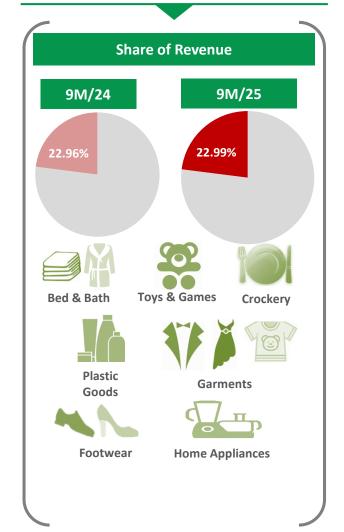
Key Product Categories



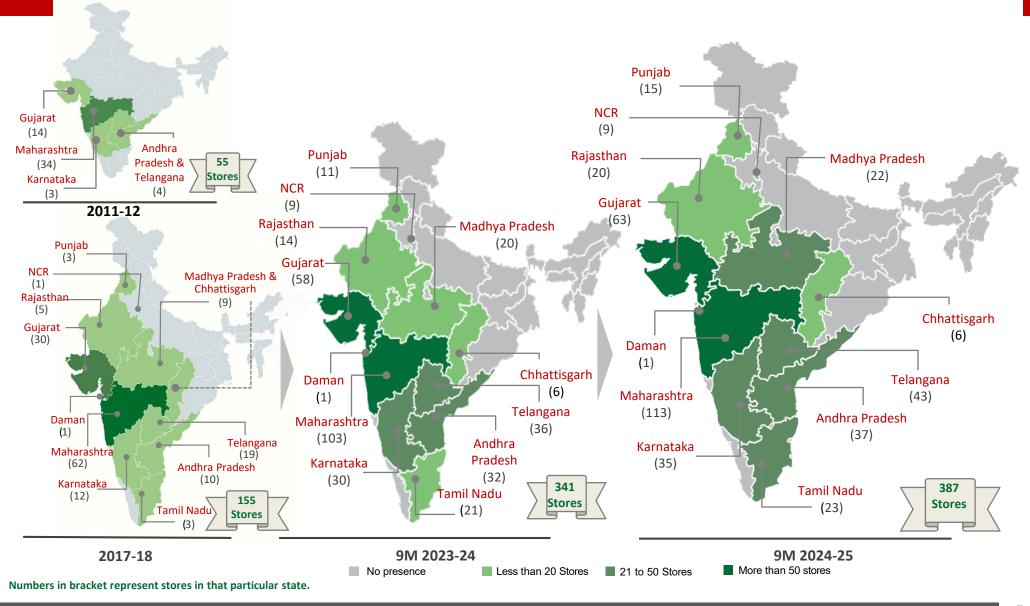
Non-Foods (FMCG)



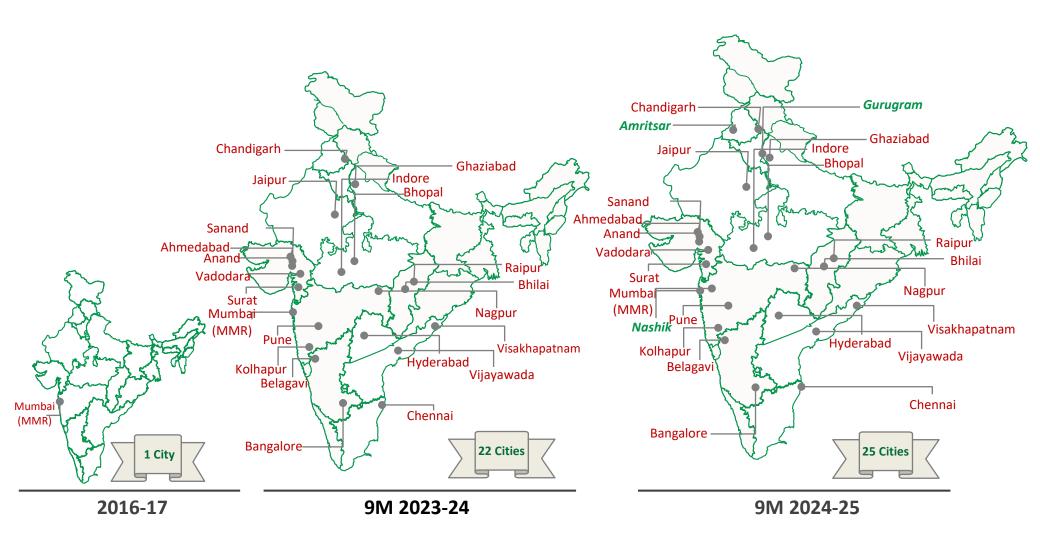
General Merchandise & Apparel



Cluster Based Expansion Strategy Continues



DMart Ready – Gradual Expansion in Large Towns



Year Wise Store Additions



^{*} During FY21, we opened 22 new stores and converted 2 stores into Fulfilment Centers for Avenue E-Commerce Limited

^{**} During FY23, 1 location was reconverted from Fulfilment Center to DMart Store



Operating Summary

Operating Summary (Quarterly Data)

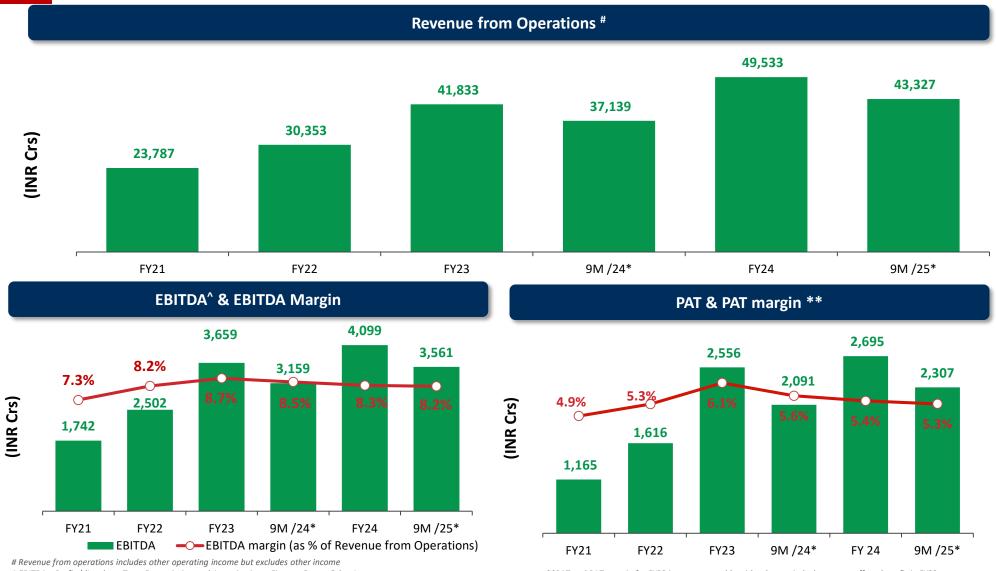


^{*:} Like for Like (LFL) means the growth in sales from same stores which have been operational for at least 24 months at the end of the reporting period #: Revenue from sales (on standalone basis) divided by Retail Business Area at the end of the reporting period adjusted for total no. of days in the quarter.

3

Financial Summary

Financial Summary



[^] EBITDA = Profit / (Loss) pre Tax + Depreciation and Amortisation + Finance Costs - Other Income

^{*} All data for 9M/25 and 9M/24 corresponds to performance indicators for nine months ending 31/12/24 and 31/12/23 respectively

^{**}PAT and PAT margin for FY23 is not comparable with other periods due to one-off tax benefit in FY23

Thank you!