

Date: November 12, 2024

To.

The Secretary, Listing Department **BSE Limited**Phiroze Jeejeebhoy Towers,
Dalal Street, Mumbai - 400001,
Maharashtra, India

Scrip Code: 544248 Scrip ID: MCEL

Subject: Investor Presentation

Dear Sir/Madam,

Please find attached herewith a copy of the Investor Presentation.

You are requested to kindly take the document on record.

Yours faithfully, For Mach Conferences & Events Limited

Yashashvi Srivastava

Company Secretary & Compliance Officer

Mach Conferences & Events Ltd.

(Formerly known as Mach Conferences & Events Pvt. Ltd.)

CIN No. L74110DL2004PLC126130

Corp. Office: C-127, 2^{sd} Floor, Sector - 2, NOIDA (Delhi NCR) -201301, UP (INDIA) Ph: +91 120 4747000 Registered Office: 2nd Floor, Back Side, Office no. 4, Master Space, Plot no.27, KH/Mustatil, No.154, Killa No.19/2, Uggarsain Park, Dichaon Road, Najafgarh Street No.2, Najafgarh, New Delhi - 110043.









CONFERENCES

Investor Relations Presentation



DISCLAIMER

This presentation and the accompanying slides (the "Presentation"), which have been prepared by MACH Conferences and Events Ltd. ("MACH," "the Company") solely for informational purposes, do not constitute any offer, recommendation, or invitation to purchase or subscribe for any securities and shall not form the basis or be relied on in connection with any contract or binding commitment whatsoever. No offering of securities of the Company will be made except by means of a statutory offering document containing detailed information about the Company.

This Presentation has been prepared by the Company based on information and data which the Company considers reliable; however, the Company makes no representation or warranty, express or implied, and no reliance should be placed on the truth, accuracy, completeness, fairness, or reasonableness of the contents of this Presentation. This Presentation may not be all-inclusive and may not contain all the information you may consider material. Any liability in respect of the contents of, or any omission from, this Presentation is expressly excluded.

Certain matters discussed in this Presentation may contain statements regarding the Company's market opportunity and business prospects that are individually and collectively forward-looking statements. Such forward-looking statements are not guarantees of future performance and are subject to known and unknown risks, uncertainties, and assumptions that are difficult to predict.

These risks and uncertainties include, but are not limited to, the performance of the MICE (Meetings, Incentives, Conferences, and Exhibitions) industry in India and globally, economic conditions, competitive factors, the Company's ability to implement its strategy successfully, and changes in revenue, cash flows, or market preferences. Additionally, the Company may be exposed to various market risks and operational challenges that could affect its growth and expansion goals.

The Company's actual results, levels of activity, performance, or achievements could differ materially and adversely from results expressed in or implied by this Presentation. The Company assumes no obligation to update any forward-looking information contained in this Presentation. Any forward-looking statements and projections made by third parties included in this Presentation are not adopted by the Company, and the Company is not responsible for such third-party statements and projections.

TABLE OF CONTENTS

Company Overview	04
H1 Milestones and Accomplishments	05
Pathways to progress	12
Corporate Snapshot	15
Financial results and analysis	28





COMPANY OVERVIEW

MACH Conferences and Events Ltd is a leading player in the **MICE** (Meetings, Incentives, Conferences, and Exhibitions) industry, boasting over **20 years** of experience and a strong reputation for excellence. Established in 2004, the company has successfully organized more than **300 large and medium-sized events** in recent years, collaborating with over 30 elite brands globally.

The organization is dedicated to delivering **best-in-class services tailored** to meet diverse business travel needs. Its mission focuses on creating unforgettable experiences, making high-quality services affordable, and continuously evolving to stay ahead in the industry. MACH's vision is to become the top brand recognized for unmatched MICE solutions that provide significant benefits to businesses.

MACH Conferences and Events is also committed to maintaining high standards through various associations and accreditations from reputable bodies such as IATA, ADTOI, IATO, and PATA. With a dynamic team of experts, the company excels in logistics management, ensuring seamless event execution across multiple countries.



Meetings



Incentives



Conferences



Exhibitions





KEY FACTS



20+ years of experience



38+ Location Managed



73+ Event Completed



79 Team Size



₹ 11,930.45 Lakhs
Revenue



₹ 1,262.28 Lakhs EBITDA



₹ **853.26** Lakhs



41.41%ROE
(TTM Basis)



38.32%ROCE
TTM Basis)



7494 CrMARKET CAP
as on 12th Nov'2024





KEY PERFORMANCE INDICATORS





KEY EVENTS RECENTLY MANAGED



Goa



April 2024





₹ 7.40 Cr



Incentives tours/Events



Banking/Financial Services



Goa



April 2024





₹ 4.42 Cr



Incentives tours/Events



Banking/Financial Services



Vietnam

April 2024



842



₹ 5.27 Cr



Health Insurance

Incentives tours/Events



Goa



May 2024





₹ 5.98 Cr



Incentives tours/Events



Banking/Financial Services



Istanbul



June 2024





₹ 13.42 Cr



Incentives tours/Events



Banking/Financial Services



Vietnam



July 2024

250



₹ 4.05 Cr



Incentives tours/Events



General Insurance



July 2024



₹ 5.22 Cr



Incentives tours/Events



Banking/Financial Services



Peru



July 2024





Incentives tours/Events



General Insurance



Cordellia Cruise



1400



₹ 8.22 Cr



Incentives tours/Events



Banking/Financial Services



Kuala Lumpur



Sept 2024



₹ 7.53 Cr



Incentives tours/Events



Banking/Financial Services





KEY LOCATIONS





MAJOR ORDER HIGHLIGHTS

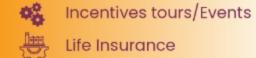


Oct 2024

151

Incentives tours/Events

Life Insurance



480

Goa

Oct 2024

Life Insurance

Dubai



Nov 2024



Incentives tours/Events



Life Insurance



Goa

Oct 2024





Health Insurance



Goa

Oct 2024





Incentives tours/Events



Life Insurance

Agra



Incentives tours/Events



Chemicals

Agra



Oct 2024



206



Incentives tours/Events



Chemicals



Almaty



Oct 2024



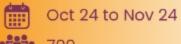
Incentives tours/Events



Health Insurance



Almaty



700



Incentives tours/Events



Cement Manufacturing



Hyderabad



Oct 2024



Incentives tours/Events



Chemicals





CHAIRMAN'S MESSAGE



"This year, Mach Conferences & Events Ltd. has made outstanding progress, achieving an 68% revenue increase and a 96% profit growth on a half-year basis from H1-24 to H1-25. Our commitment to delivering top-tier MICE solutions and fostering strong client partnerships has strengthened our industry standing. With the opening of our Kolkata office, we're excited to expand into Eastern India and explore new growth avenues. We extend our gratitude to our investors for their ongoing trust as we continue reaching new milestones together."

-Amit Bhatia
Chairman & Managing Director





KOLKATA OFFICE HIGHLIGHTS

We're excited to announce our **new Kolkata office**, strategically positioned to strengthen our reach and service offerings in Eastern India. Key benefits include:



Gateway to Emerging Markets

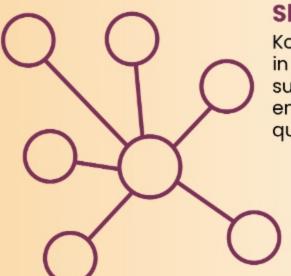
Kolkata opens doors to Eastern India and neighbouring regions, allowing us to tap into a growing demand for MICE services and connect with new client sectors.

Strategic Growth Milestone

This expansion aligns with our long-term strategy to establish a pan-India presence, marking a crucial step toward nationwide growth and leadership in MICE services.

Closer to Key Clients

A local presence lets us offer faster, more personalized services, deepening our relationships and understanding of regional business practices.



Skilled Talent Pool

Kolkata's rich talent pool, skilled in event planning, technical support, and client relations, enables us to provide high-quality, region-specific service.

Enhanced Brand Visibility

Expanding into Kolkata elevates our brand presence in Eastern India, reinforcing our position as a leader in MICE services across the nation.

Cost-Effective Operations

The Kolkata base lowers event logistics costs, streamlines local supply chains, and reduces overhead, ensuring efficient, economical service delivery.



NEW MANAGERIAL PERSONNEL

As part of our new expansion strategy, we have appointed new managerial personnel in Kolkata.

Designation: Vice President (Sales)

With nearly 25 years of experience in Marketing, Corporate & Channel Sales, Business Development, Team Management, Revenue Generation, Branch Operations, Relationship Building, Brand Promotion, Coordination, and Training, with extensive expertise in the Tourism sector.

Previous Experience

- Just Holidays Pvt Ltd. Vice President, MICE
- Globe Forex & Travel Ltd. National Head, MICE
- Mach Conferences & Events Pvt Ltd Sr. Manager, MICE Sales
- ZENITH Leisure Holidays Ltd Branch/Regional Manager
- Ramoji Film City (Dolphin Hotels Ltd.) Asst. Sales Manager









To be the premier brand recognized for delivering benchmark-quality MICE solutions that provide unparalleled experiences and significant value to businesses.

Mission

we create unforgettable experiences that are accessible and affordable. Our mission is to craft interactive and immersive events that fully engage participants. With a commitment to innovation, we set new standards for excellence in MICE solutions, turning your vision into reality!

16



MANAGEMENT



Amit Bhatia Chairman & Managing Director



Adit Bhatia
Assistance Manager
MICE



Laveena BhatiaWhole Time Director



Ravi MishraChief Financial Officer



Ranjan Ghosh Vice President



Yashashvi Srivastava
Company Secretary
and Compliance
Officer



KEY MILESTONES



Got Affiliated To PATA - Pacific Asian Tour Association

Got Affiliated To IATO - Indian Association Of Tour Operators Achieved Turnover Of ₹ 100 Crore

Got Affiliated To IATA -International Air Transport Association Expansion into Eastern India: Kolkata Office Launch



KEY STRATEGIES



Strategic Market Focus

Undertake thorough research to create detailed buyer personas, tailor marketing messages accordingly, and align efforts to maximize impact in the marketplace.



Attract and Retain Talent

Emphasize the recruitment of top-tier talent while investing in training programs to enhance service quality and build lasting trust.



Culture of Professionalism

Cultivate an environment of transparency and dedication, ensuring seamless coordination among a well-balanced team of experts for efficient project execution.



Brand Image

Forge partnerships with high-quality clients to deliver exceptional project outcomes, thereby enhancing the brand's reputation through outstanding service.



Exploring New Segments

Leverage existing B2B relationships to expand into the B2C market with initiatives like "BookMyYatra.com," while diversifying into Religious Tourism to combine spiritual experiences with economic opportunities.



KEY OFFERINGS

Comprehensive End-to-End Solutions:

Mach Conferences and Events Ltd. delivers a full suite of event management services, ensuring meticulous attention to every detail for successful execution.

Long-Term Client Relationships:

The company prioritizes fostering enduring relationships with clients through exceptional service and unwavering support.

Proven Track Record:

With over 20 years of experience in the MICE industry, Mach has built a strong reputation for consistently delivering successful events.

Established Partnerships:

The organization has cultivated robust relationships with hospitality and event vendors, guaranteeing high-quality execution and service.

Experienced Management Team:

The leadership team possesses extensive expertise, with promoters having over 20 years of experience in the MICE sector.

Meticulous Event Management:

Mach ensures the success of events by overseeing all components—including catering, venue selection, invitations, gifts, transportation, and hospitality—through trusted and reliable vendors.

Deep Industry Knowledge:

The seasoned team leverages their profound understanding of the industry to consistently exceed client expectations.

Proactive Communication:

The company excels in maintaining strong customer relationships through tailored solutions and steadfast support.

Preferred Choice for MICE Solutions:

Mach Conferences and Events Ltd. stands out as a leading provider of comprehensive MICE services, offering seamless logistics and booking solutions tailored to diverse client needs.



TARGET SEGMENT

Our current focus areas include BFSI (banking, financial services, and insurance), cement, glass, automotive, and both consumer and industrial specialty chemicals. Leveraging our strengths in these sectors, we are committed to a dual approach of deeper market penetration and strategic expansion into additional industries.

This roadmap aligns with our objective of diversifying our portfolio, ensuring sustained growth, and delivering robust value across a broader range of markets.











BUSINESS MODEL

BUSINESS

MODEL

Proposal & Quotati Preparation Client Engagement & Our Sales team collabora

Firstly, the client reach out to us based on our business promotion activities, referrals and word of mouth and provide Request for Quote (RFQ) with their complete requirement i.e. Travelling dates, No. of Guests, No. of Night stay and other details, based on request received from client, our contracting team initiate the queries with hotels/ venue, Airlines, multiple vendor such as transporters, restaurant, etc. after collection of all required rates from vendors. Our team prepares a costing sheet and a proposal, to be shared with the client for their review.

RFQ (Request for Quote)

Proposal & Quotation

Our Sales team collaborates with the client with respect to the details mentioned under the proposal so provided, after many rounds of discussions and providing Quotation to the Clients.

Client Follow-up & Service Provider Negotiation

Our Sales team starts to follow up with the client and re-negotiating all service providers before reconfirming their services.

Booking & Advance Payment

We receive bookings from the client as well as we issue proforma invoice (PI) to release advance payment. After receiving advance payment, our contracting team will pass the client's file to our operational team for further action.

Service Delivery & Real-Time Coordination

Our operational team will start interacting with the client's organizing team and track progress on real time basis through calls/ WhatsApp/ mails and reaching the destination in advance to ensure the fulfilment of the quality service.

Feedback & Final Invoice

After delivering the services to the client, our operational team takes valuable feedback from the client and the travellers on the last day of itinerary and final invoice will be raised to the client including onsite extras if any. The client makes the balance payment and file gets closed by account team accordingly.





SERVICE BOUQUET UNDER ONE ROOF















INDUSTRIES WE SERVE












SWOT ANALYSIS









STRENGTHS

- Experienced Promoter
- Professionally Qualified and experienced team
- Establish Track Record
- One Stop Solution

WEAKNESSES

- Lack of Funds
- Unavailability of experienced professional in our industry

OPPORTUNITIES

- Leveraging emerging technologies, global expansion and broadening service offerings.
- Explore International Market
- Scope of association with Airline/Hotel/Other Service Provider

THREATS

- Increased competition from domestic market
- Economic Recession
- Low entry barriers



MEMBERSHIP & CERTIFICATION



International Air
Transport Association
(IATA)

Pacific Asia Travel Association (PATA)

Indian Association of Tour Operators (IATO)

Association of Domestic Tour Operators of India (ADTOI)



MICE INDUSTRY OVERVIEW

The MICE (Meetings, Incentives, Conferences, and Exhibitions) industry is experiencing robust growth, with a market valuation of approximately \$904.30 billion in 2023 and projections to reach around \$1.93 trillion by 2032, reflecting a compound annual growth rate (CAGR) of about 8.99%. This growth is driven by factors such as globalization, technological advancements in event management, and increased corporate investment in face-to-face interactions, which are essential for networking and relationship-building.

Despite its positive trajectory, the MICE industry faces challenges including high operational costs and geopolitical uncertainties that can impact international travel and participation. The competitive landscape is dynamic, with companies focusing on strategic partnerships and innovative solutions to enhance their service offerings. As businesses continue to prioritize collaboration and knowledge exchange, the demand for MICE services is expected to expand significantly in the coming years.









PROFIT AND LOSS (CONSOLIDATED)

PARTICULARS* (₹ in lacs)	H1-25	H1-24	H2-24	НОН%	FY-24	FY-23	YOY%
Revenue from operation	11,930.45	7,091.16	16,634.74	68%	23,725.89	14,129.17	68%
Other income	117.51	38.18	158.07	208%	196.25	64.71	203%
Total Income	12,047.96	7,129.34	16,792.80	69%	23,922.14	14,193.88	69%
Total Expenditure	10,785.68	6,477.83	13,779.64	67%	20,257.48	13,045.53	55%
EBITDA	1,262.28	651.51	3,013.16	94%	3,664.66	1,148.35	219%
EBITDA Margin	11%	9%	18%	15%	15%	8%	90%
Depreciation	53.1	8.55	30.46	521%	39.01	61.36	-36%
EBIT	1,209.18	642.96	2,982.70	88%	3,625.65	1,086.99	234%
Interest	50.92	50.55	66.01	1%	116.56	18.47	531%
PBT	1,158.26	592.40	2,916.69	96%	3,509.10	1,068.52	228%
Tax	305	158.06	732.76	93%	890.82	187.76	374%
PAT	853.26	434.34	2,183.93	96%	2,618.28	880.76	197%
PAT Margin	7%	6%	13%	17%	11%	6%	77%
EPS	4.48	2.31	11.61	94%	13.92	4.68	197%

next slide



BALANCE SHEET (CONSOLIDATED)

PARTICULARS* (₹ in lacs)	30-09-2024	31-03-2024
Equity capital	2,103.71	1,880.81
Reserves	7,614.63	3,070.12
Borrowings	1,220.1	1,233.08
Other liablities	2,606.59	3,944.06
Total Liabilities	13,545.03	10,128.07
Fixed Aseets	1862.56	2,159.88
Other Assets	11,682.47	7,968.19
Total Assets	13,545.03	10,128.07



FINANCIAL ANALYSIS



Revenue from Operations

Increased from ₹7,091.16 lacs in H1-24 to ₹11,930.45 lacs in H1-25, marking a 68% Half year-over-Half year (HOH) growth. This surge indicates strong sales growth, due to higher demand and expanded market reach.



Reserves

There is a significant increase in reserves from ₹3,070.12 lacs to ₹7,614.64 lacs, indicating retained earnings or possibly profit accumulation over the period. This sharp increase in reserves contributes positively to the company's financial health and increases total shareholders' funds.



Borrowings

Borrowings have slightly decreased from ₹1,233.08 lacs to ₹1,220.1 lacs, suggesting a reduction in debt, albeit minor. This may indicate efforts to improve the company's leverage position.



EBITDA and EBITDA Margin

EBITDA nearly doubled, from ₹651.51 lacs in H1-24 to ₹1,262.28 lacs in H1-25, showing a 94% growth. The EBITDA margin improved from 9% to 11%, indicating better operational efficiency.



PAT and PAT Margin

PAT (Profit After Tax) almost doubled, growing by 96% from ₹434.35 lacs to ₹853.26 lacs. The PAT margin improved from 6% to 7%, showcasing improved net profitability



Earnings Per Share (EPS)

EPS rose from 2.31 to 4.48, reflecting a 94% improvement, signaling value creation for shareholders.



Total Assets

Total assets rose from ₹10,128.06 lacs to ₹13545.04 lacs. The increase suggests growth in the asset base, which can provide more resources for revenue generation in the future.



THANKYOU

- Corporate Office:C-127 2nd Floor, Sector 2, Noida, Gautam Buddha Nagar, Noida, Uttar Pradesh, India, 201301
- E-mail: compliance@machconferences.com
- **Phone:** +91 120 4747000
 - Website: www.machconferences.com



Himanshu Jain Abhishek Bhutra +91 89051 81853 +91 80006 85556 ir@finportalin.com