

Ref. No.: GIC-HO/BOARD/SE-Q2-PR/209/2024-25 Date: 12th November 2024

To,

Corporate Service Department **BSE Limited**25th Floor, Phiroze Jeejeebhoy Towers

Dalal Street

Mumbai 400 001

Listing Department **The National Stock Exchange of India Ltd.**Exchange Plaza, Plot no. C/1, G Block,

Bandra Kurla Complex, Bandra (E)

Mumbai 400 051

Ref.: Scrip Code: (BSE - 540755; NSE - GICRE)

Sub: GIC Re announces Financial Performance for the half year ended 30.09.2024

Dear Sir/Madam,

We write to forward herewith Press release issued on the subject for information and records.

The same will also be available on the website of the Corporation at www.gicre.in.

Kindly take the above information on record.

Yours faithfully For General Insurance Corporation of India

Suresh Savaliya Company Secretary & Compliance Officer

Encl.: As above

भारतीय साधारण बीमा निगम

(भारत सरकार की कंपनी)

General Insurance Corporation of India (Government of India Company)
CIN: L67200MH1972GOI016133 IRDA REG NO.: 112

'सुरक्षा', १७०, जे. टाटारोड, चर्चगेट , मुंबई ४०००२० **"SURAKSHA"**, 170, J. Tata Road, Churchgate, Mumbai 400020. INDIA Tel: 91-22-22867000 FAX Server: 91-22-229899600, www.gicre.in E-mail: info@gicre.in GIC-Re

Press Release


GIC Re announces Financial Performance for the Half year ended 30.09.2024

Mumbai, November 12, 2024: GIC Re announced financial performance for the Half year ended 30.09.2024 at the Board Meeting of company held in Mumbai today.

We give below the details of our financial performance for the Half year ended 30.09.2024:

- Gross Premium Income of the company was ₹ 20,819.16 crore for the half year ended 30.09.2024 as compared to ₹ 19,679.85 crore for the half year ended 30.09.2023.
- Underwriting Loss is ₹ 2,376.95 crore for the Half year ended 30.09.2024 as compared to ₹ 3,029.04 crore for the half year ended 30.09.2023.
- Investment Income is ₹ 6,242.32 crore for the half year ended 30.09.2024 as compared to ₹ 5,825.38 crore for the half year ended 30.09.2023.
- Solvency Ratio is 3.42 as on 30.09.2024 as compared to 2.82 as on 30.09.2023.
- The company recorded Profit Before Tax of ₹ 3,674.29 crore for the half year ended 30.09.2024 as compared to Profit Before Tax of ₹ 2,782.78 crore for the half year ended 30.09.2023.
- Profit After Tax for the half year ended 30.09.2024 recorded as ₹ 2,897.12 crore as compared to Profit After Tax of ₹ 2,336.87 crore for the half year ended 30.09.2023.
- Total Assets are ₹ 1,94,881.75 crore as on 30.09.2024 as compared to ₹ 1,67,640.89 crore as on 30.09.2023.
- Net Worth of the company (without fair value change account) recorded at ₹ 39,481.33 crore on 30.09.2024 as against ₹ 33,266.61 crore as on 30.09.2023.
- Net Worth of the company (including fair value change account) recorded as ₹ 90,917.70 crore on 30.09.2024 as against ₹ 71,376.53 crore as on 30.09.2023.
- Combined Ratio is 111.64 % for the half year ended 30.09.2024 as against 116.98 % for the half year ended 30.09.2023.
- Adjusted Combined Ratio is 88.86% for the half year ended 30.09.2024 as against 93.63% for the half year ended 30.09.2023.





Summary of Revenue and Profit and Loss Account

(₹' crore)

S No	Particulars	Quarter ended			Half year ended		Year ended	
		30.09.24	30.06.24	30.09.23	30.09.24	30.09.23	31.03.24	
1	Gross Premium	8,413.49	12,405.68	10,762.14	20,819.16	19,679.85	37,181.76	
2	Net Premium	7,603.76	11,538.51	9,966.81	19,142.27	18,197.98	33,955.79	
3	Earned Premium	8,847.04	10,063.57	9,958.11	18,910.60	18,590.67	33,576.07	
4	Incurred Claims	8,284.87	9,034.28	9,795.04	17,319.15	18,000.43	30,980.41	
5	% of Earned Premium	93.6%	89.8%	98.4%	91.6%	96.8%	92.3%	
6	Net Commission	1,493.68	2,196.82	1,653.69	3,690.50	3,494.63	6,246.75	
7	% of Net Premium	19.6%	19.0%	16.6%	19.3%	19.2%	18.4%	
8	Expenses of Management	58.00	91.37	87.33	149.37	173.61	392.97	
9	% of Net Premium	0.8%	0.8%	0.9%	0.8%	1.0%	1.2%	
10	Profit/(Loss) on Exchange	(108.76)	(18.40)	115.81	(127.16)	56.68	96.77	
11	Premium Deficiency	(9.84)	11.23	9.46	1.38	7.72	59.27	
12	Underwriting Profit/(Loss)	(1,088.43)	(1,288.53)	(1,471.61)	(2,376.95)	(3,029.04)	(4,006.56)	
13	Investment Income (Net of exp)	3,483.34	2,758.99	3,266.07	6,242.32	5,825.38	11,620.40	
14	Transfer to CAT Reserve	_		_	_	-	(587.50)	
15	Other income less outgoings	(113.78)	(77.30)	53.13	(191.08)	(13.56)	851.58	
16	Profit/ (Loss) Before Tax	2,281.13	1,393.16	1,847.60	3,674.29	2,782.78	7,877.93	
17	Tax	420.38	356.79	242.51	777.17	445.91	1,380.62	
18	Profit/ (Loss) After Tax	1,860.76	1,036.36	1,605.09	2,897.12	2,336.87	6,497.30	
19	Combined Ratio	114.05%	109.60%	115.83%	111.64%	116.98%	111.82%	



International and Domestic Business Composition

(₹' crore)

Gross Premium	Half year ended 30.09.2024	Share	Half year ended 30.09.2023	Share	Growth
Domestic	16,330.80	78%	13,087.98	67%	24.8%
International	4,488.36	22%	6,591.86	33%	-31.9%
Total	20,819.16	100%	19,679.85	100%	5.8%

Breakup of Gross Premium

(₹' crore)

Gross Premium	Half year ended 30.09.2024	Half year ended 30.09.2023	Growth
A) Fire	6,383.59	6,505.75	-1.9%
B) Miscellaneous - Total	12,929.77	11,424.83	13.2%
Misc – Motor	2,965.76	4,426.08	-33.0%
Misc – Health	4,840.45	2,164.31	123.6%
Misc – Agriculture	2,458.84	2,543.51	-3.3%
Misc - Other LOBs	2,664.72	2,290.93	16.3%
C) Marine	630.59	1,035.63	-39.1%
Marine – Cargo	251.20	773.76	-67.5%
Marine – Hull	379.39	261.87	44.9%
D) Life	875.22	713.63	22.6%
Total - A+B+C+D	20,819.16	19,679.85	5.8%

Particulars	Fire	Motor	Health	Agri	Cargo	Hull	Life
		Incu	rred Claim	s (₹ crore)			
Domestic	2,637.68	1,828.88	2,607.04	2,502.22	154.86	174.31	850.10
International	2,594.97	1,522.96	2.17	6.90	679.13	340.10	100.55
Total	5,232.65	3,351.84	2,609.22	2,509.11	833.99	514.41	950.65
		1	Combined	Ratio			
Domestic	116.28	100.31	104.03	103.15	86.19	180.78	104.34
International	121.13	127.58	56.35	39.29	426.30	267.79	176.38
Total	118.58	109.77	103.98	102.44	214.72	230.21	109.38

Note:

Combined Ratio = (Net incurred claims/ Net earned premium) + (Management expenses + Commission on reinsurance)/ Net written premium

Net Commission = Commission paid on reinsurance accepted - Commission on reinsurance ceded.




Consolidated Financials of GIC Re

GIC Re's group includes subsidiary companies namely, GIC Re South Africa, GIC Re Corporate Member, London, and GIC Perestrakhovanie LLC, Moscow. The group also includes three associate companies namely GIC Re Bhutan, India International Insurance Pte Ltd, Singapore and Agriculture Insurance Company of India Ltd. The group performance highlights based on Consolidated Financial Statements for the half year ended 30.09.2024 are given below:

- Consolidated Gross Premium Income of the company was ₹ 21,103.51 crore for the half year ended 30.09.2024 as compared to ₹ 19,962.02 crore for the half year ended 30.09.2023.
- Investment Income of the group was ₹ 6,280.37 crore for the half year ended 30.09.2024 as compared to ₹ 5,859.85 crore for the half year ended 30.09.2023.
- Consolidated Profit Before Tax for the half year ended 30.09.2024 was ₹ 3,777.05 crore as compared to Profit Before Tax of ₹ 3,008.94 crore for the half year ended 30.09.2023.
- Consolidated Profit After Tax for half year ended 30.09.2024 was ₹ 3,256.36 crore as compared to Profit After Tax of ₹ 2,666.60 crore for the half year ended 30.09.2023.
- Incurred claims Ratio is 91.06% for the half year ended 30.09.2024 as compared to 95.72% for the half year ended 30.09.2023.
- Group's net worth (without fair value change account) for the half year ended 30.09.2024 is ₹43,029.24 crores as compared to ₹ 36,498.86 crore for the half year ended 30.09.2023.

Summary of Revenue and Profit and Loss Account of Consolidated Financials

			(₹' crore)		
S No	Particulars	Half year ended			
		30.09.2024	30.09.2023		
1	Gross Premium	21,103.51	19,962.02		
2	Net Premium	19,207.47	18,293.08		
3	Earned Premium	18,984.07	18,650.56		
4	Incurred Claims	17,287.41	17,852.91		
5	Incurred Claims Ratio (on earned premium)	91.06%	95.72%		
6	Net Commission	3,713.17	3,515.46		
7	Net Commission % (on Net Premium)	19.33%	19.22%		
8	Expenses of Management	175.06	186.03		
9	Expenses of Management Ratio (on net premium)	0.91%	1.02%		
10	Profit/(Loss) on Exchange	(127.12)	58.63		
11	Premium Deficiency	1.38	7.72		
12	Underwriting Profit/(Loss)	(2,320.08)	(2,852.93)		
13	Investment income net of expenses	6,280.37	5,859.85		
14	Catastrophe Reserve	-			
15	Other Income Less Outgoings	(183.25)	2.03		
16	Profit/(Loss) Before Tax	3,777.05	3,008.94		
17	Taxation	790.39	447.18		
18	Share of Profit in Associate Companies	269.70	104.84		
19	Profit/(Loss) After Tax	3,256.36	2,666.60		



About General Insurance Corporation of India (GIC Re)

GIC Re is the largest reinsurer in the domestic reinsurance market in India and leads most of the domestic companies' treaty programmes and facultative placements. It has steadfastly maintained its leadership position in the Indian reinsurance market. While foreign reinsurers have opened branch operations in India since early 2017, GIC Re has continued to maintain its market leadership and market share. GIC Re has been identified as Domestic Systemically Important Insurers (D-SIIs) by insurance regulator IRDAI. It has a rating of A- (Excellent) with Stable Outlook Financial Strength Rating by AM Best.

Internationally, GIC Re is an effective reinsurance partner for the Afro-Asian region, leading the reinsurance programmes of several insurance companies in Middle East and North Africa, and Asia including SAARC countries. GIC Re has been ranked 10th largest global reinsurer group by A M Best, (Non-IFRS 17 Reporting Reinsurer- compiled by AM Best) in 2024. It has branch offices in London and Kuala Lumpur. In April 2018, syndicate fully capitalised by GIC Re became operational at Lloyd's of London. This syndicate is expected to scale up over the next few quarters towards achieving the medium-term management objective of achieving 60:40 (domestic: international) risk portfolio composition. Additionally, GIC Re has 100% subsidiary in South Africa and Russia and also associate companies in Bhutan, Singapore and India. GIC Re is transacting business across the world in 140 countries.


GIC Re is committed to providing capacity for the domestic as well as subcontinent market and has proven to be a reliable Global reinsurer over many decades. Over the quarters, GIC Re has catered to domestic support through managing Pools and proved a reliable partner for all the social financial schemes of the Government of India.

GIC Re's business model enables it to benefit from the expected growth of both the primary insurance and reinsurance markets in India as well as other large and fast-growing markets. GIC Re believes in diversified reinsurance products which effects better exposure management by limiting and mitigating risks.

In the Indian context, as insurers get listed and market consolidates, pricing discipline in the market can be expected to strengthen in the medium to long term. As can be seen from the financials, GIC Re's profits come in part from investment income and its journey will focus on moving away from its reliance on the investment income.

GIC Re maintains a diversified risk portfolio that includes property, health, motor, agriculture, marine, engineering, aviation, liability and life. The general insurance business in India has penetration level at under 1% thus indicating great potential. Its dominant position in the Indian market stems from long-term and strong relationships with the Indian risk carriers. This is supported by continued obligatory cessions and order of preference. Its strength lies in its geographical and business diversification, long term relationships, prudent risk selection, effective exposure management, ample liquidity and efficient claims

GIC Re



management. Its investment portfolio is also well diversified, with effective asset-liability management. It also nurtures and invests in developing its human resources since the reinsurance business is complex and requires the right talent to operate efficiently. GIC Re benchmarks its performance against the best-in-class global players. With the competitive advantage that it enjoys and with a domestic market growth momentum, on the strength of its balance sheet size and customer servicing, it can be expected to further strengthen its position globally.

Disclaimer: Certain statements in this document that are not historical facts are forward looking statements. Such forward-looking statements are subject to certain risks and uncertainties like government actions, local, political or economic developments, technological risks, and many other factors. That could cause actual results to differ materially from those contemplated by the relevant forward-looking statements. GIC Re will not be in any way responsible for any action taken based on such statements and undertakes no obligation to publicly update these forward-looking statements to reflect subsequent events or circumstance.

