



National Stock Exchange of India Ltd.

Exchange Plaza

C-1, Block G Bandra Kurla Complex

Bandra (E)

Mumbai - 400 051

BSE Limited

Phiroze Jeejeebhoy Towers

Dalal Street

Mumbai - 400 001

Through: BSE Listing Centre

Dear Sir/Madam,

Through: NEAPS

Subject: Submission of Annual Report for the financial year 2023-24

NSE Scrip Code: ELGIEQUIP / BSE Scrip Code: 522074

Pursuant to Regulation 34(1) of SEBI (Listing Obligations and Disclosure Requirements) Regulations, 2015, please find enclosed the Annual Report of the Company for the financial year 2023-24.

This will also be hosted on the Company's website at www.elgi.com

This is for your information and records.

Thanking you,

Yours faithfully,

For Elgi Equipments Limited

Devika Sathyanarayana
Company Secretary and Compliance Officer

Encl.: a/a



Annual report

2023-2024



Enabling Progress through
Leadership, Collaboration,
and Accountability

ELGI EQUIPMENTS LIMITED

CIN: L29120TZ1960PLC000351

Sixty Fourth Annual General Meeting

Board of Directors

Non-Executive Directors

Mr. N Mohan Nambiar (retired with effect from April 10, 2024)

Mr. B Vijayakumar

Mr. Sudarsan Varadaraj

Dr. Ganesh Devaraj

Mr. M Ramprasad

Mr. Harjeet Singh Wahan (retired with effect from

November 5, 2023)

Ms. Aruna Thangaraj

Managing Director

Mr. Jairam Varadaraj

Executive Director

Mr. Anvar Jay Varadaraj

Chief Financial Officer

Mr. Jayakanthan R (upto March 18, 2024)

Mr. Indranil Sen

(with effect from March 18, 2024)

Company Secretary

Mr. S Prakash (upto December 4, 2023)

Mrs. Devika Sathyanarayana (with effect from May 27, 2024)

Statutory Auditors

Price Waterhouse Chartered Accountants LLP, Chartered Accountants

Secretarial Auditors

MDS & Associates LLP, Company Secretaries

Cost Auditors

STR & Associates, Cost Accountants

Bankers

Central Bank of India State Bank of India

The Hong kong and Shanghai Banking

Corporation Limited

HDFC Bank Limited

Standard Chartered Bank

Citi Bank NA

Kotak Mahindra Bank Limited

ICICI Bank Limited

Registered Office

ELGI Industrial Complex III, Trichy Road Singanallur, Coimbatore – 641 005

Phone: 91-422-2589555 Fax: 91-422-2573697 Website: www.elgi.com E-mail: investor@elgi.com

Registrar & Share Transfer Agents

Link Intime India Private Limited

Coimbatore Branch

"Surya", 35 Mayflower Avenue

2nd Floor, Behind Senthil Nagar

Sowripalayam Road

Coimbatore - 641 028

Tel: 0422- 2314792/5792

E-mail: coimbatore@linkintime.co.in

Date of AGM: July 31, 2024 | Day: Wednesday | Time: 4.30 P.M. (IST)

Book Closure dates: July 25, 2024 to July 31, 2024 (both days inclusive)

Table of Contents

O7
Notice of the
Sixty Second

Annual General Meeting

38Management
Discussion and Analysis

Board's Report

75
Business Responsibility
and Sustainability
Report

120 Corporate Governance Report **143**Auditors' Report on Standalone

Financial Statements

157
Standalone Financial Statements

238Auditors' Report on Consolidated Financial Statements

249
Consolidated Financial
Statements



FORWARD-LOOKING STATEMENT

In this Annual Report, we have disclosed forward-looking information to enable investors to fully appreciate our prospects and take informed investment decisions. This report and other statements – written and oral – that we periodically make, contain forward-looking statements that set our anticipated results based on management plans and assumptions. We have tried, where possible to identify such statements by using such words as 'anticipate', 'expect', 'project', 'intend', 'plan', 'believe' and words of similar substance in connection with any discussion of future performance.

We cannot, of course, guarantee that this forward-looking statement will be realized, although we believe we have been prudent in our assumptions. Achievement of results is subject to risks, uncertainties, or potentially inaccurate assumptions. Should known or unknown risks or uncertainties materialize, or should underlying assumptions prove inaccurate, actual results could vary materially from those anticipated, estimated or projected. Readers should bear this in mind.

We undertake no obligation to publicly update any forward-looking statements, whether as a result of new information, future events, or otherwise.



Year at a glance



ELGI EQUIPMENTS LIMITED YEAR AT A GLANCE

Consolidated Financial Statements

(₹ in Million, except per equity share data)


•	, , , ,	,
Particulars	2023-24	2022-23
Income		
Revenue from operations	32,178	30,407
Other income	550	672
Total income	32,728	31,079
Expenditure		
Cost of materials consumed	12,076	12,271
Purchases of stock-in-trade	3,610	3,831
(Increase)/decrease in inventories	3	(768)
Staff cost	6,549	5,719
Finance cost	294	198
Depreciation and amortisation expenses	767	777
Other expenditure	5,079	5,026
Total expenditure	28,378	27,054
Profit/Loss		
Profit before tax	4,350	4,025
Less: Tax expenses	1,283	1,396
Add: Share of profit from joint ventures	52	25
Add: Exceptional items	-	1,054
Net Profit	3,119	3,708
Others		
Paid up Equity share capital	317	317
Reserves and surplus	15,794	13,395
Capital expenditure	489	690
Cash flow from operations	2,877	1,659
Basic Earnings per share (in ₹)	9.86	11.72
Dividend per share (in ₹)	2.00*	2.00
Number of shareholders	55,150	48,331
Number of employees	2,172	2,127
*proposed dividend	,	

^{*}proposed dividend

32,178 Revenue

3,119Net profit

Notice of the 64th Annual General Meeting



NOTICE is hereby given that the Sixty Fourth Annual General Meeting ("AGM") of the Shareholders of the Company will be held on **Wednesday**, **July 31**, **2024**, **at 4.30 PM (IST)** through Video Conferencing ("VC")/Other Audio-Visual Means ("OAVM") to transact the following businesses:

Ordinary Business

- 1. To receive, consider and adopt standalone and consolidated Annual Financial Statements including Statement of Profit and Loss (including Other Comprehensive Income), along with the Statement of Cash Flows and the Statement of Changes in Equity for the financial year ended March 31, 2024, the Balance Sheet as at that date, the Report of the Board of Directors and the Auditors thereon.
- 2. To declare dividend for the financial year ended March 31, 2024.
- 3. ToappointadirectorinplaceofMr.Anvar Jay Varadaraj (DIN: 07273942), who retires by rotation and being eligible, offers himself for re-appointment.

Special Business

4. To consider and if thought fit, to pass the following resolution as an **Ordinary Resolution:**

RESOLVED THAT pursuant to the provisions of Section 148 and other applicable provisions, if any, of the Companies Act, 2013 and the Companies (Audit and Auditors) Rules, 2014, (including any statutory modifications or re-enactment thereof for the time being in force), M/s. STR & Associates (Firm Registration No.000029), Cost Accountants, who was appointed as Cost Auditors by the Board of Directors of the Company on the recommendation of the Audit Committee, to conduct the audit of the cost accounting records of the Company for the financial years 2023-2024 & 2024-2025 on a remuneration of ₹ 5,00,000/- (Rupees Five Lakhs only) per annum for each of the financial years exclusive of applicable taxes and reimbursement of out of pocket expenses incurred in connection with the aforesaid audit fixed by the Board of Directors be and is hereby ratified and confirmed.

RESOLVED FURTHER THAT the Board of Directors of the Company be and are hereby authorised to do all such acts, and take all such steps as may be necessary, proper or expedient to give effect to this resolution.

5. To consider and if thought fit, to pass the following resolution as a **Special Resolution:**

RESOLVED THAT pursuant to the provisions of Sections 196, 197, 203, Schedule V and other applicable provisions, if any, of the Companies Act, 2013 (the 'Act') read with Companies (Appointment and Remuneration of Managerial Personnel) Rules, 2014 and SEBI (Listing Obligations and Requirements) Regulations, Disclosure ('Listing Regulations') (including any statutory modification or re-enactment thereof, for the time being in force), and pursuant to the provisions of the Articles of Association of the Company, the consent of the Members, be and is hereby accorded for the payment of remuneration to Mr. Jairam Varadaraj (DIN: 00003361), Managing Director of the Company for a period of 2 years with effect from April 1, 2024 till March 31, 2026, on the following terms and conditions as recommended by the Nomination and Remuneration Committee and approved by the Audit Committee and the Board of Directors at their respective meetings held on 15th March 2024, notwithstanding the fact that the annual remuneration payable to him in any financial year during his tenure along with the remuneration payable to Mr. Anvar Jay Varadaraj, Executive Director may exceed 5% of net profits of the Company pursuant to Regulation 17(6)(e) of Listing Regulations or any other limits as specified by the Listing Regulations or the Act for the time being in force.

- (1) A total remuneration not exceeding ₹ 450 lakhs per annum for a period of 2 years with effect from April 1, 2024, to March 31, 2026. The amount of ₹ 450 lakhs is on a cost to the Company basis and is inclusive of:
 - Bonus/Performance Pay and all perquisites as applicable to all senior managerial personnel of the Company.
 - Company's contribution towards PF, Gratuity and Superannuation Fund at rates to be from time to time.

- (2) Of the total remuneration, 30% is variable component (bonus/performance pay) and the rest is guaranteed pay.
- (3) The guaranteed pay will be structured based on the company's policy and the current pay structure as applicable to Senior Managerial Personnel.
- (4) The quantum of variable pay would be linked to the achievement of specified performance parameters, similar to the scheme applicable to other Senior Managerial Personnel for each of the next 2 years, as mentioned above.
- (5) The annual increment would be decided on the same principles/methodology adopted for other Senior Managerial Personnel for each of the next 2 years, as mentioned above. However, the total cost to company shall not exceed in any given year, an amount of ₹ 450 lakhs.
- (6) In the event of loss or inadequacy of profits in any financial year during the aforesaid period, the remuneration and perquisites mentioned above shall be the minimum remuneration payable to the Managing Director, in accordance with the Companies Act, 2013, as amended.

RESOLVED FURTHER THAT the Board of Directors (including Committees thereof) be and are hereby authorized to alter and vary the terms of remuneration of Mr. Jairam Varadaraj, Managing Director, as it may deem fit, subject to the same not exceeding the limits as approved by the Shareholders.

RESOLVED FURTHER THAT the Board of Directors be and are hereby authorized to take all such steps as may be necessary and/or give such directions as may be necessary, proper or expedient, to give effect to the above Resolution without being required to seek any further consent or approval of the Members and the Members shall be deemed to have given their approval thereto expressly by the authority of this Resolution.

6. To consider and if thought fit, to pass the following resolution as a **Special Resolution:**

RESOLVED THAT pursuant to the provisions of Sections 149, 150, 152, 160, Schedule IV and other applicable provisions, if any, of the Companies Act, 2013 ("the Act") read with the Companies (Appointment and Qualification of Directors) Rules, 2014 (including any statutory modifications

or re-enactment thereof for the time being in force) and the applicable provisions of the SEBI (Listing Obligations and Disclosure Requirements) Regulations, 2015 ("Listing Regulations") (as amended) and the Articles of Association of the Company and upon the recommendation of the Nomination and Remuneration Committee and the Board of Directors, Mr. Suman Kumar Das (DIN: 07500784), who had submitted a declaration that he meets the criteria for independence under Section 149(6) of the Act and Regulation 16(1)(b) of the Listing Regulations and whose name is included in the databank as required under Rule 6 of the Companies (Appointment and Qualification of Directors) Rules, 2014 and who is eligible for appointment and in respect of whom the Company has received a Notice in writing under section 160 of the Act from a Member proposing his candidature for the office of Director, be and is hereby appointed as an Independent Director of the Company to hold office for a term of five (5) consecutive years with effect from July 31, 2024, i.e., from the conclusion of 64th Annual General Meeting and is not liable to retire by rotation.

RESOLVED FURTHER THAT the Board of Directors be and are hereby authorized to take all such steps as may be necessary and/or give such directions as may be necessary, proper or expedient, to give effect to the above resolution without being required to seek any further consent or approval of the members and the members shall be deemed to have given their approval thereto expressly by the authority of this resolution.

7. To consider and if thought fit, to pass the following resolution as a **Special Resolution:**

RESOLVED THAT pursuant to the provisions of Sections 149, 150, 152, 160, Schedule IV and other applicable provisions, if any, of the Companies Act, 2013 ("the Act") read with the Companies (Appointment and Qualification of Directors) Rules, 2014 (including any statutory modifications or re-enactment thereof for the time being in force) and the applicable provisions of the SEBI (Listing Obligations and Disclosure Requirements) Regulations, 2015 ("Listing Regulations") (as amended) and the Articles of Association of the Company and upon the recommendation of the Nomination and Remuneration Committee and the Board of Directors, Mr. Srinivasan Ravindran (DIN: 05259775), who had submitted a declaration that he meets the criteria for independence under

Section 149(6) of the Act and Regulation 16(1) (b) of the Listing Regulations and whose name is included in the databank as required under Rule 6 of the Companies (Appointment and Qualification of Directors) Rules, 2014 and who is eligible for appointment and in respect of whom the Company has received a Notice in writing under section 160 of the Act from a member proposing his candidature for the office of Director, be and is hereby appointed as an Independent Director of the Company to hold office for a term of five (5) consecutive years with effect from July 31, 2024, i.e., from the conclusion of 64th Annual General Meeting and is not liable to retire by rotation.

RESOLVED FURTHER THAT the Board of Directors be and are hereby authorized to take all such steps as may be necessary and/or give such directions as may be necessary, proper or expedient, to give effect to the above resolution without being required to seek any further consent or approval of the members and the members shall be deemed to have given their approval thereto expressly by the authority of this resolution.

8. To consider and if thought fit, to pass the following resolution as a **Special Resolution:**

RESOLVED THAT pursuant to the provisions of Sections 149, 150, 152, 160, Schedule IV and other applicable provisions, if any, of the Companies Act, 2013 ("the Act") read with the Companies (Appointment and Qualification of Directors) Rules, 2014 (including any statutory modifications or re-enactment thereof for the time being in force) and the applicable provisions of the SEBI (Listing Obligations and Disclosure Requirements) Regulations, 2015 ("Listing Regulations") (as amended) and the Articles of Association of the Company and upon the recommendation of the Nomination and Remuneration Committee and the Board of Directors, Mr. Srinivasan Krishnamurthi (DIN: 06662916), who had submitted a declaration that he meets the criteria for independence under Section 149(6) of the Act and Regulation 16(1) (b) of the Listing Regulations and whose name is included in the databank as required under Rule 6 of the Companies (Appointment and Qualification of Directors) Rules, 2014 and who is eligible for appointment and in respect of whom the Company has received a Notice in writing under section 160 of the Act from a Member proposing his candidature for the office of Director, be and is hereby appointed as an Independent Director of the Company to hold

office for a term of five (5) consecutive years with effect from July 31, 2024, i.e., from the conclusion of 64th Annual General Meeting and is not liable to retire by rotation.

RESOLVED FURTHER THAT the Board of Directors be and are hereby authorized to take all such steps as may be necessary and/or give such directions as may be necessary, proper or expedient, to give effect to the above resolution without being required to seek any further consent or approval of the members and the members shall be deemed to have given their approval thereto expressly by the authority of this resolution.

9. To consider and if thought fit, to pass the following resolution as a **Special Resolution:**

RESOLVED THAT pursuant to the provisions of Sections 149, 150, 152, 160, Schedule IV and other applicable provisions, if any, of the Companies Act, 2013 ("the Act") read with the Companies (Appointment and Qualification of Directors) Rules, 2014 (including any statutory modifications or re-enactment thereof for the time being in force) and the applicable provisions of the SEBI (Listing Obligations and Disclosure Requirements) Regulations, 2015 ("Listing Regulations") (as amended) and the Articles of Association of the Company and upon the recommendation of the Nomination and Remuneration Committee and the Board of Directors, Ms. Aruna Thangaraj (DIN: 07444726), non-executive independent director of the Company, who had submitted a declaration that she meets the criteria for independence under Section 149(6) of the Act and Regulation 16(1)(b) of the Listing Regulations and whose name is included in the databank as required under Rule 6 of the Companies (Appointment and Qualification of Directors) Rules, 2014 and who is eligible for appointment and in respect of whom the Company has received a Notice in writing under section 160 of the Act from a member proposing her candidature for the office of Director, be and is hereby re-appointed as an Independent Director of the Company to hold office for a second term of five (5) consecutive years with effect from August 2, 2024 and is not liable to retire by rotation.

RESOLVED FURTHER THAT the Board of Directors be and are hereby authorized to take all such steps as may be necessary and/or give such directions as may be necessary, proper or expedient, to give effect to the above resolution without being required to seek

any further consent or approval of the members and the members shall be deemed to have given their approval thereto expressly by the authority of this resolution.

10. To consider and if thought fit, to pass the following resolution as a **Special Resolution:**

RESOLVED THAT in partial modification of the special resolution passed by the members of the Company through postal ballot on 31st January 2020 and pursuant to the provisions of Section 67 and other applicable provisions, if any, of the Companies Act, 2013 ("the Act") and the Rules made thereunder (including any statutory modification(s) re-enactment thereof for the time being in force), the Memorandum and Articles of Association of the Company, the provisions of the Securities and Exchange Board of India (Share Based Employee Benefits and Sweat Equity) Regulations, 2021, as amended from time to time ("SBEB Regulations"), the Securities and Exchange Board of India (Listing Obligations and Disclosure Requirements) Regulations, 2015 ("Listing Regulations"), any rules, guidelines and regulations issued by the Reserve Bank of India or any other regulatory or governmental authority and any other applicable laws for the time being in force and subject to such approvals, consents, permissions and sanctions, as may be required, and further subject to such terms and conditions as may be prescribed while granting such approvals, consents, permissions and sanctions and which may be agreed to and accepted by the Board of Directors (hereinafter referred to as the "Board", which term shall include the Compensation Committee constituted by the Board or any other Committee which the Board may constitute to act as the "Compensation Committee" under the SBEB Regulations or their delegated authority and to exercise its powers, including the powers conferred by this resolution) consent of the Members be and is hereby accorded to the Board to extend financial assistance/provision of money to the Elgi Equipments Limited Employees Stock Option Trust ("Elgi ESOP Trust") from time to time; such that the outstanding financial assistance shall not exceed 5% of the aggregate of the paid-up capital and free reserves of the Company or such other limits as laid down under the Act or SBEB Regulations at any point in time, for acquisition of up to 31,69,090 Equity Shares from the secondary market through the Stock Exchanges, representing 1% of the paid-up equity share capital of the Company, with or without

interest, and if with interest at a rate, as may be decided by Compensation Committee and/or Board of Directors, for the purpose of implementation of the Elgi Equipments Limited Employees Stock Option Plan 2019, in accordance with the Act and Rules made thereunder and the SBEB Regulations.

RESOLVED FURTHER THAT in case of any corporate action(s) such as rights issues, bonus issues, merger and sale of division or other reorganisation of capital structure of the Company, the number of Equity Shares of the Company to be acquired from the secondary market by the Elgi ESOP Trust shall be appropriately adjusted and to give effect to this resolution, the Board be and is hereby authorised to do all such acts, deeds, matters and things as it may deem fit in its absolute discretion and as permitted under applicable laws, so as to ensure a fair and reasonable adjustment to the Stock Options granted earlier and that the above ceiling of 1% Equity Shares shall be deemed to be increased to the extent of such additional Equity Shares issued.

RESOLVED FURTHER THAT the Board be and is hereby authorised to delegate all or any powers conferred herein, to any committee of Directors, with power to further delegate such powers to any executives/officers of the Company to do all such acts, deeds, matters and things as also to execute such documents, writings, etc. as may be necessary in this regard.

11. To consider and if thought fit, to pass the following resolution as a **Special Resolution:**

RESOLVED THAT pursuant to the provisions of Section 62(1)(b) and other applicable provisions, if any, of the Companies Act, 2013 ("Act") read with Rule 12 of the Companies (Share Capital and Debentures) Rules, 2014 and the applicable provisions of the Securities and Exchange Board of India (Share Based Employee Benefits and Sweat Equity) Regulations, 2021 (including any statutory amendment, modification or re-enactment to the Act or the Regulations for the time being in force) and pursuant to the powers vested under the Elgi Equipments Limited Employees Stock Option Plan 2019 and based on the recommendation of the Nomination Remuneration Committee and Compensation Committee and the Board of Directors ("Board") of the Company, the consent of the members of the Company be and is hereby accorded for the amendment of the 'Elgi Equipments Limited Employees Stock Option Plan

2019' ("Elgi ESOP 2019") adopted by the Company, as described in the statement pursuant to Section 102 of the Companies Act, 2013.

RESOLVED FURTHER THAT the revised Elgi ESOP 2019 incorporating the amendments be and is hereby approved and adopted by the members.

RESOLVED FURTHER to affirm that the variation in the terms of implementation and administration of the Elgi ESOP 2019 and the other terms as applicable pursuant to amendments to the Elgi ESOP 2019 are not prejudicial to the interests of the existing grantees of the Company or its subsidiaries.

RESOLVED FURTHER THAT the Nomination and remuneration committee shall carry out the functions of the Compensation committee and the compensation committee shall stand dissolved.

RESOLVED FURTHER THAT for the purpose of giving effect to this resolution, the Board of Directors including any committee(s) thereof, be and are hereby authorized to do all such acts, deeds, matters and things and to give such directions as may be necessary or expedient and to settle any question, difficulty or doubt that may arise in this regard as the Board in its absolute discretion may deem necessary or desirable and its decision shall be final and binding.

By Order of the Board of Directors

For Elgi Equipments Limited

Devika SathyanarayanaCompany Secretary
FCS: 11323

Place: Coimbatore Date: May 27, 2024

Notes:

- The Ministry of Corporate Affairs ("MCA") vide its Circular dated 5th May 2020 read with circulars dated 8th April 2020, 13th April 2020, 15th June 2020, 28th September 2020, 31st December 2020, 13th January 2021, 14th December 2021, 5th May 2022, 28th December 2022 and 25th September 2023 (collectively referred to as "MCA Circulars") and the Securities and Exchange Board of India vide their circulars dated 12th May 2020, 15th January 2021, 13th May 2022, 5th January 2023 and 7th October 2023 (collectively referred to as "SEBI Circulars") permitted the conduct of the Annual General Meeting ("AGM") through Video Conferencing ("VC")/Other Audio-Visual Means ("OAVM"), without the physical presence of the Members at a common venue. The deemed venue for the AGM shall be the Registered Office of the Company. In compliance with the provisions of the Companies Act, 2013 ("Act"), SEBI (Listing Obligations and Disclosure Requirements) Regulations, 2015 ("Listing Regulations"), MCA Circulars and SEBI Circulars, the AGM of the Company is being held through VC/OAVM. Members desirous of participating in the meeting through VC/OAVM, may refer to the procedures mentioned below.
- 2. The explanatory statement pursuant to Section 102(1) of the Companies Act, 2013 ("Act") with respect to the special business(s) as set out in the Notice is annexed hereto.
- 3. Pursuant to the provisions of the Act, a Member entitled to attend and vote at the AGM is entitled to appoint a proxy to attend and vote on his/her behalf and the proxy need not be a Member of the Company. Since this AGM is being held pursuant to the MCA Circulars/SEBI Circulars through VC/OAVM, physical attendance of Members has been dispensed with. Accordingly, the facility for appointment of proxies by the Members will not be available for the AGM and hence the Proxy Form and Attendance Slip are not annexed to this Notice.
- 4. Institutional/Corporate Shareholders (i.e., other than individuals/HUF, NRI etc.,) are required to send a scanned copy (PDF/JPG Format) of its Board or governing body Resolution/Authorization etc., authorizing its representative to attend the AGM through VC/OAVM on its behalf and to vote through remote e-voting. The said Resolution/ Authorization shall be sent to the Scrutinizer by email through its registered email address

- to <u>elgi@mdsassociates.in</u> with a copy marked to the Company at <u>investor@elgi.com</u> and to its Registrar and Share Transfer Agent ("RTA") at <u>enotices@linkintime.co.in</u>.
- 5. The Register of Members and share transfer books of the Company will remain closed from Thursday, 25th July 2024 to Wednesday, 31st July 2024 (both days inclusive) as per Regulation 42 of the SEBI (Listing Obligations and Disclosure Requirements) Regulations, 2015 and Section 91 of the Companies Act, 2013.
- 6. Dividend as recommended by the Board of Directors, if declared at the Annual General Meeting will be paid within 30 days from the date of declaration, to those Members whose names appear on the Register of Members in respect of shares held in physical form as well as in respect of shares held in electronic form as per the details received from the depositories for this purpose as at the close of the business hours on Wednesday, 24th July 2024.
- 7. Members who have not registered their Bank particulars with the Depository Participant(s) ("DP")/Company are advised to utilize the electronic solutions provided by National Automated Clearing House ("NACH") for receiving dividends. Members holding shares in electronic form are requested to contact their respective Depository Participant(s) to avail this facility. Members holding shares in physical form are requested to download the NACH form from the website of the Company viz., www.elgi.com and the same, duly filled up and signed along with original cancelled cheque leaf may be sent to the Company or to the Registrar and Share Transfer Agent ("RTA").
- 8. Members whose shareholding is in the electronic mode are requested to update bank account details (Bank Account Number, Name of the Bank, Branch, IFSC, MICR code and place with PIN Code) to their respective Depository Participant(s) and not with the Company. Regular updation of bank particulars is intended to prevent fraudulent activities.
- 9. A. Securities and Exchange Board of India ("SEBI") had earlier mandated that the transfer of securities held in physical form, except in case of transmission or transposition, shall not be processed by the listed entities/Registrar and Share Transfer Agents with effect from 1st April 2019.

- B. Further, SEBI had mandated the listed entities to issue shares only in dematerialized mode, with effect from 25th January 2022 to Shareholder(s)/claimant(s) holding shares in physical mode, as against their service requests including for transmission or transposition of shares.
 - As per the said circular, the Company has opened a separate Escrow Demat Account for the purpose of crediting the shares of the Shareholders who fail to submit the letter of confirmation with the respective Depository Participant within the prescribed timeline.
- C. Further, as per SEBI's Master circular dated 17th May 2023 and amendment circulars dated 17th November 2023 and 7th May 2024, Members holding shares in physical form, whose folio(s) lack PAN, nomination details, contact details, Bank Account details or updated specimen signature, will only be eligible for payment, including dividend, interest or redemption, through electronic mode only effective from 1st April 2024. Therefore, Members holding shares in physical form are requested to update the mentioned details by providing the appropriate requests through ISR forms with the Registrar and Share Transfer Agent to ensure receipt of dividend.

Necessary prior intimation(s) in this regard was provided to the Shareholders. A copy of the required circular(s) is/are available on the Company's website www.elgi.com.

- 10. **Change of Address:** Members are requested to notify any change of address and bank details to their Depository Participants in respect of their holdings in electronic form and in respect of shares held in physical form, to the Secretarial Department at the registered office of the Company or to Link Intime India Pvt Limited, "Surya", 35 May Flower Avenue, II Floor, Behind Senthil Nagar, Sowripalayam, Coimbatore 641028, the RTA of the Company.
- 11. Non-Resident Indian ("NRI") Members are requested to inform the Company or its RTA or to the concerned Depository Participant(s), as the case may be, immediately:
 - a. the change in their residential status on return to India for permanent settlement or
 - b. the particulars of the NRE/NRO Account with a Bank in India, if not furnished earlier.

- 12. Pursuant to the provisions of Section 72 of the Act, members may file nomination forms in respect of their physical shareholdings. Any member willing to avail this facility may submit to the Company's RTA in the prescribed statutory form. Should any assistance be desired, members should get in touch with the Company's RTA.
- 13. Members who hold shares in physical form in multiple folios in identical names or joint holding in the same order of names are requested to send the share certificates to the RTA, for consolidation into a single folio. Requests for consolidation of share certificates will be processed in dematerialized form.
- 14. In case of joint holders, the Member whose name appears as the first holder in the order of names as per the Register of Members of the Company will be entitled to vote at the AGM.
- 15. Members desirous of receiving any information on the accounts or operations of the Company are requested to forward his/her queries to the Company through email at investor@elgi.com seven working days prior to the meeting. The same will be replied by the Company suitably.
- 16. Members who wish to claim dividends, which remain unclaimed, are requested to correspond with the Company/RTA of the Company. Members are requested to note that pursuant to Section 124 of the Act, dividends not claimed within seven years from the date of transfer to the Company's Unpaid Dividend Account, will be transferred to the Investor Education and Protection Fund ("IEPF") established by the Central Government under Section 125 of the Act. The details of unpaid/unclaimed dividend can be viewed on the Company's website www.elgi.com. As per the provisions of Rule 6 of the IEPF Authority (Accounting, Audit, Transfer and Refund) Rules, 2016, the Company will be transferring the share(s) on which the beneficial owner has not encashed any dividend during the last seven years to the IEPF demat account as identified by the IEPF Authority. Details of shareholders whose shares are liable to be transferred to IEPF are available at the Company website: www.elgi.com. The shareholders whose unclaimed dividend/share has been transferred to the IEPF may claim the same from IEPF authority by filing Form IEPF-5 along with requisite documents. Mrs. Devika Satyanarayana, Company Secretary, is the Nodal Officer of the Company for the purpose of verification of such claims.

- 17. Compulsory transfer of Equity Shares to IEPF Authority: Pursuant to the provisions of Section 124(6) of the Act and Rule 6 of the IEPF Authority (Accounting, Audit, Transfer and Refund) Rules, 2016, ("the IEPF Rules") and amendments thereto, the Company has transferred the shares in respect of Members who have not claimed/encashed dividend for the last seven consecutive years to the Demat Account of the IEPF Authority. Details of the Members whose shares have been transferred to the Demat account of the IEPF Authority are available at the Company's website at www.elgi.com
- 18. In compliance with the MCA Circulars and SEBI Circulars, Notice of the AGM along with the Annual Report 2023-24 is being sent only through electronic mode to those Members whose email address is registered with the Company/RTA/Depositories. Members may note that the Notice and Annual Report 2023-24 is also available on the Company's website www.elgi.com, websites of the Stock Exchanges i.e., BSE Limited and National Stock Exchange of India Limited at www.bseindia.com and www.nseindia.com respectively, and on the website of Link Intime India Private Limited at instavote.linkintime.co.in. Further, pursuant to SEBI Circular the Company will be sending a hard copy of the Annual Report to those Shareholders who request for the same through email at investor@elgi.com.
- 19. Members attending the AGM through VC/OAVM shall be counted for the purpose of reckoning the quorum under Section 103 of the Act.
- 20. Pursuant to Finance Act 2020, dividend income will be taxable in the hands of Shareholders with effect from April 1, 2020, and the Company is required to deduct tax at source from dividend paid to Shareholders at the prescribed rates. For the prescribed rates for various categories, the Shareholders are requested to refer to the Finance Act, 2020 and amendments thereof. Detailed communication regarding the prescribed TDS rates for various categories, conditions for Nil/preferential TDS and details/documents required thereof are being sent to the members. Members are requested to submit the documents as stated in the communication online by clicking on the following link https:// liiplweb.linkintime.co.in/formsreg/submission-ofform-15g-15h.html on or before July 28, 2024.
- 21. Since the AGM will be held through VC/OAVM, the Route Map is not annexed to this Notice.

- 22. The Securities and Exchange Board of India ("SEBI") has mandated for submission of Permanent Account Number ("PAN") by every participant in the securities market. Members holding shares in electronic form are, therefore, requested to submit their PAN to their Depository Participant(s) with whom they are maintaining their demat account(s). Members holding shares in physical form can submit their PAN details to the RTA.
- 23. Members holding shares in electronic form may please note that as per the regulations of Securities and Exchange Board of India ("SEBI"), National Securities Depository Limited ("NSDL") and Central Depository Services (India) Limited ("CDSL"), the Company is obliged to print the bank details on the dividend warrants as furnished by these depositories to the Company and the Company will not entertain any request for deletion/change of Bank details already printed on dividend warrants as per the information received from the concerned depositories. In this regard, Members should contact their Depository Participant(s) ("DP") and furnish particulars of any changes as desired by them.
- 24. Members may kindly note that in accordance with SEBI circular dated 31st July 2023, the Company has registered on the SMART ODR (Securities Market Approach for Resolution through Online Disputes Resolution) Portal. This platform aims to enhance investor grievance resolution by providing access to Online Dispute Resolution institutions for addressing complaints. Members can access the SMART ODR Portal via: https://smartodr.in/login. Members may utilize this online conciliation and/or arbitration facility, as outlined in the circular, to resolve any outstanding disputes between Members and the Company (including RTA).
- 25. Brief resume, details of shareholding and inter-se relationship of Directors seeking appointment/ re appointment as required under Regulation 36 of the SEBI (Listing Obligations and Disclosure Requirements) Regulations, 2015 and Secretarial Standards 2, are provided as Annexure to this Notice.
- 26. The Shareholders are advised to register/update their e-mail address with the Company/RTA in respect of shares held in physical form and with the concerned Depository Participant in respect of shares held in electronic form to enable the Company to serve documents in electronic mode.

- 27. Members who have not received the split share certificates (₹ 1/- face value) are requested to receive the split share certificates by surrendering their old share certificates (₹ 10/- face value) to the Company's RTA immediately.
- 28. Annual financial statements and related details of the wholly owned subsidiary Companies are hosted on the Company's website and is also kept for inspection at the Registered Office of the Company and at the Subsidiary Company till the date of AGM. A copy of the same will be provided to the members on request.
- 29. Soft copies of the Register of Directors' and Key Managerial Personnel and their shareholding, maintained under Section 170 of the Companies Act, 2013 and the Register of Contracts or Arrangements in which Directors are interested, maintained under Section 189 of the Companies Act, 2013 will be available for inspection by the Members during the AGM.
- 30. Registration of email ID and Bank Account details: In case the shareholder's email ID is already registered with the Company/its RTA/Depositories, log in details for e-voting are being sent on the registered email address.
 - In case the shareholders have not registered his/her/their email address with the Company/its RTA/Depositories and or not updated the Bank Account mandate for receipt of dividend, the following instructions are to be followed:
 - I. Shareholders holding shares in physical form are requested to register/update the details in the prescribed Form ISR-1 and other relevant forms with the Registrar and Transfer Agents of the Company, Link Intime India Private Limited at coimbatore@linkintime.co.in Members may download the prescribed forms from the Company's website at www.elgi.com.
 - II. In the case of shares held in demat mode, the shareholder may please contact the Depository Participant and register the email address and bank account details in the demat account as per the process followed and advised by the depository participant.

Instructions for voting through electronic means:

Pursuant to the provisions of Section 108 of the Act, read with Rule 20 of the Companies (Management and Administration) Rules, 2014, (including any statutory modification(s), clarifications, exemptions or re-enactments thereof for the time being in force), Regulation 44 of the Listing Regulations, and Secretarial Standard on General Meetings (SS - 2), the Company is providing its Members with the facility to cast their vote electronically from a place other than venue of the AGM ("remote e-voting") using an electronic voting system provided by Link Intime India Private Ltd ('LIIPL'), for all members of the Company to enable them to cast their votes electronically, on all the business items set forth in the Notice of AGM and the business may be transacted through such remote e-voting. The instructions to e-voting, as given below, explain the process and manner for casting of vote(s) in a secured manner.

- I. Any person, who acquires shares of the Company and becomes Member of the Company after dispatch of AGM Notice and holding shares as on Wednesday, July 24, 2024, may refer to this Notice of the AGM, posted on Company's website www.elgi.com for detailed procedure with regard to remote e-voting. Any person who ceases to be the member of the Company as on the cut-off date and is in receipt of this Notice, shall treat this Notice for information purpose only.
- II. The Members who have cast their vote by remote e-voting prior to the AGM may also attend/participate in the AGM through VC/OAVM but shall not be entitled to cast their vote again. Once the vote on a Resolution is cast by the Member, the Member shall not be allowed to change it subsequently.
- III. The voting period begins on Sunday, July 28, 2024, at 9.00 AM (IST) and ends on Tuesday, July 30, 2024 at 5.00 PM (IST). During this period shareholders of the Company, holding shares either in physical form or in dematerialized form, as on the cut-off date (record date) of Wednesday, July 24, 2024, may cast their vote electronically. The e-voting module shall be disabled by LIIPL for voting thereafter.

Remote-voting instructions for shareholders:

As per the SEBI circular dated December 9, 2020, individual shareholders holding securities in demat mode can register directly with the depository or will have the option of accessing various ESP portals directly from their demat accounts.

Login method for Individual shareholders holding securities in demat mode is given below:

- Individual Shareholders holding securities in demat mode with NSDL
 - I. Existing IDeAS user can visit the e-Services website of NSDL viz. https://eservices.nsdl.com either on a personal computer or on a mobile. On the e-Services home page click on the "Beneficial Owner" icon under "Login" which is available under 'IDeAS' section, this will prompt you to enter your existing User ID and Password. After successful authentication, you will be able to see e-Voting services under Value added services. Click on "Access to e-Voting" under e-Voting services and you will be able to see e-Voting page. Click on company name or e-Voting service provider name i.e., LINKINTIME and you will be re-directed to "InstaVote" website for casting your vote during the remote e-Voting period.
 - II. If you are not registered for IDeAS e-Services, option to register is available at https://eservices.nsdl.com Select "Register Online for IDeAS Portal" or click at https://eservices.nsdl.com/SecureWeb/IdeasDirectReg.jsp
 - III. Visit the e-Voting website of NSDL. Open web browser by typing the following URL: https:// www.evoting.nsdl.com / either on a personal computer or on a mobile. Once the home page of e-Voting system is launched, click on the icon "Login" which is available under 'Shareholder/ Member' section. A new screen will open. You will have to enter your User ID (i.e. your sixteendigit demat account number held with NSDL), Password/OTP and a Verification Code as shown on the screen. After successful authentication, you will be redirected to NSDL Depository site wherein you can see e-Voting page. Click on company name or e-Voting service provider name i.e. LINKINTIME and you will be redirected to "InstaVote" website for casting your vote during the remote e-Voting period.

- 2. Individual Shareholders holding securities in demat mode with CDSL
 - I. Users who have opted for CDSL Easi/Easiest facility, can login through their existing user id and password. The option will be made available to reach e-Voting page without any further authentication. The users to login Easi/ Easiest are requested to visit CDSL website www.cdslindia.com and click on login icon & New System Myeasi Tab and then use your existing myeasi username & password.
 - II. After successful login the Easi/Easiest user will be able to see the e-Voting option for eligible companies where the evoting is in progress as per the information provided by the company. On clicking the evoting option, the user will be able to see e-Voting page of the e-Voting service provider i.e. LINKINTIME for casting your vote during the remote e-Voting period or joining virtual meeting & voting during the meeting. Additionally, there are also links provided to access the system of all e-Voting Service Providers, so that the user can visit the e-Voting service providers' website directly.
 - III. If the user is not registered for Easi/Easiest, the option to register is available at CDSL website www.cdslindia.com and click on login & New System Myeasi Tab and then click on registration option.
 - IV. Alternatively, the user can directly access the e-Voting page by providing Demat Account Number and PAN from a e-Voting link available on www.cdslindia.com home page. The system will authenticate the user by sending OTP on registered Mobile & Email as recorded in the Demat Account. After successful authentication, the user will be able to see the e-Voting option where the evoting is in progress and also able to directly access the system of all e-Voting Service Providers.
- 3. Individual Shareholders (holding securities in demat mode) can login through their depository participants. You can also login using the login credentials of your demat account through your Depository Participant registered with NSDL/CDSL for e-Voting facility. After Successful login, you will be able to see e-Voting option. Once you click on e-Voting option, you will be redirected to NSDL/CDSL Depository site after successful authentication,

wherein you can see e-Voting feature. Click on the company name or e-Voting service provider name i.e. Link Intime and you will be redirected to e-Voting service provider website for casting your vote during the remote e-Voting period.

Login method for Individual shareholders holding securities in physical form/Non-Individual Shareholders holding securities in demat mode is given below:

Individual Shareholders of the company, holding shares in physical form/Non-Individual Shareholders holding securities in demat mode as on the cut-off date for e-voting may register for e-Voting facility of Link Intime as under:

- 1. Open the internet browser and launch the URL: https://instavote.linkintime.co.in
- 2. Click on **"Sign Up"** under **'SHARE HOLDER'** tab and register with your following details: -
 - **A. User ID:** Shareholders holding shares in physical form shall provide Event No + Folio Number registered with the Company. Shareholders holding shares in NSDL demat account shall provide 8 Character DP ID followed by 8 Digit Client ID; Shareholders holding shares in CDSL demat account shall provide 16 Digit Beneficiary ID.
 - **B. PAN:** Enter your 10-digit Permanent Account Number (PAN) (Shareholders who have not updated their PAN with the Depository Participant (DP)/ Company shall use the sequence number provided to you, if applicable.
 - **C. DOB/DOI:** Enter the Date of Birth (DOB)/Date of Incorporation (DOI) (As recorded with your DP/Company in DD/MM/YYYY format)
 - **D. Bank Account Number:** Enter your Bank Account Number (last four digits), as recorded with your DP/Company.
 - *Shareholders holding shares in **physical form** but have not recorded 'C' and 'D', shall provide their Folio number in 'D' above
 - *Shareholders holding shares in **demat form,** shall provide 'D' above
 - Set the password of your choice (The password should contain minimum 8 characters, at least one special Character (@!#\$&*), at least one numeral, at least one alphabet and at least one capital letter).
 - Click "confirm" (Your password is now generated).

- 3. Click on 'Login' under 'SHARE HOLDER' tab.
- 4. Enter your User ID, Password and Image Verification (CAPTCHA) Code and click on **'Submit'**.

Cast your vote electronically:

- After successful login, you will be able to see the notification for e-voting. Select 'View' icon.
- 2. E-voting page will appear.
- Refer the Resolution description and cast your vote by selecting your desired option 'Favour/Against' (If you wish to view the entire Resolution details, click on the 'View Resolution' file link).
- 4. After selecting the desired option i.e. Favour/ Against, click on 'Submit'. A confirmation box will be displayed. If you wish to confirm your vote, click on 'Yes', else to change your vote, click on 'No' and accordingly modify your vote.

Guidelines for Institutional shareholders:

Institutional shareholders (i.e. other than Individuals, HUF, NRI etc.) and Custodians are required to log on the e-voting system of LIIPL at https://instavote.linkintime.co.in and register themselves as 'Custodian/Mutual Fund/Corporate Body'. They are also required to upload a scanned certified true copy of the board resolution/authority letter/power of attorney etc. together with attested specimen signature of the duly authorised representative(s) in PDF format in the 'Custodian/Mutual Fund/Corporate Body' login for the Scrutinizer to verify the same.

Helpdesk for Individual Shareholders holding securities in physical mode/Institutional shareholders:

Shareholders facing any technical issue in login may contact Link Intime INSTAVOTE helpdesk by sending a request at enotices@linkintime.co.in or contact on: - Tel: 022 – 4918 6000.

Helpdesk for Individual Shareholders holding securities in demat mode:

Individual Shareholders holding securities in demat mode may contact the respective helpdesk for any technical issues related to login through Depository i.e. NSDL and CDSL.

Login type	Helpdesk details
Individual	Members facing any technical
Shareholders	issue in login can contact NSDL
holding securities	helpdesk by sending a request
in demat mode	at <u>evoting@nsdl.co.in</u> or call at:
with NSDL	022 - 4886 7000 and
	022 - 2499 7000
Individual	Members facing any technical
Shareholders	issue in login can contact CDSL
holding securities	helpdesk by sending a request at
in demat mode	helpdesk.evoting@cdslindia.com
with CDSL	or contact at toll free no.
	1800 22 55 33

Individual Shareholders holding securities in Physical mode has forgotten the password:

If an Individual Shareholder holding securities in Physical mode has forgotten the USER ID [Login ID] or Password or both then the shareholder can use the "Forgot Password" option available on the e-Voting website of Link Intime: https://instavote.linkintime.co.in

- Click on 'Login' under 'SHARE HOLDER' tab and further Click 'forgot password?'
- Enter User ID, select Mode and Enter Image Verification code (CAPTCHA). Click on "SUBMIT".

In case a shareholder is having valid email address, Password will be sent to his/her registered e-mail address. Shareholders can set the password of his/her choice by providing the information about the particulars of the Security Question and Answer, PAN, DOB/DOI, Bank Account Number (last four digits) etc. as mentioned above. The password should contain minimum 8 characters, at least one special character (@!#\$&*), at least one numeral, at least one alphabet and at least one capital letter.

User ID for Shareholders holding shares in Physical Form (i.e. Share Certificate): Your User ID is Event No + Folio Number registered with the Company.

Individual Shareholders holding securities in demat mode with NSDL/CDSL has forgotten the password:

Shareholders who are unable to retrieve User ID/ Password are advised to use Forget User ID and Forget Password option available at above mentioned depository/depository participants website.

• It is strongly recommended not to share your password with any other person and take utmost care to keep your password confidential.

- For shareholders/members holding shares in physical form, the details can be used only for voting on the resolutions contained in this Notice.
- During the voting period, shareholders/members can login any number of time till they have voted on the resolution(s) for a particular "Event".

Instructions for Shareholders/Members to attend the AGM through InstaMeet (VC/OAVM) are as under:

- Shareholders/Members are entitled to attend the AGM through VC/OAVM provided by Link Intime by following the below mentioned process. Facility for joining the Annual General Meeting through VC/OAVM shall open 30 minutes before the time scheduled for the Annual General Meeting and will be available to the Members on first come first serve basis.
- Shareholders/Members are requested to participate on first come first serve basis as participation through VC/OAVM is limited and will be closed on expiry of 15(fifteen)minutes from the scheduled time of the AGM. Shareholders/Members with >2% shareholding, Promoters, Institutional Investors, Directors, KMPs, Chairpersons of Audit Committee, Nomination and Remuneration Committee, Stakeholders Relationship Committee and Auditors etc. may be allowed to the meeting without restrictions of first come-first serve basis. Members can log in and join 30 (Thirty) minutes prior to the schedule time of the meeting and window for joining shall be kept open till the expiry of 15 (fifteen) minutes after the schedule time.
- Shareholders/Members will be provided with InstaMeet facility wherein Shareholders/Member shall register their details and attend the Annual General Meeting as under:
 - a) Open the internet browser and launch the URL for InstaMeet <u>Link Intime India Pvt Ltd</u> and register with your following details: DP ID/Client ID or Beneficiary ID or Folio No.: Enter your 16 digit DP ID/Client ID or Beneficiary ID or Folio Number registered with the Company
 - b) PAN: Enter your 10-digit Permanent Account Number (PAN) (members who have not updated their PAN with the Depository Participant or Company shall use the sequence number provided to you, if applicable)
 - c) Enter your Mobile No.
 - d) Enter your Email ID, as recorded with your DP/Company.
 - e) Click "Go to Meeting"

Note:

Shareholders/Members are encouraged to join the Meeting through Tablets/Laptops connected through broadband for better experience.

Shareholders/Members are required to use Internet with a good speed (preferably 2 MBPS download stream) to avoid any disturbance during the meeting.

Please note that Shareholders/Members connecting from Mobile Devices or Tablets or through Laptops connecting via Mobile Hotspot may experience Audio/Visual loss due to fluctuation in their network. It is therefore recommended to use stable Wi-Fi or LAN connection to mitigate any kind of aforesaid glitches.

In case the shareholders/members have any queries or issues regarding e-voting, you can write an email to instameet@linkintime.co.in or Call us: - Tel: (022-49186175).

Instructions for Shareholders/Members to register themselves as Speakers during Annual General Meeting:

- Shareholders/Members who would like to express their views/ask questions during the meeting may register themselves as a speaker by sending their request mentioning their name, demat account number/folio number, email id, mobile number at investor@elgi.com on or before July 30, 2024.
- Shareholders/Members, who would like to ask questions, may send their questions in advance mentioning their name, demat account number/ folio number, email ID & mobile number at investor@elgi.com. The same will be replied by the Company suitably.

Note:

Those shareholders/members who have registered themselves as a speaker will only be allowed to express their views/ask questions during the meeting. The Company reserves the right to restrict the number of speakers depending on the availability of time for the Annual General Meeting.

Shareholders/Members are allowed to use camera and are required to use Internet with a good speed (preferably 2 MBPS download stream) to avoid any disturbance during the meeting.

Instructions for Shareholders/Members to Vote during the AGM through InstaMeet:

Once the electronic voting is activated during the meeting, shareholders/members who have not exercised their vote through the remote e-voting can cast the vote as under:

- On the Shareholders VC page, click on the link for e-Voting "Cast your vote".
- 2. Enter Demat Account No./Folio No. and OTP (received on the registered mobile number/registered email ID) received during registration for InstaMeet and click on 'Submit'.
- 3. After successful login, you will see "Resolution Description" and against the same the option "Favour/Against" for voting.
- 4. Cast your vote by selecting appropriate option i.e., "Favour/Against" as desired.
- 5. Enter the number of shares (which represents no. of votes) as on the cut-off date under 'Favour/Against'.
- 6. After selecting the appropriate option i.e., Favour/ Against as desired and you have decided to vote, click on "Save". A confirmation box will be displayed. If you wish to confirm your vote, click on "Confirm", else to change your vote, click on "Back" and accordingly modify your vote.
- 7. Once you confirm your vote on the resolution, you will not be allowed to modify or change your vote subsequently.

Note:

Shareholders/Members, who will be present in the AGM through InstaMeet facility and have not cast their vote on the resolutions through remote e-Voting and are otherwise not barred from doing so, shall be eligible to vote through e-Voting facility during the meeting.

Shareholders/Members who have voted through Remote e-Voting prior to the AGM will be eligible to attend/ participate in the AGM through InstaMeet. However, they will not be eligible to vote again during the meeting.

In case the shareholders/members have any queries or issues regarding e-voting, you can write an email to instameet@linkintime.co.in or Call us: -Tel: (022-49186175).

- I. The voting rights of shareholders shall be in proportion to their shares of the paid-up equity share capital of the Company as on the cut-off date of Wednesday, July 24, 2024.
- II. Mr. M. D. Selvaraj, FCS of MDS & Associates LLP, Company Secretaries, Coimbatore, has been appointed as the Scrutinizer to scrutinize the voting and remote e-voting process in a fair and transparent manner.

- III. The Chairman shall, at the end of discussion on the resolutions on which voting is to be held, allow e-voting for all those members who are present at the AGM by electronic means but who have not cast their votes by availing the remote e-voting facility.
- IV. The Scrutinizer shall, after the conclusion of voting at the AGM first count the votes cast during the AGM and thereafter unblock the votes cast through remote e-voting in the presence of at least two witnesses not in the employment of the Company and shall make, not later than two working days of the conclusion of the AGM, a consolidated scrutinizer's report of the total votes cast in favour or against, if any, to the Chairman or a person authorized by him in writing, who shall countersign the same and declare the result of the voting forthwith.
- V. The results shall be declared within the time stipulated under the applicable laws. The results declared along with the report of the Scrutinizer shall be placed on the website of the Company www.elgi.com and on the website of LIIPL and be communicated to the Stock Exchanges, where the shares of the Company are listed, by the Chairman or a person authorized by him.

STATEMENT PURSUANT TO SECTION 102 OF THE COMPANIES ACT, 2013

Item No. 4

The Board of Directors, on the recommendation of the Audit Committee, had approved the appointment of and remuneration payable to M/s. STR & Associates (Firm Registration No.000029), Cost Accountants, for auditing the cost accounting records of the Company for the financial years 2023-2024 & 2024-2025 at a remuneration of ₹ 5,00,000/- (Rupees Five Lakhs Only) per annum for each of the financial years excluding the applicable taxes and reimbursement of out-of-pocket expenses incurred by him in connection with the audit.

As per Section 148 of the Companies Act, 2013 read with the Companies (Audit and Auditors) Rules, 2014 the remuneration payable to the Cost Auditor as determined by the Board is required to be ratified by the Members of the Company. Accordingly, the consent of the Members is sought for passing an Ordinary Resolution as set out in Item No. 4 of the Notice for ratification of the remuneration payable to the Cost Auditor for the financial years 2023-2024 & 2024-2025.

Accordingly, the Board recommends this Ordinary Resolution for the approval of the Members.

None of the Directors, Key Managerial Personnel of the Company or their relatives are interested or concerned, financially or otherwise, in the resolution as set out in Item No. 4 of the Notice.

Item No. 5

Mr. Jairam Varadaraj (DIN: 00003361) has been the Managing Director of the Company for the past 32 years. He has rich and varied experience and has led the Company with his charismatic leadership and entrepreneurial ability. Considering his dedication and excellent work done by him and his relentless pursuit in taking the Company to global heights during his tenure as Managing Director, the shareholders of the Company at the 60th Annual General Meeting held on 14th August 2020 had accorded their approval for the re-appointment of Mr. Jairam Varadaraj as the Managing Director of the Company for a further period of 5 years with effect from 1st April 2021 and for payment of remuneration for a period of 3 years with effect from 1st April 2021.

As per Section 178 of the Companies Act, 2013, the Nomination and Remuneration Committee at their meeting held on 15th March 2024 had in the best interest and progress of the Company, determined his remuneration as set out in the resolution for the remaining period of 2 years with effect from 1st April 2024 till the existing tenure of his appointment and recommended the same to the Audit Committee and to the Board.

Pursuant to Regulation 23 of the SEBI (Listing Obligations and Disclosure Requirements) Regulations, 2015 ("Listing Regulations"), the Audit Committee of the Board of Directors at their meeting held on 15th March 2024 have also approved the remuneration payable to Mr. Jairam Varadaraj as the Managing Director of the Company for a remaining period of 2 (two) years and have recommended the same to the Board.

Pursuant to the provisions of Sections 196, 197, 203, Schedule V and other applicable provisions of the Companies Act, 2013, remuneration payable to the Managing Director shall be subject to the approval of the Shareholders of the Company in the General Meeting. Further, Regulation 17(6)(e) of the Listing Regulations also requires approval of the Shareholders by way of Special Resolution in the General Meeting, if the aggregate annual remuneration payable to all the Executive Directors who are Promoters or Members of the Promoter Group exceeds 5% of the Net Profit of the Company. Also, Section 197 of the Companies Act, 2013, requires approval of the Shareholders by way of a Special Resolution in the General Meeting if the remuneration

payable to Executive Directors exceeds 10% of the Net Profit of the Company. As the remuneration payable to Mr. Jairam Varadaraj during his remaining tenure as Managing Director along with the remuneration payable to Mr. Anvar Jay Varadaraj, Executive Director may exceed the limits prescribed above, the approval of the Shareholders is also being sought vide a Special Resolution.

Based on the above, the Board of Directors have recommended the resolution as set out in Item No. 5 of the Notice for approval of the Members as a Special Resolution.

The disclosures as required under Schedule V of the Companies Act, 2013, Regulation 36 of the Listing Regulations and Secretarial Standard on General Meetings (SS-2) issued by the Institute of Company Secretaries of India, are furnished and forms a part of this Notice.

Except Mr. Jairam Varadaraj, Mr. Sudarsan Varadaraj and Mr. Anvar Jay Varadaraj, being his relatives, none of the other Directors and the Key Managerial Personnel of the Company and their relatives are concerned or interested, financially or otherwise, in the Resolution as set out in Item No. 5 of the accompanying Notice of the AGM.

Item No. 6

Pursuant to the recommendation of the Nomination and Remuneration Committee, the Board of Directors of the Company at their meeting held on 27th May 2024 has recommended the appointment of Mr. Suman Kumar Das (DIN: 07500784), as a Director of the Company with effect from July 31, 2024, i.e., from conclusion of the 64th Annual General Meeting. Further, the Company has received a Notice in writing from a Member under Section 160 of the Companies Act, 2013 ('the Act'), proposing his candidature for the office of Independent Director of the Company.

Mr. Suman Kumar Das is not disqualified from being appointed as a Director in terms of Section 164 of the Act and is not debarred from holding the office of Director by virtue of any Securities and Exchange Board of India ("SEBI") order or any other such authority. Mr. Suman Kumar Das has given his consent to act as a Director along with the declaration to the effect that he meets the criteria of independence as prescribed under the Act and the SEBI (Listing Obligations and Disclosure Requirements) Regulations, 2015 ("Listing Regulations") and that his name is included in the databank of Independent Directors as required under Rule 6(3) of the Companies (Appointment and Qualification of Directors) Rules, 2014.

In the opinion of the Board, Mr. Suman Kumar Das fulfils the conditions as specified under the Act read with the Rules made thereunder and the Listing Regulations for his appointment as an Independent Director of the Company and is also independent of the Management.

The Nomination and Remuneration Committee and the Board of Directors have reviewed/evaluated the balance of skills, knowledge and experience on the Board and identified the role and capabilities required of an Independent Director and considered that the appointment of Mr. Suman Kumar Das with his experience and expertise will be of immense value addition to the Company.

A copy of the draft appointment letter to be issued to Mr. Suman Kumar Das upon his appointment as an Independent Director, containing the terms and conditions of such appointment, would be available to Members for inspection at the Registered Office of the Company during the normal business hours (9:00 AM, India Standard Time ("IST") to 4:00 PM IST) on any business day without payment of fee.

The disclosures as required under Regulation 36 of the Listing Regulations and Secretarial Standards on General Meetings (SS-2) issued by the Institute of Company Secretaries of India are furnished and forms a part of this Notice.

Accordingly, the Board recommends the Special Resolution in relation to eligibility and appointment of Mr. Suman Kumar Das as an Independent Director for a term of five (5) consecutive years for approval by the Members of the Company.

Except Mr. Suman Kumar Das, being the proposed appointee, none of the Directors and the Key Managerial Personnel of the Company and their relatives are concerned or interested, financially or otherwise, in the Resolution as set out in Item No. 6 of the Notice.

Item No. 7

Pursuant to the recommendation of the Nomination and Remuneration Committee, the Board of Directors of the Company at their meeting held on 27th May 2024 has recommended the appointment of Mr. Srinivasan Ravindran (DIN: 05259775), as a Director of the Company with effect from July 31, 2024, i.e., from conclusion of the 64th Annual General Meeting. Further, the Company has received a Notice in writing from a Member under Section 160 of the Companies Act, 2013 ('the Act'), proposing his candidature for the office of Independent Director of the Company.

Mr. Srinivasan Ravindran is not disqualified from being appointed as a Director in terms of Section 164 of the Act and is not debarred from holding the office of Director by virtue of any Securities and Exchange Board of India ("SEBI") order or any other such authority. Mr. Srinivasan Ravindran has given his consent to act as a Director along with the declaration to the effect that he meets the criteria of independence as prescribed under the Act and the SEBI (Listing Obligations and Disclosure Requirements) Regulations, 2015 ("Listing Regulations") and that his name is included in the databank of Independent Directors as required under Rule 6(3) of the Companies (Appointment and Qualification of Directors) Rules, 2014.

In the opinion of the Board, Mr. Srinivasan Ravindran fulfils the conditions as specified under the Act read with the Rules made thereunder and the Listing Regulations for his appointment as an Independent Director of the Company and is also independent of the Management.

The Nomination and Remuneration Committee and the Board of Directors have reviewed/evaluated the balance of skills, knowledge and experience on the Board and identified the role and capabilities required of an Independent Director and considered that the appointment of Mr. Srinivasan Ravindran with his experience and expertise will be of immense value addition to the Company.

A copy of the draft appointment letter to be issued to Mr. Srinivasan Ravindran upon his appointment as an Independent Director, containing the terms and conditions of such appointment, would be available to Members for inspection at the Registered Office of the Company during the normal business hours (9:00 AM, India Standard Time ("IST") to 4:00 PM IST) on any business day without payment of fee.

The disclosures as required under Regulation 36 of the Listing Regulations and Secretarial Standard on General Meetings (SS-2) issued by the Institute of Company Secretaries of India are furnished and forms a part of this Notice.

Accordingly, the Board recommends the Special Resolution in relation to eligibility and appointment of Mr. Srinivasan Ravindran as an Independent Director for a term of five (5) consecutive years for approval by the Members of the Company.

Except Mr. Srinivasan Ravindran, being the proposed appointee, none of the Directors and the Key Managerial Personnel of the Company and their relatives are concerned or interested, financially or otherwise, in the Resolution as set out in Item No. 7 of the Notice.

Item No. 8

Pursuant to the recommendation of the Nomination and Remuneration Committee, the Board of Directors of the Company at their meeting held on 27th May 2024 has recommended the appointment of Mr. Srinivasan Krishnamurthi (DIN: 06662916), as a Director of the Company with effect from July 31, 2024, i.e., from conclusion of the 64th Annual General Meeting. Further, the Company has received a Notice in writing from a Member under Section 160 of the Companies Act, 2013 ('the Act'), proposing his candidature for the office of Independent Director of the Company.

Mr. Srinivasan Krishnamurthi is not disqualified from being appointed as a Director in terms of Section 164 of the Act and is not debarred from holding the office of Director by virtue of any Securities and Exchange Board of India ("SEBI") order or any other such authority. Mr. Srinivasan Krishnamurthi has given his consent to act as a Director along with the declaration to the effect that he meets the criteria of independence as prescribed under the Act and the SEBI (Listing Obligations and Disclosure Requirements) Regulations, 2015 ("Listing Regulations") and that his name is included in the databank of Independent Directors as required under Rule 6(3) of the Companies (Appointment and Qualification of Directors) Rules, 2014.

In the opinion of the Board, Mr. Srinivasan Krishnamurthi fulfils the conditions as specified under the Act read with the Rules made thereunder and the Listing Regulations for his appointment as an Independent Director of the Company and is also independent of the Management.

The Nomination and Remuneration Committee and the Board of Directors have reviewed/evaluated the balance of skills, knowledge and experience on the Board and identified the role and capabilities required of an Independent Director and considered that the appointment of Mr. Srinivasan Krishnamurthi with his experience and expertise will be of immense value addition to the Company.

A copy of the draft appointment letter to be issued to Mr. Srinivasan Krishnamurthi upon his appointment as an Independent Director, containing the terms and conditions of such appointment, would be available to Members for inspection at the Registered Office of the Company during the normal business hours (9:00 AM, India Standard Time ("IST") to 4:00 PM IST) on any business day without payment of fee.

The disclosures as required under Regulation 36 of the Listing Regulations and Secretarial Standard on General Meetings (SS-2) issued by the Institute of Company Secretaries of India are furnished and forms a part of this Notice.

Accordingly, the Board recommends the Special Resolution in relation to eligibility and appointment of Mr. Srinivasan Krishnamurthi as an Independent Director for a term of five (5) consecutive years for approval by the Members of the Company.

Except Mr. Srinivasan Krishnamurthi, being the proposed appointee, none of the Directors and the Key Managerial Personnel of the Company and their relatives are concerned or interested, financially or otherwise, in the Resolution as set out in Item No. 8 of the Notice.

Item No. 9

Ms. Aruna Thangaraj (DIN: 07444726) was appointed as Independent, Non-executive director of the Company by the Members at the 59th Annual General Meeting of the Company held on 2nd August 2019 to hold office for a term of five years upto 1st August 2024.

Pursuant to Section 149(10) of the Companies Act, 2013 ("the Act"), an Independent Director shall hold office for a term of upto five consecutive years on the Board of a Company but shall be eligible for re-appointment for a second term of five years subject to the approval of the members by way of a special resolution.

Accordingly, based on the performance evaluation of Ms. Aruna Thangaraj conducted by the board of directors and pursuant to the recommendation of the Nomination and Remuneration Committee, the Board of Directors of the Company at their meeting held on 27th May 2024 has recommended the re-appointment of Ms. Aruna Thangaraj, as an Independent Director of the Company with effect from 2nd August 2024. Further, the Company has received a Notice in writing from a member under Section 160 of the Companies Act, 2013 ('the Act'), proposing her candidature for the office of Independent Director of the Company.

Ms. Aruna Thangaraj is not disqualified from being appointed as a Director in terms of Section 164 of the Act and is not debarred from holding the office of Director by virtue of any Securities and Exchange Board of India ("SEBI") order or any other such authority. Mrs. Aruna Thangaraj has given her consent to act as a Director along with the declaration to the effect that she meets the criteria of independence as prescribed under the Act and the SEBI (Listing Obligations and Disclosure Requirements) Regulations, 2015 ("Listing Regulations") and that her name is included in the databank of Independent Directors as required under Rule 6(3) of the Companies (Appointment and Qualification of Directors) Rules, 2014.

In the opinion of the Board, Ms. Aruna Thangaraj fulfils the conditions as specified under the Act read with the Rules made thereunder and the Listing Regulations for her re-appointment as an Independent Director of the Company and is also independent of the Management.

The Nomination and Remuneration Committee and the Board of Directors have reviewed/evaluated the balance of skills, knowledge and experience on the Board and identified the role and capabilities required of an Independent Director and considered that the reappointment of Ms. Aruna Thangaraj with her experience and expertise will be of immense value addition to the Company.

A copy of the draft appointment letter to be issued to Ms. Aruna Thangaraj upon her re-appointment as an Independent Director, containing the terms and conditions of such re-appointment, would be available to members for inspection at the Registered Office of the Company during the normal business hours (9:00 AM, India Standard Time ("IST") to 4:00 PM IST) on any business day without payment of fee.

The disclosures as required under Regulation 36 of the Listing Regulations and Secretarial Standard on General Meetings (SS-2) issued by the Institute of Company Secretaries of India are furnished and form a part of this Notice.

Accordingly, the Board recommends the Special Resolution in relation to eligibility and appointment of Ms. Aruna Thangaraj as an Independent Director for a second term of five (5) consecutive years for approval by the members of the Company.

Except Ms. Aruna Thangaraj, being the proposed appointee, none of the Directors and the Key Managerial Personnel of the Company and their relatives are concerned or interested, financially or otherwise, in the Resolution as set out in Item No. 9 of the Notice.

Item No. 10

The Company had obtained the approval of the shareholders through Postal Ballot on 31st January 2020 for implementation of the Elgi Equipments Limited Employees Stock Option Plan 2019 ("Elgi ESOP 2019") and for administration of Elgi ESOP 2019 through the Elgi Equipments Limited Employees Stock Option Trust ("Elgi ESOP Trust").

Furthermore, the Company had also obtained the approval of the shareholders to provide financial assistance to the Elgi ESOP Trust for implementation of Elgi ESOP 2019 for an amount not exceeding ₹ 30 Crores.

Accordingly, the Company has been extending financial assistance to the Elgi ESOP Trust from time to time for acquisition of the equity shares of the Company towards meeting the obligations which arise on exercise of the stock options granted to the employees of the Company.

Considering the robust increase in the price of the equity shares of the Company in the past 4 years since the implementation of Elgi ESOP 2019 and taking into account the vesting schedule of the options already granted, the Company would need to provide further financial assistance to enable the Elgi ESOP Trust to acquire the equity shares of the Company for meeting the future exercise obligations under the Elgi ESOP 2019. Therefore, it has been sought to enhance the existing limit for providing financial assistance to Elgi ESOP Trust such that the outstanding financial assistance shall not exceed 5% of the aggregate of the paid-up capital and free reserves of the Company or such other limits as laid down under the Companies Act, 2013 or Securities and Exchange Board of India (Share Based Employee Benefits and Sweat Equity) Regulations, 2021 at any point in time.

The Board of Directors of the Company at their meeting held on 27th May 2024 had granted their approval for enhancing the aforementioned limits for providing financial assistance to Elgi ESOP Trust.

Further, in terms of the Elgi ESOP 2019, the secondary acquisition shall not exceed 1% of the paid-up equity share capital of the Company, and in accordance with the Securities and Exchange Board of India (Share Based Employee Benefits and Sweat Equity) Regulations, 2021, as amended ("SBEB Regulations"), the Equity Shares acquired through secondary acquisition shall not exceed 2% of the paid-up capital of the Company in a financial year. As at 31st March 2024, 2% of the paid-up equity share capital of the Company comprised 63,38,180 Equity Shares.

In accordance with SBEB Regulations and the Companies Act, 2013, the approval of the shareholders of the Company by way of special resolution is required for enhancing the limits for providing financial assistance to Elgi ESOP Trust.

The financial assistance/provision of money may be with or without interest and will be utilized for implementation of the Elgi ESOP 2019. As and when the Exercise price is paid for by the employees, from time to time, upon exercise of options, the Elgi ESOP Trust shall repay the money to the Company.

The relevant disclosures, as required under Section 67 read with Rule 16 of the Companies (Share Capital and Debentures) Rules, 2014 are as follows:

 The class of employees for whose benefit the Scheme is being implemented and money is being provided for subscription to shares.

The present and future permanent Employees, whether in India or outside India, and/or the Directors of the Company, whether whole-time or not but excluding Independent Directors, are eligible to participate in Elgi ESOP 2019, subject to such eligibility criteria as may be decided by the Compensation Committee and/or Board, from time to time.

ii. The particulars of the Trustees in whose favour such shares are to be registered:

The Equity Shares will be registered in the name of all or any of the Trustees mentioned below:

- a. Mr. B Balakrishnan, No. 2, Raja Street, Kallimadai Road, Singanallur, Coimbatore 641005, Tamil Nadu.
- b. Mr. M Ramakrishnan, Flat No. 5, First Floor, Mithila Apartments, Sathyamoorthy Road, Ramnagar, Coimbatore - 641009, Tamil Nadu.

If the Equity Shares are registered in the name of all or any of the Trustees mentioned above, such Trustee(s) shall hold Equity Shares of the Company for and on behalf of the Elgi ESOP Trust.

iii. The particulars of Trust and name, address, occupation and nationality of Trustees and their relationship with the Promoters, Directors and Key Managerial Personnel

Particulars of the Trust

Name of the Trust	Elgi Equipments Limited Employees Stock Option Trust
Address of the Trust	Elgi Industrial Complex, Trichy Road, Singanallur, Coimbatore – 641005, Tamil Nadu

Particulars of the Trustees

Name	Address	Occupation	Nationality
Mr. B Balakrishnan	No. 2, Raja Street, Kallimadai Road, Singanallur, Coimbatore – 641005, Tamil Nadu	Private Sector	Indian
Mr. M. Ramakrishnan	Flat No. 5, First Floor, Mithila Apartments, Sathyamoorthy Road, Ramnagar, Coimbatore – 641009, Tamil Nadu	Chartered Accountant	Indian

None of the above Trustees and their respective relatives are related to Promoters, Directors and Key Managerial Personnel of the Company. Subject to the compliance of the provisions of applicable law, the aforesaid Trustees may be changed at any time. In accordance with the SBEB Regulations, none of the Trustees hold 10% or more beneficial interest in the Company.

iv. Any interest of the Key Managerial Personnel, Directors or Promoters in such Scheme or Trust and effect thereof

The Promoters and Promoter Group are not interested in the Elgi ESOP 2019 or the Elgi ESOP Trust. Directors and Key Managerial Personnel may be deemed to be interested to the extent of Equity Shares as may be offered to them under the Elgi ESOP 2019.

v. The detailed particulars of benefits which will accrue to the employees from the implementation of the Elgi ESOP 2019

The Eligible Employees will get one share for every option granted to them at the Exercise price (as determined by the Compensation Committee from time to time). The benefit that would accrue to all the Eligible Employees would be the market appreciation between the date of grant and date of exercise.

vi. Details about who would exercise and how the voting rights in respect of the shares to be acquired under the Elgi ESOP 2019 would be exercised:

Voting rights of the Trustees of the Trust shall be exercised in line with applicable laws and regulations.

The Stock Options granted/to be granted under the Elgi ESOP 2019 shall not be treated as an offer or invitation made to the public for subscription in the securities of the Company.

The Board recommends the resolution set out in Item No. 10 of this Notice for approval of the Members of the Company.

None of the Directors and Key Managerial Personnel of the Company and their relatives are in any way, concerned or interested in the resolution as set out in Item No. 10 of the Notice, except to the extent of the Options that may be offered to them under the Elgi ESOP 2019.

Item No. 11

The Elgi Equipments Limited Employees Stock Option Plan 2019 ("Elgi ESOP 2019" or "Plan") was adopted by the Board of Directors of Elgi Equipments Limited ('the Company') pursuant to the Special Resolution passed by the Company through Postal Ballot on 1st February 2020.

Subsequent to the adoption of Elgi ESOP 2019, the Securities and Exchange Board of India (SEBI) has introduced various amendments including the replacement of SEBI (Share Based Employee Benefits) Regulations, 2014 with the SEBI (Share Based Employee Benefits and Sweat Equity) Regulations, 2021. With the coming into the force of the new regulations, several clauses of the Plan require alteration/deletion.

To fall in line with the latest amendments of SEBI Regulations and in line with the existing resolution passed by the members of the Company by way of Postal Ballot on 1st February 2020, it is thought fit to amend the relevant clauses of Elgi ESOP 2019.

Based on the approval of the Nomination and Remuneration Committee and Compensation Committee and the Board of Directors of the Company ("Board") at their respective meetings held on 27th May 2024 and subject to the approval of the members of the Company, it is proposed that the Plan be amended in order to comply with the regulatory requirements in terms of the SEBI (Share Based Employee Benefits and Sweat Equity) Regulations, 2021 ("SEBI SBEB Regulations").

The Board recommends the Special Resolution as set out in Item No. 11 of the Notice for approval of the members to amend the Plan and do all such acts, matters, deeds and things and to take all steps and do all things and give such directions as may be required, necessary, expedient, incidental or desirable for giving effect to the amendment of the Plan.

A draft of the Elgi ESOP 2019 with the proposed amendments will be made available in the website of the Company at https://www.elgi.com/in/investors/

Details of the key variations proposed to the ESOP Plan are provided below:

S.No.	Clause No.	Particulars of Present Clauses under ESOP Plan	Variations Proposed
1.	4.7	Under the ESOP Plan, 'Compensation Committee' has been defined as follows:	The existing Clause 4.7 will be substituted with the following new clause:
		"Compensation Committee" means Committee of the Board constituted by the Company under Article 7 of this Plan.	"Compensation Committee" or "Nomination and Remuneration Committee" means Nomination and Remuneration Committee constituted under Section 178 of the Companies Act, 2013 and Regulation 19 of SEBI (Listing Obligations and Disclosure Requirements) Regulations, 2015 as amended from time to time and acting as the Compensation Committee and designated to administer and supervise Elgi ESOP 2019 and having such powers as specified under the SEBI (Share Based Employee Benefits and Sweat Equity) Regulations, 2021, as amended, and as specified under the said Plan.
2.	4.12	Under the ESOP Plan, in Clause 4.12, "Employee" has been defined.	In Clause 4.12, after the word "means", the words "an employee as defined in the SEBI (Share Based Employee Benefits and Sweat Equity) Regulations, 2021, as amended, and includes:" shall be inserted.
3.	4.23	Under the ESOP Plan, 'Independent Director' has been defined as follows: "Independent Director" shall have the same meaning assigned to it in Clause 49 of the Equity Listing Agreement as prescribed by the Board.	The existing Clause 4.23 will be substituted with the following new clause, to give reference to the present SEBI (Listing Obligations and Disclosure Requirements) Regulations, 2015 instead of erstwhile Listing Agreement: "Independent Director" shall have the same meaning assigned to it under the Companies Act, 2013 and SEBI (Listing Obligations and Disclosure Requirements) Regulations, 2015, as amended.
4.	4.31	Under the ESOP Plan, 'Promoter' has been defined as follows: "Promotor" shall have the same meaning assigned to it under the Securities and Exchange Board of India (Issue of Capital and Disclosure Requirements) Regulations, 2009.	The existing Clause 4.31 will be substituted with the following new clause as follows, to give reference to the present SEBI (Issue of Capital and Disclosure Requirements) Regulations, 2018: "Promoter" shall have the same meaning assigned to it in clause (00) of sub-regulation (1) of regulation 2 of the Securities and Exchange Board of India (Issue of Capital and Disclosure Requirements) Regulations, 2018, as amended.
5.	4.32	Under the ESOP Plan, 'Promoter Group' has been defined as follows: "Promoter Group" shall have the same meaning assigned to it under the Securities and Exchange Board of India (Issue of Capital and Disclosure Requirements) Regulations, 2009. Provided where the promoter or promoter group of a Company is a body corporate, the promoters of that body corporate shall also be deemed to be promoters of such Company.	The existing Clause 4.32 will be substituted with the following new clause as follows, to give reference to the present SEBI (Issue of Capital and Disclosure Requirements) Regulations, 2018: "Promoter Group" shall have the same meaning assigned to it in clause (pp) of sub-regulation (1) of regulation 2 of the Securities and Exchange Board of India (Issue of Capital and Disclosure Requirements) Regulations, 2018, as amended.

S.No.	Clause No.	Particulars of Present Clauses under ESOP Plan	Variations Proposed
6.	4.39	Under the ESOP Plan, 'SEBI Regulations has been defined as follows: "SEBI Regulations" means the SEBI (Share Passed Employee Panefits)	The existing Clause 4.39 will be substituted with the following new clause, to give reference to the present SEBI (Share Based Employee Benefits and Sweat Equity) Regulations, 2021:
		(Share Based Employee Benefits) Regulations, 2014.	"SEBI Regulations" means the SEBI (Share Based Employee Benefits and Sweat Equity) Regulations, 2021, as amended.
7.	7.1 & 7.2	Under the ESOP Plan, in Clause 7.1 & 7.2 of Article 7, the constitution, powers and other defining terms of Compensation Committee are provided.	The existing Clause 7.1 & 7.2 will be substituted with the following new clauses: "7.1. This Plan shall be operated and administered by the Nomination and Remuneration Committee, as designated by the Board of Directors to perform the functions of a Compensation Committee, under the guidelines prescribed by SEBI or any other authority in this regard. All questions of interpretation, dispute, discrepancy or disagreement, which shall arise under, or as a result of, or pursuant to, or in connection with the Elgi ESOP 2019 or any employee stock option shall be referred to the Nomination and Remuneration Committee and shall be determined by the Nomination and Remuneration Committee and such determination/decision/interpretation shall be final and binding upon all persons having an interest in or affected by the Elgi ESOP 2019 or such Employee Stock Option." "7.2. The Committee shall have a right to delegate or authorize any officer of the Company, if required and subject to the extent allowed under the Applicable Laws, such power to do specific acts and things without limitation to the listing of Shares on recognized Stock Exchange(s) arising pursuant to Exercise of Vested Options, execution and submission of various document(s) to recognized Stock Exchange(s) or any other authority or institution as may be deemed necessary in connection with the
8.	7.4	Under ESOP Plan, Clause 7.4(h) & (o), it reads as follows:	Plan." The existing Clause 7.4(h) & (o) shall be substituted with the following new clause(s) as follows:
		h) determine the Exercise Price	h) determine the Grant price and/or the Exercise Price.
		o) accelerate the vesting, if it may deem appropriate	o) subject to any minimum vesting period as prescribed under the SEBI Regulations, as amended, determine the vesting period and/or accelerate the vesting, if it may deem appropriate.

S.No.	Clause No.	Particulars of Present Clauses under ESOP Plan	Variations Proposed	
9.	8.5	Clause 8.5 of the ESOP Plan permits the trust to borrow from other entities to fund the ESOP Plan.	Under Clause 8.5, insert the words "trusts," after the words "lenders including".	
10.	8.12	Clause 8.12 of the ESOP Plan contains provisions for dealing with unappropriated inventory of shares held by the ESOP Trust which are not backed by grants.	Under Clause 8.12, after the words "subsequent financial year", kindly insert the words "or the second subsequent financial year subject to the approval of the Nomination and Remuneration Committee." to align the same with the SEBI SBEB Regulations.	
11.	9.1	Under the ESOP Plan, in Clause 9.1, it has been mentioned as follows: All Eligible Employees of the Company, its holding/subsidiary company, as applicable, working in India or outside India shall be eligible to participate in this Plan provided that the scheduled date of retirement/superannuation of such Eligible Employee falls on or after twelve months from the date of Grant.	of retirement/superannuation of such Eligible Employee falls on or after twelve months from the date of Grant" mentioned in Clause 9.1 shall be deleted. d f f r	
12.	10.4	Under the ESOP Plan, in Clause 10.4, it has been mentioned as follows: "Grant Price of options would be market price as on date of grant. The Compensation Committee shall determine the grant price from time to time. The grant price shall not be less than the face value of the shares."	The existing Clause 10.4 will be substituted with the following new clause: "Grant price or exercise price of options would be market price as on date of grant or such other price as the Nomination and Remuneration Committee may decide, but not less than the face value of the share."	
13.	10.6	Under the ESOP Plan, in Clause 10.6(c) & (e), it has been mentioned as follows: c) the Grant price of the option e) the Vesting schedule	The existing Clause 10.6(c) & (e) will be substituted with the following new clause(s): c) the Grant price or exercise price of the Option e) the Vesting period or schedule	
14.	12.4	Under the ESOP Plan, in Clause 12.4, it has been mentioned as follows: "Exercise Price would be the price payable by Employee on the date of exercise which would either be equal to the Grant price or such price recomputed by the Compensation Committee. Such exercise price shall not be less than the face value of the shares"	The word "recomputed" appearing in clause 12.4 of the ESOP Plan shall be substituted with the words "as determined or recomputed" for clarity.	

S.No.	Clause No.	Particulars of Present Clauses under ESOP Plan	Variations Proposed
15.	14.7 & 14.8	Under the ESOP Plan, in Clause 14.7 & 14.8 it is stated as follows: "Notwithstanding anything elsewhere	The existing clause 14.7 & 14.8 of the ESOP Plan will be substituted with the following clause, which shall read as follows:
		stated in this document so long as it is required, in the event of retirement/ attaining the age of superannuation by the Employee, all Options which are Vested Options on the date of retirement/attaining the age of superannuation by the Employee shall be exercised by the employee within Exercise Period. All Unvested Option	"14.7 Notwithstanding anything elsewhere stated in this document, in the event of retirement/attaining the age of superannuation by the Employee, all Options which are Vested Options on the date of retirement/attaining the age of Superannuation by the Employee shall be exercised by the employee within the Exercise Period. All the unvested options shall, notwithstanding the original vesting schedule, vest in the employee as follows:
		shall Vest on the date of retirement/ attaining the age of superannuation. In case of separation of employee due to reasons other than those mentioned	a. All unvested options for which a period of one year has elapsed from the date of grant shall vest immediately on the date of retirement/ attaining the age of superannuation.
	in the afore-mentioned sub-clauses of Article 14, the Compensation Committee will decide whether the Vested Options on the date of	b. All unvested options for which a period of one year has not elapsed from the date of grant shall vest immediately upon completion of one year from the date of Grant."	
		Employee or not, and such decision of the Compensation Committee shall be final. All Unvested Option shall stand cancelled on the date of separation.	"14.8 In case of separation of employee due to reasons other than those mentioned in the afore-mentioned sub-clauses of Article 14, the Nomination and Remuneration Committee will decide whether the Vested Options on the date of separation can be exercised by the Employee or not, and such decision of the Nomination and Remuneration Committee shall be final. All Unvested Options shall stand cancelled on the date of separation."
16.	17.3	Under the ESOP Plan, in Clause 17.3, it has been mentioned as follows: "The Compensation Committee may	The wordings "and approval of the shareholders in general meeting has been obtained" mentioned in Clause 17.3 shall be deleted and replaced as follows:
		reprice the Options that are not exercised whether or not they have been Vested if the Plan were rendered unattractive due to fall in the price of the shares in the recognized stock exchange and such reprice shall not be detrimental to the interest of the Employee and approval of the shareholders in general meeting has been obtained."	"The Compensation Committee may reprice the Options that are not exercised whether or not they have been Vested if the Plan were rendered unattractive due to fall in the price of the shares in the recognized stock exchange and such reprice shall not be detrimental to the interest of the Employee."

S.No.	Clause No.	Particulars of Present Clauses under ESOP Plan	Variations Proposed
17.	19.14	Clause 19.14 of the ESOP Plan reads as follows: "The Plan shall be construed in accordance with the laws of India and subject to the jurisdiction of Court in Coimbatore, India only.	The existing Clause 19.14 of the ESOP Plan shall stand substituted with the new clause 19.14 which reads as follows: "The Plan shall by construed in accordance with the laws of India and subject to foregoing Clause 19.13, all concerned with this Plan submit themselves to the jurisdiction of the appropriate Courts in Coimbatore, India only".
18.	19.15	Clause 19.15 deals with obtaining of certificate from Auditors.	The words "Auditors" as appearing in Clause 19.15 of the ESOP Plan shall be substituted with the words "Secretarial Auditors".
19.	_	Under the ESOP Plan, the definitions of SEBI (Issue of Capital and Disclosure Requirements) Regulations, 2009 has been enumerated as Annexure.	The Annexure containing the definitions of erstwhile SEBI (Issue of Capital and Disclosure Requirements) Regulations, 2009 shall stand deleted and the term "Annexure" along with all references made to the annexures shall stand deleted.
20		Under the present ESOP Plan, the Compensation Committee was formed to administer and manage the ESOP Plan and the abbreviation EET is used to refer to the "Elgi Equipments Limited Employees Stock Option Trust".	Consequent to the Nomination and Remuneration Committee taking over the functions of the Compensation Committee as permitted under the SEBI SBEB Regulations, the words "Compensation Committee" wherever it appears in the ESOP Plan shall be replaced by the words "Nomination and Remuneration Committee". Further, the abbreviation EET wherever it appears in the ESOP Plan shall be replaced by the words
			"Elgi Equipments Limited Employees Stock Option Trust"

The rationale for the variation of the ESOP Plan is as follows:

- a. The amendments, including those mentioned herein, are proposed to be undertaken in order to bring the Elgi ESOP 2019 in conformity with the amended provisions of SEBI SBEB Regulations and SEBI (Listing Obligations and Disclosure Requirements) Regulations, 2015 by making corresponding changes in the Elgi ESOP 2019.
- b. The proposed amendments also contain certain editorial changes.
- c. The proposed amendments are not detrimental to the interests of the current option grantees of the Company.

None of the other Directors of the Company, or their relatives are, in any way, concerned or interested, financially or otherwise, in the resolution set out in Item No. 11 of the Notice.

By Order of the Board of Directors

For Elgi Equipments Limited

Devika Sathyanarayana

Company Secretary FCS: 11323

Place: Coimbatore Date: May 27, 2024

STATEMENT CONTAINING ADDITIONAL INFORMATION AS REQUIRED IN SCHEDULE V OF The COMPANIES ACT, 2013 -

Relevant to Mr. Jairam Varadaraj, Managing Director of the Company.

I. General information

1. Nature of Industry

Engineering Industry

2. Date or expected date of commencement of commercial production.

The Company was incorporated on 14th March 1960 and commenced commercial production subsequently in the same year.

 In case of new companies, expected date of commencement of activities as per project approved by financial institutions appearing in the prospectus.

Not Applicable

4. Financial performance based on given indicators.

(₹ in millions except EPS)

,		
Particulars	2023-24	2022-23
Total income	19,118.36	18,399.99
Profit/(Loss) before tax	4,279.57	3,539.77
Profit/(Loss) after tax	3,221.97	2,724.78
Paid-up share capital	316.91	316.91
Other equity	14,376.19	11,903.09
Basic Earnings per share	10.19	8.61

5. Foreign Investments or collaborations, if any.

The Company has made investment in countries outside India which are disclosed in Form AOC-1 which forms part of the Annual Report.

II. Information about the directors

(a) Mr. Jairam Varadaraj

Background details	Mr. Jairam Varadaraj is the Managing Director of the Company, currently he is responsible for overall operations of the entire organisation.
Past Remuneration	The total remuneration paid for the year 2023-24 is ₹ 2,34,31,731
Recognition or awards	NIL
Job Profile and his suitability	Mr. Jairam Varadaraj as Managing Director of the Company shall be in charge of the entire affairs of the Company and shall have substantial powers of the management subject to the superintendence of the Board of Directors of the Company. Considering his qualification and experience he is best suited for the job.
Remuneration proposed	Details of proposed remuneration have been disclosed in Item No. 5 of the Notice
Comparative remuneration profile with respect to industry, size of the company, profile of the position and person (in case of expatriates the relevant details would be with respect to the country of his origin)	Taking into consideration the size of the Company, profile of Mr. Jairam Varadaraj, responsibility shouldered by him and the industry standard, the remuneration paid is commensurate with the remuneration packages paid to Managerial Personnel in similar other Companies.
Pecuniary relationship directly or indirectly with the company, or relationship with the managerial personnel, if any	Mr. Jairam Varadaraj is the Promoter of the Company. He is related to Mr. Sudarsan Varadaraj and Mr. Anvar Jay Varadaraj, Directors of the Company. He is not related to any other directors/Key Managerial Personnel of the Company.

II. Other information

1. Reasons for loss or inadequate profits

Not applicable as the Company has earned a profit during the year.

2. Steps taken or proposed to be taken for improvement.

The Company is continuously taking various cost control measures which may result in increased profitability in the ensuing years.

3. Expected increase in productivity and profits in measurable terms.

Not Applicable.

III. Disclosures

(i) All elements of remuneration package such as salary, benefits, bonuses, stock options, pension etc. of all the directors

Please refer to Section titled "Remuneration of Directors" as contained in the Corporate Governance Report.

(ii) Details of fixed component and performance linked incentives along with the performance criteria

Please refer to Section titled "Remuneration of Directors" as contained in the Corporate Governance Report.

(iii) Service contracts, notice period, severance fees.

Please refer to Section titled "Remuneration of Directors" as contained in the Corporate Governance Report.

(iv) Stock option details, if any, and whether the same has been issued at a discount as well as the period over which accrued and over which exercisable.

Please refer to Section titled "Remuneration of Directors" as contained in the Corporate Governance Report

By Order of the Board of Directors
For Elgi Equipments Limited

Devika Sathyanarayana

Company Secretary FCS: 11323

Place: Coimbatore Date: May 27, 2024

Additional information on Directors recommended for re-appointment as required under Regulation 36(3) of SEBI (Listing Obligations and Disclosure Requirements) Regulations, 2015 and Secretarial Standard issued by ICSI.

Name	Mr. Anvar Jay Varadaraj	Mr. Jairam Varadaraj
DIN	07273942	00003361
Date of Birth	25.04.1986	08.04.1961
Nationality	Indian	Indian
Date of appointment on the Board	01.04.2020	29.05.1992
Inter-se relationship with other directors or Key Managerial Personnel of the Company Qualification	Mr. Anvar Jay Varadaraj is the son of Mr. Jairam Varadaraj, Managing Director of the Company BA (Economics and Philosophy) & MBA	Mr. Jairam Varadaraj is related to Mr. Anvar Jay Varadaraj and Mr. Sudarsan Varadaraj B. Com., M.B.A., Ph.d. (USA)
Expertise in area/Experience	He has more than 13 years of experience in branding and marketing	Has more than 34 years of experience as an Industrialist
No. of shares held (including shareholding as a beneficial owner)	19,25,248 equity shares of ₹ 1/- each. Further, he does not hold beneficial interest in the equity shares of the Company other than the above.	2,82,21,616 equity shares of ₹ 1/- each.
Board position held	Executive Director	Managing Director
Terms and conditions of appointment/re-appointment	Liable to retire by rotation. The appointment shall be governed by the Resolution passed by the Shareholders.	The appointment shall be governed by the Resolution passed by the Shareholders.
Remuneration paid for the financial year	Information disclosed in the Corporate Governance Report annexed to the Annual Report.	Information disclosed in the Corporate Governance Report annexed to the Annual Report.
Remuneration proposed to be paid	He is entitled to salary and perquisites as detailed in the Resolution passed by the shareholders at the 61st Annual General Meeting held on 2 nd August 2021.	He is entitled to remuneration as set out in Item No. 5 of the Notice.
Number of Board meetings attended during the year	Information disclosed in the Corporate Governance Report annexed to the Annual Report.	Information disclosed in the Corporate Governance Report annexed to the Annual Report.
Directorships held in other companies	 ATS Elgi Limited Elgi Ultra Private Limited CAI Industries Private Limited CAI Automobiles Private Limited 	 Elgi Rubber Company Limited Thermax Limited Magna Electro Castings Limited Elgi Sauer Compressors Limited Elgi Ultra Industries Private Limited Elgi Ultra Private Limited ATS Elgi Limited Dark Horse Portfolio Investment Private Limited
Names of the listed entities from which the person has resigned in the past 3 years	NIL	Precot Limited

Name	Mr. Anvar Jay Varadaraj	Mr. Jairam Varadaraj
Chairmanship/Membership of	Committee Member:	Chairmanship:
the Committees of the Board of other Companies in which he is Director	Elgi Equipments Limited Corporate Social Responsibility Committee	 ATS Elgi Limited Corporate Social Responsibility Committee
		2. Elgi Sauer Compressors Limited - Corporate Social Responsibility Committee
		Committee Member:
		1. Thermax Limited Audit Committee Nomination and Remuneration Committee Strategic Business Development Committee
		2. Magna Electro Castings Limited - Nomination and Remuneration Committee

Name	Mr. Suman Kumar Das	Ms. Aruna Thangaraj
DIN	07500784	07444726
Date of Birth	31.07.1963	04.09.1981
Nationality	Indian	Indian
Date of appointment on the Board	He is proposed to be appointed as an Independent Director of the Company with effect from July 31, 2024 i.e., from the conclusion of the 64 th Annual General Meeting.	27.05.2019
Inter-se relationship with other directors or Key Managerial Personnel of the Company	Not related to any of the Directors or Key Managerial Personnel of the Company	Not related to any of the Directors or Key Managerial Personnel of the Company
Qualification	Chartered Accountant and Company Secretary	B.E (Electronics) master's in computer engineering and HRD
Expertise in area/Experience	More than 35 years of experience as a business leader and Chief Financial Officer.	More than 14 years of experience in Web Designing and Digital Marketing
In case of independent directors, the skills and capabilities required for the role and the manner in which the proposed person meets such requirements	The Nomination and Remuneration Committee at its meeting held on May 27, 2024 considering Mr. Suman Kumar Das's technical & management expertise, business knowledge and significant contribution made by him to various industries has recommended to the Board his appointment as an Independent Director	The Nomination and Remuneration Committee at its meeting held on May 27, 2024 considering Mrs. Aruna Thangaraj's technical & management expertise, business knowledge and significant contribution made by her to various industries has recommended to the Board her re-appointment as an Independent Director

Name	Mr. Suman Kumar Das	Ms. Aruna Thangaraj
No. of shares held (including shareholding as a beneficial owner)	NIL	NIL
Board position held	He is proposed to be appointed as a Non-executive Independent Director of the Company with effect from July 31, 2024 i.e., from the conclusion of the 64 th Annual General Meeting.	She is proposed to be appointed as a Non-executive Independent Director of the Company with effect from August 2, 2024 for the second term of five consecutive years.
Terms and conditions of appointment/re-appointment	He is proposed to be appointed as an Independent Director of the Company for a term of five consecutive years from July 31, 2024	She is proposed to be re-appointed as an Independent Director of the Company for a second term of five consecutive years from August 2, 2024
Remuneration paid for the financial year	NIL	Information disclosed in the Corporate Governance Report annexed to the Annual Report.
Remuneration proposed to be paid	He is entitled for payment of sitting fees for attending the meetings of the Board and its Committees.	She is entitled for payment of sitting fees for attending the meetings of the Board and its Committees.
Number of Board meetings attended during the year	NIL	Information disclosed in the Corporate Governance Report annexed to the Annual Report.
Directorships held in other companies	NIL	 A G T Electronics Limited Durocon Buildtech Private Limited Niketan Technologies Private Limited Tidel Park Coimbatore Limited
Names of the listed entities from which the person has resigned in the past 3 years	NIL	NIL
Chairmanship/Membership of the Committees of the Board of other Companies in which he is Director	NIL	NIL

Name	Mr. Srinivasan Ravindran	Mr. Srinivasan Krishnamurthi
DIN	05259775	06662916
Date of Birth	10.12.1963	24.04.1960
Nationality	Indian	Indian
Date of appointment on the Board	He is proposed to be appointed as an Independent Director of the Company with effect from July 31, 2024 i.e., from the conclusion of the 64 th Annual General Meeting.	He is proposed to be appointed as an Independent Director of the Company with effect from July 31, 2024 i.e., from the conclusion of the 64 th Annual General Meeting.

Name	Mr. Srinivasan Ravindran	Mr. Srinivasan Krishnamurthi
Inter-se relationship with other directors or Key Managerial Personnel of the Company	Not related to any of the Directors or Key Managerial Personnel of the Company	Not related to any of the Directors or Key Managerial Personnel of the Company
Qualification	Chartered Accountant	Chartered Accountant
Expertise in area/Experience	He has over 20 years of experience in Finance, Treasury, Corporate Planning and M&A in large Indian and Multinational Corporations. Started career in Associated Cement Companies Limited.	He worked with Pricewaterhouse Coopers ("PwC") for over 30 years including 23 years in Dubai and two years in Muscat
In case of independent directors, the skills and capabilities required for the role and the manner in which the proposed person meets such requirements	The Nomination and Remuneration Committee at its meeting held on May 27, 2024 considering Mr. Srinivasan Ravindran's technical & management expertise, business knowledge and significant contribution made by him to various industries has recommended to the Board his appointment as an Independent Director	The Nomination and Remuneration Committee at its meeting held on May 27, 2024 considering Mr. Srinivasan Krishnamurthi's technical & management expertise, business knowledge and significant contribution made by him to various industries has recommended to the Board his appointment as an Independent Director
No. of shares held (including shareholding as a beneficial owner)	200	NIL
Board position held	He is proposed to be appointed as a Non-executive Independent Director of the Company with effect from July 31, 2024 i.e., from the conclusion of the 64 th Annual General Meeting.	He is proposed to be appointed as a Non-executive Independent Director of the Company with effect from July 31, 2024 i.e., from the conclusion of the 64 th Annual General Meeting.
Terms and conditions of appointment/re-appointment	He is proposed to be appointed as an Independent Director of the Company for a term of five consecutive years from July 31, 2024	He is proposed to be appointed as an Independent Director of the Company for a term of five consecutive years from July 31, 2024
Remuneration paid for the financial year	NIL	NIL
Remuneration proposed to be paid	He is entitled for payment of sitting fees for attending the meetings of the Board and its Committees	He is entitled for payment of sitting fees for attending the meetings of the Board and its Committees
Number of Board meetings attended during the year	NIL	NIL
Directorships held in other companies	EcoEdu Consultants Private Limited	NIL
Names of the listed entities from which the person has resigned in the past 3 years	NIL	NIL
Chairmanship/Membership of the Committees of the Board of other Companies in which he is Director.	NIL	NIL

Management Discussion and Analysis



Our Management and Governance Model

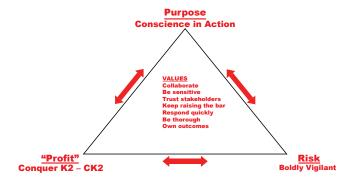
In FY'24, we defined our Management and Governance Model, which guides our decision-making across our "Tension Triangle" of balancing Profit, Purpose, and Risk for our stakeholders.

- ELGi's Profit aspiration is our CK2 aspiration for sales, EBITDA, and ROCE.
- ELGi's Purpose is being a good company that is fair in its engagement with and treatment of its stakeholders. Our Purpose will follow the golden rule, which is to treat others as we would like to be treated. We partnered with an agency to define our purpose statement as "Conscience in Action".

Our stakeholders include:

- 1. Customers
- 2. Employees
- 3. Investors
- 4. Suppliers
- 5. Society
- As ELGi pursues its Purpose and Profit goals, we must appropriately evaluate the risks of our decisions.
- We refreshed our values to define behaviour to support our Purpose and Profit. Our 7 values include:
 - a. Collaborate
 - b. Be sensitive
 - c. Trust stakeholders
 - d. Keep raising the bar
 - e. Respond quickly
 - f. Be thorough
 - g. Own outcomes
- Our Management and Governance Model

Management and Governance Model - Tension Triangle



Introduction

In FY'24, Revenue and EBITDA grew by 6% and 12%, respectively, backed by strong growth in India, though partially offset by headwinds faced in our North America Business. However, we are well placed to achieve the committed results set forth in our five-year Strategic Business Plan (SBP). As a note, the ABP refers to the goals in the immediate year of discussion, while the SBP refers to the goals in the five-year forecasted period (FY 2021-22 to FY 2025-26). For more detail on the SBP, refer to the MDA from the annual report of FY'20 in the "Investors" section of our website: https://www.elgi.com/in/financials/. Based on our FY'24 performance, we are committing to the following targets in FY'25-26:

- 1. Revenue ₹ 37.500 Mn.
- 2. EBITDA 16%
- 3. ROCE 30%

We will discuss our performance by regions and relevant functions. We will list our strategic priorities and review our FY'24 performance. Please note that the notes under the "Review" section will include highlights other than our strategic priorities and potential areas for improvement.

India

Our India business delivered strong growth and profitability. We held market share in our core industrial segment and grew share in our oil free, construction and mining, railways, and water well segments. We expect strong growth in FY'25 from economic growth and strategic initiatives to gain market share.

Industrial Oil Lubricated

• Strategic Priorities

- Grow market share by gaining new customers.
- Maintain profitability with value based pricing and strong aftermarket capture.

FY'24 Review

- Increased our market share with large corporates.
- Gained volumes from existing and New OEMs through feature value mapping.
- Our LD Series direct drive reciprocating compressor helped drive growth in the reciprocating compressor segment.
- Launched Project Everest, a go-to-market refresh project to gain market share.

• Oil Free

• Strategic Priorities

- Grow market share by building awareness, expanding product range, improving product performance, and offering best-in-class aftermarket service.
- Focus on increasing awareness by 30%.

• FY'24 Review

• FY'24 represented our best year for oil free sales and we're entering FY'25 with a strong order book and healthy repeat customers.

Construction and Mining

• Strategic Priorities

• Maintain market share and drive profitability.

FY'24 Review

• We maintained our dominant market share and drove margins with strategic price positioning and the launch of new products.

Water well

• Strategic Priorities

- Recover dominant share position.
- Be first to market with new products.

FY'24 Review

 Recovering dominant share position in the segment with PG1250.

Railways

• Strategic Priorities

- Maintain core segment market share.
- Increase share in multiple unit segments and maximise Private OEM opportunities.

• FY'24 Review

- Achieved break through order in the private locomotive segment via Siemens.
- Penetrated metro segment through Medha-DAKO for Kolkata Metro.
- Retained our share in the Electric Loco segment.

Africa and the Middle East

Our direct to market approach continued to drive market share growth across the regions within the middle east. We've increased manpower coverage across our direct and channel teams in anticipation of strong economic growth in the Middle East. We expect strong growth in FY'25.

North America

North America fell short of FY'23 owing to a challenging market and operational challenges. The compressor market contracted in FY'24 owing to high interest rates and soft demand from economic uncertainty. Internally, we faced a challenging ERP implementation. We implemented Infor LN Cloudsuite across our five businesses in April 2023 to coincide with the new fiscal year. We faced challenges with data migration, new processes, and general system challenges, which impeded our ability to deliver our H1 targets. Despite market and operational challenges, we remain bullish about our ability to win in the North American market. We revised our organization structure and processes to reduce our cost base and strengthen our foundations for profitable growth. Changes included centralized procurement, warehousing, demand planning, and production. We onboarded Brian Pahl as President of ELGi North America. Brian brings goto-market and operational transformation experience from the vacuum industry. With low market share across our businesses, competitive products, a strong team, and clear strategy, we remain confident and committed to our long-term goals.

• ELGi Industrial Compressors

 Engaged in the supply and support of ELGi compressors and parts to nearly 100 distributors across the USA and Canada.

• Strategic Priorities

- Establish quality distribution partnerships in the top 40 markets.
- Drive long term profitability by building the aftermarket organization.

• FY'24 Review

- Weak demand dampened sales.
- Improved warehousing and production processes.

ELGi Portable Compressors

 Engaged in the supply and support of ELGi's (formerly Rotair) range of portable air compressors to distributors and rental outlets across the USA and Canada.

• Strategic Priorities

• Establish distribution in the top 20 markets.

• FY'24 Review

- Weak demand dampened sales.
- Reduced fixed costs by consolidating operations under ELGi Industrial.

• ELGi Distribution Operations

• ELGi North America's distribution brands (Michigan Air Solutions [MAS], and Pattons) engaged in the supply, service, and support of ELGi products, parts, and general compressed air solutions to end customers in North Carolina, South Carolina, Michigan, Georgia, Alabama, and Virginia.

• Strategic Priorities

- Drive sales of ELGi equipment in top-served markets.
- Increase service business in largest markets.

FY'24 Review

- Worst impacted business owing to complications in implementing the ERP service module.
- Reduced employee and fixed costs to improve future profitability.

• Pattons Medical

 Engaged in the design, manufacture, supply, and support of medical air and gas systems in the USA.

• Strategic Priorities

- Improve win rate in existing markets.
- Expand into strategic markets such as California.

FY'24 Review

- Improved margins with strategic sourcing.
- Won seismic test approval to distribute products in California.

Europe

The Region grew 13% compared to prior year despite uncertainties in the market caused by several major events. Record inflation and high interest rates decreased confidence and, thus, demand across most sectors. High energy costs resulted in halted production across industries. Disruptions hampering the safe passage of vessels through the Suez Canal caused delays and added costs for inbound freight which had a negative impact on the Region's 4th quarter. Rotair delivered on plans despite weak demand from the USA. Innovative products catering to the dry ice and fibre-laying sectors drove growth.

ELGi Industrial Compressors (Oil Lubricated and Oil Free)

 Engaged in the supply and support of ELGi compressors, parts and accessories to channel partners (distributors) in Italy, France, Iberia, UK and Ireland, Nordics, Benelux, and Eastern Europe.

• Strategic Priorities

- Establish quality distribution within focus regions.
- Increase share of business with existing channel partners.
- Establish foundations for future profitability.

FY'24 Review

- Lowered employee and fixed costs to drive profitability.
- Re-allocated resources to France, Italy, UK, and Iberia.
- Improved cash flow by reducing inventory and receivables.

Rotair

 Engaged in the design, manufacturing, and supply of Rotair's range of diesel and gasoline-powered portable air compressors, hydraulic breakers, and Rampicar.

• Strategic Priorities

- Improve product profitability.
- Expand product range.
- Diversify into new segments.

• FY'24 Review

- Maintained margins with price increases and cost control.
- Launched more profitable products in the highpressure segment.

Australia and Southeast Asia

In Australia, we grew our sales and profitability relative to FY'23 but fell short of our annual plan. Thailand met its plan, but we didn't make much progress in other key Southeast Asia markets.

• Oil Lubricated and Oil Free Compressors in Australia

Strategic Priorities

- Expand independent distribution.
- Grow equipment and service market share at Pulford.
- Grow oil free market share.

FY'24 Review

- Expanded distribution.
- Grew aftermarket and service revenue at ELGi Australia and Pulford.
- Added key customers and installations for oil free compressors.

Southeast Asia

• Strategic Priorities

 Build and execute go-to-market strategies for business growth in Vietnam, Malaysia, Thailand, and Indonesia.

FY'24 Review

- Established Malaysia subsidiary.
- Drove growth in Thailand across our product categories.
- Insufficient growth in Malaysia, Philippines, and Vietnam.

Brazil

We grew 24% compared to prior year.

ATS

ATS grew across all product verticals. New business verticals such as vehicle fitness centres and vehicle scrapping centres generated revenue. We improved our market share in the two-wheeler and tyre shop segments and strengthened our product range to address opportunities in the electric vehicle segment.

ELGi Sauer

In FY'24 ELGi Sauer commenced operations in its new premises. We grew significantly, and our new facility will expand our capacity for new opportunities. Navy projects comprise the bulk of our revenue, but we're expanding into new segments such as renewable energy, hydropower, and biomethane.

Strategic Enablers

Our strategy's success hinges on the health of our enablers or supporting activities and functions. In this section, we will highlight progress in our enablers, which will support our aspirations in FY'24 and beyond.

• Leadership and Collaboration

- Onboarded Brian Pahl to lead ELGi North America.
- Onboarded Bhavesh Karia to lead ELGi ISAAME and SEA (India, South Asia, Middle East, Africa, and Southeast Asia).
- Onboarded Mark Hollingsworth to lead ELGi Australia.
- Onboarded Indranil Sen as CFO.
- Launched Project Elevate, our global finance transformation, to establish a global finance structure and operating model.

Talent Management

- Number of employees on roll: 2172.
- Individual Development Plan (IDP) finalised for 220 employees in India.
- Conducted talent review sessions for succession readiness for identified key positions.
- Launched leadership program, "Building People Managerial Capability" for key managers.
- Launched Global Employee Engagement survey "My Voice" for continuous improvement in culture.

• Operations and Supply Chain

- Reduced finished goods and raw material inventory globally.
- Institutionalised Project Cosmos, a continuous cost savings initiative, and enjoyed significant costs savings in FY'24.
- Finalized MK2 master plan, the project to consolidate manufacturing at the Kinathukadavu Air Center Plant (ACP), which will result in significant logistics efficiency and reduced cost via manufacturing automation.
- Established manufacturing lines for ELGi dryers and permanent magnet motors.

• Products and Technology

• Strategic Priorities

- Ensure continuous improvement of current products across range expansion, performance, energy consumption, reliability, and cost.
- Launch new products as per market feedback, customer feedback, competitor portfolio, revenue potential, and profit potential for strategic regions.
- Develop and launch new products promptly in alignment with our strategic business plans.
- Long-term product development based on stated and unstated customer needs.

FY'24 Review

- Performance Improvement
 - Refreshed Oil Free 90-160kW with enhanced performance, value-added options, and footprint reduction towards improving Total Cost of Ownership for customers.
 - Refreshed AB, water injected oil free, range with higher turndown and equipped with ELGi Motors in 11-45kW range.
 - Upgraded AB 55-75kW with improved Total Cost of Ownership and reduced footprint.

• Range Expansion

- Launched the ultra-efficient Permanent Magnet Synchronous Motor (PMSM) in the 11-45 kW range.
- Launched two-stage advanced air end technology in the EG Series 90-100 kW range for best-in-class energy efficiency.
- Introduced integrated Heat Recovery Solution in a select range with an attractive return on investment.
- Launched energy-efficient refrigeration dryers for energy-conscious customers.
- In the railways segment ELGi continued India market dominance.
 - Launched electrical wipers for Electrical Multiple Unit (EMU).
 - Introduced oil lubricated piston compressor for Metros.
 - Introduced screw compressors for private locomotive OEMs.

• Digital Transformation

• Strategic Priorities

- Enhance the overall Digital Quotient (DQ) of the organisation.
- Drive digitisation of business processes.
- Create a digital eco-system.

FY'24 Review

- Completed various Robotic Process Automation (RPA) Projects towards automating business processes.
- Accomplished various Virtual Reality, 3D, and Augmented Reality projects for enabling sales and service teams.
- Established: (a) Digital Innovation ecosystem spread across 3 research institutes;
 (b) Collaboration with CII, NASSCOM, Plugin Alliance, Agile Network India, and other industry bodies.
- Details of significant changes in key financial ratios forms part of the Annual Report.

Brand

• Strategic Priorities

- Drive awareness, consideration, and conversion in target markets.
- Manage our stakeholders' experience (customers, employees, investors, suppliers, and society) with our brand.

FY'24 Review

- Significant growth in awareness and leads generated from our digital and social media platforms.
- Continued growth in our public relations presence globally.
- Increased participation at end-customer events to generate "pull" for the ELGi brand.

• Environmental, Social, and Governance (ESG)

• Strategic Priorities

- Environment: Focus on energy efficiency, lower emissions, and resource-neutral operations.
- Social: Employee centricity and access to quality education.
- Governance: Inclusive ESG governance.

• FY'24 Review

- Reduced carbon emissions from 795 Kg Co2/Mn of sale to 406 Kg Co2/Mn of sales by increasing the renewable energy share from 12% to 44%.
- Initiated 1 MW Windmill CGP to increase the renewable energy share to 66% in FY2025.
- Reduced freshwater consumption from 2.10 KL/Mn of sales to 1.94 KL/Mn of Sales.
- Reduced 350 KVA at the foundry by modifying the heating cycles.

Internal Control Systems and their Adequacy

The Company has adequate internal control systems to monitor business processes, financial reporting and compliance with applicable regulations. The systems are periodically reviewed for identification of control deficiencies and formulation of time bound action plans to improve efficiency at all the levels. The Audit Committee of the Board constantly reviews internal control systems and their adequacy, significant risk areas, observations made by the internal auditors on control mechanism and the operations of the Company and recommendations made for corrective action through the internal audit reports. The Committee reviews the statutory auditors' report, key issues, significant processes and accounting policies. The Directors confirm that the Internal Financial Controls are adequate with respect to the operations of the Company. A report of Auditors pursuant to Section 143(3) (i) of the Act certifying the adequacy of Internal Financial Controls is annexed with the Auditors Report.

Please refer Note No. 53 to the Standalone Financial Statements in Page 234 for the Key Ratios and Group Performance Ratios in Page 140.

Board's Report



Dear Shareholders,

Your Directors hereby present the sixty fourth Annual Report of Elgi Equipments Limited ("Elgi/the Company") along with the audited financial statements for the financial year ended March 31, 2024.

Financial Results

The highlights of the standalone performance of your Company during the fiscal are given hereunder:

(₹. in millions)

Particulars	2023 - 24	2022 - 23
Profit before depreciation, exceptional items & tax	4,638.95	3,923.37
Less: Depreciation and amortisation expenses	359.38	383.60
Less: Exceptional items	-	_
Profit Before Tax	4,279.57	3,539.77
Less: Income tax expense	1,057.60	814.99
Net Profit	3,221.97	2,724.78
Add: Opening balance in retained earnings	10,305.70	7,956.07
Less: Dividend paid during the year	632.37	364.45
- Transfer to general reserve	-	_
Add: Remeasurement of post-employment benefit obligation, net of tax	4.20	(11.79)
Transfer to retained earnings of gain from exercise of Treasury shares	12.92	-
- Income tax on gain from exercise of treasury shares	(0.95)	_
Transfer to retained earnings on Exercise of shares under ESOP scheme	8.21	1.09
Closing balance in P&L account	12,919.68	10,305.70

Review of Business Operations

The Company realised an operating revenue of ₹ 18,433.75 Million as against ₹ 17,566.35 Million in 2022-23.

The details of division wise performance and other operational details are discussed at length in the Management Discussion and Analysis section. There was no change in the nature of business of the Company during the financial year ended March 31, 2024.

Share Capital

During the year under review, there were no changes in the issued and paid-up share capital of the Company. The issued and paid-up share capital of the Company consist of 31,69,09,016 equity shares of face value of ₹ 1/- each amounting to ₹ 31,69,09,016/- as on the date of the report.

Transfer to reserves

The Company has not transferred any amount to the General Reserve during the year under review. However, an amount of ₹ 2,613.98 million of the current profits has been carried forward under the head retained earnings.

Dividend

Pursuant to Regulation 43A of the SEBI (Listing Obligations and Disclosure Requirements) Regulations, 2015 ("SEBI Listing Regulations"), the Dividend Distribution Policy of the Company is hosted in the Company's website https://www.elgi.com/in/policies/dividend-policy.pdf. For the financial year 2023-24, in line with the Dividend Distribution Policy, the Board of Directors at their meeting held on May 27, 2024, has recommended a dividend of ₹ 2/- per share (200%) on the paid-up share capital of 31,69,09,016 equity shares.

ELGI EQUIPMENTS LIMITED BOARD'S REPORT

Subject to the approval of shareholders, an amount of ₹ 633.82 million will be paid as dividend after deducting applicable taxes (Previous Year ₹ 633.82 million).

Transfer of Unclaimed Dividend/Shares to Investor Education and Protection Fund

In terms of Sections 124 and 125 of the Companies Act, 2013, ("Act") unclaimed or unpaid dividend relating to the financial year 2016-17 is due for remittance to the Investor Education and Protection Fund ("IEPF") established by the Central Government.

Further, pursuant to Section 124(6) of the Act, read with IEPF Authority (Accounting, Audit, Transfer and Refund) Rules, 2016, 38,140 equity shares of ₹ 1/- each on which dividend had remained unclaimed for a period of 7 years have been transferred to the credit of demat account identified by the IEPF Authority during the year under review.

Annual Return

The Annual Return of the Company for the financial year 2023-24 as required under Section 92(3) of the Act is available on the website of the Company and can be accessed on the Company's website at the link https://www.elgi.com/in/financials/.

Board Meetings held during the year

During the year, five meetings of the Board of Directors were held. The details of the meetings are furnished in the Corporate Governance Report which is attached to this Report.

Committees

As on March 31, 2024, the Company has Audit Committee, Nomination and Remuneration Committee, Compensation Committee, Stakeholders Relationship Committee, Risk Management Committee and Corporate Social Responsibility Committee. Detailed note on the composition of the Board and its Committees are provided in the Corporate Governance Report attached to this Report.

Statement on compliance with Secretarial Standards

The Directors have devised proper systems to ensure compliance with the provisions of all applicable Secretarial Standards and such systems are adequate and operating effectively.

Directors' Responsibility Statement

Pursuant to the requirement under Section 134(3)(c) of the Act, with respect to Directors' Responsibility Statement, it is hereby confirmed that:

- a. In the preparation of the annual accounts, the applicable accounting standards have been followed and there are no material departures from those standards;
- b. The Directors have selected such accounting policies and applied them consistently and made judgments and estimates that are reasonable and prudent so as to give a true and fair view of the state of affairs of the Company at the end of the financial year and of the profit of the Company for that period;
- c. The Directors have taken proper and sufficient care for maintenance of adequate accounting records in accordance with the provisions of the Companies Act, 2013 for safeguarding the assets of the Company and for preventing and detecting fraud and other irregularities;
- d. The Directors have prepared the annual accounts on a going concern basis;
- e. The Directors have laid down internal financial controls to be followed by the Company and that such internal financial controls are adequate and were operating effectively; and
- f. The Directors had devised proper systems to ensure compliance with the provisions of all the applicable laws and such systems were adequate and operating effectively.

Details in respect of frauds reported by Auditors under Section 143(12) of the Act, other than those which are reportable to the Central Government

There were no instances of frauds identified or reported by the Statutory Auditors during the course of their audit pursuant to Section 143(12) of the Act.

Declaration of Independent Directors

The Company has received declarations from all the Independent Directors of the Company confirming that they meet the criteria of independence as prescribed both under the Act and SEBI Listing Regulations. Regulations and that their name is included in the data bank as per Rule 6(3) of the Companies (Appointment and Qualification of Directors) Rules, 2014 (as amended).

BOARD'S REPORT ELGI EQUIPMENTS LIMITED

Remuneration policy of the Company

The Board has based on the recommendation of the Nomination and Remuneration Committee, framed a policy for fixing and revising remuneration of Directors, Key Managerial Personnel, Senior Management Personnel and other employees of the Company. The

Remuneration policy is annexed herewith as **Annexure A** to this report. The Remuneration policy of the Company can be accessed on the Company's website at the link https://www.elgi.com/in/policies/remn-policy.pdf.

Comments on Auditors' Report

With respect to the remarks made by the Statutory Auditors, M/s. Price Waterhouse Chartered Accountants LLP, your directors wish to state as follows:

Remarks by Statutory Auditor

Based on our examination, which included test checks, the Company has used two accounting software for maintaining its books of account which has feature of recording audit trail (edit log) facility and except that the audit trail feature for payroll software did not operate throughout the year; and for other accounting software, the feature of recording audit trail (edit log) facility was enabled from November 06, 2023;

During the course of performing our procedures, except for the aforesaid instances, where the question of our commenting on whether the audit trail has been tampered with does not arise, we did not notice any instances of the audit trail feature being tampered. (refer note below to the standalone financial statements)

Response from the Management

Consequent to proviso Rule 3(1) of the Companies (Accounts) Rules, 2014, for the financial year commencing on or after the 1st day of April 2023, the Company is required to ensure that the accounting software and payroll software have a feature of recording audit trail of each and every transaction, creating an edit log of each change made in the books of account along with the date when such changes were made and also ensure that the audit trail cannot be disabled.

The Company had undertaken steps to ensure compliance with the above requirement from the beginning of the year and also considered the evolving guidance in this connection.

- 1. In payroll software, audit trail for changes by end user is completely enabled from February 2024. However, due to limitation in the software, the audit log does not capture some specific changes and pre-modified values. From April 2024, the company has transitioned the payroll and employee records to a different software. The company is in the process of obtaining necessary information to ensure compliance.
- 2. In respect of the accounting software, the feature of recording audit trail (edit log) facility was enabled from November 06, 2023 meeting all the statutory requirements.

With respect to the remarks made by the Secretarial Auditors, M/s. MDS & Associates LLP, your directors wish to state as follows:

Remarks by Secretarial Auditor

The National Stock Exchange of India and BSE Limited have issued an Advisory Letter to the Company under Regulation 30 of the Securities and Exchange Board of India (Listing Obligations and Disclosure Requirements) Regulations, 2015 for partial disclosure of the information in the matter pertaining to the acquisition of stake in First Energy TN1 Private Limited.

Response from the Management

The advisory letter was issued pursuant to the Company's disclosure on Intimation of acquisition of shares of First Energy TN1 Private Limited. The matter pertained to reporting of the change in Company's shareholding in First Energy Private Limited ("FEPL") and time of completion of acquisition that was reported to the Stock Exchanges. The Company clarified that the change in % was on account of change in Mega Watt of power purchased from FEPL and delay in dematerialization of shares by FEPL.

ELGI EQUIPMENTS LIMITED BOARD'S REPORT

Remarks by Secretarial Auditor	Response from the Management
	The Board of Directors in its meeting held on August 11, 2023, took note of the advisory letter issued by NSE and the Company filed its response as noted by the Board to the stock exchanges. The Management has taken efforts to ensure continuous disclosure to stock exchanges.
The Company has reported certain events, which are	With reference to the observations made by the Secretarial
covered under Regulation 30 read with Schedule III and	Auditors, we wish to state that the delay in filing/intimating
Regulation 39(3) of the Securities and Exchange Board of	to Stock Exchange under Regulation 30 and Regulation 39(3)
India (Listing Obligations and Disclosure Requirements)	has been caused inadvertently. The Management has taken
Regulations, 2015, to the stock exchanges beyond the	efforts to ensure that returns/intimation to Stock Exchange
prescribed time specified thereunder.	are done in time and will also do so going forward.

Particulars of Loans, Guarantees or Investments made under Section 186 of the Act

Details of loans given, investments made, guarantees given and securities provided pursuant to the provisions of Section 186 of the Act have been given in the notes to the Financial Statements.

Particulars of contracts or arrangements with Related Parties

All transactions entered into with related parties as defined under the Act and Regulation 23 of the SEBI Listing Regulations during the financial year 2023-24 were in the ordinary course of business and on an arm's length pricing basis.

The particulars of contract or arrangement entered into with related parties referred to in Section 188(1) of the Act which are material in nature are disclosed in the prescribed Form AOC-2 and annexed herewith as **Annexure B** to this report.

The Audit Committee and the Board of Directors have approved the Related Party Transactions Policy and the same has been hosted on the Company's website at https://www.elgi.com/in/policies/rpt-policy.pdf.

The Policy intends to ensure that proper reporting, approval and disclosure processes are in place for all transactions between the Company and related parties.

Material Changes and commitments affecting the financial position of the Company

There are no material changes and commitments affecting the financial position of the Company which have occurred between the end of the financial year as on March 31, 2024, and the date of this report.

Conservation of Energy, Technology Absorption, Foreign Exchange Earnings and Outgo

The information on foreign exchange earnings and outgo, technology absorption, conservation of energy stipulated under Section 134(3)(m) of the Act, read with Rule 8 of the Companies (Accounts) Rules, 2014 is annexed herewith as **Annexure C**.

Risk Management

Pursuant to the requirement of Regulation 21 of the SEBI Listing Regulations, the Company has constituted a Risk Management Committee ("RMC"), consisting of Board members and senior executive of the Company. The Company has in place a Risk Management framework to identify, evaluate business risks and challenges across the Company both at corporate level as also separately for each subsidiary.

The top 10 risks for the Company have been mapped by the operating management (with additional support of external guidance) after extensive deliberations on the nature of the risk being a gross or a net risk and thereafter in a prioritized manner presented to the Board for their inputs on risk mitigation/management efforts. Based on this framework, a Risk Management policy has been adopted.

The RMC engages in the Risk Management process and has set out a review process so as to report to the Board the progress on the initiatives for the major risks of each of the businesses that the Company is into. The RMC reviews the top 10 risks. The results of the mitigation measures implemented by the Company are given below:

Risk management (Continued...)

S.No.	Risk Category	Risk Summary	Risk Response/Mitigation actions/Position
1	Compliance	The Company's business is	The Company had implemented a professional software.
	Risks	subject to legal and regulatory requirements globally; non- compliance could result in severe	Proof of compliance is collected or reported by the compliance owners every quarter end. The status is reported to the Audit Committee and Board during their quarterly meetings.
		consequences	The process of revisiting the checklist for existing entities in rotation is being continued. Further, whenever there is a new entity created in a new geography, we engage a law firm to get the compliance list created within the first year of incorporation.
			As part of the above process, we have revisited the checklist for ELGi USA with the help of a USA based law firm. Consequently, new set of compliances have been added.
2	Human Resource Risks	Recruiting and retaining strong talent is key to achieving the Company's aspirations; any gaps in these efforts could impact	The talent acquisition process is getting further strengthened. We now use outcome-based Job Description for all key roles. The new competency behaviour model is used in key hiring. We have involved global leadership in the new leadership hiring process.
		the achievement of revenue and profitability targets.	On the other hand, the Company is also investing well in the Talent development model. The project titled "Integration of Talent" was kick started in early September 2021 with the intention to align, design and implement Integrated Talent Management Strategy. The objective being "grow talent pool for global success". After completion of the first phase of the project consisting of rolling out and training of Behavioural Competency model, the second phase involving assessment against the Individual development plan, career dialogue with the identified successor and key talent are progressing well as per the project plan
			The Company had moved to a decentralized compensation decision mechanism (instead of HR managing this centrally) which has seen well received by the businesses and employees This is also an important enabler to the talent management program, as the Company's managers become more aware and start investing in their human resources at a strategic level.
3	Economic & Market Risks		The Company's strategic investment in creating and growing global market presence is continuing to help the company deliver top line growth and improved profitability during and after the Covid period. The Company was able to leverage and cross deploy resources to manage shifting demands.
			The risk mitigation efforts, supported through serving broad range of industry segments, with wide range of products is serving the Company well.
4	Growth Risks	Acquisitions, joint ventures, and investments could be unsuccessful or consume management time and resources, which could adversely affect our operating results	The Company has not made any acquisitions in recent years. The company has recognised the key success factors learning from earlier acquisitions and post-acquisition Integration is given adequate weightage and priority
5	Strategic Risks Business continuity could be severely affected due to natural disasters or unexpected events like COVID 19 pandemic		The company's Insurance policies and coverages are commensurate with business requirements These policies are periodically reviewed to strengthen the scope as required.
			Given our expanding global presence and the changing risk landscape, the Company has engaged a leading Insurance solution provider to assess the current global Insurance coverage & present their recommendations for a robust risk mitigation.
			The Company has a disaster management plan in place and continues to refine it regularly to meet the changing requirements.

ELGI EQUIPMENTS LIMITED BOARD'S REPORT

Risk management (Continued...)

S.No.	Risk Category	Risk Summary	Risk Response/Mitigation actions/Position
6	Supply Chain Risks	Disruptions in supplies due to concentration of manufacturing facilities in a single location and reliance on one or few suppliers present risks to business stability	The Company continues to explore responses to manufacturing concentration including strategic stocking in various parts of India and rest of the world in the short to mid-term and is planning to have assembly operations in global regions in the mid to long-term.
		present risks to business stability	Till the scale and volume justifies manufacturing and assembly in multiple locations, the company uses alternate mitigations such as warehousing in domestic and foreign location to prevent disruption of deliveries to its customers.
			The supplier base is being widened continuously to reduce dependence on fewer suppliers and geographies. While developing a global network of suppliers is a continuous activity, the company has road map to continuously mitigate suppliers concentration
			Further, the Company will continue to carry out strategic, selective backward integration such that manufacture of most critical parts are moved in-house.
7	Information Technology	Cyber security risks could disrupt the Company's technology	The company is continuously monitoring, reviewing its infrastructure and tools to ensure security.
	Risks	systems, infrastructure, and networks. Gaps in data protection could result in non-compliance of applicable regulations	 VAPT testing is carried out every quarter and any open issues are immediately address Progressively all the applications and data are moved to cloud which is more secured. Upgrade, implement latest tools that ensures high level of security at various levels including end points security Security Information and Event Management (SIEM) solution is systematically implemented and being upgraded. Annual IT security audit is conducted
8	Financial Risks	exancial Risks Exchange rate fluctuations in the various currencies that Company deals in could adversely affect the Company's financial performance	To minimize fluctuation risks, the Company has hedging process a policy in place, besides leveraging the natural hedge that is available. The Company also continuously monitors the exchange rates relevant for its geographies and takes suitable actions to offset adverse changes by adjusting selling prices and costs. During the year, the Company has not had any major impact.
			The Company gets timely advice from the bankers through our close, frequent interaction.
		Global climate change and related regulations can negatively impact our business	The Company focuses heavily on Electric Powered Screw Air Compressors (EPSAC) and Oil Free Screw Air Compressors (OFSAC) for its future growth, gradually reducing the dependence on Diesel Powered Screw Air Compressors (DPSAC) in its overall portfolio. Environmental factors and regulatory changes taking place globally are closely monitored to effect appropriate actions to align the Company's products with these requirements.
			The Company had embarked on a major Environmental, Social & Governance (ESG) initiative. The ESG strategy was defined basis a comprehensive materiality survey, maturity assessment and compliance requirements. We have engaged a leading consultant partner to help us in this journey.
			Additionally, we have also initiated an assurance audit by a leading consulting firm.
			The Company's operations are constantly upgraded to adopt green manufacturing practices.
10	Strategic Risks	The Company's large dependence on India makes it susceptible to	The Company's revenue mix is now well spread across geographies and the dependence in India is consistently reducing
	the economic fortunes of a sing geography		India sales to total sales has gone down to 45%, compared to 56% in 2019. It is expected to go further down in the coming years.
			The Company's strategic plan for the mid-term and the strategic initiatives are aligned to this goal to diversify the revenue mix.

BOARD'S REPORT ELGI EQUIPMENTS LIMITED

Corporate Social Responsibility Initiatives

The brief outline of the Corporate Social Responsibility ("CSR") Policy of the Company and the initiatives undertaken by the Company on CSR activities during the year are set out as **Annexure D** to this report in the format prescribed in the Companies (CSR Policy) Rules, 2014. For other details regarding the CSR Committee, refer to the Corporate Governance Report, which is a part of this report. The policy is available on the website of the Company.

Performance Evaluation of the Board, its Committees and the Directors

Pursuant to the provisions of the Act and SEBI Listing Regulations, the Board of Directors has carried out annual performance evaluation of its own performance, the Directors individually as well as the evaluation of the working of its Committees. The manner in which the evaluation has been carried out has been explained in the Corporate Governance Report attached as an Annexure to this report.

Statement regarding opinion of the Board with regard to integrity, expertise and experience (including the proficiency) of the Independent Directors

The Board of Directors have evaluated the Independent Directors during the year 2023-24 and opined that the integrity, expertise and experience (including proficiency) of the Independent Directors is satisfactory.

Directors and Key Managerial Personnel

Mr. Anvar Jay Varadaraj, Executive Director retires by rotation at the ensuing AGM and being eligible, offers himself for re-appointment. Your directors recommend his re-appointment.

A resolution seeking approval of the Members for the re-appointment of Mr. Anvar Jay Varadaraj as Director have been incorporated in the Notice to the AGM of the Company along with brief details about him.

Mr. Harjeet Singh Wahan, Non – Executive Director of the Company retired on November 5, 2023, and Mr. Mohan Nambiar, Independent Director retired on April 10, 2024. The Board wishes to place on record its appreciation for the invaluable services rendered by them during their tenure as independent directors of the Company.

Pursuant to the recommendation of the Nomination and Remuneration Committee, the Board of Directors of the Company at their meeting held on May 27, 2024 have recommended the appointment of Mr. Suman Kumar Das, Mr. Srinivasan Ravindran and Mr. Srinivasan Krishnamurthi as Independent Directors of the Company for a term of consecutive five years with effect from July 31, 2024.

Ms. Aruna Thangaraj was appointed as an independent director of the company pursuant to Section 149 of the Companies Act, 2013 for the first term of 5 years and will holdofficeupto August 1,2024. Considering her knowledge, expertise and experience and the contributions made by her during her tenure as an independent director since her appointment, the Nomination and Remuneration Committee and the Board has recommended the reappointment of Ms. Aruna Thangaraj as independent director on the board of the company, to hold office for the second term of five consecutive years commencing from August 2, 2024, and not liable to retire by rotation.

The company has also received declaration from the appointee directors that they fulfill the criteria of independence as prescribed under Section 149(6) of the Companies Act, 2013 as well as Regulation 16(1)(b) of the SEBI Listing Regulations. Further, the Company has received notices from the members under Section 160(1) signifying their intention to propose the candidature of the aforesaid persons for the office of independent director(s) of the Company.

The board of directors recommends the appointment of the independent director(s).

Mr. Jayakanthan R relinquished his position as Chief Financial Officer with effect from March 18, 2024, and Mr. Indranil Sen was appointed as the Chief Financial Officer with effect from March 18, 2024. Mr. Prakash S resigned as the Company Secretary with effect from December 4, 2023, and Mrs. Devika Sathyanarayana was appointed as the Company Secretary with effect from May 27, 2024.

Pursuant to the provisions of Section 2(51) and 203 of the Act, the Key Managerial Personnel of the Company are Mr. Jairam Varadaraj, Managing Director, Mr. Anvar Jay Varadaraj, Executive Director, Mr. Indranil Sen, Chief Financial Officer and Mrs. Devika Sathyanarayana, Company Secretary.

Subsidiaries, Joint Ventures and Associate Companies

The highlights of performance of subsidiaries, associates and joint venture companies and their contribution to the overall performance of the Company during the period review have been disclosed in the Management Discussion and Analysis Report.

ELGI EQUIPMENTS LIMITED BOARD'S REPORT

The Company has 25 subsidiaries and 9 joint ventures/ associate entities. The statement pursuant to Section 129(3) of the Act, containing the salient features of the financial statements of subsidiary companies, in Form AOC-1 forms part of this Annual report.

Elgi Compressors Vietnam LLC, a wholly owned subsidiary of the Company was wound up during the year.

Elgi Compressors USA Inc., Elgi Compressors Europe S.R.L, Rotair SPA, and Patton's Inc., are the material subsidiaries of the Company based on the financials for the year ended March 31, 2024. The Board has approved a policy for determining material subsidiaries, which has been uploaded on the Company's website viz. www.elgi.com.

The consolidated financial statements of the Company and its subsidiaries prepared in accordance with the applicable accounting standards have been annexed to the Annual Report. The annual accounts of the subsidiary companies are hosted on the website of the Company viz. www.elgi.com and will also be kept open for inspection by the shareholders at the registered office of the Company till the date of AGM. The Company will also provide a copy of the annual accounts of subsidiary companies to the shareholders upon their request.

Deposits

Your Company has not accepted any deposit within the meaning of provisions of Chapter V of the Act, read with the Companies (Acceptance of Deposits) Rules, 2014 for the year ended March 31, 2024.

Details of significant and material orders passed by the Regulators or Courts or Tribunals

There are no significant and material orders passed by the regulators or courts or tribunals impacting the going concern status and Company's operations in future.

Internal Control Systems and their Adequacy

The Company has adequate internal control systems to monitor business processes, financial reporting and compliance with applicable regulations. The systems are periodically reviewed for identification of control deficiencies and formulation of time bound action plans to improve efficiency at all the levels. The Audit Committee of the Board constantly reviews internal control systems and their adequacy, significant risk areas, observations made by the internal auditors on

control mechanism and the operations of the Company and recommendations made for corrective action through the internal audit reports. The Committee reviews the statutory auditors' report, key issues, significant processes, and accounting policies. The Directors confirm that the Internal Financial Controls are adequate with respect to the operations of the Company. A report of Auditors pursuant to Section 143(3) (i) of the Act certifying the adequacy of Internal Financial Controls is annexed with the Auditors Report.

Statutory Auditors

Price Waterhouse Chartered Accountants, LLP (Firm Reg. No.: 012754N/N500016) Chartered Accountants, Chennai was appointed as the Statutory Auditors of the Company for a second term of five years at the Sixty Second AGM of the Company held on August 12, 2022, till the conclusion of the sixty seventh AGM to be held in the year 2027.

Secretarial Auditors

Pursuant to the provisions of Section 204 of the Act and the Companies (Appointment and Remuneration of Managerial Personnel) Rules, 2014, the Company has appointed MDS & Associates LLP, Company Secretaries, Coimbatore to undertake the secretarial audit of the Company. The report of the secretarial auditor is attached as **Annexure E.**

Cost Auditors

Pursuant to the provisions of Section 148(3) of the Act, the Board of Directors had appointed STR & Associates, Cost Accountants, Trichy (Firm Registration No.: 000029), as Cost Auditors of the Company, for conducting the audit of cost records for the financial year ended March 31, 2024. The Audit is in progress and report will be filed with the Ministry of Corporate Affairs within the prescribed period.

The cost accounts and records as specified by the Central Government under sub-section (1) of Section 148 of the Act, are made and maintained by the Company.

Details of application made or any proceeding pending under the Insolvency and Bankruptcy Code, 2016 during the year

No applications have been made and no proceedings are pending against the Company under the Insolvency and Bankruptcy Code, 2016.

BOARD'S REPORT ELGI EQUIPMENTS LIMITED

Details of difference between amount of the valuation done at the time of one-time settlement and the valuation done while taking loan from the Banks or Financial Institutions along with the reasons thereof

The disclosure under this clause is not applicable as the Company has not undertaken any one-time settlement with the banks or financial institutions.

Human Resources and Industrial Relations

The Company continues to enjoy cordial relationship with its employees at all levels. The total strength of employees as on March 31, 2024, was 2172.

Particulars of Employees

In terms of the provisions of Section 197(12) of the Act, read with Rules 5(2) and 5(3) of the Companies (Appointment and Remuneration of Managerial Personnel) Rules, 2014, a statement showing the names of the top ten employees in terms of remuneration drawn and names and other particulars of the employees drawing remuneration in excess of the limits set out in the said rules forms part of this Report as **Annexure F.** Disclosures relating to remuneration and other details as required under Section 197(12) of the Act, read with Rule 5(1) of the Companies (Appointment and Remuneration of Managerial Personnel) Rules, 2014, forms part of this Report.

Having regard to the provisions of the second proviso to Section 136(1) of the Act and as advised, the Annual Report excluding the aforesaid information is being sent to the members of the Company. Any member interested in obtaining such information may write to the Company Secretary.

Elgi Equipments Limited Employee Stock Option Plan, 2019

The Company has implemented the Elgi Equipments Limited Employees Stock Option Plan 2019 to enable the Company and its subsidiaries to attract, retain and reward appropriate human talent in its employment and to create a sense of ownership and participation amongst the employees. The Compensation Committee administers and monitors the Employees' Stock Option Plan of the Company through the Elgi Equipments Limited Employee Stock Option Trust. The Compensation Committee has during the year under review issued 1,75,900 options at a grant price of ₹ 430/- per option to the eligible employees of the Company. No options were granted to the Directors.

The disclosure pursuant to the provisions of Securities and Exchange Board of India (Share Based Employee Benefits and Sweat Equity) Regulations, 2021 is given as **Annexure G** to this report.

The Company has received a Certificate from the Secretarial Auditors that the above referred Scheme had been implemented in accordance with the SEBI (Share Based Employee Benefits and Sweat Equity) Regulations, 2021 and the resolutions passed by the members in this regard.

Disclosure under the Sexual Harassment of Women at Workplace (Prevention, Prohibition and Redressal) Act, 2013

As per the requirement of the Sexual Harassment of Women at Workplace (Prevention, Prohibition and Redressal) Act, 2013 and Rules made thereunder, your Company has constituted an Internal Complaints Committee. During the year under review, one case was received/filed pursuant to the provisions of the Sexual Harassment of Women at Workplace (Prevention, Prohibition and Redressal) Act, 2013. The same was resolved during the year. As on March 31, 2024, no complaint is pending for investigation and resolution.

Business Responsibility and Sustainability Report

In terms of Regulation 34 of the SEBI Listing Regulations, read with relevant SEBI Circulars, new reporting requirements on ESG parameters were prescribed under Business Responsibility and Sustainability Report ("BRSR"). The BRSR seeks disclosure on the performance of the Company against nine principles of the "National Guidelines on Responsible Business Conduct' ('NGRBCs'). As per the SEBI Circulars, effective from the financial year 2023-24, filing of BRSR Core is mandatory for the top 1000 listed companies by market capitalisation. Accordingly, for the financial year ended March 31, 2024, your Company being amongst top 1000 companies, BRSR is annexed as **Annexure H** to this Report.

Corporate Governance

A report on corporate governance is annexed as **Annexure I** to this report. The Company has complied with the conditions relating to corporate governance as stipulated in SEBI Listing Regulations.

Vigil Mechanism/Whistle Blower Policy

Pursuant to the provisions of Section 177(9) of the Act, read with Rule 7 of the Companies (Meetings of Board and its Powers) Rules, 2014 and Regulations 4 and 22

ELGI EQUIPMENTS LIMITED BOARD'S REPORT

of the SEBI Listing Regulations and in accordance with the requirements of SEBI (Prohibition of Insider Trading) Regulations, 2015, the Company has a Whistle Blower policy to deal with unethical or improper practice or violation of Company's Code of Business Conduct or any complaints regarding accounting, auditing, internal controls or disclosure practices of the Company.

This Policy inter-alia provides a direct access to the Chairman of the Audit Committee. Your Company hereby affirms that no Director/employee has been denied access to the Chairman of the Audit Committee. Brief details about the policy are provided in the Corporate Governance Report attached to this Report.

Place: Coimbatore

Date: May 27, 2024

The Audit Committee of the Board reviews the Complaints received, redressed, objected, withdrawn and dismissed for, every quarter in their meeting. The Whistle Blower policy is available on the website of the Company at the link https://www.elgi.com/in/policies/wb-policy.pdf.

Acknowledgement

Your Directors thank the shareholders, customers, suppliers, bankers and all other stakeholders for their continued support during the year. Your Directors also place on record their appreciation of the contributions made by employees at all levels towards the growth of the Company.

For and on behalf of the Board

Jairam Varadaraj

Managing Director DIN: 00003361

Anvar Jay Varadaraj

Executive Director DIN: 07273942

Annexure A

Remuneration Policy

The Board of Directors (the "Board") of Elgi Equipments Limited (the "Company"), upon recommendations of the Remuneration Committee, has adopted the following policy and procedures with regard to remuneration of the Board members, Key Managerial Personnel, Senior Management and Employees as below. The Board may review and amend this policy from time to time. This Policy will be applicable to the Company effective October 1, 2014.

1. Background

A transparent, fair and reasonable process for determining the appropriate remuneration at all levels of the Company is required to ensure that Shareholders remain informed and confident in the management of the Company. The Company also understands the importance of attracting and maintaining competent personnel to manage and grow its business. In the policy, the following terms are defined as below: -

"Board" means the Board of Directors of the Company.

"Company" means Elgi Equipments Limited, India.

"Directors" means the Directors on the Board of the Company, including the Managing Director, Independent Directors and Non-Executive Directors.

"Employees" means all other Employees of the Company.

"Independent Directors" shall carry the same meaning as in The Companies Act, 2013 and the listing agreement that the Company has signed with the stock exchanges.

"Key Managerial Personnel" means the Managing Director, Chief Financial Officer and Company Secretary of the Company.

"Managing Director" means the person designated as such by the Board and shareholders of the Company and who has substantial powers of management of the Company.

"Nomination and Remuneration Committee" means a committee constituted amongst Board members as per the Companies Act, 2013 and the listing agreement that the Company has signed with the stock exchanges.

"Senior Management" means the senior managerial personnel directly reporting to the Managing Director and includes all persons in M5 cadre of the Company.

2. Objective

The objectives of this policy are:

- To create a transparent system of determining the appropriate level of remuneration throughout all levels of the Company aimed at attracting, retaining and motivating people of the quality required to run the Company successfully;
- b. Encourage people to perform to their highest level of competence;
- c. Allow the Company to compete in each relevant employment market;
- d. To ensure the relationship of remuneration to performance is clear and meets appropriate performance benchmarks;
- e. Provide consistency in remuneration involving a balance between fixed and performance based remuneration throughout the Company; and
- f. Align the performance of the business with the performance of the Board, Key Managerial Personnel, Senior Management and other Employees within the Company.

The policy details the types of remuneration to be offered by the Company and factors to be considered by the Board on the basis of recommendations of the Nomination and Remuneration Committee in determining the appropriate remuneration for the Board, Key Managerial Personnel, Senior Management and all other Employees.

3. Contract

(i) The Managing Director, Independent Directors, Key Managerial Personnel, Senior Management and all other Employees will be provided a letter of appointment. This letter of appointment will set out the terms and conditions of the engagement, responsibilities for the role and the remuneration package. Independent Directors and other Non-Executive Directors are currently paid only sitting fees as remuneration. However, depending on the evolution of business and added responsibilities,

ELGI EQUIPMENTS LIMITED ANNEXURE A

the Nomination and Remuneration Committee may recommend to the Board for an increase in their remuneration package, subject to final approval of the shareholders. The Managing Director's remuneration will be approved by the Board as well as the shareholders.

(ii) The Nomination and Remuneration Committee and the Board must approve all contracts for the Managing Director and Independent Directors. The Nomination and Remuneration Committee shall also formulate a criteria for determining the qualifications, positive attributes and independence of a Director while the Head-Human Resources of the Company will be responsible for formulating a criteria for all other Employees.

4. Forms of Remuneration

With the assistance of the Nomination and Remuneration Committee, the Board will approve the forms of remuneration to be offered to the Board members, Key Managerial Personnel, Senior Management and all other Employees, which may include:

a. Fixed Remuneration

The Board in consultation with the Nomination and Remuneration Committee and the Head-Human Resources, will from time to time determine the fixed remuneration level for each of the above categories. Such remuneration levels will be determined according to the role and responsibilities, job size, industry standards, relevant laws and regulations, labour market conditions and scale of Company's business relating to the position. The fixed remuneration will reflect the core performance requirements and expectations of the Company.

b. Performance Based Remuneration

In addition to fixed remuneration, the Company will implement a system of performance pay for select categories designed to create a strong relationship between performance and remuneration. Performance based remuneration will be linked to specific performance targets for the concerned individuals and of the Company, which will be communicated to all concerned regularly.

c. Equity Based Remuneration

To motivate Executives and the Management to pursue the long-term growth and success of the Company, the Company may grant equity based remuneration to the Board members, Key Managerial Personnel, Senior Management and all other Employees from time to time. In any case, Independent Directors will not be entitled to stock options.

d. Joining Bonuses and Termination payments

Inrare cases, the letters of appointment/employment contract may set out in advance the entitlement to a bonus or other payment upon joining employment or upon termination of employment in respect of Key Managerial Personnel, Senior Management or other Employees. The Head-Human Resources is authorised to decide on the same in consultation with the Managing Director.

e. Employees Entitlements

The Company will comply with all legal obligations in determining the appropriate entitlement to salary advance, long service, annual, personal and parental leave. The Head-Human Resources, may in consultation with the Managing Director, introduce/ provide on certain conditions, appropriate interest free salary advances, housing loan benefits, credit card policy, city grade allowance policy, death & PTD benefits policy, data card policy, Employees referral policy, transfer expenses policy, family meet allowance policy, mediclaim policy, personal accident benefit policy, superannuation scheme, increment policy, laptop policy, mobile phone policy, subsidized canteen policy, suggestions and rewards policy and any other similar policies aimed at motivating and encouraging the Key Managerial Personnel, Senior Management and other Employees to perform better.

5. Review

a. Performance Appraisal

The Managing Director will conduct annual performance appraisals for all Key Managerial Personnel other than himself, and Senior Management to monitor and review the appropriateness of each remuneration package. The Nomination and Remuneration Committee shall lay down the evaluation criteria for performance evaluation of Independent Directors while the performance evaluation as such of the Independent Directors shall be done by the entire Board (excluding the Director being evaluated). The Independent Directors, in their separate meeting, shall review the performance of non-independent directors and the Board as a whole.

ANNEXURE A ELGI EQUIPMENTS LIMITED

The Head-Human Resources along with the respective department heads will be responsible for conducting annual performance appraisals for all other Employees.

b. Board

The Board will be responsible for approving the remuneration strategy for the Board (subject to approval of shareholders wherever and whenever necessary), Key Managerial Personnel, Senior Management and other Employees. In determining whether to approve the relevant level of remuneration, the Board will consider the recommendations from the Nomination and Remuneration Committee, prevailing market conditions, performance by the individual and the business strategies and objectives of the Company. The Board will review the contents of, and compliance with, this Policy on an annual basis.

c. Nomination and Remuneration Committee

The Nomination and Remuneration Committee is responsible for the monitoring, implementation and review of this policy. The Nomination and Remuneration Committee will provide recommendations to the Board as to how to effectively structure and facilitate a remuneration strategy, which will meet the needs of the Company.

d. Monitoring the Policy

The Head-Human Resources of the Company will monitor the day to day compliance with this policy.

6. Disclosure & Deviation

The Company will disclose this remuneration policy in its Annual Report. To the extent permitted under applicable law, the Board may deviate from this policy in individual cases, if justified by extraordinary and exceptional circumstances.

Annexure B

Form No. AOC-2

[Pursuant to clause (h) of sub-section (3) of Section 134 of the Act and Rule 8(2) of the Companies (Accounts) Rules, 2014]

Form for disclosure of particulars of contracts/arrangements entered into by the Company with related parties referred to in sub-section (1) of section 188 of the Act including certain arm's length transactions under third proviso thereto.

1. Details of contracts or arrangements or transactions not at arm's length basis

Not Applicable

2. Details of material contracts or arrangement or transactions at arm's length basis

a)	Name of the related party Nature of relationship	Mr. Anvar Jay Varadaraj
	Nature of relationship	
	'	Mr. Anvar Jay Varadaraj is the son of Mr. Jairam Varadaraj, Managing Director and part of the promoter group of the Company.
b)	Nature of contracts/ arrangements/transactions	Mr. Anvar Jay Varadaraj was appointed as Product Marketing Manager, in Elgi Compressors USA Inc, wholly owned subsidiary of the Company with effect from August 20, 2018
c)	Duration of the contracts/ arrangements/transactions	Mr. Anvar Jay Varadaraj was appointed with effect from August 20, 2018
d)	Salient terms of the contracts or arrangements or transactions including the value, if any;	Mr. Anvar Jay Varadaraj was appointed on the following remuneration: -Remuneration: Not Exceeding US\$ 150,000 per annum -Bonus potential: 10% -Housing expense at approx. US\$ 2,000 pm The transaction is proposed to be carried out as a part of the business requirements of the Company and at arm's length basis.
e)	Date(s) of approval by the Board, if any.	May 28, 2018
f)	Amount paid as advances, if any.	NIL

For and on behalf of the Board

	Jairam Varadaraj	Anvar Jay Varadaraj
Place: Coimbatore	Managing Director	Executive Director
Date: May 27, 2024	DIN: 00003361	DIN: 07273942

Annexure C

Conservation of Energy, Technology Absorption and Foreign Exchange Earning and Outgo [Section 134(3)(m) of the Act, read with Rule 8(3) of the Companies (Accounts) Rules, 2014]

A. Conservation of Energy

I. Steps taken for conservation of energy for all manufacturing plants:

During this year, the Company experienced a positive impact by way of reduction in "Power to Sale ratio" from 1.38 % to 1.03 % for all manufacturing plants irrespective of hike in Grid power and maximum demand cost. The maximum demand cost increased by 6% from September 2023 onwards.

Various Energy Management Programs (EnMPs) were executed during the year by identifying the energy gaps and opportunities and by using a systematic approach to analyse the energy consumption pattern through an Internet of Things ("IoT") device for online monitoring of compressors' health at customers' sites. The following were the measures that were taken to optimize the energy consumption:

- i. As a part of the green manufacturing initiative, Company participated in a group captive solar power plant special purpose vehicle ("SPV") through equity participation as per norms for drawing 4 MW capacity of Solar power. The plant started generating solar power which increased share of renewable energy to 44.20% of the total energy consumption in all the Company's manufacturing plants for this financial year. Due to this, the Company reduced carbon emission from 795 Kg Co2/Mn of sale to 406 Kg Co2/Mn of sale. This could also result in cost savings of ₹ 12 Mn per year.
- ii. The Company normalised and revised the energy consumption target by carrying out certain changes to the manufacturing process. This year, the Airend manufacturing energy consumption reduced from 340 kWh/Airend to 320 kWh/Airend. This was accomplished by implementing EnMP as mentioned below:
 - Energy efficient motors (standard to IE3) were installed in Air Handling Units (AHU) circuits for the Company's Kinathukkadavu factory.
 - Energy efficient lighting was introduced in machine shop, Air end assembly lines and office area.

- iii. At the foundry, energy consumption for manufacture of castings was reduced from 1742 kwh/ton of casting to 1684 kWh/ton of casting ton through implementation of energy efficient lighting. Also, Company has reduced the maximum demand of 350 KVA by optimizing the furnace heating cycle resulting in cost savings of INR 2.47 Mn.
- iv. LPG consumption in foundry Mould Drying Oven was reduced by 3.7% through installation of a Fuel Catalyst.
- v. Synchronized the Mechanical generators (160 KW and 250 KW) to test air compressors for 60 Hz suited for the US market at the testing facilities of Assembly lines in Large Electric Powered Screw Air Compressors ("LEPSAC") and Oil Free Screw Air Compressors ("OFSAC"). This could result in savings of 36000 Litres of High-speed diesel per year.
- vi. Air-conditioner units were upgraded with inverter type machines.
- vii. Capacity of Air compressor was optimized through energy audit at Singanallur factory. Air compressor replaced from 37 KW to 22 KW.
- viii. After resizing, energy savings through the Air compressor energy is now 70000 Kwh/Year.
- ix. Installed Energy efficient lighting in air compressor assembly lines and office area at the Singanallur factory.
- x. Energy efficient lighting was installed in assembly lines of Pressure vessels and Motor divisions.

II. Steps taken by the Company for utilizing alternate sources of energy:

At present, the Company's power sources from own windmills is 1.25 MW and 4 MW from group captive Solar Plant contributes 44.20% of the total energy consumption. Procurement of additional 1 MW of Wind power was also initiated through which drawal of power from renewable energy sources to raw power ratio would further increase from 44.2% to 62%.

ELGI EQUIPMENTS LIMITED ANNEXURE C

III. Capital investment on energy conservation equipment

₹ 10 million was spent during the financial year towards a group captive one MW Wind Power Plant (mentioned above) and other energy saving measures.

B. Technology Absorption:

I. Efforts made towards technology absorption

- Neuron-III to Neuron-IV controllers' hardware have been upgraded to enhance reliability under extended operating conditions.
- Neuron-IV has been Standardised across all compressor products.
- The new configuration in software and hardware in Neuron-IV also enhances the number of languages that can be employed and the overall experience of customer.
- Developed and Installated a software to act as an interface between Variable Frequency Drives (VFD's) of various manufacturers and the compressor controllers.
- Air-Alert, the IoT device to continuously monitor and predict the performance of the compressors globally, has been deployed across regions in large numbers for enhancing the customer experience and benefits.

II. Benefits derived like product improvement, cost reduction, product development or import substitution

Focus for the year was on energy efficiency & cost optimization as always; the efforts also extended to expanding the compressor range and incorporation of region-specific features to handle challenging environmental factors and associated needs which the Company believes will attract many more global customers and adds to its strength. This will help the Company progress towards its aspirations and goals.

The following activities were carried out during the year:-

- Designed and developed an energy efficient oil flooded version of EG90 & EG110 Super premium compressor models for all countries.
- Designed and developed a high-pressure compressor version (15.5 barg) from 11 to 45kW.
- Designed and released a new EQ series cost optimized compressor version EQ30, EQ37, EQ45 for tier-2 market segment across all country variants. This EQ series also has additional features like integrated VFD.

- Designed and released a new EQ belt drive series compressor, cost optimized version in 2, 3, 4, 5, 5x, 7 for tier-2 market segment. This EQ series also has additional features like tank mount and external dryer.
- Designed and developed a duplex version of present EG series compressor products to meet the requirements from 300 to 450kW.
- Design and developed EG 37-GM compressor with reduced footprint and optimised cost without any change in performance.
- Designed and released an energy efficient version in oil free air-cooled screw air compressor segment in OF200, OF210, OF250, OF265, OF275, OF300 models for all countries.
- Designed and released energy efficient and cost competitive oil free air-cooled screw air compressors in OF45, OF55 & OF75 for all countries.
- Performance improvement in AB3 (30,37 & 45 kW).
- AB4 Alpha (55 & 75kW) compressors were developed with performance improvement, footprint, and cost reduction across all countries.
- Designed and developed 32mm air seal for Oil free compressors.
- Designed and developed electronic (Neuron IV) controller for EPSAC, OFSAC & OFD compressor packages to monitor and control function of compressors. This feature enhances the compressor user interface through touch screen.
- Designed and developed two stage PG 1170-365 diesel engine driven rotary air compressors with TIER-4 engine for the US market.
- Designed and developed two stage PG 850s-290 diesel engine driven rotary air compressors for Coal Mining.
- Designed and developed an electric portable version of compressor of PG55E VAVE trolley for Construction and Mining (C&M).
- Designed and developed a Railway Screw compressor
 ₹ 25,100 with Gear drive and oil lubricated, for locomotive brake application.
- Designed and developed Railway Electric Wiper WE11080MU1 for EMU application.
- Designed and developed reciprocating direct drive oil lubricated compressors for domestic market in base mounted & vertical tank mounted configurations (Simplex-3, 5 & 7.5HP).
- Several other projects meeting global requirements are on the verge of completion and will be effective from first to second quarter in the coming year 2024-25.

ANNEXURE C ELGI EQUIPMENTS LIMITED

III. Information regarding imported technology (imported during the last three years reckoned from the beginning of the financial year)

NIL

IV. Expenditure incurred on Research & Development:

Expenditure on R&D	2023-24	2022-23
Capital	23.61	23.35
Revenue	372.35	301.47
Total	395.96	324.82
R&D Expenditure as a percentage on turnover	2.15%	1.85%

C. Foreign Exchange Earnings and Outgo

Earnings in foreign currency and expenditure incurred in foreign currency amounts to ₹ 3,844.85 mn and ₹ 1,845.87 mn respectively.

For and on behalf of the Board

Jairam Varadaraj

Managing Director DIN: 00003361

Anvar Jay Varadaraj

Executive Director DIN: 07273942

Place: Coimbatore Date: May 27, 2024

Annexure D

Annual Report on Corporate Social Responsibility (CSR) Activities

Brief outline on CSR Policy of the Company

The Company has been engaged in Education and Community development projects in and around Coimbatore for a number of decades. The Company has been contributing for treatment in cancer affected children through Cankids Kids, a registered charitable national society. The Company has always contributed its might to enhancing societal sustainability along with economic and environment sustainability. The Company's CSR Policy and programs are directed mainly towards education. The Company through Registered Trusts supports a school financially as well as through involvement in its Management and Administration. Apart from education, Company's CSR Policy is also to promote gender equality, women empowerment, environmental sustainability, protection of national heritage, music, drama, dance, sports, fine arts, helping Widows, aged persons, physically and mentally challenged persons and rural development projects. The Company was and continues to be one of the primary sponsors of the Coimbatore Marathon event.

2. Composition of CSR Committee

The CSR Committee of the Board of Directors comprises of the following members:

S. No.	Name of Director	Designation/Nature of Directorship	Number of meetings of CSR Committee held during the year	Number of meetings of CSR Committee attended during the year
1	Mr. Jairam Varadaraj	Managing Director (Chairman of the Committee)	3	3
2	Mr. B Vijayakumar	Non-Executive Independent Director (Member)	3	1
3	Ms. Aruna Thangaraj	Non-Executive Independent Director (Member)	3	3
4	Mr. Anvar Jay Varadaraj*	Executive Director (Member)	-	-

^{*}Appointed with effect from February 12, 2024.

3. The web-link where Composition of CSR committee, CSR Policy and CSR projects approved by the board are disclosed on the website of the Company:

Composition of the CSR Committee: "https://www.elgi.com/in/company-leadership/"

CSR Policy: "https://www.elgi.com/in/policies/csr-policy.pdf"

CSR Projects: "https://www.elgi.com/in/corporate-social-responsibility/"

4. Executive summary along with web-links of Impact assessment of CSR projects carried out in pursuance of sub-rule (3) of rule 8 of the Companies (Corporate Social Responsibility Policy) Rules, 2014, if applicable:

The Company has not carried out Impact assessment of CSR projects in pursuance of sub-rule (3) of rule 8 of the Companies (Corporate Social Responsibility Policy) Rules, 2014, as the same is not applicable to the Company.

ELGI EQUIPMENTS LIMITED

- 5. (a) Average Net Profit of the Company as per Section 135(5): ₹ 2,407.98 Million
 - **(b) Two percent of average net profit of the Company as per section 135(5):** ₹ 48.16 Million
 - (c) Surplus arising out of the CSR projects or programmes or activities of the previous financial years: NIL
 - (d) Amount required to be set off for the financial year, if any: NIL
 - (e) Total CSR obligation for the financial year [(5b)+(5c)-(5d)]: ₹ 48.16 Million
- 6. Amount spent on CSR Projects (both Ongoing Project and other than Ongoing Project).

Details of CSR amount spent against ongoing projects and other than ongoing projects for the financial year:

- (a) Amount spent on ongoing projects: Nil (Amount allocated is ₹ 33.46 million for the current financial year)
- **(b) Amount spent on other than ongoing projects:** ₹ 14.70 million
- (c) Amount spent in Administrative Overheads: Nil
- (d) Amount spent on Impact Assessment, if applicable: Nil
- (e) Total amount spent for the Financial Year ((6a+6b+6c): ₹ 14.70 Million
- (f) CSR amount spent or unspent for the financial year:

Total amount spent for the		otal Amount transferred to Unspent CSR Account as per Section 135(6)			
Financial Year (₹ in Mn)	Amount (₹ in Mn)	Date of transfer	Name of the Fund	Amount	Date of transfer
14.70	33.46	April 24, 2024	-	-	-

b. Excess Amount for set off, if any:

S.No.	Particular	Amount (in ₹ Mn)
(i)	Two percent of average net profit of the Company as per section 135(5)	48.16
(ii)	Total amount spent for the Financial Year	14.70
(iii)	Excess amount spent for the financial year [(ii)-(i)]	NIL
(iv)	Surplus arising out of the CSR projects or programmes or activities of the previous financial years, if any	NIL
(v)	Amount available for set off in succeeding financial years [(iii)-(iv)]	NIL

ELGI EQUIPMENTS LIMITED ANNEXURE D

7. Details of Unspent Corporate Social Responsibility amount for the preceding three financial years

S.No.	Preceding Financial Year(s)	Amount transferred to Unspent CSR Account under subsection (6) of section 135 (₹ in Mn.)	Balance Amount in Unspent CSR Account under subsection (6) of section 135 (₹ in Mn.)	Amount Spent in the Financial Year (₹ in Mn.)	transfer Fund as under S VII as pe provi subsecti	ount rred to a specified chedule rr second iso to ion (5) of 35, if any Date of Transfer	Amount remaining to be spent in succeeding Financial Years (₹ in Mn.)	Deficiency, if any
1	2022-23	26.61	26.61	-	-	-	26.61	-
2	2021-22	24.06	9.06	9.06	-	-	-	-
3	2020-21	-	-	-	-	-	-	-

- 8. Whether any capital assets have been created or acquired through Corporate Social Responsibility amount spent in the Financial Year: No
- 9. Reason if the Company has failed to spend 2% of the average net profits as per section 135(5): Not applicable

For and on behalf of the Board

Jairam Varadaraj

Managing Director and Chairman of CSR Committee

DIN: 00003361

Place: Coimbatore

Date: May 27, 2024

Anvar Jay Varadaraj

Executive Director DIN: 07273942

Annexure E

Form No. MR-3 Secretarial Audit Report For the financial year ended 31st March 2024

[Pursuant to Section 204(1) of the Companies Act, 2013 and Rule No.9 of the Companies (Appointment and Remuneration of Managerial Personnel) Rules, 2014 and Regulation 24A of SEBI (Listing Obligations and Disclosure Requirements) Regulations, 2015]

To

The Members.

ELGI EQUIPMENTS LIMITED

(CIN: L29120TZ1960PLC000351) Elgi Industrial Complex III, Trichy Road, Singanallur, Coimbatore – 641 005

We have conducted the secretarial audit of the compliance of applicable statutory provisions and the adherence to good corporate practices by M/s. ELGI EQUIPMENTS LIMITED (hereinafter called the Company). Secretarial Audit was conducted in a manner that provided us a reasonable basis for evaluating the corporate conducts/statutory compliances and expressing our opinion thereon.

Based on our verification of M/s. ELGI EQUIPMENTS LIMITED's books, papers, minute books, forms and returns filed and other records maintained by the Company and also the information provided by the Company, its officers, agents and authorized representatives during the conduct of secretarial audit, we hereby report that in our opinion, the Company has, during the audit period covering the financial year ended 31st March 2024, complied with the statutory provisions listed hereunder and also that the Company has proper Board-processes and compliance mechanism in place to the extent, in the manner and subject to the reporting made hereinafter.

We have examined the books, papers, minute books, forms and returns filed, and other records maintained by the Company for the financial year ended on 31st March 2024 according to the provisions of:

- i. The Companies Act, 2013 (the Act) and the rules made thereunder.
- ii. The Securities Contracts (Regulation) Act, 1956 ('SCRA') and the rules made thereunder.

- iii. The Depositories Act, 1996 and the Regulations and bye-laws framed thereunder.
- iv. Foreign Exchange Management Act, 1999 and the rules and regulations made there under to the extent of Foreign Direct Investment and Overseas Direct Investment.
- v. The following Regulations prescribed under the Securities and Exchange Board of India Act, 1992 ('SEBI Act'): -
 - a. The Securities and Exchange Board of India (Listing Obligations and Disclosure Requirements) Regulations, 2015
 - The Securities and Exchange Board of India (Substantial Acquisition of Shares and Takeovers) Regulations, 2011
 - c. The Securities and Exchange Board of India (Prohibition of Insider Trading) Regulations, 2015
 - d. The Securities and Exchange Board of India (Registrars to an Issue and Share Transfer Agents) Regulations, 1993, regarding the Companies Act and dealing with client
 - e. The Securities and Exchange Board of India (Depositories and Participants) Regulations, 2018 and
 - f. The Securities and Exchange Board of India (Share Based Employee Benefits and Sweat Equity) Regulations, 2021

ELGI EQUIPMENTS LIMITED ANNEXURE E

We have also examined compliance with the applicable clauses of the following:

- a. Secretarial Standards with respect to Board Meetings (SS-1) and General Meetings (SS-2) issued by The Institute of Company Secretaries of India (ICSI)
- The Listing Agreement entered into by the Company with BSE Limited and the National Stock Exchange of India Limited

During the year under review, the Company has complied with the provisions of the Act, Rules, Regulations and Standards etc., mentioned above except to the extent given below.

- The National Stock Exchange of India and BSE Limited have issued an Advisory Letter to the Company under Regulation 30 of the Securities and Exchange Board of India (Listing Obligations and Disclosure Requirements) Regulations, 2015 for partial disclosure of the information in the matter pertaining to the acquisition of stake in First Energy TN1 Private Limited.
- The Company has reported certain events, which are covered under Regulation 30 read with Schedule III and Regulation 39(3) of the Securities and Exchange Board of India (Listing Obligations and Disclosure Requirements) Regulations, 2015, to the stock exchanges beyond the prescribed time specified thereunder.

We further report that, during the year under review, there were no actions/events in pursuance of the following Rules/Regulations requiring compliance thereof by the Company:

- a. The Securities and Exchange Board of India (Issue of Capital and Disclosure Requirements) Regulations, 2018
- b. The Securities and Exchange Board of India (Delisting of Equity Shares) Regulations, 2021
- c. The Securities and Exchange Board of India (Buyback of Securities) Regulations, 2018 and
- d. The Securities and Exchange Board of India (Issue and Listing of Non-convertible Securities) Regulations, 2021

We further report that based on the information provided by the Company, its officers and authorized representatives, there are no laws specifically applicable to the Company.

We further report that having regard to the compliance system prevailing in the Company and on the review of quarterly compliance reports taken on record by the Board of Directors and on examination of the relevant documents and records in pursuance thereof, on test-check basis, the Company has complied with the labour and environmental laws as applicable.

We further report that the compliance by the Company of applicable financial laws, like direct and indirect tax laws, has not been reviewed in this Audit since the same has been subject to review by statutory financial auditors and other designated professionals.

We further report that

The Board of Directors of the Company is duly constituted with proper balance of Executive Directors, Non-Executive Directors, Independent Directors and a Woman Director. The changes in the composition of the Board of Directors that took place during the period under review were carried out in compliance with the provisions of the Act.

Adequate notice is given to all Directors to schedule the Board Meetings, agenda and detailed notes on agenda were sent at least seven days in advance, and a system exists for seeking and obtaining further information and clarifications on the agenda items before the meeting and for meaningful participation at the meeting.

All decisions at Board meetings and Committee meetings are carried out unanimously as recorded in the minutes of the meetings of the Board of Directors or Committee of the Board, as the case may be.

We further report that there are adequate systems and processes in the Company commensurate with the size and operations of the Company to monitor and ensure compliance with all applicable laws, rules, regulations and guidelines.

ANNEXURE E ELGI EQUIPMENTS LIMITED

We further report that during the period under review, the Compensation Committee has, in accordance with the provisions of Elgi Equipments Limited Employee Stock Option Plan 2019 and SEBI (Share Based Employee Benefits and Sweat Equity) Regulations, 2021, granted 1,75,900 options to the employees of the Company and its subsidiaries on 28th August 2023.

Other than the above, there were no instances of

- Public/Rights/Preferential issue of shares/ debentures/sweat equity.
- Redemption/buy-back of securities.
- Major decision taken by the members pursuant to Section 180 of the Companies Act, 2013.
- Merger/amalgamation/reconstruction etc.
- Foreign technical collaborations.

For MDS & Associates LLP Company Secretaries

M D SELVARAJ

Managing Partner FCS No.: 960; C P No.: 411 Peer Review No. 3030/2023 UDIN: F000960F000417915

Place: Coimbatore Date: May 27, 2024

'Annexure A'

Annexure to Secretarial Audit Report Issued by Company Secretary in Practice

То

The Members,

ELGI EQUIPMENTS LIMITED

(CIN: L29120TZ1960PLC000351) Elgi Industrial Complex III, Trichy Road, Singanallur, Coimbatore – 641 005

Our report of even date is to be read along with this letter.

- Maintenance of Secretarial records is the responsibility of the management of the company. Our responsibility is to express an opinion on these secretarial records based on our audit.
- 2. We have followed the audit practices and processes as were appropriate to obtain reasonable assurance about the correctness of the contents of the Secretarial records. The verification was done on test basis to ensure that correct facts are reflected in secretarial records. We believe that the processes and practices we followed provide a reasonable basis for our opinion.
- 3. We have not verified the correctness and appropriateness of financial records and Books of Accounts of the Company.

- 4. Wherever required, we have obtained the Management representation about the compliance of laws, rules, and regulations and happening of events etc.
- 5. The compliance of the provisions of corporate and other applicable laws, rules and regulations, standards is the responsibility of the management. Our examination was limited to the verification of procedures on random test basis.
- 6. The Secretarial Audit report is neither an assurance as to the future viability of the company nor of the efficacy or effectiveness with which the management has conducted the affairs of the company.

For MDS & Associates LLP Company Secretaries

M D SELVARAJ

Managing Partner FCS No.: 960; C P No.: 411 Peer Review No. 3030/2023 UDIN: F000960F000417915

Place: Coimbatore Date: May 27, 2024

Annexure F

Statement pursuant to Section 197(12) of The Companies Act, 2013 read with The Companies (Appointment and Remuneration of Managerial Personnel) Rules, 2014

Particulars pursuant to Rule 5 of The Companies (Appointment and Remuneration of Managerial Personnel) Rules, 2014

a) The ratio of the remuneration of each director to the median remuneration of the employees of the Company for the financial year and percentage increase of each Director, MD, ED, CFO and Company Secretary in the financial year:

S.No.	Name of Director	Ratio to median remuneration	% increase in remuneration in the financial year
1	Mr. Jairam Varadaraj, Managing Director	25.44	10%
2	Mr. Sudarsan Varadaraj, Director	0.09	(25.00)
3	Mr. M Ramprasad, Director	0.50	(29.55)
4	Dr. Ganesh Devaraj, Director	0.28	(22.73)
5	Mr. B Vijayakumar, Director	0.08	(72.73)
6	Mr. N Mohan Nambiar, Director#	0.41	-
7	Ms. Aruna Thangaraj, Director	0.52	(18.60)
8	Mr. Harjeet Singh Wahan, Director*	0.15	(83.91)
9	Mr. Anvar Jay Varadaraj, Executive Director	9.58	12%##

^{*} Retired w.e.f. November 5, 2023.

- b) The median remuneration for the year 2023-24 is ₹ 9,20,988/-
- c) The percentage increase in the median remuneration of employees in the financial year: 5.16%
- d) The number of permanent employees on the rolls of Company: 2,172 (including subsidiaries)
- e) Average percentile increase already made in the salaries of employees other than the managerial personnel in the last financial year and its comparison with the percentile increase in the managerial remuneration and justification thereof and any exceptional circumstances for increase in the managerial remuneration:

Average percentile increase in remuneration is 5.16% for Employees and Managerial Personnel.

f) Affirmation that the remuneration is as per the remuneration policy of the Company:

Your Directors affirm that the remuneration is as per the remuneration policy of the Company.

For and on behalf of the Board

Place: Coimbatore Date: May 27, 2024 **Jairam Varadaraj** Managing Director DIN: 00003361

Anvar Jay Varadaraj Executive Director DIN: 07273942

[#] Retired w.e.f. April 10, 2024.

^{## 12%} with effect from April 2023. Mr. Anvar Jay Varadaraj remuneration was revised to 162% with effective from 23.10.2023 consequent to his movement from USA to India.

Annexure G

Disclosures in compliance with Regulation 14 of Securities and Exchange Board of India (Share Based Employee Benefits and Sweat Equity) Regulations, 2021

1. Disclosure in terms of the 'Guidance note on accounting for employee share-based payments' issued by ICAI:

The same has been disclosed in the notes to the financial statements which forms part of this Annual Report.

2. Material Changes in the Scheme:

No material change has been carried out during the financial year under review.

3. Diluted EPS on issue of shares pursuant to ESOP:

Not applicable as the Company does not propose to undertake a fresh issue of equity shares under the ESOP Plan.

4. Details related to Employee Stock Option Scheme (ESOP)

i. A description of each ESOS that existed at any time during the year, including the general terms and conditions of each ESOP, including:

Particulars	Details		
Date of shareholders' approval	January 31, 2020		
Total number of options approved under ESOP	31,69,090 (1% of paid-up capital)		
Vesting requirements	The options granted shall have a vesting period of not more than 3 years from the date of grant and all options granted shall vest as per the vesting schedule specified in the Grant Letter. The vesting of options shall be subject to the fulfilment of the terms and conditions mentioned in the Grant Letter		
Exercise price or pricing formula	 a. The Company had issued options at a grant price of ₹ 200.05 per equity share during the financial year 2019-20. During the financial year 2020-21, the Company issued bonus shares to its shareholders in the ratio of 1:1 and the benefit of the bonus issue was passed on to the eligible employees in terms of the ESOP scheme, resulting in the grant price being modified to ₹ 100.03/ The total number of options is 3,07,600. b. The Company had granted 4,74,300 options at a grant price of ₹ 225/-per equity share during the financial year 2021-22. c. The Company had granted 1,52,600 options at a grant price of ₹ 450/-per equity share during the financial year 2022-23. d. The Company had granted 1,75,900 options at a grant price of ₹ 430/-per equity share during the financial year 2023-24. 		
Maximum term of options granted	The maximum term of options granted will be for a period of 3 years.		
Source of shares	Secondary Acquisition		
Variation in terms of options	There has been no variation in the terms of the options during the year.		

ii. Method used to account for ESOP:

- The method used is "Fair value method". The fair value of stock options granted during the period has been measured using the Black Scholes option pricing model at the date of the grant.
- iii. Where the company opts for expensing of the options using the intrinsic value of the options, the difference between the employee compensation cost so computed and the employee compensation cost that shall have been recognized if it had used the fair value of the options shall be disclosed. The impact of this difference on profits and on EPS of the company shall also be disclosed:

Not applicable as Fair value method is followed.

iv. Option movement during the year

Particulars	Details
Number of options outstanding at the beginning of the period	5,22,000
Number of options granted during the year	1,75,900
Number of options forfeited/lapsed during the year	61,700
Number of options vested during the year	68,800
Number of options exercised during the year	1,39,400
Number of shares arising as a result of exercise of options	1,39,400
Money realized by exercise of options (INR), if scheme is implemented directly by the Company	NA
Loan repaid by the Trust during the year from exercise price received (₹)	4,13,49,214
Number of options outstanding at the end of the year	4,96,800
Number of options exercisable at the end of the year	NIL

- v. Weighted-average exercise prices and weighted-average fair values of options shall be disclosed separately for options whose exercise price either equals or exceeds or is less than the market price of the stock:

 Exercise price for options granted during the year: ₹ 430/-.
- vi. Employee wise details (name of employee, designation, number of options granted during the year, exercise price) of options granted:

C No	Name of the Employee	Designation	Number of options granted	Date of Vesting
				Date of Vesting
1	Jayakanthan R	Chief Financial Officer (up to March 18, 2024)	16,700	01/04/2026
2	Ambat Rajesh Premchandran	Director ISAAME (up to December 5, 2023) Options lapsed due to resignation.	14,500	01/04/2026
3	Ramesh Ponnuswami	Executive Director OSEA	10,300	01/04/2026
4	Venu Madhav K	Director - Technology	15,500	01/04/2026
5	Sriram S	Director - Special Project (up to September 30, 2023)	15,500	01/04/2026
6	Chris Ringlstetter	President Europe	9,500	01/04/2026
7	Bheemsingh Melchisedec D	Director - Operations	10,400	01/04/2026
8	Praveen Tiwari	Managing Director – ATS Elgi Limited	12,100	01/04/2026
9	Premendra	Chief Strategy Officer	4,200	01/04/2026
10	Nitesh Jain	Chief Human Resource Officer	6,000	01/04/2026
11	Brian Pahl	President USA	22,000	01/04/2026
12	Mohanraj A	VP – Quality	1,700	01/04/2026
13	Thomas Paulose	VP & Head-OFSAC	3,100	01/04/2026
14	Subodh Viswanathan Nair	VP – Information Technology	1,700	01/04/2026
15	Jayashankkar G	VP – Design & Development	2,000	01/04/2026
16	Ramesh Kumar G	VP – Portables	800	01/04/2026

S. No.	Name of the Employee	Designation	Number of options granted	Date of Vesting
17	Balaji R	VP - Maintenance Operations	1,600	01/04/2026
18	Salim P.R	VP - Special Projects (Motor)	4,100	01/04/2026
19	Arul William David P	VP – Supply Chain Management	2,000	01/04/2026
20	Mani Kumar K.V.R	Chief Financial Officer-North America	1,900	01/04/2026
21	Vijayakumar V.P	Head-Design – Ergo Design Private Limited	2,700	01/04/2026
22	Shyam Vasudevan	VP - Legal & Secretarial	3,300	01/04/2026
23	Anya Geraldine Dsouza	VP – Global Marketing	1,800	01/04/2026
24	Lalit Chaturvedi	VP – Organization Development & Talent MGT	4,100	01/04/2026
25	Subash Ramdoss	GM - Operations ME	3,900	01/04/2026
26	Gopalakrishnan N	GM & Head-Manufacturing (CCP)	600	01/04/2026
27	Mohd Khalid Saifullah	GM & Regional Head-Africa & Middle East	2,700	01/04/2026
28	Sekar K	Head-Operations – ATS Elgi Limited	1,200	01/04/2026
	TOTAL		1,75,900	

S. No.	Category of employees	Details
a.	Senior managerial personnel;	As given in the above table
b.	Any other employee who receives a grant in any one year of option amounting to 5% or more of option granted during that year	As given in the above table
C.	Identified employees who were granted option, during any one year, equal to or exceeding 1% of the issued capital (excluding outstanding warrants and conversions) of the company at the time of grant	NIL

- vii. A description of the method and significant assumptions used during the year to estimate the fair value of options including the following information.
 - a. The weighted-average values of share price, exercise price, expected volatility, expected option life, expected dividends, the risk-free interest rate and any other inputs to the model:

The Black Scholes option pricing model includes assumptions regarding dividend yields, expected volatility, risk free interest rates, and expected term to maturity which incorporate expected early exercise. The key inputs and assumptions used are as follows:

- i. Share Price: ₹ 463.95 (share price as on the grant date)
- ii. Exercise Price: ₹ 430.00
- iii. Expected Volatility: 49.20% (expected volatility was computed by computing the standard deviation of returns on share prices, for a term equal to the residual maturity of the option)
- iv. Option Life: 2.7195 years (expected life taken as the mid-point between the vesting date and exercise date, which is a period of 3 months)
- v. Expected Dividends: The dividend yield of 0.43% is determined based on the latest declared dividend of ₹ 2 per share.
- vi. Risk free Interest Rate: 7.17%
- b. The method used and the assumptions made to incorporate the effects of expected early exercise. None

- c. How expected volatility was determined, including an explanation of the extent to which expected volatility was based on historical volatility:
 - Expected Volatility: 49.20% (expected volatility was computed by computing the standard deviation of returns on share prices, for a term equal to the residual maturity of the option)
- d. Whether and how any other features of the option grant were incorporated into the measurement of fair value, such as a market condition:

The plan does not provide for change in the exercise price based on market conditions. All the features of the plan are considered in the measurement method as explained in (a) above.

5. Details related to Trust

i. General information on all schemes

S. No.	Particulars	Details
1	Name of the Trust	Elgi Equipments Limited Employee Stock Option Trust
2	Details of the Trustee(s)	Mr. B Balakrishnan and Mr. M Ramakrishnan
3	Amount of loan disbursed by Company during the year	₹ 21,79,42,960/-
4	Amount of loan outstanding (repayable to Company) as at the end of the year	₹ 30,00,00,000/-
5	Amount of loan, if any, taken from any other source for which Company/any Company in the group has provided any security or guarantee	NIL
6	Any other contribution made to the Trust during the year	NIL

ii. Brief details of transactions in shares by the Trust

S. No.	Particulars	Details
a.	Number of shares held at the beginning of the year	5,32,050
b.	Number of shares acquired during the year through	
	(i) primary issuance	Not applicable
	(ii) secondary acquisition, also as a percentage of paid up equity capital as at the end of the previous financial year, along with information on weighted average cost of acquisition per share	 1,57,100 shares representing 0.05% of the paid-up equity capital were acquired by the Trust in September 2023 at a weighted average cost of ₹ 508.09 per share. 2,32,000 shares representing 0.07% of the paid-up equity capital were acquired by the Trust on March 28, 2024, at a weighted average cost of ₹ 598.93 per share. However, the shares were credited to the account of the Trust only on April 2, 2024.
C.	Number of shares transferred to the employees/sold along with the purpose thereof	1,24,550 shares were transferred to employees pursuant to exercise of options. 69,400 shares were sold on behalf of the
		employees pursuant to exersale in respect of options exercised by the employees.

S. No.	Particulars	Details		
d.	Number of shares held at the end of the year	4,95,200		
		(An additional 2,32,000 shares purchased on		
		March 28, 2024, were credited to the account		
		of the Trust only on April 2, 2024)		

iii. In case of secondary acquisition of shares by the Trust

Number of Shares	As a percentage of paid-up equity capital as at the end of the year immediately preceding the year in which shareholders' approval was obtained
Held at the beginning of the year	0.167
Acquired during the year	0.050% of the shares were acquired in September 20230.073% of the shares were acquired on March 28, 2024
Sold during the year	0.039
Transferred to the employees during the year	0.022
Held at the end of the year	0.156 (An additional 0.073% of the shares acquired on March 28, 2024 were credited to the account of the Trust only on April 2, 2024)

For and on behalf of the Board

Place: Coimbatore Date: May 27, 2024 **Jairam Varadaraj**Managing Director
DIN: 00003361

Anvar Jay Varadaraj Executive Director DIN: 07273942

Annexure H

DRAFT - BUSINESS RESPONSIBILITY & SUSTAINABILITY REPORT 2023-24

Section A: General Disclosures

I. Details of the listed entity

1.	Corporate Identity Number (CIN)	L29120TZ1960PLC000351
2.	Name of the Listed Entity	Elgi Equipments Limited
3.	Year of incorporation:	1960
4.	Registered office address	ELGI Industrial Complex III,
		Trichy Road Singanallur,
		Coimbatore -641 005
5.	Corporate address:	ELGI Industrial Complex III,
		Trichy Road Singanallur,
		Coimbatore -641 005
6.	E-mail id:	<u>investor@elgi.com</u>
7.	Telephone:	0422-2589555
8.	Website:	www.elgi.com
9.	Financial year for which reporting is being done:	2023-24
10.	Name of the Stock Exchange(s) where shares are listed:	BSE Limited and the National Stock
		Exchange of India Ltd
11.	Paid-up Capital:	₹ 31,69,09,016/-
12.	Name and contact details (telephone, email address) of the person	Mr. Shyam Vasudevan,
	who may be contacted in case of any queries on the BRSR report:	Vice-President, Legal & Secretarial;
		M: 9790015547;
		E-Mail: shyamv@elgi.com
13.	Reporting boundary - Are the disclosures under this report made	Disclosures made in this report are
	on a standalone basis i.e. only for the entity) or on a consolidated	on a standalone basis and pertain
	basis (i.e. for the entity and all the entities which form a part of its	only to Elgi Equipments Limited
	consolidated financial statements, taken together).	("Elgi/Company").
14.	Name of assurance provider	
15.	Type of assurance obtained	

II. Products/services

16. Details of business activities (accounting for 90% of the turnover):

S. No. Description of Main Activity		Description of Business Activity	% of Turnover of the entity
1.	Manufacture of Air compressors	Electrical equipment, general purpose and special purpose machinery & equipment	100%

17. Products/Services sold by the entity (accounting for 90% of the entity's Turnover)

S. No.	Product/Service	NIC Code	% of total Turnover contributed
1.	Air Compressors	2813 - Manufacture of Compressors	100%

III. Operations

18. Number of locations where plants and/or operations/offices of the entity are situated:

Location	Number of plants	Number of offices	Total
National	5	2	7
International	Reported only for standalor	ne entity, i.e, ELGi Equipments	Ltd, India

19. Markets served by the entity:

a) Number of locations

Locations	Number
National (No. of States)	All states in India are served by the Company.
International (No. of Countries)	As the Company is reporting only for standalone India entity, we are not naming any other country, but the Company exports its products to more than 100 countries.

b) What is the contribution of exports as a percentage of the total turnover of the entity?

23% of the total turnover of Elgi Equipments Limited is export.

c) A brief on types of customers

The Air Compressors are used in all manufacturing and process industries heavily in their operations. Therefore, all industrial segments are being served.

IV. Employees

20. Details as at the end of Financial Year:

a) Employees and workers (including differently abled):

S.			Male		Female	
No.	Particulars	Total (A)	No. (B)	% (B/A)	No. (C)	% (C/A)
		EN	MPLOYEES			
1	Permanent (D)	856	795	93%	61	7%
2	Other than Permanent (E)	-	-	-	-	-
3	Total employees (D + E)	856	795	93%	61	7%
		W	VORKERS			
4	Permanent (F)	435	422	97%	13	3%
5	Other than Permanent (G)	85	56	66%	29	34%
6	Total workers (F + G)	520	478	92%	42	8%

b) Differently abled Employees and workers:

S.			Ma	ıle	Fen	nale
No.	Particulars	Total (A)	No. (B)	% (B/A)	No. (C)	% (C/A)
		E	MPLOYEES			
1	Permanent (D)	-	-	-	-	-
2	Other than Permanent (E)	-	-	-	-	-
3	Total employees (D + E)	-	-	-	-	-
			WORKERS			
4	Permanent (F)	1	1	100%	-	-
5	Other than Permanent (G)	-	-	-	-	-
6	Total workers (F + G)	1	1	100%	-	-

21. Participation/Inclusion/Representation of women

	Total (A)	No. and percentag		age of Females	
		No. (B)	% (B/A)		
Board of Directors	8	1	12.5		
Key Management Personnel	3	-	-		

22. Turnover rate for permanent employees and workers

(Disclose trends for the past 3 years)

	_	FY 2023-24 (Turnover rate in current FY)		FY 2022-23 (Turnover rate in previous FY)		FY 2021-22 (Turnover rate in the year prior to the previous FY)			
	Male	Female	Total	Male	Female	Total	Male	Female	Total
Permanent Employees	17%	1%	18%	14%	1%	15%	13%	0.5%	13.5%
Permanent Workers	7%	-	7%	7%	-	7%	12%	-	12%

V. Holding, Subsidiary and Associate Companies (including joint ventures)

23. (a) Names of holding/subsidiary/associate companies/joint ventures

C No.	Name of the holding/subsidiary/associate	Indicate whether holding/ Subsidiary/ Associate/Joint	% of shares held by listed	
S. No.		Venture	entity	entity? (Yes/No)
1	ELGI GULF FZE	Subsidiary	100	No
2	Elgi Compressors Do Brasil Imp E Exp Ltda	Subsidiary	100	No
3	Elgi Equipments Australia Pty Ltd	Subsidiary	100	No
4	Industrial Air Compressors Pty Ltd	Subsidiary	100	No
5	F.R.Pulford & Son Pty Ltd	Subsidiary	100	No
6	Advanced Air Compressors Pty Ltd	Subsidiary	100	No
7	Elgi Compressors Italy S.R.L	Subsidiary	100	No
8	Rotair SPA	Subsidiary	100	No
9	Elgi Compressors Europe S.R.L	Subsidiary	100	No
10	Elgi Compressors USA Inc	Subsidiary	100	No
11	Pattons Inc	Subsidiary	100	No
12	Pattons Medicals LLC	Subsidiary	100	No
13	PT Elgi Equipments Indonesia	Subsidiary	100	No
14	ATS Elgi Limited	Subsidiary	100	No
15	Adisons Precision Instruments Mfg.Co.Ltd	Subsidiary	100	No
16	Ergo Design Private Limited	Subsidiary	100	No
17	Elgi Compressors Southern Europe SRL	Subsidiary	100	No
18	Michigan Air Solutions LLC	Subsidiary	100	No
19	Elgi Compressors (M) SDN. BHD.	Subsidiary	100	No
20	Elgi Compressors Iberia S.L	Subsidiary	100	No
21	Elgi Compressors Nordics	Subsidiary	100	No
22	Elgi Compressors Eastern Europe SP. Z. O. O.	Subsidiary	100	No
23	Elgi Compressors France SAS	Subsidiary	100	No
24	Elgi Compressors UK and Ireland Limited	Subsidiary	100	No

S. No.	Name of the holding/subsidiary/associate companies/joint ventures (A)	Indicate whether holding/ Subsidiary/ Associate/Joint Venture	% of shares held by listed entity	initiatives of the listed
25	Elgi Gulf Mechanical and Engineering Equipment Trading LLC	Subsidiary	49	No
26	Pattons Of California LLC	Joint Venture	50	No
27	G3 Compressors LLC	Joint Venture	33.33	No
28	Gentex Air Solutions LLC	Joint Venture	33.33	No
29	Evergreen Compressed Air & Vaccum LLC	Joint Venture	50	No
30	Compressed Air Solutions of Texas LLC	Joint Venture	50	No
31	Pla Holding Company LLC	Joint Venture	50	No
32	CS Industrial Services LLC	Joint Venture	33.33	No
33	Elgi Sauer Compressors Ltd	Joint Venture	26	No
34	Industrial Air Solutions LLP	Associate	50	No
35	Elgi Compressors Vietnam LLC*	Subsidiary	100	No

^{*}Ceased to be a subsidiary with effect from January 9, 2024

VI. CSR Details

24. (i) Whether CSR is applicable as per section 135 of Companies Act, 2013: (Yes/No) Yes

(ii) Turnover (in ₹): 18,433.75 Mn (iii) Net worth (in ₹): 14,693.10 Mn

VII. Transparency and Disclosures Compliances

25. Complaints/Grievances on any of the principles (Principles 1 to 9) under the National Guidelines on Responsible Business Conduct:

			FY 2023-24 Current Financial	Year		FY 202 Previous Fina	
Stakeholder group from whom complaint is received	Grievance Redressal Mechanism in Place (Yes/No) (If Yes, then provide web-link for grievance redress policy)	Number of complaints filed during the year	Number of complaints pending resolution at close of the year	Remarks	Number of complaints filed during the year	Number of complaints pending resolution at close of the year	Remarks
Communities	No	None			None		
Investors (other than shareholders)	The Company does not have any investors other than shareholders	None			None		
Shareholders	Yes. Complaints received through SEBI SCORES platform and investor mail id of the Company is resolved within the prescribed timelines www.scores.gov.in/admin	None			None		
Employees and workers	Yes, through the Whistle blower Policy. https://www.elgi.com/in/ wp-content/uploads/2019/10/ Whistle-Blower-Policy.pdf	16	2	None	2	None	None
Customers	Through an intranet portal called "Customer Care Support" specially created for them. Hence, web link cannot be provided.	-	-	None	664	None	There are no open complaints unresolved which are serious in nature.
Value Chain Partners	Whistle Blower Policy https://www.elgi.com/in/wp- content/uploads/2019/10/ Whistle-Blower-Policy.pdf	3	-	None	None		
Other (please specify)		None			None		

ELGI EQUIPMENTS LIMITED

26. Overview of the entity's material responsible business conduct issues

Please indicate material responsible business conduct and sustainability issues pertaining to environmental and social matters that present a risk or an opportunity to your business, rationale for identifying the same, approach to adapt or mitigate the risk along-with its financial implications, as per the following format.

S.No.	Material issue identified	Indicate whether risk or opportunity (R/O)	Rationale for identifying the risk/opportunity	In case of risk, approach to adapt or mitigate	Financial implications of the risk or opportunity (Indicate positive or negative implications)
1	Climate Change Action	Risk	Stricter regulations and customer demand for sustainability necessitate ELGI's adaptation to low-carbon solutions to mitigate climate impact.	ELGI is addressing climate change action by developing cleaner technologies for its products (e.g., oil- free energy efficient compressors) and exploring renewable energy solutions to minimize environmental impact. Further, ELGi has taken a commitment to reduce their GHG Footprint by 28% by the year 2027.	Negative
2	Water Management	Opportunity	ELGI prioritizes water sustainability through the implementation of robust water management practices across our operations. This commitment minimizes our environmental footprint and ensures responsible water stewardship.	NA	Positive
3	Waste Management	Risk	ELGI prioritizes minimizing our environmental impact. We implement sustainable waste management practices across our operations, focusing on resource recovery and reduction.	Prioritizing resource recovery and embracing circular economy principles allows ELGI to establish a sustainable waste management system that minimizes environmental impact. We have achieved Zero waste to landfill by rerouting our wastes for recycling and reuse.	Negative

S.No.	Material issue identified	Indicate whether risk or opportunity (R/O)	Rationale for identifying the risk/opportunity	In case of risk, approach to adapt or mitigate	Financial implications of the risk or opportunity (Indicate positive or negative implications)
4	Product Stewardship	Opportunity	Sustainability is a core value throughout our business operations. We design and manufacture with a focus on responsible product lifecycles, including the use of eco-friendly materials, resource efficiency, and end-of-life solutions.	NA	Positive
5	Responsible Supply Chain	Risk	ELGI prioritizes a sustainable supply chain through strategic partnerships with environmentally responsible suppliers. We implement ethical sourcing practices throughout our material procurement process, minimizing our environmental footprint across the value chain.	We have initiated a sustainable supply chain program to assess social and environmental practices of our value chain partners. We generate local employment by engaging with local suppliers and service providers and actively develop and manage local supply chains around our manufacturing sites.	Negative
6	Occupational Health and Safety	Risk	ELGI's commitment to occupational health and safety is unwavering. Our Safety policy cultivates a risk-aware work environment, ensuring the well-being of our workforce.	ELGI prioritizes employee well-being and operational excellence through a comprehensive occupational health and safety program. This program fosters a safe and productive work environment for all our employees. We aim to ensure zero harm culture as part of our HSE Strategy.	Negative

S.No.	Material issue identified	Indicate whether risk or opportunity (R/O)	Rationale for identifying the risk/opportunity	In case of risk, approach to adapt or mitigate	Financial implications of the risk or opportunity (Indicate positive or negative implications)
7	Employee Wellbeing	Opportunity	Employee well-being goes beyond physical safety. It encompasses an integrated approach to physical, mental, and emotional health, fostering a productive and thriving workforce.	NA	Positive
8	Human Rights	Risk	ELGi values the dignity and fundamental rights of all employees and business partners. This includes promoting fair treatment, diversity, and equal opportunity within the workplace.	ELGI upholds human rights throughout its operations by fostering a diverse and inclusive workplace, implementing policies against discrimination and harassment, and ensuring fair treatment for all employees.	Negative
9	Social Responsibility	Opportunity	ELGI recognizes its social responsibility, striving to be a positive influence through sustainable practices, ethical operations, and a commitment to the wellbeing of its employees and communities.	NA	Positive
10	Customer Centricity	Opportunity	ELGI puts the customer first by designing innovative compressed air solutions that meet their specific needs and offering exceptional service throughout the product lifecycle, maximizing customer satisfaction, and building long-term loyalty.	NA	Positive

S.No.	Material issue identified	Indicate whether risk or opportunity (R/O)	Rationale for identifying the risk/opportunity	In case of risk, approach to adapt or mitigate	Financial implications of the risk or opportunity (Indicate positive or negative implications)
11	Economic Performance	Opportunity	ELGi's economic performance reflects its financial health, measured by factors like profitability, revenue growth, and investor returns. This performance determines the company's ability to invest in growth, innovation, and sustainability initiatives.	NA	Positive
12	Confidentiality	Risk	ELGi maintains a culture of confidentiality by safeguarding sensitive information through secure systems and employee training, protecting Company secrets.	ELGI safeguards confidentiality through a multi-layered approach, including robust data security protocols and employee training programs that emphasize information protection and ethical handling of sensitive data.	Negative
13	Ethics and Integrity	Opportunity	ELGI prioritizes ethical conduct in all business interactions, fostering a culture of integrity and transparency for its employees, suppliers, and customers. This commitment builds trust and ensures responsible decision-making at every level.	NA	Positive
14	Accountability	Risk	ELGI takes ownership of its social and environmental impact by adhering to high ethical standards and fostering a culture of transparency and responsibility throughout its operations.	ELGI fosters a culture of transparency and accountability by implementing robust governance practices, maintaining open communication with stakeholders, and holding itself responsible for its social and environmental impact.	Negative

S.No.	Material issue identified	Indicate whether risk or opportunity (R/O)	Rationale for identifying the risk/opportunity	In case of risk, approach to adapt or mitigate	Financial implications of the risk or opportunity (Indicate positive or negative implications)
15	Brand Strategy	Opportunity	ELGi cultivates a leadership position in the global compressed air industry through a brand strategy emphasizing innovation, customer- centric solutions, and a commitment to "Always Better."	NA	Positive
16	Diversity and Inclusion	Opportunity	ELGI values a diverse and inclusive workplace, fostering a collaborative environment where talents from various backgrounds can thrive and contribute to the company's success.	NA	Positive
17	Training and Talent Development	Opportunity	ELGI invests in empowering our workforce through continuous training and development programs. This fosters a culture of lifelong learning, ensuring we have a future-proof talent pool equipped for sustained success.	NA	Positive
18	Transparency	Risk	ELGI prioritizes transparency by openly disclosing its operations, performance, and sustainability efforts, fostering trust with stakeholders, and demonstrating its commitment to ethical conduct.	ELGi's commitment is reflected in regular reporting on environmental, social, and governance (ESG) initiatives, financial performance, and corporate governance practices.	Negative

Section B: Management And Process Disclosures

This section is aimed at helping businesses demonstrate the structures, policies and processes put in place towards adopting the NGRBC Principles and Core Elements.

The National Guidelines for Responsible Business Conduct (NGRBC) as prescribed by the Ministry of Corporate Affairs advocates nine principles referred to as P1-P9 as given below:

P1	Business ethics	Business should conduct and govern themselves with integrity, ethics, transparency, and accountability
P2	Product responsibility	Businesses should provide goods and services in a manner that is sustainable and safe
P3	Wellbeing of employees	Businesses should promote the well-being of all employees, including those in value chain
P4	Stakeholder engagement	Businesses should respect the interests of and be responsive towards all the stakeholders
P5	Human rights	Businesses should respect and promote human rights
P6	Environment	Business should respect, protect, and make efforts to restore the environment
P7	Public policy	Businesses, when engaged in influencing public and regulatory policy, should do so in a responsible and transparent manner
P8	CSR	Businesses should support inclusive growth and equitable Development
P9	Customer relations	Businesses should engage with and provide value to their customers and consumers in a responsible manner

Disclosure Questions	P 1	P 2	Р3	P 4	P 5	P 6	P 7	P 8	P 9
P	olicy an	d mana	gement	process	es				
1. a. Whether your entity's policy/policies cover each principle and its core elements of the NGRBCs. (Yes/No)	Y	Υ	Y	Y	Y	Y	-	Y	Y
b. Has the policy been approved by the Board? (Yes/No)	Y	N	N	N	Y	N	-	Y	N
c. Web Link of the Policies*, if available	*Please see below for details								
2. Whether the entity has translated the policy into procedures. (Yes/No)	Work In Progress								
3. Do the enlisted policies extend to your value chain partners? (Yes/No)	Y	N	N	N	N	N	-	N	N
4. Name of the national and international codes/certifications/labels/standards (e.g. Forest Stewardship Council, Fairtrade, Rainforest Alliance, Trustee) standards (e.g. SA 8000, OHSAS, ISO, BIS) adopted by your entity and mapped to each principle.	certificISOISOISOISOISO	ations 9 9001: 2 14001: 2 45001: 50001: 22000:	such as: 015 2015 2018 2018	oles, the	Compan	y has into	ernation	al standa	ırd

ANNEXURE H ELGI EQUIPMENTS LIMITED

Disclosure Questions	P 1	P 2	P 3	P 4	P 5	P 6	P 7	P 8	P 9
	 CE ASI SOI Mo SP\ UL- DO Mo NB AD ISI SOI Gat Inn 	Marking ME for P NCAP fo dule HCUL for SH for P dule H - for Pres 2000 - for Bore L for Al con/Ivor een prod netro ce	for EPS, ressure r All ELG PED for essure Tar MERKBL well cor l ELGi Py cost uct certi	AT W0 for an arroducts fication of a Brazi	ls – Euro SA es – Nige e Tank – ope JSA Malaysia Fank – E or Found s – India – Kenya	ria Europe urope ry Mater		·	li Arabia
5. Specific commitments, goals and targets set by the entity with defined timelines, if any.	Refer	note bel	ow #						
6. Performance of the entity against the specific commitments, goals and targets along-with reasons in case the same are not met.	-								
Go	vernan	ce, leade	rship an	d oversi	ght				
7. Statement by director responsible for the business responsibility report, highlighting ESG related challenges, targets and achievements (listed entity has flexibility regarding the placement of this disclosure).	recogroperate ensuring In responding the second workpure of the second report understanding the second report the second	nize the tions. The ng work onse, we targets lace safeces. Three significatively recently recently recently recently recently recently the lable inconsecute outside the secore outside the secore outside inconsecute secore outside inconsecute outs	pressing lese chal place sa e have se encompety meas ough decont stride lucing cant technidents to	npany's to ESG-relate lenges in fety, and et ambiticass reduce sures, and dicated et es in achicated en ologies, von em ologies, von enhance tment to progress	ted chanclude maintain ous targeting our discount of the contraction o	llenges faitigating ning ething ething sust and strateges objections the control of the control	acing ou enviror cal sup ive posi ootprin ainable gic inves ctives. F the impl usly stri ty. Thes iness pr	ur manuf nmental i ply chair tive cha t, enhand sourcing stments, for instar ementat ving for e achiev actices a	facturing impacts, is. inge. cing g we have nce, we're ion of zero ements and pave
8. Details of the highest authority responsible for implementation and oversight of the Business Responsibility policy(ies).	Jairam	ı Varada	ıraj, Man	aging Dir	ector				
9. Does the entity have a specified Committee of the Board/Director responsible for decision making on sustainability related issues?	Jairam	Varada	iraj, Man	aging Dir	ector				

ANNUAL REPORT 2023-24

(Yes/No). If yes, provide details.

* Web Link of the Policies

	Principle	Policies required under the Principle	Policies available with ELGi
P1	Business should conduct and govern	Elgi Code of Business Conduct and Business Ethics	Elgi Code of Business Conduct and Business Ethics <u>Elgi-Code-of-Conduct-Business-Ethics.pdf</u>
	themselves with integrity, ethics,	Whistle Blower Policy	Whistle Blower Policy Whistle-Blower-Policy.pdf (elgi.com)
	transparency, and accountability	Policy for Determining Materiality of Events Anti-Bribery and	Policy for Determining Materiality of Events https://www.elgi.com/in/wp-content/uploads/2019/05/Policy-for-determining-
		Anti-Corruption Policy	Materiality-of-Events.pdf
		Anti-Money Laundering Policy	Supplier code of conduct https://www.elgi.com/in/wp-content/
		Anti-Slavery and Anti-Human Trafficking Statement	uploads/2022/10/02-Supplier-Code-of-Conduct.pdf
		Integrity Policy	Policy on Human rights policy
		Code of Conduct for Employees	https://www.elgi.com/in/wp-content/uploads/2022/10/01-Policy-On-Human-Rights.pdf
			Anti-bribery policy https://www.elgi.com/in/wp-content/uploads/2022/10/03-Anti-Bribery-Policy.pdf
P2	Product	Energy Policy	Energy Policy
	responsibility	Quality policy	https://www.elgi.com/in/wp-content/uploads/2019/12/Energy-Policy.pdf
		Health, Safety and Environment Policy	Quality policy https://www.elgi.com/in/wp-content/uploads/2019/12/Quality-policy.pdf
			Health, Safety and Environment Policy https://www.elgi.com/in/wp-content/uploads/2019/12/HSE-Policy.pdf
Р3	Wellbeing of employees	Whistle Blower Policy	Whistle Blower Policy Whistle-Blower-Policy.pdf (elgi.com)
	employees	Equal Employment Opportunity Policy	Equal Employment Opportunity Policy
		Employee Loan Policy	Employee Loan Policy
		Employee Health Check up Policy	Employee Health Check up Policy
			(Other than first one, other policies are available in the Company's intranet)
P4	Stakeholder engagement	Corporate Social Responsibility Policy	Corporate Social Responsibility Policy <u>CSR-Policy.pdf (elgi.com)</u>
		Dividend Policy	Dividend Policy <u>Dividend-Policy.pdf (elgi.com)</u>
		Elgi Code of Business Conduct and Business Ethics	Elgi Code of Business Conduct and Business Ethics Elgi-Code-of-Conduct-Business-Ethics.pdf Supplier Code of Conduct

	Principle	Policies required under the Principle	Policies available with ELGi
P5	Human rights	Human Rights Policy	Human Rights Policy
		Policy against sexual harassment	https://www.elgi.com/in/wp-content/uploads/2022/10/01-Policy-On-Human-Rights.pdf
			Policy against sexual harassment https://intranet.elgi.com/elgi-info/employee-orientation/policies/Elgi sexual harrassment-policy Sep 2020.pdf
P6	Environment	Health, Safety and Environment Policy Energy Policy Quality Policy	Health, Safety and Environment Policy https://www.elgi.com/in/wp-content/ uploads/2019/12/HSE-Policy.pdf Energy Policy https://www.elgi.com/in/wp-content/ uploads/2019/12/Energy-Policy.pdf
			Quality policy https://www.elgi.com/in/wp-content/uploads/2019/12/Quality-policy.pdf
P7	Public policy		The Company does not directly engage in lobbying or advocacy activities and hence, does not have a specific policy for this purpose.
P8	CSR	Corporate Social Responsibility Policy	Company's Corporate Social Responsibility policy to the maximum extent possible encompasses activities focused on education and the marginalized and vulnerable sections of the society. Company contributes to the overall development with a specific focus on disadvantaged, vulnerable and marginalized communities Corporate Social Responsibility Policy
			Corporate Social Responsibility Policy CSR-Policy.pdf (elgi.com)
P9	Customer relations	The Company believes that businesses should engage with customers and provide value in a	The Company has an on-line system of addressing customer complaints that are attended to promptly.
		responsible manner.	The Company has a strong customer care system in place with clear benchmarked targets for on time and reliable resolution with built escalation process. Since the complaints redressal mechanism is an on-going process, the number of complaints at any given point in time may not convey the correct picture. The Company strives to resolve all complaints to the satisfaction of its customers. For a Company of this size, the number of consumer cases are very minimal.

ESG goals and targets

Focus Area/Goals	Targets	Initiatives	Performance of the Entity
Env	ironment		
CO2 emission reduction by 28% in 2027	CO2 emission reduction from 900 Kg Co2/Mn of Sale to 650 Kg Co2/Mn of Sale by 2027	 4 MW Solar Plant renewable energy will be utilized. 16 HSD forklifts are planned to be replaced with electrical forklifts. Mechanical Generators are planned to be executed to test the compressors with various volts and Hertz for LEP/OFSAC Compressors 7 MW Dedicated grid lines are planned to be installed to eliminate the DG Set operations for all manufacturing plants especially for Grid Power cut 	55% reduction in carbon intensity achieved in line with 2026-27 target "Performance of the entity" calculation needs to be shared with us for calculation (Co2 emission and freshwater consumption)
Fresh water consumption reduction by 50% in 2027	Fresh water reduction from 2.20 KL/Mn of Sale to 1.10 KL/Mn of Sale	 Increase the share ratio of ground water to third party water, by using more water from government sources Rain-water harvesting for gardening purpose ETP treated water usage in gardening Rain-water harvesting water can be filtered and used for internal application of 1947 KL/year which contributes 50% reduction of intake third party water Application of water efficient aerators in conventional taps Implementation of dish washers Increasing the rain-water harvesting storage 	Fresh water use was reduced by 4% inline with 2026-27 target
Lead a technology driven transformation	Technology Product Innovation Availability of HFO based dryers in ELGi product range by 2030 Enhancement of existing products	 Continual product improvements to reduce lifecycle cost Increase in life of oil filter by 2X All manufacturing plants are certified for ISO 14024:2018 Standards (Green product certification) 	 In line with our target to achieve 80% of product range availability of HFO based dryers, we have developed and launched our HFO based dryers this year Achieved energy efficiency of more than 5% in across 43% of compressor portfolio
Foundry waste sand Zero land fill (ZLF)	Waste Recycle -Foundry Waste Sand 225 Kg of foundry waste sand generation/Ton of casting used as a Bi-product (Solid blocks, bricks, concrete blocks)	 Sustain the efforts of brick making and support community development initiatives Utilizing the wastes and for RCC concrete application Converting and utilizing for interlock bricks 	We have significantly achieved our target of zero waste to landfill

ANNEXURE H ELGI EQUIPMENTS LIMITED

Focus Area/Goals	Targets	Initiatives	Performance of the Entity
	Social		•
Aiming LTIFR -Zero Sustaining an employee centric work culture	Lost Time injury frequency rate (LTIFR) LTIFR reduced from 0.69 to Zero Employee Experience Enabling best in	 Identification and mitigation of HIRA (Hazard Identification and Risk Assessment) All manufacturing plants are certified for ISO 45001:2018 Standards (Safety Management System) except motor plant Separate Safety syllabus included in EVTS batch and conducting classes Sustain the practice of identification and mitigation of HIRA Safety tag system needs to be executed for SMT in shop floor at Sunrise meet Identify the safety training need for workforce on a regular basis Create awareness among employees on safety and accident Hot spots through training and safety circles Periodical Senior Management review Proactive Grievance redressal process Employee Engagement program 	 This year we have achieved 1.28 LTIFR and gradually progressing towards achieving our target We have surpassed the industry standard and achieved 79% culture
Societal development through high-quality education for the economically challenged	class work culture by sustaining and improving culture survey score to 80% by 2024 (industry standard of 73%) Achieve academic excellence by improving subject average marks year on year in Std XII Board examinations Academic development through building competencies that enable achievement of high average of total marks year on year in Std XII Board examinations To increase the proportion of children from low income families year on year	 Two-way communication High emphasis on adherence to values The school attracts and retains teachers by benchmarking salaries to Govt scales Continuous development of teacher capabilities Inclusive, holistic education, focusing on all round development of every child One time investment in world class infrastructure Limiting class sizes to enable better teacher-student interactions Free education for orphan children and children whose parents lost their jobs to covid Scholarships for meritorious students from low income families 	 Achieved an average of 82 marks against the target of 81 marks in Science Stream and 90 marks against the target of 81 marks in Arts Stream Achieved an average of 84 marks against the target of 81 marks in Science Stream and 88 marks against the target of 83 marks in Science Stream and 88 marks against the target of 83 marks in Arts Stream 5% increase of children from low income families

Focus Area/Goals	Targets	Initiatives	Performance of the Entity
Equip employees with the knowledge and skills to be #alwaysbetter	Employee Training Address the identified training needs of office employees by deploying appropriate training initiatives by 2024 Equip shop floor employees with identified skill enhancements and support upskilling	 Roll out of LMS to bring in more effectiveness in L & D cycle. Create culture of self-learning thru WBTs Sharing of book summaries every fortnight 	 This year our training man-days per employee per year stands at 2.97 We have identified and trained our shopfloor employees on areas of upskilling and our training man-days stands at 3.94 per employee per year
Stay committed to Human Rights	Human Rights Cognizance To create company-wide awareness and organise Human Rights training programs by 2023	 Strengthening the culture to ensure the equality among all the employees globally irrespective of their gender, religion, race, region etc Effective implementation of whistle blower policy and sexual harassment policy Abiding by the law - Non-discrimination, Non-employment of child labour, adherence to Minimum wages, Environment related aspects 	We have achieved and aim to sustain100% training of employees on Human Rights
Building a diversified workforce	Gender Diversity By 2030, increase representation of women in the office workforce by 20%	 ELGi has a gender-neutral hiring policy Recruitment plan to have diversified workforce in the organization 	Our staff category gender diversity is 8%
Gov	/ernance		
Sustaining an ethical business environment for stakeholders	100% Compliance – Applicable Laws Target is to be compliant with all applicable laws to the extent that the company is not exposed to any major penalties or risks Target is also to abide by the non-bribery, anti-corruption policy of the company Code of Conduct 100% supplier compliance with ELGi's Business Code of Conduct by x date	 No known incidents of non-bribery and anti-corruption at present Updating the checklists periodically Having clear cut timelines for stakeholders for closing non-compliant items with minimum/ no liability to the company Supply chain is expected to accept and follow Elgi's code of conduct 	 We are compliant to all applicable laws and there have been no major risks or penalties to the Company 100% identified suppliers have signed the ELGi's Business Code of conduct

Focus Area/Goals	Targets	Initiatives	Performance of the Entity
Inclusive ESG Governance	ESG Review Mechanism To formalise 'monitor and review system' of the ESG performance at regular intervals Environment & Social Recommendations To implement feedback/ recommendation on 'E' & 'S' aspects from proxy advisors/ investors/analysts ESG Rating To constantly improve ESG ratings/score YoY	 Effective, accountable and transparent governance at all levels Ensuring responsive, inclusive, participatory and representative decision-making at all levels ELGi has a gender-neutral hiring policy 	 We conducted 2 Steer-co meetings to discuss the ESG progress We have established a mechanism to implement feedback from proxy advisors/ investors/analysts We are working towards implementing initiatives that will improve our ESG ratings

10. Details of Review of NGRBCs by the Company:

	by D	Indicate whether review was undertaken by Director/Committee of the Board/Any other Committee					Frequency (Annually/Half yearly/ Quarterly/Any other - please specify)											
Subject for Review	P 1	P 2	P 3	P 4	P 5	P 6	P 7	P 8	P 9	P 1	P 2	P 3	P 4	P 5	P 6	P 7	P 8	P 9
Performance against above policies and follow up action	Yes,	by th	ne Ma	ınagi	ng Di	recto	r			Ann	ually							
Compliance with statutory requirements of relevance to the principles, and, rectification of any non-compliances	Yes,	by th	ne Au	dit Co	ommi	ttee	of the	e Boa	rd	Qua	rterly	/						

11. Has the entity carried out independent assessment/evaluation of the working of its policies by an external agency? (Yes/No). If yes, provide name of the agency

P 1	P 2	P 3	P 4	P 5	P 6	P 7	P 8	P 9
No								

12. If answer to question (1) above is "No" i.e. not all Principles are covered by a policy, reasons to be stated:

Questions	P 1	P 2	P 3	P 4	P 5	P 6	P 7	P 8	P 9
The entity does not consider the Principles material to its					-				
business (Yes/No)									
The entity is not at a stage where it is in a position					YES				
to formulate and implement the policies on specified									
principles (Yes/No)									
The entity does not have the financial or/human and					-				
technical resources available for the task (Yes/No)									
It is planned to be done in the next financial year (Yes/No)	-								
Any other reason (please specify)				,	-	,			

Section C: Principle Wise Performance Disclosure

This section is aimed at helping entities demonstrate their performance in integrating the Principles and Core Elements with key processes and decisions. The information sought is categorized as "Essential" and "Leadership". While the essential indicators are expected to be disclosed by every entity that is mandated to file this report, the leadership indicators may be voluntarily disclosed by entities which aspire to progress to a higher level in their quest to be socially, environmentally and ethically responsible.

PRINCIPLE 1 BUSINESSES SHOULD CONDUCT AND GOVERN THEMSELVES WITH INTEGRITY, AND IN A MANNER THAT IS ETHICAL, TRANSPARENT AND ACCOUNTABLE.

Essential Indicators

1. Percentage coverage by training and awareness programmes on any of the Principles during the financial year:

Segment	Total number of training and awareness programmes held	Topics/principles covered under the training and its impact	% age of persons in respective category covered by the awareness programmes
Board of Directors	3	POSH - Prevention of sexual harassment at workplace	100%
Key Managerial Personnel	160	2. ELGi Business conduct and ethics3. Information Security awareness4. ESG: Human Rights	100%
Employees other than BoD and KMPs		 5. PEP - Personal Effectiveness Program 6. The art of sales negotiations 7. Environmental sustainability 	
Workers		8. Talent Management: People Managerial capability building programs	

2. Details of fines/penalties/punishment/award/compounding fees/settlement amount paid in proceedings (by the entity or by directors/KMPs) with regulators/law enforcement agencies/judicial institutions, in the financial year, in the following format (Note: the entity shall make disclosures on the basis of materiality as specified in Regulation 30 of SEBI (Listing Obligations and Disclosure Obligations) Regulations, 2015 and as disclosed on the entity's website):

		Mon	etary		
	NGRBC Principle	Name of the regulatory/ enforcement agencies/judicial institutions	Amount (In INR)	Brief of the Case	Has an appeal been preferred? (Yes/No)
Penalty/Fine			NIL		
Settlement					
Compounding fee					
		Non-M	onetary		
	NGRBC Principle	Name of the regulatory/ enforcement agencies/judicial institutions	Brief of the Case	Has an appeal bee (Yes/No)	en preferred?
Imprisonment			NIL		
Punishment					

3. Of the instances disclosed in Question 2 above, details of the Appeal/Revision preferred in cases where monetary or non-monetary action has been appealed.

Case Details	Name of the regulatory/enforcement agencies/judicial institutions
NIL	NIL

4. Does the entity have an anti-corruption or anti-bribery policy? If yes, provide details in brief and if available, provide a web-link to the policy.

Yes. The Anti-Bribery Policy prohibits bribery of government officials as well as private sector, including the offering, promising, authorizing or providing anything of value to any customer, business partner, vendor or other third party in order to induce or reward the improper performance of an activity connected with the Company's business. Web-link to the policy is https://www.elgi.com/in/wp-content/uploads/2022/10/03-Anti-Bribery-Policy.pdf

5. Number of Directors/KMPs/employees/workers against whom disciplinary action was taken by any law enforcement agency for the charges of bribery/corruption:

	FY 2023-24	FY 2022-23
	(Current Financial Year)	(Previous Financial Year)
Directors	NIL	NIL
KMPs		
Employees		
Workers		

6. Details of complaints with regard to conflict of interest:

	FY 2023-24 (Current Financial Year)			FY 2022-23 us Financial Year)
	Number	Remarks	Number	Remarks
Number of complaints received in relation to issues of Conflict of Interest of the Directors	NIL	NIL	NIL	NIL
Number of complaints received in relation to issues of Conflict of Interest of the KMPs				

7. Provide details of any corrective action taken or underway on issues related to fines/penalties/action taken by regulators/law enforcement agencies/judicial institutions, on cases of corruption and conflicts of interest.

No fines/penalties/actions were imposed by regulators/law enforcement agencies or judicial institutions on cases related to corruption and conflicts of interest.

8. Number of days of accounts payables ((Accounts payable *365)/Cost of goods/services procured) in the following format:

	FY 2024 Current financial Year	FY 2023 Previous financial Year
Number of days of accounts payables	70 days	67 days

9. Open-ness of business

Provide details of concentration of purchases and sales with trading houses, dealers, and related parties alongwith loans and advances & investments, with related parties, in the following format

		FY 2024	FY 2023		
Parameter	Metrics	Current financial Year	Previous financial Year		
Concentration of Purchases	a. Purchases from trading houses as % of total purchases	17%	16%		
	b. Number of trading houses where purchases are made from	260	248		
	c. Purchases from top 10 trading houses as % of total purchases from trading houses	55%	56%		
Concentration of Sales	a. Sales to dealers/distributors as % of total sales	49%	44%		
	b. Number of dealers/distributors to whom sales are made	102	94		
	c. Sales to top 10 dealers/distributors as % of total sales to dealers/distributor	-	-		
Share of RPTs in	a. Purchases (Purchases with related parties/Total Purchases)	42.90 Million	28.68 Million		
	b. Sales (Sales to related parties/ Total Sales)	3,735.18 Million	4,223.36 Million		
	c. Loans & advances (Loans & advances given to re-lated parties/Total loans & advances)	-	-		
	d. Investments (Investments in related parties/Total Investments made)	-	-		

Leadership Indicators

1. Awareness programmes conducted for value chain partners on any of the Principles during the financial year:

Total number of awareness programmes held	Topics/principles covered under the training	% age of value chain partners covered (by value of business done with such partners) under the awareness programmes
	NIL	

2. Does the entity have processes in place to avoid/manage conflict of interests involving members of the Board?

(Yes/No) If Yes, provide details of the same.

Yes, the Company has a policy for Determining Related Party Transactions to ensure that there is no conflict of interest inflicting any apprehension in the minds of its stakeholders, the Company's Board, which may arise during the course of its business activities. The same is available at https://www.elgi.com/in/wp-content/uploads/2019/05/Related-Party-Transactions-Policy.pdf.

Related party transactions are entered with the prior approval of Audit Committee. All related party transactions are at arm's length and in the ordinary course of business. Further, the Company also has a Code of Conduct in place for Directors, Senior Management, and Independent Directors, which affirms them to disclose the potential conflicts of interest that they may have regarding any matters that may come before the Board. The Directors disclose their interest in other entities annually and as and when there are changes, and the same is noted by the Board.

ANNEXURE H ELGI EQUIPMENTS LIMITED

PRINCIPLE 2: BUSINESSES SHOULD PROVIDE GOODS AND SERVICES IN A MANNER THAT IS SUSTAINABLE AND SAFE

Essential Indicators

 Percentage of R&D and capital expenditure (capex) investments in specific technologies to improve the environmental and social impacts of product and processes to total R&D and capex investments made by the entity, respectively.

	FY 2023-24 (Current Financial Year)		Details of improvements in environmental and social impacts
R&D	43%	23%	Specific Power Consumption (SPC) improved more than 5% in 43% of machines. This will lower the overall energy consumption.
Capex	58%	53%	Refrigerant Air Driers replacing Hydro Fluro Carbons (HFC) based refrigerants with Hydro Fluro-Olefins (HFO) refrigerants developed and launched.

2. a. Does the entity have procedures in place for sustainable sourcing?

ELGi always advocates for sustainable supply chain. Vendors/service providers are encouraged to follow management practices outlined in international standards such as ISO 9001 and ISO 14001. Further, the company plans to create a sustainable sourcing policy.

- b. If yes, what percentage of inputs were sourced sustainably? Not Applicable
- 3. Describe the processes in place to safely reclaim your products for reusing, recycling and disposing at the end of life, for
 - a. Plastics (including packaging)
 - b. E-waste
 - c. Hazardous waste and
 - d. other waste.

Minimum quantities of e-waste, hazardous wastes that are generated are disposed off as per prescribed Rules and Regulations.

4. Whether Extended Producer Responsibility (EPR) is applicable to the entity's activities (Yes/No). If yes, whether the waste collection plan is in line with the Extended Producer Responsibility (EPR) plan submitted to Pollution Control Boards? If not, provide steps taken to address the same.

Applicable -EPR Registration done for Head Office.

PRINCIPLE 3: BUSINESSES SHOULD RESPECT AND PROMOTE THE WELL-BEING OF ALL EMPLOYEES, INCLUDING THOSE IN THEIR VALUE CHAINS

Essential Indicators

1. a. Details of measures for the well-being of employees:

	% of employees covered by										
Category	Total Health (A) insuran				Maternity benefits		Paternity Benefits		Day Care facilities		
		Number (B)	%	Number	%	Number	%	Number	%	Number	% (F/A)
			(B/A)	(C)	(C/A)	(D)	(D/A)	(E)	(E/A)	(F)	
				Pe	ermane	nt employe	es				
Male	795	795	100%	795	100%	NA	NA	-	-	795	100%
Female	61	61	100%	61	100%	61	100%	-	-	61	100%
Total	856	856	100%	856	100%	61	100%	-	-	856	100%
			,	Other tl	nan Per	manent en	ıployee	S			
Male						NIL					
Female											
Total											

b. Details of measures for the well-being of workers:

	% of employees covered by										
Category	Total (A)			Accident insurance		Maternity benefits		Paternity Benefits		Day Care facilities	
		Number	lumber %	Number	%	Number	%	Number	%	Number	%
		(B)	(B/A)	(C)	(C/A)	(D)	(D/A)	(E)	(E/A)	(F)	(F/A)
				Pe	ermanei	nt employe	ees				
Male	422	422	100%	422	100%	NA	NA	-	-	422	100%
Female	13	13	100%	13	100%	13	100%	-	-	13	100%
Total	435	435	100%	435	100%	13	100%	-	-	435	100%
			,	Other tl	nan Per	manent en	nployee	S			
Male	56	56	100%	56	100%	NA	NA	-	-	56	100%
Female	29	29	100%	29	100%	29	100%	-	-	29	100%
Total	85	85	100%	85	100%	29	100%	-	-	85	100%

c. Spending on measures towards well-being of employees and workers (including permanent and other than permanent) in the following format

	FY 2024 Current financial Year	FY 2023 Previous financial Year
Cost incurred on wellbeing measures as	5.29%	5.12%
a % of total revenue of the company		

ELGI EQUIPMENTS LIMITED

2. Details of retirement benefits, for Current FY and Previous Financial Year

	(Cı	FY 2023-24 urrent Financial Year	FY 2022-23 (Previous Financial Year)			
Benefits	No. of employees covered as a % of total employees	No. of workers covered as a % of total workers	Deducted and deposited with the authority (Y/N/N.A.)	No. of employees covered as a % of total employees	No. of workers covered as a % of total workers	Deducted and deposited with the authority (Y/N/N.A.)
PF		100%	Υ		100%	Υ
Gratuity						
ESI						
Others		NIL			NIL	

3. Accessibility of workplaces

Are the premises/offices of the entity accessible to differently abled employees and workers, as per the requirements of the Rights of Persons with Disabilities Act, 2016? If not, whether any steps are being taken by the entity in this regard.

We continue improving the infrastructure at all our campuses to enable universal access for persons with disabilities. Ramps are being made available for easy access to work places; specially designed rest rooms; wheel chairs on calls.

4. Does the entity have an equal opportunity policy as per the Rights of Persons with Disabilities Act, 2016? If so, provide a web-link to the policy

Yes.

Yes, Elgi has an equal opportunity policy as per the Rights of Persons with Disabilities Act, 2016. As an inclusive employer, Elgi actively encourages the recruitment, development, and retention of people with disabilities, provides equal opportunity in the workplace, and is committed to providing a safe, accessible, and healthy work environment.

Equal Opportunity policy is available in the intranet.

5. Return to work and Retention rates of permanent employees and workers that took parental leave

	Permanen	t employees	Permanent workers			
Gender	Return to work rate Retention rate		Return to work rate	Retention rate		
Male	NA	NA		NA		
Female	NA	NA		NA		
Total	NA	NA		NA		

6. Is there a mechanism available to receive and redress grievances for the following categories of employees and worker? If yes, give details of the mechanism in brief.

	Yes/No (If Yes, then give details of the mechanism in brief)
Permanent Workers	Whistle Blower link -Employee can post their grievance
Other than Permanent Workers	in the link communicated through awareness sessions; the committee will redress the grievances as per the
Permanent Employees	policy guidelines.
Other than Permanent Employees	Employee Communication Meeting- this is open meeting where employee can raise grievance directly to MD.
	Suggestion Box- Boxes are kept in the common places viz. canteen, etc. where employee drop their grievances with or without mentioning their names; the committee will communicate the grievance and status in the employee communication meeting.
	Performance Management Feedback - the link is communicated to Permanent employees after release of increment every year. The individuals are posted on the status of the feedback by HR.

7. Membership of employees and worker in association(s) or Unions recognised by the listed entity:

	I	FY 2023-24		FY 2022-23				
	(Curre	nt Financial Year)		(Previo	(Previous Financial Year)			
Category	Total employees/ workers in respective category (A)	No. of employees/ workers in respective category, who are part of association(s) or Union (B)	% (B/A)	Total employees/ workers in respective category (C)	No. of employees/ workers in respective category, who are part of association(s) or Union (D)	% (D/C)		
Total Permanent Employees	None			None				
- Male								
- Female								
Total Permanent Workers								
- Male								
- Female								

ELGI EQUIPMENTS LIMITED

8. Details of training given to employees and workers:

		FY 2023-24 (Current Financial Year)					FY 2022-23 (Previous Financial Year)			
		On Health and safety measures		• • • • • • • • • • • • • • • • • • • •	On Skill upgradation		On Health and safety measures		On Skill upgradation	
Category	Total (A)	No. (B)	% (B/A)	No. (C)	% (C/A)	Total (D)	No. (E)	% (E/D)	No. (F)	% (F/D)
				Em	ıployees					
Male	795	795	100%	795	100%	796	796	100%	796	100%
Female	61	61	100%	61	100%	53	53	100%	53	100%
Total	856	856	100%	856	100%	849	849	100%	849	100%
				V	/orkers					
Male	422	422	100%	422	100%	458	458	100%	458	100%
Female	13	13	100%	13	100%	30	30	100%	30	100%
Total	435	435	100%	435	100%	488	488	100%	488	100%

9. Details of performance and career development reviews of employees and worker:

		FY 2023-24 nt Financial Ye	ear)	(Pre	FY 2022-23 vious Financial Y	ear)
Category	Total (A)	No. (B)	% (B/A)	Total (C)	No. (D)	% (D/C)
	,		Employees			
Male	795	795	100%	796	796	100%
Female	61	61	100%	53	53	100%
Total	856	856	100%	849	849	100%
			Workers			
Male	422	422	100%	458	458	100%
Female	13	13	100%	30	30	100%
Total	435	435	100%	488	488	100%

10. Health and safety management system:

a. Whether an occupational health and safety management system has been implemented by the entity? (Yes/No). If yes, the coverage such system?

Yes.

Detailed risk assessment has been done for all the operations within the facility, and appropriate control measures are implemented to mitigate the identified risks/hazards. All our buildings are equipped with firefighting systems. Employees and contractual staff receive regular training through various simulation exercises to raise their safety awareness. Safety posters are displayed across the premises to create awareness among employees. Periodical Safety awareness training given for shop floor employees, Specific Safety syllabus subject for Elgi Vocational Training School (EVTS) and we are validating their performance by conducting the exams.

ISO 14001 (Environment Management system) & 45001 (Safety Management system) are in practice .

Employee Health is being monitored periodically.

We understand that employee well-being is essential to maintaining our leading business performance. We constantly update and improve the range of physical, mental, and emotional support we provide to our employees.

b. What are the processes used to identify work-related hazards and assess risks on a routine and non-routine basis by the entity?

Risk assessment has always been an integral part of ELGi's Health and Safety Management System and includes the identification of hazards, the complexity of the operations, suitability of the methodologies of risk assessment, workplace conditions, and expert guidance. We conduct periodic as well as annual assessments of our campuses/offices as a part of this process.

c. Whether you have processes for workers to report the work related hazards and to remove themselves from such risks. (Y/N)

Yes. Several channels to report grievances related to OHS have been made available to employees; these include Safety Tags, Safety Committee meetings, Sun Rise, and Self-Management Team (SMT).

d. Do the employees/worker of the entity have access to non-occupational medical and healthcare services? (Yes/No)

All our employees and their families have access to non-occupational medical and healthcare services.

11. Details of safety related incidents, in the following format:

Safety Incident/Number	Category	FY 2023-24 (Current Financial Year)	FY 2022-23 (Previous Financial Year)
Lost Time Injury Frequency Rate (LTIFR)	Employees	0.85	0.44
(per one million-person hours worked)	Workers	1.92	0.44
Total recordable work-related injuries	Employees	2	-
	Workers	3	2
No. of fatalities	Employees	-	-
	Workers	-	-
High consequence work-related injury	Employees	-	-
or ill-health (excluding fatalities)	Workers	-	2

^{*}LTIFR for 2023 is calculated based on Indian Standards.

12. Describe the measures taken by the entity to ensure a safe and healthy work place.

At ELGi, our top priority has always been to ensure the safety and health of our team while safeguarding the interests of the communities in which we operate and the clients we serve. Throughout the year, we have strived to keep the health and safety at the forefront as we grapple with the pandemic. There have been key infrastructure enhancements to ensure adequate sanitization stations, minimal contact with bare surfaces, thermal scanning at key access areas, and effective prompts to maintain social distancing.

Identification and mitigation of Hazard Identification & Risk Assessment (HIRA)

- All manufacturing plants are certified for ISO 45001:2018 Standards (Safety Management System) except motor plant
- Separate Safety syllabus included in EVTS batch and conducting classes
- TUV Nord audited Safety Management System for the plants
- Sustain the practice of identification and mitigation of HIRA
- Safety tag system needs to be executed for SMT in shop floor at Sunrise meet
- Identify the safety training need for workforce on a regular basis
- Create awareness among employees on safety and accident Hot spots through training and safety circles.
- Periodical Senior Management review

^{*}LTIFR for 2024 is calculated based on GRI Standards.

ANNEXURE H ELGI EQUIPMENTS LIMITED

13. Number of Complaints on the following made by employees and workers:

	FY 2023-24 (Current Financial Year)			FY 2022-23 (Previous Financial Year)			
	Filed during	Pending resolution		Filed during	Pending resolution		
	the year	at the end of year	Remarks	the year	at the end of year	Remarks	
Working Conditions	-	-		-	-	-	
Health & Safety	401	0		975	0	-	

14. Assessments for the year

	% of your plants and offices that were assessed (by entity or statutory authorities or third parties)
Health and safety practices	100
Working Conditions	100

15. Provide details of any corrective action taken or underway to address safety-related incidents (if any) and on significant risks/concerns arising from assessments of health & safety practices and working conditions

At ELGi, we have established Environmental Health and Safety policy and emphasize on the importance of maintaining a safe and healthy workplace for all employees & partners who work on our premises. We are also executing Safety Poka yoke for all rotating part of the machines.

PRINCIPLE 4: BUSINESSES SHOULD RESPECT THE INTERESTS OF AND BE RESPONSIVE TO ALL ITS STAKEHOLDERS

Essential Indicators

1. Describe the processes for identifying key stakeholder groups of the entity.

We are an organization born inclusive in nature and purpose. Since our inception, we have included diverse segments of people in our talent pool, contributed to social causes even in tough business climates, treated suppliers like our partners and our customers with dedicated commitment, all along driven by our inclusive values and principles. They indicate how Elgi extended its inclusivity to larger stakeholders from the beginning with its insistence on stakeholder identification and engagement.

Sustainability framework brought a formal process to the philosophy already being practiced at ELGi. Stakeholder consultation on sustainability aspects formed a key part of the exercise. The vast range of stakeholder forums bringing in constant inputs and feedback, we realize, is a great way to link materiality to stakeholder concerns on the one hand and for material goal-setting and strategizing on the other hand.

ELGi identifies and prioritizes its key stakeholder segments based on their impact on the organization and the organization's impact on them. We constantly engage with all our stakeholders. We collect stakeholder concerns, which in turn act as inputs for our policies, strategies, actions, and materiality assessment.

Our exercise of identification and prioritization of stakeholders has shown us several segments to be constantly engaged with. This helps us be in touch with their concerns and expectations in a two-way dialogue. This also work as a source of critical stakeholder feedback for us. Elgi keeps evolving these engagement methods periodically, revamping and refining them as per the needs and requirements of the stakeholders and the business.

2. List stakeholder groups identified as key for your entity and the frequency of engagement with each stakeholder group.

Stakeholder's Group	Whether identified as Vulnerable & Marginalized Group (Yes/No)	Channels of communication (Email, SMS, Newspaper, Pamphlets, Advertisement, Community Meetings, Notice Board, Website), Other	Frequency of engagement (Annually/ Half yearly/ Quarterly/ others - please specify)	Purpose and scope of engagement including key topics and concerns raised during such engagement
Employees	No	Internal communication channels including a. Global Employee Newsletters	a. Quarterly	a. The quarterly employee newsletter keeps employees informed and involved in the company's journey. It nurtures a positive work environment and encourages a culture of open communication and collaboration.
		b. Whats Your Finish Line Challenge	b. Annual	b. The ELGi #whatsyourfinishline challenge was conceptualized in a bid to promote fitness as a means to ward off lifestyle -related diseases and build cancer awareness.

Stakeholder's Group	Whether identified as Vulnerable & Marginalized Group (Yes/No)	Channels of communication (Email, SMS, Newspaper, Pamphlets, Advertisement, Community Meetings, Notice Board, Website), Other	Frequency of engagement (Annually/ Half yearly/ Quarterly/ others - please specify)	Purpose and scope of engagement including key topics and concerns raised during such engagement
		c. Steps for Change campaignd. Inspiring the future campaign	c. Annual d. Annual	 c. The ELGi's Steps For Change is a purpose driven program to drive environment awareness among employees across the globe and create an environmentally conscious workplace. d. This initiative aims at celebrating women's achievements and creating an inclusive, gender equal world.
Customers	No	Digital platforms and applications In-person engagement Reference installations Feedback mechanisms	As and when required	 Product and service quality Complaint resolution On-time delivery Product safety
Dealerships and Distributors	No	Dealer meets/ conferences In-person engagement Digital engagement	As and when required	 Achieving business targets and objectives Continuous strengthening of ELGi brand Capacity/capability building
Supply partner	No		As and when required	 Ethical business practices Sourcing aligned with Sustainable Sourcing Plan Capability and capacity building
Local communities	Yes	Corporate Social Responsibility initiatives a. Partnership with Coimbatore Marathon	As and when required	 Enhanced quality of life via improved access to healthcare, education and skill development Disaster relief (as required) Over the past 11 years, Elgi Equipments and the Coimbatore Marathon have forged a strong partnership that has transformed the fitness landscape in Coimbatore and contributed significantly to the cause of eliminating cancer as a major health problem. The Coimbatore Marathon, initiated in 2013 to promote general cancer awareness and support the Coimbatore Cancer Foundation (CCF), has emerged as the largest sporting event in Coimbatore and the premier running event in Tamil Nadu outside Chennai.

Stakeholder's Group	Whether identified as Vulnerable & Marginalized Group (Yes/No)	Channels of communication (Email, SMS, Newspaper, Pamphlets, Advertisement, Community Meetings, Notice Board, Website), Other	Frequency of engagement (Annually/ Half yearly/ Quarterly/ others - please specify)	Purpose and scope of engagement including key topics and concerns raised during such engagement
				This partnership has not only improved the health and fitness of the community but has also made a substantial difference in the lives of those affected by cancer right from early identification, treatment and rehabilitation of economically back warded cancer patients in all over India.
NGO partner	No	Corporate Social Responsibility initiatives a. Partnership with Olympic Gold Quest (OGQ)		 Capacity enhancement Achieving CSR objectives ELGi has partnered with Olympic Gold Quest (OGQ), a prestigious initiative established by sports icons Geet Sethi and Prakash Padukone. OGQ supports Indian athletes in their quest for Olympic Gold medals. The collaboration underscores ELGi's commitment to fostering sporting excellence in India. OGQ's mission aligns with our focus on Purpose, and we are delighted to support their efforts in empowering Indian athletes and para-athletes. Through this partnership, ELGi aims to ignite the spirit of our nation's youth while promoting a shared aspiration for excellence and unlocking their inherent potential.
Investors	No	Press releases and publications Investor conferences Annual General Meeting Stock Exchange announcements		Financial performanceBusiness updatesGrowth plansESG performance
Regulators	No	Mandatory compliance reports		Statutory compliance requirements: governance, social, environmental
Banks	No	In person meetings		Transparent financial transactionsTimely repayment of debt

Leadership Indicators

1. Provide the processes for consultation between stakeholders and the Board on economic, environmental, and social topics or if consultation is delegated, how is feedback from such consultations provided to the Board.

The Board, through its various committees, foresees the process of consultation between various stakeholders.

2. Whether stakeholder consultation is used to support the identification and management of environmental, and social topics (Yes/No). If so, provide details of instances as to how the inputs received from stakeholders on these topics were incorporated into policies and activities of the entity.

We have different engagement platforms where stakeholder consultation is taken into Board, even at the committee level. The respective Committee Chairperson updates the Board at every meeting on the discussion/deliberations of the Committees. Further, the Board members actively discuss various ESG initiatives of the Company and encourage the senior management to take steps beyond regulatory requirements.

3. Provide details of instances of engagement with, and actions taken to, address the concerns of vulnerable/marginalized stakeholder groups. NIL

PRINCIPLE 5: BUSINESSES SHOULD RESPECT AND PROMOTE HUMAN RIGHTS

Essential Indicators

1. Employees and workers who have been provided training on human rights issues and policy(ies) of the entity, in the following format:

	FY 2023-24 (Current Financial Year)			FY 2022-23 (Previous Financial Year)			
	-	No. of employees/	0/ (D/A)	1(0)	No. of employees/	04 (7 (8)	
Category	Total (A)	workers covered (B)	% (B/A)	Total (C)	workers covered (D)	% (D/C)	
		Emplo	oyees				
Permanent	856	856	100%	849	849	100%	
Other than permanent	-	-	-	-	-	-	
Total Employees	856	856	100%	849	849	100%	
		Wor	kers				
Permanent	435	435	100%	409	409	100%	
Other than permanent	-	-	-	79	79	100%	
Total Workers	435	435	100%	488	488	100%	

2. Details of minimum wages paid to employees and workers, in the following format

	FY 2023-24 (Current Financial Year)					FY 2022-23 (Previous Financial Year)				
		Equal to Minimum Wage		More than Minimum Wage			Equal to Minimum Wage		More than Minimum Wage	
Category	Total (A)	No. (B)	% (B/A)	No. (C)	% (C/A)	Total (D)	No. (E)	% (E/D)	No. (F)	% (F/D)
				Em	ployees					
Permanent	-		-		-	-		-		-
Male	795		-		795	796		-		796
Female	61		-		61	53		-		53
Other than permanent										
Male	-		-		-	_		-		-
Female	-		-		-	-		-		-

Workers						
Permanent						
Male	422	-	422	409	-	409
Female	13	-	13	-	-	-
Other than						
permanent**						
Male	-	-	-	40	-	40
Female	_	-	-	39	-	39

^{**}Other than permanent employees – EVTS and Act Apprentices are paid stipend as prescribed by the Company/Board of Apprenticeship training.

3. Details of remuneration/salary/wages, in the following format:

a. Median remuneration/wages:

		Male	Female		
	Number	Median remuneration/salary/ wages of respective category (In ₹)	Number	Median remuneration/salary/ wages of respective category (Amount in ₹)	
Board of Directors (BoD)	7	2,60,000	1	-	
Key Managerial Personnel	4	2,04,96,186	-	-	
Employees other than BoD and KMP	791	11,25,000	61	9,89,214	
Workers	422	8,36,736	13	2,55,696	

b. Gross wages paid to females as % of total wages paid by the entity, in the following format:

	FY 2024	FY 2023
	Current Financial Year	Previous Financial Year
Gross wages paid to	5.3%	4.8%
females as % of		
total wages		

4. Do you have a focal point (Individual/Committee) responsible for addressing human rights impacts or issues caused or contributed to by the business? (Yes/No)

Yes. Responsibility for addressing human rights impacts or issues will be through cross-functional teams of Human Resources (in so far as inculcating the principles within employees) and Operations (for inculcating the principles to Company's suppliers/service providers). Overall guidance shall be provided by the legal team and any external consultant that the Company may engage.

5. Describe the internal mechanisms in place to redress grievances related to human rights issues.

Stakeholders may contact the Chief Human Resources Officer, Director-Operations or the Internal Auditor under the Whistle blower Policy if they have any concerns, grievances or complaints. The Company is committed to investigating, addressing and responding to any concerns raised, taking appropriate corrective action when required, tracking the progress and communicating with stakeholders about human rights issues within timelines, if any prescribed under the whistle blower policy or under the relevant law.

ELGI EQUIPMENTS LIMITED

6. Number of Complaints on the following made by employees and workers:

	FY 2023-24 (Current Financial Year)			FY 2022-23 (Previous Financial Year)		
	Filed during the year	Pending resolution at the end of year	Remarks	Filed during the year	Pending resolution at the end of year	Remarks
Sexual Harassment	3	NIL	Completed	NIL	NIL	NIL
Discrimination at workplace	NIL	NIL	NIL	NIL	NIL	NIL
Child Labour	NIL	NIL	NIL	NIL	NIL	NIL
Forced Labour/ Involuntary Labour	NIL			NIL	NIL	NIL
Wages	NIL	NIL	NIL	NIL	NIL	NIL
Other human rights related issues	NIL	NIL	NIL	NIL	NIL	NIL

7. Complaints filed under the Sexual Harassment of Women at Workplace (Prevention, Prohibition and Redressal) Act, 2013, in the following format:

	FY 2024 Current Financial Year	FY 2023 Previous Financial Year
Total Complaints reported under Sexual Harassment on of Women at Workplace (Prevention, Prohibition and Redressal) Act, 2013 (POSH)	0	3
Complaints on POSH as a % of female employees/workers	0	0.014% (103emp+110 contract)
Complaints on POSH upheld	0	НО

8. Mechanisms to prevent adverse consequences to the complainant in discrimination and harassment cases.

The Company's policy on sexual harassment confirms that the complainant will not be victimised merely because a complaint was preferred. The management monitors complaints until closure to ensure that there is no discrimination. There is a communication to the employees in the communication meeting about our policies on discrimination and harassment cases.

9. Do human rights requirements form part of your business agreements and contracts? (Yes/No)

Yes, as part of our Supplier Code of Conduct in all our procurement contracts.

10. Assessments for the year:

	% of your plants and offices that were assessed (by entity or statutory authorities or third parties)*
Child labour	100% (There is no child labour)
Forced/involuntary labour	100% (There is no forced/involuntary labour)
Sexual harassment	100% (There is no complaint)
Discrimination at workplace	100% (There is no complaint)
Wages	100%
Others – please specify	NIL

^{*}Assessment was done by the Company

11. Provide details of any corrective actions taken or underway to address significant risks/concerns arising from the assessments at Question 10 above.

Not applicable

PRINCIPLE 6: BUSINESSES SHOULD RESPECT AND MAKE EFFORTS TO PROTECT AND RESTORE THE ENVIRONMENT.

Essential Indicators

1. Details of total energy consumption (in Joules or multiples) and energy intensity, in the following format:

	FY 2024	FY 2023
Parameter	Current Financial Year	Previous Financial Year
From renewable sources		
Total electricity consumption (A)	24272.68 GJ	9254.00 GJ
Total fuel consumption (B)	-	-
Energy consumption through other sources (C)	-	-
Total energy consumed from renewable sources (A+B+C)	24272.68 GJ	9254.00 GJ
From non-renewable sources		
Total electricity consumption (D)	30687.00 GJ	50575.00 GJ
Total fuel consumption (E)	21064.12 GJ	26460.00 GJ
Energy consumption through other sources (F)	-	-
Total energy consumed from non-renewable sources (D+E+F)	51751.12 GJ	77035.00 GJ
Total energy consumed (A+B+C+D+E+F)	76023.8 GJ	86289 GJ
Energy intensity per rupee of turnover (Total energy consumed/Revenue from operations)	0.0000041	0.0000049
Energy intensity per rupee of turnover adjusted for Purchasing Power Parity (PPP) (Total energy consumed/ Revenue from operations adjusted for PPP)	0.0000048	0.0000056
Energy intensity in terms of physical output	0.350509694	0.664543655
Energy intensity (optional) – the relevant metric may be selected by the entity	-	-

Note: Indicate if any independent assessment/evaluation/assurance has been carried out by an external agency? (Y/N) If yes, name of the external agency:

No, the assessment was done by the company.

2. Does the entity have any sites/facilities identified as designated consumers (DCs) under the Performance, Achieve and Trade (PAT) Scheme of the Government of India? (Y/N) If yes, disclose whether targets set under the PAT scheme have been achieved. In case targets have not been achieved, provide the remedial action taken, if any.

3. Provide details of the following disclosures related to water, in the following format:

	FY 2024	FY 2023	
Parameter	Current Financial Year	Previous Financial Year	
Water withdrawal by source (in kilolitres)			
4(i) Surface water	1947.00	0	
(ii) Groundwater	21985.00	20474.00	
(iii) Third party water (Municipal water supplies)	17132	18011	
(iv) Seawater/desalinated water	-	-	
(v) Others (Rainwater storage)	-	-	
Total volume of water withdrawal (in kiloliters) (i + ii + iii + iv + v)	41064.00	38486.00	

Total volume of water consumption (in kiloliters) *	41064.00	38486.00
Water intensity per rupee of turnover (Total water consumption/Revenue from operations)	0.0000022	0.0000022
Water intensity per rupee of turnover adjusted for Purchasing Power Parity (PPP) (Total water consumption/ Revenue from operations adjusted for PPP)	0.0000026	0.0000025
Water intensity in terms of physical output Water intensity (optional) – the relevant metric may be selected by the entity	0.189326633	0.296394988

Note: Indicate if any independent assessment/evaluation/assurance has been carried out by an external agency? (Y/N) If yes, name of the external agency.

4. Provide the following details related to water discharged:

	FY 2024	FY 2023		
Parameter	Current Financial Year	Previous Financial Year		
Water discharge by destination and level of treatment (in kilo liters)				
(i) To Surface water	0	0		
- No treatment	0	0		
- With treatment - please specify level of treatment	0	0		
(ii) To Groundwater	0	0		
- No treatment	0	0		
- With treatment - please specify level of treatment	0	0*		
(iii) To Seawater	0	0		
- No treatment	0	0		
- With treatment - please specify level of treatment	0	0		
(iv) Sent to third parties	0	0		
- No treatment (Water sent for treatment to Central Effluent Treatment Plant) *	0	0		
- With treatment - please specify level of treatment	0	0		
(v) Others	0	0		
- No treatment	0	0		
- With treatment - Tertiary treatment	0	0		
Total water discharged (in kilo liters)	0	0		

^{*} Water Discharged in the year 2023 was used for internal gardening purposes.

Note: Indicate if any independent assessment/evaluation/assurance has been carried out by an external agency? (Y/N) If yes, name of the external agency

5. Has the entity implemented a mechanism for Zero Liquid Discharge? If yes, provide details of its coverage and implementation.

We are actively working towards attaining "Zero Liquid Discharge" status for our plants.

6. Please provide details of air emissions (other than GHG emissions) by the entity, in the following format *:

		FY 2023-24	FY 2022-23
Parameter	Please specify unit	Current Financial Year	Previous Financial Year
NOx	Tonne/Million of sales	0.00044	0.00044
SOx	Tonne/Million of sales	0.000046573	0.000046573
Particulate matter (PM2.5)	Tonne/Million of sales	0.000599	0.000599
Particulate matter (PM10)	-	-	-
Persistent organic pollutants (POP)	NA	NA	NA
Volatile organic compounds (VOC)	Tonne/Million of sales	0.00002	0.00002
Hazardous air pollutants (HAP)	NA	NA	NA

Note: Indicate if any independent assessment/evaluation/assurance has been carried out by an external agency? (Y/N) If yes, name of the external agency.

7. Provide details of greenhouse gas emissions (Scope 1 and Scope 2 emissions) & its intensity, in the following format:

		FY 2023-24	FY 2022-23
Parameter	Unit	Current Financial Year	Previous Financial Year
Total Scope 1 emissions (Break-up of the GHG into CO2, CH4, N2O, HFCs, PFCs, SF6, NF3, if available)	Metric tons of CO2 equivalent	1440 MT	1776
Total Scope 2 emissions (Break-up of the GHG into CO2, CH4, N2O, HFCs, PFCs, SF6, NF3, if available)	Metric tons of CO2 equivalent	6103.45	11379.4
Total Scope 1 and Scope 2 emissions	Metric tons of CO2 equivalent	7543.45	13155.4
Total Scope 1 and Scope 2 emission intensity per rupee of turnover (Total Scope 1 and Scope 2 GHG emissions/ Revenue from operations)	Metric tons of CO2 equivalent/turnover in crores	0.0000004	0.0000007
Total Scope 1 and Scope 2 emission intensity per rupee of turnover adjusted for Purchasing Power Parity (PPP) (Total Scope 1 and Scope 2 GHG emissions/Revenue from operations adjusted for PPP)		0.0000005	0.0000008
Total Scope 1 and Scope 2 emission intensity in terms of physical output		0.034779271	0.101314624
Total Scope 1 and Scope 2 emission intensity (optional) – the relevant metric may be selected by the entity		-	NA

Note: Indicate if any independent assessment/evaluation/assurance has been carried out by an external agency? (Y/N) If yes, name of the external agency.

8. Does the entity have any project related to reducing Green House Gas emission? If Yes, then provide details. Renewable Energy: -

Elgi is installing 1 MW wind energy project at Thoothukudi. Tamilnadu Elgi is installed a 4 MW solar power plant in the Sivagangai. Tamilnadu

Energy Saving Measures: -

Use of LED lights at Foundry

Implementing technology and IoT solutions to enhance energy efficiency.

ANNEXURE H ELGI EQUIPMENTS LIMITED

9. Provide details related to waste management by the entity, in the following format:

Plastic waste (A) E-waste (B) Bio-medical waste (C) Construction and demolition waste (D) Battery waste (E) Radioactive waste (F) Other Hazardous waste. Haz. Waste from process + Haz. Waste from pollution control equipment's, + Filter bed sand+ Filter bags etc. (G) Other Non-hazardous waste generated (H). MS Scrap + Aluminum scrap (Break-up by composition i.e., by materials relevant to the sector) Total (A+B+C+D+E+F+G+H)	Current Financial Year ed (in metric tons) 65.03 6.83 0.0057 - 11.48 - 95.54 2,781.67 2,960.55 0.00000016	Previous Financial Year 85 0.03 - 13 - 116 4,191.97 4,411 0.000000025
Plastic waste (A) E-waste (B) Bio-medical waste (C) Construction and demolition waste (D) Battery waste (E) Radioactive waste (F) Other Hazardous waste. Haz. Waste from process + Haz. Waste from pollution control equipment's, + Filter bed sand+ Filter bags etc. (G) Other Non-hazardous waste generated (H). MS Scrap + Aluminum scrap (Break-up by composition i.e., by materials relevant to the sector)	65.03 6.83 0.0057 - 11.48 - 95.54 2,781.67	5 0.03 - 13 - 116 4,191.97
E-waste (B) Bio-medical waste (C) Construction and demolition waste (D) Battery waste (E) Radioactive waste (F) Other Hazardous waste. Haz. Waste from process + Haz. Waste from pollution control equipment's, + Filter bed sand+ Filter bags etc. (G) Other Non-hazardous waste generated (H). MS Scrap + Aluminum scrap (Break-up by composition i.e., by materials relevant to the sector)	6.83 0.0057 - 11.48 - 95.54 2,781.67	5 0.03 - 13 - 116 4,191.97
Bio-medical waste (C) Construction and demolition waste (D) Battery waste (E) Radioactive waste (F) Other Hazardous waste. Haz. Waste from process + Haz. Waste from pollution control equipment's, + Filter bed sand+ Filter bags etc. (G) Other Non-hazardous waste generated (H). MS Scrap + Aluminum scrap (Break-up by composition i.e., by materials relevant to the sector)	0.0057 - 11.48 - 95.54 2,781.67	0.03 - 13 - 116 4,191.97
Construction and demolition waste (D) Battery waste (E) Radioactive waste (F) Other Hazardous waste. Haz. Waste from process + Haz. Waste from pollution control equipment's, + Filter bed sand+ Filter bags etc. (G) Other Non-hazardous waste generated (H). MS Scrap + Aluminum scrap (Break-up by composition i.e., by materials relevant to the sector)	- 11.48 - 95.54 2,781.67 2,960.55	- 13 - 116 4,191.97 4,411
Battery waste (E) Radioactive waste (F) Other Hazardous waste. Haz. Waste from process + Haz. Waste from pollution control equipment's, + Filter bed sand+ Filter bags etc. (G) Other Non-hazardous waste generated (H). MS Scrap + Aluminum scrap (Break-up by composition i.e., by materials relevant to the sector)	2,781.67 2,960.55	4,191.97 4,411
Radioactive waste (F) Other Hazardous waste. Haz. Waste from process + Haz. Waste from pollution control equipment's, + Filter bed sand+ Filter bags etc. (G) Other Non-hazardous waste generated (H). MS Scrap + Aluminum scrap (Break-up by composition i.e., by materials relevant to the sector)	2,781.67 2,960.55	4,191.97 4,411
Other Hazardous waste. Haz. Waste from process + Haz. Waste from pollution control equipment's, + Filter bed sand+ Filter bags etc. (G) Other Non-hazardous waste generated (H). MS Scrap + Aluminum scrap (Break-up by composition i.e., by materials relevant to the sector)	2,781.67 2,960.55	4,191.97 4,411
+ Haz. Waste from pollution control equipment's, + Filter bed sand+ Filter bags etc. (G) Other Non-hazardous waste generated (H). MS Scrap + Aluminum scrap (Break-up by composition i.e., by materials relevant to the sector)	2,781.67 2,960.55	4,191.97 4,411
Scrap + Aluminum scrap (Break-up by composition i.e., by materials relevant to the sector)	2,960.55	4,411
Total $(A+B+C+D+E+E+G+H)$	· · · · · · · · · · · · · · · · · · ·	<u> </u>
Total (A-B-C-B-E-T-G-TI)	0.00000016	0.00000025
Waste intensity per rupee of turnover (Total waste generated/Revenue from operations)		
Waste intensity per rupee of turnover adjusted for Purchasing Power Parity (PPP) (Total waste generated/Revenue from operations adjusted for PPP)	0.0000019	0.00000028
Waste intensity in terms of physical output	0.0136496	0.03397075
Waste intensity (optional) -	-	-
the relevant metric may be selected by the entity		
For each category of waste generate recycling, re-using or other recov		•
Category of waste	у срегалисто (сос	
(i) Recycled	1,519.87	NA
(ii) Re-used	895.49	NA
(iii) Other recovery operations	-	NA
Total	2,415.36	NA
For each category of waste generated, total waste dis		
Category of waste generated, total waste dis	poseu by nature or disposat i	metric toris,
(i) Incineration	545.2	NA
(ii) Landfilling	0	NA
(iii) Other disposal operations	0	NA NA
Total	545.2	NA

10. Briefly describe the waste management practices adopted in your establishments. Describe the strategy adopted by your company to reduce usage of hazardous and toxic chemicals in your products and processes and the practices adopted to manage such wastes.

The following activities are done:

Foundry waste sand Zero land fill (ZLF)

Waste Recycle -Foundry Waste Sand - 225 Kg of foundry waste sand generation/Tonne of casting used as a Bi-product (Solid blocks)

Initiatives:

- Sustaining the efforts of brick making and support community development initiatives
- Utilizing the wastes and for RCC concrete application
- Converting and utilizing for interlock bricks
- Foundry waste fine sand mixed with rubber and converted as a Bi-product.
- Obtained CSIR Test certificate for Concrete blocks
- 11. If the entity has operations/offices in/around ecologically sensitive areas (such as national parks, wildlife sanctuaries, biosphere reserves, wetlands, biodiversity hotspots, forests, coastal regulation zones etc.) where environmental approvals/clearances are required, please specify details in the following format:

	Location of		Whether the conditions of environmental approval/clearance are being complied with? (Y/N) If no, the reasons thereof and
S. No.	operations/offices	Type of operations	corrective action taken, if any.
S. No.	operations/offices	Type of operations	corrective action taken, if any.

12. Details of environmental impact assessments of projects undertaken by the entity based on applicable laws, in the current financial year:

	Results communicated in public domain (Yes/No)	Relevant Web link
--	--	-------------------

Not Applicable

13. Is the entity compliant with the applicable environmental law/regulations/guidelines in India; such as the Water (Prevention and Control of Pollution) Act, Air (Prevention and Control of Pollution) Act, Environment protection act and rules thereunder (Y/N). If not, provide details of all such non-compliances, in the following format:

S. No.	Specify the law/regulation/ guidelines which was not complied with	Provide details of the non-compliance	Any fines/penalties/action taken by regulatory agencies such as pollution control boards or by courts	Corrective action taken, if any
YES. The company is compliant with the applicable laws and guidelines				

ELGI EQUIPMENTS LIMITED

Leadership Indicators

1. Water withdrawal, consumption, and discharge in areas of water stress (in kilo liters):

For each facility/plant located in areas of water stress, provide the following information:

- (i) Name of the area: CCP, ACP and Foundry Plant
- (ii) Nature of operations: Manufacturing
- (iii) Water withdrawal, consumption, and discharge in the following format:

	FY 2024	FY 2023
Parameter	Current Financial Year	Previous Financial Year
Water withdrawal by s	source (in kilolitres)	
(i) Surface water	1,947	NA
(ii) Groundwater	19,309	NA
(iii) Third party water	17,025	NA
(iv) Seawater/desalinated water	-	NA
(v) Others	-	NA
Total volume of water withdrawal (in kilolitres)	3,8281	NA
Total volume of water consumption (in kilolitres)	3,8281	NA
Water intensity per rupee of turnover (Water consumed/turnover)	0.0000021	NA
Water intensity (optional) – the relevant metric may be selected by the entity	-	NA
Water discharge by destination and	level of treatment (in kilolitre	es) *
(i) Into Surface water	0	NA
- No treatment	0	NA
- With treatment - please specify level of treatment	0	NA
(ii) Into Groundwater	0	NA
- No treatment	0	NA
- With treatment - please specify level of treatment	0	NA
(iii) Into Seawater	0	NA
- No treatment	0	NA
- With treatment - please specify level of treatment	0	NA
(iv) Sent to third parties	0	NA
- No treatment	0	NA
- With treatment - please specify level of treatment	0	NA
(v) Others	0	NA
- No treatment	0	NA
- With treatment - please specify level of treatment	0	NA
Total water discharged (in kilolitres)	0	NA

2. Please provide details of total Scope 3 emissions & its intensity, in the following format:

		FY 2024	FY 2023
Parameter	Unit	Current Financial Year	Previous Financial Year
Total Scope 3 emissions (Break-up of the GHG	Metric tonnes of	-	-
into CO2, CH4, N2O, HFCs, PFCs, SF6, NF3,	CO2 equivalent		
if available)			
Total Scope 3 emissions per Crore of turnover		-	-
Total Scope 3 emission intensity (optional) - the			
relevant metric may be selected by the entity			

Note: Indicate if any independent assessment/evaluation/assurance has been carried out by an external agency? (Y/N) If yes, name of the external agency.

3. With respect to the ecologically sensitive areas reported at Question 10 of Essential Indicators above, provide details of significant direct & indirect impact of the entity on biodiversity in such areas along-with prevention and remediation activities.

Not Applicable

4. If the entity has undertaken any specific initiatives or used innovative technology or solutions to improve resource efficiency, or reduce impact due to emissions/effluent discharge/waste generated, please provide details of the same as well as outcome of such initiatives, as per the following format:

		Details of the initiative (Web-link, if any, may be	
S. No	Initiative undertaken	provided along-with summary)	Outcome of the initiative
1.	Usage of Energy efficient motors in products	Prime mover used in products for driving Airend is replaced with highly energy efficient motors manufactured in-house. (Motor division Plant)	Energy Efficient motor installed in various product capacity of 28,934 KW with 1600 Nos of motors
2.	Elimination of transformers in Mechanical Generator (In House) sets	Tapping transformers of capacity upto 315 KVA are used in Mg sets for 60Hz testing with various different voltages. Recent MG sets are installed without tapping transformers in MG sets by technology modification in generator controls. (recently two 90KW MG sets are installed).	DG Operations not required and saved the HSD of 25,000 Lts/Year
3.	Green Product certificate for the product	Got the green product certification for the selected products with fulfilling all requirements.	EN/EG Series, specific Product
4.	Effluent Treatment Plant	Convert the CNC machine used coolant for processing to segregate the Hazardous	Take back the original water from the coolant – 100 KL/Year

5. Does the entity have a business continuity and disaster management plan? Give details in 100 words/web link.

The Company does not possess a detailed disaster recovery and business continuity plan but is actively addressing the same as work in progress.

6. Disclose any significant adverse impact to the environment, arising from the value chain of the entity. What mitigation or adaptation measures have been taken by the entity in this regard?

No

7. Percentage of value chain partners (by value of business done with such partners) that were assessed for environmental impacts.

No

PRINCIPLE 7: BUSINESSES, WHEN ENGAGING IN INFLUENCING PUBLIC AND REGULATORY POLICY, SHOULD DO SO IN A MANNER THAT IS RESPONSIBLE AND TRANSPARENT

Essential Indicators

- 1. a) Number of affiliations with trade and industry chambers/associations. Six
 - b) List the top 10 trade and industry chambers/associations (determined based on the total members of such body) the entity is a member of/affiliated to.

S. No.	Name of the trade and industry chambers/associations	Reach of trade and industry chambers/ associations (State/National)
1	Indo Australian Chamber of Commerce	International
2	India Asia Srilanka Chamber of Commerce and Industries	International
3	Indo German Chamber of Commerce and Industries	International
4	Indo Italian Chamber of Commerce and Industries	International
5	Indian Chamber of Commerce and Industries	National
6	Confederation of Indian Industry (CII)	National

2. Provide details of corrective action taken or underway on any issues related to anti-competitive conduct by the entity, based on adverse orders from regulatory authorities.

Name of authority	Brief of the case	Corrective action taken

Leadership Indicators

1. Details of public policy positions advocated by the entity:

S. No.	Public policy advocated	Method resorted for such advocacy	Whether information available in public domain? (Yes/No)	Frequency of Review by Board(Annually/ Half yearly/Quarterly/ Others - please specify)	Web Link, if available
-----------	----------------------------	-----------------------------------	---	--	---------------------------

Over the course of this year, we haven't advocated for any particular public policies.

PRINCIPLE 8: BUSINESSES SHOULD PROMOTE INCLUSIVE GROWTH AND EQUITABLE DEVELOPMENT

Essential Indicators

 Details of Social Impact Assessments (SIA) of projects undertaken by the entity based on applicable laws, in the current financial year.

and brief Notif	Date of ication notification	Whether conducted by independent external agency (Yes/No)	Results communicated in public domain (Yes/No)	Relevant Web link
-----------------	------------------------------	--	--	-------------------

SIA not done as the Company is not statutorily required to undertake it as on date

2. Provide information on project(s) for which ongoing Rehabilitation and Resettlement (R&R) is being undertaken by your entity, in the following format: Not applicable

3. Describe the mechanisms to receive and redress grievances of the community.

Community members are encouraged to raise their grievances using the whistle-blower mechanism. They can access the Whistle-blower Policy document on our company website or TELGI.app portal for detailed instructions on utilizing the TELGI App to submit complaints effectively. For those interested, the TELGI App can be downloaded through a web browser or by scanning a QR code on their smartphones, as outlined on the website/portal. Upon accessing the TELGI.app portal, individuals can report incidents and opt to maintain anonymity throughout the process. Furthermore, the app offers the option to attach supporting evidence, such as documents or recordings, to bolster the complaint before final submission.

4. Percentage of input material (inputs to total inputs by value) sourced from suppliers:

	FY 2023-24	FY 2022-23
	(Current Financial Year)	(Previous Financial Year)
Directly sourced from MSMEs/small producers	34%	34%
Sourced directly from within the district and neighbouring districts*	35%	34%

^{*}Note: Considered the suppliers within Tamil Nadu and excluded MSME suppliers.

5. Job creation in smaller towns – Disclose wages paid to persons employed (including employees or workers employed on a permanent or non-permanent/on contract basis) in the following locations, as % of total wage cost: N/A

Landin	FY 2024	FY 2023
Location	Current calendar Year	Previous calendar Year
Rural	448	435
Semi-urban	-	-
Urban	928	902
Metropolitan	-	-

Leadership Indicators

1. Provide details of actions taken to mitigate any negative social impacts identified in the Social Impact Assessments (Reference: Question 1 of Essential Indicators above):

Details of negative social impact identified	Corrective action taken
N	IIL

2. Provide the following information on CSR projects undertaken by your entity in designated aspirational districts as identified by government bodies:

S. No.	State	Aspirational District	Amount spent (In INR)
NIL			

- 3. a) Do you have a preferential procurement policy where you give preference to purchase from suppliers comprising marginalized/vulnerable groups? (Yes/No) Not Applicable
 - b) From which marginalized/vulnerable groups do you procure? NIL
 - c) What percentage of total procurement (by value) does it constitute? NIL

ELGI EQUIPMENTS LIMITED

4. Details of the benefits derived and shared from the intellectual properties owned or acquired by your entity (in the current financial year), based on traditional knowledge:

S. No.	Intellectual Property based on traditional knowledge	Owned/Acquired (Yes/No)	Benefit shared (Yes/No)	Basis of calculating benefit share
1	AB series development for Oil free compressor applications	Owned	Yes	There is no methodology established at this point for calculating benefits. However, based on application, testing
2	Intelligent control system for DPSAC application	Owned	Yes	and customer experience the product is beneficial over contemporary products

S. No.	Intellectual Property based on traditional knowledge	Owned/Acquired (Yes/No)	Benefit shared (Yes/No)	Basis of calculating benefit share
	NIL	NIL		

5. Details of corrective actions taken or underway, based on any adverse order in intellectual property related disputes wherein usage of traditional knowledge is involved.

Name of authority	Brief of the case	Corrective action taken
None		

6. Details of beneficiaries of CSR Projects:

Focus Area: Societal development through high-quality education for the economically challenged

S. No.	CSR Projects	No. of persons benefited from CSR Projects 2023	% of beneficiaries from vulnerable and marginalized groups
1	Societal development through high-quality education for the economically challenged.	1,324	-
2	To increase the proportion of children from low-income families year on year	13	-
3	Training to promote Paralympic sports and Olympic sports	9	-
4	Coimbatore Cancer Foundation - Health Care		

No of students benefitted from CSR projects

No of orphan children 13

PRINCIPLE 9: BUSINESSES SHOULD ENGAGE WITH AND PROVIDE VALUE TO THEIR CONSUMERS IN A RESPONSIBLE MANNER

1324

Essential Indicators

1. Describe the mechanisms in place to receive and respond to consumer complaints and feedback.

The Company has an on-line system of addressing consumer complaints that are attended to promptly. The Company has a strong customer care system in place with clear benchmarked targets for on time and reliable resolution with built escalation process. Since the complaints redressal mechanism is an on-going process, the number of complaints at any given point in time may not convey the correct picture. The Company strives to resolve all complaints to the satisfaction of its customers.

2. Turnover of products and/services as a percentage of turnover from all products/service that carry information about:

	As a percentage to total turnover
Environmental and social parameters relevant to the product	To be established
Safe and responsible usage	To be established
Recycling and/or safe disposal	To be established

3. Number of consumer complaints in respect of the following:

		FY 2023-24 (Current Financial Year)		FY 20 (Previous Fi		
	Received during the year	Pending resolution at end of year	Remarks	Received during the year	Pending resolution at end of year	Remarks
Data privacy						
Advertising						
Cyber-security						
Delivery of essential services	NC	NE		NO	NE	
Restrictive Trade Practices						
Unfair Trade Practices						
Other						

4. Details of instances of product recalls on account of safety issues:

	Number	Reasons for recall	
Voluntary recalls	AIII		
Forced recalls	NIL		

5. Does the entity have a framework/policy on cyber security and risks related to data privacy? (Yes/No) If available, provide a web-link of the policy.

Yes: https://www.elgi.com/in/privacy-policy/

Information Security policy is available in the Company's intranet.

6. Provide details of any corrective actions taken or underway on issues relating to advertising, and delivery of essential services; cyber security and data privacy of customers; re-occurrence of instances of product recalls; penalty/action taken by regulatory authorities on safety of products/services.

No incidents reported.

- 7. Provide the following information relating to data breaches:
 - a. Number of instances of data breaches NIL
 - b. Percentage of data breaches involving personally identifiable information of customers NIL
 - c. Impact, if any, of the data breaches NIL

ELGI EQUIPMENTS LIMITED

Leadership Indicators

Channels/platforms where information on products and services of the entity can be accessed (provide web link,
if available).

https://www.elgi.com/eu/air-compressor-products/

2. Steps taken to inform and educate consumers about safe and responsible usage of products and/or services.

The Company is deeply committed to maintaining a reputation as a quality-driven and customer-centric organization, dedicated to delivering products of genuine value to our discerning customers consistently meeting their expectations. Our products undergo rigorous quality checks at every stage of the production process chain, supported by well-defined Standard Operating Procedures (SOPs) and processes. These measures ensure the identification and elimination of any process or system impediments, guaranteeing the highest standards of quality and customer satisfaction.

- Mechanisms in place to inform consumers of any risk of disruption/discontinuation of essential services.
- 4. Does the entity display product information on the product over and above what is mandated as per local laws? (Yes/No/Not Applicable) If yes, provide details in brief. Did your entity carry out any survey with regard to consumer satisfaction relating to the major products/services of the entity, significant locations of operation of the entity or the entity as a whole? (Yes/No)

All products carry a metallic name plate that will have details of basic data required, as per CE norms that are captured and incorporated

- 1. Model number Yes
- 2. Operating pressure Yes
- 3. Flow Yes
- 4. Fab no Yes
- 5. Manufacturing year Yes
- Industry standards Like CE marking Yes In packing
 - a) Box dimensions (wherever applicable) Yes
 - b) Weight (wherever applicable) Yes
 - c) Total no. of boxes (wherever applicable) Yes
 - d) Packing slip no. (wherever applicable) Yes
 - e) Customer name No
 - f) Item Yes
 - g) Description Yes
 - h) MRP (Wherever applicable) Yes
 - i) Month/year (Wherever applicable) Yes

In addition to the above, the Company is following ISO 3864 for safety decals and ISO 7010 for icons used in the safety decals that are used in the compressors.

- 5. Provide the following information relating to data breaches:
 - a. Number of instances of data breaches along-with impact

No Instances reported

b. Percentage of data breaches involving personally identifiable information of customers

None

Report on Corporate Governance



Annexure I

Report on Corporate Governance

I. Company's Philosophy on Code of Governance

Your Company has always believed in and followed the best business practices, and has been compliant with all the laws, exercised fairness and integrity in all its dealings, thereby reiterated its commitment to enhancement of stakeholders' value. Your Company has a defined set of guidelines for its internal governance based on business ethics, legal compliance and professional conduct. Your Company has been transparent in its accounting practices and procedures, in framing and adhering to policies and guidelines, in insisting on responsibility and accountability and by regular audit of its policies and procedures.

Your Company is in compliance with the requirements of the Corporate Governance under the Securities and Exchange Board of India (Listing Obligations and Disclosure requirements) Regulations, 2015 ("SEBI Listing Regulations"). Your Company ensures adequate, timely and accurate disclosure on all material matters including the financial situation, performance, ownership and governance of the Company to the stock exchanges and the investors. The prescribed standards of accounting, financial and non-financial disclosure are disseminated in an equal, timely and cost-efficient manner enabling access to relevant information by users.

II. Board of Directors

- i. As on March 31, 2024, the Board comprised of eight Directors. Of the eight directors, six (75%) are non-executive directors. Out of the six non-executive directors, five (62.50% of total eight Directors on Board) are independent directors, which includes a woman director. The composition of the Board is in conformity with Regulation 17 of the SEBI Listing Regulations and Section 149 of the Companies Act, 2013 ("Act"), read with the relevant rules made thereunder.
- ii. The number of Directorships, Committee memberships/chairmanships of all Directors is within the respective limits prescribed under the Act and SEBI Listing Regulations. Necessary disclosures regarding Board and Committee positions in other public companies as on March 31, 2024, have been made by all the Directors of the Company.
- iii. Every Independent Director, at the first meeting of the Board in which he/she participates as a Director and thereafter at the first meeting of the Board in every financial year, gives a declaration under Section 149(7) of the Act that he/she meets the criteria of independence as required under Section 149(6) of the Act.
- iv. All Independent Directors have confirmed that they meet the "independence" criteria as mentioned under Regulation 16(1)(b) of the SEBI Listing Regulations and Section 149 of the Act. In addition, they maintain their limits of directorships as required under SEBI Listing Regulations. Based on the declarations received from the Independent Directors, the Board of Directors are of the opinion that the Independent Directors fulfil the conditions specified in the SEBI Listing Regulations and the Act and are independent of the management. None of the Independent Directors have resigned before the expiry of the tenure during the year under review.
- v. The Independent Directors have included their names in the data bank of Independent Directors maintained with the Indian Institute of Corporate Affairs in terms of Section 150 of the Act, read with Rule 6 of the Companies (Appointment & Qualification of Directors) Rules, 2014. The Company had issued formal letter of appointment to all independent directors and the terms and conditions of their appointment have been hosted on the website of the Company.
- vi. The Board met 5 (Five) times during the financial year on May 19, 2023, August 11, 2023, November 8, 2023, February 12, 2024, and March 15, 2024. The necessary quorum was present for all the meetings.
- vii. The names and categories of the directors on the Board, their attendance at Board meetings held during the year and the number of directorships and committee chairmanships/memberships held by them in other public companies as on March 31, 2024, are given herein below. Other directorships do not include directorships of private limited companies, Section 8 companies and companies incorporated outside India. Chairmanships/memberships of Board committees shall include only Audit Committee and Stakeholders' Relationship Committee as per Regulation 26(1)(b) of the SEBI Listing Regulations.

		Number of Board meetings during the year 2023-24		Number of Directorships	Number of Committee Positions held in other Public Companies		Directorship		
Name of the Director	Category	Held/ Attended	August 4, 2023	in other Public Companies	Chairman Member		in other listed Companies		
Mr. Jairam Varadaraj (DIN:	Executive, Promoter	5/5	Yes	5	_	1	i Elgi Rubber Company Limited, Non-ID ii Thermax Limited, ID		
00003361)							iii Magna Electro Castings Limited, ID		
Mr. Sudarsan Varadaraj (DIN:	Non- Executive, Promoter	2/5	No	4	_	3	i. Kovilpatti Lakshmi Roller Flour Mills Limited, ID ii. Super Spinning Mills Limited, ID iii.Elgi Rubber		
00133533)	Promoter								Company Limited, Executive Chairman & Managing Director
Mr. B. Vijayakumar (DIN:	Non- Executive Independent	2/5	No	2	_	1	i. L G Balakrishnan & Bros Limited, Chairman & Managing Director		
00015583)	пиерепиенс						ii. LGB Forge Limited, Non- Executive Chairman		
Mr. N. Mohan Nambiar (DIN: 00003660) (Retired on 10.04.2024)	Non- Executive Independent	5/5	Yes	-	-	-	-		
Mr. M. Ramprasad (DIN: 00004275)	Non- Executive Independent	5/5	Yes	-	-	-	-		

Dr. Ganesh Devaraj (DIN: 00005238)	Non- Executive Independent	3/5	Yes	_	-	-	-
Mr. Harjeet Singh Wahan (DIN: 00003358) (Retired on 05.11.2023)	Non- Executive Non- Independent	2/2	Yes	_	-	-	_
Ms. Aruna Thangaraj (DIN: 07444726)	Non- Executive Independent	5/5	Yes	2	-	-	-
Mr. Anvar Jay Varadaraj (DIN: 07273942)	Executive, Promoter	5/5	Yes	1	-	-	-

ID - Independent Director

- viii. Mr. Sudarsan Varadaraj, Director is the brother of Mr. Jairam Varadaraj, Managing Director and Mr. Anvar Jay Varadaraj, Executive Director is the son of Mr. Jairam Varadaraj, Managing Director. None of the other directors and key managerial personnel are related to each other.
- ix. None of the Directors on the Board is a member of more than ten Committees or Chairman of more than five committees across all the companies in which he/she is a director.
- x. None of the Independent Directors on the Board are serving as Independent Director in more than seven listed entities. None of the Executive Directors on the Board are serving as Independent Director in more than three listed entities.
- xi. During the year 2023-24, information as mentioned in Part A of Schedule II of the SEBI Listing Regulations, has been placed before the Board for its consideration. The Board periodically reviews the compliance reports of all laws applicable to the Company.
- xii. Details of equity shares of the Company held by the non-executive Directors as on March 31, 2024, are given below:

Name	Category	Number of Equity Shares
Mr. M Ramprasad	Independent, non-executive	16,000
Mr. B Vijayakumar	Independent, non-executive	100,000
Mr. Sudarsan Varadaraj	Non-Independent, Non-Executive	204,984

- xiii. The Company has not issued any type of convertible instruments to the Non-Executive Directors.
- xiv. There has been no materially relevant pecuniary transaction or relationship between the Company and its Non-Executive Independent Directors during the year.
- xv. During the year, the Compensation Committee has issued 1,75,900 options to the eligible employees of the Company. None of the Directors were issued options.
- xvi. The familiarisation program for Independent Directors and appointment letters of the Independent Directors have been hosted on the Company's website www.elgi.com.
- xvii. During the year under review, none of the Independent Directors of the Company have resigned before the expiry of their tenure.

xviii.The skills/expertise/competencies fundamental identified by the Board for the effective functioning of the Company which are currently available with the Board and the names of the directors who have such skills/expertise/competence:

S. No.	Skills/Core Competencies	Ramprasad M	Ganesh Devaraj	N Mohan Nambiar	B Vijayakumar	Aruna Thangaraj	Sudarsan Varadaraj	Jairam Varadaraj	Anvar Jay Varadaraj
1	CEO/Board Experience in a Public Company; Corporate Governance		✓	✓	✓	✓	✓	✓	
2	Relevant Industry Experience including Core Operations			✓	✓		✓	✓	✓
3	Capital Allocation and Mergers & Acquisitions	✓	✓		✓		✓	✓	✓
4	Strategic Planning and Business Operations	✓	✓		✓		✓	✓	✓
5	Executive Compensation and Human Capital Management	✓	✓					✓	
6	Accounting and financial reporting experience	✓	✓	✓		✓			
7	Risk Management	✓	✓		✓		✓	✓	
8	Legal, Government, Public Policy, Regulatory	✓		✓	✓		✓		
9	Environment, Health, Safety, and Sustainability							✓	
10	Marketing and Global Brand Building		✓	✓		✓	✓	✓	✓
11	Innovation, R&D, Information technology & cyber security expertise		✓			✓		✓	
12	International/ Global Perspective	✓	✓		✓	✓	✓	✓	✓

xix. During the year, the Independent Directors of the Company met on May 19, 2023, without the attendance of Non-Independent Directors and members of Management. The Independent Directors inter-alia reviewed the performance of the non-independent directors, Board as a whole and Chairman of the Company, on parameters of effectiveness and to assess the quality, quantity and timeliness of flow of information between the management and the Board. The Independent Directors were satisfied with all the above.

III. Committees of the Board

A. Audit Committee

- i) The Board has constituted a qualified Audit Committee in compliance with Section 177 of the Act, read with Regulation 18 of SEBI Listing Regulations. All the members of the Committee are Independent Directors including the Chairman.
- ii) The role, powers and functions of the Audit Committee are as per Section 177 of the Act and SEBI Listing Regulations. The terms of reference of this Committee are as required by SEBI under Regulation 18 read with part C of Schedule II of SEBI Listing Regulations. Besides having access to all the required information within the Company, the Committee can obtain external professional advice whenever required.

The Committee acts as a link between the Statutory and Internal Auditors and the Board of Directors of the Company. It is authorized to select and establish accounting policies, review reports of the Statutory and the Internal Auditors and meet with them to discuss their findings, suggestions and other related matters. The Committee is empowered to recommend the appointment and remuneration payable to the Statutory Auditors.

iii) During the year under review, the Committee met five times on May 19, 2023, August 11, 2023, November 8, 2023, February 12, 2024, and March 15, 2024. The gap between two meetings did not exceed one hundred and twenty days. The Composition of the Audit Committee and the attendance of each member of the Committee are given below.

		Number of during t	•
Name	Category	Held	Attended
Mr. M. Ramprasad, Chairman	Independent, Non-Executive	5	4
Mr. N Mohan Nambiar, Member (Retired on 10.04.2024)	Independent, Non-Executive	5	5
Dr. Ganesh Devaraj, Member	Independent, Non-Executive	5	3
Mr. Harjeet Singh Wahan, Member (Retired on 05.11.2023)	Non-Independent, Non-Executive	2	2
Ms. Aruna Thangaraj, Member	Independent, Non-Executive	5	5

- iv) The Chairman of the Audit Committee had attended the Annual General Meeting of the Company held on August 4, 2023.
- v) The Company Secretary acts as the Secretary to the Committee. The Managing Director, Statutory Auditors, Internal Auditor and Chief Financial Officer of the Company attended the committee meetings as invitees.

B. Nomination and Remuneration Committee

- i) The Nomination and Remuneration Committee ("NRC") is constituted in compliance with the requirements of Regulation 19 of SEBI Listing Regulations and Section 178 of the Act.
- ii) The terms of reference of the Committee are as required under Regulation 19 read with Part D of Schedule II of SEBI Listing Regulations and also with the requirement of Section 178 of the Act.
- iii) The Committee had met twice in the year on May 19, 2023, and March 15, 2024. The necessary quorum was present for all the meeting. The Composition of the NRC and the attendance of each member of the Committee are given below.

		Number of Meetings during the year	
Name	Category	Held	Attended
Dr. Ganesh Devaraj, Chairman	Independent, Non-Executive	2	1
Mr. M Ramprasad, Member	Independent, Non-Executive	2	1
Mr. N Mohan Nambiar, Member (Retired on 10.04.2024)	Independent, Non-Executive	2	2
Mr. Sudarsan Varadaraj*, Member	Non-Independent, Non-Executive	_	_

Note: *Mr. Sudarsan Varadaraj was inducted as a Member of the Committee in the place of Mr. N Mohan Nambiar with effect from 10th April 2024.

- iv) The Chairman of the NRC had attended the Annual General Meeting of the Company held on August 4, 2023.
- v) This Committee would look into and determine the Company's policy on remuneration packages of the Executive directors and Senior Management.

vi) This Committee shall identify the persons, who are qualified to become Directors of the Company/who may be appointed in Senior Management in accordance with the criteria laid down, recommend to the Board their appointment and removal and also shall carry out evaluation of every Director's performance. Committee shall also formulate the criteria for determining qualifications, positive attributes, independence of the Directors and recommend to the Board a Policy, relating to the remuneration for the Directors, Key Managerial Personnel and other employees.

- vii) The remuneration policy of the Company is annexed to the Board's Report and can also be accessed on the Company's website at "https://www.elgi.com/in/wp-content/uploads/2019/05/Remuneration-Policy.pdf."
- viii) Performance Evaluation of non-executive and Independent Directors

Pursuant to the provisions of the Act and Regulation 37(10) of the SEBI Listing Regulations, the Board has carried out the annual performance evaluation of its own performance, the Directors individually as well as the evaluation of the working of its Audit Committee, Nomination and Remuneration Committee, Compensation Committee, Corporate Social Responsibility Committee, Risk Management Committee and Stakeholders Relationship Committee. A peer review was done by all the Directors evaluating every other Director. They also evaluated various aspects of the Board such as adequacy of the composition of the Board and its Committees, Board Diversity, execution and performance of specific duties, obligations and governance. Feedback on the appraisal has been provided to the board members.

C. Stakeholders Relationship Committee

- i) The Stakeholders Relationship Committee ("SRC") was constituted in compliance with the provisions of Section 178(5) of the Act, read with Regulation 20 and Part D of Schedule II of SEBI Listing Regulations.
- ii) The terms of reference of this Committee are as required under Regulation 20 read with Part D of Schedule II of the SEBI Listing Regulations. The SRC of the Board is empowered to oversee the redressal of investors' complaints pertaining to share transfer, non-receipt of annual reports, dividend payments, issue of duplicate certificates, transfers and transmission of shares and other miscellaneous complaints. The committee also approved transfer, transmission, transposition, name deletion and issue of duplicate share certificates. In addition, the Committee looks into other issues including status of dematerialization/re-materialization of shares as well as systems and procedures followed to track investor complaints and suggest measures for improvement from time to time.
- iii) The Committee had met once in the year on May 19, 2023. The necessary quorum was present for the meeting. The composition of the SRC and the details of meetings attended by its members are given below:

			Meetings during e year	
Name	Category	Held	Attended	
Mr. N Mohan Nambiar, Chairman (Retired on 10.04.2024)	Independent, Non-Executive	1	1	
Mr. Jairam Varadaraj, Member	Non-Independent, Executive	1	1	
Mr. Sudarsan Varadaraj#, Member	Non-Independent, Non-Executive	1	1	
Ms. Aruna Thangaraj*, Member	Independent, Non-Executive	-	-	

Note: #Mr. Sudarsan Varadaraj was appointed as the Chairman of the Committee with effect from 10th April 2024 consequent to the retirement of Mr. N Mohan Nambiar. *Ms. Aruna Thangaraj was inducted as a Member of the Committee in the place of Mr. N Mohan Nambiar with effect from 10th April 2024

- iv) The Chairman of the SRC had attended the Annual General Meeting of the Company held on August 4, 2023.
- v) Mr. Prakash S was the Company Secretary and Compliance Officer till he resigned on December 4, 2023. Subsequently, Mrs. Vaishnavi PM was appointed as the Compliance Officer of the Company with effect from December 7, 2023. Mrs. Devika Sathyanarayana has been appointed as the Company Secretary and Compliance Officer with effect from May 27, 2024, for ensuring compliance of capital and securities markets related laws.

ANNEXURE I ELGI EQUIPMENTS LIMITED

vi) The total number of complaints received and replied to the satisfaction of shareholders during the year ended on March 31, 2024, was 9. There were no outstanding complaints as on March 31, 2024.

- vii) The SRC has a sub-committee viz., "Committee of Directors" to manage all routine shares related issues. The members of the SRC are the members of the Committee of Directors. No sitting fee is paid to the members of the Committee of Directors. The Committee of Directors meets as and when required. During the year the Committee has met 46 times.
- viii) Pursuant to Regulation 40(9) of SEBI Listing Regulations, a certificate confirming due compliance of share transfer formalities by the Company from a Practising Company Secretary has been submitted to the Stock Exchanges within the stipulated time.

D. Risk Management Committee

- i) The Risk Management Committee ("RMC") was constituted in compliance with the provisions of Regulation 21 of SEBI Listing Regulations with majority of Board of Directors as its members.
- ii) The terms of reference of this Committee are as specified under Regulation 21 of SEBI Listing Regulations, read with Part D of Schedule II. The RMC shall monitor and review the risk management plan of the Company and perform such other functions as mandated by the Board of Directors.
- iii) The Committee met twice during the year on April 26, 2023, and October 20, 2023. The necessary quorum was present for all the meetings. The gap between two meetings did not exceed one hundred and eighty days. The composition of the RMC and the details of meetings attended by its members are given below:

		Number of Meetings during the year		
Name	Category	Held	Attended	
Ms. Aruna Thangaraj, Chairperson	Independent, Non-Executive	2	2	
Mr. Harjeet Singh Wahan*, Member (Retired on 05.11.2023)	Non-Independent, Non-Executive	2	2	
Mr. Jairam Varadaraj, Member	Non-Independent, Executive	2	2	
Mr. Jayakanthan R#, Member (Retired on 18.03.2024)	Chief Financial Officer	2	2	
Mr. Anvar Jay Varadaraj*, Member (Appointed on 08.11.2023)	Executive Director	_	-	
Mr. Indranil Sen, Member# (Appointed on 18.03.2024)	Chief Financial Officer	_	_	

Note: *Mr. Anvar Jay Varadaraj, Executive Director was inducted as member of the Committee in the place of Mr. Harjeet Singh Wahan with effect from 8th November 2023 #Mr. Indranil Sen, Chief Financial Officer was inducted as member of the Committee in the place of Mr. Jayakanthan R with effect from 18th March 2024.

- iv) The top 10 risks affecting the Company were reviewed by the Committee. In accordance with Regulation 21 of the SEBI Listing Regulations, the Company has been regularly reviewing and upgrading the Cyber Security measures for safeguarding the network, systems and data.
- v) Up-to-date technology is deployed to ensure that Emails are scanned and quarantined if risks are detected. Multi-factor authentication has been implemented for minimizing cyber risks due to password hacks. The Company has implemented EDR (End Point Detection and Response system) to detect and respond to threats originating from endpoints. Security Information and Event Management (SIEM) solution has been implemented across all critical on-premises platforms to monitor logs and identify anomalies that could lead to potential threats. Privilege or elevated access to systems are logged using PAM (Privileged Access Management) solutions. The Company complies with ISO 27001 for its IT Operations and plans to extend this to all critical functions. Critical payloads where possible are moved to Cloud to derive benefits of enhanced security and availability. All critical on-premises systems are implemented with DR and Failover systems. IT security audits are done quarterly to ensure there are no vulnerabilities.

E. Corporate Social Responsibility Committee

i) In compliance with the provisions of Section 135 of the Act and the Companies (Corporate Social Responsibility Policy) Rules, 2014, the Company has constituted the Corporate Social Responsibility ("CSR") Committee.

- ii) The CSR Committee formulate and recommends to the Board, a CSR Policy and the annual action plan indicating the activities to be undertaken by the Company as specified in Schedule VII of the Act. The Committee recommends the amount of expenditure to be incurred on the activities mentioned in the CSR Policy and monitors the implementation of the CSR Policy.
- iii) The Committee met thrice during the year on May 19, 2023, August 11, 2023, and February 12, 2024. The necessary quorum was present for all the meetings. The composition of the CSR Committee and the details of meetings attended by its members are given below:

			Number of Meetings during the year		
Name	Category	Held	Attended		
Mr. Jairam Varadaraj, Chairman	Non-Independent, Executive	3	3		
Mr. B Vijayakumar, Member	Independent, Non-Executive	3	1		
Ms. Aruna Thangaraj, Member	Independent, Non-Executive	3	3		
Mr. Anvar Jay Varadaraj*, Member	Executive Director	-	-		

Note: *Mr. Anvar Jay Varadaraj, Executive Director was inducted as member of the Committee with effect from 12th February 2024

F. Compensation Committee

- i) The Board of Directors have constituted a Compensation Committee in accordance with the provisions of SEBI (Share Based Employee Benefits and Sweat Equity) Regulations, 2021 for dealing with matters relating to the implementation of the Elgi Equipments Limited Employee Stock Option Plan 2019.
- ii) The Compensation Committee of the Board is authorised to perform all the functions and execute all powers as bestowed under the Elgi Equipments Limited Employee Stock Option Plan 2019.
- iii) The Committee did not meet during the year. The composition of Committee is given below:

Name	Category
Dr. Ganesh Devaraj, Chairman	Independent, Non-Executive
Mr. N Mohan Nambiar, Member (Retired on 10.04.2024)	Independent, Non-Executive
Mr. M Ramprasad, Member	Independent, Non-Executive
Mr. Sudarsan Varadaraj, Member*	Non-Independent, Non-Executive

Note: *Mr. Sudarsan Varadaraj was inducted as a Member of the Committee in the place of Mr. N Mohan Nambiar with effect from 10th April 2024.

ELGI EQUIPMENTS LIMITED

IV. Senior Management

i) The particulars of the Senior Management including the changes therein since the close of the previous financial year are as follows:

S.No.	Name	Designation	Details of changes
1	Mr. Bheemsingh Melchisedec	Director - Operations	Nil
2	Mr. Venu Madhav K	Director - Technology	Nil
3	Mr. Ramesh Ponnuswami	Executive Director OSEA	Nil
4	Mr. S. Sriram	Director - Special Projects	Retired with effect from September 30, 2023
5	Mr. Premendra	Chief Strategy Officer	Nil
6	Mr. Ambat Rajesh Premchandran	Director – ISAAME	Resigned with effect from December 5, 2023
7	Mr. Bhavesh Karia	President – ISAAME	Appointed with effect from November 2, 2023
8	Mr. Nitesh Jain	Chief Human Resource Officer	Appointed with effect from April 28, 2023
9	Mr. Jayakanthan R	Chief Financial Officer/Senior Managerial Personnel	Retired as Chief Financial Officer with effect from March 18, 2024. Appointed as Senior Management Personnel with effect from March 19, 2024
10	Mr. Indranil Sen	Chief Financial Officer	Appointed as Chief Financial Officer with effect from March 18, 2024
11	Mr. Prakash S	Company Secretary	Resigned with effect from December 4, 2023

V. Remuneration of Directors

- i) During the year, the Non-Executive Directors of the Company had no pecuniary relationship or transactions with the Company, other than sitting fees and reimbursement of expenses incurred by them for attending meetings of the Company.
- ii) The details on the criteria for making payments to the Non-Executive Director(s) is available on the Company's website www.elgi.com.
- iii) The Company has not granted any stock options to its Board members.
- iv) The remuneration paid to the directors of the Company is within the limits prescribed under the Companies Act, 2013 and the SEBI Listing Regulations.

v) Details of the remuneration to the Directors:

(a) Details of the remuneration for Non-Executive Directors for the year ended March 31, 2024

S. No.	Name of the Director	Sitting Fees (₹.)
1	Ms. Aruna Thangaraj	3,80,000
2	Mr. B. Vijayakumar	1,00,000
3	Dr. Ganesh Devaraj	2,60,000
4	Mr. Harjeet Singh Wahan	1,20,000
5	Mr. M. Ramprasad	4,30,000
6	Mr. N Mohan Nambiar	3,50,000
7	Mr. Sudarsan Varadaraj	80,000
	Total	17,20,000

(b) Details of Remuneration for the Executive Directors for the year ended March 31, 2024

Amount in ₹

S.No.	Particulars of Remuneration	Mr. Jairam Varadaraj, Managing Director	Mr. Anvar Jay Varadaraj, Executive Director
1	Gross salary:		
	(a) Salary as per provisions contained in Section 17(1) of the Income-tax Act, 1961	2,33,31,731	87,19,087
	(b) Value of perquisites under Section 17(2) of the Income-tax Act, 1961		
2	Employee Stock Option	-	-
3	Others - Retirement benefits	1,00,000	1,00,000
	Total	2,34,31,731	88,19,087

The variable salary of the Managing Director and Executive Director was evaluated based on a combination of both Company performance and individual performance. The Company's performance is assessed as against achievement of sales, profit, cash flow and quality, and the Managing Directors and Executive Director's individual performance was assessed based on the performance of senior management personnel on an average and own performance.

Services of the Managing Director and Executive Director may be terminated by either party, giving the other party three months' notice. There is no provision for payment of severance pay.

ELGI EQUIPMENTS LIMITED

VI. General Body Meetings

i) Details of location and time of holding the last three AGMs:

Year	Date	Time	Venue	Special Resolutions passed, if any
2022-23	August 4, 2023	4.15 PM	Through Video Conferencing (VC)/ Other Audio-Visual Means (OAVM)	Nil
2021-22	August 12, 2022	4.15 PM	Through Video Conferencing (VC)/ Other Audio-Visual Means (OAVM)	a) Approval for modification of the date of expiry of the second term of Mr. N Mohan Nambiar (DIN: 00003660) as Independent Director of the Company to April 10, 2024, being the day, he attains 75 years of age.
2020-21	August 2, 2021	4.30 PM	Through Video Conferencing (VC)/ Other Audio-Visual	a) Approval for payment of consultancy fees to Mr. Harjeet Singh Wahan (DIN: 00003358), Non-executive Director of the Company for rendering services in the nature of business process consulting with effect from April 1, 2021 to March 31, 2022.
	N	Means (OAVM)	b) Approval for selling or disposing of the property of Pattons Inc, USA a material subsidiary of the Company pursuant to Regulation 24(6) of SEBI Listing Regulations.	

ii) Extra Ordinary General Meeting:

During the year under review no Extra Ordinary General Meeting was held.

iii) Postal Ballots

No Postal Ballot was conducted during the financial year 2023-24. None of the businesses proposed to be transacted at the ensuing AGM require passing a resolution through postal ballot.

VII. Means of Communication

- i. The quarterly results and annual results are published in newspapers viz. Business Line (all editions)/Economic Times (all editions) (English newspapers) and The Hindu (Tamil)/Dinamani (Vernacular newspapers) and simultaneously hosted on the Company's website www.elgi.com.
- ii. The official news releases are also hosted on the Company's website www.elgi.com.
- iii. Additionally, the Company has the practice of mailing quarterly results to the shareholders and the members are also kept informed about important developments in the Company.
- iv. The presentations made to institutional investors or to the analysts are also hosted on Company's website www.elgi.com.

VIII.General Shareholder's Information

a.	Sixty Fourth Annual General Meeting	
	Day, Date and Time	Wednesday, July 31, 2024, at 4:30 PM (IST)
	Venue	Video Conferencing or other Audio-Visual means
b.	Financial Year	April 1, 2024 to March 31, 2025
C.	Book closure dates	Thursday, July 25, 2024 to Wednesday, July 31, 2024 (both days inclusive)

d.	Dividend Payment dates	Before August 29, 2024
e.	Listing of Equity Shares	BSE Limited ("BSE") Phiroze Jeejeebhoy Towers, Dalal Street, Mumbai - 400001 National Stock Exchange of India Ltd. ("NSE") Exchange Plaza, C-1, Block G, Bandra Kurla Complex, Bandra (E), Mumbai-400 051
	Listing Fee	Annual listing fee for the financial year 2023-24 paid to the Stock Exchanges.
	Depository Fee	Annual custody fee for the financial year 2023-24 paid to the Depositories.
	Corporate Identity Number	L29120TZ1960PLC000351
f.	Stock Code	
	Trading Symbol at	BSE: 522074 NSE: ELGIEQUIP
	Demat ISIN in NSDL & CDSL	Equity Shares: INE285A01027

G. Stock Price Data:

		BS	E			NS	Ε	
	Share P		Price Sensex Points		Share Price		CNX Nifty Points	
Month	HIGH (₹)	LOW (₹)	HIGH	LOW	HIGH (₹)	LOW (₹)	HIGH	LOW
Apr-23	515.00	430.90	61,209.46	58,793.08	514.90	430.00	18,089.15	17,312.75
May-23	583.30	428.65	63,036.12	61,002.17	583.80	428.50	18,662.45	18,042.40
Jun-23	565.10	523.30	64,768.58	62,359.14	566.95	523.05	19,201.70	18,464.55
Jul-23	622.95	532.05	67,619.17	64,836.16	623.00	532.70	19,991.85	19,234.40
Aug-23	544.90	462.50	66,658.12	64,723.63	544.95	463.00	19,795.60	19,223.65
Sep-23	538.40	482.50	67,927.23	64,818.37	538.90	482.10	20,222.45	19,255.70
Oct-23	516.90	466.45	66,592.16	63,092.98	517.00	466.80	19,849.75	18,837.85
Nov-23	544.95	496.65	67,069.89	63,550.46	540.90	497.00	20,158.70	18,973.70
Dec-23	554.60	503.05	72,484.34	67,149.07	554.00	503.10	21,801.45	20,183.70
Jan-24	616.95	525.00	73,427.59	70,001.60	617.00	524.00	22,124.15	21,137.20
Feb-24	703.40	582.85	73,413.93	70,809.84	703.95	582.30	22,297.50	21,530.20
Mar-24	714.50	570.05	74,245.17	71,674.42	714.20	576.55	22,526.60	21,710.20

ANNEXURE I ELGI EQUIPMENTS LIMITED

H. Share Price performance in comparison to broad based indices - BSE Sensex Share Price Movement

75000.00 750 74000.00 725 73000.00 700 72000.00 675 71000.00 650 SHARE PRICE (in ₹) 70000.00 625 69000.00 600 68000.00 575 67000.00 550 66000.00 525 65000.00 500 64000.00 475 63000.00 450 62000.00 61000.00 425 60000.00 400 July 2023 May 2023 April 2023 January 2024 June 2023 August 2023 February 2024 March 2024 September 2023 October 2023 November 2023 December 2023 --- ELGI HIGH → SENSEX HIGH **MONTH**

ELGI SHARE PRICE vs BSE SENSEX

The Company's securities have not been suspended from trading in any of the exchanges.

I. Registrar and Share Transfer Agents

Link Intime India Private Ltd (Head Office), C-13, 247 Park, L.B.S. Marg, Vikroli (West), Mumbai – 400083 having Coimbatore Branch at "Surya", 35, May Flower Avenue, II Floor, Behind Senthil Nagar, Sowripalayam Road, Coimbatore – 641028, Tamil Nadu deals with all aspects of investor servicing relating to shares in both physical and demat form.

J. Share Transfer System

The Company's shares being in compulsory dematerialized (demat) list are transferable through the depository system. The Securities and Exchange Board of India has mandated that the transfer of securities held in physical form, except in case of transmission or transposition, shall not be processed by the listed entities/Registrars and Share Transfer Agents with effect from April 1, 2019. Therefore, members holding share(s) in physical form are requested to immediately dematerialize their shareholding in the Company. All requests for dematerialization of shares are processed and confirmed to the depositories, NSDL and CDSL, within 15 days. The Committee of Directors generally meets as and when required..

K. Details of Unclaimed Shares Suspense Account

Particulars	Number of Shareholders	Number of Shares
Aggregate number of shareholders and the outstanding shares in the share's suspense account lying as on April 1, 2024	335	4,30,691
Number of shareholders who approached the Company for transfer of shares from shares suspense account during the year	10	31,603
Number of shareholders to whom shares were transferred from unclaimed shares suspense account during the year	10	31,603
Shareholders whose shares are transferred to the demat account of the IEPF Authority as per Section 124 of the Act*	158	38,140
Aggregate number of shareholders and the outstanding shares in the shares suspense account lying as on March 31, 2024	167	3,99,088

^{*}The voting rights on the shares outstanding in the suspense account as on March 31, 2024, shall remain frozen till the rightful owner of such shares claims the shares.

Details of Shares transferred to IEPF Authority during 2023-24

Pursuant to Sections 124 and 125 of the Act read with the Investor Education and Protection Fund Authority (Accounting, Audit, Transfer and Refund) Rules, 2016 ("IEPF Rules"), dividends, if not claimed for a consecutive period of seven years from the date of transfer to Unpaid Dividend Account of the Company, are liable to be transferred to the Investor Education and Protection Fund ("IEPF"). In pursuance to the said rules, 38,140 shares were transferred to IEPF Authority during 2023-24. The voting rights on the shares outstanding in the IEPF Authority as on March 31, 2024, shall remain frozen till the rightful owner of such shares claims the shares.

L. Shareholding pattern as on March 31, 2024

Category	Number of Shares	% to Total
Promoters & Promoters group	98,854,180	31.19
Mutual Funds	10,902,539	3.44
Alternate Investment Funds	4,673,483	1.47
Banks	140	0.00
Insurance Companies	201,030	0.06
NBFC Registered with RBI	3001	0.00
Foreign Portfolio Investors Category I	87,508,283	27.61
Foreign Portfolio Investors Category II	3,111,232	0.98
Foreign Institutional Investors	3,006,015	0.95
Foreign Bank	4,000	0.00
Associate companies/Subsidiaries	540,074	0.17
Directors and their relatives (excluding independent directors and nominee directors)	207,666	0.07
IEPF	1,401,539	0.44
Resident Individuals holding nominal share capital up to ₹ 2 lakhs	28,228,133	8.91
Resident Individuals holding nominal share capital in excess of ₹ 2 lakhs	37,657,540	11.88
Non-Resident Indians	2,976,164	0.94
Foreign Nationals	31,400	0.01
Bodies Corporate	31,199,212	9.84
Clearing Members	70	0.00
LLP	3,078,192	0.97
Employee	270,240	0.09
HUF	2,156,660	0.68
Unclaimed or Suspense or Escrow Account	399,088	0.13
Trusts	3,935	0.00
Total	316,909,016	100.00

ELGI EQUIPMENTS LIMITED

(i) Distribution of Shareholding as on March 31, 2024

	Number of		Number of	% to total
Category	holders	% to holders	shares	shares
Upto 5000	55,093	97.8370	10,018,113	3.1612
5001 to 10000	467	0.8293	3,441,377	1.0859
10001 to 20000	234	0.4155	3,393,086	1.0707
20001 to 30000	138	0.2451	3,389,317	1.0695
30001 to 40000	70	0.1243	2,485,355	0.7842
40001 to 50000	30	0.0533	1,378,238	0.4349
50001 to 100000	90	0.1598	6,781,120	2.1398
100001 & above	189	0.3356	286,022,410	90.2538
Total	56,311	100.00	316,909,016	100.00

M. Dematerialization of Shares and liquidity

The Company's shares are compulsorily traded in dematerialised form on NSE and BSE. Equity shares of the Company representing 99.35% of the Company's equity share capital are dematerialised as on March 31, 2024. Your Company confirms that the entire Promoter's holdings are in electronic form and the same is in line with the directions issued by SEBI.

N. Outstanding GDRs/ADRs/Warrants or any Convertible Instruments and their likely impact on equity

There are no outstanding warrants or any convertible instruments. The Company has not issued GDR/ADR.

O. Commodity price risk or foreign exchange risk and hedging activities:

Not applicable

P. Plant locations.

- i. SF No 353,354/1, 2, 355, 356, 357 part, 375, 387/2 Part, Elgi Industrial Complex Trichy Road, Singanallur, Coimbatore, Tamil Nadu 641 005
- ii. SF No 221/1, 2, 3, 4PT, 5, 222/1B, 2, 223/1PT, 2, 225/1, 2, 226/1, 2C, 227/1, 2A, 2B, 2C1, 228/1, 2A, 229/B1, B2,B3 Kothavadi Road, Kodangipalayam Village Singarampalayam (Post), Kinathukadavu Taluk, Coimbatore, Tamil Nadu 642109
- iii. 212/1A, 213/1, Foundry Plant, Kodangipalayam Village, Nallatipalayam Road, Kinathukadavu, Pollachi Tk., Coimbatore, Tamil Nadu 642109
- iv. SF No 84, Motor Division, Arasur Road, Arasur Village, Coimbatore, Tamil Nadu 641407

Q. Address for Correspondence

Registrar & Share Transfer Agents (R&TA) (matters relating to Shares, Dividends, Annual Reports)	Link Intime India Private Limited SEBI Registration No: INR000004058 Branch Office: "Surya", 35, Mayflower Avenue, Behind Senthil Nagar, Sowripalayam, Coimbatore – 641028, Tamil Nadu	Tel: 0422-2314792 e-mail: <u>coimbatore@linkintime.co.in</u>
For any other general matters or in case of any difficulties/grievances	Secretarial Department Elgi Equipments Limited Elgi Industrial Complex III, Trichy Road, Singanallur, Coimbatore – 641005	Tel: 91-422-2589555 Fax: 91-422-2573697 e-mail: <u>investor@elgi.com</u>
Website Address	www.elgi.com	
Email ID of Investor of Grievances Section	investor@elgi.com	
Name of the Compliance Officer	Mrs. Devika Sathyanarayana	

R. Credit Rating:

The Company does not have any Debt instruments or fixed deposit programme or any scheme or proposal involving mobilization of funds either in India or abroad that requires Credit Rating.

IX. Disclosures:

- a) Disclosures on materially significant related party transactions that may have potential conflict with the interest of the Company at large: There were no materially significant transactions with the related parties, during the year, which were in conflict with the interests of the Company and that require an approval of the Company in terms of the SEBI Listing Regulations. The transactions entered into with the related parties during the financial year were in the ordinary course of business and at arm's length basis and were approved by the Audit Committee.
- b) Details of non-compliance by the Company, penalties, and strictures imposed on the Company by Stock Exchanges or SEBI or any Statutory Authorities, on any matter relating to capital markets, during the last three years. During the financial year 2021-22, the Company has paid a fine of ₹ 11,800/- each to BSE and NSE towards not making prior intimation under Regulation 29(2)/29(3) of SEBI Listing Regulations.
- c) Whistle Blower policy and affirmation that no personnel have been denied access to the Audit Committee: The Company has in place a vigil mechanism/whistle blower policy in accordance with the SEBI Listing Regulations and the Act. The Company conducts regular 'Employee Meets' every quarter where all the employees have a chance to interact directly with the Managing Director of the Company. Besides this, the Managing Director is reachable via e-mail and landline. Any issue brought to the attention of the management, whether resolved or not, is placed before the Audit Committee for its perusal and comments. No personnel have been denied access to the Audit Committee of the Company.
- d) Details of compliance with mandatory requirements and adoption of the non-mandatory requirements: The Company has complied with all the mandatory requirements of Corporate Governance norms as enumerated in the SEBI Listing Regulations. A report on the compliances on the applicable laws for the Company is placed before the Board on a quarterly basis for its review.

The Company has adopted the following non-mandatory requirements.

- i) Quarterly results are being sent to the shareholders.
- e) The Company has framed a Material Subsidiaries Policy and the same is placed on the Company's website and the web link for the same is https://www.elgi.com/in/wp-content/uploads/2019/05/Policy-for-Material-Subsidiaries.pdf
- f) The Company has framed a Related Party Transaction Policy and the same is placed on the Company's website and the web link for the same is https://www.elgi.com/in/wp-content/uploads/2019/05/Related-Party-Transactions-Policy.pdf
- g) During the financial year ended March 31, 2024, the Company did not engage in commodity hedging activities.
- h) The Company has not raised any funds through preferential allotment or qualified institutional placement as specified under Regulation 32 (7A) of SEBI Listing Regulations.
- i) The Company has obtained a certificate from a company secretary in practice that none of the Directors on the Board of the Company have been debarred or disqualified from being appointed or continuing as directors of companies by the Securities and Exchange Board of India/Ministry of Corporate Affairs or any such statutory authority. The Certificate is annexed to this report.
- j) During the year under review, the recommendations made by the Committees have been accepted and there were no instances where the Board of Directors had not accepted any recommendation of the Committees.
- k) Price Waterhouse Chartered Accountants LLP is the statutory auditors of the Company. The Company and its Subsidiary ATS Elgi Limited have paid a sum of ₹ 80,00,000/- plus out of pocket expenses and applicable taxes as fees on consolidated basis to the statutory auditor and all entities in the network firm/entity of which the statutory auditor is a part for the services rendered by them.

- l) As per the provisions of the Sexual Harassment of Women at Workplace (Prevention, Prohibition and Redressal) Act, 2013, the Company has constituted an Internal Complaints Committee. During the year 2023-24, one complaint was received by the Committee and the same was resolved. As such, there are no complaints pending as at the end of the financial year.
- m) Disclosure by listed entity and its subsidiaries of 'Loans and advances in the nature of loans to firms/companies in which directors are interested by name and amount': Not applicable.
- n) Details of material subsidiaries of the listed entity (based on the financials for the year ended March 31, 2024), including the date and place of incorporation and the name and date of appointment of the statutory auditors of such subsidiaries:

S.No.	Name of the material subsidiary	Date of Incorporation/ Acquisition	Place of Incorporation	Name of the Statutory Auditors	Date of appointment of Statutory Auditors
1	Elgi Compressors USA Inc	15.11.2012	North Carolina, USA	Scharf Pera & Co PLLC	21.03.2023
2	Pattons Inc	28.11.2012	North Carolina, USA	Scharf Pera & Co PLLC	21.03.2023
3	Elgi Compressors Europe SRL	31.01.2019	Belgium, Europe	BDO	20.09.2021
4	Rotair SPA	29.08.2012	Italy, Europe	Price Waterhouse Coopers SpA	07.06.2023

- o) There has been no instance of non-compliance of any requirement of Corporate Governance Report as stated above.
- p) The Company has complied with all the mandatory requirements specified in Regulations 17 to 27 and clauses (b) to (i) of Regulation 46(2) of SEBI Listing Regulations.
- q) The Company has engaged a qualified practising company secretary to carry out a share capital audit to reconcile the total admitted equity share capital with the National Securities Depository Limited ("NSDL") and the Central Depository Services (India) Limited ("CDSL") and the total issued and listed equity share capital of the Company. The audit report confirms that the total issued/paid-up capital is in agreement with the total number of shares in physical form and the total number of dematerialised shares held with NSDL and CDSL.
- r) In the preparation of the financial statements, the Company has followed the Indian Accounting Standards (Ind AS) referred to in Section 133 of the Act. The significant accounting policies which are consistently applied are set out in the Notes to the Financial Statements. Your Company has not adopted any alternative accounting treatment prescribed differently from the Ind AS.
- s) Business risk evaluation and management is an ongoing process within the Company. The top 10 risks as identified as affecting the enterprise is being assessed by the Risk Management Committee and is further periodically examined by the Board for the mitigation steps and residual risks. There has been no instance of non-compliance of any requirement of corporate governance report as stated above. The Company regularly intimates the shareholders through quarterly communiques on the performance of the Company. Apart from the above, the Company has not adopted any of the discretionary requirements as specified in Part E of Schedule II of SEBI Listing Regulations.
- t) The CEO and CFO certification of the financial statements for the year has been submitted to the Board of Directors in its meeting held on May 27, 2024, as required under the SEBI Listing Regulations. All Board Members and Senior Management personnel have affirmed their compliance with the code of conduct for the year under review.
- u) Your Company has received confirmations from the Board (incorporating duties of Independent Directors) and the Senior Management personnel regarding their adherence to the Code of Conduct. The Annual Report of the Company contains a certificate by the MD & CEO, on the compliance declarations received from Independent Directors, Non-Executive Directors and Senior Management. The Code has been hosted on the Company's website under the web link www.elgi.com.

v) Your Company has adopted a Code of Conduct as per Securities and Exchange Board of India (Prohibition of Insider Trading) Regulations, 2015, as amended. All Designated Persons who could have access to the Unpublished Price Sensitive Information of the Company are governed by the Code. During the year under review, there has been due compliance with SEBI (Prohibition of Insider Trading) Regulations, 2015. The Code has been hosted on the Company's website.

- w) The Company has also formulated "The Code of Practices and Procedures for Fair Disclosure of Unpublished Price Sensitive Information (UPSI)" in compliance with the SEBI (Prohibition of Insider Trading) Regulations, 2015.
- x) There are no agreements that require disclosure under clause 5A of paragraph A of Part A of Schedule III of the SEBI Listing Regulations.

DECLARATION REGARDING COMPLIANCE BY BOARD MEMBERS AND SENIOR MANAGEMENT PERSONNEL WITH THE COMPANY'S CODE OF CONDUCT

This is to confirm that for the financial year ended March 31, 2024, all members of the Board and the Senior Management Personnel have affirmed in writing their adherence to the Code of Conduct adopted by the Company.

Jairam Varadaraj

Managing Director DIN: 00003361

Place: Coimbatore Date: May 27, 2024

ANNEXURE I ELGI EQUIPMENTS LIMITED

Certificate on Corporate Governance for the year ended March 31, 2024

То

The Members of M/s. Elgi Equipments Limited

Dear Sir,

We have examined the compliance conditions of Corporate Governance by M/s. Elgi Equipments Limited ("the Company") for the financial year ended 31st March 2024 as stipulated under SEBI (Listing Obligations and Disclosure Requirements) Regulations, 2015.

The compliance of conditions of Corporate Governance is the responsibility of the Management. Our examination was limited to a review of the procedures and implementations thereof adopted by the Company for ensuring compliance with the conditions of Corporate Governance as stipulated under SEBI (Listing Obligations and Disclosure Requirements) Regulations, 2015. It is neither an audit nor an expression of opinion on the financial statements of the Company.

In our opinion and to the best of our information and according to the explanation given to us and based on the representations made by the Directors and Management, we certify that the Company has complied with the conditions of Corporate Governance as stipulated under SEBI (Listing Obligations and Disclosure Requirements) Regulations, 2015 for the financial year ended 31st March 2024.

We further state that such compliance is neither an assurance as to the future viability of the Company nor of the efficiency or effectiveness with which the management has conducted the affairs of the Company.

For MDS & Associates LLP Company Secretaries

Place: Coimbatore Date: May 27, 2024

> M D SELVARAJ Managing Partner FCS No.: 960; C P No.: 411 Peer Review No. 3030/2023

UDIN: F000960F000417959

Certificate of Non-Disqualification of Directors

(pursuant to Regulation 34(3) and Schedule V Para C clause (10)(i) of the SEBI (Listing Obligations and Disclosure Requirements) Regulations, 2015)

То

The Members of M/s. ELGI EQUIPMENTS LIMITED

(CIN: L29120TZ1960PLC000351) Elgi Industrial Complex III, Trichy Road, Singanallur, Coimbatore – 641005

We have examined the relevant registers, records, forms, returns and disclosures received from the Directors of **M/s. ELGI EQUIPMENTS LIMITED** having CIN L29120TZ1960PLC000351 and having registered office at Elgi Industrial Complex III, Trichy Road, Singanallur, Coimbatore – 641005 (hereinafter referred to as 'the Company'), produced before us by the Company for the purpose of issuing this Certificate, in accordance with Regulation 34(3) read with Schedule V Para-C Sub clause 10(i) of the Securities Exchange Board of India (Listing Obligations and Disclosure Requirements) Regulations, 2015.

In our opinion and to the best of our information and according to the verifications (including Directors Identification Number (DIN) status at the portal www.mca.gov.in) as considered necessary and explanations furnished to us by the Company & its officers, we hereby certify that none of the Directors on the Board of the Company as stated below for the Financial Year ending on **31st March 2024** have been debarred or disqualified from being appointed or continuing as Directors of companies by the Securities and Exchange Board of India, Ministry of Corporate Affairs or any such other Statutory Authority.

Sr. No	Name of Director	DIN	Date of appointment in Company
1	Mr. Jairam Varadaraj (Managing Director)	00003361	29/05/1992
2	Mr. Sudarsan Varadaraj	00133533	18/11/1993
3	Mr. Balakrishnan Vijayakumar	00015583	11/01/1993
4	Mr. Mohan Nambiar	00003660	16/02/1983
5	Mr. Ramprasad Mathrubutham	00004275	25/09/2004
6	Dr. Ganesh Devaraj	00005238	30/10/2003
7	Ms. Aruna Thangaraj	07444726	27/05/2019
8	Mr. Anvar Jay Varadaraj (Executive Director)	07273942	01/04/2020

Ensuring the eligibility for the appointment/continuity of every Director on the Board is the responsibility of the management of the Company. Our responsibility is to express an opinion on these based on our verification. This certificate is neither an assurance as to the future viability of the Company nor of the efficiency or effectiveness with which the management has conducted the affairs of the Company.

For MDS & Associates LLP Company Secretaries

Place: Coimbatore Date: May 27, 2024

M D SELVARAJ

Managing Partner FCS No.: 960; C P No.: 411 Peer Review No. 3030/2023 UDIN: F000960F000418014

ELGI EQUIPMENTS LIMITED

Group Performance - Financials

(₹ In Million)

Particulars	2027 24	2022 27	2021 22	2020 21	2010 20	2010 10		2016 17
	2023-24	2022-23	2021-22	2020-21	2019-20	2018-19	2017-18	2016-17
Revenue from operations	32,178	30,407	25,247	19,240	18,294	18,635	16,222	14,381
Total income	32,728	31,079	25,797	19,475	18,426	18,731	16,336	14,501
Total expenditure	27,317	26,079	22,324	17,084	16,935	16,717	14,488	12,989
PBDIT	5,411	5,000	3,473	2,392	1,491	2,014	1,848	1,513
Depreciation and amortisation	767	777	745	743	652	511	438	446
Finance cost	294	198	111	135	155	90	60	78
Profit before tax	4,350	4,025	2,617	1,513	683	1,413	1,350	989
Less: Income tax	1,283	1,396	846	503	270	404	413	264
Share of profit from joint ventures	52	25	13	14	12	22	16	16
Exceptional items	-	1,054	-	-	-	-	-	-
Profit after tax	3,119	3,708	1,784	1,025	426	1,031	953	740
Dividend (%)	200	200	115	80	165	130	120	100
Capital employed	13,970	13,096	11,245	9,624	10,289	8,860	8,462	7,530
Net worth	16,111	13,712	10,325	8,699	7,690	7,709	6,889	6,069
Long term borrowings	196	216	578	812	1,027	763	603	966
Net block incl. capital WIP	5,962	5,898	5,607	5,761	6,039	5,099	4,469	4,445
Investments	194	135	108	85	49	75	91	102
Current assets	21,192	18,237	13,335	11,333	8,968	8,244	7,760	6,354
Current liabilities	11,040	10,211	8,060	7,485	6,303	5,209	4,962	3,931
Net working capital	10,152	8,026	5,275	3,848	2,666	3,034	2,798	2,424
Total assets	28,209	25,016	19,649	17,667	15,551	13,855	12,589	11,163

ELGI EQUIPMENTS LIMITED GROUP PERFORMANCE


Group Performance - Ratios

Ratio Category/Ratio	2023-24	2022-23	2021-22	2020-21	2019-20	2018-19	2017-18	2016-17
Operational Performance								
Material consumption ratio (%)	48.99	50.74	54.11	53.73	53.99	55.71	56.75	55.43
Personnel expenses (%)	20.45	18.92	19.30	21.53	22.27	18.41	17.64	18.66
Other expenses ratio (%)	15.86	16.63	15.60	14.07	16.97	16.19	15.24	16.41
Interest component ratio (%)	0.92	0.65	0.44	0.70	0.86	0.49	0.37	0.57
Tax component ratio (%)	3.92	3.61	3.28	2.58	1.47	2.16	2.53	1.82
Other income/Total income (%)	1.68	2.16	2.13	1.21	0.72	0.52	0.76	0.87
Sales per employee (₹ in million)	14.90	14.09	11.65	8.72	8.18	8.77	7.90	6.78
Financial Structuring								
Long term debt equity ratio	0.01	0.02	0.06	0.09	0.13	0.10	0.09	0.16
Net working capital/Total assets	0.36	0.32	0.27	0.22	0.17	0.22	0.22	0.22
Investments/Total assets	0.01	0.01	0.01	0.00	0.00	0.01	0.01	0.01
Liquidity								
Current ratio	1.92	1.79	1.65	1.51	1.42	1.58	1.56	1.61
Liquidity ratio	1.36	1.20	1.06	1.06	0.88	1.05	1.01	1.05
Efficiency								
Inventory no. of days	70	66	60	65	62	54	57	62
Trade receivables no. of days	66	62	63	71	72	70	66	64
Creditors no. of days	76	70	74	88	82	81	74	84
Capital turnover ratio	2.37	2.48	2.40	1.92	1.90	2.14	1.99	1.85
Net fixed assets turnover ratio	5.46	5.30	4.46	3.26	3.29	3.89	3.60	3.05
Profitability								
PBITDA profit margin (%)	16.53	16.09	13.47	12.28	8.10	10.75	11.48	10.43
Pre-tax profit margin (%)	13.29	12.95	10.15	7.77	3.71	7.54	8.43	6.82
Net profit margin (%)	9.53	11.93	6.92	5.26	2.31	5.50	5.83	5.10
ROCE (%)	34.70	34.90	26.28	16.70	8.89	17.61	17.83	14.73
Shareholder's Earnings								
Earnings per share (₹)	9.86	11.72	5.63	3.24	2.69	6.51	6.02	4.67
Dividend per share (₹)	2.00	2.00	1.15	0.80	1.65	1.30	1.20	1.00
Dividend payout ratio (%)	20.32	17.09	20.41	24.74	61.42	19.99	19.96	21.41
Dividend yield (%)	0.46	0.46	0.36	0.41	0.98	0.51	0.44	0.47
Price to earnings ratio	44.23	37.21	56.18	60.64	62.51	38.95	45.67	45.29
Return on Net worth (%)	23.16	34.44	20.17	12.51	5.53	14.12	14.71	12.83
Book value per share (₹)	50.84	43.27	32.58	27.45	48.57	48.69	43.51	38.33

Notes:

- 1. Net profit margin includes Exceptional items.
- 2. Earnings per share, Dividend per share and Book value per share from 2020-21 onwards are after considering the increase in the number of shares on account of bonus issue made at the ratio of 1:1 during FY 2020-21.
- 3. The Board of Directors have recommended a dividend of ₹2.00/- per share (200%) for the year ended March 31, 2024.

Independent Auditors' Report - Standalone Financial Statements



Independent Auditors' Report

To the Members of Elgi Equipments Limited
Report on the Audit of the Standalone Financial Statements

Opinion

- I. We have audited the accompanying Standalone Financial Statements of Elgi Equipments Limited ("the Company"), which comprise the Standalone Balance Sheet as at March 31, 2024, and the Standalone Statement of Profit and Loss (including Other Comprehensive Income), the Standalone Statement of Changes in Equity and the Standalone Statement of Cash Flows for the year then ended, and notes to the Standalone Financial Statements, including material accounting policy information and other explanatory information in which are included the financial information of a trust and two jointly controlled entities (representing joint operations consolidated on a proportionate basis).
- 2. In our opinion and to the best of our information and according to the explanations given to us and based on the consideration of reports of other auditors on audited financial information of the trust and joint operations, the aforesaid Standalone Financial Statements give the information required by the Companies Act, 2013 ("the Act") in the manner so required and give a true and fair view in conformity with the accounting principles generally accepted in India, of the state of affairs of the Company, the trust and joint operations as at March 31, 2024, and total comprehensive income (comprising of profit and other comprehensive income), changes in equity and its cash flows for the year then ended.

Basis for Opinion

3. We conducted our audit in accordance with the Standards on Auditing (SAs) specified under Section 143(10) of the Act. Our responsibilities under those Standards are further described in the "Auditors' Responsibilities for the Audit of the Standalone Financial Statements" section of our report.

We are independent of the Company in accordance with the Code of Ethics issued by the Institute of Chartered Accountants of India together with the ethical requirements that are relevant to our audit of the Standalone Financial Statements under the provisions of the Act and the Rules thereunder, and we have fulfilled our other ethical responsibilities in accordance with these requirements and the Code of Ethics. We believe that the audit evidence we have obtained and the audit evidence obtained by other auditors in terms of their reports referred to in sub-paragraph 13 of the Other Matter section below is sufficient and appropriate to provide a basis for our opinion.

Key audit matters

4. Key audit matters are those matters that, in our professional judgement, were of most significance in our audit of the Standalone Financial Statements of the current period. These matters were addressed in the context of our audit of the Standalone Financial Statements as a whole and in forming our opinion thereon, and we do not provide a separate opinion on these matters.

Key audit matter

Assessment of carrying value of investment in subsidiaries and joint ventures (Refer Note 6 to the Standalone Financial Statements)

As at March 31, 2024, the Company has equity investments of ₹1,705.90 million in its subsidiaries and joint ventures (including Limited Liability Partnership).

The Company reviews the carrying value of these investments at each reporting period. Where considered necessary, the Company performs a detailed assessment as required under Ind AS 36.

We considered the assessment of carrying value of investments as a key audit matter, considering its significance to the Standalone Financial Statements, and where applicable, the judgement involved in estimating future cash flows, particularly with respect to factors such as discount rates, cash flow projections and terminal growth rates.

How our audit addressed the key audit matter

Our audit procedures included the following:

- Understood and performed procedures to assess the design and tested the operating effectiveness of relevant controls related to the annual evaluation on assessment of carrying value of investments.
- Obtained the audited financial statements of the subsidiaries and joint ventures and tested the Company's assessment with regard to key financial indicators including net worth of those respective subsidiaries and joint ventures with the carrying value of the investments made in those entities.
- In relation to a subsidiary (in respect of investment and financial guarantees) where future cash flow projections were prepared, evaluated the reasonableness of these projections by checking the mathematical accuracy, discussing with the management to understand the assumptions involved, and our knowledge and understanding of the current business conditions. Evaluated, along with the auditors' experts, the key assumptions such as discount rate and growth rate used in the preparation of the cash flow projections.
- Read the subsidiaries and joint ventures financial statements and auditors' report and discussed with the auditors of the subsidiary companies in relation to the work performed by them on the subsidiary company financial statements including any impairment evaluation carried out by them at the subsidiary level.
- Evaluated the adequacy of the disclosures made in the Standalone Financial Statements.

Based on above procedures performed, the management's assessment of carrying value of investments in subsidiaries and joint ventures (including Limited Liability Partnership) was reasonable.

Other Information

5. The Company's Board of Directors is responsible for the other information. The other information comprises the information included in the Management Discussion and Analysis, Board's Report including Annexures to Board's Report, Business Responsibility and Sustainability Report and Report on Corporate Governance, but does not include the Standalone Financial Statements and our auditors' report thereon.

Our opinion on the Standalone Financial Statements does not cover the other information and we do not express any form of assurance conclusion thereon.

In connection with our audit of the Standalone Financial Statements, our responsibility is to read the other information and, in doing so, consider whether the other information is materially inconsistent with the Standalone Financial Statements or our knowledge obtained in the audit or otherwise appears to be materially misstated. If, based on the work we have performed and the reports of the other auditors as furnished to us (refer paragraph 13 below), we conclude that there is a material misstatement of this other information, we are required to report that fact.

We have nothing to report in this regard.

Responsibilities of Management and Those Charged with Governance for the Standalone Financial Statements

- 6. The Company's Board of Directors is responsible for the matters stated in Section 134(5) of the Act with respect to the preparation of these Standalone Financial Statements that give a true and fair view of the financial position, financial performance, changes in equity and cash flows of the Company in accordance with the accounting principles generally accepted in India, including the Accounting Standards specified under Section 133 of the Act. This responsibility also includes maintenance of adequate accounting records in accordance with the provisions of the Act for safeguarding of the assets of the Company and for preventing and detecting frauds and other irregularities; selection and application of appropriate accounting policies; making judgments and estimates that are reasonable and prudent; and design, implementation and maintenance of adequate internal financial controls, that were operating effectively for ensuring the accuracy and completeness of the accounting records, relevant to the preparation and presentation of the Standalone Financial Statements that give a true and fair view and are free from material misstatement, whether due to fraud or error.
- 7. In preparing the Standalone Financial Statements, the respective management of the Company, the trust and joint operations are responsible for assessing the ability of the Company, the trust and joint operations to continue as a going concern, disclosing, as applicable, matters related to going concern and using the going concern basis of accounting unless management either intends to liquidate the Company, the trust and joint operations, or to cease operations, or has no realistic alternative but to do so. The Board of Directors of the Company and the respective management of the trust and joint operations are also responsible for overseeing the financial reporting process of the Company, the trust and joint operations.

Auditors' Responsibilities for the Audit of the Standalone Financial Statements

8. Our objectives are to obtain reasonable assurance about whether the Standalone Financial Statements as a whole are free from material misstatement, whether due to fraud or error, and to issue an auditors' report that includes our opinion.

Reasonable assurance is a high level of assurance but is not a guarantee that an audit conducted in accordance with SAs will always detect a material misstatement when it exists. Misstatements can arise from fraud or error and are considered material if, individually or in the aggregate, they could reasonably be expected to influence the economic decisions of users taken on the basis of these Standalone Financial Statements.

- 9. As part of an audit in accordance with SAs, we exercise professional judgement and maintain professional scepticism throughout the audit. We also:
 - Identify and assess the risks of material misstatement of the Standalone Financial Statements, whether due to fraud or error, design and perform audit procedures responsive to those risks, and obtain audit evidence that is sufficient and appropriate to provide a basis for our opinion. The risk of not detecting a material misstatement resulting from fraud is higher than for one resulting from error, as fraud may involve collusion, forgery, intentional omissions, misrepresentations, or the override of internal control.
 - Obtain an understanding of internal control relevant to the audit in order to design audit procedures that are appropriate in the circumstances. Under Section 143(3)(i) of the Act, we are also responsible for expressing our opinion on whether the Company has adequate internal financial controls with reference to financial statements in place and the operating effectiveness of such controls.
 - Evaluate the appropriateness of accounting policies used and the reasonableness of accounting estimates and related disclosures made by management.
 - Conclude on the appropriateness of management's use of the going concern basis of accounting and, based on the audit evidence obtained, whether a material uncertainty exists related to events or conditions that may cast significant doubt on the ability of the Company, the trust and joint operations to continue as a going concern. If we conclude that a material uncertainty exists, we are required to draw attention in our auditors' report to the related disclosures in the Standalone Financial Statements or, if such

disclosures are inadequate, to modify our opinion. Our conclusions are based on the audit evidence obtained up to the date of our auditors' report. However, future events or conditions may cause the Company, the trust and joint operations to cease to continue as a going concern.

- Evaluate the overall presentation, structure and content of the Standalone Financial Statements, including the disclosures, and whether the financial statements represent the underlying transactions and events in a manner that achieves fair presentation.
- Obtain sufficient appropriate audit evidence regarding the financial information of the Company and the trust and joint operations to express an opinion on the Standalone Financial Statements. We are responsible for the direction, supervision and performance of the audit of the financial statements of the Company of which we are the independent auditors. For the trust and joint operations included in the Standalone Financial Statements, which have been audited by other auditors, such other auditors remain responsible for the direction, supervision and performance of the audits carried out by them. We remain solely responsible for our audit opinion.
- 10. We communicate with those charged with governance regarding, among other matters, the planned scope and timing of the audit and significant audit findings, including any significant deficiencies in internal control that we identify during our audit.
- 11. We also provide those charged with governance with a statement that we have complied with relevant ethical requirements regarding independence, and to communicate with them all relationships and other matters that may reasonably be thought to bear on our independence, and where applicable, related safeguards.
- 12. From the matters communicated with those charged with governance, we determine those matters that were of most significance in the audit of the Standalone Financial Statements of the current period and are therefore the key audit matters. We describe these matters in our auditors' report unless law or regulation precludes public disclosure about the matter or when, in extremely rare circumstances, we determine that a matter should not be communicated in our report because the

adverse consequences of doing so would reasonably be expected to outweigh the public interest benefits of such communication.

Other Matter

13. We did not audit the financial statements of a trust and two joint operations included in the Standalone Financial Statements of the Company, which constitute total assets of ₹ 421.43 million and net assets of ₹ 119.88 million as at March 31, 2024, total revenue of ₹ Nil, total comprehensive income (comprising of profit and other comprehensive income) of ₹ 1.16 million and net cash outflows amounting to ₹ 31.99 million for the year ended. These financial statements and other information have been audited by other auditors whose reports have been furnished to us by the Management, and our opinion on the Standalone Financial Statements (including other information) insofar as it relates to the amounts and disclosures included in respect of the aforesaid trust and joint operations is based solely on the reports of the other auditors.

Our opinion is not modified in respect of above matter.

Report on Other Legal and Regulatory Requirements

- 14. As required by the Companies (Auditor's Report) Order, 2020 ("the Order"), issued by the Central Government of India in terms of sub-section (11) of Section 143 of the Act, we give in the Annexure B a statement on the matters specified in paragraphs 3 and 4 of the Order, to the extent applicable.
- 15. As required by Section 143(3) of the Act, we report that:
 - (a) We have sought and obtained all the information and explanations which to the best of our knowledge and belief were necessary for the purposes of our audit.
 - (b) In our opinion, proper books of account as required by law have been kept by the Company so far as it appears from our examination of those books except for the matters stated in paragraph 15(h)(vi) below on reporting under Rule 11(g) of the Companies (Audit and Auditors) Rules, 2014 (as amended).
 - (c) The Standalone Balance Sheet, the Standalone Statement of Profit and Loss (including other comprehensive income), the Standalone Statement of Changes in Equity and the

- Standalone Statement of Cash Flows dealt with by this Report are in agreement with the books of account.
- (d) In our opinion, the aforesaid Standalone Financial Statements comply with the Accounting Standards specified under Section 133 of the Act.
- (e) On the basis of the written representations received from the directors as on April 01, 2024, taken on record by the Board of Directors, none of the directors is disqualified as on March 31, 2024, from being appointed as a director in terms of Section 164(2) of the Act.
- (f) With respect to the maintenance of accounts and other matters connected therewith, reference is made to our remarks in paragraph 15(b) above on reporting under Section 143(3)(b) and paragraph 15(h)(vi) below on reporting under Rule 11(g) of the Rules.
- (g) With respect to the adequacy of the internal financial controls with reference to financial statements of the Company and the operating effectiveness of such controls, refer to our separate Report in "Annexure A".
- (h) With respect to the other matters to be included in the Auditors' Report in accordance with Rule 11 of the Companies (Audit and Auditors) Rules, 2014, in our opinion and to the best of our information and according to the explanations given to us:
 - The Company has disclosed the impact of pending litigations on its financial position in its Standalone Financial Statements – Refer Note 43 to the Standalone Financial Statements;
 - The Company did not have any long-term contracts including derivative contracts for which there were any material foreseeable losses.
 - iii. There has been no delay in transferring amounts, required to be transferred, to the Investor Education and Protection Fund by the Company during the year.
 - iv. (a) The Management has represented that, to the best of its knowledge and belief, as disclosed in the note 47 to the Standalone Financial Statements, no

- funds have been advanced or loaned or invested (either from borrowed funds or share premium or any other sources or kind of funds) by the Company to or in any other persons or entities, including foreign entities ("Intermediaries"), with the understanding, whether recorded in writing or otherwise, that the Intermediary shall, whether, directly or indirectly, lend or invest in other persons or entities identified in any manner whatsoever by or on behalf of the Company ("Ultimate Beneficiaries") or provide any guarantee, security or the like on behalf of the Ultimate Beneficiaries:
- (b) The Management has represented that, to the best of its knowledge and belief, as disclosed in the note 47 to the Standalone Financial Statements, no funds have been received by the Company from any persons or entities, including foreign entities ("Funding Parties"), with the understanding, whether recorded in writing or otherwise, that the Company shall, whether, directly or indirectly, lend or invest in other persons or entities identified in any manner whatsoever by or on behalf of the Funding Party ("Ultimate Beneficiaries") or provide any guarantee, security or the like on behalf of the Ultimate Beneficiaries: and
- (c) Based on such audit procedures that we considered reasonable and appropriate in the circumstances, nothing has come to our notice that has caused us to believe that the representations under sub-clause (a) and (b) contain any material misstatement.
- v. The dividend declared and paid during the year by the Company is in compliance with Section 123 of the Act.
- vi. Based on our examination, which included test checks, the Company has used two accounting software for maintaining its books of account which has feature of recording audit trail (edit log) facility, except that the audit trail feature for payroll software did not operate

throughout the year and for the other accounting software, the feature of recording audit trail (edit log) facility was enabled from November 06, 2023.

During the course of performing our procedures, except for the aforesaid instances, where the question of our commenting on whether the audit trail has been tampered with does

not arise, we did not notice any instances of the audit trail feature being tampered with. (Refer note 43B to the Standalone Financial Statements)

16. The Company has paid/provided for managerial remuneration in accordance with the requisite approvals mandated by the provisions of Section 197 read with Schedule V to the Act.

For Price Waterhouse Chartered Accountants LLP

Firm Registration Number: 012754N/N500016

BASKAR PANNERSELVAM

Partner

Membership Number: 213126 UDIN: 24213126BKFVPZ9192

Place: Coimbatore Date: May 27, 2024

Annexure A to Independent Auditors' Report

Referred to in paragraph 15(g) of the Independent Auditors' Report of even date to the members of Elgi Equipments Limited on the Standalone Financial Statements as of and for the year ended March 31, 2024

Report on the Internal Financial Controls with reference to Financial Statements under clause (i) of sub-section 3 of Section 143 of the Act

 We have audited the internal financial controls with reference to financial statements of Elgi Equipments Limited ("the Company") as of March 31, 2024 in conjunction with our audit of the Standalone Financial Statements of the Company for the year ended on that date.

Management's Responsibility for Internal Financial Controls

2. The Company's management is responsible for establishing and maintaining internal financial controls based on the internal control over financial reporting criteria established by the Company considering the essential components of internal control stated in the Guidance Note on Audit of Internal Financial Controls Over Financial Reporting ("the Guidance Note") issued by the Institute of Chartered Accountants of India ("ICAI"). These responsibilities include the design, implementation and maintenance of adequate internal financial controls that were operating effectively for ensuring the orderly and efficient conduct of its business, including adherence to company's policies, the safeguarding of its assets, the prevention and detection of frauds and errors, the accuracy and completeness of the accounting records, and the timely preparation of reliable financial information, as required under the Act.

Auditors' Responsibility

3. Our responsibility is to express an opinion on the Company's internal financial controls with reference to financial statements based on our audit. We conducted our audit in accordance with the Guidance Note and the Standards on Auditing deemed to be prescribed under Section 143(10) of the Act to the extent applicable to an audit of internal financial controls, both applicable to an audit of internal financial controls and both issued by the ICAI. Those Standards and the Guidance Note require that we comply with ethical requirements and plan and

- perform the audit to obtain reasonable assurance about whether adequate internal financial controls with reference to financial statements was established and maintained and if such controls operated effectively in all material respects.
- 4. Our audit involves performing procedures to obtain audit evidence about the adequacy of the internal financial controls system with reference to financial statements and their operating effectiveness. Our audit of internal financial controls with reference to financial statements included obtaining an understanding of internal financial controls with reference to financial statements, assessing the risk that a material weakness exists, and testing and evaluating the design and operating effectiveness of internal control based on the assessed risk. The procedures selected depend on the auditor's judgement, including the assessment of the risks of material misstatement of the Standalone Financial Statements, whether due to fraud or error.
- 5. We believe that the audit evidence we have obtained is sufficient and appropriate to provide a basis for our audit opinion on the Company's internal financial controls system with reference to financial statements.

Meaning of Internal Financial Controls with reference to financial statements

6. A company's internal financial controls with reference to financial statements is a process designed to provide reasonable assurance regarding the reliability of financial reporting and the preparation of financial statements for external purposes in accordance with generally accepted accounting principles. A company's internal financial controls with reference to financial statements includes those policies and procedures that (1) pertain to the maintenance of records that, in reasonable detail, accurately and fairly reflect the transactions and dispositions of the assets of the company; (2) provide reasonable assurance that transactions are recorded as necessary to permit preparation of financial statements in accordance with generally accepted accounting principles, and

that receipts and expenditures of the company are being made only in accordance with authorisations of management and directors of the company and (3) provide reasonable assurance regarding prevention or timely detection of unauthorised acquisition, use, or disposition of the company's assets that could have a material effect on the Standalone Financial Statements.

Inherent Limitations of Internal Financial Controls with reference to financial statements

7. Because of the inherent limitations of internal financial controls with reference to financial statements, including the possibility of collusion or improper management override of controls, material misstatements due to error or fraud may occur and not be detected. Also, projections of any evaluation of the internal financial controls with reference to

Place: Coimbatore Date: May 27, 2024 financial statements to future periods are subject to the risk that the internal financial controls with reference to financial statements may become inadequate because of changes in conditions, or that the degree of compliance with the policies or procedures may deteriorate.

Opinion

8. In our opinion, the Company has, in all material respects, an adequate internal financial controls system with reference to financial statements and such internal financial controls with reference to financial statements were operating effectively as at March 31, 2024, based on the internal control over financial reporting criteria established by the Company considering the essential components of internal control stated in the Guidance Note issued by ICAI.

For Price Waterhouse Chartered Accountants LLP

Firm Registration Number: 012754N/N500016

BASKAR PANNERSELVAM

Partner

Membership Number: 213126 UDIN: 24213126BKFVPZ9192

Annexure B to Independent Auditors' Report

Referred to in paragraph 14 of the Independent Auditors' Report of even date to the members of Elgi Equipments Limited on the Standalone Financial Statements as of and for the year ended March 31, 2024

In terms of the information and explanations sought by us and furnished by the Company, and the books of account and records examined by us during the course of our audit, and to the best of our knowledge and belief, we report that:

- (a) (A) The Company is maintaining proper records showing full particulars, including quantitative details and situation, of Property, Plant and Equipment, Right of use assets and Investment properties.
 - (B) The Company is maintaining proper records showing full particulars of Intangible Assets.
 - (b) The Property, Plant and Equipment, Right of use assets and Investment properties are physically verified by the Management according to a phased programme designed to cover all the items over a period of three years which, in our opinion, is reasonable having regard to the size of the Company and the nature of its assets. Pursuant to the programme, a portion of the Property, Plant and Equipment has been physically verified by the Management during the year and no material discrepancies have been noticed on such verification.
 - (c) The title deeds of all the immovable properties (other than properties where the Company is the lessee and the lease agreements are duly executed in favour of the lessee), as disclosed in Notes 3(a) and 4 to the Standalone Financial Statements, are held in the name of the Company.
 - Immovable properties of land and buildings whose title deeds have been pledged as security for loans, guarantees, etc., are held in the name of the Company per the confirmation received from the banker as on balance sheet date. Refer Note 3(a)(iv) of the Standalone Financial Statements.
 - (d) The Company has chosen cost model for its Property, Plant and Equipment (including Right of Use assets) and intangible assets. Consequently, the question of our commenting on whether the revaluation is based on the valuation by a Registered Valuer, or specifying the amount of change, if the change is 10% or more in the aggregate of the net carrying value of each class of Property, Plant and Equipment

- (including Right of Use assets) or intangible assets does not arise.
- (e) Based on the information and explanations furnished to us, no proceedings have been initiated on the Company for holding benami property under the Prohibition of Benami Property Transactions Act, 1988 (as amended in 2016) (formerly the Benami Transactions (Prohibition) Act, 1988 (45 of 1988)) and Rules made thereunder, and therefore the question of our commenting on whether the Company has appropriately disclosed the details in the financial statements does not arise.
- (a) The physical verification of inventory (excluding stocks with third parties) has been conducted at reasonable intervals by the Management during the year and, in our opinion, the coverage and procedure of such verification by Management is appropriate. In respect of inventory lying with third parties, these have substantially been confirmed by them. The discrepancies noticed on physical verification of inventory as compared to book records were not 10% or more in aggregate for each class of inventory.
 - (b) During the year, the Company has been sanctioned working capital limits in excess of ₹5 crores, in aggregate, from banks on the basis of security of current assets. The Company has filed quarterly returns or statements with such banks, which are in agreement with the unaudited books of account (Also, refer Note 47(i) to the Standalone Financial Statements).
- iii. (a) The Company has made investment in one company, granted unsecured loans to 180 other parties (loans to employees). The aggregate amount during the year, and balance outstanding at the balance sheet date with respect to such loans and guarantees to subsidiaries and to parties other than subsidiaries and joint ventures are as per the table given below:

	Loans	Guarantees
Particulars	(₹ Million)	(₹ Million)
Aggregate amount granted/provided during the year*		
-Subsidiaries	-	-
-Others	57.54	-
Balance outstanding as at balance sheet date in respect of the above case		
(including balances outstanding as at the beginning of the year)*		
-Subsidiaries	587.97	2,936.15
-Others	90.70	-

^{*}Excludes loan provided to Elgi Equipments Limited Employee Stock Option Trust for administering share based payment awards to employees of the Company.

- (b) In respect of the aforesaid investments/loans, the terms and conditions under which such loans were granted/investments were made are not prejudicial to the Company's interest considering that the loans have been granted to employees.
- (c) In respect of the loan to a subsidiary, the schedule of repayment of principal and payment of interest has been stipulated. In the absence of any principal amount falling due during the year, the question of our commenting on the regularity of repayment of principal does not arise. The parties are regular in payment of interest as applicable.
 - In respect of the loans to other parties (loan to employees), the schedule of repayment of principal and payment of interest has been stipulated and the parties are repaying the principal amounts, as stipulated, and are also regular in payment of interest as applicable.
- (d) In respect of the loans, there is no amount which is overdue for more than ninety days.
- (e) There were no loans which have fallen due during the year and were renewed/extended. Further, no fresh loans were granted to same parties to settle the existing overdue loans.
- (f) The loans granted during the year had stipulated the scheduled repayment of principal and payment of interest and the same were not repayable on demand. The Company has not granted any loans/advances in the nature of loans during the year to promotors/related parties.
- iv. In our opinion, the Company has complied with the provisions of Section 186 of the Companies Act, 2013 in respect of the investments made by it. The Company has not granted any loans or provided any guarantees or security to the parties

- covered under Section 185 of the Act. Therefore, the reporting under clause 3(iv) of the Order is not applicable to the Company to that extent.
- v. The Company has not accepted any deposits or amounts which are deemed to be deposits referred in Sections 73, 74, 75 and 76 of the Act and the Rules framed there under.
- vi. Pursuant to the rules made by the Central Government of India, the Company is required to maintain cost records as specified under Section 148(1) of the Act in respect of its products. We have broadly reviewed the same and are of the opinion that, prima facie, the prescribed accounts and records have been made and maintained. We have not, however, made a detailed examination of the records with a view to determine whether they are accurate or complete.
- vii. (a) In our opinion, the Company is generally regular in depositing undisputed statutory dues in respect of income tax and provident fund, though there has been a slight delay in a few cases, and is regular in depositing undisputed statutory dues, including employees' state insurance, sales tax, service tax, duty of customs, duty of excise, value added tax, cess, goods and services tax and other material statutory dues, as applicable, with the appropriate authorities. Also, refer Note 43(a) to the Standalone Financial Statements regarding management's assessment on certain matters relating to provident fund.
 - (b) There are no statutory dues of provident fund, employees' state insurance, service tax, duty of customs and cess, which have not been deposited on account of any dispute. The particulars of other statutory dues referred to in sub-clause (a) as at March 31, 2024 which have not been deposited on account of a dispute, are as follows:

Name of the statute	Nature of dues	Amount (₹ Million)*	Period to which the amount relates	Forum where the dispute is pending
The Central Excise Act, 1944	Excise duty	2.57	FY 2011-2012	Additional Commissioner
The Central Sales Tax, Act, 1956	Central Sales Tax	26.84	FY 2012-13 to 2015-16	Sales Tax Appellate Tribunal, Coimbatore
The Central Sales Tax, Act, 1956	Central Sales Tax	8.72	FY 2004-05	Honourable High Court of Madras
Tamil Nadu Value Added Tax Act, 2006	VAT	2.78	FY 2004-05	Honourable High Court of Madras
Tamil Nadu Value Added Tax Act, 2006	VAT	6.93	FY 2013-14	Honourable High Court of Madras
The Central Excise Act, 1956	Central Sales Tax	1.00	FY 2015-16 and 2016-17	Deputy Commissioner of State Tax, Ahmedabad
Gujarat Value Added Tax Act, 2003	VAT	0.37	FY 2016-2017	Deputy Commissioner of State Tax, Ahmedabad
Tamil Nadu Value Added Tax Act, 2006	VAT	0.10	FY 2008-2009	Sales Tax Appellate Tribunal, Coimbatore
Integrated Goods and Services Tax Act, 2017	IGST Penalty	0.56	FY 2023-2024	Deputy Commissioner of State Tax, Coimbatore
Income Tax Act, 1961	Income Tax	354.48	FY: 2010-11, 2012-13, 2015-16, 2016-17, 2020-21	Commissioner of Income Tax (Appeals)

^{*}gross of amount paid under protest amounting to INR 392.38 million.

- viii. There are no transactions previously unrecorded in the books of account that have been surrendered or disclosed as income during the year in the tax assessments under the Income Tax Act, 1961.
- ix. (a) The Company has not defaulted in repayment of loans or other borrowings or in the payment of interest to any lender during the year.
 - (b) On the basis of our audit procedures, we report that the Company has not been declared Wilful Defaulter by any bank or financial institution or government or any government authority. (Also refer Note 23 to the Standalone Financial Statements).
 - (c) The Company has not obtained any term loans. Accordingly, reporting under clause 3(ix)(c) of the Order is not applicable to the Company.
 - (d) According to the procedures performed by us and on an overall examination of the financial statements of the Company, we report that no funds raised on short-term basis have been utilised for long-term purposes by the Company.

- (e) On an overall examination of the financial statements of the Company, we report that the Company has not taken any funds from any entity or person on account of or to meet the obligations of its subsidiaries or joint ventures.
- (f) According to the procedures performed by us, we report that the Company has not raised loans during the year on the pledge of securities held in its subsidiaries or joint ventures.
- x. (a) The Company has not raised any money by way of initial public offer or further public offer (including debt instruments) during the year.

 Accordingly, the reporting under clause 3(x)(a) of the Order is not applicable to the Company.
 - (b) The Company has not made any preferential allotment or private placement of shares or fully or partially or optionally convertible debentures during the year. Accordingly, the reporting under clause 3(x)(b) of the Order is not applicable to the Company.

- xi. (a) During the course of our examination of the books and records of the Company, carried out in accordance with the generally accepted auditing practices in India, we have neither come across any instance of material fraud by the Company or on the Company, noticed or reported during the year, nor have we been informed of any such case by the Management.
 - (b) During the course of our examination of the books and records of the Company, carried out in accordance with the generally accepted auditing practices in India, a report under Section 143(12) of the Act, in Form ADT-4, as prescribed under rule 13 of Companies (Audit and Auditors) Rules, 2014 was not required to be filed with the Central Government. Accordingly, the reporting under clause 3(xi)(b) of the Order is not applicable to the Company.
 - (c) During the course of our examination of the books and records of the Company carried out in accordance with the generally accepted auditing practices in India, the Company has received whistle-blower complaints during the year, which have been considered by us for any bearing on our audit and reporting under this clause.
- xii. As the Company is not a Nidhi Company and the Nidhi Rules, 2014 are not applicable to it, the reporting under clause 3(xii) of the Order is not applicable to the Company.
- xiii. The Company has entered into transactions with related parties in compliance with the provisions of Section 177 and 188 of the Act. The details of related party transactions have been disclosed in the financial statements as required under Indian Accounting Standard 24 "Related Party Disclosures" specified under Section 133 of the Act.
- xiv. (a) In our opinion, the Company has an internal audit system commensurate with the size and nature of its business.
 - (b) The reports of the Internal Auditor for the period under audit have been considered by us.
- xv. In our opinion, the Company has not entered into any non-cash transactions with its directors or persons connected with him. Accordingly, the reporting on compliance with the provisions of Section 192 of the Act under clause 3(xv) of the Order is not applicable to the Company.

- xvi. (a) The Company is not required to be registered under Section 45-IA of the Reserve Bank of India Act, 1934. Accordingly, the reporting under clause 3(xvi)(a) of the Order is not applicable to the Company.
 - (b) The Company has not conducted non-banking financial/housing finance activities during the year. Accordingly, the reporting under clause 3(xvi)(b) of the Order is not applicable to the Company.
 - (c) The Company is not a Core Investment Company (CIC) as defined in the regulations made by the Reserve Bank of India. Accordingly, the reporting under clause (xvi)(c) of the Order is not applicable to the Company.
 - (d) The Group (as defined in the Core Investment Companies (Reserve Bank) Directions, 2016) has two CICs as part of the Group as detailed in Note 19(v) to the Standalone Financial Statements. We have not, however, separately evaluated whether the information provided by the management is accurate and complete.
- xvii. The Company has not incurred any cash losses in the financial year or in the immediately preceding financial year.
- xviii. There has been no resignation of the statutory auditors during the year and accordingly the reporting under clause 3(xviii) of the Order is not applicable.
- xix. On the basis of the financial ratios, ageing and expected dates of realisation of financial assets and payment of financial liabilities, other information accompanying the financial statements, our knowledge of the Board of Directors and management plans and based on our examination of the evidence supporting the assumptions, nothing has come to our attention, which causes us to believe that any material uncertainty exists as on the date of the audit report that the Company is not capable of meeting its liabilities existing at the date of balance sheet as and when they fall due within a period of one year from the balance sheet date. We, however, state that this is not an assurance as to the future viability of the Company. We further state that our reporting is based on the facts up to the date of the audit report and we neither give any guarantee nor any assurance that all liabilities falling due within a period of one year from the balance sheet date will get discharged by the Company as and when they fall due.

- xx. (a) In respect of other than ongoing projects, as at balance sheet date, the Company does not have any amount remaining unspent under Section 135(5) of the Act. Accordingly, reporting under clause 3(xx)(a) of the Order is not applicable.
 - (b) The Company has transferred the amount of Corporate Social Responsibility remaining unspent under sub-section (5) of Section 135 of the Act pursuant to ongoing projects to a special account in compliance with the provision of sub-section (6) of Section 135 of the Act. (Also, refer Note 36(b) to the Standalone Financial Statements).

xxi The reporting under clause 3(xxi) of the Order is not applicable in respect of audit of Standalone Financial Statements. Accordingly, no comment in respect of the said clause has been included in this report.

For Price Waterhouse Chartered Accountants LLP

Firm Registration Number: 012754N/N500016

BASKAR PANNERSELVAM

Partner

Membership Number: 213126 UDIN: 24213126BKFVPZ9192

Place: Coimbatore Date: May 27, 2024

Standalone Financial Statements



(All amounts are in Millions in INR unless otherwise stated)

Standalone Balance Sheet as at March 31, 2024

Particulars	Notes	March 31, 2024	March 31, 2023
Assets			
Non-current assets			
Property, plant and equipment	3(a)	2,001.11	2,048.86
Right of use assets	3(b)	19.32	23.53
Capital work-in-progress	3(a)	93.13	25.20
Investment properties	4	53.65	53.95
Goodwill	5	1.23	1.23
Other intangible assets	5	22.00	28.77
Financial assets			
(i) Investments	6	1,899.88	1,840.86
(ii) Loans	7	643.89	628.58
(iii) Other financial assets	8	36.35	32.51
Non-current tax assets (net)	9	57.75	-
Deferred tax assets (net)	22	127.97	102.72
Other non-current assets	10	63.08	50.87
Total non-current assets		5,019.36	4,837.08
Current assets			
Inventories	11	1,864.34	1,673.49
Financial assets			
(i) Trade receivables	12	5,095.47	4,435.14
(ii) Cash and cash equivalents	13	1,464.90	519.18
(iii) Bank balances other than cash and cash equivalents	14	4,968.41	2,034.85
(iv) Deposits with financial institutions	15	-	1,850.00
(v) Loans	16	39.02	35.35
(vi) Other financial assets	17	274.59	160.56
Other current assets	18	291.43	277.85
Total current assets		13,998.16	10,986.42
Total assets		19,017.52	15,823.50
Equity and liabilities			
Equity			
Equity share capital	19	316.91	316.91
Other equity	20	14,376.19	11,903.09
Total equity		14,693.10	12,220.00

(All amounts are in Millions in INR unless otherwise stated)

Standalone Balance Sheet as at March 31, 2024 (Continued...)

Particulars	Notes	March 31, 2024	March 31, 2023
Liabilities			
Non-current liabilities			
Financial liabilities			
(i) Lease liabilities	3(b)	15.98	17.29
Provisions	21	90.14	87.82
Total non-current liabilities		106.12	105.11
Current liabilities			
Financial liabilities			
(i) Borrowings	23	1,095.93	903.68
(ii) Lease liabilities	3(b)	6.06	9.24
(iii) Trade payables	24		
(a) Total outstanding dues of micro enterprises and small enterprises		459.67	275.73
(b) Total outstanding dues of creditors other than micro enterprises and small enterprises		1,695.69	1,384.38
(iv) Other financial liabilities	25	420.83	374.51
Provisions	26	294.74	239.64
Current tax liabilities (Net)	9	-	100.78
Other current liabilities	27	245.38	210.43
Total current liabilities		4,218.30	3,498.39
Total liabilities		4,324.42	3,603.50
Total equity and liabilities		19,017.52	15,823.50

The above Standalone Balance Sheet should be read in conjunction with the accompanying notes.

For and on behalf of the Board of Directors

As per our reports on even date

ANVAR JAY VARADARAJ

Director DIN: 07273942 JAIRAM VARADARAJ

Managing Director DIN: 00003361

For Price Waterhouse Chartered Accountants LLP

Firm Registration Number: 012754N/N500016

DEVIKA SATHYANARAYANA

Company Secretary Membership No. F11323 INDRANIL SEN

Chief Financial Officer

BASKAR PANNERSELVAM

Partner

Membership No: 213126

Place: Coimbatore Date: May 27, 2024 Place: Coimbatore Date: May 27, 2024

(All amounts are in Millions in INR unless otherwise stated)

Standalone Statement of Profit and Loss for the year ended March 31, 2024

Particulars	Notes	March 31, 2024	March 31, 2023
Revenue from operations	28	18,433.75	17,566.35
Other income	29	684.61	833.64
Total Income		19,118.36	18,399.99
Expenses			
Cost of materials consumed	30	8,140.82	8,201.00
Purchases of stock-in-trade	31	1,711.92	1,528.93
Changes in inventories of finished goods, work-in-progress and stock-in-trade	32	(74.72)	148.32
Employee benefits expense	33	2,123.67	1,934.89
Finance costs	34	53.90	54.47
Depreciation and amortisation expenses	35	359.38	383.60
Other expenses	36	2,523.82	2,609.01
Total expenses		14,838.79	14,860.22
Profit before tax		4,279.57	3,539.77
Income tax expense	37		
-Current tax		1,086.04	854.30
-Deferred tax		(28.44)	(39.31)
Profit for the year		3,221.97	2,724.78
Other comprehensive income			
Items that will not be reclassified to profit or loss:			
Change in fair value of FVOCI equity instruments	20 (h)	52.31	12.65
Deferred tax relating to above item	20 (h)	(3.19)	(3.35)
Remeasurement of post-employment benefit obligations	20 (f)	5.60	(15.76)
Income tax relating to above item	20 (f)	(1.40)	3.97
Other comprehensive income for the year, net of tax		53.32	(2.49)
Total comprehensive income for the year		3,275.29	2,722.29

(All amounts are in Millions in INR unless otherwise stated)

Standalone Statement of Profit and Loss for the year ended March 31, 2024 (Continued...)

Particulars	Notes	March 31, 2024	March 31, 2023
Earnings per equity share	46		
Nominal value of the shares (INR)		1.00	1.00
(1) Basic (INR/share)		10.19	8.61
(2) Diluted (INR/share)		10.19	8.61

The above Standalone Statement of Profit and Loss should be read in conjunction with the accompanying notes.

For and on behalf of the Board of Directors

As per our reports on even date

ANVAR JAY VARADARAJ

Director DIN: 07273942 JAIRAM VARADARAJ

Managing Director DIN: 00003361

For Price Waterhouse Chartered Accountants LLP

Firm Registration Number: 012754N/N500016

DEVIKA SATHYANARAYANA

Company Secretary Membership No. F11323 **INDRANIL SEN**

Chief Financial Officer

BASKAR PANNERSELVAM

Partner

Membership No: 213126

Place: Coimbatore Date: May 27, 2024 Place: Coimbatore Date: May 27, 2024

(All amounts are in Millions in INR unless otherwise stated)

Standalone Statement of Changes in Equity

i) Equity Share Capital

Particulars	Notes	Amounts
Balance as at April 01, 2022	19	316.91
Changes in equity share capital		-
Balance as at March 31, 2023	19	316.91
Changes in equity share capital		-
Balance as at March 31, 2024		316.91

ii) Other equity

			Reserve and Surplus									
Particulars	Notes	Capital reserve	Statutory reserve	Securities Premium	General reserve	Treasury stock	Share options outstanding account	Retained earnings	Total	FVOCI – Equity instruments	Total	Total other equity
Balance as at April 01, 2022		181.41	5.49	250.92	1,140.60	(112.74)	12.66	7,956.07	9,434.41	89.90	89.90	9,524.31
Profit for the year	20	_	-	-	_	_	-	2,724.78	2,724.78	-	-	2,724.78
Other comprehensive income (net of tax)	20	-	-	-	-	-	-	(11.79)	(11.79)	9.30	9.30	(2.49)
Total comprehensive income for the year		-	-	-	-	-	-	2,712.99	2,712.99	9.30	9.30	2,722.29
Transactions with owners in their capacity as owners:												
Exercise of shares under ESOP scheme	20	_	-	-	-	14.88	(3.46)	1.09	12.51	-	-	12.51
Employee stock option expense (refer note 42)	20	-	-	-	-	-	12.36	-	12.36	-	-	12.36
Forfeiture of shares- recharged on subsidiaries	20	-	-	-	-	-	(3.93)	-	(3.93)	_	-	(3.93)
Dividend paid	20	_	-	-	-	-	-	(364.45)	(364.45)	_	-	(364.45)
Balance as at March 31, 2023		181.41	5.49	250.92	1,140.60	(97.86)	17.63	10,305.70	11,803.89	99.20	99.20	11,903.09

(All amounts are in Millions in INR unless otherwise stated)

Standalone Statement of Changes in Equity (Continued...)

						Other res						
Particulars	Notes	Capital reserve	Statutory reserve	Securities Premium	General reserve	Treasury stock	Share options outstanding account	Retained earnings	Total	FVOCI – Equity instruments	Total	Total other equity
Balance as at April 01, 2023		181.41	5.49	250.92	1,140.60	(97.86)	17.63	10,305.70	11,803.89	99.20	99.20	11,903.09
Profit for the year	20	_	-	_	-	-	-	3,221.97	3,221.97	_	-	3,221.97
Other comprehensive income (net of tax)	20	_	-	-	-	-	-	4.20	4.20	49.12	49.12	53.32
Total comprehensive income for the year		-	-	-	-	-	-	3,226.17	3,226.17	49.12	49.12	3,275.29
Transactions with owners in their capacity as owners:												
Exercise of shares under ESOP scheme	20	-	-	-	-	16.59	(9.55)	20.18	27.22	-	-	27.22
Employee stock option expense (refer note 42)	20	-	-	-	-	-	22.19	-	22.19	-	-	22.19
Purchase of shares for ESOP scheme	20	_	-	-	_	(219.23)	_	_	(219.23)	-	-	(219.23)
Dividend paid	20	_	-	_	-	-	-	(632.37)	(632.37)	-	-	(632.37)
Balance as at March 31, 2024		181.41	5.49	250.92	1,140.60	(300.50)	30.27	12,919.68	14,227.87	148.32	148.32	14,376.19

The above Standalone Statement of Changes in Equity should be read in conjunction with the accompanying notes.

For and on behalf of the Board of Directors

As per our reports on even date

ANVAR JAY VARADARAJ

Director DIN: 07273942 JAIRAM VARADARAJ

Managing Director DIN: 00003361

For Price Waterhouse Chartered Accountants LLP

Firm Registration Number: 012754N/N500016

DEVIKA SATHYANARAYANA

Company Secretary Membership No. F11323 **INDRANIL SEN**

Chief Financial Officer

BASKAR PANNERSELVAM

Partner

Membership No: 213126

Place: Coimbatore Date: May 27, 2024 Place: Coimbatore Date: May 27, 2024

(All amounts are in Millions in INR unless otherwise stated)

Standalone Statement of Cash Flows

Particulars	March 31, 2024	March 31, 2023
Cash flow from operating activities		
Profit before income tax	4,279.57	3,539.77
Adjustments for:		
Depreciation and amortisation expense	359.38	383.60
Provision for bad and doubtful debts	23.00	11.81
Gain on disposal of property, plant and equipment and investment property	(45.64)	(102.12)
Rental income from Investment property (net of expenses)	(19.30)	(9.99)
Dividend and interest income	(548.23)	(367.53)
Net unrealised exchange differences	54.91	(73.89)
Finance costs	53.90	54.47
Non-cash employee share based payments	12.24	10.15
Change in operating assets and liabilities		
Increase in trade receivables	(763.30)	(150.34)
(Increase)/decrease in inventories	(190.85)	42.31
Increase/(decrease) in trade payables	493.11	(256.59)
Increase in other financial assets	(32.92)	(8.98)
Increase in other current assets	(12.24)	(6.60)
Increase in provisions	63.02	100.13
Increase in other financial liabilities	49.43	66.85
Increase in other current liabilities	34.95	30.98
Net payments to Unspent CSR account	(17.55)	(9.06)
Cash generated from operations	3,793.48	3,254.97
Income taxes paid (net of refund)	(1,246.92)	(908.46)
Net cash inflow from operating activities	2,546.56	2,346.51
Cash flows from investing activities		
Payments for property, plant and equipment and intangible assets	(366.13)	(468.32)
Investments in unquoted equity instruments	(6.71)	(14.40)
Investments in deposits with Banks/Financial institutions	(1,065.01)	(2,840.59)
Rental income from Investment property (net of expenses)	19.30	9.99
Loans (given to)/recovered from employees (net)	(10.33)	6.99
Proceeds from sale of property, plant and equipment	46.78	108.23
and investment property		
Dividends received	119.45	161.06
Interest received	354.69	171.92
Net cash outflow from investing activities	(907.96)	(2,865.12)

(All amounts are in Millions in INR unless otherwise stated)

Standalone Statement of Cash Flows (Continued...)

Particulars	March 31, 2024	March 31, 2023
Cash flows from financing activities		
Net short term loans borrowed from banks	190.00	900.00
Payment of lease liabilities	(7.80)	(8.44)
Purchase of shares for ESOP scheme	(219.23)	-
Proceeds from exercise of shares under ESOP scheme	28.17	12.51
Dividends paid to company's shareholders	(632.37)	(364.45)
Interest paid	(51.65)	(50.79)
Net cash (outflow)/inflow from financing activities	(692.88)	488.83
Net increase/(decrease) in cash and cash equivalents	945.72	(29.78)
Cash and cash equivalents at the beginning of the year	519.18	548.96
Cash and cash equivalents at end of the year	1,464.90	519.18
Non-cash financing and investing activities		
-Acquisition/modification of right-of-use assets	5.02	11.64

The above Standalone Statement of Cash Flows should be read in conjunction with the accompanying notes.

For and on behalf of the Board of Directors

As per our reports on even date

			_					-		_		_		ı
А	NV	IA	ĸ	J/	4 Y	١	IΑ	ĸ	А	U	А	ĸ	A.	J

Director DIN: 07273942

JAIRAM VARADARAJ

Managing Director DIN: 00003361

For Price Waterhouse Chartered Accountants LLP

Firm Registration Number: 012754N/N500016

DEVIKA SATHYANARAYANA

Company Secretary Membership No. F11323

Place: Coimbatore Date: May 27, 2024

INDRANIL SEN

Chief Financial Officer

BASKAR PANNERSELVAM

Partner

Membership No: 213126

Place: Coimbatore Date: May 27, 2024

(All amounts are in Millions in INR unless otherwise stated)

1. General Information

Elgi Equipments Limited ("the Company") CIN:L29120TZ1960PLC000351 is engaged in manufacturing of air compressors. The Company has manufacturing plants and its registered office in Coimbatore. The Company is a public limited company and listed on both the Bombay Stock Exchange and the National Stock Exchange.

2.1. Basis of preparation

(i) Compliance with Ind AS

The standalone financial statements comply in all material aspects with Indian Accounting Standards (Ind AS) notified under Section 133 of the Companies Act, 2013 (the Act) [Companies (Indian Accounting Standards) Rules, 2015] and other relevant provisions of the Act. This financial statement has been approved by the Board of Directors in their meeting held on May 27, 2024.

(ii) Historical cost convention

The financial statements have been prepared on a historical cost basis, except for the following:

- a) certain financial assets and liabilities (including derivative instruments) that are measured at fair value,
- b) defined benefit plans plan assets measured at fair value and.
- c) share based payments.

(iii) New and amended standards adopted by the Company

The Ministry of Corporate Affairs vide notification dated 31 March 2023 notified the Companies (Indian Accounting Standards) Amendment Rules, 2023, which amended certain accounting standards (see below), and are effective 1 April 2023:

- Disclosure of accounting policies amendments to Ind AS 1
- Definition of accounting estimates amendments to Ind AS 8
- Deferred tax related to assets and liabilities arising from a single transaction – amendments to Ind AS 12

The other amendments to Ind AS notified by these rules are primarily in the nature of clarifications.

These amendments did not have any material impact on the amounts recognised in prior periods and are not expected to significantly affect the current or future periods. Specifically, no changes would be necessary as a consequence of amendments made to Ind AS 12 as the Company's accounting policy already complies with the now mandatory treatment.

As part of adopting amendments to Ind AS 1 - Presentation of Financial Statements, the Company describes its material accounting policies applied, under each of the individual notes to the Financial Statements and avoids repeating the text of the standard, unless when it is considered relevant to the understanding of the note's content. These accounting policies most frequently or significantly require us to make judgments, estimates, and assumptions, and therefore are critical to understanding our results of operation.

Other accounting policies are provided under Note 50 for completeness purposes. The Company's accounting policies and methods are unchanged compared to March 31, 2023.

Items included in the financial statements of the Company are measured using the currency of the primary economic environment in which the Company operates ('the functional currency'). The standalone financial statements are presented in Indian rupee (INR), which is the Company's functional and presentation currency.

2.2 Critical estimates and judgements

The preparation of financial statements requires the use of accounting estimates which, by definition, will seldom equal the actual results. Management also needs to exercise judgement in applying the Company's accounting policies.

This note provides an overview of the areas that involved a higher degree of judgement or complexity and of items which are more likely to be materially adjusted due to estimates and assumptions turning out to be different than those originally assessed. Detailed information about each of these estimates and judgements is included in relevant notes together with information about the basis of calculation for each affected line item in the financial statements.

The areas involving critical estimates or judgements are:

- Estimation of impairment of investments in subsidiaries and joint ventures **Note 6**
- Impairment of trade receivables Note 12

Estimates and judgements are continually evaluated. They are based on historical experience and other factors, including expectations of future events that may have a financial impact on the Company and that are believed to be reasonable under the circumstances.

Notes to the Standalone Financial Statements as at and for the year ended March 31, 2024 (All amounts are in Millions in INR unless otherwise stated)

3(a) Property, plant and equipment and Capital work-in progress

Freehold land is carried at historical cost. All other items of property, plant and equipment are stated at historical cost less depreciation. Depreciation is calculated using the straight-line and written down value methods to allocate their cost, net of their residual values, over their estimated useful lives.

The useful lives have been determined based on Schedule II to the Companies Act, 2013 except for roads (classified as buildings) and tools, jigs and fixtures, patterns and mould and dies (classified as plant and machinery); where useful lives have been determined based on technical evaluation carried out by the management's expert which are different from those specified by Schedule II to the Companies Act, 2013, in order to reflect the actual usage of the assets. The residual values are not more than 5% of the original cost of the asset.

	Useful life (In years)		
Asset Category/Group	As adopted by Company	As per Schedule II	
Roads (Building)	10	5	
Tools, jigs & fixtures, patterns, moulds & dies and specific machines (Plant & Machinery)	5-30	15	

The assets' residual values and useful lives are reviewed and adjusted if appropriate, at the end of each reporting period. Refer Note 50(a) for other accounting policies relating to Property, plant and equipment.

Particulars	Land	Building	Plant & Machinery	Office equipment	Furniture and Fixtures	Vehicle	Canteen Equipments	Total	Capital Work in Progress
Year ended March 31, 2023									
Gross carrying amount									
Opening gross carrying amount	233.53	1,056.87	2,578.58	227.44	121.32	3.96	16.30	4,238.00	65.23
Additions	64.03	13.07	424.44	27.50	5.65	-	0.34	535.03	495.00
Disposals	(2.08)	(2.81)	(6.95)	(4.37)	(1.39)	(0.08)	-	(17.68)	-
Transfers	-	-	-	-	-	-	-	-	(535.03)
Closing gross carrying amount	295.48	1,067.13	2,996.07	250.57	125.58	3.88	16.64	4,755.35	25.20
Accumulated depreciation									
Opening accumulated depreciation	-	662.47	1,412.86	158.74	109.80	2.86	15.45	2,362.18	-
Depreciation charge for the year	-	64.61	251.67	33.84	5.36	0.38	0.35	356.21	-
Disposals	-	(1.65)	(4.48)	(4.34)	(1.35)	(0.08)	-	(11.90)	-
Closing accumulated depreciation	-	725.43	1,660.05	188.24	113.81	3.16	15.80	2,706.49	-
Net carrying amount	295.48	341.70	1,336.02	62.33	11.77	0.72	0.84	2,048.86	25.20

Notes to the Standalone Financial Statements as at and for the year ended March 31, 2024 (All amounts are in Millions in INR unless otherwise stated)

3(a) Property, plant and equipment and Capital work-in progress (Continued...)

Particulars	Land	Building	Plant & Machinery	Office equipment	Furniture and Fixtures	Vehicle	Canteen Equipments	Total	Capital Work in Progress
Year ended March 31, 2024									
Gross carrying amount									
Opening gross carrying amount	295.48	1,067.13	2,996.07	250.57	125.58	3.88	16.64	4,755.35	25.20
Additions	-	27.84	213.59	34.27	13.93	-	0.46	290.09	358.02
Disposals	(0.79)	(1.14)	(2.21)	(0.78)	(0.59)	-	-	(5.51)	-
Transfers	-	-	-	-	-	-	-	-	(290.09)
Closing gross carrying amount	294.69	1,093.83	3,207.46	284.06	138.92	3.88	17.10	5,039.93	93.13
Accumulated depreciation				-					
Opening accumulated depreciation	-	725.43	1,660.05	188.24	113.81	3.16	15.80	2,706.49	-
Depreciation charge for the year	-	59.74	229.37	39.31	7.59	0.31	0.38	336.70	-
Disposals	-	(1.02)	(2.04)	(0.75)	(0.56)	-	-	(4.37)	-
Closing accumulated depreciation	-	784.15	1,887.38	226.80	120.84	3.47	16.18	3,038.82	-
Net carrying amount	294.69	309.68	1,320.07	57.26	18.08	0.41	0.92	2,001.11	93.13

Notes

i) Property, plant and equipment pledged as security

Refer note 47 for information on property, plant and equipment pledged as security by the company.

ii) Contractual obligations

Refer to note 44(a) for disclosure of contractual commitments for the acquisition of property, plant and equipment.

iii) Details of benami property held

No proceedings have been initiated on or are pending against the Company for holding benami property under the Benami Transactions (Prohibition) Act, 1988 (45 of 1988) and Rules made thereunder.

iv) Title deeds of immovable properties not held in name of the company

The title deeds of all the immovable properties (other than properties where the company is the lessee and the lease agreements are duly executed in favour of the lessee), as disclosed in note 3(a) and 4 to the financial statements, are held in the name of the company.

- a) The title to the properties in Arasur Village are held in the name of the Company as per the title deeds. In these properties, a portion in SF No-100/1 was incorrectly claimed by an individual and a connected litigation filed by him was dismissed in the Company's favour. The Company has now initiated action for removing the Individual's name from the sub registrar's records.
- b) A land parcel measuring 48,000 sq ft was purchased by the Company at Kurichy, Coimbatore in 2007 from Coimbatore Private Industrial Estate Limited. This land is adjoining its other property in the same place and is being claimed as a road by the authorities from 2009. A litigation that commenced in 2010 concerning the same is currently pending before the Madras High Court under a review petition filed by the Company.

Notes to the Standalone Financial Statements as at and for the year ended March 31, 2024 (All amounts are in Millions in INR unless otherwise stated)

3(a) Property, plant and equipment and Capital work-in progress (Continued...)

v) Capital work-in-progress

Capital work-in-progress mainly comprises of additions to plant & machinery under construction.

a) Ageing of Capital work-in-progress

	Amounts in Capital work-in-progress for					
Particulars	Less than one year	1- 2 years	2- 3 years	More than 3 years	Total	
Year ended March 31, 2024						
(i) Projects in progress	84.47	4.56	4.10	-	93.13	
Year ended March 31, 2023						
(i) Projects in progress	14.56	4.52	2.11	4.01	25.20	

(b) Completion schedule for capital work-in-progress whose completion is overdue or has exceeded its cost compared to its original plan:

	To be completed in						
Particulars	Less than one year	1- 2 years	2- 3 years	More than 3 years	Total		
Year ended March 31, 2024							
(i) Projects in Progress							
Assembly line automation	2.69	-	-	-	2.69		
Year ended March 31, 2023							
(i) Projects in Progress							
Assembly and testing line automation	5.02	-	-	-	5.02		

3(b) Right of use assets and Lease liabilities

This note provides information for leases where the Company is a lessee.

The Company leases various offices and warehouses. Rental contracts are typically made for fixed periods of 11 months to 7 years.

Lease terms are negotiated on an individual basis and contain a wide range of different terms and conditions. The lease agreements do not impose any covenants other than the security interests in the leased assets that are held by the lessor.

i) Amounts recognised in the balance sheet

The balance sheet shows following amounts relating to leases:

Right of use assets

	March 31, 2024			M		
Particulars	Land	Building	Total	Land	Building	Total
Gross carrying amount	14.24	25.69	39.93	14.24	37.41	51.65
Accumulated depreciation	(5.18)	(15.43)	(20.61)	(2.74)	(25.38)	(28.12)
Net carrying amount	9.06	10.26	19.32	11.50	12.03	23.53

(All amounts are in Millions in INR unless otherwise stated)

3(b) Right of use assets and Lease liabilities (Continued...)

- a) Additions to the gross carrying amount of right-of-use assets are ₹ 5.02 million (Lease modifications) and ₹ 11.64 million (New leases) for March 31, 2024 and March 31, 2023, respectively.
- b) Disposals to the gross carrying amount of right-of-use assets are ₹ 16.74 million and ₹ Nil for March 31, 2024 and March 31, 2023, respectively.

Lease Liabilities

Particulars	March 31, 2024	March 31, 2023
Current	6.06	9.24
Non-current	15.98	17.29
	22.04	26.53
Reconciliation:		
Opening balance	26.53	23.33
Add: New leases recognised during the year (non-cash in nature)	-	11.64
Add: Modifications of lease contracts (non-cash in nature)	5.02	-
Less: Termination of lease contracts	(1.71)	-
Less: Payment of lease liabilities	(7.80)	(8.44)
Closing balance	22.04	26.53

ii) Amounts recognised in the statement of profit and loss

The statement of profit or loss shows the following amounts relating to leases:

Depreciation of Right of use assets		
-Land	2.44	2.43
-Buildings	5.40	6.34
	7.84	8.77
Interest expense (included in finance cost)	2.08	2.84
Expenses relating to short term leases (included in Other expenses)	13.47	13.03

(iii) Cash outflow

The total cash outflow for leases is ₹ 23.35 million and ₹ 22.54 million for the year ended March 31, 2024 and March 31, 2023, respectively.

(iv) Extension and termination options

Extension and termination options are included in a number of property leases. The majority of extension and termination options held are exercisable only by the Company and not by respective lessor.

(v) Critical judgements in determining lease term:

In determining the lease term, management considers all facts and circumstances that create an economic incentive to exercise an extension option, or not exercise a termination option. Extension options (or periods after termination options) are only included in the lease term if the lease is reasonably certain to be extended (or not terminated).

(All amounts are in Millions in INR unless otherwise stated)

4 Investment properties

Investment properties (other than land) are depreciated using the written down value method over their estimated useful lives. Investment properties have a useful life of 30 and 60 years for Factory and Office building, respectively. The useful lives have been determined based on Schedule II to the Companies Act, 2013.

Refer note 50(c) for other accounting policies related to investment properties.

	March 31, 2024			March 31, 2023		
Particulars	Land	Buildings	Total	Land	Buildings	Total
Gross carrying amount						
Opening gross carrying amount	46.25	11.60	57.85	46.25	12.53	58.78
Disposal	-	-	-	-	(0.93)	(0.93)
Closing gross carrying amount	46.25	11.60	57.85	46.25	11.60	57.85
Accumulated depreciation						
Opening accumulated depreciation	-	3.90	3.90	-	4.14	4.14
Depreciation charge for the year	-	0.30	0.30	_	0.36	0.36
Disposal	-	-	-	-	(0.60)	(0.60)
Closing accumulated depreciation	-	4.20	4.20	-	3.90	3.90
Net carrying amount	46.25	7.40	53.65	46.25	7.70	53.95

(i) Amounts recognised in profit or loss for investment properties

Particulars	March 31, 2024	March 31, 2023
Rental income	18.04	11.59
Direct operating expenses from property that generated rental income	1.26	(1.60)
Profit from investment properties before depreciation	19.30	9.99
Depreciation charge for the year	(0.30)	(0.36)
Profit from investment property	19.00	9.63

(ii) Fair Value

	М	arch 31, 2024		М	arch 31, 2023	
Particulars	Land	Buildings	Total	Land	Buildings	Total
Investment property	1,058.35	210.81	1,269.16	1,034.64	204.98	1,239.62

Estimation of Fair Value

The Company obtained independent valuations for its investment properties. The best evidence of fair value is current prices in an active market for similar properties. Where such information is not available, the Company considers information from a variety of sources including:

• current prices in an active market for properties of different nature or recent prices of similar properties in less active markets, adjusted to reflect those differences,

(All amounts are in Millions in INR unless otherwise stated)

4 Investment properties (Continued...)

- discounted cash flow projections based on reliable estimates of future cash flows,
- capitalised income projections based upon a property's estimated net market income, and a capitalisation rate derived from an analysis of market evidence.

The fair values of investment properties have been determined by "S. Pichaiya & associates", who is a registered valuer as defined under rule 2 of Companies (Registered Valuers and Valuation) Rules, 2017. The main inputs used are the rental growth rates, expected vacancy rates, terminal yields and discount rates based on comparable transactions and industry data. All resulting fair value estimates for investment properties are included in level 3.

5 Goodwill and Other intangible assets

The intangible assets include computer software and drawings which are recorded at the cost of acquisition and are amortised using the straight-line method over a period of five years or their legal/useful life whichever is less. Refer Note 50(d) for other accounting policies related to goodwill and other intangible assets.

	Computer		Total intangible	
Particulars	software	Drawings	assets	Goodwill
Year ended March 31, 2023				
Gross carrying amount				
Opening gross carrying amount	111.12	24.75	135.87	1.23
Additions	6.56	-	6.56	-
Disposal	-	-	-	-
Closing gross carrying amount	117.68	24.75	142.43	1.23
Accumulated depreciation				
Opening accumulated depreciation	81.79	13.61	95.40	-
Amortisation charge for the year	13.32	4.94	18.26	-
Disposal	-	-	-	-
Closing accumulated depreciation	95.11	18.55	113.66	-
Net carrying amount	22.57	6.20	28.77	1.23
Year ended March 31, 2024				
Gross carrying amount				
Opening gross carrying amount	117.68	24.75	142.43	1.23
Additions	7.77	-	7.77	-
Disposal	-	-	-	-
Closing gross carrying amount	125.45	24.75	150.20	1.23
Accumulated depreciation				
Opening accumulated depreciation	95.11	18.55	113.66	-
Amortisation charge for the year	9.61	4.93	14.54	-
Disposal	-	-	-	-
Closing accumulated depreciation	104.72	23.48	128.20	-
Net carrying amount	20.73	1.27	22.00	1.23

(All amounts are in Millions in INR unless otherwise stated)

6 Financial assets - Investments (non-current)

i) Classification of financial assets at amortised cost

The Company classifies its financial assets at amortised cost only if both of the following criteria are met:

- The asset is held within a business model whose objective is to collect the contractual cash flows, and
- The contractual terms give rise to cash flows that are solely payments of principal and interest.

Financial assets classified at amortised cost comprise trade receivables, loans and other financial assets such as security deposits.

ii) Classification of financial assets at fair value through other comprehensive income:

Financial assets at fair value through other comprehensive income (FVOCI) comprise:

Equity securities (listed and unlisted) which are not held for trading, and for which the Company has irrevocably elected at initial recognition to recognise changes in fair value through OCI rather than profit or loss. These are strategic investments and the Company considers this classification to be more relevant.

iii) Derivatives

Derivatives are only used for economic hedging purposes and not as speculative investments. However, where derivatives do not meet the hedge accounting criteria, they are classified as 'held for trading' for accounting purposes and are accounted for at FVPL. They are presented as current assets or liabilities to the extent they are expected to be settled within 12 months after the end of the reporting period.

Refer note 50(e) for other accounting policies relating to financial assets.

Particulars	No. of Shares	Face Value Per Share	March 31, 2024	March 31, 2023
(i) Investments in Equity Instruments (fully paid-up) (Unquoted) At cost				
Investment In Subsidiaries (wholly owned)				
ATS Elgi Limited	90,000	₹ 10/-	180.90	180.90
Elgi Gulf FZE	150,000	AED 1/-	1.78	1.78
Elgi Compressor Do Brasil IMP.E.EXP.LTDA	356,440	BRL 1/-	-	-
Elgi Equipments Australia Pty Limited	100		0.01	0.01
Elgi Compressors Italy S.R.L.	2,555,000	€ 1/-	292.64	292.64
Elgi Compressors Europe S.R.L.	50,000	€ 1/-	4.51	4.51
Elgi Compressors USA Inc. (common stock without par value)	1,000		1,057.76	1,057.76
PT Elgi Equipments Indonesia	99.71%		19.00	19.00
Ergo Design Private Limited	10,000	₹ 1/-	0.10	0.10
Adisons Precision Instruments Manufacturing Company Limited	1,091,500	₹ 10/-	125.61	125.61
Elgi Compressors (M) SDN. BHD	1,000,100	RM 1/-	17.89	17.89
Industrial Air Compressors Pty Ltd	120	AUD 1/-	0.01	0.01
Investment In Joint Ventures				
ELGI Sauer Compressors Ltd [Share 26%]	168,994	₹ 10/-	1.69	1.69

(All amounts are in Millions in INR unless otherwise stated)

6 Financial assets – Investments (non-current) (Continued...)

Particulars	No. of Shares	Face Value Per Share	March 31, 2024	March 31, 2023
(ii) Investment In Limited Liability Partnership At cost				
Industrial Air Solutions LLP	-	_	4.00	4.00
(iii) Investment in Equity Instruments (fully paid-up) At Fair Value through Other Comprehensive Income (Quoted)				
Lakshmi Machine Works Ltd	50	₹ 10/-	0.76	0.50
State Bank of India	3,600	₹ 1/-	2.71	1.89
HDFC Bank Limited* (March 31, 2023: 5000 shares)	25,160	₹ 1/-	36.44	8.05
Housing Development Finance Corp. Ltd* (March 31, 2023: 12,000 shares)	-	₹ 2/-	-	31.53
Magna Electro Castings Ltd	66,454	₹ 10/-	28.65	18.48
Rajshree Sugars & Chemicals Ltd	229,000	₹ 10/-	13.27	8.82
Pricol Ltd	121,922	₹ 1/-	47.44	25.11
L.G.Balakrishnan & Bros.Ltd.	4,992	₹ 10/-	6.33	3.70
LGB Forge Limited	18,720	₹ 1/-	0.17	0.16
Elgi Rubber Company Limited	763,700	₹ 1/-	37.11	22.32
(Unquoted)				
First Energy TN1 Pvt Ltd	1,440,000	₹ 10/-	14.40	14.40
First Energy 5 Pvt Ltd	670,000	₹10/-	6.70	-
Total			1,899.88	1,840.86
Aggregate amount of quoted investments and market v	alue thereof		172.88	120.56
Aggregate amount of unquoted investments			1,727.00	1,720.30

^{*}Upon merger, shares of Housing Development Finance Corporation were exchanged with shares of HDFC Bank Limited in the 1: 1.68 ratio during the year ended March 31, 2024.

The Company assesses the indicators of impairment of investments in subsidiaries and joint ventures as per the requirement of Ind AS 36 at least on an annual basis. The carrying value of investments (including guarantees) being less than the networth of the subsidiary is an indicator of potential impairment. The Company has performed detailed impairment assessment and concluded that there is no impairment of carrying value of investments.

Details of crypto currency or virtual currency

The Company has not traded or invested in crypto currency or virtual currency during the current or previous year.

(All amounts are in Millions in INR unless otherwise stated)

7 Loans (Non-current)

Particulars	March 31, 2024	March 31, 2023
Unsecured, considered good		
Loans to subsidiary (refer note 41 & 51)	587.97	579.32
Loans to employees	55.92	49.26
	643.89	628.58

Disclosure required as per Section 186

The company has advanced loans to its subsidiary-Elgi Compressors USA Inc. to fund the business acquisition and additional working capital requirements. The loans are repayable by March 31, 2028 (Previous year: March 31, 2025) and carry interest rates which are at par with the prevailing market rates.

The Company has complied with the number of layers prescribed under the Companies Act, 2013.

Loans to specified persons*

		March 31, 2024		March 3	1, 2023
Type of Borrower	Repayment terms	Amount of loan or advance in the nature of loan outstanding	Percentage to the total Loans and Advances in the nature of loans	Amount of loan or advance in the nature of loan outstanding	Percentage to the total Loans and Advances in the nature of loans
Related Parties	Repayable by March 31, 2028	587.97	86.10%	579.32	87.26%

^{*}excluding loan provided to Elgi Equipments Limited Employees Stock Option Trust which has been treated as an extension of the Company.

8 Other financial assets (Non-current)

Particulars	March 31, 2024	March 31, 2023
Security deposits	36.35	32.51
	36.35	32.51

9 Current tax assets/(Current tax liabilities)-(Net)

Opening balance	(100.78)	(158.91)
Add: Tax paid (net of refund received)	1,246.92	908.46
Less: Current tax payable on gain from treasury shares recognised directly in retained earnings	(0.95)	-
Less: Current tax payable for the year	(1,087.44)	(850.33)
Current tax assets/(Current tax liabilities)-(Net)*	57.75	(100.78)

^{*}net of advance tax ₹ 93.12 million (March 31, 2023- ₹ 87.08 million).

(All amounts are in Millions in INR unless otherwise stated)

10 Other non-current assets

Particulars	March 31, 2024	March 31, 2023
Capital advances	63.08	50.87
	63.08	50.87

11 Inventories

The costs of individual items of inventory are determined on a first-in first-out basis. Refer Note 50(f) for other accounting policies relating to inventories.

(a) Raw materials and components*	1,173.22	1,078.25
(b) Work-in-progress	154.25	88.42
(c) Finished goods	289.19	284.80
(d) Stock-in-trade*	130.44	132.00
(e) Stores and spares (including packing materials)	72.03	55.00
(f) Loose tools	45.21	35.02
	1,864.34	1,673.49

^{*}Include goods in-transit ₹113.88 million and ₹84.07 million as on March 31, 2024 and March 31, 2023, respectively. Notes:

12 Trade receivables

Trade receivables are amounts due from customers for goods sold or services performed in the ordinary course of business and reflect the company's unconditional right to consideration (that is payment is due, only on the passage of time). Trade receivables are recognized initially at the transaction price as they do not contain significant financing components. The Company hold the trade receivables with the objective of collecting the contractual cash flows and therefore measures them subsequently at amortised cost using the effective interest method, less loss allowance.

For trade receivables and contract assets, the company applies the simplified approach required by Ind AS 109, which requires expected lifetime losses to be recognized at the initial recognition of receivables.

	5,095.47	4,435.14
Less : Loss allowances (refer note 39A(iii)(b))	(65.50)	(65.70)
	5,160.97	4,500.84
Unsecured, credit impaired	14.23	27.68
Unsecured, considered good	5,146.74	4,473.16

a) The cost of inventories recognised as an expense includes ₹ Nil (March 31, 2023 - ₹ Nil) in respect of provision for slow moving inventories and has been reduced by ₹ 2.83 million (March 31, 2023 - ₹ 23.15 million) in respect of reversal of such provisions.

b) Raw materials, Work in progress and Finished goods include R&D inventory.

(All amounts are in Millions in INR unless otherwise stated)

12 Trade receivables (Continued...)

Ageing of trade receivables:

		Outstanding for following periods from the due date						
Particulars	Not due	Less than 6 months	6 months to 1 year	1-2 years	2-3 years	More than 3 years	Loss allowances	Total
As at March 31, 2024								
Undisputed trade receivables - considered good	4,269.99	821.18	13.75	8.73	15.90	17.19	(51.27)	5,095.47
Undisputed trade receivables - credit impaired	-	-	3.73	0.45	-	-	(4.18)	-
Disputed trade receivables - considered good	-	-	-	-	-	-	-	-
Disputed trade receivables - credit impaired	-	-	-	0.92	-	9.13	(10.05)	-
Total trade receivables	4,269.99	821.18	17.48	10.10	15.90	26.32	(65.50)	5,095.47
As at March 31, 2023 Undisputed trade receivables - considered good	4,054.83	323.11	37.69	24.51	20.50	12.52	(38.02)	4,435.14
Undisputed trade receivables - credit impaired	-	-	-	-	3.09	11.37	(14.46)	-
Disputed trade receivables - considered good	-	-	-	-	-	-	-	-
Disputed trade receivables - credit impaired	-	-	0.92	-	-	12.30	(13.22)	-
Total trade receivables	4,054.83	323.11	38.61	24.51	23.59	36.19	(65.70)	4,435.14

Note: Loss allowance includes the provision of ₹51.27 million (March 31, 2023: ₹38.02 million) made on account of expected credit loss on trade receivables. Also, for receivables from related parties refer note 41.

13 Cash and cash equivalents

Particulars	March 31, 2024	March 31, 2023
(a) Cash on hand	0.01	0.01
(b) Funds in transit	29.11	18.01
(c) Balance with banks		
- In current accounts	161.14	208.71
- In EEFC accounts	79.59	30.49
- In deposit accounts (with original maturity of 3 months or less)	1,195.05	261.96
	1,464.90	519.18

There are no repatriation restrictions with regard to cash and cash equivalents as at the end of the reporting period and prior periods.

(All amounts are in Millions in INR unless otherwise stated)

14 Bank balances other than cash and cash equivalents

Particulars	March 31, 2024	March 31, 2023
- In deposit accounts (with original maturity period of more than 3 months but remaining maturity less of than 12 months)*	4,933.01	2,018.00
- In Unspent CSR account**	26.61	9.06
- In unclaimed dividend account***	8.79	7.79
	4,968.41	2,034.85

^{*}Includes margin money deposit of ₹308.00 million and ₹8.00 million as at March 31, 2024 and March 31, 2023, respectively.

15 Deposits with financial institutions

Deposits with Housing Development Finance Corp. Ltd. (HDFC Limited)*		1,850.00
	-	1,850.00

^{*}reclassified to Cash and cash equivalents and Bank balances other than cash and cash equivalents upon merger with HDFC Bank Limited during the year.

16 Loans (Current)

Loans considered good – Unsecured		
Loan to employees	39.02	35.35
	39.02	35.35

17 Other financial assets (Current)

Derivatives not designated as hedges Foreign exchange forward contract	15.08	-
Others		
Interest accrued	173.89	104.02
Others	85.62	56.54
	274.59	160.56

18 Other current assets

Income/refund receivable	21.54	10.41
Prepaid expenses	147.93	128.24
Balance with Government authorities	7.08	4.98
Rent advances	8.82	6.85
Advance to suppliers	74.72	64.47
Others	31.34	62.90
	291.43	277.85

^{**}Earmarked for ongoing CSR projects, refer note 36(b).

^{***}Earmarked for payment of unclaimed dividend.

(All amounts are in Millions in INR unless otherwise stated)

19 Equity share capital

(i) Authorised:		
Particulars	Number of shares (in millions)	Amount
Equity shares of ₹ 1 each At April 1, 2022	320.00	320.00
Increase during the year	-	-
At March 31, 2023	320.00	320.00
Increase during the year	-	-
At March 31, 2024	320.00	320.00

(ii) Issued, Subscribed and fully paid up:

Particulars	Number of shares (in millions)	Equity share capital (par value)
Equity shares of ₹ 1 each At April 1, 2022	316.91	316.91
Increase during the year	-	-
At March 31, 2023	316.91	316.91
Increase during the year	-	-
At March 31, 2024	316.91	316.91

Terms and rights attached to equity shares:

The Company has one class of equity shares having a par value of ₹1/- per share. Each shareholder is eligible for one vote per share held. The dividend proposed by the Board of Directors is subject to the approval of the shareholders in the ensuing Annual General Meeting, except in the case of interim dividend. In the event of liquidation, the equity shareholders are eligible to receive the remaining assets of the Company after distribution of all preferential amounts, in proportion to their shareholding. During the year ended March 31, 2024, the amount of Final dividend per share recognised as distributions to equity shareholders is ₹2.00 per share (March 31, 2023: ₹1.15 per share).

(iii) Aggregate number and class of shares allotted as fully paid up by way of bonus shares during the period of five years immediately preceding the reporting date:

Particulars	Number of shares (in millions)
Equity shares allotted as fully paid up bonus shares by capitalizing a	158.46
part of the securities premium during the year ended March 31, 2021	136.40

On September 28, 2020, the Company allotted bonus equity shares of ₹1/- each, credited as fully paid up equity shares to the holders of the existing equity shares of the Company in the proportion of one equity share of the Company for every one existing equity shares of the Company, by way of capitalizing a part of the securities premium account of the Company.

Also, the calculation of basic and diluted earnings per share for all periods presented are adjusted retrospectively for the above-mentioned bonus issue.

(iv) Details of shareholders holding more than 5% shares in the company

	March 31, 2024		March 31, 2023	
Particulars	Number of shares	% holding	Number of shares	% holding
Dark Horse Portfolio Investment Limited	53,386,780	16.85%	53,386,780	16.85%
Mr. Jairam Varadaraj	28,221,616	8.91%	28,221,616	8.91%
Pari Washington India Master Fund, Ltd.	23,592,229	7.44%	25,571,791	8.07%

(All amounts are in Millions in INR unless otherwise stated)

19 Equity share capital (Continued...)

(v) Details of shareholding of promoters

	March 31	, 2024	March 31	, 2023	% Change	
		% of total		% of total	during the	
Promoter Name	No of Shares	shares	No of Shares	shares	year	
Jairam Varadaraj	28,221,616	8.91	28,221,616	8.91	-	
Anvar Jay Varadaraj	1,925,248	0.61	1,925,248	0.61	-	
Varun Jay Varadaraj	1,916,684	0.60	1,916,684	0.60	-	
Maya Jay Varadaraj	1,916,648	0.60	1,916,648	0.60	-	
Sudarsan Varadaraj	204,984	0.06	204,984	0.06	-	
Harsha Varadaraj	80,000	0.03	80,000	0.03	-	
Varshini Varadaraj	158,588	0.05	158,588	0.05	-	
T Balaji	68,500	0.02	68,500	0.02	-	
Dark Horse Portfolio Investment Limited*	53,386,780	16.85	53,386,780	16.85	-	
Elgi Ultra Industries Private Limited*	10,310,972	3.25	10,310,972	3.25	-	
Elgi Rubber Company Limited	664,160	0.21	664,160	0.21	-	
Total	98,854,180	31.19	98,854,180	31.19	-	

^{*}considered as Core investment companies in the group based on the definition specified in 3(1)(v) of the RBI Master directions-Core investment Companies (Reserve Bank) Directions 2016.

(All amounts are in Millions in INR unless otherwise stated)

20 Other equity

Particulars	March 31, 2024	March 31, 2023
Reserves & Surplus		
Capital reserve	181.41	181.41
Securities premium	250.92	250.92
Statutory reserve	5.49	5.49
General reserve	1,140.60	1,140.60
Share options outstanding account	30.27	17.63
Retained earnings	12,919.68	10,305.70
Treasury stock	(300.50)	(97.86)
Other reserves		
FVOCI – Equity instruments	148.32	99.20
	14,376.19	11,903.09
a) Capital reserve		
Opening balance	181.41	181.41
Additions during the year	-	-
Deductions/adjustments during the year	-	-
Closing balance	181.41	181.41
b) Securities Premium		
Opening balance	250.92	250.92
Additions during the year	-	-
Deductions/adjustments during the year	-	-
Closing balance	250.92	250.92
c) Statutory reserve		
Opening balance	5.49	5.49
Additions during the year	-	-
Deductions/adjustments during the year	-	-
Closing balance	5.49	5.49
d) General reserve		
Opening balance	1,140.60	1,140.60
Additions during the year	-	-
Deductions/adjustments during the year	-	-
Closing balance	1,140.60	1,140.60

(All amounts are in Millions in INR unless otherwise stated)

20 Other equity (Continued...)

Particulars	March 31, 2024	March 31, 2023
e) Share options outstanding account		
Opening balance	17.63	12.66
Employee stock option expense	22.19	12.36
Forfeiture of shares- recharged on subsidiaries	-	(3.93)
Exercise of shares under ESOP scheme	(1.34)	(2.37)
Transfer to Retained earnings	(8.21)	(1.09)
Closing balance	30.27	17.63
f) Retained earnings		
Opening balance	10,305.70	7,956.07
Net profit for the year	3,221.97	2,724.78
Item of other comprehensive income recognised directly in retained earnings		
-Remeasurement of post-employment benefit obligation, net of tax	4.20	(11.79)
-Transfer to retained earnings of gain from Treasury shares	12.92	-
-Income tax on gain from Treasury shares	(0.95)	-
-Transfer from share options outstanding account	8.21	1.09
Appropriations:		
Dividend on equity shares net of dividend distributed to Elgi Employee Stock Option Trust	(632.37)	(364.45)
Closing balance	12,919.68	10,305.70
g) Treasury stock		
Opening balance	(97.86)	(112.74)
Purchase of shares for ESOP scheme	(219.23)	-
Exercise of shares under ESOP scheme	16.59	14.88
Closing balance	(300.50)	(97.86)
h) Other Reserves		
FVOCI – Equity instruments		
Opening balance	99.20	89.90
Change in fair value of FVOCI equity instruments (net of tax)	49.12	9.30
Closing balance	148.32	99.20

(All amounts are in Millions in INR unless otherwise stated)

20 Other equity (Continued...)

Nature and purpose of other reserves

Capital reserve

Represents profit of a capital nature which is not available for distribution as dividend.

Securities premium

Securities premium is used to record the premium on issue of shares. The reserve is utilised in accordance with the provisions of Companies Act, 2013.

Statutory reserve

Represents reserve created for statutory purpose not available for distribution as dividend.

General reserve

This is available for distribution to shareholders.

Retained earnings

Company's share of cumulative earnings since its formation minus the dividends/capitalisation and earnings transferred to general reserve.

Treasury stock

Represents the purchase value of shares of the Company held by Elgi Equipments Limited Employee Stock Option Trust as given below:

Particulars	No. of Shares	Amount
As at March 31, 2024		
Elgi Equipments Limited Employee Stock Option Trust	727,200	300.50
	727,200	300.50
As at March 31, 2023		
Elgi Equipments Limited Employee Stock Option Trust	477,500	97.86
	477,500	97.86

Share options outstanding account

The share options outstanding account is used to recognise the grant date fair value of options issued to employees under Elgi Equipments Limited Employee Stock Option Plan, 2019.

FVOCI Equity investments

The company has elected to recognise changes in the fair value of certain investments in equity securities in other comprehensive income. These changes are accumulated within the FVOCI equity investments reserve within equity. The company transfers amounts from this reserve to retained earnings when the relevant equity securities are derecognised.

21 Provisions (Non-current)

Particulars	March 31, 2024	March 31, 2023
Provision for compensated absences (Refer note 26(a))	90.14	87.82
	90.14	87.82

(All amounts are in Millions in INR unless otherwise stated)

22 Deferred tax (assets)/liabilities (net)

	March 31,	2024	March 31,	2023
Particulars	Deferred tax (asset)	Deferred tax liabilities	Deferred tax (asset)	Deferred tax liabilities
Depreciation	(17.25)	-	(2.60)	-
Right of use assets	-	4.86	-	5.92
Provision for compensated absences	(29.04)	-	(28.00)	-
Provision for warranty	(62.42)	-	(43.96)	-
Allowance for doubtful debts	(16.49)	-	(16.54)	-
Lease liabilities	(5.55)	-	(6.65)	-
Foreign exchange forward contracts	-	3.80	(4.02)	-
VRS	(10.50)	-	(8.00)	-
Equity Instruments- FVOCI	-	6.54	-	3.35
Other timing differences	(1.92)	-	(2.22)	-
	(143.17)	15.20	(111.99)	9.27
Net deferred tax (assets)/liabilities		(127.97)		(102.72)

Movements in deferred tax (assets)/liabilities

Particulars	Depreciation	Provision for compensated absences	Provision for warranty	Allowance for doubtful debts	Right of use assets	Lease liabilities	Foreign exchange forward contracts	VRS	Equity Instruments- FVOCI	Other timing differences	Total
At April 01, 2022	2.87	(22.71)	(30.18)	(15.03)	5.20	(5.87)	4.28	(5.85)	-	0.52	(66.77)
Charged/(credited): - to profit or loss	(5.47)	(5.29)	(13.78)	(1.51)	0.72	(0.78)	(8.30)	(2.15)	-	(2.74)	(39.31)
- to other comprehensive income	-	-	-	-	-	-	-	-	3.35	-	3.35
At March 31, 2023	(2.60)	(28.00)	(43.96)	(16.54)	5.92	(6.65)	(4.02)	(8.00)	3.35	(2.22)	(102.72)
Charged/(credited): - to profit or loss	(14.65)	(1.04)	(18.46)	0.05	(1.06)	1.10	7.82	(2.50)	-	0.30	(28.44)
- to other comprehensive income	-	-	-	-	-	-	-	-	3.19	-	3.19
At March 31, 2024	(17.25)	(29.04)	(62.42)	(16.49)	4.86	(5.55)	3.80	(10.50)	6.54	(1.92)	(127.97)

(All amounts are in Millions in INR unless otherwise stated)

23 Borrowings (Current)

Particulars	March 31, 2024	March 31, 2023
Packing credit loans		
Secured		
- from Banks	150.00	300.00
Unsecured		
- from Banks	940.00	600.00
Interest accrued and due on borrowings	5.93	3.68
	1,095.93	903.68

Secured borrowings and assets pledged as security:

- a) The packing credit loans from Bank are secured by a charge on stocks and receivables of the Company and a pari passu charge on specific land & building of the Company.
 - Also refer note 47 for value of assets pledged as security.
- b) The packing credit loans from Bank are repayable within 180 days from the date of borrowing. The borrowings carry an interest rate linked to Repo rate/T-bills plus agreed spread after reduction of eligible interest subsidy under Interest Equalisation Scheme of Reserve Bank of India.
- c) There are no defaults in the repayments of above borrowings during the year. Also refer note 47 for undrawn facilities secured by charges on assets.
- d) The borrowings obtained by the company from banks and financial institutions have been applied for the purposes for which such loans were taken.
- e) The Company has not been declared wilful defaulter by any bank or financial institution or government or any government authority.

Net debt reconciliation

This section sets out an analysis of net debt (i.e, liabilities arising from financing activities) and the movements in net debt for each of the periods presented.

	(5,279.94)	(3,456.97)
Deposits with banks and financial institutions (refer note 14 and 15)-excluding restricted balances.	(4,933.01)	(3,868.00)
Cash and cash equivalents (refer note 13)	(1,464.90)	(519.18)
Lease liabilities (refer note 3(b))	22.04	26.53
Interest accrued and due on borrowings (refer note 23)	5.93	3.68
Current borrowings (refer note 23)	1,090.00	900.00

(All amounts are in Millions in INR unless otherwise stated)

23 Borrowings (Current) (Continued...)

Particulars	March 31, 2024	March 31, 2023
Reconciliation:		
Opening net cash	(3,456.97)	(1,553.04)
Cash flows	(2,010.73)	(2,810.81)
Net short term loans borrowed from banks	190.00	900.00
Acquisitions/modifications- leases (non-cash in nature)	5.02	11.64
Termination of lease contracts	(1.71)	-
Cash outflows relating to payment of lease liabilities	(7.80)	(8.44)
Interest expense	53.90	54.47
Interest paid	(51.65)	(50.79)
Closing net cash	(5,279.94)	(3,456.97)

24 Trade payables

	2,155.36	1,660.11
Due to creditors other than micro enterprises and small enterprises	1,695.69	1,384.38
Due to micro enterprises and small enterprises (refer note 45)	459.67	275.73

For trade payable to related parties, refer Note 41.

Ageing of trade payables:

		Outstandir	ng for follow due date o				
		Less than	1.0	2 -	More than		-
Particulars	Not due	1 year	1-2 years	2-3 years	3 years	Unbilled	Total
As at March 31, 2024							
Undisputed							
Outstanding dues to micro and small enterprises	453.59	0.05	-	-	-	6.03	459.67
Outstanding dues to others	1,133.74	209.52	9.74	3.33	0.79	338.57	1,695.69
Total trade payables	1,587.33	209.57	9.74	3.33	0.79	344.60	2,155.36
As at March 31, 2023							
Undisputed							
Outstanding dues to micro and small enterprises	269.03	0.75	-	-	-	5.95	275.73
Outstanding dues to others	942.08	155.97	8.80	1.93	1.45	274.15	1,384.38
Total trade payables	1,211.11	156.72	8.80	1.93	1.45	280.10	1,660.11

(All amounts are in Millions in INR unless otherwise stated)

25 Other financial liabilities

Particulars	March 31, 2024	March 31, 2023
Derivatives not designated as hedges		
Foreign exchange forward contracts	-	15.98
Others		
Unclaimed dividends	8.79	7.79
Dealer deposits	22.21	23.21
Employee benefit expenses payable	311.91	262.91
Capital creditors	39.89	28.02
Others	38.03	36.60
	420.83	374.51

Provision for warranty	248.01	174.66
Provision for compensated absences (refer note 26(a)(i))	25.26	25.24
Provision for gratuity (refer note 26(a)(iii))	21.47	39.74
	294.74	239.64

(i) Information about individual provisions and significant estimates

Provision for Warranty

Provision is made for estimated warranty claims in respect of products sold which are still under warranty at the end of the reporting period. These claims are expected to be settled in the next financial year and therefore the time value of money not being material, no adjustment has been warranted. Management estimates the provision based on historical warranty claim information and any recent trends that may suggest future claims could differ from historical amounts.

(ii) Movements in provisions

Movements in each class of provision during the financial year, are set out below:

Provision for Warranty

Opening	174.66	119.91
Additional provisions recognised	248.01	174.66
Amounts utilised/reversed during the year	(174.66)	(119.91)
Closing	248.01	174.66

(All amounts are in Millions in INR unless otherwise stated)

26(a) Employee benefit obligations

(i) Leave obligations

The leave obligations cover the Company's liability for earned leave and sick leave.

a) The total provision for compensated absences amounts to ₹115.4 million and ₹113.06 million for March 31, 2024 & March 31, 2023 respectively.

The provision amount of ₹25.26 million (March 31, 2023: ₹25.24 million) is presented as current, since the company expects to settle the full amount of current leave obligation in the next 12 months.

The above total provision includes sick leave provision amounting to ₹22.78 million and ₹21.65 million for year ended March 31, 2024 and March 31, 2023, respectively.

Out of the total sick leave provision, the provision amount of ₹4.15 million (March 31, 2023: ₹4.07 million) is presented as current, calculated based on expected availment by the employees within next 12 months.

Particulars	March 31, 2024	March 31, 2023
Leave obligations not expected to be settled within next 12 months for	90.14	07.03
earned leave and sick leave	90.14	87.82

(ii) Defined contribution plans

Provident Fund:

The Company also has certain defined contribution plans. Contributions are made to provident fund in India for employees at the rate of 12% of basic salary as per regulations. The contributions are made to registered provident fund administered by the government. The obligation of the Company is limited to the amount contributed and it has no further contractual nor any constructive obligation.

Superannuation Fund:

The company contributes a percentage of eligible employees salary towards superannuation fund administered by Elgi Equipments Superannuation Fund and managed by Life Insurance Corporation of India.

The expense recognised during the period towards defined contribution plan is ₹90.53 million (March 31, 2023 – ₹90.65 million).

(iii) Post-employment benefit obligations - Gratuity

The company provides for gratuity for employees in India as per the payment of Gratuity Act, 1972. Employees who are in continuous service for a period of 5 years are eligible for gratuity. The amount of Gratuity payable on retirement/termination is the employees last drawn basic salary per month computed proportionately for 15 days salary multiplied for the number of years of service. The gratuity is a funded plan and the company makes contribution to recognised fund in India. The Company does not fully fund the liability and maintains a target level of funding to be maintained over a period of time based on estimations of expected gratuity payments.

(All amounts are in Millions in INR unless otherwise stated)

26(a) Employee benefit obligations (Continued...)

	Present value of obligation	Fair value of plan assets	Total
Particulars	(A)	(B)	(A)-(B)
April 01, 2022	273.35	272.26	1.09
Current service cost	21.91	-	21.91
Interest expense/income	19.28	17.65	1.63
Total amount recognised in profit or loss	41.19	17.65	23.54
Remeasurements			
(Gain)/loss from change in financial assumptions*	(7.65)	1.28	(8.93)
Experience (gains)/losses	23.55	(1.14)	24.69
Total amount recognised in other comprehensive income	15.90	0.14	15.76
Employer contributions	-	0.65	(0.65)
Benefit payments	(34.54)	(34.54)	-
March 31, 2023	295.90	256.16	39.74
*to be construed as gain/(loss) for column 'B'.			
April 01, 2023	295.90	256.16	39.74
Current service cost	22.41	-	22.41
Interest expense/income	22.41	18.72	3.69
Total amount recognised in profit or loss	44.82	18.72	26.10
Remeasurements			
(Gain)/loss from change in financial assumptions*	2.80	1.27	1.53
Experience (gains)/losses	(10.46)	(3.33)	(7.13)
Total amount recognised in other comprehensive income	(7.66)	(2.06)	(5.60)
Employer contributions	-	38.77	(38.77)
Benefit payments	(35.80)	(35.80)	-
March 31, 2024	297.26	275.79	21.47

^{*}to be construed as gain/(loss) for column 'B'.

The net liability disclosed above relates to funded and unfunded plans are as follows:

Particulars	March 31, 2024	March 31, 2023
Present value of funded obligations	297.26	295.90
Fair value of plan assets	275.79	256.16
Deficit of funded plan	21.47	39.74

(All amounts are in Millions in INR unless otherwise stated)

26(a) Employee benefit obligations (Continued...)

(iv) Post-employment benefits

The significant actuarial assumptions were as follows:

Particulars	March 31, 2024	March 31, 2023
Discount Rate	7.20%	7.40%
Rate of increase in compensation levels	6.50%	6.50%
Attrition Rate	8.00%	8.00%
(v) Sensitivity Analysis		
A. Discount Rate + 50 BP	7.70%	7.90%
Defined Benefit Obligation [PVO]	290.36	288.63
B. Discount Rate – 50 BP	6.70%	6.90%
Defined Benefit Obligation [PVO]	304.53	303.55
C. Salary Escalation Rate +50 BP	7.00%	7.00%
Defined Benefit Obligation [PVO]	303.34	302.29
D. Salary Escalation Rate -50 BP	6.00%	6.00%
Defined Benefit Obligation [PVO]	291.44	289.77

The above sensitivity analyses are based on a change in an assumption while holding all other assumptions constant. In practice, this is unlikely to occur, and changes in some of the assumptions may be correlated. When calculating the sensitivity of the defined benefit obligation to significant actuarial assumptions the same method (present value of the defined benefit obligation calculated with the projected unit credit method at the end of the reporting period) has been applied as when calculating the defined benefit liability recognised in the balance sheet.

The methods and types of assumptions used in preparing the sensitivity analysis did not change compared to the prior period.

(vi) Major Category of Plan Assets as a % of total Plan Assets

The expected rate of return on assets is determined based on the assessment made at the beginning of the year on the return expected on its existing portfolio, along with the estimated increment to the plan assets and expected yield on the respective assets in the portfolio during the year.

(vii) Risk exposure

The Company operates the Gratuity Plan through Elgi Equipments Gratuity Fund, which invests in Life Insurance Corporation of India.

Asset Volatility: A large portion of the investment made by the LIC is in government bonds and securities and other approved securities. Hence, the Company is not exposed to the risk of asset volatility as at the balance sheet date.

Changes in bond yield: A decrease in bond yield will increase plan liabilities, although this will be partially offset by an increase in value of plan's bond holdings.

Inflation Risk: In the pension plans, the pensions in the payment are not linked to inflation, so this is a less material risk.

(All amounts are in Millions in INR unless otherwise stated)

26(a) Employee benefit obligations (Continued...)

(viii) Defined benefit liability and employer contributions

The weighted average duration of the defined benefit obligation is 7.6 years (March 31, 2023 - 7.31 years).

The following payments are expected future payments (undiscounted) of defined benefit obligation in the future years.

Expected contribution to LIC for the next year is ₹20.00 Million.

Particulars	March 31, 2024	March 31, 2023
Within next 12 months (next annual reporting period)	82.14	66.56
Between 1 to 2 years	36.21	40.16
Between 2 to 5 years	123.41	130.46
Beyond 5 years	172.14	190.30
	413.90	427.48

27 Other current liabilities

Contract liabilities	159.06	135.39
Statutory payable	86.22	73.54
Rental advances received	0.10	1.50
	245.38	210.43

Contract liabilities includes advance received from customers and income received in advance arising due to allocation of transaction price towards freight on shipments not yet delivered to customer.

28 Revenue from operations

The accounting policy for revenue from operations is as follows:

(a) Sale of products

The Company manufactures and sells a range of air compressors and related parts. Sales are recognised when control of the product has transferred, being when the products are delivered to the customers, and there are no unfulfilled obligations that could affect the customer's acceptance of products. Delivery occurs when the product have been shipped from the Company's warehouse to the specific location in case of domestic sales, and when a bill of lading is generated in case of exports, the risk of obsolescence and loss have been transferred to the customer and either the customer has accepted the product in accordance with the sales contract, the acceptance provision have lapsed, or the Company has objective evidence that all criteria for acceptance have been satisfied. Where the company sells goods and also has transportation obligation, and where the control of the goods gets transferred first, the sale of goods and transportation is treated as a separate performance obligation. The Company's obligation to repair/replace faulty product under the standard warranty terms is recognised as a provision (refer Note 26). A receivable is recognised when the goods are delivered as this is the point in time that the consideration is unconditional because only the passage of time is required before the payment is due. The credit facility is as per standard industry terms, thus there is no significant financing component.

(All amounts are in Millions in INR unless otherwise stated)

28 Revenue from operations (Continued...)

(b) Sale of services

The performance obligation under service contract are installation, maintenance and other ancillary services set forth in the contracts. Revenue from rendering of services is recognised over a period of time by reference to the stage of completion as the customer simultaneously receives and consumes the benefit provided by the Company's performance as the Company performs. In case of transportation revenue, the Company recovers cost of transportation from the customers. The cost is either billed separately in the invoice or included in the total transaction price. Where the transaction price is inclusive of cost of transportation, the Company splits the transaction price into Sale of product and Sale of services. Payment for the service rendered is made as per the credit terms in the agreements with the customers. The credit period is generally short term, thus there is no significant financing component.

Refer Note 50(n) for other accounting policies relating to revenue.

Particulars	March 31, 2024	March 31, 2023
Revenue from contracts with customers		
The Company derives following types of revenue:		
-Sale of products	17,825.57	16,701.36
-Sale of services	482.46	714.16
Other operating revenues	125.72	150.83
	18,433.75	17,566.35

Notes:

a) Disaggregation of Revenue information:

The table below represents disaggregated revenue from contracts with customers by geography, the Company believes that disaggregation best depicts how the nature and cash flows are effected by industry, market and other economic factors.

Geography	March 31, 2024	March 31, 2023
India	14,128.71	12,288.64
Outside India	4,305.04	5,277.71
	18,433.75	17,566.35

- b) Revenue recognised for the year ended March 31, 2024 from opening balance of contract liabilities is ₹ 124.04 million (March 31, 2023: ₹ 124.52 million).
- c) In respect of remaining performance obligations, the disclosure towards allocation of transaction price do not arise as the contracts that have an original expected duration of more than one year are not significant.
- d) Revenue from no single external customer contributes to more than 10% of the total revenue.

(All amounts are in Millions in INR unless otherwise stated)

29 Other income

Particulars	March 31, 2024	March 31, 2023
Interest income - Bank Deposits	374.59	168.45
Interest income - Others	54.19	38.02
Financial guarantee commission	13.51	10.31
Dividend income*	119.45	161.06
Profit on sale of assets and investment property	45.64	104.23
Share of profit from partnership firm	9.00	12.00
Rental receipts	22.77	18.91
Net gain on foreign currency transaction and translation	34.95	231.85
Miscellaneous income (net)	10.51	88.81
	684.61	833.64

^{*} All dividends from equity investments designated at FVOCI relate to investments held at the end of reporting period. There were no investments derecognised during the reporting period.

30 Cost of material consumed

Inventory of materials at the end of the year*	1,131.53	1,057.92
Loss	9,272.35	9,258.92
Purchases	8,214.43	8,281.79
Opening stock of raw materials*	1,057.92	977.13

^{*}excluding R & D inventory.

31 Purchases of stock-in-trade

	1,711.92	1,528.93
Others*	1,329.12	1,176.60
Oil	382.80	352.33

^{*}consists of numerous items which are individually insignificant.

Notes to the Standalone Financial Statements as at and for the year ended March 31, 2024 (All amounts are in Millions in INR unless otherwise stated)

32 Changes in inventories of finished goods, work-in-progress and stock-in-trade

Particulars	March 31, 2024	March 31, 2023
Opening inventory*		
-Finished goods	265.83	402.66
-Work-in-progress	83.63	109.26
-Stock-in-trade	132.00	117.86
Closing inventory*		
-Finished goods	276.86	265.83
-Work-in-progress	148.88	83.63
-Stock-in-trade	130.44	132.00
	(74.72)	148.32

^{*}excluding R & D inventory.

33 Employee benefits expense

Salaries, wages and bonus	1,850.57	1,680.72
Contribution to Provident fund & Superannuation scheme	90.53	90.65
Gratuity (refer note 26(a))	26.10	23.54
Employee stock option expense (refer note 42)	12.24	10.15
Voluntary Retirement scheme (VRS)	27.17	26.81
Staff welfare expenses	117.06	103.02
	2,123.67	1,934.89

Note: For managerial remuneration refer note 41.

34 Finance costs

	53.90	54.47
Interest expenses-on other financing arrangements	51.82	51.63
Interest expenses-related to lease liabilities	2.08	2.84

35 Depreciation and amortisation expenses

Depreciation of property, plant and equipment	336.70	356.21
Depreciation on investment properties	0.30	0.36
Depreciation of right of use assets	7.84	8.77
Amortisation of intangible assets	14.54	18.26
	359.38	383.60

(All amounts are in Millions in INR unless otherwise stated)

36 Other expenses

Particulars	March 31, 2024	March 31, 2023
Packing & forwarding	203.79	208.50
Consumption of stores	97.60	95.79
Tools consumed	84.53	72.38
Commission	105.54	116.15
Repairs and maintenance		
Building	45.87	41.41
Plant and machinery	78.65	67.77
Others	34.16	29.30
Communication expenses	12.26	12.35
Power and fuel	190.06	194.10
Transport charges	393.42	613.44
Travelling & conveyance	148.22	152.99
Insurance	19.32	19.78
Advertisement & publicity	58.21	51.91
Printing and stationery	11.77	10.93
Research & Development material cost (refer note 48)	74.76	44.00
After sales expenses	325.73	276.06
Factory expenses	29.63	28.01
Rates and taxes	11.05	12.57
Payment to the auditors (refer note 36(a) below)	8.89	7.36
Subscription & membership	10.55	7.39
CSR expenses (refer note 36(b) below)	48.16	31.90
Donation	-	37.17
Rent	13.47	13.03
Legal and consultancy charges	250.18	197.42
Contract staffing	127.39	122.67
Directors' sitting fees	1.92	1.70
Bank charges	12.31	13.07
Assets condemned & written off	-	2.11
Bad debts written off & loss allowances	4.20	11.81
Miscellaneous expenses	122.18	115.94
	2,523.82	2,609.01

Amount spent during the year on

-Promoting Education, Sports and Health care

14.70

5.29

Notes to the Standalone Financial Statements as at and for the year ended March 31, 2024

(All amounts are in Millions in INR unless otherwise stated)

36 (a) Details of payment to auditors

Particulars	March 31, 2024	March 31, 2023
Payment to auditors		
-Audit fees	5.00	5.00
-Limited review	1.50	1.50
-Certification services	0.50	0.50
-Other audit related services	1.40	-
-Reimbursement of out of pocket expenses	0.49	0.36
	8.89	7.36
36 (b) Corporate Social responsibility expenditure Contribution to Coimbatore Cancer Foundation	8.89 2.00	7.36 1.80
Contribution to Coimbatore Cancer Foundation	2.00	1.80
Contribution to Coimbatore Cancer Foundation Contribution to Others Accrual towards unspent obligations in relation to ongoing projects	2.00 12.70	1.80 3.49

Note: For the year ended March 31, 2024 and March 31, 2023, the Company has unspent amounts relating to ongoing CSR projects under section 135(6) amounting to ₹ 33.46 million and ₹ 26.61 million, respectively, has been transferred to 'Unspent CSR Bank account' within 30 days from the end of the financial year.

(All amounts are in Millions in INR unless otherwise stated)

37 Income tax expense

(a) Income tax expense		
Particulars	March 31, 2024	March 31, 2023
Current tax		
Current tax on profits for the year	1,086.04	854.30
Total current tax expense	1,086.04	854.30
Deferred tax		
Decrease/(increase) in deferred tax assets	(27.38)	(32.35)
(Decrease)/increase in deferred tax liabilities	(1.06)	(6.96)
Total deferred tax expense/(benefit)	(28.44)	(39.31)
Income tax expense	1,057.60	814.99
(b) Reconciliation of tax expense and the accounting profit multiplied by India's tax rate		
Profit before income tax expense	4,279.57	3,539.77
Tax at the Indian tax rate of 25.168% (2022-2023 - 25.168%)	1,077.08	890.89
Tax effect of amounts which are not deductible/(taxable) and other adjustments in calculating taxable income:		
Dividend income received and redistributed-deduction u/s 80M	(30.06)	(40.54)
Corporate social responsibility expenditure and donations	12.12	17.38
Deduction u/s 24 of IT Act (Income from house property)	(1.61)	(1.34)
Share of profit from Partnership firms exempt u/s 10(2A)	(2.27)	(3.05)
Differential tax rate on sale of properties	(0.80)	(1.19)
Provision for tax relating to earlier years no longer required	-	(41.40)
Others	3.14	(5.76)
Income tax expense for the year	1,057.60	814.99

(c) Undisclosed income

There is no income surrendered or disclosed as income during the current or previous year in the tax assessments under the Income Tax Act, 1961, that has not been recorded in the books of account.

(All amounts are in Millions in INR unless otherwise stated)

38 Fair value measurements

Financial instruments by category

		March 31, 2	2024		March 31, 2	2023
Particulars	FVTPL	FVOCI	Amortised cost	FVTPL	FVOCI	Amortised cost
Financial assets						
Investments						
-Equity instruments*	_	193.98	_	_	134.96	_
Loans	_	-	682.91	-	_	663.93
Trade receivables	_	_	5,095.47	_	_	4,435.14
Cash and other bank balances	-	_	6,433.31	_	_	2,554.03
Deposits with financial institutions	_	_	-	_	_	1,850.00
Derivative financial assets	15.08	_	-	_	_	_
Security deposits	_	_	36.35	_	_	32.51
Others	_	_	259.51	_	_	160.56
Total financial assets	15.08	193.98	12,507.55	_	134.96	9,696.17
Financial liabilities						
Borrowings	-	_	1,095.93	-	_	903.68
Trade payables	-	_	2,155.36	-	-	1,660.11
Dealer deposits	_	_	22.21	_	_	23.21
Derivative financial liabilities	-	_	_	15.98	_	-
Employee benefit expenses payable	-	_	311.91	_	_	262.91
Capital creditors	_	_	39.89	_	_	28.02
Others	_	_	46.82	_	_	44.39
Total financial liabilities	-	_	3,672.12	15.98	_	2,922.32

^{*}excluding investments in subsidiaries and joint ventures, carried at cost less impairment losses aggregating to ₹ 1,705.90 million (March 31, 2023 - ₹ 1,705.90 million) which are outside scope of Ind AS 107.

The equity securities are not held for trading; the Company has made an irrevocable election at initial recognition to recognise changes in fair value through OCI rather than profit or loss as these are strategic investments and the Company considers this to be more relevant.

(i) Fair value hierarchy

This section explains the judgements and estimates made in determining the fair values of the financial instruments that are (a) recognised and measured at fair value and (b) measured at amortised cost and for which fair values are disclosed in the financial statements. To provide an indication about the reliability of the inputs used in determining fair value, the Company has classified its financial instruments into the three levels prescribed under the accounting standard. An explanation of each level follows underneath the table.

(All amounts are in Millions in INR unless otherwise stated)

38 Fair value measurements (Continued...)

As at March 31, 2024	Notes	Level 1	Level 2	Level 3	Tota
Financial assets					
Derivatives not designated as hedges					
Foreign exchange forward contracts	17	-	15.08	-	15.08
Financial Investments at FVOCI:					
Quoted equity investments	6	172.88	_	_	172.88
Unquoted equity investments	6	_	_	21.10	21.10
Total financial assets		172.88	15.08	21.10	209.06
Assets and liabilities which are measured at	amortised cost fo	or which fair va	alues are disclo	sed	
As at March 31, 2024	Notes	Level 1	Level 2	Level 3	Total
Financial assets					
Loans					
Loans to subsidiaries	7	_	_	587.97	587.97
Loans to employees	7, 16	_	_	94.94	94.94
Security deposits	8	_	_	36.35	36.35
Total financial assets		_		719.26	719.26
Financial Liabilities					
Borrowings	23	_	_	1,095.93	1,095.93
Total financial liabilities		_	_	1,095.93	1,095.93
Financial assets and liabilities measured at f	air value - recurri	ing fair value n	neasurements		
As at March 31, 2023	Notes	Level 1	Level 2	Level 3	Total
Financial assets					
Financial Investments at FVOCI:					
Quoted equity investments	6	120.56	_	_	120.56
Unquoted equity investments	6	_	_	14.40	14.40
Total financial assets		120.56	_	14.40	134.96
Financial liabilities					
Derivatives not designated as hedges					
Foreign exchange forward contracts	25	_	15.98	_	15.98
Total financial liabilities		_	15.98	_	15.98
Assets and liabilities which are measured at	amortised cost fo	or which fair va	lues are disclo	sed	
As at March 31, 2023	Notes	Level 1	Level 2	Level 3	Tota
Financial assets					
Loans					
Loans to subsidiaries	7	_	_	579.32	579.32
Loans to employees	7, 16	_	_	84.61	84.6
Security deposits	8	-	_	32.51	32.5
Total financial assets		_	_	696.44	696.44
			-	696.44	696.44
Total financial assets Financial Liabilities Borrowings	23			903.68	903.68

(All amounts are in Millions in INR unless otherwise stated)

38 Fair value measurements (Continued...)

Level 1: Level 1 hierarchy includes financial instruments measured using quoted prices. This consists of listed equity instruments, that have quoted price. The fair value of all equity instruments which are traded in the stock exchanges is valued using the closing price as at the reporting period.

Level 2: The fair value of financial instruments that are not traded in an active market (for example, over-the-counter derivatives) is determined using valuation techniques which maximise the use of observable market data and rely as little as possible on entity-specific estimates. If all significant inputs required to fair value an instrument are observable, the instrument is included in level 2.

Level 3: If one or more of the significant inputs is not based on observable market data, the instrument is included in level 3. Investment in unquoted equity instrument (First Energy TN1 Pvt Ltd and First Energy 5 Pvt Ltd), pursuant to power purchase arrangement, is determined to have cost as an appropriate measure of fair value due to restriction to sell at face value.

There are no transfers between level 1, level 2 and level 3 during the year.

The company's policy is to recognise transfers into and transfers out of fair value hierarchy levels as at the end of the reporting period.

(ii) Valuation technique used to determine fair value

Specific valuation techniques used to value financial instruments include:

- the use of quoted market prices or dealer quotes for similar instruments
- the fair value of forward foreign exchange contracts is determined using forward exchange rates at the balance sheet date
- the fair value of the remaining financial instruments is determined using discounted cash flow analysis.

(iii) Fair value of financial assets and liabilities measured at amortised cost

	March 31, 2	024	March 31, 2023		
Particulars	Carrying amount	Fair value	Carrying amount	Fair value	
Financial assets					
Loans					
Loan to Subsidiaries	587.97	587.97	579.32	579.32	
Loans to employees	94.94	94.94	84.61	84.61	
Security deposits	36.35	36.35	32.51	32.51	
Total financial assets	719.26	719.26	696.44	696.44	
Financial liabilities					
Borrowings	1,095.93	1,095.93	903.68	903.68	
Total financial liabilities	1,095.93	1,095.93	903.68	903.68	

The carrying amounts of trade receivables, trade payables, dealer deposits, cash and bank balances, deposits with financial institutions, loans to subsidiaries, borrowings and other current financial liabilities and financial assets are considered to be the same as their fair values, due to their short-term nature.

Notes to the Standalone Financial Statements as at and for the year ended March 31, 2024 (All amounts are in Millions in INR unless otherwise stated)

38 Fair value measurements (Continued...)

The fair values for loan to subsidiaries, loans to employees were calculated based on cash flows discounted using a current lending rate. They are classified as level 3 fair values in the fair value hierarchy due to the inclusion of unobservable inputs including counterparty credit risk. The security deposits are payable on demand and hence their carrying amount is considered as fair value.

For financial assets and liabilities that are measured at fair value, the carrying amounts are equal to the fair values. For equity instruments measured at FVOCI whose fair value measurement was performed using unobservable inputs (Level 3), the reconciliation from opening balance to closing balance and relationship between such unobservable inputs and fair value has not been disclosed considering that the carrying amount of such instruments is not significant.

39 Financial risk management

The company's activities expose it to market risk, liquidity risk and credit risk.

This note explains the sources of risk which the entity is exposed to and how the entity manages the risk and the impact of hedge accounting in the financial statements

Risk	Exposure arising from	Measurement	Management
Credit risk	Cash and cash equivalents, deposit with financial institutions, trade receivables, loan to subsidiaries (including guarantees), derivative financial instruments, financial assets measured at amortised cost.	Ageing analysis, Credit ratings	Diversification of Bank/ Financial institutions deposits, credit limits and letters of credit.
Liquidity risk	Borrowings and other liabilities	Rolling cash flow forecasts	Availability of committed credit lines and borrowing facilities
Market risk – foreign exchange	Recognised financial assets and liabilities not denominated in Indian rupee (INR)	Cash flow forecasting Sensitivity analysis	Forward foreign exchange contracts
Market risk – security prices	Investments in equity securities	Sensitivity analysis	Portfolio diversification

The company's risk management is carried out by treasury department under policies approved by the board of directors. Company's treasury identifies, evaluates and hedges financial risks in close co-operation with the company's operating units. The board provides written principles for overall risk management, as well as policies covering specific areas, such as foreign exchange risk, interest rate risk, credit risk, use of derivative financial instruments and non-derivative financial instruments, and investment of excess liquidity.

(A) Credit risk

Credit risk arises from cash and cash equivalents, favourable derivative financial instruments and deposits with banks and financial institutions, as well as credit exposures to customers including outstanding receivables.

(All amounts are in Millions in INR unless otherwise stated)

39 Financial risk management (Continued...)

(i) Credit risk management

For banks and financial institutions, only high rated banks/institutions are accepted.

The Company assesses the credit quality of the customer, taking into account its financial position, past experience and other factors. Individual risk limits are set based on internal and external ratings in accordance with the limits set by the Company. The finance function consists of a separate team who assess and maintain an internal credit rating system. The compliance with the credit limits by customers is regularly monitored by the finance function.

(ii) Security

For some trade receivables, the Company may obtain security in form of guarantees, deeds of undertaking or letter of credit, which can be called upon if counter party is in default under the terms of the agreement.

(iii) Impairment of financial assets

The company assigns the following internal credit ratings to each class of financial assets based on the assumptions, inputs and factors specific to the class of the financial asset. The Company provides for expected credit loss based on the following:

			Basis for recognition of expected credit loss provision		
Internal			Cash &	Loans and	
rating	Category	Description of category	Investments	deposits	Trade receivables
C1	High quality assets, negligible credit risk	Assets where the counter- party has strong capacity to meet the obligations and where the risk of default is negligible or nil	12-month expected credit losses	12-month expected credit losses	Life-time expected credit losses (simplified approach)
C2	Doubtful assets, credit impaired	Assets are written off when there is no reasonable expectation of recovery, such as a debtor declaring bankruptcy or failing to engage in a repayment plan with the company. Where loans or receivables have been written off, the Company continues to engage in enforcement activity to attempt to recover the receivable due. Where recoveries are made, these are recognised in profit or loss.	Asset is written of	f	

For the years ended March 31, 2024 and March 31, 2023

a) Expected credit loss for loans, security deposits and investments

The entity's investments and deposits at amortized cost are considered to have low credit risk since they have a low risk of default and the issuer has a strong capacity to meet its contractual cash flow obligations in the near term.

Notes to the Standalone Financial Statements as at and for the year ended March 31, 2024 (All amounts are in Millions in INR unless otherwise stated)

39 Financial risk management (Continued...)

For loans to related parties and employees, the Company considers the probability of default upon initial recognition of loan and whether there has been a significant increase in credit risk on an ongoing basis throughout each reporting period. To assess whether there is a significant increase in credit risk, the Company compares the risk of a default occurring on the loan as at the reporting date with the risk of default as at the date of initial recognition. It considers available reasonable and supportive forward looking information. The following indicators are considered:

- · internal credit rating
- actual or expected significant adverse changes in business, financial or economic conditions that are expected to cause a significant change to the borrower's ability to meet its obligations
- · actual or expected significant changes in the operating results of the borrower
- · significant increases in credit risk on other financial instruments of the same borrower
- macroeconomic information (such as market interest rates or growth rates)

The resultant internal credit rating for loans, deposits and investments is C1. The entity estimates that the 12-month expected credit loss in this scenario and the estimated gross carrying amount at default to be immaterial and hence there is no expected credit loss recognised for the year ended March 31, 2024 and March 31, 2023.

The Company also has provided guarantee for loans availed by subsidiaries (Refer Note 51), for which the Company assesses credit risk by considering the risk of default occurring on the loan to which the guarantee relates i.e., the risk that the specified debtor will default on the contract.

The entity carries out a review of the liquidity and solvency of the subsidiaries to which the guarantee has been provided as part of its strategic business reviews. The entity also corroborates its assessment with the repayments of receivables and loans by the subsidiaries to the entity. Based on the assessment performed, no expected credit loss provision has been made in respect of financial guarantee provided to subsidiaries for the year ended March 31, 2024 and March 31, 2023, as in the management's assessment the amount was immaterial.

b) Expected credit loss for trade receivables under simplified approach

Customer credit risk is managed by the Company based on the Company's established policy, procedures and control relating to customer credit risk management. Credit quality of a customer is assessed based on an internal credit rating system. Outstanding customer receivables are regularly monitored and assessed for its recoverability.

An impairment analysis is performed at each reporting date, where receivables are grouped into homogenous credit groups and assessed for impairment. The maximum exposure to credit risk at the reporting date is the carrying value of each class of financial assets disclosed in Note 12. The Company evaluates the concentration of risk with respect to trade receivables as low, as its customers have sufficient capacity to meet the obligations and the risk of default is negligible.

The expected loss rates are based on the payment profiles of sales over a period of 24 months before the reporting date and the corresponding historical credit losses experienced within this period. The historical loss rates are adjusted to reflect current and forward-looking information on macroeconomic factors affecting the ability of the customers to settle the receivables if any.

Trade receivables and contract assets are written off where there is no reasonable expectation of recovery. Indicators that there is no reasonable expectation of recovery include, amongst others, the failure of a debtor to engage in a repayment plan with the Company, and a failure to make contractual payments for a period of greater than 720 days past due and the same is considered as credit impaired.

Impairment losses on trade receivables are presented as loss allowances under other expenses. Subsequent recoveries of amounts previously written off are credited against the same line item.

The Company has computed the expected credit loss allowance for trade receivables based on a provision matrix. The provision matrix takes into account historical credit loss experience and adjusted for forward-looking information.

(All amounts are in Millions in INR unless otherwise stated)

39 Financial risk management (Continued...)

	Not due		Overd	lue by/past o	lue by		
Particulars	(including retention money)	Less than 3 months	3 to 6 months	6 months to 1 year	1- 2 years	More than 2 years	Total
As at March 31, 2024				<u> </u>		-	
Gross carrying amount - trade receivables	4,269.99	547.71	273.47	17.48	10.10	42.22	5,160.97
Expected loss rate	0.0%	0.5%	0.8%	24.7%	86.4%	78.4%	1.0%
Expected credit losses (Loss allowance provision)	-	2.94	2.19	4.32	8.73	33.09	51.27
Loss Allowance – Credit Impaired	-	-	-	3.73	1.37	9.13	14.23
Total Loss allowance provision	-	2.94	2.19	8.05	10.10	42.22	65.50
Carrying amount of Trade receivables (net of credit loss allowance)	4,269.99	544.77	271.28	9.43	-	-	5,095.47
As at March 31, 2023							
Gross carrying amount - trade receivables	4,054.83	299.71	23.40	38.61	24.51	59.78	4,500.84
Expected loss rate	0.0%	0.0%	0.8%	3.9%	13.0%	55.2%	0.8%
Expected credit losses (Loss allowance provision)	-	0.12	0.19	1.51	3.18	33.02	38.02
Loss Allowance - Credit Impaired	-	-	-	0.92	-	26.76	27.68
Total Loss allowance provision	-	0.12	0.19	2.43	3.18	59.78	65.70
Carrying amount of Trade receivables (net of credit loss allowance)	4,054.83	299.59	23.21	36.18	21.33	-	4,435.14
(iv) Reconciliation of loss allowa	nce provisio	n - Trade rece	ivables				
Loss allowance on April 01, 202	2						59.72
Changes in loss allowance							5.98
Loss allowance on March 31, 20	23						65.70
Changes in loss allowance							(0.20)
Loss allowance on March 31, 20	24						65.50

(B) Liquidity risk

Prudent liquidity risk management implies maintaining sufficient cash and marketable securities and the availability of funding through an adequate amount of committed credit facilities to meet obligations when due and to close out market positions. Due to the dynamic nature of the underlying businesses, Company treasury maintains flexibility in funding by maintaining availability under committed credit lines. Management monitors rolling forecasts of the Company's liquidity position (comprising the undrawn borrowing facilities below) and cash and cash equivalents on the basis of expected cash flows.

(All amounts are in Millions in INR unless otherwise stated)

39 Financial risk management (Continued...)

(i) Financing arrangements

The company had access to the following undrawn borrowing facilities at the end of the reporting period:

Particulars	March 31, 2024	March 31, 2023
Floating rate Expiring within one year (including other facilities)	3,190.39	2,736.66

The credit facility sanctioned by the banks are subject to renewal every year.

Subject to the continuance of satisfactory credit ratings, the bank loan facilities may be drawn at any time in INR and can be renewed for further period of 1 year.

(ii) Maturities of financial liabilities

The tables below analyse the Company's financial liabilities into relevant maturity groupings based on their contractual maturities for:

- a. all non-derivative financial liabilities, and
- b. net and gross settled derivative financial instruments for which the contractual maturities are essential for an understanding of the timing of the cash flows.

The amounts disclosed in the table are the contractual undiscounted cash flows. Balances due within 12 months equal their carrying balances as the impact of discounting is not significant.

Contractual maturities of financial liabilities:

	Less than	3 months to	6 months to	Between 1	Between 2	
Particulars	3 months	6 months	1 year	and 2 years	and 5 years	Total
March 31, 2024						
Non-derivatives						
Borrowings	695.93	400.00	-	-	-	1,095.93
Lease liabilities	1.46	1.50	3.10	4.54	11.44	22.04
Trade payables	2,155.36	-	-	-	-	2,155.36
Other financial liabilities	420.83	-	-	-	-	420.83
Total non-derivative liabilities	3,273.58	401.50	3.10	4.54	11.44	3,694.16
Financial guarantees	-	-	13.58	2,616.87	305.70	2,936.15
March 31, 2023						
Non-derivatives						
Borrowings	703.68	200.00	-	-	-	903.68
Lease liabilities	2.23	2.28	4.73	5.74	11.55	26.53
Trade payables	1,660.11	-	-	-	-	1,660.11
Other financial liabilities	374.51	-	-	-	-	374.51
Total non-derivative liabilities	2,740.53	202.28	4.73	5.74	11.55	2,964.83
Derivatives						
Foreign exchange forward contract	10.77	5.21	-	-	-	15.98
Total derivative liabilities	10.77	5.21	-	-	-	15.98
Financial guarantees*	-	-	1,054.82	13.44	2,906.26	3,974.52

^{*} Includes > 5 years amounting to ₹ 35.60 million

(All amounts are in Millions in INR unless otherwise stated)

39 Financial risk management (Continued...)

(c) Market risk

(i) Foreign currency risk

The company operates internationally and is exposed to foreign exchange risk arising from foreign currency transactions, primarily with respect to the USD, EUR and AUD. Foreign exchange risk arises from future commercial transactions and recognised assets and liabilities denominated in a currency that is not the company's functional currency (INR). The risk is measured through a forecast of highly probable foreign currency cash flows. The risk is managed by the Company by entering into Forward Contracts.

(Amounts in million in respective currencies)

		Financ	cial assets		Financial	liabilities
Particulars	Trade receivables*	Loans	Cash and Cash equivalents	Net exposure (assets)	Trade payables	Net exposure (liabilities)
March 31, 2024						
USD	1.62	7.17	0.95	9.75	0.79	0.79
EUR	0.90	-	-	0.90	1.23	1.23
AUD	0.65	-	-	0.65	0.42	0.42
BRL	6.08	-	-	6.08	0.02	0.02
RMB	-	-	-	-	9.51	9.51
March 31, 2023						
USD	3.07	7.38	0.37	10.82	0.32	0.32
EUR	5.49	-	-	5.49	0.55	0.55
AUD	0.77	-	-	0.77	0.25	0.25
BRL	8.43	-	-	8.43	0.15	0.15
RMB	-	-	-	-	6.49	6.49

^{*}trade receivables are disclosed after offsetting forward contracts in the corresponding currency as applicable.

Sensitivity

The sensitivity of profit or loss to changes in the exchange rates arises mainly from foreign currency denominated financial instruments.

Notes to the Standalone Financial Statements as at and for the year ended March 31, 2024 (All amounts are in Millions in INR unless otherwise stated)

39 Financial risk management (Continued...)

	Impact on profit after	tax (in INR million)*
Particulars	March 31, 2024	March 31, 2023
USD sensitivity		
INR/USD increases by 5%	27.94	32.28
INR/USD decreases by 5%	(27.94)	(32.28)
EURO sensitivity		
INR/EURO increases by 5%	(1.13)	16.45
INR/EURO decreases by 5%	1.13	(16.45)
AUD sensitivity		
INR/AUD increases by 5%	0.47	1.07
INR/AUD decreases by 5%	(0.47)	(1.07)
BRL sensitivity		
INR/BRL increases by 5%	3.78	5.03
INR/BRL decreases by 5%	(3.78)	(5.03)
RMB sensitivity		
INR/RMB increases by 5%	(4.11)	(2.90)
INR/RMB decreases by 5%	4.11	2.90

^{*}amount in bracket represents losses

(ii) Price risk

The Company's exposure to equity securities price risk arises from investments held by the Company and classified in the balance sheet as fair value through OCI.

To manage its price risk arising from investments in equity securities, the Company diversifies its portfolio. Diversification of the portfolio is done in accordance with the limits set by the Company.

The majority of the Company's equity instruments are publicly traded and are included in the Nifty 50 index.

Sensitivity

The table below summarises the impact of increases/decreases of the index on the Company's equity and total comprehensive income for the period. The analysis is based on the assumption that the equity index had increased by 5% or decreased by 5% with all other variables held constant, and that all the Company's equity instruments moved in line with the index.

	Impact on other components of equity			
Particulars	March 31, 2024	March 31, 2023		
NSE Nifty 50 – increase 5%	7.61	5.30		
NSE Nifty 50 – decrease 5%	(7.61)	(5.30)		

Other components of equity would increase/decrease as a result of gains/losses on equity securities classified as fair value though other comprehensive income.

(All amounts are in Millions in INR unless otherwise stated)

40 Capital management

(a) Risk management

The company's objectives when managing capital are to

- provide returns for shareholders and benefits for other stakeholders, and
- maintain an optimal capital structure to reduce the cost of capital.

Consistent with others in the industry, the company monitors capital on the basis of the following ratio:

Net debt (total borrowings and lease liabilities net of cash and cash equivalents and deposits with banks and financial institutions) divided by Total 'equity' (as shown in the balance sheet).

The above ratio of the Company is as follows:

Particulars	March 31, 2024	March 31, 2023
Net debt (refer note 23)*		_
Total equity	14,693.10	12,220.00
Net debt to equity ratio	-	_

^{*}presented as nil since it is negative.

(i) Loan covenants

The company has complied with all the loan covenants throughout the reporting period.

(b) Dividends

(i) Equity shares		
Final dividend recognised for the year ended March 31, 2023 of ₹ 2.00/-per fully paid share (March 31, 2022 - ₹ 1.15/- per fully paid share)	633.82	364.45
(ii) Dividends not recognised at the end of the reporting period		
For the year ended March 31, 2023 directors had recommended the payment of a final dividend of ₹ 2.00 per fully paid equity share which was subsequently approved by the shareholders in the annual general meeting.	-	633.82
Subsequent to the year ended March 31, 2024, the directors have recommended the payment of a final dividend of ₹ 2.00 per fully paid equity share. This proposed dividend is subject to the approval of shareholders in the ensuing annual general meeting.	633.82	-

(All amounts are in Millions in INR unless otherwise stated)

41 Related party transactions

(a) Name of the related parties and nature of relationship:

(i) Where control exists:

Subsidiaries

		•	interest held company	
		March 31,	March 31,	_
	D) (March 31, 2024	2023	
Name of ontity	Place of business	%	%	- Dringinal activities
Name of entity	Dusiness	70	70	Principal activities Manufacture and trading of
ATS Elgi Limited	India	100	100	automotive equipments
Elgi Gulf FZE	U.A.E.	100	100	Trading of air compressors
Elgi Gulf Mechanical and Engineering Equipment Trading LLC	U.A.E.	100	100	Trading of air compressors
Elgi Compressors Do Brasil Imp.E.Exp LTDA	Brazil	100	100	Trading of air compressors
Elgi Equipments Australia Pty Limited	Australia	100	100	Trading of air compressors
Elgi Compressors Italy S.R.L	Italy	100	100	Manufacture and trading of compressors
Rotair SPA	Italy	100	100	Manufacture and trading of compressors, hydraulic hammers and rampi cars
Elgi Compressors Europe S.R.L	Belgium	100	100	Trading of air compressors
Elgi Compressors Iberia S.L.	Spain	100	100	Marketing of air compressor
Elgi Compressors Nordics	Sweden	100	100	Marketing of air compressor
Elgi Compressors Eastern Europe sp. z.o.o.	Poland	100	100	Marketing of air compressor
Elgi Compressors UK and Ireland Limited	United Kingdom	100	100	Marketing of air compressor
Elgi Compressors Southern Europe S.R.L	Italy	100	100	Marketing of air compressor
Elgi Compressors France SAS	France	100	100	Marketing of air compressor
Elgi Compressors USA Inc.	USA	100	100	Trading of air compressors
Patton's Inc	USA	100	100	Trading of air compressors
Patton's Medical LLC.	USA	100	100	Manufacturing and Trading of compressed air systems and vacuum pumps for medical applications
Michigan Air Solutions	USA	100	100	Trading of air compressors
Industrial Air Compressors Pty Ltd	Australia	100	100	Trading of air compressors
F.R. Pulford & Son Pty Limited	Australia	100	100	Trading of air compressors, nitrogen systems, altitude training systems
Advanced Air Compressors Pty Ltd	Australia	100	100	Trading of air compressors
navancea Ali Compressors Fty Lta	Australia	100	100	Trading of all compressors

(All amounts are in Millions in INR unless otherwise stated)

41 Related party transactions (Continued...)

		•	nterest held ompany	_
	Place of	March 31, 2024	March 31, 2023	_
Name of entity	business	%	%	Principal activities
Adisons Precision Instruments Manufacturing Company Limited	India	100	100	Renting out of property
PT Elgi Equipments Indonesia	Indonesia	100	100	Trading of air compressors
Elgi Compressors (M) SDN. BHD.	Malaysia	100	100	Trading of air compressors
Ergo Design Private Limited	India	100	100	Design services
Elgi Compressors Vietnam LLC*	Vietnam	*	*	Trading of air compressors

Eigi Compressors vietnam LLC	vietnam mading of an compressors				
*The Company was dissolved on	January 05, 2024. There were no transactions (including capital infusion) in the entity.				
(ii) Other related parties with w	whom transactions have taken place during the year				
Joint venture	Elgi Sauer Compressors Limited				
	Industrial Air Solutions LLP				
	Evergreen Compressed Air and Vacuum LLC (jointly controlled entity of Elgi Compressors USA Inc.)				
	Compressed Air Solutions of Texas, LLC (jointly controlled entity of Elgi Compressors USA Inc.)				
	PLA Holding Company LLC. (jointly controlled entity of Elgi Compressors USA Inc.)				
	Patton's Of California LLC. (wholly owned subsidiary of PLA Holding Company LLC.)				
	G3 Industrial Solutions, LLC. (jointly controlled entity of Elgi Compressors USA Inc.				
	Gentex Air Solutions, LLC. (jointly controlled entity of Elgi Compressors USA Inc.)				
	CS Industrial Services, LLC. (jointly controlled entity of Elgi Compressors USA Inc.)				
Post employment benefit plan	Elgi Equipments Gratuity Fund				
(Refer note 26 (a))	Elgi Equipments Superannuation Fund				
Employee stock option plan	Elgi Equipments Limited Employees Stock Option Trust				
Key management personnel	Mr. Jairam Varadaraj, Managing Director, Elgi Equipments Limited				
	Mr. Jayakanthan R, Chief Financial Officer, Elgi Equipments Limited [Retired on March 18, 2024]				
	Mr. Indranil Sen, Chief Financial Officer, Elgi Equipments Limited [w.e.f. March 18, 2024]				
	Mr. Anvar Jay Varadaraj, Executive Director, Elgi Equipments Limited				
	Non-Executive Directors				
	Mr. N. Mohan Nambiar [Retired on April 10, 2024]				
	Mr. B. Vijaykumar				
	Mr. Sudarsan Varadaraj				
	Dr. Ganesh Devaraj				
	Mr. M. Ramprasad				
	Mr. Harjeet Singh Wahan [Retired on November 05, 2023]				
	Ms. Aruna Thangaraj				

(All amounts are in Millions in INR unless otherwise stated)

41 Related party transactions (Continued...)

Other companies/firms in which directors or their relatives are interested

L.G. Balakrishnan & Bros Limited
Elgi Ultra Industries Private Limited
Elgi Ultra Private Limited
Elgi Rubber Company Limited
LGB Forge Limited
Festo India Private Limited
AGT Electronics Limited
Super Transports Private Limited
Elgi Automotive Services Private Limited
Soliton Technologies Private Limited
Dark Horse Portfolio Investment Limited
PPL Enterprises Limited

Details of Joint Ventures

The Company has 26% interest in Joint venture called Elgi Sauer Compressors Limited which was set up as company together with JP Sauer & Sohn Maschinenbau GMBH in India, to sell compressors and their parts along with rendering engineering services.

The Company has 50% share in Industrial Air Solutions LLP which was set up as Limited liability partnership in India with Mr. Rajeev Sharma, for distribution of products of Elgi Equipments Limited.

The Company through its wholly owned subsidiary Elgi Compressors USA Inc, has set up a joint venture called Evergreen Compressed Air and Vacuum LLC, with Mr.Michael Keim for a share of 50% each. The joint venture is having registered office at Seattle, USA and will be the distributor of products of Elgi Equipments Limited.

The Company through its wholly owned subsidiary Elgi Compressors USA Inc, has set up a joint venture called Compressed Air Solutions of Texas, LLC, with Mr.Bryan Becker for a share of 50% each. The joint venture is a distributor of products for compressed air systems mainly in the state of Texas.

The Company through its wholly owned subsidiary Elgi Compressors USA Inc, has set up a joint venture called PLA Holding Company, LLC, with Mr. Jeffery Brandon Todd for a share of 50% each. The joint venture was formed in the state of North Carolina. PLA Holding Company, LLC, wholly owns Pattons of California, LLC, a California company which is a distributor of products for compressed air systems mainly in the state of California.

The Company through its wholly owned subsidiary Elgi Compressors USA Inc, has set up a joint venture called G3 Industrial Solutions, LLC, with Mr.Chad Gooding and Mr.Luke Johnson for a share of one third for each. The joint venture is a distributor of products for compressed air systems mainly in the states of Kansas city and Missouri.

The Company through its wholly owned subsidiary Elgi Compressors USA Inc, has set up a joint venture called Gentex Air Solutions, LLC, with Mr. James Gery Naico and Mr.Diego Hernandez for a share of one third for each. The joint venture is a distributor of products for compressed air systems mainly in the states of North Carolina.

The Company through its wholly owned subsidiary Elgi Compressors USA Inc, has set up a joint venture called CS Industrial Services, LLC, with Mr. Kevin Melisz and Mr.Jeff Kurczewski for a share of one third for each. The joint venture is a distributor of products for compressed air systems mainly in the states of Western Newyork.

(All amounts are in Millions in INR unless otherwise stated)

41 Related party transactions (Continued...)

Details of Joint Operations

The company has 98% interest in a joint arrangement called L.G. Balakrishnan & Bros (Firm) which was set up as partnership firm in India together with Elgi Ultra Industries Private Limited to earn rental income.

The company has 80% interest in a Joint arrangement called Elgi Services which was set up as partnership firm in India together with Elgi Ultra Industries Private Limited.

(b) Particulars of transactions with related parties

The following transactions occurred with related parties:

	Subsidiaries		Joint Venture & Others		Key Management Personnel	
Description	2023-24	2022-23	2023-24	2022-23	2023-24	2022-23
Purchase of goods	19.23	6.13	15.71	22.55	-	-
Purchase of property, plant & equipment	7.96	-	-	-	-	-
Sale of goods	3,406.58	3,899.79	328.60	323.57	-	-
Receiving services	9.58	8.59	14.80	16.42	-	-
Providing services (sale of services)	137.02	308.35	9.56	13.78	-	-
Interest						
- Received from related parties	40.11	26.25	0.69	-	-	-
Reimbursement of expenses						
- To related parties	143.11	140.16	3.23	1.99	-	-
- By related parties	36.55	18.68	1.00	1.10	-	-
Sale of property, plant & equipment	-	-	-	0.05	-	-
Financial guarantee commission received	13.50	10.31	-	-	-	-
Dividend/share of profit from partnership firm						
- Received from related parties**	94.50	141.15	33.08	31.28	-	-
- Paid to related parties	-	-	143.41	79.82	60.98	35.06
Exercise of shares under ESOP scheme	-	-	-	-	-	5.00
Key management personnel compensation*						
Short-term employee benefits	-	-	-	-	49.60	43.09
Other long-term benefits	-	-	-	-	2.62	2.31

^{*}The above Key management personnel compensation does not include gratuity since the same is computed actuarially for all the employees and amount attributable to key management personnel cannot be ascertained separately and does not include unvested share based payments.

The remuneration paid to the Managing Director amounting to ₹ 23.43 million and to the Executive Director amounting to ₹ 8.82 million is in accordance with the provisions of Section 197 read with schedule V to the Companies Act, 2013.

^{**} Subsequent to March 31, 2024, the Board of Directors of the Company's Subsidiary, ATS Elgi Limited have recommended a dividend of ₹ 1,110/- per fully paid equity share (March 31, 2023 - ₹ 1,050/- per share). This proposed dividend is subject to the approval of shareholders in the ensuing annual general meeting.

(All amounts are in Millions in INR unless otherwise stated)

41 Related party transactions (Continued...)

(c) Outstanding balances

The following balances are outstanding at the end of the reporting period in relation to transactions with related parties:

	Subsidiaries		Joint Venture & Others	
Description	March 31, 2024	March 31, 2023	March 31, 2024	March 31, 2023
Payable at the end of the year	63.18	47.48	3.53	3.64
Total payables to related parties	63.18	47.48	3.53	3.64
Trade receivable at the end of the year	2,777.43	2,321.17	43.23	54.85
Other receivables at the end of the year	57.25	34.40	1.68	1.98
Loans receivable at the end of the year	587.97	579.32	-	-
Interest accrued on the loans at the end of	9.89	26.79	-	-
the year				
Total receivables from related parties	3,432.54	2,961.68	44.91	56.83

No loss allowance has been recognised during the year ended March 31, 2024 and March 31, 2023 in respect of receivables due from related parties.

(c) Terms and conditions

Transactions relating to dividends, subscriptions for new equity shares were on the same terms and conditions that applied to other shareholders. All other transactions were made on normal commercial terms & conditions and market rates.

All outstanding balances are unsecured and payable in cash.

41A Details of material transactions with related parties

(i) Transactions during the year						
Deutienland	Subsidi	aries	Joint ventures & Others			
Particulars	2023-24	2022-23	2023-24	2022-23		
Purchase of goods						
Elgi Rubber Company Limited	-	-	0.27	5.68		
Rotair SPA	18.74	6.13	-	-		
LGB Forge Limited	-	-	13.29	14.48		
Purchase of property, plant and equipment						
ATS Elgi Limited	7.96	-	-	-		
Sale of goods						
Elgi Gulf FZE	517.72	365.35	-	-		
Elgi Compressors Do Brasil Imp.E.Exp LTDA	206.20	199.84	-	-		
Elgi Equipments Australia Pty Limited	320.26	323.62	-	-		
Rotair SPA	188.15	221.40	-	-		
Elgi Compressors USA Inc.	1,012.06	1,358.60	-	-		
PT Elgi Equipments Indonesia	80.31	69.88	-	-		
Elgi Compressors Europe SRL	1,024.85	1,335.31	-	-		

Notes to the Standalone Financial Statements as at and for the year ended March 31, 2024 (All amounts are in Millions in INR unless otherwise stated)

41A Details of material transactions with related parties (Continued...)

(i) Transactions during the year (Continued..)

Particulars	Subsidi	aries	Joint ventures & Others		
	2023-24	2022-23	2023-24	2022-23	
ATS Elgi Limited	24.42	25.54	-	-	
Elgi Compressors (M) SDN. BHD.	28.14	-	-	-	
Patton's Medical LLC	4.47	-	-	-	
Industrial Air Solutions LLP	-	-	320.14	315.45	
LGB Forge Limited	-	-	6.13	2.56	
Elgi Sauer Compressors Limited	-	-	2.19	5.21	
Receiving services					
Ergo Design Private Limited	8.74	8.03	-	-	
Elgi Ultra Private Limited	-	-	3.48	4.56	
AGT Electronics Limited	-	-	10.46	10.78	
Providing services (sale of services)					
ATS Elgi Limited	30.08	30.15	-	-	
Elgi Gulf FZE	11.26	20.40	-	-	
Elgi Equipments Australia Pty Limited	16.57	37.86	-	-	
Rotair SPA	2.80	15.21	-	-	
Elgi Compressors USA Inc.	48.22	131.38	-	-	
PT Elgi Equipments Indonesia	3.35	3.68	-	-	
Elgi Compressors Europe SRL	14.03	62.47	-	-	
Elgi Compressors Do Brasil Imp.E.Exp. LTDA	5.43	-	-	-	
Elgi Compressors (M) SDN. BHD.	4.98	-	-	-	
Elgi Sauer Compressors Limited	-	-	3.91	5.89	
Elgi Ultra Private Limited	-	-	2.45	4.20	
Interest - Received from related party					
Elgi Compressors USA Inc.	40.11	26.25	-	-	
Industrial Air Solutions LLP	-	-	0.69	-	
Financial guarantee commission received					
Elgi Compressors USA Inc.	2.55	-	-	-	
Elgi Compressors Europe SRL	10.70	10.31	-	-	
Dividends - Paid to related party					
Dark Horse Portfolio Investment Limited	-	-	106.77	61.39	
Elgi Ultra Industries Private Limited	-	-	20.62	11.86	
Dividends - Received from related party					
ATS Elgi Limited	94.50	66.15	-	-	
Adison Precisions Instrument Mfg. Co. Ltd.	-	75.00	-	_	
Elgi Sauer Compressors Limited	-	-	24.00	19.21	
Industrial Air Solutions LLP	-	-	9.00	12.00	

Notes to the Standalone Financial Statements as at and for the year ended March 31, 2024 (All amounts are in Millions in INR unless otherwise stated)

41A Details of material transactions with related parties (Continued...)

(ii) Outstanding balances						
	Subsidiaries		Joint Ventures & Others			
Particulars	2023-24	2022-23	2023-24	2022-23		
Payables at the end of the year						
Elgi Compressors USA Inc.	7.62	9.30	-	-		
ATS Elgi Limited	9.41	-	-	-		
Rotair Spa	3.54	-	-	-		
PT Elgi Equipments Indonesia	2.65	-	-	-		
Elgi Gulf FZE	1.18	3.99	-	-		
Elgi Equipments Australia Pty Limited	23.67	16.21	-	-		
Elgi Compressors Europe S.R.L	13.61	5.46	-	-		
AGT Electronics Ltd	-	-	3.08	-		
Trade receivables at the end of the year						
Elgi Compressors USA Inc.	860.88	653.39	-	-		
Elgi Gulf FZE	233.58	174.66	-	-		
Industrial Air Solutions LLP	-	-	41.06	45.96		
Elgi Sauer Compressors Limited	-	-	0.99	7.95		
Elgi Compressors (M) SDN. BHD	32.93	-	-	-		
PT Elgi Equipments Indonesia	33.32	-	-	-		
Rotair SPA	111.59	151.17	-	-		
Elgi Equipments Australia Pty Limited	196.33	151.09	-	-		
Elgi Compressors Do Brasil Imp.E.Exp LTDA	100.57	136.15	-	-		
Elgi Compressors Europe S.R.L	1,200.81	1,026.36	-	-		
ATS Elgi Limited	4.07	7.64	-	-		
Other receivables at the end of the year						
Elgi Compressors Europe S.R.L	20.98	12.70	-	-		
Elgi Compressors USA Inc.	17.99	-	-	-		
Elgi Equipments Australia Pty Limited	6.98	-	-	-		
ATS Elgi Limited	7.07	15.13	-	-		
Loan receivables at the end of the year						
Elgi Compressors USA Inc.	587.97	579.32	-	-		
Interest accrued on the loans at the end of the year						
Elgi Compressors USA Inc.	9.89	26.92	-	-		

(All amounts are in Millions in INR unless otherwise stated)

42 Share based payments

Employee Stock Option Plan

The establishment of Elgi Equipments Limited Employee Stock Options Plan, 2019 (Elgi ESOP 2019) was approved by the Board of Directors at its meeting held on December 16, 2019 and the shareholders by way of postal ballot on January 31, 2020. The plan shall be administered through a Trust via acquisition of the equity shares from the secondary market.

The Elgi ESOP 2019 plan is designed to provide benefits to the eligible employees of the company and its subsidiaries. Under the plan, the participants are granted options which vest upon completion of three years of service from the grant date. Participation in the plan is at the board's discretion and no individual has a contractual right to participate in the plan or to receive any guaranteed benefits.

Once vested, the options remain exercisable for a period of three months.

Options are granted under the plan for no consideration and carry no dividend or voting rights. When exercisable, each option is convertible into one equity share.

Set out below is the summary of options granted under the plan:

	March 31, 2024		March 31, 2023	
	Average exercise		Average exercise	
	price per share	Number of	price per share	Number of
Particulars	option (₹)	Options	option (₹)	Options
Opening balance	273.87	522,000	175.83	781,900
Granted during the year*	430.00	175,900	450.00	152,600
Exercised during the year	202.06	(139,400)	100.03	(125,000)
Forfeited during the year	352.67	(61,700)	176.32	(287,500)
Closing balance	339.51	496,800	273.87	522,000
Vested and exercisable	-	-	100.03	70,600

^{*}The Company issued grants of 175,900 shares of ₹ 1/- each at exercise price of ₹ 430.00 per share on August 28, 2023 and 152,600 shares of ₹ 1/- each at exercise price of ₹ 450.00 per share on September 26, 2022 for the year ended March 31, 2024 and March 31, 2023, respectively.

Share options outstanding at the end of the year March 31, 2024 and March 31, 2023:

		March 31, 2024		March 31	, 2023
Grant date	Expiry date	Exercise price (₹)	Share Options	Exercise price (₹)	Share Options
March 6, 2020	June 5, 2023	_	-	100.03	70,600
August 3, 2021	November 1, 2024	225.00	229,600	225.00	298,800
September 26, 2022	December 25, 2025	450.00	105,800	450.00	152,600
August 28, 2023	June 30, 2026	430.00	161,400	-	_

- a. Grant 1 (70,600 Shares): The remaining contractual life of options outstanding at the end of the year ended March 31, 2024 and March 31, 2023 is Nil and 0.18 years, respectively.
- b. Grant 2 (298,800 Shares): The remaining contractual life of options outstanding at the end of the year ended March 31, 2024 and March 31, 2023 is 0.59 years and 1.59 years, respectively.
- c. Grant 3 (152,600 Shares): The remaining contractual life of options outstanding at the end of the year ended March 31, 2024 and March 31, 2023 is 1.74 years and 2.74 years, respectively.
- d. Grant 4 (175,900 Shares): The remaining contractual life of options outstanding at the end of the year ended March 31, 2024 is 2.25 years.

(All amounts are in Millions in INR unless otherwise stated)

42 Share based payments (Continued...)

(i) Fair value of options granted

a) Grant 1 (307,600 Shares) dated March 06, 2020:

The fair value at grant date of options granted during the year ended March 31, 2020 is ₹ 27.71 per option after allotment of bonus shares. The fair value of these options before bonus issue were ₹ 55.42. The fair value at grant date is independently determined using the Black-Scholes Model which takes into account the exercise price, the term of the option, the share price at the grant date and expected volatility of the underlying share, the expected dividend yield and the risk-free rate for the term of the option.

The model inputs for the options granted during the year ended March 31, 2020 included:

- a. Options are granted for no consideration and vest upon completion of service for a period of three years. Vested options are exercisable for a period of three months after vesting.
- b. Exercise price: ₹200.05
- c. Grant date: March 06, 2020
- d. Expiry date: June 05, 2023
- e. Share price at grant date: ₹201.65
- f. Expected price volatility of the company's shares: 30.45%
- g. Expected dividend yield: 0.82% (determined based on latest dividend declared at ₹1.65 per share as on valuation date)
- h. Risk-free interest rate: 5.48%

The expected volatility is calculated using market data for stock prices of ELGi. (Source: Bloomberg)

b) Grant 2 (474,300 Shares) dated August 03, 2021:

The fair value at grant date of options granted during the year ended March 31, 2022 is ₹ 65.29 per option. The fair value at grant date is independently determined using the Black-Scholes Model which takes into account the exercise price, the term of the option, the share price at the grant date and expected volatility of the underlying share, the expected dividend yield and the risk-free rate for the term of the option.

The model inputs for the options granted during the year ended March 31, 2022 included:

- a. Options are granted for no consideration and vest upon completion of service for a period of three years. Vested options are exercisable for a period of three months after vesting.
- b. Exercise price: ₹225
- c. Grant date: August 03, 2021
- d. Expiry date: November 01, 2024
- e. Share price at grant date: ₹212.50
- f. Expected price volatility of the company's shares: 40.41%
- g. Expected dividend yield: 0.38% (determined based on latest dividend declared at ₹0.80 per share as on valuation date)
- h. Risk-free interest rate: 4.98%

The expected volatility is computed using standard deviation of returns of the share prices, for the term equal to residual maturity of the option life.

(All amounts are in Millions in INR unless otherwise stated)

42 Share based payments (Continued...)

c) Grant 3 (152,600 Shares) dated September 26, 2022:

The fair value at grant date of options granted during the year ended March 31, 2023 is ₹189.46 per option. The fair value at grant date is independently determined using the Black-Scholes Model which takes into account the exercise price, the term of the option, the share price at the grant date and expected volatility of the underlying share, the expected dividend yield and the risk-free rate for the term of the option.

The model inputs for the options granted during the year ended March 31, 2023 included:

- a. Options are granted for no consideration and vest upon completion of service for a period of three years. Vested options are exercisable for a period of three months after vesting.
- b. Exercise price: ₹450
- c. Grant date: September 26, 2022
- d. Expiry date: December 25, 2025
- e. Share price at grant date: ₹421.45
- f. Expected price volatility of the company's shares: 60.50%
- g. Expected dividend yield: 0.27% (determined based on latest dividend declared at ₹1.15 per share as on valuation date)
- h. Risk-free interest rate: 7.34%

The expected volatility is computed using standard deviation of returns of the share prices, for the term equal to residual maturity of the option life.

d) Grant 4 (175,900 Shares) dated August 28, 2023:

The fair value at grant date of options granted during the year ended March 31, 2024 is ₹ 186.45 per option. The fair value at grant date is independently determined using the Black-Scholes Model which takes into account the exercise price, the term of the option, the share price at the grant date and expected volatility of the underlying share, the expected dividend yield and the risk-free rate for the term of the option.

The model inputs for the options granted during the year ended March 31, 2024 included:

- a. Options are granted for no consideration and vest upon completion of service for a period of three years. Vested options are exercisable for a period of three months after vesting.
- b. Exercise price: ₹ 430.00
- c. Grant date: August 28, 2023
- d. Expiry date: June 30, 2026
- e. Share price at grant date: ₹ 463.95
- f. Expected price volatility of the company's shares: 49.20%
- g. Expected dividend yield: 0.43% (determined based on latest dividend declared at ₹2.00 per share as on valuation date)
- h. Risk-free interest rate: 7.17%

The expected volatility is computed using standard deviation of returns of the share prices, for the term equal to residual maturity of the option life.

(All amounts are in Millions in INR unless otherwise stated)

42 Share based payments (Continued...)

(ii) Expense arising from the share based transactions

Total expense arising from the employee stock options plan recognised in profit or loss as a part of employee benefit expenses for March 31, 2024 and March 31, 2023 is:

Particulars	March 31, 2024	March 31, 2023
Employee stock option expense	22.19	12.36
Less: Amount recovered from subsidiaries	(9.95)	(2.21)
Net expense carried to statement of profit and loss (refer note 33)	12.24	10.15

(All amounts are in Millions in INR unless otherwise stated)

43 Contingent liabilities and contingent assets

Contingent liabilities

(a) Claims against the Company not acknowledged as debts

- (i) The company has disputed demands for excise duty, service tax and sales tax and other matters amounting to ₹ 11.09 million and ₹ 17.87 million as on March 31, 2024 and March 31, 2023 respectively. The company has deposited ₹ 2.19 million and ₹ 2.83 million against the above mentioned disputes as on March 31, 2024 and March 31, 2023, respectively.
 - The Company has filed appeals with appropriate authorities of Central Excise and Sales Tax Department against their claims.
- (ii) The Company had deposited a sum of ₹ 18.80 million with Railways department of the Government of India in respect of a Road Under Bridge (RUB) project undertaken by the Railways near the Company's factory at Kodangipalayam village. As Railways had planned for a Limited Use Subway and as the RUB project undertaken would benefit the public at large, the deposit was made as directed by the Madras High Court as an interim measure, pending finality as to whether the Company has to bear the full cost or only the differential cost. The Company received an unfavourable order on June 03, 2020 from the single judge of the Madras High Court holding that neither party is required to make any payment to the other. The Company filed an appeal against this order before the Division bench and was able to get the stay of the order of the single judge. The Company is reasonably confident of defending the case successfully to a large extent, however, in order to be realistic and out of abundant caution, the Company has decided to make a provision of ₹ 7.71 Million for the year ended March 31, 2023 based on a possibility that the Company may be requested by the court to bear the incremental cost of the RUB. This provision should not be construed as an admission of liability under any circumstances and has been made purely as an accounting prudence.
- (iii) The Company has evaluated the impact of the Supreme Court Judgment in case of "Vivekananda Vidyamandir And Others Vs The Regional Provident Fund Commissioner (II) West Bengal" and the related circular (Circular No. C-I/1(33)2019/Vivekananda Vidya Mandir/284) dated March 20, 2019 issued by the Employees' Provident Fund Organisation in relation to non-exclusion of certain allowances from the definition of "basic wages" of the relevant employees for the purposes of determining contribution to provident fund under the Employees' Provident Funds & Miscellaneous Provisions Act, 1952. In the assessment of the management, the aforesaid matter is not likely to have a significant impact and accordingly, no provision has been made in these Financial Statements.
- (iv) The Company received summons' during the year relating to the same matter as reported in the previous year, from a statutory authority, i.e, under the Foreign Exchange Management Act, 1999 ('FEMA'), seeking information primarily relating to imports, exports including sales to subsidiaries and subsidiaries to their customers and overseas direct investments, including transactions of earlier years. The Company has submitted all the relevant information sought for by the authority from time to time to address the gueries raised in the summons' and hearings. The Company's application for noobjection certificates during the year for making overseas investments/providing guarantees in favour of its subsidiaries was not cleared by the statutory authorities and no reasons were cited. In the management's assessment, this is not likely to have a significant impact on the financial statements as of and for the year ended March 31, 2024.

43A Whistle blower

The Company has received whistle-blower complaints during the year and for certain matters which were open as at March 31, 2024, based on preliminary findings these are not considered to have any significant impact on the financial statements of the Company. For the matters closed, the entity has assessed that there is no impact on the financial statements for the year ended March 31, 2024.

(All amounts are in Millions in INR unless otherwise stated)

43B Audit trail compliance

The Company uses two software for maintenance of its books of accounts. Consequent to proviso Rule 3(1) of the Companies (Accounts) Rules, 2014, for the financial year commencing on or after the 1st day of April 2023, the Company is required to ensure that the accounting software and payroll software have a feature of recording audit trail of each and every transaction, creating an edit log of each change made in the books of account along with the date when such changes were made and also ensure that the audit trail cannot be disabled.

The Company had undertaken steps to ensure compliance with the above requirement from the beginning of the year and also considered the evolving guidance in this regard.

- 1. In payroll software, audit trail for changes by end user is completely enabled from February 2024. However, due to limitation in the software, the audit log does not capture some specific changes and pre-modified values.
- 2. In respect of the accounting software, the feature of recording audit trail (edit log) facility was enabled from November 06, 2023 meeting all the statutory requirements.

Further, the log of audit trail has not been tampered with throughout the period wherever they were enabled.

44 Commitments

(a) Capital commitments

Capital expenditure contracted for at the end of the reporting period but not recognised as liabilities is as follows:

Particulars	March 31, 2024	March 31, 2023
Estimated amount of contracts remaining to be executed on capital	322.29	210.22
account	322.23	210.22

45 Details of dues to Micro enterprises and Small enterprises under the Micro, Small and Medium Enterprise Development Act 2006.

Principal amount due to suppliers registered under the MSMED Act and remaining unpaid at the year end*	453.64	269.77
Interest due to suppliers registered under the MSMED Act and remaining unpaid at the year end.	6.03	5.96
Principal amounts paid to suppliers registered under the MSMED Act, beyond the appointed day during the year.	11.35	6.25
Interest paid (other than Section 16 of MSMED Act) to suppliers registered under the MSMED Act, beyond the appointed day during the year.	Nil	Nil
Interest paid under Section 16 of MSMED Act to suppliers registered under the MSMED Act, beyond the appointed day during the year.	Nil	Nil
Interest due and payable towards suppliers registered under MSMED Act, for the payments already made.	0.07	0.02
Further interest remaining due and payable for earlier years.	5.96	5.94

^{*}the amount includes payables contractually not due - ₹ 453.59 million (March 31, 2023: ₹ 269.03 million). Refer Note 24 for the ageing of trade payables.

The information has been given in respect of vendors to the extent they could be identified as "Micro and Small enterprises" on the basis of information available with the Company.

(All amounts are in Millions in INR unless otherwise stated)

46 Earnings per equity share

Particulars	March 31, 2024	March 31, 2023
(a) Basic earnings per share		
Basic earnings per share attributable to the equity holders of the Company	10.19	8.61
(b) Diluted earnings per share		
Diluted earnings per share attributable to the equity holders of the Company	10.19	8.61
(c) Reconciliations of earnings used in calculating earnings per share		
Basic earnings per share		
Profit attributable to equity holders of the company used in calculating basic earnings per share	3,221.97	2,724.78
Diluted earnings per share		
Profit attributable to equity holders of the company		
- used in calculating basic earnings per share	3,221.97	2,724.78
-used in calculating diluted earnings per share	3,221.97	2,724.78
(d) Weighted average number of equity shares used as the denominator in calculating basic earnings per share	316.18	316.43
Adjustments for calculation of diluted earnings per share:	0.12	0.11
Weighted average number of equity shares used as the denominator in calculating diluted earnings per share	316.30	316.54

(All amounts are in Millions in INR unless otherwise stated)

47 Assets pledged as security

Particulars	March 31, 2024	March 31, 2023
Current		
(a) Charge on entire Stocks and Receivables, both present and future	6,959.81	6,108.63
(b) Charge on specific land, building and machinery	1,358.73	1,371.42
(c) Cash Margin	308.00	8.00
	8,626.54	7,488.05

(i) Borrowing secured against current assets

The Company has working capital limits from banks received on the basis of security of current assets.

The quarterly returns or statement of current assets filed by the Company with banks and financial institutions are in agreement with the books of accounts.

(ii) Utilisation of borrowed funds and share premium

The Company has not advanced or loaned or invested funds to any other person(s) or entity(is), including foreign entities (Intermediaries) with the understanding that the Intermediary shall:

- a) directly or indirectly lend or invest in other persons or entities identified in any manner whatsoever by or on behalf of the Company (Ultimate Beneficiaries) or
- b) provide any guarantee, security or the like to or on behalf of the ultimate beneficiaries.

The Company has not received any fund from any person(s) or entity(is), including foreign entities (Funding Party) with the understanding (whether recorded in writing or otherwise) that the group shall:

- a) directly or indirectly lend or invest in other persons or entities identified in any manner whatsoever by or on behalf of the Funding Party (Ultimate Beneficiaries) or
- b) provide any guarantee, security or the like on behalf of the ultimate beneficiaries

(iii) Registration of charges or satisfaction with Registrar of Companies

There are no charges or satisfaction which are yet to be registered with the Registrar of Companies beyond the statutory period.

48 Details of Research and Development (R&D) expenses

	395.96	324.82
(v) Other expenses	38.79	31.83
(iv) Maintenance	0.01	0.01
(iii) R&D Materials	74.76	44.00
(ii) Salaries & Wages	258.79	225.63
(i) Capital	23.61	23.35

(All amounts are in Millions in INR unless otherwise stated)

49 Joint Operations and ESOP Trust

The Company has two joint operations as detailed in Note 41.

The Company has determined its interest in the assets and liabilities relating to the joint operation on the basis of its rights and obligations in a specified proportion in accordance with the contractual arrangement.

(i) The following share of assets and liabilities arising from the financial statements of joint operation has been recognised under Ind AS

	L.G. Balakrishnan & Bros.		Elgi Sei	vices
Particulars	March 31, 2024	March 31, 2023	March 31, 2024	March 31, 2023
Non-current assets				
Property, plant and equipment	112.45	112.45	0.43	0.43
Total non-current assets	112.45	112.45	0.43	0.43
Current assets				
(i) Cash and cash equivalents	2.90	2.65	-	-
(ii) Other financial assets	0.05	0.05	0.01	0.01
Current Tax Assets (Net)	-	0.38	-	-
Other current assets	0.18	0.11	-	-
Total current assets	3.13	3.19	0.01	0.01
Total Assets	115.58	115.64	0.44	0.44
Current liabilities				
Financial liabilities				
(i) Trade payables	0.06	0.05	-	-
Current Tax Liabilities (Net)	0.02	-	-	-
Total current liabilities	0.08	0.05	-	-
Partners current account	(8.50)	(8.41)	0.04	0.04
Net Assets	124.00	124.00	0.40	0.40

(ii) Consequent to the above, the following inter company assets and liabilities have been derecognised.

	L.G. Balakrishnan & Bros.		Elgi Ser	vices
Particulars	March 31, 2024	March 31, 2023	March 31, 2024	March 31, 2023
Investment	124.00	124.00	0.40	0.40
Inter-Company assets & liabilities	-	-	0.04	0.04
	124.00	124.00	0.44	0.44

(All amounts are in Millions in INR unless otherwise stated)

49 Joint Operations and ESOP Trust (Continued...)

(iii) The following share of income and expenditure has been recognised under Ind AS (net of Inter company income/expenses):

	L.G. Balakrishnan & Bros.		Elgi Services	
Particulars	March 31, 2024	March 31, 2023	March 31, 2024	March 31, 2023
Revenue & other income	0.64	0.48	-	-
Expenses:				
Other expenses	0.32	0.43	-	-
Current tax expense	0.11	0.22	-	-
Profit/(loss) after tax	0.21	(0.17)	-	-

(iv) The ESOP trust established for administering share based payment plan for employees, is considered as an extension of the Company and therefore included in the standalone financial statements. The ESOP trust has investments in Elgi Shares amounting to ₹ 300.50 million, which has been deducted from equity (being treasury shares) in the Standalone Financial Statements and cash and cash equivalents amounting to ₹ 0.60 million, other current assets amounting to ₹ 1.81 million and trade payables amounting to ₹ 301.33 million, which have been disclosed under the same heads in the Standalone Financial Statements.

The net income of the trust for the year ended March 31, 2024 is ₹ 0.95 million.

50 Other Accounting Policies

(a) Property, Plant and Equipment

Historical cost includes expenditure that is directly attributable to the acquisition of the items.

Subsequent costs are included in the asset's carrying amount or recognised as a separate asset, as appropriate, only when it is probable that future economic benefits associated with the item will flow to the Company and the cost of the item can be measured reliably. The carrying amount of any component accounted for as a separate asset is derecognised when replaced. All other repairs and maintenance are charged to profit or loss during the reporting period in which they are incurred.

An asset's carrying amount is written down immediately to its recoverable amount if the asset's carrying amount is greater than its estimated recoverable amount. Gains and losses on disposals are determined by comparing proceeds with carrying amount. These are included in profit or loss within other income/(expense).

Refer Note 3 for entity specific accounting policies on Property, plant and equipment.

(b) Leases

As a lessee

Leases are recognised as a right of use asset and a corresponding liability at the date at which the leased asset is available for the use by the Company.

Assets and liabilities arising from a lease are initially measured on a present value basis. Lease liabilities include the net present value of the following lease payments:

- fixed payments (including in-substance fixed payments), less any lease incentives receivable
- variable lease payment that are based on an index or a rate, initially measured using the index or rate as at the commencement date
- amounts expected to be payable by the Company under residual value guarantees
- the exercise price of a purchase option if the Company is reasonably certain to exercise that option, and
- payments of penalties for terminating the lease, if the lease term reflects the Company exercising that option.

Lease payments to be made under reasonably certain extension options are also included in the measurement of the liability. The lease payments are discounted using the interest rate implicit in the lease. If that rate cannot be readily determined, which is generally the case for leases in the Company, the lessee's incremental borrowing rate is used, being the rate that the individual lessee would have to pay to borrow the funds necessary to obtain an asset of similar value to the right-of-use asset in a similar economic environment with similar terms, security and conditions.

(All amounts are in Millions in INR unless otherwise stated)

50 Other Accounting Policies (Continued...)

To determine the incremental borrowing rate the Company:

- where possible, uses recent third-party financing received by the individual lessee as a starting point, adjusted to reflect changes in financing conditions since third party financing was received
- uses a build-up approach that starts with a risk-free interest rate adjusted for credit risk for leases held by Elgi equipments limited, which does not have recent third party financing, and
- makes adjustments specific to the lease, such as term, country, currency and security.

Right-of-use assets are measured at cost comprising the following:

- the amount of the initial measurement of lease liability
- any lease payments made at or before the commencement date less any lease incentives received
- · any initial direct costs and
- restoration costs

Right-of-use assets are generally depreciated over the shorter of the asset's useful life and the lease term on a straight-line basis. If the Company is reasonably certain to exercise a purchase option, the right-of-use asset is depreciated over the underlying asset's useful life.

Payments associated with short-term leases are recognised on a straight-line basis as an expense in profit or loss. Short-term leases are leases with a lease term of 12 months or less.

As a lessor

Lease income from operating leases where the Company is a lessor is recognised in income on a straight-line basis over the lease term unless the receipts are structured to increase in line with expected general inflation to compensate for the expected inflationary cost increases. The respective leased assets are included in the balance sheet based on their nature.

(c) Investment properties

Property that is held for long-term rental yields or for capital appreciation or both and that is not occupied by the Company, is classified as investment property. Investment property is measured initially at its cost, including related transaction costs. Subsequent expenditure is capitalised to the asset's carrying amount only when it is probable that future economic benefits associated with the expenditure will flow to the Company and the cost of the item can be measured reliably. All other repairs and maintenance costs are expensed when incurred. When part of an investment property is replaced, the carrying amount of the replaced part is derecognised.

Refer Note 4 for entity specific accounting policies on investment properties.

(d) Intangible assets

(i) Goodwill

Goodwill on acquisition of business is included in intangible assets. Goodwill is not amortised but tested for impairment annually, or more frequently if events or changes in the circumstances indicate that it might be impaired and is carried at cost less accumulated impairment losses. Gains and losses on the disposal of a business include the carrying amount of goodwill relating to the business sold.

Goodwill is allocated to cash generating units for the purpose of impairment testing. The allocation is made to cash generating unit which is expected to benefit from business combination in which the goodwill arose.

(ii) Other intangible assets

Development costs that are directly attributable to the design and testing of identifiable and unique products controlled by the Company are recognised as intangible assets when the following criteria are met:

- a) It is technically feasible to complete the asset so that it will be available for use
- b) management intends to complete the asset and use or sell it
- c) there is an ability to use or sell the product

(All amounts are in Millions in INR unless otherwise stated)

50 Other Accounting Policies (Continued...)

- d) it can be demonstrated how the asset will generate probable future economic benefits
- e) adequate technical, financial and other resources to complete the development and to use or sell the asset are available and
- f) the expenditure attributable to the asset during its development can be reliably measured.

Directly attributable costs that are capitalised as part of the products include employee costs and an appropriate portion of relevant overheads. Capitalised development costs are recorded as intangible assets and amortised from the point at which the asset is available for use. Research and development expenditure that do not meet the criteria for recognition as intangible assets are recognised as an expense as incurred. Development costs previously recognised as an expense are not recognised as an asset in the subsequent period.

Refer Note 5 for entity specific accounting policies on intangible assets.

(e) Investments and other financial assets

(i) Classification

The Company classifies its financial assets in the following measurement categories:

- a) those to be measured subsequently at fair value (either through other comprehensive income, or through profit or loss), and
- b) those measured at amortised cost.

The classification depends on the Company's business model for managing the financial assets and the contractual terms of the cash flows. For assets measured at fair value, gains and losses will either be recorded in profit or loss or other comprehensive income. For investments in debt instruments, this will depend on the business model in which the investment is held. For investments in equity instruments, this will depend on whether the Company has made an irrevocable election at the time of initial recognition to account for the equity investment at fair value through other comprehensive income.

The Company reclassifies debt investments when and only when its business model for managing those assets changes.

(ii) Measurement

At initial recognition, the Company measures a financial asset (excluding trade receivables which do not contain significant financing component) at its fair value plus, in the case of a financial asset not at fair value through profit or loss, transaction costs that are directly attributable to the acquisition of the financial asset. Transaction costs of financial assets carried at fair value through profit or loss are expensed in profit or loss.

Debt instruments

Subsequent measurement of debt instruments depends on the Company's business model for managing the asset and the cash flow characteristics of the asset. There are three measurement categories into which the Company classifies its debt instruments:

- a) Amortised cost: Assets that are held for collection of contractual cash flows where those cash flows represent solely payments of principal and interest are measured at amortised cost. Interest income from these financial assets is included in finance income using the effective interest rate method. Any gain or loss arising on derecognition is recognised direct in profit or loss and presented in other income/(expense). Impairment losses are presented as separate line item in the statement of profit or loss.
- b) Fair value through other comprehensive income (FVOCI): Assets that are held for collection of contractual cash flows and for selling the financial assets, where the assets' cash flows represent solely payments of principal and interest, are measured at fair value through other comprehensive income (FVOCI). Movements in the carrying amount are taken through OCI, except for the recognition of impairment gains or losses, interest revenue and foreign exchange gains and losses which are recognised in profit and loss. When the financial asset is derecognised, the cumulative gain or loss previously recognised in OCI is reclassified from equity to profit or loss and recognised in other income/(expense). Interest income from these financial assets is included in other income using the effective interest rate method.

(All amounts are in Millions in INR unless otherwise stated)

50 Other Accounting Policies (Continued...)

c) Fair value through profit or loss (FVPL): Assets that do not meet the criteria for amortised cost or FVOCI are measured at fair value through profit or loss. A gain or loss on a debt investment that is subsequently measured at fair value through profit or loss and is not part of a hedging relationship is recognised in profit or loss and presented net in the statement of profit and loss within other income/(expense) in the period in which it arises. Interest income from these financial assets is included in other income.

Equity instruments

The Company measures all equity investments at fair value, except for investments forming part of interest in subsidiaries and joint ventures, which are measured at cost. Where the Company's management has elected to present fair value gains and losses on equity investments in other comprehensive income, there is no subsequent reclassification of fair value gains and losses to profit or loss. Dividends from such investments are recognised in profit or loss as other income when the Company's right to receive payments is established.

All investments in equity instruments and contracts on those instruments are measured at fair value. However, in limited circumstances, cost may be an appropriate estimate of fair value. That may be the case if insufficient more recent information is available to measure fair value, or if there is a wide range of possible fair value measurements and cost represents the best estimate of fair value within that range.

The entity accounts for its investment in power purchase agreements at cost as the change in performance of the investee or market or economic environment will not impact the ultimate cash flows of the equity instrument.

Changes in the fair value of financial assets at fair value through profit or loss are recognised in other income/ (expense) in the statement of profit and loss. Impairment losses (and reversal of impairment losses) on equity investments measured at FVOCI are not reported separately from other changes in fair value.

Impairment of financial assets

The Company assesses on a forward looking basis the expected credit losses associated with its assets carried at amortised cost and FVOCI debt instruments. The impairment methodology applied depends on whether there has been a significant increase in credit risk. Note 39 details how the Company determines whether there has been a significant increase in credit risk.

For trade receivables only, the Company applies the simplified approach permitted by Ind AS 109 Financial Instruments, which requires expected lifetime losses to be recognised from initial recognition of the receivables.

Derecognition of financial assets

A financial asset is derecognised only when

- a) The Company has transferred the rights to receive cash flows from the financial asset or
- b) The Company retains the contractual rights to receive the cash flows of the financial asset but assumes a contractual obligation to pay the cash flows to one or more recipients.

Where the Company has transferred an asset, it evaluates whether it has transferred substantially all risks and rewards of ownership of the financial asset. In such cases, the financial asset is derecognised. Where the Company has not transferred substantially all risks and rewards of ownership of the financial asset, the financial asset is not derecognised.

Where the Company has neither transferred a financial asset nor retains substantially all risks and rewards of ownership of the financial asset, the financial asset is derecognised if the Company has not retained control of the financial asset. Where the Company retains control of the financial asset, the asset is continued to be recognised to the extent of continuing involvement in the financial asset.

Income recognition

a) Interest income

Interest income on financial assets at amortised cost is calculated using the effective interest rate method is recognised in the statement of profit and loss as part of other income.

Interest income is calculated by applying the effective interest rate to the gross carrying amount of a financial assets except for financial assets that subsequently

(All amounts are in Millions in INR unless otherwise stated)

50 Other Accounting Policies (Continued...)

become credit impaired. For credit-impaired financial assets the effective interest rate is applied to the net carrying amount of the financial asset (after deduction of loss allowance).

b) Dividends

Dividends are recognised in profit or loss only when the right to receive payment is established, it is probable that the economic benefits associated with the dividend will flow to the Company and the amount of the dividend can be measured reliably.

Refer Note 6 for entity-specific accounting policies pertaining to investments and financial assets.

(f) Inventories

Raw materials and stores, work in progress, traded and finished goods.

Raw materials and stores, work in progress, traded and finished goods are stated at the lower of cost and net realisable value. Cost of raw materials and traded goods comprises cost of purchases. Cost of work-in-progress and finished goods comprises direct materials, direct labour and an appropriate proportion of variable and fixed overhead expenditure, the latter being allocated on the basis of normal operating capacity. Cost of inventories also include all other costs incurred in bringing the inventories to their present location and condition. Costs of purchased inventory are determined after deducting rebates and discounts. Net realisable value is the estimated selling price in the ordinary course of business less the estimated costs of completion and the estimated costs necessary to make the sale.

Refer Note 11 for entity-specific accounting policies relating to inventories.

(g) Cash and cash equivalents

For the purpose of presentation in the statement of cash flows, cash and cash equivalents include cash on hand, deposits held at call with financial institutions, other short-term, highly liquid investments with original maturities of three months or less that are readily convertible to known amounts of cash and which are subject to an insignificant risk of changes in value.

(h) Contributed Equity

Equity shares are classified as equity.

Incremental costs directly attributable to the issue of new shares or options are shown in equity as a deduction, net of tax, from the proceeds.

(i) Employee benefits

(i) Short-term obligations

Liabilities for wages and salaries, including nonmonetary benefits that are expected to be settled wholly within 12 months after the end of the period in which the employees render the related service are recognised in respect of employees' services up to the end of the reporting period and are measured at the amounts expected to be paid when the liabilities are settled. The liabilities are presented as other financial liabilities in the balance sheet.

(ii) Other long-term employee benefit obligations

The liabilities for earned leave that are not expected to be settled wholly within 12 months after the end of the period in which the employees render the related service are measured as the present value of expected future payments to be made in respect of services provided by employees up to the end of the reporting period using the projected unit credit method. The benefits are discounted using the market yields at the end of the reporting period that have terms approximating to the terms of the related obligation. Remeasurements as a result of experience adjustments and changes in actuarial assumptions are recognised in profit or loss.

The amount of non-current and current portions of leave obligation is normally determined by a qualified Actuary and presented accordingly.

(iii) Post-employment obligations

The Company operates the following post-employment schemes:

- (a) defined benefit plans such as gratuity and
- (b) defined contribution plans such as provident fund and Superannuation fund.

(All amounts are in Millions in INR unless otherwise stated)

50 Other Accounting Policies (Continued...)

Gratuity obligations

The liability or asset recognised in the balance sheet in respect of defined benefit gratuity plans is the present value of the defined benefit obligation at the end of the reporting period less the fair value of plan assets. The defined benefit obligation is calculated annually by actuaries using the projected unit credit method.

The present value of the defined benefit obligation is determined by discounting the estimated future cash outflows by reference to market yields at the end of the reporting period on government bonds that have terms approximating to the terms of the related obligation.

The net interest cost is calculated by applying the discount rate to the net balance of the defined benefit obligation and the fair value of plan assets. This cost is included in employee benefit expense in the statement of profit and loss.

Remeasurement gains and losses arising from experience adjustments and changes in actuarial assumptions are recognised in the period in which they occur, directly in other comprehensive income. They are included in retained earnings in the statement of changes in equity and in the balance sheet.

Changes in the present value of the defined benefit obligation resulting from plan amendments or curtailments are recognised immediately in profit or loss as past service cost.

Defined contribution plans

The Company pays provident fund and superannuation fund contributions to Employee Provident Fund Account as per Employees Provident Fund Act, 1952 and a Life Insurance Corporation of India respectively. The Company has no further payment obligations once the contributions have been paid. The contributions are accounted for as defined contribution plans and the contributions are recognised as employee benefit expense when they are due. Prepaid contributions are recognised as an asset to the extent that a cash refund or a reduction in the future payments is available.

(iv) Bonus plans

The Company recognises a liability and an expense for bonuses. The Company recognises a provision where

contractually obliged or where there is a past practice that has created a constructive obligation.

(v) Termination benefits

Termination benefits are payable when employment is terminated by the Company before the normal retirement date, or when an employee accepts voluntary redundancy in exchange for these benefits. The Company recognises termination benefits at the earlier of the following dates: (a) when the Company can no longer withdraw the offer of those benefits; and (b) when the Company recognises costs for a restructuring that is within the scope of Ind AS 37 and involves the payment of termination benefits. In the case of an offer made to encourage voluntary redundancy, the termination benefits are measured based on the number of employees expected to accept the offer. Benefits falling due more than 12 months after the end of the reporting period are discounted to present value.

(vi) Share based payments

Share based compensation benefits are provided to the employees via Elgi Equipments Limited Employees Stock Option Plan, 2019, an employee stock option scheme.

The fair value of options granted under the Elgi Equipments Limited Employee Stock Option Plan, 2019 is recognised as an employee benefit expense with a corresponding increase in the equity. The total amount to be expensed is determined by reference to the fair value of the options granted,

- including any market performance conditions (e.g.,the entity's share price)
- excluding the impact of any service and non-market performance vesting conditions (e.g. profitability, sales growth targets and remaining of an employee of the entity over a specified time period) and
- including the impact of any non-vesting conditions (e.g. the requirement for employees to hold the shares for a specific period of time).

The total expense is recognised over the vesting period, which is the period over which all of the specified vesting conditions are to be satisfied. At the end of each period, the entity revises its estimates of the number of options that are expected to vest based on the non-market

(All amounts are in Millions in INR unless otherwise stated)

50 Other Accounting Policies (Continued...)

vesting and service conditions. It recognises the impact of the revision to original estimates, if any, in profit or loss, with a corresponding adjustment to equity.

(j) Trade and other payables

These amounts represent liabilities for goods and services provided to the company prior to the end of financial year which are unpaid. Trade and other payables are presented as current liabilities unless payment is not due within 12 months after the reporting period. They are recognised initially at their fair value and subsequently measured at amortised cost using the effective interest method.

(k) Provisions

Provisions for legal claims, service warranties, volume discounts and returns are recognised when the Company has a present legal or constructive obligation as a result of past events, it is probable that an outflow of resources will be required to settle the obligation and the amount can be reliably estimated. Provisions are not recognised for future operating losses.

Where there are a number of similar obligations, the likelihood that an outflow will be required in settlement is determined by considering the class of obligations as a whole. A provision is recognised even if the likelihood of an outflow with respect to any one item included in the same class of obligations may be small.

Provisions are measured at the present value of management's best estimate of the expenditure required to settle the present obligation at the end of the reporting period. The discount rate used to determine the present value is a pre-tax rate that reflects current market assessments of the time value of money and the risks specific to the liability. The increase in the provision due to the passage of time is recognised as interest expense.

(l) Borrowings

Borrowings are initially recognised at fair value, net of transaction costs incurred. Borrowings are subsequently measured at amortised cost. Any difference between the proceeds (net of transaction costs) and the redemption amount is recognised in profit or loss over the period

of the borrowings using the effective interest method. Fees paid on the establishment of loan facilities are recognised as transaction costs of the loan to the extent that it is probable that some or all of the facility will be drawn down. In this case, the fee is deferred until the draw down occurs. To the extent there is no evidence that it is probable that some or all of the facility will be drawn down, the fee is capitalised as a prepayment for liquidity services and amortised over the period of the facility to which it relates.

Borrowings are removed from the balance sheet when the obligation specified in the contract is discharged, cancelled or expired. The difference between the carrying amount of a financial liability that has been extinguished or transferred to another party and the consideration paid, including any non-cash assets transferred or liabilities assumed, is recognised in profit or loss as other income/other expenses.

Borrowings are classified as current liabilities unless the Company has an unconditional right to defer settlement of the liability for at least 12 months after the reporting period. Where there is a breach of a material provision of a long-term loan arrangement on or before the end of the reporting period with the effect that the liability becomes payable on demand on the reporting date, the entity does not classify the liability as current, if the lender agreed, after the reporting period and before the approval of the financial statements for issue, not to demand payment as a consequence of the breach.

(m) Borrowing costs

General and specific borrowing costs that are directly attributable to the acquisition, construction or production of a qualifying asset are capitalised during the period of time that is required to complete and prepare the asset for its intended use or sale. Qualifying assets are assets that necessarily take a substantial period of time to get ready for their intended use or sale. Investment income earned on the temporary investment of specific borrowings pending their expenditure on qualifying assets is deducted from the borrowing costs eligible for capitalisation.

Other borrowing costs are expensed in the period in which they are incurred.

(All amounts are in Millions in INR unless otherwise stated)

50 Other Accounting Policies (Continued...)

(n) Revenue from operations

Revenue is recognised when a customer obtains control of a promised goods or service and thus has the ability to direct the use and obtain the benefits from the goods or service in an amount that reflects the consideration (transaction price) to which the entity expects to be entitled in exchange for those goods and services. For each contract with a customer, the company applies the below five step process before revenue can be recognised:

- * identify contracts with customers
- * identify the separate performance obligation
- * determine the transaction price of the Contract
- * allocate the transaction price to each of the separate performance obligations, and
- * recognise the revenue as each performance obligation is satisfied

Duty Drawback: Income from duty drawback is recognised on an accrual basis.

Royalty: Royalty is recognised on accrual basis in accordance with terms of respective agreements.

Refer Note 28 for entity-specific policies on revenue.

(o) Government grants

Grants from the government are recognised at their fair value where there is a reasonable assurance that the grant will be received and the Company will comply with all the attached conditions.

Government grants relating to income are deferred and recognised in the profit or loss over the period necessary to match them with the costs that they are intended to compensate. Government grant is recognised either as other income or adjusted against expenses depending upon the nature of the grant and the same is followed consistently.

Government grants relating to purchase of property, plant and equipment are presented by deducting the grant from carrying amount of the asset.

(p) Income taxes

The income tax expense or credit for the period is the tax payable on the current period's taxable income based on the applicable income tax rate adjusted by changes in deferred tax assets and liabilities attributable to temporary differences and to unused tax losses.

Current tax liabilities (assets) for the current and prior periods are measured at the amount expected to be paid to (recovered from) the taxation authorities, using the tax rates (and laws) that have been enacted or substantively enacted by the end of the reporting period. Management periodically evaluates positions taken in tax returns with respect to situations in which applicable tax regulation is subject to interpretation. It establishes provisions where appropriate on the basis of amounts expected to be paid to the tax authorities.

Deferred income tax is provided in full, using the liability method, on temporary differences arising between the tax bases of assets and liabilities and their carrying amounts in the standalone financial statements. However, deferred tax liabilities are not recognised if they arise from the initial recognition of goodwill. Deferred income tax is also not accounted for if it arises from initial recognition of an asset or liability in a transaction other than a business combination that at the time of the transaction affects neither accounting profit nor taxable profit (tax loss). Deferred income tax is determined using tax rates (and laws) that have been enacted or substantially enacted by the end of the reporting period and are expected to apply when the related deferred income tax asset is realised or the deferred income tax liability is settled.

Deferred tax assets are recognised for all deductible temporary differences and unused tax losses only if it is probable that future taxable amounts will be available to utilise those temporary differences and losses.

Deferred tax assets and liabilities are offset when there is a legally enforceable right to offset current tax assets and liabilities and when the deferred tax balances relate to the same taxation authority. Current tax assets and tax liabilities are offset where the entity has a legally enforceable right to offset and intends either to settle on a net basis, or to realise the asset and settle the liability simultaneously.

(All amounts are in Millions in INR unless otherwise stated)

50 Other Accounting Policies (Continued...)

Current and deferred tax is recognised in profit or loss, except to the extent that it relates to items recognised in other comprehensive income or directly in equity. In this case, the tax is also recognised in other comprehensive income or directly in equity, respectively.

(q) Business Combinations

A business combination is a transaction or other event in which an acquirer obtains control of one or more businesses and results in the consolidation of the assets and liabilities acquired. Business combinations are accounted for by applying the acquisition method. The Company also elects to apply the optional test (the concentration test) which permits a simplified assessment of whether an acquired set of activities and assets is not a business on each transaction basis.

The consideration transferred is the sum of the acquisition-date fair values of the assets transferred, equity instruments issued or liabilities incurred by the acquirer to former owners of the acquiree. Deferred consideration payable is measured at its acquisition-date fair value. Contingent consideration to be transferred by the acquirer is recognised at the acquisition-date fair value. At each reporting date subsequent to the acquisition, contingent consideration payable is measured at its fair value with any changes in the fair value recognised in profit or loss unless the contingent consideration is classified as equity, in which case the contingent consideration is carried at its acquisition-date fair value.

Goodwill is recognised initially at the excess of: (a) the aggregate of the consideration transferred, over (b) the net fair value of the identifiable assets acquired and liabilities assumed. Acquisition related costs are expensed as incurred.

(r) Impairment of assets

Goodwill and intangible assets that have an indefinite useful life are not subject to amortisation and are tested annually for impairment, or more frequently if events or changes in circumstances indicate that they might be impaired.

Other assets (including investments) are tested for impairment whenever events or changes in circumstances indicate that the carrying amount may

not be recoverable. An impairment loss is recognised for the amount by which the asset's carrying amount exceeds its recoverable amount. The recoverable amount is the higher of an asset's fair value less costs of disposal and value in use. For the purposes of assessing impairment, assets are grouped at the lowest levels for which there are separately identifiable cash inflows which are largely independent of the cash inflows from other assets or groups of assets (cash-generating units).

Non-financial assets other than goodwill that suffered an impairment are reviewed for possible reversal of the impairment at the end of each reporting period.

(s) Foreign currency translation

(i) Functional and presentation currency

Items included in the financial statements of the Company are measured using the currency of the primary economic environment in which the Company operates ('the functional currency'). The standalone financial statements are presented in Indian rupee (INR), which is the Company's functional and presentation currency.

(ii) Transactions and balances

Foreign currency transactions are translated into the functional currency using the exchange rates at the dates of the transactions. Foreign exchange gains and losses resulting from the settlement of such transactions and from the translation of monetary assets and liabilities denominated in foreign currencies at year end exchange rates are generally recognised in profit or loss.

Foreign exchange differences regarded as an adjustment to borrowing costs are presented in the statement of profit and loss, within finance costs. All other foreign exchange gains and losses are presented in the statement of profit and loss on a net basis within other income.

Non-monetary items that are measured at fair value in a foreign currency are translated using exchange rates at the date when the fair value was determined. Translation differences on assets and liabilities carried at fair value are reported as a part of the fair value gain or loss.

(All amounts are in Millions in INR unless otherwise stated)

50 Other Accounting Policies (Continued...)

(t) Segment reporting

Operating segments are reported in a manner consistent with the internal reporting provided to the chief operating decision maker. The Managing Director (MD) of the company has been identified as the chief operating decision maker of the Company. He assesses the financial performance and position of the Company and makes strategic decisions. The business activities of the Company comprise of manufacturing and sale of compressors. Accordingly, there is no other reportable segment as per Ind AS 108 Operating Segments.

(u) Accounting for Joint Operations

The Company recognises its direct right to the assets, liabilities, revenues and expenses of joint operations and its share of any jointly held or incurred assets, liabilities, revenues and expenses. These have been incorporated in the financial statements under the appropriate headings. Details of the joint operations are set out in note 49.

(v) Offsetting financial instruments

Financial assets and liabilities are offset and the net amount is reported in the balance sheet where there is a legally enforceable right to offset the recognised amounts and there is an intention to settle on a net basis or realise the asset and settle the liability simultaneously. The legally enforceable right must not be contingent on future events and must be enforceable in the normal course of business and in the event of default, insolvency or bankruptcy of the Company or the counterparty.

(w) Dividends

Provision is made for the amount of any dividend declared, being appropriately authorised and no longer at the discretion of the entity, on or before the end of the reporting period but not distributed at the end of the reporting period.

(x) Insurance Claims

Insurance claims are accounted for on the basis of claims admitted/expected to be admitted and to the extent that the amount recoverable can be measured reliably and it is virtually certain to expect ultimate collection.

(y) Earnings Per Share

(i) Basic earnings per share

Basic earnings per share is calculated by dividing:

- a) the profit attributable to owners of the Company
- b) by the weighted average number of equity shares outstanding during the financial year, adjusted for bonus elements in equity shares issued during the year and excluding treasury shares (note 46).

(ii) Diluted earnings per share

Diluted earnings per share adjusts the figures used in the determination of basic earnings per share to take into account:

- a) the after income tax effect of interest and other financing costs associated with dilutive potential equity shares, and
- b) the weighted average number of additional equity shares that would have been outstanding assuming the conversion of all dilutive potential equity shares.

(z) Exceptional items

Exceptional items are those which in the management's judgement are material items that derive from events or transactions falling within the ordinary activities of the Company but are not expected to be recurring. The nature and amount of exceptional items are relevant to the users of the financial statements in understanding the financial position or performance of the Company. The same is presented separately in the statement of profit and loss (before tax) and balance sheet as applicable.

(aa) Rounding of amounts

All amounts disclosed in the financial statements and notes have been rounded off to the nearest millions as per the requirement of Schedule III, unless otherwise stated.

Notes to the Standalone Financial Statements as at and for the year ended March 31, 2024 (All amounts are in Millions in INR unless otherwise stated)

51 Disclosures Pursuant to Securities and Exchange Board of India (Listing Obligation and Disclosures and Disclosures Requirements) Regulations, 2015 and Section 186 of The Companies Act, 2013

Particulars	March 31, 2024	March 31, 2023
(a) Loans and advances to subsidiaries		
Balance as at the year end		
Elgi Compressors USA IncUSA	587.97	579.32
Maximum amount outstanding at any time during the year	587.97	579.32
(b) Guarantees to Subsidiaries		
Balance as at the year end		
Elgi Compressors USA IncUSA	517.08	509.47
Industrial Air Compressors Pty Ltd-Australia	841.00	1,012.76
Elgi Compressors Europe S.R.L-Belgium	1,528.53	2,403.25
Elgi Compressors France SAS	49.54	49.04

Nature & purpose of loans and guarantees:

- (i) The Company has advanced loan and provided guarantee to its subsidiaries- Elgi Compressors USA Inc. and Industrial Air Compressors Pty Ltd. to fund the business acquisition and additional working capital requirements. The guarantees provided to Elgi Compressors Europe S.R.L- Belgium is for the purpose of meeting working capital requirements and Elgi Compressors France SAS is for incurring capital expenditure.
- (ii) The loans carry interest rates which are at par with the prevailing market rates. These loans are repayable within March 31, 2028.

52 Segment reporting

Operating segments are reported in a manner consistent with the internal reporting provided to the chief operating decision maker. The Managing Director (MD) of the company has been identified as the chief operating decision maker of the Company. He assesses the financial performance and position of the Company and makes strategic decisions. The business activities of the Company comprise of manufacturing and sale of compressors. Accordingly, there is no other reportable segment as per Ind AS 108 Operating Segments.

As regards the entity wide disclosures, the revenue attributable to the country of domicile and foreign countries have been disclosed in Note 28 (Disaggregation of revenue). There are no non-current assets other than financial instruments and deferred tax assets located outside the country of domicile.

(All amounts are in Millions in INR unless otherwise stated)

53 Ratios

Particulars	Numerator	Denominator	March 31, 2024	March 31, 2023	Variance %	Reasons
Current ratio	Current assets	Current liabilities	3.32	3.14	6%	Variance below 25%
Debt-Equity ratio	Total debt	Shareholders equity	0.07	0.07	-	Variance below 25%
Debt service coverage ratio	Earnings available for debt service	Total debt service*	70.63	58.18	21%	Variance below 25%
Return on equity	Net profit	Average shareholders equity	24.00%	24.70%	(3%)	Variance below 25%
Inventory turnover ratio	Sale of products	Average inventory	10.08	9.86	2%	Variance below 25%
Trade receivables turnover ratio	Revenue	Average trade receivable	3.87	4.05	(4%)	Variance below 25%
Trade payables turnover ratio	Purchases	Average trade payable	5.20	5.48	(5%)	Variance below 25%
Net capital turnover ratio	Revenue	Working capital	1.88	2.35	(20%)	Variance below 25%
Net profit ratio	Net profit	Revenue	17.48%	15.51%	13%	Variance below 25%
Return on capital employed	Earnings before interest and taxes	Capital employed	29.51%	29.36%	1%	Variance below 25%
Return on investment (pre-tax)	-					
- Unquoted	Income generated from investments	Time weighted average investments	7.40%	10.06%	(26%)	Reduction in dividend from subsidiaries.
- Quoted	Income generated from investments	Time weighted average investments	36.30%	11.69%	211%	In line with Index
 Fixed income from deposits with Banks and Financial institutions 	Income generated from investments	Time weighted average investments	7.30%	6.07%	20%	Variance below 25%

^{*}excludes repayments of Working capital loans, as the same is not a deflection of earnings.

Notes to the Standalone Financial Statements as at and for the year ended March 31, 2024 (All amounts are in Millions in INR unless otherwise stated)

54 Compliance with approved scheme(s) of arrangements:

The Company has not entered into any scheme of arrangement which has an accounting impact on current or previous financial year.

55 Relationship with struck off companies

The Company has no transactions with the companies struck off under Companies Act, 2013 or Companies Act, 1956.

For and on behalf of the Board of Directors

As per our report of even date

ANVAR JAY VARADARAJ

Director DIN: 07273942 JAIRAM VARADARAJ

Managing Director DIN: 00003361

For Price Waterhouse Chartered Accountants LLP

Firm Registration Number: 012754N/N500016

DEVIKA SATHYANARAYANA

Company Secretary Membership No. F11323 **INDRANIL SEN**

Chief Financial Officer

BASKAR PANNERSELVAM

Partner

Membership No: 213126

Place: Coimbatore Date: May 27, 2024 Place: Coimbatore Date: May 27, 2024

Independent Auditors' Report - Consolidated Financial Statements



Independent Auditors' Report

To the Members of Elgi Equipments Limited Report on the Audit of the Consolidated Financial Statements

Opinion

- We have audited the accompanying Consolidated Financial Statements of Elgi Equipments Limited (hereinafter referred to as the "Holding Company") which includes a trust, joint operations and its subsidiaries (Holding Company, its trust, joint operations and subsidiaries together referred to as "the Group"), its joint ventures (refer Note 42 to the attached Consolidated Financial Statements). which comprise the Consolidated Balance Sheet as at March 31, 2024, and the Consolidated Statement of Profit and Loss (including Other Comprehensive Income), the Consolidated Statement of Changes in Equity and the Consolidated Statement of Cash Flows for the year then ended, and notes the Consolidated Financial Statements, material accounting policy information and other explanatory information (hereinafter referred to as "the Consolidated Financial Statements").
- 2. In our opinion and to the best of our information and according to the explanations given to us, the aforesaid Consolidated Financial Statements give the information required by the Companies Act, 2013 ("the Act") in the manner so required and give a true and fair view in conformity with the accounting principles generally accepted in India, of the consolidated state of affairs of the Group and its joint ventures as at March 31, 2024, and consolidated total comprehensive income (comprising of profit and other comprehensive income), consolidated changes in equity and its consolidated cash flows for the year then ended.

Basis for Opinion

We conducted our audit in accordance with the Standards on Auditing (SAs) specified under Section 143(10) of the Act. Our responsibilities under those Standards are further described in the "Auditors' Responsibilities for the Audit of the Consolidated Financial Statements" section of our report. We are independent of the Group and its joint ventures in accordance with the ethical requirements that are relevant to our audit of the Consolidated Financial Statements in India in terms of the Code of Ethics issued by the Institute of Chartered Accountants of India and the relevant provisions of the Act, and we have fulfilled our other ethical responsibilities in accordance with these requirements. We believe that the audit evidence we have obtained and the audit evidence obtained by the other auditors in terms of their reports referred to in sub-paragraph 16 to 18 of the Other Matters section below, other than the unaudited financial statements as certified by the management and referred to in sub-paragraph 19 of the Other Matters section below, is sufficient and appropriate to provide a basis for our opinion.

Key Audit Matters

4. Key audit matters are those matters that, in our professional judgment, were of most significance in our audit of the Consolidated Financial Statements of the current period. These matters were addressed in the context of our audit of the Consolidated Financial Statements as a whole, and in forming our opinion thereon, and we do not provide a separate opinion on these matters.

Key audit matter

Assessment of carrying value of goodwill arising on consolidation of subsidiaries as per Ind AS 36

The Group has a goodwill balance of ₹ 155.36 million and ₹ 358.51 million as at March 31, 2024 (Refer Note 5) relating to subsidiaries in Italy (Elgi Italy S.R.L) and Belgium (Elgi Compressors Europe S.R.L) respectively, which are considered to be separate Cash Generating Units (CGUs).

For the year ended March 31, 2024, the Group performed an assessment of the carrying value of goodwill as required under Ind AS 36 by:

- Calculating the recoverable amount for the CGU using a discounted cash flow model (DCF model); and
- Comparing the recoverable amount to the respective carrying amount of assets and liabilities.

The preparation of discounted cash flows requires assumptions for projections of cash flows for a specific period, typically for 5 years.

A terminal growth rate is applied in determining the terminal value. We considered the carrying value of goodwill as a key audit matter, considering its significance to the Consolidated financial statements, and where applicable, judgement involved in estimating future cash flows, particularly with respect to factors such as discount rates, cash flow projections and terminal growth rates.

How our audit addressed the key audit matter

Our audit procedures in relation to assessment of carrying value of goodwill relating to the CGUs, included the following:

- Understood and performed procedures to assess the design and test the operating effectiveness of relevant controls related to the annual evaluation on assessment of carrying value of goodwill.
- Together with auditors' valuation experts, evaluated the assumptions and methodologies used in the DCF models, in particular those relating to the cash flow projections used, discount rates and terminal growth rates applied, by:
 - a. Evaluating the reasonableness of the cash flow projections by comparing with the approved budgets, previous year performance, discussions with the subsidiary auditors and our knowledge and understanding of current business conditions.
 - b. Determining a range of acceptable discount rates and terminal growth rates, with reference to valuations of similar companies and other relevant external data, and comparing this range to the discount rates and terminal growth rates adopted by the Company.
 - c. Performing sensitivity tests on the DCF Model by analysing the impact of using other possible growth rates and discount rates within a reasonable and foreseeable range.
- Tested the arithmetical accuracy of the calculations carried out by the Management.
- Evaluating the sufficiency of disclosures made in the Consolidated Financial Statements.

Based on above procedures performed, we found the management's assessment of carrying value of goodwill to be reasonable.

5. The following Key Audit Matter and related procedures (as reproduced) were communicated to us by the independent auditor of Elgi Compressors USA Inc., a subsidiary of the Holding Company, dated May 22, 2024:

Key audit matter

Auditing of assessment of potential for goodwill impairment. For the year ended March 31, 2024, the Company performed a quantitative goodwill impairment analysis. The quantitative analysis was performed using a discounted cash flow model both at a consolidated level and at reporting unit levels. The preparation of discounted cash flows required assumptions for projections of future cash flows. The Company projected future cash flows over a period of five years with a terminal value growth rate applied in determining a terminal value. This was considered to be a Key Audit Matter due to its significance to the financial statements and the degree of management judgment involved in performing the discounted cash flow analysis.

How our audit addressed the matter

Our audit procedures included discussing with management and understanding the projections, comparing the previous year projections to the results of operations for the year ended March 31, 2024, and assessing the possibility of the projected overall improvement of the Company's performance over previous years. Further, we evaluated the discount rates used by the Company in its analyses, including changes in the risk-free rate, market factors, and company-specific risks and concluded that the rates used were appropriate. Based on the procedures performed, we found that management's conclusion of no goodwill impairment to be correct as of March 31, 2024.

6. The following Key Audit Matter and related procedures (as reproduced) were communicated to us by the independent auditor of Industrial Air Compressors Pty Limited, a subsidiary of the Holding Company, dated May 03, 2024:

Key audit matter

Assessment of carrying value of goodwill as per Ind AS 36 (refer Note 3 of the group reporting package)

Industrial Air compressors Pty Limited in its consolidated financial Statement, has a goodwill balance of AUD 4.96 million as at March 31, 2024, relating to acquisition of F.R. Pulford & Sons and its subsidiary, Advanced Air Compressors Pty Ltd. For the year ended March 31, 2024, the management performed an assessment of the carrying value of goodwill as required under Ind AS 36 by:

- a. Calculating the recoverable amount for the cash generating unit (CGU) to which the goodwill has been allocated using a discounted cash flow model (DCF); and
- b. Comparing the recoverable amount to the respective carrying amount of CGU assets and liabilities.

The preparation of discounted cash flows requires assumptions for projections of cash flows for a specific period, typically for 5 years. A terminal growth rate is applied in determining the terminal value.

We considered the carrying value of goodwill as a key audit matter, considering its significance to the consolidated financial statements, and where applicable, the management judgement involved in estimating future cash flows, particularly with respect to factors such as discount rates, cash flow projections and terminal growth rates.

How our audit addressed the key audit matter

Our audit procedures in relation to the assessment of carrying value of goodwill included the following:

- Understood and performed procedures to assess the design and operating effectiveness of relevant controls related to the annual goodwill impairment assessment.
- Evaluated the assumptions and methodologies used in the DCF models, in particular those relating to the cash flow projections used, discount rates and terminal growth rates applied, by:
 - o Evaluating the reasonableness of the cash flow projections by tracing to approved budgets, comparing forecast to the actual historical cash flow performance and assessing the accuracy of management's budgeting and forecasting processes.
 - o Determining a range of acceptable discount rates and terminal growth rates, with reference to comparable companies and other relevant external data and comparing this range to the discount rates and terminal growth rates adopted by the management.
 - o Performing sensitivity analysis on the DCF model by analysing the impact of adopting alternative growth rates and discount rates within a possible range.
- Evaluating the mathematical accuracy of calculations carried out by the management.

Based on above procedures performed, we found the management's assessment of carrying value of goodwill to be reasonable.

Other Information

7. The Holding Company's Board of Directors is responsible for the other information. The other information comprises the information included in the Management Discussion and Analysis, Board's Report including Annexures to Board's Report, Business Responsibility and Sustainability Report and Report on Corporate Governance Board's report but does not include the Consolidated Financial Statements and our auditors' report thereon.

Our opinion on the Consolidated Financial Statements does not cover the other information and we do not express any form of assurance conclusion thereon.

In connection with our audit of the Consolidated Financial Statements, our responsibility is to read the other information and, in doing so, consider whether the other information is materially inconsistent with the Consolidated Financial Statements or our knowledge obtained in the audit or otherwise appears to be materially misstated. If, based on the work we have performed and the reports of the other auditors as furnished to us (Refer paragraph 16 to 18 below), we conclude that there is a material misstatement of this other information, we are required to report that fact.

We have nothing to report in this regard.

Responsibilities of Management and Those Charged with Governance for the Consolidated Financial Statements

8. The Holding Company's Board of Directors is responsible for the preparation and presentation of these Consolidated Financial Statements in term of the requirements of the Act that give a true and fair view of the consolidated financial position, consolidated financial performance and consolidated cash flows, and changes in equity of the Group including its joint ventures in accordance with the accounting principles generally accepted in India, including the Accounting Standards specified under Section 133 of the Act. The respective Board of Directors of the companies included in the Group and of its joint ventures are responsible for maintenance of adequate accounting records in accordance with the provisions of the Act for safeguarding the assets of the Group and for preventing and detecting frauds and other irregularities; selection and application of appropriate accounting policies; making judgments and estimates that are reasonable and prudent; and the design, implementation and maintenance of adequate internal financial controls, that were operating effectively for ensuring accuracy and

- completeness of the accounting records, relevant to the preparation and presentation of the Consolidated Financial Statements that give a true and fair view and are free from material misstatement, whether due to fraud or error, which have been used for the purpose of preparation of the Consolidated Financial Statements by the Directors of the Holding Company, as aforesaid.
- 9. In preparing the Consolidated Financial Statements, the respective Board of Directors of the companies included in the Group and of its joint ventures are responsible for assessing the ability of the Group and of its joint ventures to continue as a going concern, disclosing, as applicable, matters related to going concern and using the going concern basis of accounting unless management either intends to liquidate the Group or to cease operations, or has no realistic alternative but to do so.
- 10. The respective Board of Directors of the companies included in the Group and of its joint ventures are responsible for overseeing the financial reporting process of the Group and of its joint ventures.

Auditors' Responsibilities for the Audit of the Consolidated Financial Statements

- 11. Our objectives are to obtain reasonable assurance about whether the Consolidated Financial Statements as a whole are free from material misstatement, whether due to fraud or error, and to issue an auditors' report that includes our opinion. Reasonable assurance is a high level of assurance but is not a guarantee that an audit conducted in accordance with SAs will always detect a material misstatement when it exists. Misstatements can arise from fraud or error and are considered material if, individually or in the aggregate, they could reasonably be expected to influence the economic decisions of users taken on the basis of these Consolidated Financial Statements.
- 12. As part of an audit in accordance with SAs, we exercise professional judgment and maintain professional scepticism throughout the audit. We also:
 - Identify and assess the risks of material misstatement of the Consolidated Financial Statements, whether due to fraud or error, design and perform audit procedures responsive to those risks, and obtain audit evidence that is sufficient and appropriate to provide a basis for our opinion. The risk of not detecting a material misstatement resulting from fraud is higher than for one resulting from error, as fraud may involve collusion, forgery, intentional omissions, misrepresentations, or the override of internal control.

- Obtain an understanding of internal control relevant to the audit in order to design audit procedures that are appropriate in the circumstances. Under Section 143(3)(i) of the Act, we are also responsible for expressing our opinion on whether the Holding company has adequate internal financial controls with reference to Consolidated Financial Statements in place and the operating effectiveness of such controls.
- Evaluate the appropriateness of accounting policies used and the reasonableness of accounting estimates and related disclosures made by management.
- Conclude on the appropriateness management's use of the going concern basis of accounting and, based on the audit evidence obtained, whether a material uncertainty exists related to events or conditions that may cast significant doubt on the ability of the Group and its joint ventures to continue as a going concern. If we conclude that a material uncertainty exists, we are required to draw attention in our auditors' report to the related disclosures in the Consolidated Financial Statements or, if such disclosures are inadequate, to modify our opinion. Our conclusions are based on the audit evidence obtained up to the date of our auditors' report. However, future events or conditions may cause the Group and its joint ventures to cease to continue as a going concern.
- Evaluate the overall presentation, structure and content of the Consolidated Financial Statements, including the disclosures, and whether the Consolidated Financial Statements represent the underlying transactions and events in a manner that achieves fair presentation.
- Obtain sufficient appropriate audit evidence regarding the financial information of the entities or business activities within the Group and its joint ventures to express an opinion on the consolidated financial statements. We are responsible for the direction, supervision and performance of the audit of the financial statements of such entities included in the consolidated financial statements of which we are the independent auditors. For the other entities included in the Consolidated Financial Statements, which have been audited by other auditors, such other auditors remain responsible for the direction, supervision and performance of the audits carried out by them. We remain solely responsible for our audit opinion.

- 13. We communicate with those charged with governance of the Holding Company and such other entities included in the Consolidated Financial Statements of which we are the independent auditors regarding, among other matters, the planned scope and timing of the audit and significant audit findings, including any significant deficiencies in internal control that we identify during our audit.
- 14. We also provide those charged with governance with a statement that we have complied with relevant ethical requirements regarding independence, and to communicate with them all relationships and other matters that may reasonably be thought to bear on our independence, and where applicable, related safeguards.
- 15. From the matters communicated with those charged with governance, we determine those matters that were of most significance in the audit of the Consolidated Financial Statements of the current period and are therefore the key audit matters. We describe these matters in our auditors' report unless law or regulation precludes public disclosure about the matter or when, in extremely rare circumstances, we determine that a matter should not be communicated in our report because the adverse consequences of doing so would reasonably be expected to outweigh the public interest benefits of such communication.

Other Matters

- 16. We did not audit the financial statements of a trust and two joint operations included in the financial statements of the Holding Company, which constitute total assets of ₹ 421.43 million and net assets of ₹ 119.88 million as at March 31, 2024. total revenue of ₹ Nil, total comprehensive income (comprising of profit and other comprehensive income) of ₹ 1.16 million and net cash outflows amounting to ₹ 31.99 million for the year ended. These financial statements and other information have been audited by other auditors whose reports have been furnished to us by the Management, and our opinion on the Standalone Financial Statements (including other information) insofar as it relates to the amounts and disclosures included in respect of the aforesaid trust and joint operations is based solely on the reports of the other auditors.
- 17. We did not audit the financial information of twelve subsidiaries (including their relevant step-down subsidiaries and joint ventures), whose financial statements reflect total assets of ₹ 14,784.08 million and net assets of ₹ 2,811.55 million as at March 31, 2024, total revenue of ₹ 16,749.78 million, total

comprehensive income (comprising of profit and other comprehensive income) of ₹ 10.50 million and net cash inflows amounting to ₹ 58.09 million for the year ended on that date, as considered in the Consolidated Financial Statements. The Consolidated Financial Statements also include the Group's share of total comprehensive income (comprising of profit and other comprehensive income) of ₹ 10.72 million for the year ended March 31, 2024, as considered in the Consolidated Financial Statements, in respect of one joint venture, whose financial statements have not been audited by us. These financial statements/ financial information have been audited by other auditors whose reports have been furnished to us by the other auditors/Management, and our opinion on the Consolidated Financial Statements insofar as it relates to the amounts and disclosures included in respect of these subsidiaries and joint venture and our report in terms of sub-section (3) of Section 143 of the Act including report on Other Information insofar as it relates to the aforesaid subsidiaries and joint venture, is based solely on the reports of other auditors.

- 18. Out of the entities mentioned in sub-paragraph 17 above, the financial statements of three subsidiaries, located outside India. included in the Consolidated Financial Statements, which constitute total assets of ₹ 1,502.22 million and net assets of ₹ 1,254.59 million as at March 31, 2024, total revenue of ₹ 167.93 million, profit of ₹ 142.06 million, total comprehensive income (comprising of profit and other comprehensive income) of ₹142.43 million and net cash inflows amounting to ₹ 2.72 million for the year then ended have been prepared in accordance with accounting principles generally accepted in their respective countries and have been audited by other auditors under generally accepted auditing standards applicable in their respective countries. The Company's management has converted the financial statements of such subsidiaries located outside India from the accounting principles generally accepted in their respective countries to the accounting principles generally accepted in India. We have audited these conversion adjustments made by the Company's management. Our opinion in so far as it relates to the balances and affairs of such subsidiaries located outside India, including other information, is based on the report of other auditors and the conversion adjustments prepared by the management of the Company and audited by us.
- 19. The consolidated financial statements also include the Group's share of total comprehensive income (comprising of profit/loss and other comprehensive income) of ₹ 32.20 million as considered in the consolidated financial statements, in respect of a

joint venture company, whose financial statements have not been audited by us. These financial statements are unaudited and have been furnished to us by the Management, and our opinion on the consolidated financial statements insofar as it relates to the amounts and disclosures included in respect of such joint venture company and our report in terms of sub-section (3) of Section 143 (including Rule 11 of the Companies (Audit and Auditors) Rules, 2014) of the Act including report on Other Information insofar as it relates to the aforesaid joint venture company, is based solely on such unaudited financial statements. In our opinion and according to the information and explanations given to us by the Management, these financial statements are not material to the Group.

Our opinion on the Consolidated Financial Statements, and our report on Other Legal and Regulatory Requirements below, is not modified in respect of the above matters with respect to our reliance on the work done and the reports of the other auditors and the financial statements certified by the Management.

Report on Other Legal and Regulatory Requirements

20. As required by paragraph 3(xxi) of the Companies (Auditor's Report) Order, 2020 ("CARO 2020"), issued by the Central Government of India in terms of sub-section (11) of Section 143 of the Act, we report that there are no qualifications or adverse remarks included by the respective auditors in their CARO 2020 reports issued in respect of the standalone financial statements of the subsidiary companies, which are companies incorporated in India whose financial statements have been audited under the Act, that are included in these Consolidated Financial Statements.

The statutory audit report of Elgi Sauer Compressors Limited, a joint venture of the Holding Company has not been issued until the date of this report. Accordingly, no comments for the said joint venture have been included for the purpose of reporting under this clause.

- 21. As required by Section 143(3) of the Act, we report, to the extent applicable, that:
 - (a) We have sought and obtained all the information and explanations which to the best of our knowledge and belief were necessary for the purposes of our audit of the aforesaid Consolidated Financial Statements.
 - (b) In our opinion, proper books of account as required by law relating to preparation of the

- aforesaid Consolidated Financial Statements have been kept so far as it appears from our examination of those books and the reports of the other auditors except for the matters stated in paragraph 21(h)(vi) below on reporting under Rule 11(g) of the Companies (Audit and Auditors) Rules, 2014 (as amended).
- (c) The Consolidated Balance Sheet, the Consolidated Statement of Profit and Loss (including other comprehensive income), the Consolidated Statement of Changes in Equity and the Consolidated Statement of Cash Flows dealt with by this Report are in agreement with the relevant books of account and records maintained for the purpose of preparation of the Consolidated Financial Statements.
- (d) In our opinion, the aforesaid Consolidated Financial Statements comply with the Accounting Standards specified under Section 133 of the Act.
- (e) On the basis of the written representations received from the directors of the Holding Company as on April 1, 2024, taken on record by the Board of Directors of the Holding Company and the reports of the statutory auditors of its subsidiary companies incorporated in India, none of the directors of the Group companies incorporated in India is disqualified as on March 31, 2024 from being appointed as a director in terms of Section 164(2) of the Act.
- (f) With respect to the maintenance of accounts and other matters connected therewith, reference is made to our remarks in paragraph 21(b) above on reporting under Section 143(3) (b) and paragraph 21(h)(vi) below on reporting under Rule 11(g) of the Rules.
- (g) With respect to the adequacy of internal financial controls with reference to financial statements of the Holding Company, its subsidiary companies and joint venture company incorporated in India and the operating effectiveness of such controls, refer to our separate report in Annexure A.
- (h) With respect to the other matters to be included in the Auditors' Report in accordance with Rule 11 of the Companies (Audit and Auditors) Rules, 2014, in our opinion and to the best of our information and according to the explanations given to us:
 - i. The Consolidated Financial Statements disclose the impact, if any, of pending litigations on the consolidated financial

- position of the Group Refer Note 44 to the Consolidated Financial Statements.
- ii. The Group did not have any long-term contracts including derivative contracts as at March 31, 2024, for which there were any material foreseeable losses.
- iii. There has been no delay in transferring amounts required to be transferred to the Investor Education and Protection Fund by the Holding Company and its subsidiary companies incorporated in India during the year.
- iv. (a) The respective Managements of the Company and its subsidiaries which are companies incorporated in India whose financial statements have been audited under the Act have represented to us and the other auditors of such subsidiaries respectively that, to the best of their knowledge and belief, as disclosed in the note 46(ii) to the Consolidated Financial Statements, no funds (which are material either individually or in the aggregate) have been advanced or loaned or invested (either from borrowed funds or share premium or any other sources or kind of funds) by the Company or any of such subsidiaries to or in any other person(s) or entity(ies), including foreign entities ("Intermediaries"), with the understanding, whether recorded in writing or otherwise, that the Intermediary shall, directly or indirectly, lend or invest in other persons or entities identified in any manner whatsoever by or on behalf of the Company or any of such subsidiaries ("Ultimate Beneficiaries") or provide any guarantee, security or the like on behalf of the Ultimate Beneficiaries:
 - (b) The respective Managements of the Company and its subsidiaries, which are companies incorporated in India whose financial statements have been audited under the Act have represented to us and the other auditors of such subsidiaries respectively that, to the best of their knowledge and belief, as disclosed in the note 46(ii) to the Consolidated Financial Statements, no funds (which are material either individually or in the aggregate) have

been received by the Company or any of such subsidiaries from any person(s) or entity(ies), including foreign entities ("Funding Parties"), with the understanding, whether recorded in writing or otherwise, that the Company or any of such subsidiaries shall, directly or indirectly, lend or invest in other persons or entities identified in any manner whatsoever by or on behalf of the Funding Party ("Ultimate Beneficiaries") or provide any guarantee, security or the like on behalf of the Ultimate Beneficiaries:

- (c) Based on the audit procedures, that has been considered reasonable and appropriate in the circumstances, performed by us and those performed by the auditors of the subsidiaries, which are companies incorporated in India whose financial statements have been audited under the Act, nothing has come to our or other auditors' notice that has caused us or the other auditors to believe that the representations under sub-clause (i) and (ii) of Rule 11(e) contain any material misstatement.
- v. The dividend declared and paid during the year by the Holding Company, its subsidiary companies, is in compliance with Section 123 of the Act.
- vi. Based on our examination, which included test checks and that performed by the respective auditors of the subsidiaries, which are companies incorporated in India whose financial statements have been audited under the Act, the Group have used accounting software for maintaining books of account which have a feature of recording audit trail (edit log) facility and except for the instances mentioned below, has operated throughout the year for all relevant transactions recorded in the software. Further, during the course of our audit, other than as described below,

where the question of our commenting on whether the audit trail has been tampered with does not arise, we and the respective auditors of the above referred subsidiaries, did not notice any instance of the audit trail feature being tampered with:

(i) In respect of entities audited by us:

Holding Company and a subsidiary

The audit trail feature for payroll software did not operate throughout the year and for the other accounting software, the feature of recording audit trail (edit log) facility was enabled from November 06, 2023.

(ii) In respect of entities audited by other auditors, the following paragraph relating to audit trail was included in their respective audit report reproduced by us as under:

Two subsidiaries

"Based on our examination, the Company has used accounting software for maintaining its books of account which has a feature of recording audit trail (edit log) facility and that has operated for part of the year from November 06, to March 31, 2024, for all relevant transactions recorded in the software. During the course of performing our procedures, except for the aforesaid aspect of audit trail not operating till November 05, 2023, where the question Of our commenting on whether the audit trail has been tampered with does not arise, we did not notice any instance of the audit trail feature being tampered with for the period from November 06, to March 31, 2024."

22. The Group have paid/provided for managerial remuneration in accordance with the requisite approvals mandated by the provisions of Section 197 read with Schedule V to the Act.

For Price Waterhouse Chartered Accountants LLP

Firm Registration Number: 012754N/N500016

BASKAR PANNERSELVAM

Partner

Membership Number: 213126 UDIN: 24213126BKFVQA9213

Place: Coimbatore Date: May 27, 2024

Annexure A to Independent Auditors' Report

Referred to in paragraph 21(g) of the Independent Auditors' Report of even date to the members of Elgi Equipments Limited on the Consolidated Financial Statements as of and for the year ended March 31, 2024

Report on the Internal Financial Controls with reference to Consolidated Financial Statements under clause (i) of sub-section 3 of Section 143 of the Act

 In conjunction with our audit of the Consolidated Financial Statements of the Company as of and for the year ended March 31, 2024, we have audited the internal financial controls with reference to financial statements of Elgi Equipments Limited (hereinafter referred to as "the Holding Company") and its subsidiary companies, which are companies incorporated in India, as of that date.

Management's Responsibility for Internal Financial Controls

2. The respective Board of Directors of the Holding Company, and its subsidiary companies, to whom reporting under clause (i) of sub section 3 of Section 143 of the Act in respect of the adequacy of the internal financial controls with reference to financial statements is applicable, which are companies incorporated in India, are responsible for establishing and maintaining internal financial controls based on internal control over financial reporting criteria established by the Company considering the essential components of internal control stated in the Guidance Note on Audit of Internal Financial Controls Over Financial Reporting ("the Guidance Note") issued by the Institute of Chartered Accountants of India ("ICAI"). These responsibilities include the design, implementation and maintenance of adequate internal financial controls that were operating effectively for ensuring the orderly and efficient conduct of its business, including adherence to the respective company's policies, the safeguarding of its assets, the prevention and detection of frauds and errors, the accuracy and completeness of the accounting records, and the timely preparation of reliable financial information, as required under the Act.

Auditors' Responsibility

3. Our responsibility is to express an opinion on the Company's internal financial controls with reference to financial statements based on our audit. We

- conducted our audit in accordance with the Guidance Note issued by the ICAI and the Standards on Auditing deemed to be prescribed under Section 143(10) of the Companies Act, 2013, to the extent applicable to an audit of internal financial controls, both applicable to an audit of internal financial controls and both issued by the ICAI. Those Standards and the Guidance Note require that we comply with ethical requirements and plan and perform the audit to obtain reasonable assurance about whether adequate internal financial controls with reference to financial statements was established and maintained and if such controls operated effectively in all material respects.
- 4. Our audit involves performing procedures to obtain audit evidence about the adequacy of the internal financial controls system with reference to financial statements and their operating effectiveness. Our audit of internal financial controls with reference to financial statements included obtaining an understanding of internal financial controls with reference to financial statements, assessing the risk that a material weakness exists, and testing and evaluating the design and operating effectiveness of internal control based on the assessed risk. The procedures selected depend on the auditors' judgement, including the assessment of the risks of material misstatement of the Consolidated Financial Statements, whether due to fraud or error.
- 5. We believe that the audit evidence we have obtained and the audit evidence obtained by the other auditors in terms of their reports referred to in the Other Matters paragraph below, is sufficient and appropriate to provide a basis for our audit opinion on the Holding Company's internal financial controls system with reference to Consolidated Financial Statements.

Meaning of Internal Financial Controls with reference to Financial Statements

6. A company's internal financial control with reference to financial statements is a process designed to provide reasonable assurance regarding the reliability of financial reporting and the preparation

of financial statements for external purposes in accordance with generally accepted accounting principles. A company's internal financial control with reference to financial statements includes those policies and procedures that (1) pertain to the maintenance of records that, in reasonable detail, accurately and fairly reflect the transactions and dispositions of the assets of the company; (2) provide reasonable assurance that transactions are recorded as necessary to permit preparation of financial statements in accordance with generally accepted accounting principles, and that receipts and expenditures of the company are being made only in accordance with authorisations of management and directors of the company; and (3) provide reasonable assurance regarding prevention or timely detection of unauthorised acquisition, use, or disposition of the company's assets that could have a material effect on the Consolidated Financial Statements.

Inherent Limitations of Internal Financial Controls with reference to Financial Statements

7. Because of the inherent limitations of internal financial controls with reference to financial statements, including the possibility of collusion or improper management override of controls, material misstatements due to error or fraud may occur and not be detected. Also, projections of any evaluation of the internal financial controls with reference to

Place: Coimbatore Date: May 27, 2024 financial statements to future periods are subject to the risk that the internal financial control with reference to financial statements may become inadequate because of changes in conditions, or that the degree of compliance with the policies or procedures may deteriorate.

Opinion

8. In our opinion, the Holding Company, and its subsidiary companies, which are companies incorporated in India, have, in all material respects, an adequate internal financial controls system with reference to financial statements and such internal financial controls with reference to financial statements were operating effectively as at March 31, 2024, based on the internal control over financial reporting criteria established by the Company considering the essential components of internal control stated in the Guidance Note issued by the ICAI.

Other Matter

9. Our aforesaid reports under Section 143(3)(i) of the Act on the adequacy and operating effectiveness of the internal financial controls with reference to financial statements insofar as it relates to two subsidiary companies, which are companies incorporated in India, is based on the corresponding reports of the auditors of such companies incorporated in India. Our opinion is not modified in respect of this matter.

For Price Waterhouse Chartered Accountants LLP

Firm Registration Number: 012754N/N500016

BASKAR PANNERSELVAM

Partner

Membership Number: 213126 UDIN: 24213126BKFVQA9213

Consolidated Financial Statements



Consolidated Financial Statements as at and for the year ended March 31, 2024

(All amounts are in Millions in INR unless otherwise stated)

Consolidated Balance Sheet as at March 31, 2024

Particulars	Notes	March 31, 2024	March 31, 2023
Assets			
Non-current assets			
Property, plant and equipment	3 (a)	2,784.06	2,830.52
Right of use assets	3 (b)	708.91	626.48
Capital work-in-progress	3 (a)	95.29	27.86
Investment properties	4	42.51	42.51
Goodwill	5	2,053.12	2,032.60
Other intangible assets	5	277.62	336.31
Intangible assets under development	5 (i)	-	1.37
Investments accounted for using the equity method	42	214.67	234.89
Financial assets			
(i) Investments	6	194.06	135.07
(ii) Loans	7	65.58	61.49
(iii) Other financial assets	8	69.65	64.98
Non-current tax assets (Net)	27 (b)	97.41	15.19
Deferred tax assets (Net)	27 (c)	344.54	311.84
Other non-current assets	9	69.60	57.13
Total non-current assets		7,017.02	6,778.24
Current Assets			
Inventories	10	6,222.30	6,023.63
Financial assets			
(i) Trade receivables	11	6,030.98	5,507.07
(ii) Cash and cash equivalents	12	2,294.53	1,247.33
(iii) Bank balances other than cash and cash equivalents	13	5,450.42	2,262.86
(iv) Deposits with financial institutions	14	-	2,192.00
(v) Loans	15	51.46	45.16
(vi) Other financial assets	16	242.32	124.64
Other current assets	17	872.22	834.67
Assets held for sale	18	28.01	-
Total current assets		21,192.24	18,237.36
Total assets		28,209.26	25,015.60
Equity and Liabilities			
Equity			
Equity share capital	19	316.91	316.91
Other equity	20	15,793.89	13,394.64
Total equity		16,110.80	13,711.55

Consolidated Financial Statements as at and for the year ended March 31, 2024

(All amounts are in Millions in INR unless otherwise stated)

Consolidated Balance Sheet as at March 31, 2024 (Continued...)

Particulars	Notes	March 31, 2024	March 31, 2023
Liabilities			
Non-current liabilities			
Financial liabilities			
(i) Long term borrowings	21 (a)	195.87	216.13
(ii) Lease liabilities	3 (b)	543.07	479.77
Provisions	23	181.79	172.55
Deferred tax liabilities (Net)	27 (c)	137.81	224.53
Total non-current liabilities		1,058.54	1,092.98
Current Liabilities			
Financial liabilities			
(i) Borrowings	21 (b)	5,408.75	4,870.95
(iii) Lease liabilities	3 (b)	232.87	201.03
(iii) Trade payables	24		
(a) Total outstanding dues of micro enterprises and small enterprises		510.26	334.11
(b) Total outstanding dues of creditors other than micro enterprises and small enterprises		2,944.02	2,804.14
(iv) Other financial liabilities	25	909.68	885.58
Provisions	26	375.55	314.15
Current tax liabilities (Net)	27 (b)	72.92	228.31
Other current liabilities	28	585.87	572.80
Total current liabilities		11,039.92	10,211.07
Total liabilities		12,098.46	11,304.05
Total equity and liabilities		28,209.26	25,015.60

The above Consolidated Balance Sheet should be read in conjunction with the accompanying notes.

For and on behalf of the Board of Directors

As per our reports on even date

ANVAR JAY VARADARAJDirector
DIN: 07273942

Managing Director DIN: 00003361

JAIRAM VARADARAJ

For Price Waterhouse Chartered Accountants LLP Firm Registration Number: 012754N/N500016

DEVIKA SATHYANARAYANA

Company Secretary Membership No. F11323

Place: Coimbatore Date: May 27, 2024 **INDRANIL SEN**

Chief Financial Officer

BASKAR PANNERSELVAM

Partner

Membership No: 213126

Place: Coimbatore Date: May 27, 2024

(All amounts are in Millions in INR unless otherwise stated)

Consolidated Statement of Profit and Loss for the year ended March 31, 2024

Particulars	Notes	March 31, 2024	March 31, 2023	
Revenue from operations	29	32,177.64	30,406.98	
Other income	30	549.90	672.15	
Total income		32,727.54	31,079.13	
Expenses				
Cost of materials consumed	31	12,076.12	12,270.85	
Purchases of stock-in-trade	32	3,610.08	3,830.86	
Changes in inventories of finished goods, work-in-progress and stock-in-trade	33	3.08	(767.85)	
Employee benefits expense	34	6,549.14	5,718.93	
Finance costs	35	293.44	197.70	
Depreciation and amortisation expenses	36	766.47	777.20	
Other expenses	37	5,079.30	5,026.40	
Total expenses		28,377.63	27,054.09	
Profit before exceptional items, share of net profits of investments accounted for using equity method and tax		4,349.91	4,025.04	
Share of net profit of joint ventures accounted for using the equity method		51.81	24.79	
Exceptional items	49	-	1,053.87	
Profit before tax		4,401.72	5,103.70	
Income tax expense	27 (a)			
-Current tax		1,406.29	1,375.22	
-Deferred tax		(123.43)	20.39	
Profit for the year		3,118.86	3,708.09	
Other comprehensive income				
Items that will not be reclassified to profit or loss				
Change in fair value of FVOCI equity instruments	20 (h)	52.32	12.65	
Deferred tax relating to above item	20 (h)	(3.19)	(3.35)	
Remeasurement of post-employment benefit obligations	20 (f)	7.30	(19.37)	
Income tax relating to above item	20 (f)	(1.12)	4.85	
Share of other comprehensive income of joint ventures accounted for using equity method	20 (f)	0.10	0.26	
Items that will be reclassified to profit or loss				
Changes in fair value of interest rate swap	20 (h)	(0.54)	9.85	
Deferred tax relating to above item	20 (h)	0.16	(2.96)	
Changes in foreign currency translation reserve	20 (h)	27.90	19.05	
Other comprehensive income for the year, net of tax		82.93	20.98	
Total comprehensive income for the year		3,201.79	3,729.07	

(All amounts are in Millions in INR unless otherwise stated)

Consolidated Statement of Profit and Loss for the year ended March 31, 2024 (Continued...)

Particulars	Notes	March 31, 2024	March 31, 2023
Net Profit attributable to:			
-Owners	100%	3,118.86	3,708.09
-Non-controlling interests	0%	-	_
		3,118.86	3,708.09
Other comprehensive income attributable to:			
-Owners	100%	82.93	20.98
-Non-controlling interests	0%	-	_
		82.93	20.98
Total comprehensive income attributable to:			
-Owners	100%	3,201.79	3,729.07
-Non-controlling interests	0%	-	_
		3,201.79	3,729.07
Earnings per equity share for profit attributable to the owners of Elgi Equipments Limited	48		
Nominal value of the shares (INR)		1.00	1.00
(1) Basic (INR per share)		9.86	11.72
(2) Diluted (INR per share)		9.86	11.71

The above Consolidated Statement of Profit and Loss should be read in conjunction with the accompanying notes.

For and on behalf of the Board of Directors

As per our reports on even date

ANVAR JAY VARADARAJ

Director DIN: 07273942 JAIRAM VARADARAJ

Managing Director DIN: 00003361

For Price Waterhouse Chartered Accountants LLP

Firm Registration Number: 012754N/N500016

DEVIKA SATHYANARAYANA

Company Secretary Membership No. F11323 **INDRANIL SEN**

Chief Financial Officer

BASKAR PANNERSELVAM

Partner

Membership No: 213126

Place: Coimbatore Date: May 27, 2024 Place: Coimbatore Date: May 27, 2024

(All amounts are in Millions in INR unless otherwise stated)

Consolidated Statement of Changes in Equity

i) Equity Share Capital		
Particulars	Notes	Amounts
Balance as at April 01, 2022	19	316.91
Changes in equity share capital		_
Balance as at March 31, 2023	19	316.91
Changes in equity share capital		_
Balance as at March 31, 2024		316.91

ii) Other Equity

		Attributable to the owners of Elgi Equipments Limited												
					Reserve a	and Surplu	S			Other reserve				
Particulars	Notes	Capital Reserve		Securities premium			Share options outstanding account	Retained earnings	Total	FVOCI – Equity instruments		Foreign currency translation reserve	Total	Total other equity
Balance as at April 01, 2022		181.41	5.49	250.92	1,162.63	(112.74)	12.66	8,101.84	9,602.21	89.91	(2.26)	318.36 4	106.01	10,008.22
Profit for the year	20	_	-	-	-	-	-	3,708.09	3,708.09	_	-	-	-	3,708.09
Other comprehensive income	20	_	-	-	-	-	-	(14.52)	(14.52)	9.30	6.89	19.05	35.24	20.72
Share of other comprehensive income of joint ventures accounted for using equity method	20	-	-	-	-	-	-	0.26	0.26	-	-	-	-	0.26
Total comprehensive income for the year		_	-	-	-	-	-	3,693.83	3,693.83	9.30	6.89	19.05	35.24	3,729.07
Transactions with owners in their capacity as owners:														
Exercise of shares under ESOP scheme	20	_	-	-	-	14.88	(3.46)	1.09	12.51	_	-	-	-	12.51
Employee stock option expense	20	-	-	-	-	-	8.43	_	8.43	_	-	-	-	8.43
Dividend paid	20	_	-	-	_	-	-	(363.59)	(363.59)	-			-	(363.59)
Balance as at March 31, 2023		181.41	5.49	250.92	1,162.63	(97.86)	17.63	11,433.17	12,953.39	99.21	4.63	337.41 4	141.25	13,394.64

(All amounts are in Millions in INR unless otherwise stated)

Consolidated Statement of Changes in Equity (Continued...)

					Attri	butable t	o the owners	of Elgi Eq	uipments l	imited				
		Reserve and Surplus								Other reserve				
Particulars	Notes	Capital Reserve		Securities premium	General reserve	Treasury stock	Share options outstanding account	Retained earnings	Total	FVOCI – Equity instruments	Cash Flow hedge reserve	Foreign currency translation reserve	Total	Total other equity
Balance at April 01, 2023		181.41	5.49	250.92	1,162.63	(97.86)	17.63	11,433.17	12,953.39	99.21	4.63	337.41	441.25	13,394.64
Profit for the year	20	-	-	-	-	-	-	3,118.86	3,118.86	_	-	-	-	3,118.86
Other comprehensive income (net of tax)	20	_	-	-	-	-	-	6.18	6.18	49.13	(0.38)	27.90	76.65	82.83
Share of other comprehensive income of joint ventures accounted for using equity method	20	-	-	-	-	-	-	0.10	0.10	-	-	-	-	0.10
Total Comprehensive Income for the year		_	-	-	-	-	-	3,125.14	3,125.14	49.13	(0.38)	27.90	76.65	3,201.79
Transactions with owners in their capacity as owners:														
Exercise of shares under ESOP scheme	20	_	-	-	-	16.59	(9.55)	20.18	27.22	_	-	-	-	27.22
Purchase of shares for ESOP scheme	20	-	-	-	-	(219.23)	-	-	(219.23)	-	-	-	-	(219.23)
Employee stock option expense	20	-	-	-	-	-	22.19	-	22.19	-	-	-	-	22.19
Dividend paid	20	-	-	-	-	-	_	(632.72)	(632.72)	-	-	-	-	(632.72)
Balance as at March 31, 2024		181.41	5.49	250.92	1,162.63	(300.50)	30.27	13,945.77	15,275.99	148.34	4.25	365.31	517.90	15,793.89

The above Consolidated Statement of Changes in Equity should be read in conjunction with the accompanying notes.

For and on behalf of the Board of Directors

As per our reports on even date

ANVAR JAY VARADARAJ

Director DIN: 07273942 JAIRAM VARADARAJ

Managing Director DIN: 00003361

For Price Waterhouse Chartered Accountants LLP

Firm Registration Number: 012754N/N500016

DEVIKA SATHYANARAYANA

Company Secretary Membership No. F11323

Place: Coimbatore Date: May 27, 2024 **INDRANIL SEN**

Chief Financial Officer

BASKAR PANNERSELVAM

Partner

Membership No: 213126

Place: Coimbatore Date: May 27, 2024

(All amounts are in Millions in INR unless otherwise stated)

Consolidated Statement of Cash Flows

Particulars	March 31, 2024	March 31, 2023	
Cash flow from operating activities			
Profit before tax	4,401.72	5,103.70	
Adjustments for			
Depreciation and amortisation expense	766.47	777.20	
Bad debts and loss allowances	55.02	34.58	
Gain on disposal of property, plant and equipment and investment property	(65.51)	(116.08)	
Exceptional income from disposal of assets held for sale	_	(1,053.87)	
Share of profits of associates and joint ventures	(51.81)	(24.79)	
Rental income from Investment property (net of expenses)	(11.42)	(4.63)	
Net unrealised exchange differences	(39.37)	(102.21)	
Non-cash employee share based payments	22.19	8.43	
Interest and dividend income classified as investing cash flows	(430.62)	(215.01)	
Finance costs	293.44	197.70	
Other non-cash expenses	-	38.95	
Changes in operating assets and liabilities			
Increase in trade receivables	(578.93)	(822.83)	
Increase in inventories	(198.67)	(1,193.07)	
Increase/(decrease) in trade payables	316.03	(48.36)	
Increase in other financial assets	(17.65)	(11.21)	
Increase in other current assets	(37.55)	(160.53)	
Increase in provisions	77.94	166.39	
Increase in other financial liabilities	26.14	101.11	
Increase in other current liabilities	13.07	179.74	
Net payments to Unspent CSR account	(17.55)	(9.06)	
Cash generated from operations	4,522.94	2,846.15	
Income taxes paid (excluding tax paid on exceptional item)	(1,645.97)	(1,187.04)	
Net cash inflow from operating activities	2,876.97	1,659.11	
Cash flows from investing activities	2,010.31	1,033.11	
Payments for purchase of property, plant and equipment and			
intangible assets	(488.53)	(690.00)	
Investment in unquoted equity instruments	(6.70)	(14.44)	
Redemption/(Investment) in Joint ventures	14.58	(30.81)	
Loans given to employees (net)	(10.39)	(0.49)	
Proceeds from sale of property, plant and equipment and investment			
property	70.09	125.11	
Proceeds from disposal of assets held for sale (net of expenses to sell		1.070.00	
and income tax paid)	_	1,079.08	
Rental income from Investment property (net of expenses)	11.42	4.63	
Dividends received on equity instruments	0.95	0.71	
Dividends received from joint ventures	33.69	31.21	
Investments in Deposits with Banks/Financial institutions	(977.01)	(2,825.29)	
Interest received	341.68	146.92	
Net cash outflow from investing activities	(1,010.22)	(2,173.37)	

(All amounts are in Millions in INR unless otherwise stated)

Consolidated Statement of Cash Flows (Continued...)

Particulars	March 31, 2024	March 31, 2023
Cash flows from financing activities		
Interest paid	(300.18)	(181.21)
Purchase of shares for ESOP scheme	(219.23)	_
Proceeds from allotment of shares exercised under ESOP scheme	28.17	12.51
Proceeds from long term borrowings from banks	133.50	89.01
Repayment of long term borrowings to banks	(188.48)	(520.99)
Net short term loans borrowed from banks	581.32	1,772.93
Payment of lease liabilities	(221.93)	(210.46)
Dividends paid to Company's shareholders	(632.72)	(363.59)
Net cash (outflow)/inflow from financing activities	(819.55)	598.20
Net increase in cash and cash equivalents	1,047.20	83.94
Cash and cash equivalents at the beginning of the year	1,247.33	1,163.39
Cash and cash equivalents at end of the year	2,294.53	1,247.33
Non-cash financing and investing activities		
-Acquisition/modification of right-of-use assets	315.46	208.96

The above Consolidated Statement of Cash Flows should be read in conjunction with the accompanying notes.

For and on behalf of the Board of Directors

As per our reports on even date

ANVAR JAY VARADARA	J
--------------------	---

Director DIN: 07273942

JAIRAM VARADARAJ

Managing Director DIN: 00003361

For Price Waterhouse Chartered Accountants LLP

Firm Registration Number: 012754N/N500016

DEVIKA SATHYANARAYANA

Company Secretary Membership No. F11323

INDRANIL SEN

Chief Financial Officer

BASKAR PANNERSELVAM

Partner

Membership No: 213126

Place: Coimbatore Date: May 27, 2024 Place: Coimbatore Date: May 27, 2024

(All amounts are in Millions in INR unless otherwise stated)

1. General Information

Elgi Equipments Limited ("the Company") CIN:L29120TZ1960PLC000351 is engaged manufacturing of air compressors. The Company has manufacturing plants and its registered office in Coimbatore. Elgi Equipments limited together with its subsidiaries, joint ventures and joint operations is herein after referred as "the group". The group is engaged in manufacture, trading of air compressors and automotive garage equipments and also providing related after sales services. The Holding Company is a public limited company and listed on both the Bombay Stock Exchange and the National Stock Exchange.

2.1. Basis of preparation

(i) Compliance with Ind AS

The Consolidated Financial Statements comply in all material aspects with Indian Accounting Standards (Ind AS) notified under Section 133 of the Companies Act, 2013 (the Act) [Companies (Indian Accounting Standards) Rules, 2015] and other relevant provisions of the Act. The Consolidated Financial Statement has been approved by the Board of Directors in their meeting held on May 27, 2024.

(ii) Historical cost convention

The financial statements are prepared on a historical cost basis, except for the following:

- a) certain financial assets and liabilities (including derivative instruments) and commitments that are measured at fair value.
- b) defined benefit plans plan assets measured at fair value
- c) share based payments
- d) assets held for sale measured at lower of carrying amount and fair value less costs to sell.

(iii) New and amended standards adopted by the group

The Ministry of Corporate Affairs vide notification dated 31 March 2023 notified the Companies (Indian Accounting Standards) Amendment Rules, 2023, which amended certain accounting standards (see below), and are effective 1 April 2023:

- Disclosure of accounting policies amendments to Ind AS 1
- Definition of accounting estimates amendments to Ind AS 8
- Deferred tax related to assets and liabilities arising from a single transaction amendments to Ind AS 12

The other amendments to Ind AS notified by these rules are primarily in the nature of clarifications.

These amendments did not have any material impact on the amounts recognised in prior periods and are not expected to significantly affect the current or future periods. Specifically, no changes would be necessary as a consequence of amendments made to Ind AS 12 as the group's accounting policy already complies with the now mandatory treatment.

As part of adopting amendments to Ind AS 1 - Presentation of Financial Statements, the group describes its material accounting policies applied, under each of the individual notes to the Financial Statements and avoids repeating the text of the standard, unless when it is considered relevant to the understanding of the note's content. These accounting policies most frequently or significantly require us to make judgments, estimates, and assumptions, and therefore are critical to understanding our results of operation.

Other accounting policies are provided under Note 51 for completeness purposes. The group's accounting policies and methods are unchanged compared to March 31, 2023.

Items included in the financial statements of the group are measured using the currency of the primary economic environment in which the group operates ('the functional currency'). The Consolidated financial statements are presented in Indian rupee (INR), which is the Company's functional and presentation currency.

2.2. Critical estimates and judgements

The preparation of financial statements requires the use of accounting estimates which, by definition, will seldom equal the actual results. Management also needs to exercise judgement in applying the group's accounting policies.

This note provides an overview of the areas that involved a higher degree of judgement or complexity, and of items which are more likely to be materially adjusted due to estimates and assumptions turning out to be different than those originally assessed. Detailed information about each of these estimates and judgements is included in relevant notes together with information about the basis of calculation for each affected line item in the financial statements.

The areas involving critical estimates or judgements are:

- Estimation of goodwill impairment Note 5
- Impairment of trade receivables **Note 11**

Estimates and judgements are continually evaluated. They are based on historical experience and other factors, including expectations of future events that may have a financial impact on the group and that are believed to be reasonable under the circumstances.

3(a) Property, plant and equipment and capital work-in progress

Freehold land is carried at historical cost. All other items of property, plant and equipment are stated at historical cost less depreciation. Depreciation is calculated using the straight-line and written down value methods to allocate their cost, net of their residual values, over their estimated useful lives.

The useful lives have been determined based on Schedule II to the Companies Act, 2013 except for roads (classified as buildings) and tools, jigs and fixtures, patterns and mould and dies (classified as plant and machinery); where useful lives have been determined based on technical evaluation done by the management's expert which are different from those specified by Schedule II to the Companies Act; 2013, in order to reflect the actual usage of the assets. The residual values are not more than 5% of the original cost of the asset.

	Useful life (II	n years)
Asset Category/Group	As adopted by Company	As per Schedule II
Roads (Building)	10	5
Tools, jigs & fixtures, patterns, moulds & dies and specific machines (Plant & Machinery)	5-30	15

In relation to Elgi Compressors USA Inc, the depreciation is recorded on the straight-line basis and written down value method over the estimated useful lives of 3 to 7 years for machinery and equipment, office furniture and fixtures and automobiles, over the life of the lease for leasehold improvements and 20 years for buildings. In Rotair SPA, the depreciation is recorded on the straight line method over the estimated useful lives of 10 years for light weight constructions classified under buildings, over 33 years for other buildings and over 4 to 10 years for other tangible assets.

The assets' residual values and useful lives are reviewed and adjusted if appropriate, at the end of each reporting period. Refer Note 51(b) for other accounting policies relating to Property, plant and equipment.

					Furniture				Capital
			Plant &	Office	and		Canteen		work in
Particulars	Land	Building	Machinery (equipment	fixtures	Vehicle	equipments	Total	progress
Year ended March 31, 20)23								
Gross carrying amount									
Opening gross carrying amount	407.77	1,327.19	2,890.85	282.46	282.90	79.51	53.29	5,323.97	68.16
Additions	75.34	30.37	515.98	40.82	18.66	12.15	3.11	696.43	656.13
Disposals	(2.08)	(2.81)	(14.23)	(4.60)	(1.57)	(10.75)	-	(36.04)	_
Exchange difference	3.92	18.14	3.92	1.77	13.26	(0.32)	3.18	43.87	_
Transfers from investment properties	125.10	_	_	_	_	-	_	125.10	(696.43)
Closing gross carrying amount	610.05	1,372.89	3,396.52	320.45	313.25	80.59	59.58	6,153.33	27.86
Accumulated depreciati	on								
Opening accumulated depreciation	_	749.18	1,669.79	169.56	202.51	45.50	33.24	2,869.78	-
Depreciation charge for the year	-	77.73	292.40	44.00	32.25	9.78	6.53	462.69	_
Disposals	_	(1.65)	(9.42)	(4.57)	(1.38)	(10.33)	-	(27.35)	_
Exchange difference	_	5.93	2.05	1.23	6.67	0.19	1.62	17.69	_
Closing accumulated depreciation	-	831.19	1,954.82	210.22	240.05	45.14	41.39	3,322.81	-
Net carrying amount	610.05	541.70	1,441.70	110.23	73.20	35.45	18.19	2,830.52	27.86

3(a) Property, plant and equipment and Capital work-in progress (Continued...)

					Furniture				Capital
			Plant &	Office	and		Canteen		work in
Particulars	Land	Building	Machinery (equipment	fixtures	Vehicle	equipments	Total	progress
Year ended March 31, 20)24								
Gross carrying amount									
Opening gross carrying	C10.0F	1 772 00	7 700 52	720.45	717 25	00.50	FO FO	C 157 77	27.00
amount	610.05	1,372.89	3,396.52	320.45	313.25	80.59	59.58	6,153.33	27.86
Additions	_	40.34	267.83	46.91	45.68	5.12	3.18	409.06	476.49
Disposals	(2.12)	(1.18)	(15.31)	(2.26)	(5.25)	(4.35)	(8.40)	(38.87)	_
Exchange difference	0.72	3.40	3.01	0.24	2.00	(0.55)	0.60	9.42	_
Transfers	-	_	_	_	_	_	-	-	(409.06)
Closing gross carrying	608.65	1,415.45	7.652.05	365.34	355.68	80.81	F4.0C	C	95.29
amount	008.05	1,415.45	3,652.05	305.34	333.00	80.81	54.90	6,532.94	95.29
Accumulated depreciati	on								
Opening accumulated		071 10	105402	210.22	240.05	<i>A F</i> 1 <i>A</i>	41.70	7 722 01	
depreciation	_	831.19	1,954.82	210.22	240.05	45.14	41.39	3,322.81	
Depreciation charge		78.75	276.41	50.19	37.31	7.01	7.22	456.89	
for the year	_	16.13	270.41	30.19	37.31	7.01	1.22	430.69	
Disposals	_	(1.02)	(13.20)	(2.39)	(4.82)	(4.55)	(8.34)	(34.32)	_
Exchange difference	_	1.24	0.49	0.21	1.44	(0.25)	0.37	3.50	
Closing accumulated depreciation	_	910.16	2,218.52	258.23	273.98	47.35	40.64	3,748.88	-
Net carrying amount	608.65	505.29	1,433.53	107.11	81.70	33.46	14.32	2,784.06	95.29

Notes

i) Property, plant and equipment pledged as security

Refer Note 46 for information on property, plant and equipment pledged as security by the group.

ii) Contractual obligations

Refer to note 45 for disclosure of contractual commitments for the acquisition of property, plant and equipment.

iii) Details of benami property held

No proceedings have been initiated on or are pending against the group for holding benami property under the Benami Transactions (Prohibition) Act, 1988 (45 of 1988) and Rules made thereunder.

iv) Assets given under operating lease

Reconciliation of gross and net carrying amount of assets given under lease as at March 31, 2024 and March 31, 2023 is given as follows:

	Plant & Mad	chinery		
Particulars	March 31, 2024	March 31, 2023		
Gross carrying amount	67.48	78.05		
Accumulated depreciation	(16.80)	(16.21)		
Net carrying amount	50.68 6			

3(a) Property, plant and equipment and Capital work-in progress (Continued...)

v) Capital work-in-progress

Capital work-in-progress mainly comprises of additions to plant & machinery under construction.

a) Ageing of Capital work-in-progress

		Amounts in Ca	pital work-in-pro	gress for	
	Less than				
Particulars	one year	1- 2 years	2-3 years	3 years	Total
Year ended March 31, 2024					
(i) Projects in Progress	86.63	4.56	4.10	-	95.29
Year ended March 31, 2023					
(i) Projects in Progress	17.22	4.52	2.11	4.01	27.86

(b) Completion schedule for capital work-in-progress whose completion is overdue or has exceeded its cost compared to its original plan:

	To be completed in							
	Less than			More than				
Particulars	one year	1- 2 years	2- 3 years	3 years	Total			
Year ended March 31, 2024 (i) Projects in Progress Assembly line automation	2.69	-	-	-	2.69			
Year ended March 31, 2023 (i) Projects in Progress Assembly and testing line automation	5.02	-	-	-	5.02			

(All amounts are in Millions in INR unless otherwise stated)

3(b) Right of use assets and Lease liabilities

This note provides information for leases where the group is a lessee.

The group leases various offices, warehouses, equipment and vehicles. Rental contracts are typically made for fixed periods of 11 months to 20 years.

Lease terms are negotiated on an individual basis and contain a wide range of different terms and conditions. The lease agreements do not impose any covenants other than the security interests in the leased assets that are held by the lessor.

i) Amounts recognised in the balance sheet

The balance sheet shows following amounts relating to leases:

a) Right of use assets

			Plant &	Office	Furniture		
Particulars	Land	Building	Machinery	equipment	and Fixtures	Vehicle	Total
Year ended March 31, 2023							
Gross carrying amount							
Opening gross carrying amount	_	756.41	8.06	4.10	2.72	255.76	1,027.05
Additions (non-cash in nature)	11.64	126.81	_	2.26	0.05	68.20	208.96
Disposals	_	(48.85)	(0.54)	_	_	(22.72)	(72.11)
Exchange difference	_	42.00	0.67	(0.13)	0.23	20.86	63.63
Transfers	_	_	_	_	_	_	_
Closing gross carrying amount	11.64	876.37	8.19	6.23	3.00	322.10	1,227.53
Accumulated depreciation							
Opening accumulated depreciation	_	289.77	3.36	3.13	2.44	128.30	427.00
Depreciation charge for the year	2.33	142.75	1.04	0.68	0.19	66.48	213.47
Disposals	_	(48.85)	(0.54)	_	_	(17.86)	(67.25)
Exchange difference	_	16.14	0.29	(0.10)	0.21	11.29	27.83
Transfers	_	_	_	_	_	_	_
Closing accumulated depreciation	2.33	399.81	4.15	3.71	2.84	188.21	601.05
Net carrying amount	9.31	476.56	4.04	2.52	0.16	133.89	626.48
Year ended March 31, 2024							
Gross carrying amount							
Opening gross carrying amount	11.64	876.37	8.19	6.23	3.00	322.10	1,227.53
Additions (non-cash in nature)	_	126.79	10.90	_	_	177.77	315.46
Disposals	_	(72.22)	_	_	_	(81.11)	(153.33)
Exchange difference	_	7.03	0.20	(0.08)	0.04	4.85	12.04
Transfers	_	_	_	_	_	_	_
Closing gross carrying amount	11.64	937.97	19.29	6.15	3.04	423.61	1,401.70
Accumulated depreciation							
Opening accumulated depreciation	2.33	399.81	4.15	3.71	2.84	188.21	601.05
Depreciation charge for the year	3.73	145.28	3.33	0.54	0.16	80.89	233.93
Disposals	(1.40)	(66.14)	_	_	_	(79.94)	(147.48)
Exchange difference	_	2.74	0.09	(0.05)	0.04	2.47	5.29
Transfers	-	_	_	_	_	_	_
Closing accumulated depreciation	4.66	481.69	7.57	4.20	3.04	191.63	692.79
Net carrying amount	6.98	456.28	11.72	1.95	_	231.98	708.91

3(b) Right of use assets and Lease liabilities (Continued...)

b) Lease liabilities		
Particulars	March 31, 2024	March 31, 2023
Current	232.87	201.03
Non-Current	543.07	479.77
	775.94	680.80
Reconciliation:		
Opening balance	680.80	643.24
Add: Acquisitions/modification of leases during the year (non-cash in nature)	315.46	208.96
Less: Termination of lease contracts	(5.85)	(4.86)
Less: Repayment of leases liabilities	(221.93)	(210.46)
Add/Less: Exchange difference	7.46	43.92
Closing balance	775.94	680.80

ii) Amounts recognised in the statement of profit and loss

The statement of profit or loss shows the following amounts relating to leases:

Particulars	Note	March 31, 2024	March 31, 2023
Depreciation of Right of use assets	36		
Land		3.73	2.33
Building		145.28	142.75
Plant & Machinery		3.33	1.04
Office equipment		0.54	0.68
Furniture and Fixtures		0.16	0.19
Vehicle		80.89	66.48
		233.93	213.47
Included in Finance costs	35		
Interest expense		42.23	33.48
Included in other expenses	37		
Expenses relating to short term leases (included in Other expenses)		100.87	78.49
		143.10	111.97

(iii) Cash outflow

The total cash outflow for leases is ₹ 365.03 million and ₹ 322.43 million for the year ended March 31, 2024 and March 31, 2023, respectively.

(iv) Extension and termination options

Extension and termination options are included in a number of property leases. The majority of extension and termination options held are exercisable only by the group and not by respective lessor.

(v) Critical judgements in determining lease term

In determining the lease term, management considers all facts and circumstances that create an economic incentive to exercise an extension option, or not exercise a termination option. Extension options (or periods after termination options) are only included in the lease term if the lease is reasonably certain to be extended (or not terminated).

(All amounts are in Millions in INR unless otherwise stated)

4 Investment Properties

Investment properties (other than land) are depreciated using the written down value method over their estimated useful lives. Investment properties have a useful life of 30 for the building. The useful lives have been determined based on Schedule II to the Companies Act, 2013.

Refer note 51(d) for other accounting policies related to investment properties.

	March 31, 2024			March 31, 2023		
Particulars	Land	Building	Total	Land	Building	Total
Gross carrying amount						
Opening gross carrying amount	38.45	4.06	42.51	163.55	4.99	168.54
Additions	_	_	_	_	_	_
Disposal	_	_	-	_	(0.93)	(0.93)
Transfer to property, plant and equipment	_	_	-	(125.10)	_	(125.10)
Closing gross carrying amount	38.45	4.06	42.51	38.45	4.06	42.51
Accumulated depreciation						
Opening accumulated depreciation	_	_	-	_	0.58	0.58
Depreciation charge for the year	_	_	_	_	0.02	0.02
Disposal	_	_	-	_	(0.60)	(0.60)
Closing accumulated depreciation	-	-	-	-	-	_
Net carrying amount	38.45	4.06	42.51	38.45	4.06	42.51

(i) Amounts recognised in profit or loss for investment properties

Particulars	March 31, 2024	March 31, 2023
Rental income	12.15	5.70
Direct operating expenses from property that generated rental income	(0.73)	(1.07)
Profit from investment properties before depreciation	11.42	4.63
Depreciation	-	(0.02)
Profit from investment property	11.42	4.61

(ii) Leasing arrangements

Certain investment properties are leased to tenants under long-term operating leases with rentals payable monthly. Minimum lease payments receivable under non-cancellable operating leases of investment properties are as follows:

(iii) Fair value

	March 31, 2024			March 31, 2023		
Particulars	Land	Building	Total	Land	Building	Total
Investment property	778.26	59.68	837.94	767.89	59.14	827.03

Estimation of fair value

The fair values of investment properties have been determined as follows:

The group obtained independent valuations for its investment properties. The best evidence of fair value is current prices in an active market for similar properties. Where such information is not available, the group considers information from a variety of sources including:

- current prices in an active market for properties of different nature or recent prices of similar properties in less active markets, adjusted to reflect those differences,
- discounted cash flow projections based on reliable estimates of future cash flows,
- capitalised income projections based upon a property's estimated net market income, and a capitalisation rate derived from an analysis of market evidence.

The fair values of investment properties have been determined by "S. Pichaiya & associates", who is a registered valuer as defined under rule 2 of Companies (Registered Valuers and Valuation) Rules, 2017. The main inputs used are the rental growth rates, expected vacancy rates, terminal yields and discount rates based on comparable transactions and industry data. All resulting fair value estimates for investment properties are included in level 3.

(All amounts are in Millions in INR unless otherwise stated)

5 Goodwill and Other intangible assets

The intangible assets includes technical know-how, customer relationships, brand, non-compete fees and computer software which are recorded at the cost of acquisition and are amortized over a period of their legal/useful life as below,

Asset Group	Elgi Compressors USA Inc	Industrial Air Compressors Pty Ltd	ATS Elgi Limited	Elgi Equipments Ltd and Others
Computer software	-	5	5	5
Know-how & Drawings	-	-	-	5
Customer relationships	8-10	15	-	-
Brand names	20	5	-	-
Non-compete fees	5	3	10	3
Proprietary information	-	-	10	_

Refer Note 51(e) for other accounting policies related to goodwill and other intangible assets.

	Know-				Non-		Total	
	Computer	how &	Customer	Brand	compete	Proprietary	intangible	
Particulars	software	Drawings	relationships	names	fees	information	assets	Goodwill
Year ended March 31,	2023							
Gross carrying amount	t							
Opening gross carrying amount	207.77	24.75	368.25	142.48	149.32	-	892.57	1,914.66
Additions	7.76	21.75	_	-	10.03	31.20	70.74	-
Disposals	(88.66)	-	_	_	-	-	(88.66)	_
Exchange differences	3.80	_	16.10	(4.36)	(2.96)	_	12.58	117.94
Closing gross carrying amount	130.67	46.50	384.35	138.12	156.39	31.20	887.23	2,032.60
Accumulated								
amortisation								
Opening accumulated amortisation	125.99	13.61	111.49	104.58	141.39	-	497.06	_
Amortisation for the year	24.93	5.13	39.27	28.24	3.19	0.26	101.02	-
Disposals	(49.71)	-	-	_	-	-	(49.71)	_
Exchange differences	5.30	-	4.34	(4.08)	(3.01)	-	2.55	-
Closing accumulated amortisation	106.51	18.74	155.10	128.74	141.57	0.26	550.92	-
Closing net carrying amount	24.16	27.76	229.25	9.38	14.82	30.94	336.31	2,032.60

(All amounts are in Millions in INR unless otherwise stated)

5 Goodwill and Other intangible assets (Continued...)

	Computer	Know- how &	Customer	Brand	Non- compete	Proprietary	Total intangible	
Particulars	software	Drawings	relationships	names	fees	information	assets	Goodwill
Year ended March 31,	2024							
Gross carrying amoun	t							
Opening gross carrying amount	130.67	46.50	384.35	138.12	156.39	31.20	887.23	2,032.60
Additions	10.78	3.10	-	_	_	-	13.88	_
Disposals	(0.22)	_	-	_	_	-	(0.22)	_
Exchange differences	0.29	_	4.85	(1.67)	(1.36)	-	2.11	20.52
Closing gross carrying amount	141.52	49.60	389.20	136.45	155.03	31.20	903.00	2,053.12
Accumulated amortisation								
Opening accumulated amortisation	106.51	18.74	155.10	128.74	141.57	0.26	550.92	_
Amortisation for the year	13.39	4.57	41.25	9.26	4.05	3.13	75.65	_
Disposal	(0.22)	_	_	_	_	=	(0.22)	_
Exchange differences	0.25	_	1.77	(1.57)	(1.42)	=	(0.97)	_
Closing accumulated amortisation	119.93	23.31	198.12	136.43	144.20	3.39	625.38	
Closing net carrying amount	21.59	26.29	191.08	0.02	10.83	27.81	277.62	2,053.12

i) Intangible assets under development

Intangible assets under development includes Technical Know how under development.

a) Ageing of Intangible assets under development

	Amo	ounts in Intangib	le assets under d	evelopment for	
	Less than			More than	
Particulars	one year	1- 2 years	2- 3 years	3 years	Total
Year ended March 31, 2024					
(i) Projects in Progress*	_	_	-	_	-
Year ended March 31, 2023					
(i) Projects in Progress*	1.37	_	_	-	1.37

^{*}The completion schedule is not overdue and the cost has not exceeded compared to its original plan.

(ii) Impairment tests for goodwill

Goodwill is monitored by management at the level of each Cash generating unit (CGU):

	Italy	Belgium	USA			Australia	India	
Particulars	Portables	EPSAC	Pattons	Michigan	Portables	Pulford	Others	Total
March 31, 2024	155.36	358.51	1,012.78	195.13	60.96	269.15	1.23	2,053.12
March 31, 2023	153.80	354.90	997.86	192.26	60.06	272.49	1.23	2,032.60

5 Goodwill and Other intangible assets (Continued...)

(iii) Significant estimate

Key assumptions used for value-in-use calculations

The group tests whether goodwill has suffered any impairment on an annual basis as at March. The recoverable amount of a cash generating unit (CGU) is determined based on value-in-use calculations which require the use of assumptions. The calculations use cash flow projections based on financial budgets approved by management covering a five year period. Cash flows beyond the five year period are extrapolated using the estimated growth rates stated below.

The following table sets out the key assumptions:

	Italy	Belgium	USA			Australia
Particulars	Portables	EPSAC	Pattons	Michigan	Portables	Pulford
Year ended March 31, 2024						
Long term growth rate (%)	2.00	2.00	2.50	2.50	2.50	2.30
Post-tax discount rate (%)	12.00	11.50	12.50	12.50	12.50	12.00
Year ended March 31, 2023						
Long term growth rate (%)	2.00	2.00	3.00	3.00	3.00	2.50
Post-tax discount rate (%)	13.00	13.00	12.50	24.20	23.80	12.00

Management has determined the values assigned to the assumptions as follows:

Assumption	Approach used to determining values
Sales	Average annual growth rate over the explicit forecast period; based on past performance and management's expectations of market development.
Budgeted gross margin	Based on past performance and management's expectations for the future.
Other operating costs	Management forecasts these costs based on the current structure of the business, adjusting for inflationary increases but not reflecting any future restructurings.
Annual capital expenditure	Expected cash costs in the CGUs. This is based on the historical experience of management, and the planned refurbishment expenditure. No incremental revenue or cost savings are assumed in the value-in-use model as a result of this expenditure.
Long-term growth rate	This is the weighted average growth rate used to extrapolate cash flows beyond the budget period. The rates are consistent with forecasts included in industry reports.
Post-tax discount rates	Reflect specific risks relating to the relevant businesses and the countries in which they operate.

The group has considered and assessed reasonably possible changes for key assumptions and have not identified any instances that could cause carrying amount of the above mentioned CGU's to exceed its recoverable amount.

(All amounts are in Millions in INR unless otherwise stated)

6 Financial Assets – Investments (non-current)

(i) Classification of financial assets at amortised cost

The group classifies its financial assets at amortised cost only if both of the following criteria are met:

- * the asset is held within a business model whose objective is to collect the contractual cash flows, and
- * the contractual terms give rise to cash flows that are solely payments of principal and interest.

Financial assets classified at amortised cost comprise trade receivables, loans and other financial assets such as security deposits.

(ii) Classification of financial assets at fair value through other comprehensive income:

Financial assets at fair value through other comprehensive income (FVOCI) comprise:

Equity securities (listed and unlisted) which are not held for trading, and for which the group has irrevocably elected at initial recognition to recognise changes in fair value through OCI rather than profit or loss. These are strategic investments and the group considers this classification to be more relevant.

(iii) Derivatives

Derivatives are only used for economic hedging purposes and not as speculative investments. However, where derivatives do not meet the hedge accounting criteria, they are classified as 'held for trading' for accounting purposes and are accounted for at FVPL. They are presented as current assets or liabilities to the extent they are expected to be settled within 12 months after the end of the reporting period.

The group's accounting policy for cash flow hedges is set out in note 51(p)(i). Refer note 51(f) for other accounting policies relating to financial assets.

		Face Value		
Particulars	No. of Shares	Per Share	March 31, 2024	March 31, 2023
(i) Investment in Equity Instruments (fully paid-up)				
At Fair Value through Other Comprehensive Income				
Quoted				
Lakshmi Machine Works Ltd	50	₹10/-	0.76	0.50
State Bank of India	3,600	₹1/-	2.71	1.89
HDFC Bank Limited* [March 31, 2023: 5000 shares)	25,160	₹1/-	36.44	8.05
Housing Development Finance Corp. Ltd*	-	₹2/-	-	31.53
[March 31, 2023: 12,000 shares)				
Magna Electro Castings Ltd	66,454	₹10/-	28.65	18.48
Rajshree Sugars & Chemicals Ltd	229,000	₹10/-	13.27	8.82
Pricol Ltd	121,172	₹1/-	47.44	25.11
L.G.Balakrishnan & Bros.Ltd	4,992	₹10/-	6.33	3.70
LGB Forge Limited	18,720	₹1/-	0.17	0.16
Elgi Rubber Company Limited	763,700	₹1/-	37.11	22.32
Insurance Australia Group Limited	258	AUD1/-	0.07	0.08
Unquoted				
B.C.C. Caraglio	258	Euro1/-	0.01	0.03
First Energy TN1 Pvt Ltd	1,440,000	₹10/-	14.40	14.40
First Energy 5 Pvt Ltd	670,000	₹10/-	6.70	_
			194.06	135.07
Aggregate amount of quoted investments and market value thereof			172.95	120.64
Aggregate amount of unquoted investments			21.11	14.43

^{*}Upon merger, shares of Housing Development Finance Corporation were exchanged with shares of HDFC Bank Limited in the 1: 1.68 ratio during the year.

(All amounts are in Millions in INR unless otherwise stated)

7 Loans (Non-current)

Particulars	March 31, 2024	March 31, 2023
Loans considered good - Unsecured		
Loans to employees	65.58	61.49
	65.58	61.49
8 Other financial assets (Non-current)		
Derivatives designated as hedges		
Interest rate swap	2.93	1.65
Others		
Security deposits	66.72	63.33
	69.65	64.98
9 Other non-current assets Capital advances	69.60 69.60	57.13 57.13
10 Inventories		
The costs of individual items of inventory are determined on a first-ir Refer Note 51(g) for other accounting policies relating to inventories.		
(a) Raw materials and components*	2,228.62	2,099.42
(b) Work-in-progress	386.70	373.21
(c) Finished goods	2,864.13	3,064.32
(d) Stock-in-trade*	613.56	392.24
(e) Stores and spares and packing materials	82.62	56.57
(f) Loose tools	46.67	37.87
	6,222.30	6,023.63

^{*} Include goods in-transit ₹ 160.24 million and ₹ 148.66 million as on March 31, 2024 and March 31, 2023, respectively.

Notes:

a) The cost of inventories recognised as an expense includes ₹ 46.99 million (March 31, 2023- ₹ 13.88 million) in respect of provision for slow moving inventories and has been reduced by ₹ 51.88 million (March 31, 2023- ₹ 35.43 million) in respect of reversal of such provisions.

b) Raw materials, Work in progress and Finished goods include R&D inventory.

11 Trade receivables

Trade receivables are amounts due from customers for goods sold or services performed in the ordinary course of business and reflect the group's unconditional right to consideration (that is payment is due, only on the passage of time). Trade receivables are recognized initially at the transaction price as they do not contain significant financing components. The group holds the trade receivables with the objective of collecting the contractual cash flows and therefore measures them subsequently at amortised cost using the effective interest method (i.e. EIR is nil), less loss allowance.

For trade receivables, the company applies the simplified approach required by Ind AS 109, which requires expected lifetime losses to be recognized at the initial recognition of receivables.

Particulars	March 31, 2024	March 31, 2023
Unsecured, considered good	6,083.32	5,559.76
Unsecured, credit impaired	83.87	58.03
	6,167.19	5,617.79
Less: Loss allowances (refer 39A(iii)(b))	(136.21)	(110.72)
	6,030.98	5,507.07

Ageing of trade receivables:

		Outstanding for following periods from the due date $% \left\{ 1\right\} =\left\{ 1\right\}$						
		Less than	••	1-2	2-3	More than	Loss	
Particulars	Not due	6 months	to 1 year	years	years	3 years	allowances	Total
As at March 31, 2024								
Undisputed trade receivables - considered good	4,614.79	1,137.80	193.14	79.61	17.43	40.55	(52.34)	6,030.98
Undisputed trade receivables - credit impaired	-	-	3.73	0.45	7.07	4.52	(15.77)	-
Disputed trade receivables – considered good	-	-	-	-	-	-	-	-
Disputed trade receivables – credit impaired	-	7.05	26.75	16.76	1.55	15.99	(68.10)	-
Total trade receivables	4,614.79	1,144.85	223.62	96.82	26.05	61.06	(136.21)	6,030.98
As at March 31, 2023								
Undisputed trade receivables – considered good	4,191.43	1,180.22	94.91	48.91	21.55	22.74	(52.69)	5,507.07
Undisputed trade receivables - credit impaired	-	-	16.65	1.13	7.93	10.69	(36.40)	-
Disputed trade receivables - considered good	-	-	-	-	-	-	-	-
Disputed trade receivables – credit impaired	-	-	0.92	-	-	20.71	(21.63)	-
Total trade receivables	4,191.43	1,180.22	112.48	50.04	29.48	54.14	(110.72)	5,507.07

Note: Loss allowance includes provision of ₹ 52.34 million (March 31, 2023: ₹ 52.69 million) made on account of expected credit loss on trade receivables. Also, for receivables from related parties refer note 43.

(All amounts are in Millions in INR unless otherwise stated)

12 Cash and cash equivalents

Particulars	March 31, 2024	March 31, 2023
(a) Cash on hand	2.00	0.75
(b) Funds in transit	79.19	18.01
(c) Balance with banks		
- In current accounts	776.54	832.56
- In EEFC accounts	79.57	30.48
- In deposit accounts (with original maturity of 3 months or less)	1,357.23	365.53
	2,294.53	1,247.33

There are no repatriation restrictions with regard to cash and cash equivalents as at the end of the reporting period and prior periods.

13 Bank balances other than cash and cash equivalents

- In deposit accounts (with original maturity period of more than 3 months but remaining maturity less of than 12 months)*	5,415.02	2,246.01
- Balance in unclaimed dividend account**	8.79	7.79
- In unspent CSR account (for ongoing projects)***	26.61	9.06
	5,450.42	2,262.86

^{*}Includes margin money deposit of ₹314.70 million and ₹8.35 million as at March 31, 2024 and March 31, 2023, respectively.

**Earmarked for payment of unclaimed dividend.

14 Deposits with financial institutions

Deposits with Housing Development Finance Corp. Ltd. (HDFC Limited)	-	2,192.00
	-	2,192.00

^{*}reclassified to Cash and cash equivalents and Bank balances other than cash and cash equivalents upon merger of Housing Development Finance Corp. Ltd. with HDFC Bank Limited during the year.

15 Loans (Current)

Loans considered good - Unsecured		
Loan to employees	51.46	45.16
	51.46	45.16

^{***}Earmarked for spending on ongoing CSR projects.

16 Other financial assets (Current)

Particulars	March 31, 2024	March 31, 2023
Derivatives not designated as hedges		
Foreign exchange forward contract	15.08	-
Derivatives designated as hedges		
Interest rate swap	1.45	1.10
Others		
Security deposits	8.20	7.57
Interest accrued	177.34	89.35
Others	40.25	26.62
	242.32	124.64

17 Other current assets

Income/refund receivable	21.77	9.99
Prepaid expenses	216.84	219.57
Balance with Government authorities	441.31	432.80
Rent advances	10.48	6.91
Advance to suppliers	143.04	125.63
Others*	38.78	39.77
	872.22	834.67

^{*}Includes assets related to Gratuity fund ₹ 1.11 million and ₹ 1.18 million for the year ended March 31, 2024 and March 31, 2023, respectively.

18 Assets held for sale

Investments in jointly controlled entities		
G3 Industrial Solutions, LLC. (jointly controlled entity of Elgi Compressors USA Inc.)	28.01	-
	28.01	-

In February 2024, the Parent Company's Board of Directors approved the proposal of divestment of the entire stake held by the Company's wholly owned subsidiary, Elgi Compressors USA Inc, in its Joint Venture G3 Industrial Solutions LLC, USA.

The Joint Venture Partners have expressed interest in buying out the share of Elgi Compressors USA Inc in the said entity, as per the operating agreement. The divestment formalities are expected to be completed in the first quarter of next financial year.

The asset held for sale is measured at carrying amount which is lower than fair value less costs to sell.

(All amounts are in Millions in INR unless otherwise stated)

19 Equity share capital

/°\			
(1)	Auth	norised	
(1)	Auu	1011364	

Particulars	Number of shares (in millions)	Amount
Equity shares of ₹1 each		
At March 31, 2022	320.00	320.00
Increase during the year	-	-
At March 31, 2023	320.00	320.00
Increase during the year	-	-
At March 31, 2024	320.00	320.00

(ii) Issued, Subscribed and fully paid up:

Particulars	Number of shares (in millions)	Equity share capital (par value)
Equity shares of ₹1 each		
At March 31, 2022	316.91	316.91
Increase during the year	-	-
At March 31, 2023	316.91	316.91
Increase during the year	-	-
At March 31, 2024	316.91	316.91

Terms and rights attached to equity shares

The Company has one class of equity shares having a par value of ₹ 1/- per share. Each shareholder is eligible for one vote per share held. The dividend proposed by the Board of Directors is subject to the approval of the shareholders in the ensuing Annual General Meeting, except in the case of interim dividend. In the event of liquidation, the equity shareholders are eligible to receive the remaining assets of the Company after distribution of all preferential amounts, in proportion to their shareholding. During the year ended March 31, 2024, the amount of Final dividend per share recognised as distributions to equity shareholders is ₹ 2.00 per share (March 31, 2023: ₹ 1.15 per share).

(iii) Aggregate number and class of shares allotted as fully paid up by way of bonus shares during the period of five years immediately preceding the reporting date:

Particulars	Number of shares (in millions)
Equity shares allotted as fully paid up bonus shares by capitalizing a part of the securities premium during the year ended March 31, 2021	158.46

On September 28, 2020, the Company allotted bonus equity shares of ₹1/- each, credited as fully paid up equity shares to the holders of the existing equity shares of the Company in the proportion of one equity share of the Company for every one existing equity shares of the Company, by way of capitalizing a part of the securities premium account of the Company.

Also, the calculation of basic and diluted earnings per share for all periods presented are adjusted retrospectively for the above-mentioned bonus issue.

19 Equity share capital (Continued...)

(iv) Details of shareholders holding more than 5% shares in the company

	March 31, 2024		March 31, 2023	
Particulars	Number of shares	% holding	Number of shares	% holding
Dark Horse Portfolio Investment Limited	53,386,780	16.85%	53,386,780	16.85%
Mr. Jairam Varadaraj	28,221,616	8.91%	28,221,616	8.91%
Pari Washington India Master Fund, Ltd.	23,592,229	7.44%	25,571,791	8.07%

(v) Details of shareholding of promoters

	March 31	March 31, 2024 March 31, 2023 % (% Change	
Promoter Name	Number of shares	% of total shares	Number of shares	% of total shares	during the year
Jairam Varadaraj	28,221,616	8.91	28,221,616	8.91	-
Anvar Jay Varadaraj	1,925,248	0.61	1,925,248	0.61	-
Varun Jay Varadaraj	1,916,684	0.60	1,916,684	0.60	-
Maya Jay Varadaraj	1,916,648	0.60	1,916,648	0.60	-
Sudarsan Varadaraj	204,984	0.06	204,984	0.06	-
Harsha Varadaraj	80,000	0.03	80,000	0.03	-
Varshini Varadaraj	158,588	0.05	158,588	0.05	-
T Balaji	68,500	0.02	68,500	0.02	-
Dark Horse Portfolio Investment Limited*	53,386,780	16.85	53,386,780	16.85	-
Elgi Ultra Industries Private Limited*	10,310,972	3.25	10,310,972	3.25	-
Elgi Rubber Company Limited	664,160	0.21	664,160	0.21	-
Total	98,854,180	31.19	98,854,180	31.19	-

^{*}Considered as Core investment companies in the group based on the definition specified in 3(1)(v) of the RBI Master directions- Core investment Companies (Reserve Bank) Directions 2016.

(All amounts are in Millions in INR unless otherwise stated)

20 Other equity

Particulars	March 31, 2024	March 31, 2023
Reserves & Surplus		
Capital reserve	181.41	181.41
Securities premium	250.92	250.92
Statutory reserve	5.49	5.49
General reserve	1,162.63	1,162.63
Share options outstanding account	30.27	17.63
Retained earnings	13,945.77	11,433.17
Treasury stock	(300.50)	(97.86)
Other reserves	517.90	441.25
	15,793.89	13,394.64
a) Capital reserve		
Opening balance	181.41	181.41
Additions during the year	-	-
Deductions/adjustments during the year	-	-
Closing balance	181.41	181.41
b) Securities premium		
Opening balance	250.92	250.92
Additions during the year	-	-
Deductions/adjustments during the year	-	-
Closing balance	250.92	250.92
c) Statutory reserve		
Opening balance	5.49	5.49
Additions during the year	-	_
Deductions/adjustments during the year	-	-
Closing balance	5.49	5.49
d) General reserve		
Opening balance	1,162.63	1,162.63
Additions during the year	-	_
Deductions/adjustments during the year	_	_
Closing balance	1,162.63	1,162.63
e) Share options outstanding account		
Opening balance	17.63	12.66
Employee stock option expense (net of forfeiture)	22.19	8.43
Exercise of shares under ESOP scheme	(1.34)	(2.37)
Transfer to retained earnings	(8.21)	(1.09)
Closing balance	30.27	17.63

20 Other equity (Continued...)

Particulars	March 31, 2024	March 31, 2023
f) Retained earnings		
Opening balance	11,433.17	8,101.84
Net profit for the year	3,118.86	3,708.09
Item of other comprehensive income recognised directly in retained earnings		
– Remeasurement of post-employment benefit obligation, net of tax	6.18	(14.52)
 Share of other comprehensive income of joint ventures accounted for using the equity method 	0.10	0.26
-Transfer to retained earnings of gain from treasury shares (net of tax)	12.92	-
-Income tax on gain on exercise of treasury shares	(0.95)	-
-Transfer from share option outstanding account	8.21	1.09
Appropriations: Dividend on equity shares net of dividend distributed to Elgi Employee Stock Option Trust and jointly controlled entities	(632.72)	(363.59)
Closing balance	13,945.77	11,433.17
g) Treasury stock		
Opening balance	(97.86)	(112.74)
Purchase of shares for ESOP scheme	(219.23)	-
Exercise of shares under ESOP scheme	16.59	14.88
Closing balance	(300.50)	(97.86)
h) Other reserves		
FVOCI – Equity instruments		
Opening Balance	99.21	89.91
Change in fair value of equity instruments	49.13	9.30
Closing balance	148.34	99.21
Cash flow hedging reserve		
Opening balance	4.63	(2.26)
Change in fair value of interest rate swap (net of tax) (refer note 39(C) (ii))	(0.38)	6.89
Closing balance	4.25	4.63
Foreign currency translation reserve		
Opening balance	337.41	318.36
Movement during the year	27.90	19.05
Closing balance	365.31	337.41
Total Other reserves	517.90	441.25

(All amounts are in Millions in INR unless otherwise stated)

20 Other equity (Continued...)

Nature and purpose of other reserves

Capital reserve:

Represents the profit of a capital nature which is not available for distribution as dividend.

Securities premium:

Securities premium is used to record the premium on issue of shares. The reserve is utilised in accordance with the provisions of the Companies Act, 2013.

Statutory reserve:

Represents reserve created for statutory purpose not available for distribution as dividend.

General reserve:

This is available for distribution to shareholders.

Retained earnings:

Group's share of cumulative earnings since its formation minus the dividends/capitalisation and earnings transferred to general reserve.

Share options outstanding account:

The share options outstanding account is used to recognise the grant date fair value of options issued to employees under Elgi Equipments Limited Employee Stock Option Plan, 2019.

Treasury stock:

Represents the purchase value of shares of the Company held by Elgi Equipments Limited Employee Stock Option Trust as given below:

Particulars	No. of Shares	Amount
As at March 31, 2023		
Elgi Equipments Limited Employee Stock Option Trust	477,500	97.86
	477,500	97.86
As at March 31, 2024		
Elgi Equipments Limited Employee Stock Option Trust	727,200	300.50
	727,200	300.50

Cash flow hedging reserve:

The cash flow hedging reserve is used to recognise effective portion of gain or losses on derivatives that are designated and qualify as cash flow hedges. Amounts are subsequently reclassified to profit or loss account.

FVOCI equity investments:

The group has elected to recognise changes in the fair value of certain investments in equity securities in other comprehensive income. These changes are accumulated within the FVOCI equity investments reserve within equity. The group transfers amounts from this reserve to retained earnings when the relevant equity securities are derecognised.

Foreign currency translation reserve:

Exchange Differences arising on translation of the foreign operations are recognised in other comprehensive income as described in the accounting policy and accumulated in a separate reserve within equity.

(All amounts are in Millions in INR unless otherwise stated)

21 Borrowings

(a) Borrowings (Non-Current)				
Particulars	Terms of Repayment	Coupon rate	March 31, 2024	March 31, 2023
Secured				
Term Loan				
from Banks				
Foreign Currency Loan				
-AUD	20 equated quarterly installments starting from Oct 27, 2020	90 day AUD-BBR-BBSW + Agreed Spread	185.74	315.72
Unsecured				
from Banks				
-EURO	17 equated quarterly installments starting from April 30, 2023	6 months EURIBOR+Agreed Spread	27.07	89.00
-EURO	8 equated quarterly installments starting from June 30, 2025	12 months EURIBOR+Agreed Spread	134.87	-
Total non-current borrowings			347.68	404.72
Less: Current maturities of long term debt (Note no- 21(b)-below)			(151.81)	(188.59)
Less: Interest accrued but not due on borrowings (Note no- 21(b)-below)			-	-
Non-current borrowings			195.87	216.13

(a) Nature of security:

(i) The term loan of ₹ 185.74 million (AUD 3.45 million) as on March 31, 2024 (₹ 315.72 million i.e AUD 5.75 million as on March 31, 2023) availed by Industrial Air Compressors Pty Limited from Standard Chartered Bank (United Kingdom) is secured by a corporate guarantee issued by the Holding Company with charge created on specific assets of the Holding Company.

Also refer note 46 for value of assets pledged as security.

(All amounts are in Millions in INR unless otherwise stated)

21 Borrowings (Continued...)

(b) Current Borrowings

(b) Current Borrowings				
Particulars	Terms of Repayment	Coupon rate	March 31, 2024	March 31, 2023
Secured				
from Banks				
Lines of credit				
-USD	Payable on Demand	30 day SOFR + Agreed Spread	996.63	599.86
Other facilities				
-EURO	Payable within 360 days with renewal option	EURIBOR + Agreed Spread	2,427.66	2,403.25
Packing Credit				
-INR	Payable within 180 days	REPO rate + Agreed Spread	150.00	300.00
Current maturities of long-term debt			151.81	188.59
Interest accrued and due on Current borrowings			6.02	18.20
Total (A)			3,732.12	3,509.90
Unsecured				
from Banks				
Lines of credit				
-EURO	Payable on Demand	0.8 % to 5%	721.71	751.57
Packing Credit				
-INR	Payable within 180 days	REPO rate + Agreed Spread	940.00	600.00
Interest accrued and due on Current borrowings			14.92	9.48
Total (B)			1,676.63	1,361.05
Total current borrowings (A) + (B)			5,408.75	4,870.95

(a) Nature of security:

(i) The line of credit of ₹ 996.63 million (USD 11.95 million) as on March 31, 2024 (₹ 599.86 million i.e. USD 7.3 million as on March 31, 2023) availed by Elgi Compressors USA Inc. from HSBC (USA) is secured by substantially all the assets of USA subsidiaries and by a corporate guarantee issued by the Holding Company.

(All amounts are in Millions in INR unless otherwise stated)

21 Borrowings (Continued...)

- (ii) The Other facility of ₹1,528.53 million (EUR 17.00 million) as on March 31, 2024 (₹1,513.16 million i.e. EUR 17.00 million as on March 31, 2023) availed by Elgi Compressors Europe SRL from Citi Bank (United Kingdom) and ₹899.13 million (EUR 10.00 million) as on March 31, 2024 (₹890.09 million i.e. EUR 10.00 million as on March 31, 2023) availed from HDFC Bank are secured by a corporate guarantee issued by the Group entity (March 31, 2024) and the Holding Company (March 31, 2023) and a pari passu charge on the specific assets of Holding Company.
- (iii) The Packing credit facility of ₹ 150.00 million as on March 31, 2024 (₹ 300.00 million as on March 31, 2023) availed by Elgi Equipments Limited from State Bank of India are secured by a charge on stocks and receivables of the Holding Company.

Also refer note 46 for value of assets pledged as security.

There are no defaults in the repayments of above borrowings during the current year.

The group has not been declared wilful defaulter by any bank or financial institution or government or any government authority.

Net debt reconciliation

This section sets out an analysis of net debt and the movements in net debt for each of the periods presented.

Particulars	Note	March 31, 2024	March 31, 2023
Non-current Borrowings (including current maturities and interest accrued)	21(a)	347.68	404.72
Current borrowings (including interest accrued)	21(b)	5,256.94	4,682.36
Lease liabilities	3(b)	775.94	680.80
Cash and cash equivalents	12	(2,294.53)	(1,247.33)
Deposits with banks and financial institutions (excluding restricted bank balances)	13,14	(5,415.02)	(4,438.01)
		(1,328.99)	82.54
Reconciliation			
Opening net debt		82.54	1,582.09
Cash flows		(2,024.21)	(2,909.23)
Proceeds from long term borrowings from banks		133.50	89.01
Repayment of long term borrowings to banks		(188.48)	(520.99)
Net short term loans borrowed from banks		581.32	1,772.93
Acquisition/modification of leases (non-cash in nature)		315.46	208.96
Termination of lease contracts		(5.85)	(4.86)
Cash flows arising from payment of lease liabilities		(221.93)	(210.46)
Interest expense		293.44	197.70
Interest paid		(300.18)	(181.21)
Translation difference		5.40	58.60
Closing (net cash)/net debt		(1,328.99)	82.54

(All amounts are in Millions in INR unless otherwise stated)

22 Lease Liabilities

Particulars	March 31, 2024	March 31, 2023
Current (refer note 3(b))	232.87	201.03
Non - Current (refer note 3(b))	543.07	479.77
	775.94	680.80
23 Provisions (Non-current)		
Provision for compensated absences (Refer Note 26(a))	111.81	106.52
Provision for defined benefits (Refer Note 26(a))	69.98	66.03
	181.79	172.55
24 Trade payables		
Due to micro enterprises and small enterprises	510.26	334.11
Due to creditors other than micro enterprises and small enterprises	2,944.02	2,804.14
	3,454.28	3,138.25

Note: For payables to related parties refer note 43.

Ageing of trade payables:

		Outstanding for following periods from the due date of payment					
		Less than	1-2	2-3	More than		
Particulars	Not due	1 year	years	years	3 years	Unbilled	Total
As at March 31, 2024							
Undisputed							
Outstanding dues to micro and small enterprises	502.80	1.43	-	-	-	6.03	510.26
Outstanding dues to others	1,911.17	461.21	13.48	6.53	1.25	550.38	2,944.02
Total trade payables	2,413.97	462.64	13.48	6.53	1.25	556.41	3,454.28
As at March 31, 2023							
Undisputed							
Outstanding dues to micro and small enterprises	325.63	2.48	-	0.05	-	5.95	334.11
Outstanding dues to others	2,056.23	279.06	5.46	2.42	3.83	457.14	2,804.14
Total trade payables	2,381.86	281.54	5.46	2.47	3.83	463.09	3,138.25

25 Other financial liabilities (Current)

Particulars	March 31, 2024	March 31, 2023
Derivatives not designated as hedges		
Foreign exchange forward contracts	-	15.98
Others		
Unclaimed dividends	8.79	7.79
Dealer deposits	35.09	36.11
Employee benefit expenses payable	777.53	756.39
Capital creditors	40.98	28.04
Others	47.29	41.27
	909.68	885.58

26 Provisions (Current)

Provision for warranty	264.83	189.09
Provision for gratuity (refer note 26(a))	22.27	43.18
Provision for compensated absences (refer note 26(a))	88.45	81.88
	375.55	314.15

(i) Information about individual material provisions and significant estimates

Provision for Warranty

Provision is made for estimated warranty claims in respect of products sold which are still under warranty at the end of the reporting period. These claims are expected to be settled in the next financial year and therefore the time value of money not being material, no adjustment has been warranted. Management estimates the provision based on historical warranty claim information and any recent trends that may suggest future claims could differ from historical amounts.

(ii) Movements in provisions

Movements in each class of provision during the financial year, are set out below:

Provision for Warranty		
As at April 1, 2023	189.09	133.51
Additional provisions recognised	264.83	189.09
Amounts utilised/reversed during the year	(189.09)	(133.51)
As at March 31, 2024	264.83	189.09

(All amounts are in Millions in INR unless otherwise stated)

26(a) Employee benefit obligations

(i) Leave obligations

The leave obligations cover the group's liability for earned leave and sick leave.

a) The total provision for compensated absences amounts to ₹ 200.26 million and ₹ 188.40 million for March 31, 2024 & March 31, 2023, respectively.

The provision amount of ₹88.45 million (March 31, 2023 ₹81.88 million) is presented as current, since the group expects to settle the full amount of current leave obligation in the next 12 months.

The above total provision includes sick leave provision amounting to ₹ 22.78 million and ₹ 21.66 million for year ended March 31, 2024 and March 31, 2023, respectively.

Out of the total sick leave provision, the provision amount of ₹ 4.15 million (March 31, 2023 ₹ 4.07 million) is presented as current, calculated based on expected availment by the employees within next 12 months.

(ii) Defined contribution plans

Provident Fund:

The group also has certain defined contribution plans. Contributions are made to provident fund in India for employees at the rate of 12% of basic salary as per regulations. The contributions are made to registered provident fund and social security funds administered by the government of respective geography. The obligation of the group is limited to the amount contributed and it has no further contractual nor any constructive obligation.

Superannuation Fund:

The group contributes a percentage of eligible employees salary towards superannuation fund administered by a fund managed by Life Insurance Corporation of India.

The expense recognised during the period towards defined contribution plan is ₹ 423.02 million (March 31, 2023 – ₹ 329.53 million)

(iii) Post-employment benefit obligations - Gratuity

The group provides for gratuity for employees in India as per the payment of Gratuity Act, 1972. Employees who are in continuous service for a period of 5 years are eligible for gratuity. The amount of Gratuity payable on retirement/termination is the employees last drawn basic salary per month computed proportionately for 15 days salary multiplied for the number of years of service. The gratuity is a funded plan and the group makes contribution to recognised fund in India. The group does not fully fund the liability and maintains a target level of funding to be maintained over a period of time based on estimations of expected gratuity payments.

26(a) Employee benefit obligations (Continued...)

	Present value of obligation	Fair value of plan assets	Total
Particulars	(A)	(B)	(A)-(B)
April 01, 2022	308.75	309.72	(0.97)
Current service cost	24.94		24.94
Interest expense/(income)*	21.52	19.67	1.85
Total amount recognised in profit or loss	46.46	19.67	26.79
Remeasurements			
(Gain)/loss from change in demographic assumptions*	0.24	-	0.24
(Gain)/loss from change in financial assumptions*	(5.22)	1.14	(6.36)
Experience (gains)/losses*	24.50	(0.99)	25.49
Total amount recognised in other comprehensive income	19.52	0.15	19.37
Employer contributions	-	2.63	(2.63)
Benefit payments	(38.15)	(37.59)	(0.56)
March 31, 2023	336.58	294.58	42.00
Gratuity assets grouped under Other Current assets (refer note 17)			1.18
Gratuity liabilities grouped under Current provisions (refer note 26)			43.18
to be construed as gain/(loss) for column 'B'.			
April 01, 2023	336.58	294.58	42.00
Current service cost	27.18	-	27.18
Transfer In/Out*	(1.73)	-	(1.73)
Interest expense/(income)*	25.01	21.58	3.44
Total amount recognised in profit or loss	50.47	21.58	28.89
Remeasurements			
(Gain)/loss from change in financial assumptions*	3.26	0.94	2.32
Experience (gains)/losses*	(13.20)	(3.59)	(9.62)
Total amount recognised in other comprehensive income	(9.95)	(2.65)	(7.30)
Employer contributions	-	42.69	(42.69)
Benefit payments	(37.93)	(38.19)	0.26
March 31, 2024	339.17	318.01	21.16
Gratuity assets grouped under Other Current assets (refer note 17)			1.11
Gratuity liabilities grouped under Current provisions (refer note 26)			22.27

^{*}to be construed as gain/(loss) for column 'B'.

(All amounts are in Millions in INR unless otherwise stated)

26(a) Employee benefit obligations (Continued...)

(iv) Post-employment benefits

The significant actuarial assumptions were as follows

Particulars	March 31, 2024	March 31, 2023
Discount Rate*	7.20%	7.40%
Rate of increase in compensation levels*	6.92%	6.91%
Attrition Rate*	8.45%	8.43%
*represents weighted average rate		
(v) Sensitivity Analysis		
A. Discount Rate + 50 BP		
Defined Benefit Obligation [PVO]	329.76	326.71
B. Discount Rate - 50 BP		
Defined Benefit Obligation [PVO]	346.32	344.05
C. Salary Escalation Rate +50 BP		
Defined Benefit Obligation [PVO]	344.90	342.57
D. Salary Escalation Rate -50 BP		
Defined Benefit Obligation [PVO]	331.01	328.04

The above sensitivity analyses are based on a change in an assumption while holding all other assumptions constant. In practice, this is unlikely to occur, and changes in some of the assumptions may be correlated. When calculating the sensitivity of the defined benefit obligation to significant actuarial assumptions the same method (present value of the defined benefit obligation calculated with the projected unit credit method at the end of the reporting period) has been applied as when calculating the defined benefit liability recognised in the balance sheet.

The methods and types of assumptions used in preparing the sensitivity analysis did not change compared to the prior period.

(vi) Major Category of Plan Assets as a % of total Plan Assets

Funds managed by LIC of India	100.00%	100.00%
-------------------------------	---------	---------

The expected rate of return on assets is determined based on the assessment made at the beginning of the year on the return expected on its existing portfolio, along with the estimated increment to the plan assets and expected yield on the respective assets in the portfolio during the year.

(vii) Risk exposure

The group operates the India Gratuity Plan through a trust fund which invests in Life Insurance Corporation of India.

Asset Volatility: A large portion of the investment made by the LIC is in government bonds and securities and other approved securities. Hence, the group is not exposed to the risk of asset volatility as at the balance sheet date.

Changes in bond yield: A decrease in bond yield will increase plan liabilities, although this will be partially offset by an increase in value of plan's bond holdings.

Inflation Risk: In the pension plans, the pensions in the payment are not linked to inflation, so this is a less material risk.

26(a) Employee benefit obligations (Continued...)

(viii) Defined benefit liability and employer contributions

The weighted average duration of the defined benefit obligation is 7.68 years (March 31, 2023 - 7.50 years).

 $The following payments \ are \ expected \ future \ payments \ (undiscounted) \ of \ defined \ benefit \ obligation \ in \ the \ future \ years.$

Expected contribution to LIC for the next year is ₹ 21.00 Million.

Particulars	March 31, 2024	March 31, 2023
Within next 12 months (next annual reporting period)	89.28	73.74
Between 1 to 2 years	40.63	44.37
Between 2 to 5 years	140.42	146.47
Beyond 5 years	205.50	222.78
Total	475.83	487.36

(ix) Provision for other employee terminal benefits

The group operates defined benefit plans in United Arab Emirates (UAE), Italy and Indonesia under the respective regulatory group framework. The terminal benefits are paid to the employees on termination or completion of their term of employment.

Balance sheet amounts- other employee terminal benefits (UAE, Italy and Indonesia)

Particulars	UAE	Italy	Indonesia	Total
Balance as at the April 1, 2022	22.97	26.23	5.89	55.09
Provided during the year	3.76	21.63	4.11	29.50
Paid during the year	(1.63)	(21.85)	_	(23.48)
Exchange difference	1.98	2.94	_	4.92
Balance as at the March 31, 2023	27.08	28.95	10.00	66.03
Balance as at the April 1, 2023	27.08	28.95	10.00	66.03
Provided during the year	9.14	24.35	1.70	35.19
Paid during the year	(6.16)	(25.40)	_	(31.56)
Exchange difference	0.43	0.27	(0.38)	0.32
Balance as at the March 31, 2024	30.49	28.17	11.32	69.98
Provision for defined benefits - Non-Current (refer note 23)	·			69.98

The above plans are unfunded as on March 31, 2024 and March 31, 2023.

(x) Summary for funded and Unfunded Plan

Particulars	March 31, 2024	March 31, 2023
Funded Plans		
Present value of funded obligations	339.17	336.58
Fair value of plan assets	318.01	294.58
Net Deficit (A)	21.16	42.00
Unfunded Plans (B)	69.98	66.03
Total Deficit (A) + (B)	91.14	108.03

(All amounts are in Millions in INR unless otherwise stated)

27 Income Taxes

(a) Income tax expense		
Particulars	March 31, 2024	March 31, 2023
(a) Income tax expense		
Current tax		
Current tax on profits for the year	1,406.29	1,375.22
Total current tax expense	1,406.29	1,375.22
Deferred tax		
Deferred tax expense/(benefit) for the year	(123.43)	20.39
Total deferred tax expense/(benefit)	(123.43)	20.39
Income tax expense	1,282.86	1,395.61
(b) Reconciliation of tax expense and the accounting profit multiplied by India's tax rate		
Profit before income tax expense	4,401.72	5,103.70
Tax at the Indian tax rate of 25.168% (2021-2022 - 25.168%)	1,107.83	1,284.50
Tax effect of amounts which are not deductible/(taxable) in calculating taxable income:		
Tax effect due to non-taxable income for India tax purposes		
- Corporate social responsibility expenditure and donations	13.05	18.26
- Deduction u/s 24 of IT Act (Income from house property)	(1.61)	(1.34)
- Provision for tax relating to earlier years no longer required	-	(41.40)
- Others	2.87	(1.29)
Deferred tax asset not recognised on accumulated unabsorbed tax losses in overseas subsidiaries	130.61	169.23
Deferred tax asset recognised on unabsorbed losses of a subsidiary and accrued expenses	-	(54.96)
Share of profit of joint ventures picked up net of tax	(13.04)	(6.24)
Effect of differential overseas tax rate*	49.41	47.82
Others	(6.26)	(18.97)
Income tax expense	1,282.86	1,395.61

(c) Undisclosed income

There is no income surrendered or disclosed as income during the current or previous year in the tax assessments under the Income Tax Act, 1961, that has not been recorded in the books of account.

27 Income Taxes (Continued...)

Particulars	March 31, 2024	March 31, 2023
United Arab Emirates (UAE)	0.00%	0.00%
Australia	30.00%	30.00%
Italy	27.50%	27.50%
Belgium	25.00%	25.00%
Brasil	34.00%	34.00%
United State of America (USA)	26.50%	26.50%
b) Income tax assets/liabilities		
Non-current tax assets (Net)	97.41	15.19
Current tax liabilities (Net)	72.92	228.31
Net tax asset/(liability) at the end of the year	24.49	(213.12)
Opening balance	(213.12)	(250.91)
Add: Tax paid (net of refund received)	1,645.97	1,187.04
Add: Tax paid on gain from disposal of assets held for sale recognised as Exceptional items (refer note 49)	-	221.12
Less: Current tax payable for the year	(1,406.29)	(1,375.22)
Less: Current tax payable on gain from treasury shares recognised directly in retained earnings	(0.95)	-
Less: Income tax on other comprehensive income	(1.12)	4.85
Net Current tax asset/(liability) at the end of the year	24.49	(213.12)

(All amounts are in Millions in INR unless otherwise stated)

27 Income Taxes (Continued...)

(c) Deferred tax asset/liabilities

	Deferred tax	c asset (Net)	Deferred tax l	iabilities (Net)
Particulars	March 31, 2024	March 31, 2023	March 31, 2024	March 31, 2023
Depreciation	(0.55)	16.66	267.93	254.95
Right of use assets	(30.47)	(5.92)	108.13	116.78
Foreign exchange forward contracts	(3.80)	4.02	-	-
Fair value gains on Equity instruments	(6.54)	(3.35)	-	-
Set-off of deferred tax assets in relation to:				
Provision for compensated absences	36.37	33.77	-	-
Provision for Warranty	66.43	47.36	-	-
Allowance for doubtful debts	19.88	20.35	(3.73)	(0.78)
Lease liabilities	33.54	6.89	(120.56)	(126.92)
VRS	10.50	8.00	-	-
Accumulated Loss	-	13.17	27.31	-
Accrued expenses	42.96	30.84	(139.13)	-
Unrealised Gain in Stock	137.43	120.09	-	(6.99)
Other timing differences	38.79	19.96	(2.14)	(12.51)
	344.54	311.84	137.81	224.53

The gross movement in the deferred income tax account for the year ended March 31, 2024, March 31, 2023 is as follows,

Particulars	March 31, 2024	March 31, 2023
Net deferred tax (asset)/liability at the beginning of the year	(87.31)	(115.24)
(Credits)/charge in profit and loss relating to temporary differences	(123.43)	20.39
(Credits)/charge in other comprehensive income relating to temporary differences	3.03	6.31
Translation differences	0.98	1.23
Net deferred tax (asset)/liability at the end of the year	(206.73)	(87.31)
Tax losses		
Unused accumulated tax losses for which no deferred tax asset has been recognised	2,906.93	2,374.00
Potential tax benefit at 25% (represents respective country's income tax rate)	726.73	593.50

Deferred tax asset has not been recognized for unused tax losses that were incurred by a subsidiary in Europe due to the lack of convincing evidence that sufficient taxable profit will be available against which the unused tax losses or unused tax credits can be utilised by the entity. They can be carried forward without limitation in time.

Certain subsidiaries of the group have undistributed earnings, which if distributed, would be subject to tax. An assessable temporary difference exists but, no deferred tax liability has been recognised as the parent entity is able to control the timing of the distribution from the subsidiaries. These subsidiaries are not expected to distribute the dividends out of accumulated earnings in the foreseeable future.

28 Other current liabilities

Particulars	March 31, 2024	March 31, 2023
Contract liabilities	375.61	334.12
Statutory payable	205.45	211.09
Rental advances received	0.10	1.50
Other liabilities	4.71	26.09
	585.87	572.80

29 Revenue from operations

The accounting policy for revenue from operations is as follows:

(a) Sale of products

The group manufactures and sells a range of air compressors, automotive equipments and related parts. Sales are recognised when control of the product has transferred, being when the products are delivered to the customers and there are no unfulfilled obligations that could affect the customer's acceptance of products. Delivery occurs when the products have been shipped from the warehouse to the specific location in case of domestic sales and when a bill of lading is generated in case of exports, the risk of obsolescence and loss have been transferred to the customer and either the customer has accepted the product in accordance with the sales contract, the acceptance provision has lapsed, or the group has objective evidence that all criteria for acceptance have been satisfied. Where the group sells goods and also has transportation obligation and where the control of the goods get transferred first, the sale of goods and transportation is treated as separate performance obligation. The group's obligation to repair/replace faulty product under the standard warranty terms is recognised as a provision. See note no 26. A receivable is recognised when the goods are delivered as this is the point in time that the consideration is unconditional because only the passage of time is required before the payment is due. The credit facility is as per standard industry terms, thus there is no significant financing component.

(b) Sale of services

The performance obligation under service contract are installation, maintenance and other ancillary services set forth in the contracts. Revenue from rendering of services is recognised over a period of time by reference to the stage of completion as the customer simultaneously receives and consumes the benefit provided by the group's performance as the group performs. In case of transportation revenue, the group recovers cost of transportation from the customers. The cost is either billed separately in the invoice or included in the total transaction price. Where the transaction price is inclusive of cost of transportation, the group splits the transaction price into Sale of product and Sale of services. Revenue from Annual maintenance contracts are recognized over the period of the contract. The cost pertaining to unfulfilled performance obligations is deferred and recognized over the contract period. Payment for the service rendered is made as per the credit terms in the agreements with the customers. The credit period is as per industry standards, thus there is no significant financing component.

Refer Note 51(q) for other accounting policies relating to revenue.

(All amounts are in Millions in INR unless otherwise stated)

29 Revenue from operations (Continued...)

Particulars	March 31, 2024	March 31, 2023
Revenue from contracts with customers		
The group derives following types of revenue: Sale of products	29,923.65	28,070.54
Sale of services	2,099.78	2,149.01
Other operating revenues	154.21	187.43
Total	32,177.64	30,406.98

- a) The group has disaggregated revenue from contracts with customers for the year ended March 31, 2024 and March 31, 2023 by nature of product and geography. The group believes that disaggregation best depicts how the nature and cash flows are effected by industry, market and other economic factors. Refer note 41 Segment information for information related to disaggregation of revenue.
- b) Revenue recognised for the year ended March 31, 2024 from opening balance of contract liabilities is ₹ 266.29 million (March 31, 2023: ₹ 206.73 million).
- c) In respect of remaining performance obligations, the disclosure towards allocation of transaction price do not arise as the contracts that have an original expected duration of more than one year are not significant.

30 Other income

	549.90	672.15
Miscellaneous income (net)	23.74	121.29
Net gain on foreign currency transaction and translation (other than considered as finance cost)	10.36	200.59
Rental receipts	19.67	17.04
Profit on sale of assets	65.51	118.22
Dividend income*	0.95	0.71
Interest income - Others	15.23	12.96
Interest income - Bank Deposits	414.44	201.34

^{*}All dividends from equity investments designated at FVOCI relate to investments held at the end of reporting period.

There were no investments derecognised during the reporting period.

31 Cost of material consumed

Opening stock of raw materials*	2,067.03	1,676.37
	<u> </u>	
Purchases	12,189.21	12,661.51
	14,256.24	14,337.88
Less:		
Inventory of materials at the end of the year*	2,180.12	2,067.03
	12,076.12	12,270.85

^{*}Excluding R & D inventory.

32 Purchases of stock-in-trade

Particulars	March 31, 2024	March 31, 2023
Oil	382.80	352.33
Others*	3,227.28	3,478.53
	3,610.08	3,830.86

^{*}considers of numerous items which are individually insignificant.

33 Changes in inventories of finished goods, work-in-progress and stock-in-trade

Opening inventory*		
-Finished goods	3,045.35	2,367.62
-Work-in-progress	368.42	320.33
-Stock- in-trade	392.24	350.21
Closing inventory*		
-Finished goods	2,851.80	3,045.35
-Work-in-progress	381.33	368.42
-Stock-in-trade	613.56	392.24
	(40.68)	(767.85)
Add/(Less): Foreign currency translation difference	43.76	-
	3.08	(767.85)

^{*}Excluding R & D inventory.

34 Employee benefits expense

	6,549.14	5,718.93
Staff welfare expenses	420.39	344.34
Employee stock option expense (refer note 47)	20.00	6.80
Voluntary Retirement scheme (VRS)	27.17	26.81
Post employment pension benefits (refer note 26(a))	35.19	29.50
Gratuity (Refer note 26(a))	28.89	26.79
Contribution to Provident fund, Social security funds & Superannuation scheme	423.02	329.53
Salaries, wages and bonus	5,594.48	4,955.16

35 Finance costs

Interest expenses (other financing arrangements)	51.21 16-	4.22
Interest expenses (relating to lease liabilities)	12.23 33	3.48

36 Depreciation and amortisation expense

Particulars	March 31, 2024	March 31, 2023
Depreciation of property, plant and equipment	456.89	462.69
Depreciation on investment properties	-	0.02
Depreciation of right of use assets	233.93	213.47
Amortisation of intangible assets	75.65	101.02
	766.47	777.20
37 Other expenses		
Packing & forwarding	320.29	291.08
Consumption of stores	141.01	133.96
Tools consumed	87.43	75.01
Commission	288.94	286.80
Repairs and maintenance		
-Building	78.22	52.49
-Plant and machinery	138.92	141.02
-Others	142.76	164.68
Communication expenses	63.58	54.54
Power and fuel	265.30	245.07
Transport charges	866.52	1,054.77
Travelling & conveyance	394.26	364.17
Insurance	92.81	87.65
Advertisement & publicity	229.28	201.52
Printing and stationery	30.29	32.90
Research & development material cost	80.09	48.22
After sales expenses	483.32	418.27
Factory expenses	35.54	32.89
Rates and taxes	29.96	35.93
Payment to the auditors (refer note 37(a))	10.13	8.41
Subscription & membership	21.94	15.51
CSR expenses	51.98	35.40
Donations	-	37.17
Rent	100.87	78.49
Legal and consultancy charges (refer note 47)	717.35	707.01
Contract staffing	130.51	158.04
Directors' sitting fees	1.92	1.70
Bank charges	46.50	43.70
Assets condemned & written off/loss on sale of assets	-	2.14
Bad debts and loss allowances	36.22	34.58
Miscellaneous expenses	193.36	183.28
	5,079.30	5,026.40

37 (a) Details of payment to auditors

Particulars	March 31, 2024	March 31, 2023
Payment to auditors		
-Audit fees	6.00	6.00
-Limited review	1.50	1.50
-Certification services	0.70	0.50
-Other audit related services	1.40	-
-Reimbursement of out of pocket expenses	0.53	0.41
	10.13	8.41

38 Fair value measurements

Financial instruments by category

	March 31, 2024			2023		
Particulars	FVTPL	FVOCI	Amortised cost	FVTPL	FVOCI	Amortised cost
Financial assets						
Investments						
-Equity instruments*	-	194.06	-	-	135.07	_
Loans	_	_	117.04	_	_	106.65
Trade receivables	_	-	6,030.98	_	-	5,507.07
Cash and other bank balances	_	_	7,744.95	_	_	3,510.19
Deposits with financial institutions	_	_	-	_	_	2,192.00
Derivatives not designated as hedges						
-Foreign exchange forward contracts	15.08	_	_	_	_	_
Security deposits	_	_	74.92	_	_	70.90
Derivatives designated as hedges						
-Interest rate swap	-	4.38	-	_	2.75	_
Others	-	-	217.59	-	-	115.97
Total financial assets	15.08	198.44	14,185.48	_	137.82	11,502.78
Financial liabilities						
Borrowings	-	-	5,604.62	_	-	5,087.08
Trade payables	_	_	3,454.28	-	_	3,138.25
Dealer deposits	_	-	35.09	-	-	36.11
Derivatives not designated as hedges						
-Foreign exchange forward contracts	-	_	-	15.98	_	_
Employee benefit expenses payable	_	_	777.53	_	_	756.39
Others	_	_	97.06	_	_	77.10
Total financial liabilities	-	-	9,968.58	15.98	-	9,094.93

^{*}The equity shares which are not held for trading and for which the group has made irrevocable election at initial recognition to recognise the changes in fair value through Other Comprehensive Income (OCI) rather than profit or loss as these are strategic investments and the group considered this to be more relevant.

(All amounts are in Millions in INR unless otherwise stated)

38 Fair value measurements (Continued...)

(i) Fair value hierarchy

This section explains the judgements and estimates made in determining the fair values of the financial instruments that are (a) recognised and measured at fair value and (b) measured at amortised cost and for which fair values are disclosed in the financial statements. To provide an indication about the reliability of the inputs used in determining fair value, the group has classified its financial instruments into the three levels prescribed under the accounting standard. An explanation of each level follows underneath the table.

Financial assets and liabilities measured at fair value - recurring fair value measurements

As at March 31, 2024	Notes	Level 1	Level 2	Level 3	Total
Financial assets					
Financial Investments at FVTPL:					
Derivatives not designated as hedges					
-Foreign exchange forward contracts	16	_	15.08	-	15.08
Financial Investments at FVOCI:					
Quoted Equity Investments	6	172.95	_	_	172.95
Unquoted Equity Investments	6	_	_	21.11	21.11
Derivatives designated as hedges					
-Interest rate swap	8, 16	-	4.38	-	4.38
Total financial assets		172.95	19.46	21.11	213.52

Assets and liabilities which are measured at amortised cost for which fair values are disclosed

As at March 31, 2024	Notes	Level 1	Level 2	Level 3	Total
Financial assets					
Loans					
-Loans to employees	7, 15	_	_	117.04	117.04
Security deposits	8, 16	_	_	74.92	74.92
Total financial assets		_	_	191.96	191.96
Financial Liabilities					
Borrowings	21 (a)	_	_	5,604.62	5,604.62
Total financial liabilities		_	-	5,604.62	5,604.62

Financial assets and liabilities measured at fair value - recurring fair value measurements

As at March 31, 2023	Notes	Level 1	Level 2	Level 3	Total
Financial assets					
Financial Investments at FVOCI:					
Quoted Equity Investments	6	120.64	_	_	120.64
Unquoted Equity Investments	6	_	_	14.43	14.43
Derivatives designated as hedges					
-Interest rate swap	8, 16	_	2.75	_	2.75
Total financial assets		120.64	2.75	14.43	137.82
Financial liabilities					
Derivatives not designated as hedges					
Foreign exchange forward contracts	25	_	15.98	_	15.98
Total financial liabilities		_	15.98	_	15.98

(All amounts are in Millions in this unless otherwise stated)

38 Fair value measurements (Continued...)

Assets and liabilities which are measured at amortised cost for which fair values are disclosed

As at March 31, 2023	Notes	Level 1	Level 2	Level 3	Total
Financial assets					
Loans					
-Loans to employees	7,15	-	_	106.65	106.65
Security deposits	8,16	-	_	70.90	70.90
Total financial assets		-	_	177.55	177.55
Financial Liabilities					
Borrowings	21 (a)	-	_	5,087.08	5,087.08
Total financial liabilities		_	_	5,087.08	5,087.08

Level 1: Level 1 hierarchy includes financial instruments measured using quoted prices. This consists of listed equity instruments, that have quoted price. The fair value of all equity instruments which are traded in the stock exchanges is valued using the closing price as at the reporting period.

Level 2: The fair value of financial instruments that are not traded in an active market (for example, over-the-counter derivatives) is determined using valuation techniques which maximise the use of observable market data and rely as little as possible on entity-specific estimates. If all significant inputs required to fair value an instrument are observable, the instrument is included in level 2.

Level 3: If one or more of the significant inputs is not based on observable market data, the instrument is included in level 3. Investment in unquoted equity instrument (First Energy TN1 Pvt Ltd and First Energy 5 Pvt Ltd), pursuant to power purchase arrangement, is determined to have cost as an appropriate measure of fair value due to restriction to sell at face value.

There are no transfers between level 1, level 2 and level 3 during the year.

The group's policy is to recognise transfers into and transfers out of fair value hierarchy levels as at the end of the reporting period.

(ii) Valuation technique used to determine fair value

Specific valuation techniques used to value financial instruments include:

- the use of quoted market prices or dealer quotes for similar instruments
- the fair value of forward foreign exchange contracts is determined using forward exchange rates at the balance sheet date
- the fair value of the remaining financial instruments is determined using discounted cash flow analysis.

(iii) Fair value of financial assets and liabilities measured at amortised cost

	March 31, 20	24	March 31, 20	23
Particulars	Carrying amount	Fair value	Carrying amount	Fair value
Financial assets				
Loans				
Loans to employees	117.04	117.04	106.65	106.65
Security deposits	74.92	74.92	70.90	70.90
Total financial assets	191.96	191.96	177.55	177.55
Financial Liabilities				
Borrowings	5,604.62	5,604.62	5,087.08	5,087.08
Total financial liabilities	5,604.62	5,604.62	5,087.08	5,087.08

38 Fair value measurements (Continued...)

The carrying amounts of trade receivables, trade payables, dealer deposits, cash and cash equivalents, deposits with financial institutions, borrowings and other current financial liabilities and financial assets are considered to be the same as their fair values, due to their short-term nature and in the case of borrowings due to fact that they are subject to variable rate of interest.

The fair values for loans to employees were calculated based on cash flows discounted using a current lending rate. They are classified as level 3 fair values in the fair value hierarchy due to the inclusion of unobservable inputs including counterparty credit risk. The deposits are payable on demand and hence their carrying amount is considered as fair value. The borrowings carry a variable rate of interest and hence their carrying amount is considered as fair value.

For financial assets and liabilities that are measured at fair value, the carrying amounts are equal to the fair values.

For equity instruments measured at FVOCI whose fair value measurement was performed using unobservable inputs (Level 3), the reconciliation from opening balance to closing balance and relationship between such unobservable inputs and fair value has not been disclosed considering that the carrying amount of such instruments is not significant.

39 Financial risk management

The group's activities expose it to market risk, liquidity risk and credit risk.

This note explains the group's exposure to financial risks and how these risks could affect the group's future financial performance. Current years profit and loss information has been included where relevant to add further context.

Risk	Exposure arising from	Measurement	Management
Credit risk	Cash and cash equivalents, deposit with financial institutions, trade receivables, derivative financial instruments, financial assets measured at amortised cost.	Ageing analysis, Credit ratings	Diversification of bank/Financial institutions deposits, credit limits and letters of credit.
Liquidity risk	Borrowings and other liabilities	Rolling cash flow forecasts	Availability of committed credit lines and borrowing facilities
Market risk-foreign exchange	Recognised financial assets and liabilities not denominated in Indian rupee (INR)	Cash flow forecasting Sensitivity analysis	Foreign exchange forward contracts
Market risk-Interest rate	Long term borrowings at Variable rates	Sensitivity analysis	Interest rate swaps
Market risk-security prices	Investments in equity securities	Sensitivity analysis	Portfolio Diversification

The group's risk management is carried out by treasury department under policies approved by the board of directors. Group's treasury identifies, evaluates and hedges financial risks in close co-operation with the group's operating units. The board provides written principles for overall risk management, as well as policies covering specific areas, such as foreign exchange risk, interest rate risk, credit risk, use of derivative financial instruments and non-derivative financial instruments, and investment of excess liquidity.

Where all relevant criteria are met, hedge accounting is applied to remove the accounting mismatch between the hedging instrument and hedged item. This will effectively result in recognising interest expense at the fixed interest rate for the hedged floating rate loans.

39 Financial risk management (Continued...)

(A) Credit risk

Credit risk arises from cash and cash equivalents, favourable derivative financial instruments and deposits with banks and financial institutions, as well as credit exposures to customers including outstanding receivables.

(i) Credit risk management

Credit risk is managed at individual company level. In relation to banks and financial institutions, only high rated banks/institutions are accepted.

The group assesses the credit quality of the customer, taking into account its financial position, past experience and other factors. Individual risk limits are set based on internal and external ratings in accordance with the limits set by the Company. The finance function consists of a separate team who assess and maintain an internal credit rating system. The compliance with the credit limits by customers is regularly monitored by the finance function.

(ii) Security

For some trade receivables, the group may obtain security in the form of guarantees, deeds of undertaking or letter of credit, which can be called upon if counter party is in default under the terms of the agreement.

(iii) Impairment of financial assets

The group assigns the following internal credit ratings to each class of financial assets based on the assumptions, inputs and factors specific to the class of the financial asset. The group provides for expected credit loss based on the following:

			Basis for recognition of expected credit loss provision		
Internal rating	Category	Description of category	Cash & Investments	Loans and deposits	Trade receivables
C1	High quality assets, negligible credit risk	Assets where the counter- party has strong capacity to meet the obligations and where the risk of default is	12-month expected credit losses	12-month expected credit losses	Life-time expected credit losses (simplified approach)
C2	Doubtful assets, credit impaired	Assets are written off when there is no reasonable expectation of recovery, such as a debtor declaring bankruptcy or failing to engage in a repayment plan with the group. Where loans or receivables have been written off, the group continues to engage in enforcement activity to attempt to recover the receivable due. Where recoveries are made, these are recognised in profit or loss.		Asset is written off	

39 Financial risk management (Continued...)

For the years ended March 31, 2024 and March 31, 2023

a) Expected credit loss for loans, security deposits and investments

The group's investments and deposits at amortized cost are considered to have low credit risk since they have a low risk of default and the issuer has a strong capacity to meet its contractual cash flow obligations in the near term.

For loans to related parties and employees, the group considers the probability of default upon initial recognition of loan and whether there has been a significant increase in credit risk on an ongoing basis throughout each reporting period. To assess whether there is a significant increase in credit risk, the group compares the risk of a default occurring on the loan as at the reporting date with the risk of default as at the date of initial recognition. It considers available reasonable and supportive forwarding-looking information. The following indicators are considered:

- · internal credit rating
- actual or expected significant adverse changes in business, financial or economic conditions that are expected to cause a significant change to the borrower's ability to meet its obligations
- · actual or expected significant changes in the operating results of the borrower
- · significant increases in credit risk on other financial instruments of the same borrower
- macroeconomic information (such as market interest rates or growth rates)

The resultant internal credit rating for loans, deposits and investments is C1. The entity estimates that the 12-month expected credit loss in this scenario and the estimated gross carrying amount at default to be immaterial and hence there is no expected credit loss recognised for the year ended March 31, 2024 and March 31, 2023.

b) Expected credit loss for trade receivables under simplified approach

Customer credit risk is managed by the group based on the groups' established policy, procedures and control relating to customer credit risk management. Credit quality of a customer is assessed based on an on an internal credit rating system. Outstanding customer receivables are regularly monitored and assessed for its recoverability.

An impairment analysis is performed at each reporting date, where receivables are grouped into homogenous credit groups and assessed for impairment. The maximum exposure to credit risk at the reporting date is the carrying value of each class of financial assets disclosed in Note 11. The Company evaluates the concentration of risk with respect to trade receivables as low, as its customers has sufficient capacity to meet the obligations and the risk of default is negligible.

The expected loss rates are based on the payment profiles of sales over a period of 24 months before the reporting date and the corresponding historical credit losses experienced within this period. The historical loss rates are adjusted to reflect current and forward-looking information on macroeconomic factors affecting the ability of the customers to settle the receivables if any.

Trade receivables and contract assets are written off where there is no reasonable expectation of recovery. Indicators that there is no reasonable expectation of recovery include, amongst others, the failure of a debtor to engage in a repayment plan with the group, and a failure to make contractual payments for a period of greater than 720 days past due and the same is considered as credit impaired.

Impairment losses on trade receivables are presented as loss allowances under other expenses. Subsequent recoveries of amounts previously written off are credited against the same line item.

The group has computed the expected credit loss allowance for trade receivables based on a provision matrix. The provision matrix takes into account historical credit loss experience and adjusted for forward-looking information.

39 Financial risk management (Continued...)

			Overdu	e by/past du	ie by		
	-	Less than	3 to 6	6 months		More than	
Particulars	Not due	3 months	months	to 1 year	1- 2 years	2 years	Tota
As At March 31, 2024							
Gross carrying amount – trade receivables	4,614.79	871.73	273.12	223.62	96.82	87.11	6,167.19
Expected loss rate	0.0%	0.3%	0.8%	1.9%	9.0%	39.2%	
Expected credit losses (Loss allowance provision)	_	2.94	2.19	4.32	8.72	34.17	52.34
Loss Allowance - Credit Impaired	_	7.05	_	30.48	17.21	29.13	83.87
Total Loss allowance provision	-	9.99	2.19	34.80	25.93	63.30	136.2
Carrying amount of Trade receivables (net of credit loss allowance)	4,614.79	861.74	270.93	188.82	70.89	23.81	6,030.98
As At March 31, 2023							
Gross carrying amount – trade receivables	4,191.43	903.01	277.21	112.48	50.04	83.62	5,617.79
Expected loss rate	0.0%	0.1%	0.1%	1.3%	12.2%	53.0%	
Expected credit losses (Loss allowance provision)	-	0.62	0.19	1.51	6.08	44.29	52.69
Loss Allowance – Credit Impaired	_	_	_	17.57	1.13	39.33	58.03
Total Loss allowance provision	-	0.62	0.19	19.08	7.21	83.62	110.72
Carrying amount of Trade receivables (net of credit loss allowance)	4,191.43	902.39	277.02	93.40	42.83	-	5,507.0

Loss allowance on April 01, 2022	
Changes in loss allowance	10.47
Loss allowance on March 31, 2023	110.72
Changes in loss allowance	25.49
Loss allowance on March 31, 2024	136.21

(B) Liquidity risk

Prudent liquidity risk management implies maintaining sufficient cash and marketable securities and the availability of funding through an adequate amount of committed credit facilities to meet obligations when due and to close out market positions. Due to the dynamic nature of the underlying businesses, Group's treasury maintains flexibility in funding by maintaining availability under committed credit lines. Management monitors rolling forecasts of the group's liquidity position (comprising the undrawn borrowing facilities below) and cash and cash equivalents on the basis of expected cash flows.

(All amounts are in Millions in INR unless otherwise stated)

39 Financial risk management (Continued...)

(i) Financing arrangements

The group had access to the following undrawn borrowing facilities at the end of the reporting period:

Particulars	March 31, 2024	March 31, 2023
Floating rate		
Expiring within one year (including other facilities)	3,553.17	3,439.98

The credit facility sanctioned by the banks are subject to renewal every year.

Subject to the continuance of satisfactory credit ratings, the bank loan facilities may be drawn at any time and can be renewed for further period of 1 year.

(ii) Maturities of financial liabilities

The tables below analyse the group's financial liabilities into relevant maturity groupings based on their contractual maturities for:

- a) all non-derivative financial liabilities, and
- b) net and gross settled derivative financial instruments for which the contractual maturities are essential for an understanding of the timing of the cash flows.

The amounts disclosed in the table are the contractual undiscounted cash flows. Balances due within 12 months equal their carrying balances as the impact of discounting is not significant. For interest rate swaps the cash flows have been estimated using forward interest rate applicable at the end of the reporting period.

Contractual maturities of financial liabilities:

Particulars	Less than 3 months	3 months to 6 months	6 months to 1 year	Between 1 and 2 years	Between 2 and 5 years	Total
March 31, 2024						
Non-derivatives						
Borrowings	2,755.92	881.71	1,771.12	128.06	67.81	5,604.62
Lease liabilities	61.59	54.75	116.53	297.38	245.69	775.94
Trade payables	3,454.28	-	_	-	-	3,454.28
Other financial liabilities	909.68	_	_	_	_	909.68
Total non-derivative liabilities	7,181.47	936.46	1,887.65	425.44	313.50	10,744.52
March 31, 2023						
Non-derivatives						
Borrowings	1,788.03	990.60	2,092.32	152.99	63.14	5,087.08
Lease liabilities	52.19	48.94	99.90	245.74	234.03	680.80
Trade payables	3,138.25	-	_	-	-	3,138.25
Other financial liabilities	869.60	-	_	_	-	869.60
Total non-derivative liabilities	5,848.07	1,039.54	2,192.22	398.73	297.17	9,775.73
Derivatives (Net settled)*	10.77	5.21	_	-	_	15.98
Total derivative liabilities	10.77	5.21	_	_	_	15.98

39 Financial risk management (Continued...)

(C) Market risk

(i) Foreign currency risk

The group operates internationally and a portion of the business is transacted in several currencies and consequently the group is exposed to foreign exchange risk arising from foreign currency transactions, primarily with respect to the USD, EUR,AUD,BRL. Foreign exchange risk arises from future commercial transactions and recognised assets and liabilities denominated in a currency that is not the company's functional currency (INR). The risk is measured through a forecast of highly probable foreign currency cash flows.

Amounts in million in respective currency

		Mar	ch 31, 20	24			Mar	ch 31, 20)23	
Particulars	USD	EUR	AUD	BRL	RMB	USD	EUR	AUD	BRL	RMB
Financial assets										
Trade receivables	1.72	1.07	0.65	6.08	-	6.88	5.49	0.77	8.43	-
Loans (including accrued interest)	8.82	_	_	5.02	-	7.38	_	_	9.91	_
Cash and cash equivalents	0.95	_	_	_	-	0.37	_	_	_	_
Net exposure to foreign currency risk (assets)	11.49	1.07	0.65	11.10	-	14.63	5.49	0.77	18.34	-
Financial liabilities										
Trade payables	0.93	4.49	0.42	0.02	9.58	0.50	0.63	0.25	0.15	6.49
Net exposure to foreign currency risk (liabilities)	0.93	4.49	0.42	0.02	9.58	0.50	0.63	0.25	0.15	6.49

Sensitivity

The sensitivity of profit or loss to changes in the exchange rates arises mainly from foreign currency denominated financial instruments. Amounts in brackets represents loss.

	Impact on pro	fit after tax
Particulars	March 31, 2024	March 31, 2023
USD sensitivity		
Functional currency/USD Increases by 5%	32.95	43.44
Functional currency/USD decreases by 5%	(32.95)	(43.44)
EURO sensitivity		
Functional currency/EURO Increases by 5%	(11.52)	16.19
Functional currency/EURO decreases by 5%	11.52	(16.19)
AUD sensitivity		
Functional currency/AUD Increases by 5%	0.47	1.07
Functional currency/AUD decreases by 5%	(0.47)	(1.07)
BRL sensitivity		
Functional currency/BRL Increases by 5%	6.90	11.05
Functional currency/BRL decreases by 5%	(6.90)	(11.05)
RMB sensitivity		
Functional currency/RMB Increases by 5%	(4.14)	(2.90)
Functional currency/RMB decreases by 5%	4.14	2.90

The above sensitivity has been computed assuming there is no change in functional currency to INR.

(All amounts are in Millions in INR unless otherwise stated)

39 Financial risk management (Continued...)

(ii) Cash flow and Fair value interest rate risk

The group's main interest rate risk arises from long term borrowings with variable rates, which exposes the group to cash flow interest rate risk. During the year ended March 31, 2024 and March 31, 2023, the groups borrowings at variable rate are mainly denominated in USD and AUD.

The group's fixed rate borrowings are carried at amortised cost. They are therefore not subject to interest rate risk as defined in Ind AS 107, since neither the carrying amount nor the future cash flows will fluctuate because of a change in the market interest rate.

At the end of the reporting period the group has following variable rate long term borrowings and interest rate swap contracts outstanding,

	March 31, 2024		March 31, 2023	
	Weighted average		Weighted average	
Particulars	interest rate	Amount	interest rate	Amount
Term Loan - Variable rate borrowings				
-EUR	5.00%	134.87	4.01%	89.00
-AUD	5.65%	185.74	3.93%	315.72
Interest rate swap				
-AUD	4.45%	(185.74)	4.45%	(315.72)
		134.87		89.00

The analysis for maturities of borrowings is provided in the note no 39 B(ii) above.

Sensitivity

Profit or loss is sensitive to higher/lower interest expenses from borrowings as the result of change in interest rate.

	Impact on Pro	ofit after tax	Impact on othe of eq	•
Particulars	March 31, 2024	March 31, 2023	March 31, 2024	March 31, 2023
Interest rate increase by 50 basis points*	(0.49)	(0.32)	2.21	(0.05)
Interest rate decrease by 50 basis points*	0.49	0.32	(2.21)	0.05

^{*}Holding all other variables constant

Impact of Hedging activities:

a) Disclosure of effects of hedge accounting of Interest rate swap on financial position:

Particulars	March 31, 2024	March 31, 2023
Type of hedge & risk	Cash Flow Hedge - Interest rate risk	Cash Flow Hedge - Interest rate risk
Nominal Value		
-Assets	185.74	315.72
-Liabilities	_	_
Carrying amount of hedging Instrument		
-Assets	4.38	2.75
-Liabilities	-	_
Maturity Date	August 2018 – July 2025	August 2018 – July 2025
Hedge ratio	1:1	1:1
Rate	4.45%	4.45%
Change in fair value of hedged item (net of tax)	2.34	6.48
Change in value of hedging instrument used as	(2.34)	(6.48)
basis for recognising hedge ineffectiveness	(2.54)	(0.40)

39 Financial risk management (Continued...)

Hedge effectiveness:

Hedge effectiveness is determined at the inception of the hedge relationship, and through periodic prospective effectiveness assessments to ensure that an economic relationship exists between the hedged item and hedging instrument.

The group enters into interest rate swaps that have similar critical terms as the hedged item, such as reference rate, reset dates, payment dates, maturities and notional amount. The group does not hedge 100% of its loans; therefore, the hedged item is identified as a proportion of the outstanding loans up to the notional amount of the swaps. As all critical terms matched during the year, there is economic relationship.

Hedge ineffectiveness for interest rate swaps may occur due to:

- the credit value/debit value adjustment on the interest rate swaps which is not matched by the loan, and
- · differences in critical terms between the interest rate swaps and loans.

There was no recognised ineffectiveness during financial year ended March 31, 2024 or March 31, 2023 in relation to interest rate swaps.

Refer table below in relation to disclosures of effect of hedge accounting on financial performance.

(b) Disclosure of effect of hedge accounting on financial performance:

Interest rate swap	March 31, 2024	March 31, 2023
Cash flow hedging reserve		
Opening balance	4.63	(2.26)
Add: Changes in fair value of interest rate swaps	2.34	6.48
Less: Amounts of (gain)/loss reclassified to profit or loss	(2.88)	3.37
Less: Deferred tax asset relating to above (net)	0.16	(2.96)
Closing balance	4.25	4.63

(ii) Price risk

The group's exposure to equity securities price risk arises from investments held by the group and classified in the balance sheet as fair value through OCI.

To manage its price risk arising from investments in equity securities, the group diversifies its portfolio. Diversification of the portfolio is done in accordance with the limits set by the group.

The majority of the group's equity instruments are publicly traded and are included in the Nifty 50 index.

Sensitivity

The table below summarises the impact of increases/decreases of the index on the group's equity and total comprehensive income for the period. The analysis is based on the assumption that the equity index had increased by 5% or decreased by 5% with all other variables held constant, and that all the group's equity instruments moved in line with the index.

	Impact on other components of equity		
Particulars	March 31, 2024	March 31, 2023	
NSE Nifty 50 – increase 5%	7.61	5.31	
NSE Nifty 50 - decrease 5%	(7.61)	(5.31)	

Other components of equity would increase/decrease as a result of gains/losses on equity securities classified as fair value though other comprehensive income.

(All amounts are in Millions in INR unless otherwise stated)

40 Capital management

(a) Risk management

The group's objectives when managing capital are to

- safeguard their ability to continue as a going concern, so that they can continue to provide returns for shareholders and benefits for other stakeholders, and
- · maintain an optimal capital structure to reduce the cost of capital.

Consistent with others in the industry, the group monitors capital on the basis of the following ratio:

Net debt (total borrowings and lease liabilities net of cash and cash equivalents and deposits with Banks and Financial Institutions) divided by Total 'equity' (as shown in the balance sheet).

The above mentioned ratio of the group is as follows:

Particulars	March 31, 2024	March 31, 2023
Net debt (refer note 21)	_*	82.54
Total equity	16,110.80	13,711.55
Net debt to equity ratio	0.0%	0.6%

^{*}presented as nil since it is negative.

The group has complied with all the loan covenants throughout the reporting period.

(b) Dividends (gross of dividend paid to joint venture)

(i) Equity shares		
Final dividend recognised for the year ended March 31, 2023 of ₹ 2.00/- per fully paid share (March 31, 2022 - ₹ 1.15/- per fully paid share)	633.82	364.45
(ii) Dividends not recognised at the end of the reporting period		
For the year ended March 31, 2023, directors had recommended the payment of a final dividend of ₹ 2.00/- per fully paid equity share which was subsequently approved by the shareholders in the annual general meeting.	-	633.82
Subsequent to the year ended March 31, 2024, the directors have recommended the payment of a final dividend of ₹2.00/- per fully paid equity share. This proposed dividend is subject to the approval of shareholders in the ensuing annual general meeting.	633.82	-

⁽i) Loan covenants

(All amounts are in Millions in INR unless otherwise stated)

41 Segment Information

(a) Description of segments and principal activities

The chief operating decision maker (CODM) (i.e. the Managing Director of Elgi Equipments Limited) examines the group's performance from a product perspective and has identified two reportable segments of its business:

- (a) Air compressors
- (b) Automotive equipments

(b) Segment Revenue

The segment revenue is measured in the same way as in the statement of profit or loss.

Particulars	March 31, 2024	March 31, 2023
Air Compressors	29,586.47	28,134.62
Automotive equipments	2,615.59	2,297.87
Less: Inter segment revenue	(24.42)	(25.51)
Income from operations	32,177.64	30,406.98

(c) Segment profit before tax

Segment profit before tax is measured in the same way as in the statement of profit and loss.

		776560
Air Compressors	4,083.74	3,765.68
Automotive equipments	267.12	259.80
Add/(Less): Inter segment profit/(loss)	(0.95)	(0.44)
Total	4,349.91	4,025.04
Share of net profit of joint ventures accounted for using the equity method	51.81	24.79
Exceptional Item	_	1,053.87
Total profit before tax	4,401.72	5,103.70

(d) Segment Assets

Segment assets are measured in the same way as in the financial statements. These assets are allocated based on the operations of the segment.

Air Compressors	26,455.87	23,331.96
Automotive equipments	1,763.71	1,688.27
Less: Inter segment assets	(10.32)	(4.63)
Total Segment Assets	28,209.26	25,015.60

(e) Segment Liabilities

Segment liabilities are measured in the same way as in the financial statements. These liabilities are allocated based on the operations of the segment.

a) Air Compressors	11,596.78	10,776.97
b) Automotive equipments	512.00	532.66
Less: Inter segment liabilities	(10.32)	(5.58)
Total Segment Liabilities	12,098.46	11,304.05

(All amounts are in Millions in INR unless otherwise stated)

41 Segment Information (Continued...)

(f) Capital Employed

Capital employed is measured as the difference between segment assets and segment liabilities.

Particulars	March 31, 2024	March 31, 2023
a) Air Compressors	14,859.09	12,554.99
b) Automotive equipments	1,251.71	1,155.61
Add: Inter segment capital employed	-	0.95
Total Capital employed	16,110.80	13,711.55

Note:

- i) The group has provided the segment information to the extent consistently reviewed by the CODM.
- ii) Revenues from transactions with no single external customer amount to 10 per cent of the group's revenues.
- iii) Previous year segment information has been presented in accordance with current year classification.

(g) Disaggregation of revenue from contracts with customers

Sales between segments are carried out at arm's length and are eliminated on consolidation. The segment revenue is measured in the same way as in the statement of profit and loss.

	Total revenue	Inter-company revenue	Revenue from external customers
Geography	(A)	(B)	(A)+(B)
March 31, 2024			
India	16,683.57	(56.44)	16,627.13
Other regions			
Americas	10,267.71	(2,790.75)	7,476.96
Europe	5,175.93	(1,512.51)	3,663.42
Australia	2,153.64	(573.25)	1,580.39
Others	3,526.42	(696.68)	2,829.74
	37,807.27	(5,629.63)	32,177.64
March 31, 2023			
India	14,598.13	(43.45)	14,554.68
Other regions			
Americas	11,996.59	(3,000.67)	8,995.92
Europe	5,132.60	(1,857.90)	3,274.70
Australia	2,095.86	(554.56)	1,541.30
Others	2,563.08	(522.70)	2,040.38
	36,386.26	(5,979.28)	30,406.98

The inter-company revenue from one region to another has been disclosed in the buying region and eliminated accordingly.

(h) The total non-current Assets other than financial instruments, investments accounted under equity method and deferred tax assets broken down by location of assets in shown below:

Particulars	March 31, 2024	March 31, 2023
India	2,747.94	2,657.05
Americas	1,997.16	1,951.34
Europe	818.57	776.93
Australia	454.57	488.99
Others	109.98	95.66
Total non-current assets	6,128.22	5,969.97

42 Interests in other entities

(a) Subsidiaries

The group's subsidiaries are set out below. Unless otherwise stated, they have share capital consisting solely of equity shares that are held directly by the group, and the proportion of ownership interests held equals the voting rights held by the group. The country of incorporation or registration is also their principal place of business.

		Ownership interest	held by the group	
	Place of	March 31, 2024	March 31, 2023	•
Name of entity	business	%	%	Principal activities
ATS Elgi Limited	India	100	100	Manufacture and trading of automotive equipments
Elgi Gulf FZE	U.A.E.	100	100	Trading of air compressors
Elgi Gulf Mechanical and Engineering Equipment Trading LLC	U.A.E.	100	100	Trading of air compressors
Elgi Compressors Do Brasil Imp.E.Exp LTDA	Brasil	100	100	Trading of air compressors
Elgi Equipments Australia Pty Limited	Australia	100	100	Trading of air compressors
Elgi Compressors Italy S.R.L	Italy	100	100	Manufacture and trading of compressors
Rotair SPA	Italy	100	100	Manufacture and trading of compressors, hydraulic hammers and rampi cars
Elgi Compressors Europe S.R.L	Belgium	100	100	Trading of air compressors
Elgi Compressors Iberia S.L.	Spain	100	100	Marketing of air compressors
Elgi Compressors Nordics	Sweden	100	100	Marketing of air compressors
Elgi Compressors Eastern Europe sp. z.o.o.	Poland	100	100	Marketing of air compressors
Elgi Compressors UK and Ireland Limited	United Kingdom	100	100	Marketing of air compressors
Elgi Compressors Southern Europe S.R.L	Italy	100	100	Marketing of air compressors
Elgi Compressors France SAS	France	100	100	Marketing of air compressors
Elgi Compressors USA Inc.	USA	100	100	Trading of air compressors
Patton's Inc	USA	100	100	Trading of air compressors
Patton's Medical LLC.	USA	100	100	Manufacturing and Trading of compressed air systems and vacuum pumps for medical applications
Michigan Air Solutions LLC	USA	100	100	Trading of air compressors
Industrial Air Compressors Pty Ltd	Australia	100	100	Trading of air compressors
F.R. Pulford & Son Pty Limited	Australia	100	100	Trading of air compressors, nitrogen systems, altitude training systems

(All amounts are in Millions in INR unless otherwise stated)

42 Interests in other entities (Continued...)

		Ownership interest	held by the group	
	Place of	March 31, 2024	March 31, 2023	-
Name of entity	business	%	%	Principal activities
Advanced Air Compressors Pty Ltd	Australia	100	100	Trading of air compressors
Adisons Precision Instruments Manufacturing Company Limited	India	100	100	Renting out of property
PT Elgi Equipments Indonesia	Indonesia	100	100	Trading of air compressors
Elgi Compressors (M) SDN. BHD.	Malaysia	100	100	Trading of air compressors
Ergo Design Private Limited	India	100	100	Design services
Elgi Compressors Vietnam LLC*	Vietnam	*	*	Trading of air compressors

^{*}The Company was dissolved on January 05, 2024. There were no transactions (including capital infusion) in the entity.

(b) Joint Operations

The group has 98% interest in a joint arrangement called L.G. Balakrishnan & Bros (Firm) which was set up as partnership together with Elgi Ultra Industries Private Limited to earn rental income from Investment Property.

The group has 80% interest in a joint arrangement called Elgi Services which was set up as partnership together with Elgi Ultra Industries Private Limited.

The principal place of business of the joint operations is in India.

The joint agreements in relation to the above joint arrangements require unanimous consent from both parties for all relevant activities. The two partners have direct rights to the assets of the partnership and are jointly and severally liable for the liabilities incurred by the partnership. These entities are therefore classified as a joint operation and the group recognises its direct right to the jointly held assets, liabilities, revenues and expenses.

(c) Joint Venture

Set out below are the associates and joint ventures of the group as at March 31, 2024 which, in the opinion of the directors, are material to the group. The entities listed below have share capital consisting solely of equity shares, which are held directly by the group. The country of incorporation or registration is also their principal place of business, and the proportion of ownership interest is the same as the proportion of voting rights held.

42 Interests in other entities (Continued...)

Principal Proportion of			Quoted fa	fair value Carrying amou		amount	
	Place of	the ownership		March 31,	March 31,	March 31,	March 31,
Name of the entity	business	interest	Relationship	2024	2023	2024	2023
Elgi Sauer Compressors Limited	India	26%	Joint venture	*	*	107.64	96.78
Industrial Air Solutions LLP	India	50%	Joint venture	*	*	1.22	0.79
Evergreen Compressed Air and Vacuum LLC**	USA	50%	Joint venture	*	*	33.82	35.20
PLA Holding Company LLC**	USA	50%	Joint venture	*	*	30.63	47.61
Immaterial joint ventures (iii) below**						69.37	54.51
Total equity accounted invest	ments					242.68	234.89
Less: Classified as Assets held (refer note 18)	for sale					28.01	-
Investments accounted for us method as per Balance sheet	ing equity					214.67	234.89

^{*}Unlisted entity - no quoted price available.

Elgi Sauer Compressors Limited was set up as a company together with JP Sauer & Sohn Maschinenbau GMBH to sell compressors and their parts along with rendering engineering services.

The Company has 50% share in Industrial Air Solutions LLP which was set up as Limited liability partnership in India with Mr. Rajeev Sharma, for distribution of products of Elgi Equipments Limited.

The Company through its wholly owned subsidiary Elgi Compressors USA Inc, has set up a joint venture called Evergreen Compressed Air and Vacuum LLC, with Mr.Michael Keim for a share of 50% each. The joint venture is having registered office at Seattle, USA and will be the distributor of products of Elgi Equipments Limited.

The Company through its wholly owned subsidiary Elgi Compressors USA Inc, has set up a joint venture called Compressed Air Solutions of Texas, LLC, with Mr.Bryan Becker for a share of 50% each. The joint venture is a distributor of products for compressed air systems mainly in the state of Texas.

The Company through its wholly owned subsidiary Elgi Compressors USA Inc, has set up a joint venture called PLA Holding Company, LLC, with Mr. Jeffery Brandon Todd for a share of 50% each. The joint venture was formed in the state of North Carolina. PLA Holding Company, LLC, wholly owns Pattons of California, LLC, a California company which is a distributor of products for compressed air systems mainly in the state of California.

The Company through its wholly owned subsidiary Elgi Compressors USA Inc, has set up a joint venture called G3 Industrial Solutions, LLC, with Mr.Chad Gooding and Mr.Luke Johnson for a share of one third for each. The joint venture is a distributor of products for compressed air systems mainly in the states of Kansas city and Missouri. The joint venture is held for sale as on March 31, 2024.

The Company through its wholly owned subsidiary Elgi Compressors USA Inc, has set up a joint venture called Gentex Air Solutions, LLC, with Mr. James Gery Naico and Mr.Diego Hernandez for a share of one third for each. The joint venture is a distributor of products for compressed air systems mainly in the states of North Carolina.

The Company through its wholly owned subsidiary Elgi Compressors USA Inc, has set up a joint venture called CS Industrial Services, LLC, with Mr. Kevin Melisz and Mr.Jeff Kurczewski for a share of one third for each. The joint venture is a distributor of products for compressed air systems mainly in the states of Western Newyork.

^{**}jointly controlled entity of Elgi Compressors USA Inc.

(All amounts are in Millions in INR unless otherwise stated)

42 Interests in other entities (Continued...)

(i) Commitments and contingent liabilities in respect of joint ventures

Particulars	March 31, 2024	March 31, 2023
Commitments - joint ventures		
Capital commitments	-	6.48
Contingent liabilities - joint ventures		
Share of joint ventures contingent liabilities in respect of legal matters against the entity and guarantees	31.04	33.71

(ii) Summarised financial information for material joint ventures

The tables below provide summarised financial information for the joint ventures that are material to the group. The information disclosed reflects the amounts presented in the financial statements of the joint ventures and not the group's share of those amounts. They have been amended to reflect adjustments made by the entity when using the equity method, including fair value adjustments made at the time of acquisition and modifications for differences in accounting policies.

	Elgi Sauer Compressors		Indust	rial Air		green ssed Air	PLA Holding	
	Limi	ted*	Solutions LLP and Vacuum LLC		Compa	Company LLC		
	March 31,	March 31,	March 31,	March 31,	March 31,	March 31,	March 31,	March 31,
Summarised balance sheet	2024	2023	2024	2023	2024	2023	2024	2023
Current assets								
Cash and cash equivalents	43.43	114.33	16.94	14.23	10.07	3.51	29.35	20.25
Other assets	364.13	248.13	90.68	92.86	58.06	56.60	57.94	48.39
Total current assets	407.56	362.46	107.62	107.09	68.13	60.11	87.29	68.64
Total non-current assets*	400.01	388.39	9.60	10.94	4.80	9.21	28.86	45.19
Current liabilities								
Financial liabilities (excluding trade payables)	9.20	127.25	-	1.80	3.18	4.14	10.11	7.09
Other liabilities	201.86	111.82	66.20	67.96	19.80	17.00	111.80	81.87
Total current liabilities	211.06	239.07	66.20	69.76	22.98	21.14	121.91	88.96
Non-current liabilities								
Employee benefit obligations & Others	182.37	139.42	-	-	10.82	6.72	-	_
Total non-current liabilities	182.37	139.42	_	_	10.82	6.72	_	_
Net assets	414.14	372.36	51.02	48.27	39.13	41.46	(5.76)	24.87

^{*}Excludes the impact of fair value gain on shares held by Elgi Sauer Compressors Limited in Elgi Equipments Limited.

42 Interests in other entities (Continued...)

	Elgi Sauer				Ever	green		
		essors		rial Air	Compressed Air		PLA Holding	
		ted*		ons LLP		uum LLC	Compa	
Reconciliation to		March 31,		March 31,	1	March 31,		March 31,
carrying amounts	2024	2023	2024	2023	2024	2023	2024	2023
Share Capital-Opening	6.50	6.50	8.00	8.00	18.86	18.86	14.62	14.62
Capital Investments	_	_	_		_	_	-	
Share Capital- Closing [A]	6.50	6.50	8.00	8.00	18.86	18.86	14.62	14.62
Share Capital- Class B Interest* [B]	_	-	_	-	29.75	31.43	66.69	73.05
Other Equity-Opening	365.86	315.68	40.27	44.40	(8.84)	(4.50)	(62.80)	(16.76)
Profit for the year	133.72	123.09	21.44	19.18	(2.93)	(5.74)	(30.78)	(44.24)
Other comprehensive income**	0.37	0.98	_	_	_	_	_	_
Interest on capital	_	-	0.68	0.69	_	-	_	_
Dividends paid and Partners drawings	(92.31)	(73.89)	(19.37)	(24.00)	_	-	-	-
Translation difference		-	_	-	2.29	1.40	6.51	(1.80)
Other Equity- Closing [C]	407.64	365.86	43.02	40.27	(9.48)	(8.84)	(87.07)	(62.80)
Closing net assets [A+B+C]	414.14	372.36	51.02	48.27	39.13	41.46	(5.76)	24.87
Group's share in % [D]	26%	26%	50%	50%	50%	50%	50%	50%
Group's share in Share Capital in INR millions (including Class B interest) [A*D+B]	1.69	1.69	4.00	4.00	40.25	40.86	76.86	80.36
Group's share in Other Equity in INR millions [C*D]	105.99	95.12	21.51	20.14	(4.74)	(4.42)	(43.53)	(31.40)
Unrealised profit in stock	(0.04)	(0.03)	(24.29)	(23.35)	(1.69)	(1.24)	(2.70)	(1.35)
Carrying amount	107.64	96.78	1.22	0.79	33.82	35.20	30.63	47.61

^{*}Class B shares have certain preferences over ordinary equity shares.

^{**} Excludes the impact of fair value gain on shares held by Elgi Sauer Compressors Limited in Elgi Equipments Limited.

(All amounts are in Millions in INR unless otherwise stated)

42 Interests in other entities (Continued...)

	Elgi Sauer Compressors Limited		Industrial Air Solutions LLP		Evergreen Compressed Air and Vacuum LLC		PLA Holding Company LLC	
Summarised statement of profit and loss	March 31, 2024	March 31, 2023	March 31, 2024	March 31, 2023	March 31, 2024	March 31, 2023	March 31, 2024	March 31, 2023
Revenue	702.84	548.74	458.84	409.43	221.05	172.91	257.45	214.99
Interest income	0.32	2.54	0.03	0.03	-	-	-	-
Depreciation and amortisation	15.24	1.34	1.50	1.71	3.38	3.51	3.67	3.13
Income tax expense	45.95	40.93	11.52	10.30	-	0.83	0.23	-
Profit for the year	133.72	123.09	21.44	19.18	(2.93)	(5.74)	(30.78)	(44.24)
Other comprehensive income*	0.37	0.98	-	-	-	-	-	-
Total comprehensive income	134.09	124.07	21.44	19.18	(2.93)	(5.74)	(30.78)	(44.24)
Dividends received	24.00	19.21	9.00	12.00	-	-	-	-

^{*} Excludes the impact of fair value gain on shares held by Elgi Sauer Compressors Limited in Elgi Equipments Limited.

(iii) Individually immaterial joint ventures

In addition to the interest in joint ventures disclosed above, the group has interests in a number of individually immaterial joint ventures that are accounted for using equity method:

Particulars	March 31, 2024	March 31, 2023
Aggregate carrying amount of individually immaterial joint ventures*	69.37	54.51
Aggregate amounts of group's share of:		
Profit for the year (net of Unrealised profits on stock)	26.15	8.56
Other comprehensive income	_	_
Total comprehensive income	26.15	8.56

^{*}Includes G3 Industrial Solutions, LLC classified as Assets held for sale (refer note 18).

(All amounts are in Millions in INR unless otherwise stated)

43 Related party transactions

(a) Name of the related parties	and nature of relationship:				
(i) Where control exists:					
Subsidiaries	Interests in subsidiaries are set out in note 42.				
(ii) Other related parties with	whom transactions have taken place during the year				
Joint venture	Elgi Sauer Compressors Limited				
	Industrial Air Solutions LLP				
	Evergreen Compressed Air and Vacuum LLC (jointly controlled entity of				
	Elgi Compressors USA Inc.)				
	Compressed Air Solutions of Texas, LLC (jointly controlled entity of Elgi Compressors USA Inc.)				
	PLA Holding Company LLC. (jointly controlled entity of Elgi Compressors USA Inc.)				
	Patton's Of California LLC. (wholly owned subsidiary of PLA Holding Company LLC.)				
	G3 Industrial Solutions, LLC. (jointly controlled entity of Elgi Compressors USA Inc.)				
	Gentex Air Solutions, LLC. (jointly controlled entity of Elgi Compressors USA Inc.)				
	CS Industrial Services, LLC. (jointly controlled entity of Elgi Compressors USA Inc.)				
Post employment benefit plan	Elgi Equipments Gratuity Fund				
(Refer note 26(a))	Elgi Equipments Superannuation Fund				
Key management personnel	Mr. Jairam Varadaraj, Managing Director, Elgi Equipments Ltd				
	Mr. Jayakanthan R, Chief Financial Officer, Elgi Equipments Limited				
	[Retired on March 18, 2024]				
	Mr. Indranil Sen, Chief Financial Officer, Elgi Equipments Limited [w.e.f. March 18, 2024]				
	Mr. Anvar Jay Varadaraj, Executive Director, Elgi Equipments Ltd				
	Non-Executive Directors				
	Mr. N. Mohan Nambiar [Retired on April 10, 2024]				
	Mr. B. Vijaykumar				
	Mr. Sudarsan Varadaraj				
	Dr. Ganesh Devaraj				
	Mr. M. Ramprasad				
	Mr. Harjeet Singh Wahan [Retired on November 05, 2023]				
	Ms. Aruna Thangaraj				
Other companies/firms in	L.G. Balakrishnan & Bros Limited				
which directors or their relatives are interested	Elgi Ultra Industries Private Limited				
relatives are interested	Elgi Ultra Private Limited				
	Elgi Rubber Company Limited				
	LGB Forge Limited				
	Festo India Private Limited				
	AGT Electronics Limited				
	Super Transports Private Limited				
	Elgi Automotive Services Private Limited				
	Soliton Technologies Private Limited				
	Dark Horse Portfolio Investment Limited				
	PPL Enterprises Limited				

(All amounts are in Millions in INR unless otherwise stated)

43 Related party transactions (Continued...)

(b) Particulars of transactions with related parties

	Joint Venture	s & Others	Key Management Personnel		Tot	al
Description	2023-24	2022-23	2023-24	2022-23	2023-24	2022-23
Transactions during the year						
Purchase of goods	16.15	23.58	_	_	16.15	23.58
Sale of goods	782.57	704.23	_	_	782.57	704.23
Receiving of services	58.73	40.92	_	_	58.73	40.92
Providing of services (sale of services)	18.30	13.78	-	-	18.30	13.78
Interest received	0.69	-	_	_	0.69	_
Reimbursement of expenses						
To related parties	3.23	1.99	_	_	3.23	1.99
By related parties	1.00	1.10	_	_	1.00	1.10
Investments	_	30.81	_	_	_	30.81
Redemption of Investment	14.58	-	_	_	14.58	_
Sale of Property, plant & equipment	_	0.05	-	-	-	0.05
Dividends received	33.08	31.28	_	_	33.08	31.28
Dividends paid	143.41	79.82	60.98	35.06	204.39	114.88
Exercise of shares under ESOP scheme	_	-	-	5.00	-	5.00
Key management personnel compensation*						
Short-term employee benefits	_	-	54.73	51.06	54.73	51.06
Other long-term benefits	_	-	2.92	2.74	2.92	2.74

^{*}The Key management personnel compensation does not include gratuity since the same is computed actuarially for all the employees and amount attributable to key management personnel cannot be ascertained separately and does not include unvested share based payments.

The remuneration paid to the Managing Director of the Holding Company amounting to ₹ 23.43 million and to Executive Director amounting to ₹ 14.24 million (₹ 8.82 million from Elgi Equipments Limited and ₹ 5.42 million from subsidiary Elgi Compressors USA Inc.) is in accordance with the provisions of Section 197 read with schedule V to the Companies Act, 2013.

	Joint Ventures & Others		Key Management Personnel		Total	
Particulars	2023-24	2022-23	2023-24	2022-23	2023-24	2022-23
Balances at year end						
Investments accounted for using the equity method	214.67	234.89	_	-	214.67	234.89
Assets held for sale	28.01	_	_	_	28.01	_
Trade receivable at the end of the year	223.48	176.76	_	-	223.48	176.76
Other receivables at the end of the year	1.68	1.98	_	_	1.68	1.98
Payable at the end of the year	8.72	10.28	-	_	8.72	10.28

(c) Terms and conditions

Transactions relating to dividends, subscriptions for new equity shares were on the same terms and conditions that applied to other shareholders.

43(a) Details of material transactions with related parties

Particulars	Joint ventures & 0	Others
Particulars	2023-24	2022-23
Sale of goods		
Industrial Air Solutions LLP	354.50	344.02
Gentex Air Solutions, LLC	61.54	109.98
G3 Industrial Solutions, LLC	80.21	88.65
Pattons of California, LLC.	112.83	81.99
Compressed Air Solutions of Texas, LLC	103.70	39.35
Evergreen Compressed Air and Vacuum LLC.	45.09	32.07
LGB Forge Limited	6.13	2.56
CS Industrial Services, LLC	14.26	-
Elgi Sauer Compressors Limited	2.19	5.21
Receiving services Elgi Ultra Private Limited	3.60	4.56
AGT Electronics	52.63	34.07
Investments*		
Evergreen Compressed Air and Vacuum LLC.	_	8.22
Compressed Air Solutions of Texas, LLC	-	4.11
G3 Industrial Solutions, LLC	-	4.11
Gentex Air Solutions, LLC	-	4.11
CS Industrial Services, LLC	-	10.27
Redemption of Investments*		
Compressed Air Solutions of Texas, LLC	12.50	-
CS Industrial Services, LLC	2.08	_
Dividends received		
Elgi Sauer Compressors Limited	24.00	19.21
Industrial Air Solutions LLP	9.00	12.00
Dividends paid		
Dark Horse Portfolio Investment Limited	106.77	61.39
Elgi Ultra Industries Private Limited	20.62	11.86

^{*}Includes the impact of translation at the closing exchange rate.

(All amounts are in millions in the unless otherwise stated)

44 Contingent liabilities and contingent assets

Contingent liabilities

- (i) The group has disputed demands for excise duty, service tax and sales tax and other matters amounting to ₹ 49.08 million and ₹ 50.59 million in India as on March 31, 2024 and March 31, 2023, respectively. The group has deposited ₹ 5.39 million and ₹ 5.56 million against the above mentioned disputes as on March 31, 2024 and March 31, 2023, respectively.
 - The group has filed appeals with appropriate authorities of Central Excise and Sales Tax Department against their claims.
- (ii) The group had deposited a sum of ₹ 18.80 million with Railways department of the Government of India in respect of a Road Under Bridge (RUB) project undertaken by the Railways near the Holding Company's factory at Kodangipalayam village. As Railways had planned for a Limited Use Subway and as the RUB project undertaken would benefit the public at large, the deposit was made as directed by the Madras High Court as an interim measure, pending finality as to whether the Company has to bear the full cost or only the differential cost. The group received an unfavourable order on June 03, 2020 from the single judge of the Madras High Court holding that neither party is required to make any payment to the other. The group filed an appeal against this order before the Division bench and was able to get the stay of the order of the single judge. The group is reasonably confident of defending the case successfully to a large extent, however, in order to be realistic and out of abundant caution, the group has decided to make a provision of ₹ 7.71 Million for the year ended March 31, 2023 based on a possibility that the group may be requested by the court to bear the incremental cost of the RUB. This provision should not be construed as an admission of liability under any circumstances and has been made purely as an accounting prudence.
- (iii) The group has evaluated the impact of the Supreme Court Judgment in case of "Vivekananda Vidyamandir And Others Vs The Regional Provident Fund Commissioner (II) West Bengal" and the related circular (Circular No. C-I/1(33)2019/ Vivekananda Vidya Mandir/284) dated March 20, 2019 issued by the Employees' Provident Fund Organisation in relation to non-exclusion of certain allowances from the definition of "basic wages" of the relevant employees for the purposes of determining contribution to provident fund under the Employees' Provident Funds & Miscellaneous Provisions Act, 1952. In the assessment of the management, the aforesaid matter is not likely to have a significant impact.
- (iv) The Holding Company received summons during the year relating to the same matter as reported in the previous year, from a statutory authority, i.e, under the Foreign Exchange Management Act, 1999 ('FEMA'), seeking information primarily relating to imports, exports including sales to subsidiaries and subsidiaries to their customers and overseas direct investments, including transactions of earlier years.

The group has submitted all the relevant information sought for by the authority from time to time to address the queries raised in the summons' and hearings. The Holding Company's application for no-objection certificates during the year for making overseas investments/providing guarantees in favour of its subsidiaries was not cleared by the statutory authorities and no reasons were cited. In the management's assessment, this is not likely to have a significant impact on the financial statements as of and for the year ended March 31, 2024.

44A Whistle blower

The Group has received whistle-blower complaints during the year and based on the preliminary findings in relation to certain complaints and in the assessment of the management, there is no impact on the financial statements and the related internal controls as of March 31, 2024.

(All amounts are in Millions in INR unless otherwise stated)

44B Audit Trail Compliance

The Holding Company and its Indian subsidiaries uses two software for maintenance of its books of accounts. Consequent to proviso Rule 3(1) of the Companies (Accounts) Rules, 2014, for the financial year commencing on or after the 1st day of April 2023, the Holding Company and its Indian subsidiaries, are required to ensure that the accounting software and payroll software have a feature of recording audit trail of each and every transaction, creating an edit log of each change made in the books of account along with the date when such changes were made and also ensure that the audit trail cannot be disabled.

The group had undertaken steps to ensure compliance with the above requirement from the beginning of the year and also considered the evolving guidance in this regard.

- 1. In payroll software, audit trail for changes by end user is completely enabled from February 2024. However, due to limitation in the software, the audit log does not capture some specific changes and pre-modified values.
- 2. In respect of the accounting software, the feature of recording audit trail (edit log) facility was enabled from November 06, 2023 meeting all the statutory requirements.

Further, the log of audit trail has not been tampered with throughout the period wherever they were enabled.

45 Commitments

(a) Capital commitments

Particulars	March 31, 2024	March 31, 2023
Estimated amount of contracts remaining to be executed on	342.47	220.07
capital account	342.47	220.87

46 Assets Pledged as security

(a) Charge on Assets	10,910.31	9,649.38
(b) Charge on Property, Plant & equipment	1,728.90	1,666.57
(c) Cash Margin	314.70	8.00
	12,953.91	11,323.95

(i) Borrowing secured against current assets

The Holding Company has working capital limits from banks and financial institutions received on the basis of security of current assets. The quarterly returns or statement of current assets filed by the group with banks and financial institutions are in agreement with the books of accounts.

(ii) Utilisation of borrowed funds and share premium

The group has not advanced or loaned or invested funds to any other person(s) or entity(ies), including foreign entities (Intermediaries) with the understanding that the Intermediary shall:

- (a) directly or indirectly lend or invest in other persons or entities identified in any manner whatsoever by or on behalf of the Company (Ultimate Beneficiaries) or
- (b) provide any guarantee, security or the like to or on behalf of the ultimate beneficiaries.

The group has not received any fund from any person(s) or entity(ies), including foreign entities (Funding Party) with the understanding (whether recorded in writing or otherwise) that the group shall:

- (a) directly or indirectly lend or invest in other persons or entities identified in any manner whatsoever by or on behalf of the Funding Party (Ultimate Beneficiaries) or
- (b) provide any guarantee, security or the like on behalf of the ultimate beneficiaries.

(All amounts are in Millions in INR unless otherwise stated)

47 Share based payments

Employee Stock Option Plan

The establishment of Elgi Equipments Limited Employee Stock Options Plan, 2019 (Elgi ESOP 2019) was approved by the Board of Directors at its meeting held on December 16, 2019 and the shareholders by way of postal ballot on January 31, 2020.

The plan shall be administered through a Trust via acquisition of the equity shares from the secondary market.

The Elgi ESOP 2019 plan is designed to provide benefits to the eligible employees of the Parent and its subsidiaries. Under the plan, the participants are granted options which vest upon completion of three years of service from the grant date. Participation in the plan is at the board's discretion and no individual has a contractual right to participate in the plan or to receive any guaranteed benefits.

Once vested, the options remain exercisable for a period of three months.

Options are granted under the plan for no consideration and carry no dividend or voting rights. When exercisable, each option is convertible into one equity share.

Set out below is the summary of options granted under the plan:

	March 31,	March 31, 2024		2023
	Average exercise		Average exercise	
	price per share	Number of	price per share	Number of
Particulars	option (₹)	Options	option (₹)	Options
Opening balance	273.87	522,000	175.83	781,900
Granted during the year*	430.00	175,900	450.00	152,600
Exercised during the year	202.06	(139,400)	100.03	(125,000)
Forfeited during the year	352.67	(61,700)	176.32	(287,500)
Closing balance	339.51	496,800	273.87	522,000
Vested and exercisable	_	_	100.03	70,600

^{*}the Company issued grants of 175,900 shares of ₹1/- each at exercise price of ₹430.00 per share on August 28, 2023 and 152,600 shares of ₹1/- each at exercise price of ₹450.00 per share on September 26, 2022 for the year ended March 31, 2024 and March 31, 2023, respectively.

Share options outstanding at the end of the year March 31, 2024 and March 31, 2023:

		March 31, 2024		March 31	, 2023
Grant date	Expiry date	Exercise price (₹)	Share Options	Exercise price (₹)	Share Options
March 6, 2020	June 5, 2023	_	_	100.03	70,600
August 3, 2021	November 1, 2024	225.00	229,600	225.00	298,800
September 26, 2022	December 25, 2025	450.00	105,800	450.00	152,600
August 28, 2023	June 30, 2026	430.00	161,400	_	_

- (a) Grant 1 (70,600 Shares): The remaining contractual life of options outstanding at the end of the year ended March 31, 2024 and March 31, 2023 is Nil and 0.18 years, respectively.
- (b) Grant 2 (298,800 Shares):The remaining contractual life of options outstanding at the end of the year ended March 31, 2024 and March 31, 2023 is 0.59 years and 1.59 years, respectively.
- (c) Grant 3 (152,600 Shares):The remaining contractual life of options outstanding at the end of the year ended March 31, 2024 and March 31, 2023 is 1.74 years and 2.74 years, respectively.

(All amounts are in Millions in INR unless otherwise stated)

47 Share based payments (Continued...)

(d) Grant 4 (175,900 Shares):The remaining contractual life of options outstanding at the end of the year ended March 31, 2024 is 2.25 years.

(i) Fair value of options granted

a) Grant 1 (307,600 Shares) dated March 06, 2020:

The fair value at grant date of options granted during the year ended March 31, 2020 is ₹ 27.71 per option after allotment of bonus shares. The fair value of these options before bonus issue were ₹ 55.42. The fair value at grant date is independently determined using the Black-Scholes Model which takes into account the exercise price, the term of the option the share price at the grant date and expected volatility of the underlying share, the expected dividend yield and the risk-free rate for the term of the option.

The model inputs for the options granted during the year ended March 31, 2020 included the following:

- a) Options are granted for no consideration and vest upon completion of service for a period of three years. Vested options are exercisable for a period of three months after vesting.
- b) Exercise price: ₹ 200.05
- c) Grant date: March 06, 2020
- d) Expiry date: June 05, 2023
- e) Share price at grant date: ₹ 201.65
- f) Expected price volatility of the company's shares: 30.45%
- g) Expected dividend yield: 0.82% (determined based on latest dividend declared at ₹ 1.65 per share as on valuation date)
- h) Risk-free interest rate: 5.48%

The expected volatility is calculated using market data for stock prices of ELGI. (Source: Bloomberg)

b) Grant 2 (474,300 Shares) dated August 03, 2021:

The fair value at grant date of options granted during the year ended March 31, 2022 is ₹ 65.29 per option. The fair value at grant date is independently determined using the Black-Scholes Model which takes into account the exercise price, the term of the option the share price at the grant date and expected volatility of the underlying share, the expected dividend yield and the risk-free rate for the term of the option.

The model inputs for the options granted during the year ended March 31, 2022 included:

- a) Options are granted for no consideration and vest upon completion of service for a period of three years. Vested options are exercisable for a period of three months after vesting.
- b) Exercise price: ₹ 225
- c) Grant date: August 03, 2021
- d) Expiry date: November 01, 2024
- e) Share price at grant date: ₹ 212.50
- f) Expected price volatility of the company's shares: 40.41%
- g) Expected dividend yield: 0.38% (determined based on latest dividend declared at ₹ 0.80 per share as on valuation date)
- h) Risk-free interest rate: 4.98%

The expected volatility is computed using standard deviation of returns of the share prices, for the term equal to residual maturity of the option life.

(All amounts are in Millions in INR unless otherwise stated)

47 Share based payments (Continued...)

c) Grant 3 (152,600 Shares) dated September 26, 2022:

The fair value at grant date of options granted during the year ended March 31, 2023 is ₹ 189.46 per option. The fair value at grant date is independently determined using the Black-Scholes Model which takes into account the exercise price, the term of the option the share price at the grant date and expected volatility of the underlying share, the expected dividend yield and the risk-free rate for the term of the option.

The model inputs for the options granted during the year ended March 31, 2023 included:

- a) Options are granted for no consideration and vest upon completion of service for a period of three years. Vested options are exercisable for a period of three months after vesting.
- b) Exercise price: ₹ 450
- c) Grant date: September 26, 2022
- d) Expiry date: December 25, 2025
- e) Share price at grant date: ₹421.45
- f) Expected price volatility of the company's shares: 60.50%
- g) Expected dividend yield: 0.27% (determined based on latest dividend declared at ₹ 1.15 per share as on valuation date)
- h) Risk-free interest rate: 7.34%

The expected volatility is computed using standard deviation of returns of the share prices, for the term equal to residual maturity of the option life.

d) Grant 4 (175,900 Shares) dated August 28, 2023:

The fair value at grant date of options granted during the year ended March 31, 2024 is ₹ 186.45 per option. The fair value at grant date is independently determined using the Black-Scholes Model which takes into account the exercise price, the term of the option the share price at the grant date and expected volatility of the underlying share, the expected dividend yield and the risk-free rate for the term of the option.

The model inputs for the options granted during the year ended March 31, 2024 included:

- a) Options are granted for no consideration and vest upon completion of service for a period of three years. Vested options are exercisable for a period of three months after vesting.
- b) Exercise price: ₹ 430
- c) Grant date: August 28, 2023
- d) Expiry date: June 30, 2026
- e) Share price at grant date: ₹463.95
- f) Expected price volatility of the company's shares: 49.20%
- g) Expected dividend yield: 0.43% (determined based on latest dividend declared at ₹2.00 per share as on valuation date)
- h) Risk-free interest rate: 7.17%

The expected volatility is computed using standard deviation of returns of the share prices, for the term equal to residual maturity of the option life.

47 Share based payments (Continued...)

(ii) Expense arising from share based transactions:

Total expense arising from the employee stock options plan recognised in profit or loss as a part of employee benefit expenses for March 31, 2024 and March 31, 2023 is:

Particulars	March 31, 2024	March 31, 2023
Employee stock option expense (refer note 34)	20.00	6.80
Legal & Consultancy charges (refer note 37)	2.19	1.63
Expense carried to statement of profit and loss	22.19	8.43

48 Earnings per equity share for profit attributable to the owners of Elgi Equipments Limited

(a) Basic earnings per share		
Basic earnings per share attributable to the equity holders of the Company	9.86	11.72
(b) Diluted earnings per share		
Diluted earnings per share attributable to the equity holders of the Company	9.86	11.71
(c) Reconciliations of earnings used in calculating earnings per share		
Basic earnings per share		
Profit attributable to equity holders of the company used in calculating basic earnings per share	3,118.86	3,708.09
Diluted earnings per share		
Profit attributable to equity holders of the company		
 used in calculating basic earnings per share 	3,118.86	3,708.09
- used in calculating diluted earnings per share	3,118.86	3,708.09
(d) Weighted average number of equity shares used as the denominator in calculating basic earnings per share	316.18	316.43
Adjustments for calculation of diluted earnings per share:	0.12	0.11
Weighted average number of equity shares used as the denominator in calculating diluted earnings per share	316.30	316.54

(All amounts are in Millions in INR unless otherwise stated)

49 Exceptional items

During the previous year, Patton's Inc the subsidiary of Elgi Compressors USA Inc. has completed the sale of property located at Charlotte, North Carolina, USA. The amounts recognised in statement of Profit and Loss and net cash flows arising from sale are given below:

Particulars	March 31, 2023
Gross consideration received	1,369.57
Less: Expenses incurred for sale	(69.37)
Net Proceeds from sale	1,300.20
Less: Carrying value of assets held for sale	(231.71)
Add/less: Translation differences	(14.62)
Net gain recognised as Exceptional item in the Statement of Profit & Loss	1,053.87
Cash flows	
Net Proceeds from sale	1,300.20
Less: Income tax paid (net)	(221.12)
Proceeds from disposal of assets held for sale (net)	1,079.08

50 Additional information required by Schedule III

	Net Asset i.e. To minus total li		Share in profit	t or loss	Share in otl comprehensive		Share in to comprehensive	
Name of the entity in the Group	As % of consolidated net assets	Amount	As % of consolidated profit or loss	Amount	As % of consolidated other comprehensive income	Amount	As % of total comprehensive income	Amount
Parent								
Elgi Equipments Limi	ited							
(refer note 1)								
March 31, 2024	91%	14,693.20	103%	3,221.97	64%	53.33	102%	3,275.30
March 31, 2023	89%	12,220.00	73%	2,724.78	(12%)	(2.49)	73%	2,722.29
Subsidiaries								
Indian								
ATS Elgi Limited								
March 31, 2024	8%	1,238.65	6%	199.48	2%	1.58	6%	201.06
March 31, 2023	8%	1,132.09	5%	192.77	(13%)	(2.63)	5%	190.14
Adisions Precision Ins Company Limited	truments Manufac	cturing						
March 31, 2024	1%	114.94	0%	0.54	0%	-	0%	0.54
March 31, 2023	1%	114.41	0%	0.92	0%	-	0%	0.92
Ergo Design Private L	imited							
March 31, 2024	0%	6.24	0%	0.34	0%	0.02	0%	0.36
March 31, 2023	0%	5.89	0%	1.44	(1%)	(0.13)	0%	1.31
Foreign								
Elgi Gulf FZE								
March 31, 2024	1%	80.78	2%	71.25	1%	0.64	2%	71.89
March 31, 2023	0%	8.89	1%	36.09	(7%)	(1.45)	1%	34.64
Elgi Compressors Do	Brasil Imp.E.Exp L	TDA						
March 31, 2024	2%	315.41	5%	169.59	3%	2.20	5%	171.79
March 31, 2023	1%	143.62	5%	169.12	26%	5.44	5%	174.56
Elgi Equipments Aus	tralia Ptv I imited							
March 31, 2024	2%	249.61	3%	87.22	(3%)	(2.13)	3%	85.09
March 31, 2023	1%	164.52	2%	79.57	(13%)	(2.70)	2%	76.87
Elgi Compressors Ital					(1212)	(=1: 2)		
March 31, 2024	8%	1,221.25	6%	177.85	13%	11.01	6%	188.86
March 31, 2023	8%	1,032.39	3%	105.61	285%	59.76	4%	165.37
Rotair SPA								
March 31, 2024	4%	670.97	7%	229.15	3%	2.72	7%	231.87
March 31, 2023	4%	614.73	5%	194.57	90%	18.91	6%	213.48
Elgi Compressors Eur								-
March 31, 2024	(17%)	(2,667.65)	(16%)	(498.78)	(28%)	(23.06)	(16%)	(521.84)
March 31, 2023	(16%)	(2,145.82)	(16%)	(600.98)	(597%)	(125.33)	(19%)	(726.31)

50 Additional information required by Schedule III (Continued...)

_	Net Assets i.e. To minus total lia		Share in profit	or loss	Share in other comp income	prehensive	Share in to comprehensive	
Name of the entity in the Group	As % of consolidated net assets	Amount	As % of consolidated profit or loss	Amount	As % of consolidated other comprehensive income	Amount	As % of total comprehensive income	Amount
Elgi Compressors USA (refer note 2)	A Inc. (Consolidate	d)						
March 31, 2024	16%	2,587.65	(8%)	(243.41)	48%	39.99	(6%)	(203.42)
March 31, 2023	20%	2,791.07	30%	1,116.69	719%	150.83	34%	1,267.52
PT Elgi Equipments Ir	ndonesia							
March 31, 2024	0%	49.71	0%	(1.92)	(2%)	(1.53)	0%	(3.45)
March 31, 2023	0%	53.16	0%	7.55	9%	1.92	0%	9.47
Industrial Air Compre	essors Pty Ltd (Cor	solidated)						
March 31, 2024	0%	198.99	2%	50.11	(3%)	(2.29)	1%	47.82
March 31, 2023	0%	151.17	1%	53.54	29%	6.03	2%	59.57
Elgi Compressors (M)	SDN.BHD.							
March 31, 2024	0%	(33.23)	(1%)	(33.69)	0%	0.37	(1%)	(33.32)
March 31, 2023	0%	0.08	0%	(15.58)	0%	0.06	0%	(15.52)
Joint Ventures (Investment as per ed Indian Elgi Sauer Compresso	. ,	note 3)						
March 31, 2024	1%	107.64	1%	34.76	0%	0.10	1%	34.86
March 31, 2023	1%	96.78	1%	32.00	1%	0.26	1%	32.26
Industrial Air Solution	ns LLP							
March 31, 2024	0%	1.22	0%	9.79	0%	-	0%	9.79
March 31, 2023	0%	0.79	0%	9.59	0%	-	0%	9.59
Sub-total								
March 31, 2024	117%	18,835.38	110%	3,474.25	98%	82.95	111%	3,557.20
March 31, 2023	117%	16,383.77	110%	4,107.68	516%	108.48	114%	4,216.16
Add/(less): Consolidation	•	ınd						
March 31, 2024	(17%)	(2,724.58)	(10%)	(355.39)	2%	(0.02)	(11%)	(355.41)
March 31, 2023	(17%)	(2,672.22)	(10%)	(399.59)	(416%)	(87.50)	(14%)	(487.09
Total								
March 31, 2024	100%	16,110.80	100%	3,118.86	100%	82.93	100%	3,201.79
				-				•

Note:

- (1) Elgi Equipments limited includes the group's share in the assets and results of L.G. Balakrishnan & Bros. and Elgi Services classified as Joint Operations and ESOP Trust.
- (2) Elgi Compressors USA Inc. includes share of profit or loss of joint ventures Evergreen Compressed Air and Vacuum LLC, Compressed Air Solutions of Texas LLC, PLA Holding Company LLC, G3 Industrial Solutions LLC, Gentex Air Solutions LLC and CS Industrial Services, LLC.
- (3) The amounts presented for Elgi Sauer excludes fair value gain on shares of Elgi Equipments Limited.

(All amounts are in Millions in INR unless otherwise stated)

51 Other Accounting Policies

(a) Principles of consolidation and equity accounting

(i) Subsidiaries

Subsidiaries are all entities (including structured entities) over which the group has control. The group controls an entity when the group is exposed to, or has rights to, variable returns from its involvement with the entity and has the ability to affect those returns through its power to direct the relevant activities of the entity. Subsidiaries are fully consolidated from the date on which control is transferred to the group. They are deconsolidated from the date that control ceases.

The acquisition method of accounting is used to account for business combinations by the group.

The group combines the financial statements of the parent and its subsidiaries line by line adding together like items of assets, liabilities, equity, income and expenses. Intercompany transactions, balances and unrealised gains on transactions between group companies are eliminated. Unrealised losses are also eliminated unless the transaction provides evidence of an impairment of the transferred asset. Accounting policies of subsidiaries have been changed where necessary to ensure consistency with the policies adopted by the group.

(ii) Joint arrangements

Under Ind AS 111 Joint Arrangements, investments in joint arrangements are classified as either joint operations or joint ventures. The classification depends on the contractual rights and obligations of each investor, rather than the legal structure of the joint arrangement. The group has both joint operations and joint ventures.

Joint operations

The group recognises its direct right to the assets, liabilities, revenues and expenses of joint operations and its share of any jointly held or incurred assets, liabilities, revenues and expenses.

Joint ventures

Interests in joint ventures are accounted for using the equity method (see (iii) below), after initially being recognised at cost in the consolidated balance sheet.

(iii) Equity method

Under the equity method of accounting, the investments are initially recognised at cost and adjusted thereafter to recognise the group's share of the post-acquisition profits or losses of the investee in profit and loss and the group's share of other comprehensive income of the investee in other comprehensive income. Dividends received or receivable from associates and joint ventures are recognised as a reduction in the carrying amount of the investment.

When the group's share of losses in an equity-accounted investment equals or exceeds its interest in the entity, including any other unsecured long-term receivables, the group does not recognise further losses, unless it has incurred obligations or made payments on behalf of the other entity.

Unrealised gains on transactions between the group and its associates and joint ventures are eliminated to the extent of the group's interest in these entities. Unrealised losses are also eliminated unless the transaction provides evidence of an impairment of the asset transferred. Accounting policies of equity accounted investees have been changed where necessary to ensure consistency with the policies adopted by the group.

The carrying amount of equity accounted investments are tested for impairment in accordance with the policy described in note 51(u) below.

(iv) Changes in ownership interests

When the group ceases to consolidate or equity account for an investment because of a loss of control, joint control or significant influence, any retained interest in the entity is remeasured to its fair value with the change in carrying amount recognised in profit or loss. This fair value becomes the initial carrying amount for the purposes of subsequently accounting for the retained interest as an associate, joint venture or financial asset. In addition, any amounts previously recognised in other comprehensive income in respect of that entity are accounted for as if the group had directly disposed of the related assets or liabilities. This may mean that amounts previously recognised in other comprehensive income are reclassified to profit or loss.

(All amounts are in Millions in INR unless otherwise stated)

51 Other Accounting Policies (Continued...)

If the ownership interest in a joint venture or an associate is reduced but joint control or significant influence is retained, only a proportionate share of the amounts previously recognised in other comprehensive income are reclassified to profit or loss where appropriate.

(b) Property, plant and equipment

Historical cost includes expenditure that is directly attributable to the acquisition of the items.

Subsequent costs are included in the asset's carrying amount or recognised as a separate asset, as appropriate, only when it is probable that future economic benefits associated with the item will flow to the group and the cost of the item can be measured reliably. The carrying amount of any component accounted for as a separate asset is derecognised when replaced. All other repairs and maintenance are charged to profit or loss during the reporting period in which they are incurred.

An asset's carrying amount is written down immediately to its recoverable amount if the asset's carrying amount is greater than its estimated recoverable amount. Gains and losses on disposals are determined by comparing proceeds with carrying amount. These are included in profit or loss within other income/(expense).

Refer Note 3(a) for entity specific accounting policies on Property, plant and equipment.

(c) Leases

As a lessee

Leases are recognised as right of use assets and corresponding liabilities at the date at which the leased asset are available for use by the group.

Assets and liabilities arising from a lease are initially measured on a present value basis. Lease liabilities include the net present value of the following lease payments:

- fixed payments (including in-substance fixed payments), less any lease incentives receivable
- variable lease payment that are based on an index or a rate, initially measured using the index or rate as at the commencement date
- amounts expected to be payable by the group under residual value guarantees

- the exercise price of a purchase option, if the group is reasonably certain to exercise that option and
- payments of penalties for terminating the lease, if the lease term reflects the group exercising that option.

Lease payments to be made under reasonably certain extension options are also included in the measurement of the liability. The lease payments are discounted using the interest rate implicit in the lease. If that rate cannot be readily determined, which is generally the case for leases in the group, the lessee's incremental borrowing rate is used, being the rate that the individual lessee would have to pay to borrow the funds necessary to obtain an asset of similar value to the right-of-use asset in a similar economic environment with similar terms, security and conditions.

To determine the incremental borrowing rate, the group:

- where possible, uses recent third-party financing received by the individual lessee as a starting point, adjusted to reflect changes in financing conditions since third party financing was received
- uses a build-up approach that starts with a riskfree interest rate adjusted for credit risk for leases held by group, which does not have recent third party financing and
- makes adjustments specific to the lease, such as term, country, currency and security.

Lease payments are allocated between principal and finance cost. The finance cost is charged to profit or loss over the lease period so as to produce a constant periodic rate of interest on the remaining balance of the liability for each period.

Right-of-use assets are measured at cost comprising the following:

- the amount of the initial measurement of lease liability
- any lease payments made at or before the commencement date less any lease incentives received
- any initial direct costs and
- restoration costs.

51 Other Accounting Policies (Continued...)

Right-of-use assets are generally depreciated over the shorter of the asset's useful life and the lease term on a straight-line basis. If the group is reasonably certain to exercise a purchase option, the right-of-use asset is depreciated over the underlying asset's useful life.

Payments associated with short-term leases of equipment are recognised on a straight-line basis as an expense in profit or loss. Short-term leases are leases with a lease term of 12 months or less.

As a lessor

Lease income from operating leases where the group is a lessor is recognised in other income on a straight-line basis over the lease term unless the receipts are structured to increase in line with expected general inflation to compensate for the expected inflationary cost increases. The respective leased assets are included in the balance sheet based on their nature.

(d) Investment properties

Property that is held for long-term rental yields or for capital appreciation or both and that is not occupied by the group, is classified as investment property. Investment property is measured initially at its cost, including related transaction costs. Subsequent expenditure is capitalised to the asset's carrying amount only when it is probable that future economic benefits associated with the expenditure will flow to the group and the cost of the item can be measured reliably. All other repairs and maintenance costs are expensed when incurred. When part of an investment property is replaced, the carrying amount of the replaced part is derecognised.

Refer Note 4 for entity specific accounting policies on investment properties.

(e) Intangible assets

(i) Goodwill:

Goodwill represents the future economic benefits arising from other assets acquired in a business combination that are not individually identifiable or separately recognised. Goodwill is not amortized but it is tested for impairment annually or more frequently if events or changes in circumstances indicate that it might be impaired and is carried at cost less accumulated impairment losses.

Goodwill is allocated to cash generating units for the purpose of impairment testing. The allocation is made to cash generating unit which is expected to benefit from business combination in which the goodwill arose.

(ii) Other Intangible assets:

Development costs that are directly attributable to the design and testing of identifiable and unique products controlled by the group are recognised as intangible assets when the following criteria are met:

- it is technically feasible to complete the asset so that it will be available for use
- management intends to complete the asset and use or sell it
- there is an ability to use or sell the product
- it can be demonstrated how the asset will generate probable future economic benefits
- adequate technical, financial and other resources to complete the development and to use or sell the asset are available and
- the expenditure attributable to the asset during its development can be reliably measured.

Directly attributable costs that are capitalised as part of the products include employee costs and an appropriate portion of relevant overheads.

Capitalised development costs are recorded as intangible assets and amortised from the point at which the asset is available for use. Research and development expenditure that do not meet the criteria for recognition as intangible assets are recognised as an expense as incurred. Development costs previously recognised as an expense are not recognised as an asset in the subsequent period.

Refer Note 5 for entity specific accounting policies on intangible assets.

(f) Investments and other financial assets

(i) Classification

The group classifies its financial assets in the following measurement categories:

- a) those to be measured subsequently at fair value (either through other comprehensive income or through profit or loss) and
- b) those measured at amortised cost.

(All amounts are in Millions in INR unless otherwise stated)

51 Other Accounting Policies (Continued...)

The classification depends on the entity's business model for managing the financial assets and the contractual terms of the cash flows. For assets measured at fair value, gains and losses will either be recorded in profit or loss or other comprehensive income. For investments in equity instruments, that are not held for trading, this will depend on whether the group has made an irrevocable election at the time of initial recognition to account for the equity investment at fair value through other comprehensive income.

The group reclassifies debt investments when and only when its business model for managing those assets changes.

(ii) Recognition

Regular way purchases and sales of financial assets are recognised on trade-date, the date on which the group commits to purchase or sale of financial asset.

(iii) Measurement

At initial recognition, the group measures a financial asset (excluding trade receivables which do not contain significant financing component) at its fair value plus, in the case of a financial asset not at fair value through profit or loss, transaction costs that are directly attributable to the acquisition of the financial asset. Transaction costs of financial assets carried at fair value through profit or loss are expensed in profit or loss.

Debt instruments

Subsequent measurement of debt instruments depends on the group's business model for managing the asset and the cash flow characteristics of the asset. There are three measurement categories into which the group classifies its debt instruments:

a) Amortised cost: Assets that are held for collection of contractual cash flows where those cash flows represent solely payments of principal and interest are measured at amortised cost. Interest income from these financial assets is included in the finance income using the effective interest rate method. Any gain or loss arising on derecognition is recognised directly in profit or loss and presented in other income/(other expenses). Impairment losses are presented as separate line item in the statement of profit and loss.

- b) Fair value through other comprehensive income (FVOCI): Assets that are held for collection of contractual cash flows and for selling the financial assets, where the assets' cash flows represent solely payments of principal and interest, are measured at fair value through other comprehensive income (FVOCI). Movements in the carrying amount are taken through OCI, except for the recognition of impairment gains or losses, interest income and foreign exchange gains and losses which are recognised in profit and loss. When the financial asset is derecognised, the cumulative gain or loss previously recognised in OCI is reclassified from equity to profit or loss and recognised in other income/(expense). Interest income from these financial assets is included in other income using the effective interest rate method. Foreign exchange gains and losses are presented in other income/(other expenses) and impairment expenses are presented as separate line item in statement of profit and loss.
- c) Fair value through profit or loss: Assets that do not meet the criteria for amortised cost or FVOCI are measured at fair value through profit or loss. A gain or loss on a debt investment that is subsequently measured at fair value through profit or loss and is not part of a hedging relationship is recognised in profit or loss and presented net in the statement of profit and loss within other income/(expense) in the period in which it arises. Interest income from these financial assets is included in other income.

Equity instruments

The group measures all equity investments at fair value (other than investments in joint ventures where it is accounted using the equity method). Where the group's management has elected to present fair value gains and losses on equity investments in other comprehensive income, there is no subsequent reclassification of fair value gains and losses to profit or loss following the derecognition of the investment. Dividends from such investments are recognised in profit or loss as other income when the group's right to receive payments is established.

All investments in equity instruments and contracts on those instruments are measured at fair value. However, in limited circumstances, cost may be an appropriate estimate of fair value. That may be the case if insufficient

51 Other Accounting Policies (Continued...)

more recent information is available to measure fair value, or if there is a wide range of possible fair value measurements and cost represents the best estimate of fair value within that range.

The entity accounts for its investment in power purchase agreements at cost as the change in performance of the investee or market or economic environment will not impact the ultimate cash flows of the equity instrument.

Changes in the fair value of financial assets at fair value through profit or loss are recognised in other income/ (expense) in the statement of profit and loss. Impairment losses (and reversal of impairment losses) on equity investments measured at FVOCI are not reported separately from other changes in fair value.

(iv) Impairment of financial assets

The group assesses on a forward looking basis the expected credit losses associated with its assets carried at amortised cost and FVOCI debt instruments. The impairment methodology applied depends on whether there has been a significant increase in credit risk. Note 39 details how the group determines whether there has been a significant increase in credit risk.

For trade receivables only, the group applies the simplified approach permitted by Ind AS 109 Financial Instruments, which requires expected lifetime losses to be recognised from initial recognition of the receivables.

(v) Derecognition of financial assets

A financial asset is derecognised only when

- a) The group has transferred the rights to receive cash flows from the financial asset or
- b) The group retains the contractual rights to receive the cash flows of the financial asset but assumes a contractual obligation to pay the cash flows to one or more recipients.

Where the group has transferred an asset, it evaluates whether it has transferred substantially all risks and rewards of ownership of the financial asset. In such cases, the financial asset is derecognised. Where the group has not transferred substantially all risks and rewards of ownership of the financial asset, the financial asset is not derecognised.

Where the group has neither transferred a financial asset nor retained substantially all risks and rewards

of ownership of the financial asset, the financial asset is derecognised if the group has not retained control of the financial asset. Where the group retains control of the financial asset, the asset is continued to be recognised to the extent of continuing involvement in the financial asset.

(vi) Income recognition

a) Interest income

Interest income from financial assets at fair value through profit or loss is disclosed as interest income within other income. Interest income on financial assets at amortised cost and financial assets at FVOCI is calculated using effective interest method is recognised in statement of profit and loss as part of other income.

Interest income is calculated by applying the effective interest rate to the gross carrying amount of financial assets except for financial assets that subsequently become credit impaired. For credit-impaired financial assets the effective interest rate is applied to the net carrying amount of the financial asset (after deduction of loss allowance).

b) Dividends

Dividends are recognised in profit or loss only when the right to receive payment is established, it is probable that the economic benefits associated with the dividend will flow to the group and the amount of the dividend can be measured reliably.

(g) Inventories

Raw materials and stores, work in progress, traded and finished goods

Raw materials and stores, work in progress, traded and finished goods are stated at the lower of cost and net realisable value. Cost of raw materials and traded goods comprises cost of purchases. Cost of work-in-progress and finished goods comprises direct materials, direct labour and an appropriate proportion of variable and fixed overhead expenditure, the latter being allocated on the basis of normal operating capacity. Cost of inventories also include all other costs incurred in bringing the inventories to their present location and condition. Costs are assigned to individual items of inventory on the basis of first-in first-out basis. Costs of purchased inventory are determined after deducting rebates and discounts. Net realisable value

(All amounts are in Millions in INR unless otherwise stated)

51 Other Accounting Policies (Continued...)

is the estimated selling price in the ordinary course of business less the estimated costs of completion and the estimated costs necessary to make the sale.

Refer Note 10 for group-specific accounting policies relating to inventories.

(h) Cash and cash equivalents

For the purpose of presentation in the statement of cash flows, cash and cash equivalents include cash on hand, deposits held at call with financial institutions, other short-term, highly liquid investments with original maturities of three months or less that are readily convertible to known amounts of cash and which are subject to an insignificant risk of changes in value. Other facilities availed from Bank are shown within borrowings in current liabilities in the balance sheet.

Cash Flow Statement: The Cash flow from Operating activities are prepared under the Indirect method, whereby profit or loss is adjusted for the effects of transactions of a non-cash nature, any deferrals or accruals of past or future operating cash receipts or payments and items of income or expense associated with investing or financing cash flows.

(i) Non-current assets (or disposal groups) held for sale and discontinued operations

Non-current assets (or disposal groups) are classified as held for sale if their carrying amount will be recovered principally through a sale transaction rather than through continuing use and a sale is considered highly probable. They are measured at the lower of their carrying amount and fair value less costs to sell, except for assets such as deferred tax assets, assets arising from employee benefits, financial assets and contractual rights under insurance contracts, which are specifically exempt from this requirement.

An impairment loss is recognised for any initial or subsequent write-down of the asset (or disposal group) to fair value less costs to sell. A gain is recognised for any subsequent increases in fair value less costs to sell of an asset (or disposal group), but not in excess of any cumulative impairment loss previously recognised. A gain or loss not previously recognised by the date of the sale of the non-current asset (or disposal group) is recognised at the date of derecognition.

Non-current assets (including those that are part of a disposal group) are not depreciated or amortised while they are classified as held for sale. Interest and other expenses attributable to the liabilities of a disposal group classified as held for sale continue to be recognised.

Non-current assets classified as held for sale and the assets of a disposal group classified as held for sale are presented separately from the other assets in the balance sheet. The liabilities of a disposal group classified as held for sale are presented separately from other liabilities in the balance sheet.

A discontinued operation is a component of the entity that has been disposed of or is classified as held for sale and that represents a separate major line of business or geographical area of operations, is part of a single coordinated plan to dispose of such a line of business or area of operations, or is a subsidiary acquired exclusively with a view to resale. The results of discontinued operations are presented separately in the statement of profit and loss.

(j) Contributed Equity

Equity shares are classified as equity.

Incremental costs directly attributable to the issue of new shares or options are shown in equity as a deduction, net of tax, from the proceeds.

(k) Employee Benefits

(i) Short-term obligations

Liabilities for wages and salaries, including non-monetary benefits that are expected to be settled wholly within 12 months after the end of the period in which the employees render the related service are recognised in respect of employees' services up to the end of the reporting period and are measured at the amounts expected to be paid when the liabilities are settled. The liabilities are presented as other financial liability in the balance sheet.

(ii) Other long-term employee benefit obligations

The liabilities for earned leave that are not expected to be settled wholly within 12 months after the end of the period in which the employees render the related service are measured as the present value of expected future payments to be made in respect of services provided by employees up to the end of the reporting period

(All amounts are in Millions in INR unless otherwise stated)

51 Other Accounting Policies (Continued...)

using the projected unit credit method. The benefits are discounted using the market yields at the end of the reporting period that have terms approximating to the terms of the related obligation. Remeasurements as a result of experience adjustments and changes in actuarial assumptions are recognised in profit or loss.

The amount of non-current and current portions of leave obligation is normally determined by a qualified Actuary and presented accordingly.

(iii) Post-employment obligations

The group operates the following post-employment schemes:

- (a) defined benefit plans such as gratuity and
- (b) defined contribution plans such as provident fund and Superannuation fund.

Gratuity obligations

The liability or asset recognised in the balance sheet in respect of defined benefit gratuity plans is the present value of the defined benefit obligation at the end of the reporting period less the fair value of plan assets. The defined benefit obligation is calculated annually by actuaries using the projected unit credit method.

The present value of the defined benefit obligation denominated in INR is determined by discounting the estimated future cash outflows by reference to market yields at the end of the reporting period on government bonds that have terms approximating to the terms of the related obligation.

The net interest cost is calculated by applying the discount rate to the net balance of the defined benefit obligation and the fair value of plan assets. This cost is included in employee benefit expense in the statement of profit and loss.

Remeasurement gains and losses arising from experience adjustments and changes in actuarial assumptions are recognised in the period in which they occur, directly in other comprehensive income. They are included in retained earnings in the statement of changes in equity and in the balance sheet.

Changes in the present value of the defined benefit obligation resulting from plan amendments or curtailments are recognised immediately in profit or loss as past service cost.

Defined contribution plans

The group pays provident fund and superannuation fund contributions to Employee Provident Fund Account as per Employees Provident Fund Act, 1952 and Life Insurance Corporation of India, respectively. The group has no further payment obligations once the contributions have been paid. The contributions are accounted for as defined contribution plans and the contributions are recognised as employee benefit expense when they are due. Prepaid contributions are recognised as an asset to the extent that a cash refund or a reduction in future payments is available.

(iv) Bonus plans

The group recognises a liability and an expense for bonuses. The group recognises a provision where contractually obliged or where there is a past practice that has created a constructive obligation.

(vi) Share based payments

Share based compensation benefits are provided to the employees via Elgi Equipments Limited Employees Stock Option Plan, 2019, an employee stock option scheme.

Employee Options:

The fair value of options granted under the Elgi Equipments Limited Employee Stock Option Plan, 2019 is recognised as an employee benefit expense with a corresponding increase in the equity. The total amount to be expensed is determined by reference to the fair value of the options granted. Refer note 47.

- including any market performance conditions (e.g., the entity's share price)
- excluding the impact of any service and non-market performance vesting conditions (e.g. profitability, sales growth targets and remaining an employee of the entity over a specified time period) and
- including the impact of any non-vesting conditions (e.g. the requirement for employees to hold the shares for a specific period of time).

The total expense is recognised over the vesting period, which is the period over which all of the specified vesting conditions are to be satisfied. At the end of each period, the entity revises its estimates of the number of options that are expected to vest based on the non-market vesting and service conditions. It recognises the impact

(All amounts are in Millions in INR unless otherwise stated)

51 Other Accounting Policies (Continued...)

of the revision to original estimates, if any, in profit or loss, with a corresponding adjustment to equity.

(l) Trade and Other Payables

These amounts represent liabilities for goods and services provided to the group prior to the end of financial year which are unpaid. Trade and other payables are presented as current liabilities unless payment is not due within 12 months after the reporting period. They are recognised initially at their fair value and subsequently measured at amortised cost using the effective interest method.

(m) Provisions

Provisions for legal claims, service warranties, volume discounts and returns are recognised when the group has a present legal or constructive obligation as a result of past events, it is probable that an outflow of resources will be required to settle the obligation and the amount can be reliably estimated. Provisions are not recognised for future operating losses.

Where there are a number of similar obligations, the likelihood that an outflow will be required in settlement is determined by considering the class of obligations as a whole. A provision is recognised even if the likelihood of an outflow with respect to any one item included in the same class of obligations may be small.

Provisions are measured at the present value of management's best estimate of the expenditure required to settle the present obligation at the end of the reporting period. The discount rate used to determine the present value is a pre-tax rate that reflects current market assessments of the time value of money and the risks specific to the liability. The increase in the provision due to the passage of time is recognised as interest expense.

(n) Borrowings

Borrowings are initially recognised at fair value, net of transaction costs incurred. Borrowings are subsequently measured at amortised cost. Any difference between the proceeds (net of transaction costs) and the redemption amount is recognised in profit or loss over the period of the borrowings using the effective interest method. Fees paid on the establishment of loan facilities are recognised as transaction costs of the loan to the extent that it is probable that some or all of the facility will be

drawn down. In this case, the fee is deferred until the draw down occurs. To the extent there is no evidence that it is probable that some or all of the facility will be drawn down, the fee is capitalised as a prepayment for liquidity services and amortised over the period of the facility to which it relates.

Borrowings are removed from the balance sheet when the obligation specified in the contract is discharged, cancelled or expired. The difference between the carrying amount of a financial liability that has been extinguished or transferred to another party and the consideration paid, including any non-cash assets transferred or liabilities assumed, is recognised in profit or loss as other income/(other expenses). Borrowings are classified as current liabilities unless the group has an unconditional right to defer settlement of the liability for at least 12 months after the reporting period.

(o) Borrowing costs

General and specific borrowing costs that are directly attributable to the acquisition, construction or production of a qualifying asset are capitalised during the period of time that is required to complete and prepare the asset for its intended use or sale. Qualifying assets are assets that necessarily take a substantial period of time to get ready for their intended use or sale. Investment income earned on the temporary investment of specific borrowings, pending their expenditure on qualifying assets is deducted from the borrowing costs eligible for capitalisation. Other borrowing costs are expensed in the period in which they are incurred.

(p) Derivatives and hedging activities

Derivatives are only used for economic hedging purposes and not as speculative investments. However where derivatives do not meet the hedge accounting criteria, they are classified as 'held for trading' for accounting purposes and are accounted for FVPL. They are presented as current assets and liabilities to the extent they are expected to be settled within 12 months after the end of the reporting period.

Derivatives are initially recognised at fair value on the date a derivative contract is entered into and are subsequently re-measured to their fair value at the end of each reporting period. The accounting for subsequent changes in fair value depends on whether the derivative

51 Other Accounting Policies (Continued...)

is designated as hedging instrument and if so, the nature of item being hedged.

The group designates derivatives as hedges of a particular risk associated with cash flows of recognised assets and liabilities and highly probable forecast transactions (cash flow hedges).

At inception of hedge relationship, the group documents the economic relationship between hedging instruments and hedged items including whether the changes in the cash flows of hedging instruments are expected to offset changes in cash flows of hedged items. The group documents its risk management objective and strategy for undertaking its hedge transactions.

The full fair value of hedging derivative is classified as a non current asset or liability when the remaining maturity of the hedged item is more than 12 months, it is classified as current asset or liability when the remaining maturity of the hedged item is less than 12 months.

(i) Cash flow hedges that qualify for hedge accounting

The effective portion of changes in the fair value of derivatives that are designated and qualify as cash flow hedges is recognised in cash flow hedging reserve within equity. The gain or loss relating to ineffective portion is recognised immediately in profit or loss, within other income/(other expenses).

Changes in the fair value of derivative that are designated and qualified as cash flow hedges are recognised in equity in the cash flow hedging reserve (net of tax). This gain or loss is released to profit or loss in the same period when the forecast transactions occur, thereby offsetting any exchange fluctuations that would have been recognised in the absence of the hedge.

The gain or loss relating to the effective portion of the interest rate swaps hedging variable rate borrowings is recognised in profit or loss within 'finance cost' at the same time as the interest expense on the hedged borrowings. When the forecast transaction is no longer expected to occur, the cumulative gain or loss and deferred costs of hedging that were reported in equity are immediately reclassified to profit or loss within other gains/(losses).

If the hedge ratio for risk management purposes is no longer optimal but the risk management objective remains unchanged and the hedge continues to qualify for hedge accounting, the hedge relationship will be rebalanced by adjusting either the volume of the hedging instrument or the volume of the hedged item so that the hedge ratio aligns with the ratio used for risk management purposes. Any hedge ineffectiveness is calculated and accounted for in profit or loss at the time of the hedge relationship rebalancing.

(ii) Derivatives that are not designated as hedges

The group enters into certain derivative contracts to hedge risks which are not designated as hedges. Such contracts are accounted for at fair value through profit or loss and are included in other income/(expense).

(q) Revenue from operations

Revenue is recognised when a customer obtains control of a promised goods or service and thus has the ability to direct the use and obtain the benefits from the goods or service in an amount that reflects the consideration (transaction price) to which the entity expects to be entitled in exchange for those goods and services. For each contract with a customer, the group applies the below five step process before revenue can be recognised:

- * identify contracts with customers
- * identify the separate performance obligation
- * determine the transaction price of the Contract
- * allocate the transaction price to each of the separate performance obligations, and
- * recognise the revenue as each performance obligation is satisfied.

Duty Drawback: Income from duty drawback is recognised on an accrual basis

Royalty: Royalty is recognised on accrual basis in accordance with terms of respective agreements.

Refer Note 29 for entity-specific policies on revenue.

(r) Government grants

Grants from the government are recognised at their fair value where there is a reasonable assurance that the grant will be received and the Company will comply with all the attached conditions. Government grants relating to income are deferred and recognised in the profit or loss over the period necessary to match them with the costs that they are intended to compensate.

(All amounts are in Millions in INR unless otherwise stated)

51 Other Accounting Policies (Continued...)

Government grant is recognised either as other income or adjusted against expenses depending upon the nature of the grant and the same is followed consistently. Government grants relating to purchase of property, plant and equipment are presented by deducting the grant from carrying amount of the asset.

(s) Income taxes

The income tax expense or credit for the period is the tax payable on the current period's taxable income based on the applicable income tax rate adjusted by changes in deferred tax assets and liabilities attributable to temporary differences and to unused tax losses.

Current tax liabilities (assets) for the current and prior periods are measured at the amount expected to be paid to (recovered from) the taxation authorities, using the tax rates (and tax laws) that have been enacted or substantively enacted by the end of the reporting period. Management periodically evaluates positions taken in tax returns with respect to situations in which applicable tax regulation is subject to interpretation. It establishes provisions where appropriate on the basis of amounts expected to be paid to the tax authorities.

Deferred income tax is provided in full, using the liability method, on temporary differences arising between the tax bases of assets and liabilities and their carrying amounts in the financial statements. However, deferred tax liabilities are not recognised if they arise from the initial recognition of goodwill. Deferred income tax is also not accounted for if it arises from initial recognition of an asset or liability in a transaction other than a business combination that at the time of the transaction affects neither accounting profit nor taxable profit (tax loss). Deferred income tax is determined using tax rates (and laws) that have been enacted or substantially enacted by the end of the reporting period and are expected to apply when the related deferred income tax asset is realised or the deferred income tax liability is settled.

Deferred tax assets are recognised for all deductible temporary differences and unused tax losses only if it is probable that future taxable amounts will be available to utilise those temporary differences and losses.

Deferred tax liabilities are not recognised for temporary differences between the carrying amount and tax bases of investments in subsidiaries and interest in joint arrangements where the group is able to control the timing of the reversal of the temporary differences and it is probable that the differences will not reverse in the foreseeable future.

Deferred tax assets are not recognised for temporary differences between the carrying amount and tax bases of investments in subsidiaries and interest in joint arrangements where it is not probable that the differences will reverse in the foreseeable future and taxable profit will not be available against which the temporary difference can be utilised.

Deferred tax assets and liabilities are offset when there is a legally enforceable right to offset current tax assets and liabilities and when the deferred tax balances relate to the same taxation authority. Current tax assets and tax liabilities are offset where the entity has a legally enforceable right to offset and intends either to settle on a net basis, or to realise the asset and settle the liability, simultaneously.

Current and deferred tax is recognised in profit or loss, except to the extent that it relates to items recognised in other comprehensive income or directly in equity. In this case, the tax is also recognised in other comprehensive income or directly in equity, respectively.

(t) Business combinations

A business combination is a transaction or other event in which an acquirer obtains control of one or more businesses and results in the consolidation of the assets and liabilities acquired. Business combinations are accounted for by applying the acquisition method. The group also elects to apply the optional test (the concentration test) which permits a simplified assessment of whether an acquired set of activities and assets is not a business on each transaction basis.

The consideration transferred is the sum of the acquisition-date fair values of the assets transferred, equity instruments issues or liabilities incurred by the acquirer to former owners of the acquiree. Deferred consideration payable is measured at its acquisition-date fair value. Contingent consideration to be transferred by the acquirer is recognised at the acquisition-date fair value. At each reporting date subsequent to the acquisition, contingent consideration payable is measured at its fair value with any changes in the fair value recognised in profit or loss unless the contingent consideration is classified as equity, in

51 Other Accounting Policies (Continued...)

which case the contingent consideration is carried at its acquisition-date fair value.

Goodwill is recognised initially at the excess of: (a) the aggregate of the consideration transferred, the fair value of the non-controlling interest and the acquisition date fair value of the acquirer's previously held equity interest (in case of step acquisition); over (b) the net fair value of the identifiable assets acquired and liabilities assumed. If the net fair value of the acquirer's interest in the identifiable assets acquired and liabilities assumed is greater than the aggregate of the consideration transferred, the fair value of the non-controlling interest and the acquisition date fair value of the acquirer's previously held equity interest, the difference is immediately recognised as a gain in the profit or loss.

Acquisition related costs are expensed as incurred.

(u) Impairment of assets

Goodwill and intangible assets that have an indefinite useful life are not subject to amortisation and are tested annually for impairment, or more frequently if events or changes in circumstances indicate that they might be impaired. Other assets are tested for impairment whenever events or changes in circumstances indicate that the carrying amount may not be recoverable. An impairment loss is recognised for the amount by which the asset's carrying amount exceeds its recoverable amount. The recoverable amount is the higher of an asset's fair value less costs of disposal and value in use. For the purposes of assessing impairment, assets are grouped at the lowest levels for which there are separately identifiable cash inflows which are largely independent of the cash inflows from other assets or groups of assets (cash-generating units). Non-financial assets other than goodwill that suffered an impairment are reviewed for possible reversal of the impairment at the end of each reporting period.

(v) Foreign currency translation

(i) Functional and presentation currency

Items included in the financial statements of the group's entities are measured using the currency of the primary economic environment in which the entity operates ('the functional currency'). The consolidated financial statements are presented in Indian rupee (INR), which is Elgi Equipment Limited's functional and presentation currency.

(ii) Transactions and balances

Foreign currency transactions are translated into the functional currency using the exchange rates at the dates of the transactions. Foreign exchange gains and losses resulting from the settlement of such transactions and from the translation of monetary assets and liabilities denominated in foreign currencies at year end exchange rates are generally recognised in profit or loss. They are deferred in equity if they relate to qualifying cash flow hedges.

Foreign exchange differences regarded as an adjustment to borrowing costs are presented in the statement of profit and loss, within finance costs. All other foreign exchange gains and losses are presented in the statement of profit and loss on a net basis within other income.

Non-monetary items that are measured at fair value in a foreign currency are translated using exchange rates at the date when the fair value was determined. Translation differences on assets and liabilities carried at fair value are reported as a part of the fair value gain or loss.

(iii) Group companies

The results and financial position of foreign operations (none of which has the currency of a hyperinflationary economy) that have a functional currency different from the presentation currency are translated into the presentation currency as follows:

- assets and liabilities are translated at the closing rate at the date of that balance sheet
- income and expenses are translated at average exchange rates (unless this is not a reasonable approximation of the cumulative effect of the rates prevailing on the transaction dates, in which incomes and expenses are translated at the dates of the transactions) and
- all resulting foreign exchange differences are recognised in other comprehensive income. On Consolidation, exchange differences arising from the translation of any net investment in foreign entities and of borrowings and other financial instruments designated as hedges of such investments, are recognised in other comprehensive income. When a foreign operation is sold, the associated exchange differences are reclassified to profit or loss as a part

(All amounts are in Millions in INR unless otherwise stated)

51 Other Accounting Policies (Continued...)

of the gain or loss on sale. Goodwill and fair value adjustments arising on the acquisition of a foreign operation are treated as assets and liabilities of the foreign operation and translated at the closing rate. The results and financial position of foreign operation which have a functional currency similar to the group are translated using the same principle enumerated in Note (y)(ii) above.

(w) Segment reporting

Operating segments are reported in a manner consistent with the internal reporting provided to the chief operating decision maker. The Managing Director (MD) of the company has been identified as the chief operating decision maker of Elgi Equipments Limited. He assesses the financial performance and position of the Company and its group and makes strategic decisions. The business activities of the Company comprise of manufacturing and sale of compressors. Accordingly, there is no other reportable segment as per Ind AS 108 Operating Segments. Refer note 41 for segment information presented.

(x) Offsetting financial instruments

Financial assets and liabilities are offset and the net amount is reported in the balance sheet where there is a legally enforceable right to offset the recognised amounts and there is an intention to settle on a net basis or realise the asset and settle the liability simultaneously. The legally enforceable right must not be contingent on future events and must be enforceable in the normal course of business and in the event of default, insolvency or bankruptcy of the group or the counterparty.

(y) Dividends

Provision is made for the amount of any dividend declared, being appropriately authorised and no longer at the discretion of the entity, on or before the end of the reporting period but not distributed at the end of the reporting period.

(z) Earnings Per Share

(i) Basic earnings per share

Basic earnings per share is calculated by dividing:

- the profit attributable to owners of the group
- by the weighted average number of equity shares outstanding during the financial year, adjusted for bonus elements in equity shares issued during the year and excluding treasury shares (note 48).
- (ii) Diluted earnings per share Diluted earnings per share adjusts the figures used in the determination of basic earnings per share to take into account:
- the after income tax effect of interest and other financing costs associated with dilutive potential equity shares and
- the weighted average number of additional equity shares that would have been outstanding assuming the conversion of all dilutive potential equity shares.

(aa) Insurance Claims

Insurance claims are accounted for on the basis of claims admitted/expected to be admitted and to the extent that the amount recoverable can be measured reliably and it is reasonable to expect ultimate collection.

(ab) Exceptional items

Exceptional items are those which in the management's judgement are material items that derive from events or transactions falling within the ordinary activities of the group but are not expected to be recurring. The nature and amount of exceptional items are relevant to the users of the financial statements in understanding the financial position or performance of the group. The same is presented separately in the statement of profit and loss (before tax) and balance sheet as applicable.

(ac) Rounding of amounts

All amounts disclosed in the financial statements and notes have been rounded off to the nearest millions as per the requirement of Schedule III, unless otherwise stated.

52 Relationship with struck off companies

The group has no transactions with the companies struck off under Companies Act, 2013 or Companies Act, 1956.

53 Compliance with number of layers of companies

The group has complied with the number of layers prescribed under the Companies Act, 2013.

For and on behalf of the Board of Directors

As per our reports of even date

ANVAR JAY VARADARAJ

Director

DIN: 07273942

JAIRAM VARADARAJ

Managing Director DIN: 00003361

For Price Waterhouse Chartered Accountants LLP

Firm Registration Number: 012754N/N500016

Chartered Accountants

DEVIKA SATHYANARAYANA

Company Secretary Membership No. F11323 **INDRANIL SEN**

Chief Financial Officer

BASKAR PANNERSELVAM

Partner

Membership No: 213126

Place: Coimbatore Place: Coimbatore Date: May 27, 2024 Date: May 27, 2024

FORM AOC-1 Part "A": Subsidiaries

(Pursuant to first proviso to sub-section (3) of section 129 read with rule 5 of Companies (Accounts) Rules, 2014) Statement containing salient features of the financial statement of subsidiaries:

(All amounts are in Million in INR unless otherwise stated)

Name of the Subsidiary Company	Adisons Precision Instruments Manufacturing Company Limited	ATS Elgi Limited	Elgi Gulf (FZE)	Elgi Compressors Do BRAZIL IMP. E.EXP.Ltda	Elgi Equipments Australia Pty Limited	Industrial Air Compressors Pty Ltd	F.R.Pulford & Son Pty Ltd	Advanced Air Compressors Pty Ltd
Financial Year of the Subsidiary ended on	March 31, 2024	March 31, 2024	March 31, 2024	March 31, 2024	March 31, 2024	March 31, 2024	March 31, 2024	March 31, 2024
Reporting Currency	INR	INR	AED	BRL	AUD	AUD	AUD	AUD
Exchange Rate	1.00	1.00	22.71	16.63	54.24	54.24	54.24	54.24
Share Capital	10.92	06:0	1.78	110.06	0.01	0.01	73.98	1
Reserves and Surplus	104.03	1,237.75	79.01	205.35	249.61	(104.18)	333.29	437.62
Total Liabilities	0.11	534.95	455.42	239.93	248.92	760.50	686.74	100.19
Total Assets (Excluding Investments)	115.06	1,773.60	536.21	555.34	498.49	6.84	898.22	537.74
Investments (Other than Investments in Subsidiaries and joint ventures)	•		ı	ı	,	ı	ı	0.07
Turnover	1	2,623.73	1,020.60	710.07	610.79	1	841.88	378.93
Profit before Taxation	0.72	267.12	71.25	259.16	124.60	(17.02)	9.45	97.00
Provision for Taxation	0.18	67.64	1	89.56	37.38	5.17	3.22	29.10
Profit after Taxation	0.54	199.48	71.25	169.60	87.22	(11.85)	6.20	06.79
Proposed Dividend	1	06'66	1	1	1	1	1	1
% of Shareholding	100%	100%	100%	100%	100%	100%	100%	100%

FORM AOC-1 Part "A" : Subsidiaries

(Pursuant to first proviso to sub-section (3) of section 129 read with rule 5 of Companies (Accounts) Rules, 2014)

Statement containing salient features of the financial statement of subsidiaries:

(All amounts are in Million in INR unless otherwise stated)

Name of the Subsidiary Company	Elgi Compressors Italy S.r.l.	Rotair Spa	Elgi Compressors Europe S.R.L	Elgi Compressors Iberia S.L.	Elgi Compressors Eastern Europe sp. z.o.o.	Elgi Compressors France SAS	Elgi Compressors Nordics	Elgi Compressors UK and Ireland Limited
Financial Year of the Subsidiary ended on	March 31, 2024	March 31, 2024	March 31, 2024	March 31, 2024	March 31, 2024	March 31, 2024	March 31, 2024	March 31, 2024
Reporting Currency	EURO	EURO	EURO	EURO	EURO	EURO	EURO	EURO
Exchange Rate	16.68	16.68	16.68	16.68	16.68	89.91	16:68	16.68
Share Capital	319.79	54.12	4.51	0.27	0.10	0.89	0.39	1
Reserves and Surplus	901.46	616.85	(2,725.77)	10.19	7.02	11.18	6.41	8.46
Total Liabilities	134.50	1,680.46	4,547.03	7.87	7.03	31.92	15.10	12.72
Total Assets (Excluding Investments)	426.70	2,351.41	1,823.17	18.33	14.15	43.99	21.90	21.18
Investments (Other than Investments in Subsidiaries and joint ventures)	•	0.02	1	•	ı	ı	1	1
Turnover	1	3,360.70	2,155.78	71.75	63.78	130.69	59.12	85.64
Profit before Taxation	181.13	323.07	(518.94)	3.42	2.97	97.9	3.73	4.34
Provision for Taxation	3.28	93.92	1	0.85	0.34	2.09	0.94	1.13
Profit after Taxation	177.85	229.15	(518.94)	2.57	2.63	4.17	2.79	3.21
Proposed Dividend	ı	134.87	1	1	ı	ı	ı	1
% of Shareholding	100%	100%	100%	100%	100%	100%	100%	100%

FORM AOC-1 Part "A" : Subsidiaries

(Pursuant to first proviso to sub-section (3) of section 129 read with rule 5 of Companies (Accounts) Rules, 2014) Statement containing salient features of the financial statement of subsidiaries:

(All amounts are in Million in INR unless otherwise stated)

Name of the Subsidiary Company	Elgi Compressors Southern Europe SRL	Elgi Compressors USA Inc.	Michigan Air Solutions, LLC	Patton's Inc.	Patton's Medical LLC.	PT Elgi Equipments Indonesia	Elgi Compressors (M) SDN. BHD.	Ergo Design Private Limited
Financial Year of the Subsidiary ended on	March 31, 2024	March 31, 2024	March 31, 2024	March 31, 2024	March 31, 2024	March 31, 2024	March 31, 2024	March 31, 2024
Reporting Currency	EURO	OSD	USD	OSD	USD	IDR	MYR	INR
Exchange Rate	16:68	83.40	83.40	83.40	83.40	0.01	17.62	1.00
Share Capital	0.89	1,088.29	455.64	2,789.12	8.34	19.05	17.89	0.10
Reserves and Surplus	9.75	862.90	(9.44)	(440.49)	(200.80)	30.65	(51.12)	6.14
Total Liabilities	33.94	6,201.91	307.96	1,500.71	1,114.96	54.60	61.68	15.12
Total Assets (Excluding Investments)	44.58	4,801.65	754.16	3,841.00	922.50	104.30	28.45	21.36
Investments (Other than Investments in Subsidiaries and joint ventures)	1	1	1	ı	1	ſ	•	ı
Turnover	105.74	4,478.02	677.63	1,739.83	1,266.82	145.01	22.91	21.86
Profit before Taxation	6.17	188.89	(111.60)	(402.48)	89.9	(0.66)	(33.69)	0.63
Provision for Taxation	1.97	50.75	(29.90)	(105.85)	1.56	1.26	1	0.29
Profit after Taxation	4.20	138.14	(81.70)	(296.63)	5.12	(1.92)	(33.69)	0.34
Proposed Dividend	1	1	1	1	1	1	1	1
% of Shareholding	100%	100%	100%	100%	100%	100%	100%	100%

FORM AOC-1

Part "B": Associates and Joint Ventures

Statement pursuant to Section 129 (3) of the Companies Act, 2013 related to Associate Companies and Joint Ventures

(All amounts are in Millions in INR unless otherwise stated)

S. No	o Name of Joint Ventures	Elgi Sauer Compressor Ltd	Industrial Air Solutions LLP	Evergreen Compressed Air & Vaccum LLC	PLA Holding Company LLC	Compressed Air Solutions Of Texas, LLC So	G3 Industrial Solutions, LLC**	Gentex Air Solutions LLC	CS Industrial LLC	CS Industrial L.G. Balakrishnan & LLC Bros (Firm)	Elgi Services
-	Shares of Associate or Joint Ventures held by the Company on the year end										
	No of Shares	168,994									
	Amount of Investment in Associates or Joint Venture	1.69	4.00	40.25	76.86	8.35	18.77	14.18	8.35	124.00	0.40
	Extent of Holding	76%	%05	20%	20%	20%	33.33%	33.33%	33.33%	%86	%08
7	Description of how there is significant influence	Joint Venture	Joint Venture	Joint Venture	Joint Venture	Joint Venture	Joint Venture	Joint Venture	Joint Venture	Joint Operation Joint Operation	Joint Operation
23	Reason why the associate/joint venture is not consolidated	Consolidated to the extent of holding i.,e 26%	Consolidated to the extent of holding i.,e 50%	Consolidated to the extent of holding i.,e 50%	Consolidated to the extent of holding i.,e 50%	Consolidated to the extent of holding i,e 50%	Consolidated to the extent of holding i,e 33.33%	Consolidated to the extent of holding i.,e 33.33%	Consolidated to the extent of holding i.,e 33.33%	Consolidated to the extent of holding i,e 98%	Consolidated to the extent of holding i.,e 80%
4	Networth attributable to Shareholding as per latest audited Balance Sheet *	107.64	1.22	33.82	30.63	30.65	28.01**	6.44	4.27	124.00	0.40
2	Profit / Loss for the Year										
	i. Considered in Consolidation*	34.49	9.78	(1.89)	(16.72)	24.94	9.31	(4.04)	(4.05)	0.21	•
	ii. Not Considered in Consolidation	99.23	11.66	(1.04)	(14.06)	24.94	18.61	(8.08)	(8.11)	00.00	1

^{*}Net of unrealised profits on Inter-company stock and Inter-Co dividend.

^{**} classified as asset held for sale.

Subsidiaries

India: ATS ELGI LIMITED, Private Industrial Estate, Kurichy, Coimbatore, Tamil Nadu, India – 641021, Tel: +91-422-2589999, Fax: +91-422-2589800, Web: www.ats-elgi.com, Email: enquiry@ats-elgi.com

ADISONS PRECISION INSTRUMENTS MANUFACTURING COMPANY LTD, Elgi Industrial Complex III, Trichy Rd., Singanallur, Coimbatore, Tamil Nadu, India – 641005

ERGO DESIGN PRIVATE LIMITED, India House, New no. 1443/1, Trichy Road, Coimbatore – 641018. Tel: +91 422 230 4141, Fax: +91 422 238 6301

Australia: ELGI EQUIPMENTS AUSTRALIA PTY LTD, 7/66 Pritchard Road, Virginia, Queensland – 4014. Tel: +61 7 3106 0589 (Dir) Email: enquiry@elgi.com.au, Web: www.elgi.com.au

INDUSTRIAL AIR COMPRESSORS PTY LTD Level 38, 345 Queen St, Brisbane Old 4000, Australia

F.R. PULFORD & SON PTY LTD 3 Squill Place, Arndell Park NSW 2148. Web: www.pulford.com.au/ Phone no: 1300 138 124 Email: sales@pulford.com.au/

ADVANCED AIR COMPRESSORS PTY LTD 3 Squill Place, Arndell Park NSW 2148. Web: www.advancedair.com.au/ E-mail: aacair@advancedair.com.au. Phone no: 02 9193 8100 196

Brazil: ELGI COMPRESSORS DO BRASIL IMP.E.EXP LTDA, Rua Quinze de Novembro, 200 Galpão II - Bairro Paineiras, Itupeva - São Paulo CEP: 13.295-000, Brasil. Tel: +55 (11) 4496 5519, 4496 6611, E-mail: enquiry@elgi.com.br, Web: www.elgi.com/br/

Indonesia: PT ELGI EQUIPMENTS INDONESIA, Kawasan Pergudangan, Bizpark Commercial Estate, Pulogadung Jl, Raya Bekai Km. 21, 5 Block A3 No. 12, Kel. Rawa Terate, Kec. Cakung, Pulogadung Jakarta Timur 13920, Tel: +62-21-46822216, 46827388, E-mail: indonesia-enquiry@elgi.com, Web: www.elgi.co/id/

Italy: ELGI COMPRESSORS ITALY S.R.L, Via Del Babuino 51, 00187 -Rome(RM) Tel: +39 011 0620887, Email: elgi italy@elgi.com

ELGI COMPRESSORS SOUTHERN EUROPE S.R.L, Corso Unione Sovietica 612/3/C 10135 Torino - Italy

ROTAIR SPA, Via Bernezzo-67, 12023, Caraglio (CN), Italy, Tel: +39-0171619676, Fax: +39 0171619677, E-mail: info@rotairspa.com, Web: www.rotairspa.com

Belgium: ELGI COMPRESSORS EUROPE S.R.L, Dreve Richelle 167, 1410 Waterloo, Brussels, Belgium, E-mail: euenquiry@elgi.com, Web: www.elgi.com/eu/

Middle East: ELGI GULF FZE, PO Box: 120695, P6-27, SAIF Zone, Sharjah, U.A.E. Tel: +971 6 557 9970, +971 50 457 6470, Fax: +971 6 557 9980, E-mail: gulfenquiry@elgi.com, Web: www.elgi.com/me/

ELGI GULF MECHANICAL AND ENGINEERING EQUIPMENT TRADING LLC, 20/1 Empire Heights, Podium Level 3, Business Bay, Dubai UAE.

USA: ELGI COMPRESSORS USA, INC 1500-N Continental Blvd Charlotte, NC 28273 USA Tel: 704-943-7966 E-mail: usa.sales@elgi.com, Web: www.elgi/us/

PATTONS INC. 3201 South Boulevard. Charlotee, NC 28209, USA. Tel.: 704-523-4122, E-Mail: info@pattonsinc.com, Web: https://www.pattonsinc.com PATTONS INC 4610 Entrance Drive Suite H, Charlotte, NC 28273

PATTONS MEDICAL LLC, 4610 Entrance Drive Suite H, Charlotte, NC 28273, USA. Tel: 704-529-5442, E-Mail: sales@pattonsmedical.com, Web: https://www.pattonsmedical.com

MICHIGAN AIR SOLUTIONS LLC, 4511 Clay Ave SW Grand Rapids, MI 49548, USA. Tel: 800-727-2479. E-mail: info@mi-air.com, Web: https://www.mi-air.com

GROUP ENTITIES' ADDRESS ELGI EQUIPMENTS LIMITED

UK: ELGI COMPRESSORS UK & IRELAND, 4th Floor, Imperial House, 8 Kean St, London WC2B 4AS, United Kingdom. Tel: 0800 844 52 60. E-Mail: elgi-uk_ireland@elgi.com

Sweden: ELGI COMPRESSORS NORDICS, Box 11920, 404 39 Goteborg, Gothenburg, Sweden. Tel: +46812111175, Email: elgi_nordics@elgi.com

Poland: ELGI COMPRESSORS EASTERN EUROPE SP. Z.O.O, ul. BITWY WARSZAWSKIEJ 1920 R., nr 7, lok Warsaw, Poland. Tel: +48221530318 E-Mail: elgi_easterneurope@elgi.com, Web: https://www.elgi.com/eu/pl/

France: ELGI COMPRESSORS FRANCE SAS, 10 Rue De Penthièvre 75008 Paris, France. Tel + 33 9 73038248, E-Mail: elgi_france@elgi_com, Web: https://www.elgi.com/eu/fr/

Spain: ELGI COMPRESSORS IBERIA SL, Calle Marques de Urquijo 28008 Madrid, Espana VAT: B88550454. Tel: + 34910602138, E-Mail: elgi_iberia@elgi.com, Web: https://www.elgi.com/eu/es/

Malaysia: ELGI COMPRESSORS (M) SDN. BHD, No.7, Jalan Anggerik Mokara 31/44, Sek. 31, Kota Kemuning, 40460 Shah Alam, Selangor, Malaysia. Tel: +603-5120 1544, Email: malaysia-enquiry@elgi.com, Web: www.elgi.com.my

Joint Ventures

India: ELGI SAUER COMPRESSORS LIMITED, S.F. No. 322/2B Part, Codissia Industrial Park Limited, Kallapalayam Village, Sulur Taluk, Coimbatore – 641201, India, Tel: +91-422-2589634, 2589510, Fax: +91-422-2573697, E-mail: info@elgisauer.com, Web: www.elgisauer.com

INDUSTRIAL AIR SOLUTIONS LLP, 1, R R Industrial Estate, Opposite Shanthi Gears Regd Office, Singanallur, Coimbatore, Tamil Nadu – 641005, Tel: 0422 227 1862

USA: EVERGREEN COMPRESSED AIR AND VACUUM LLC, 810 SW 34th St, Suite D, Renton, WA 98057, USA. Tel: 206-474-4451, E-Mail: <u>info@evergreencompressedair.com</u>, Web: <u>https://www.evergreencompressedair.com</u>

COMPRESSED AIR SOLUTIONS OF TEXAS LLC, 3340 Greens Road, Suite A680, Houston, TX 77032-2376, Mecklenburg, USA. Tel: 346-388-4198, E-Mail: info@castcompressor.com, Web: https://www.castcompressor.com

PLA HOLDING COMPANY LLC, 16312 Bloomfield Ave, Cerritos, CA 90703

PATTONS of CALIFORNIA LLC, 16312 Bloomfield Avenue, Cerritos, CA 90703, USA. Tel: 562 229 0955, E-Mail: info@pattonsca.com, Web: https://www.pattonsca.com

G3 INDUSTRIAL SOLUTIONS LLC, 8291 Melrose Drive Lenexa, KS 66214, USA. Tel: 816 381 4883, E-Mail: info@g3ind.com. Web: https://www.g3industrialsolutions.com/

GENTEX AIR SOLUTIONS, LLC., 12801 Harmon Road Unit #105 Fort Worth, TX 76177, Tel: 817-930-2621 Email: Sales@gentexair.com, Web: https://www.gentexair.com

CS INDUSTRIAL SERVICES LLC, 4610 Entrance Drive – Suite H, Charlotte, NC 28273; Operational address: 1994, Lakeview Road – Suite 5, Lakeview, NY 14085 Office#: 716-799-3908, Web: https://www.cs-ind.com/

Overseas Offices

Thailand: ELGI EQUIPMENTS LIMITED, 223/66 14th Floor, Country Complex BLDG A, Sanphawut Rd, Bangna Tai, 5 Bangna, Bangkok 10260. Tel: +662-7455160, E-mail: thailand-enquiry@elgi.com, Web: www.elgi.com/th/





ELGI EQUIPMENTS LIMITED
Singanallur, Coimbatore – 641005, India.
T: +91 422 2589555 E: enquiry @elgi.com

Follow us on









