

Ref: PEL 37/ 2024-25 Date: February 03, 2025

То	То
The Secretary	The Manager,
BSE Limited	Listing Department
Phiroze Jeejeebhoy Towers,	National Stock Exchange of India Limited
Dalal Street,	Exchange Plaza, C-1, G Block, Bandra-Kurla
Mumbai - 400001	Complex, Bandra (East), Mumbai – 400 051
Scrip Code: 544238	Trading Symbol: PREMIERENE

Sub: Investor/analyst presentation on financial results for the quarter and nine months ended December 31, 2024

Dear Sir/ Madam,

Pursuant to Regulation 30 of the SEBI (Listing Obligations and Disclosure Requirements) Regulations, 2015, enclosed herewith is the investor/analyst presentation with respect to financial results for the quarter and nine months ended December 31, 2024.

The same is also being made available on the Company's website www.premierenergies.com.

Thanks & Regards,

For Premier Energies Limited

Ravella Sreenivasa Rao Company Secretary & Compliance officer

Encl: As above

CORPORATE OFFICE: 8th FLOOR, ORBIT TOWER 1 **REGD. OFFICE:** PLOT NO.8/B/1 & 2. SY.NO. 83/1, HYDERABAD KNOWLEDGE CITY TSIIC, RAIDURGAM, HYDERABAD- 500081 TELANGANA, INDIA

E-CITY (FAB CITY). MAHESHWARAM MANDAL, RAVIRYALA VILLAGE, RANGA REDDY DISTRICT-501359 TELANGANA, INDIA

MFG. UNIT: SY. NO.53, ANNARAM VILLAGE GUMMADIDALA-MANDAL SANGAREDDY DISTRICT-502313 TELANGANA, INDIA

T: +91 40 27744415/16 | E: INFO@PREMIERENERGIES.COM | W: PREMIERENERGIES.COM GST 36AABCP8800D1ZP | CIN U40106TG1995PLC019909

PREMIER ENERGIES LIMITED

Quarterly Presentation

Q3 FY 2025





Disclaimer

This presentation has been prepared by the Company based on information and data which the Company considers reliable, but the Company makes no representation or warranty, express or implied, whatsoever, and no reliance shall be placed on, the truth, accuracy, completeness, fairness and reasonableness of the contents of this Presentation.

Certain matters discussed in this presentation may contain statements regarding the Company's market opportunity and business prospects that are individually and collectively forward-looking statements. Such forward-looking statements are not guarantees for the future performance of the Company and subject to known and unknown risks, uncertainties, and assumptions that are difficult to predict by the Company.

These risks and uncertainties include but are not limited to, performance of the Indian economy and of the economies of various international markets, the performance of the industry in India and worldwide competition, the Company's ability to successfully implement its strategy, Company's future levels of growth and expansion, technological implementation, changes and advancements, changes in revenue, income or cash flows, withdrawal of governmental fiscal incentives, the Company's market preferences and its exposure to market risks, as well as other risks.





AGENDA

- 01 **About Us**
- 02 Industry Highlights
- 03 **Business Updates**
- 04 **Financial Performance**
- 05 Sustainability and ESG

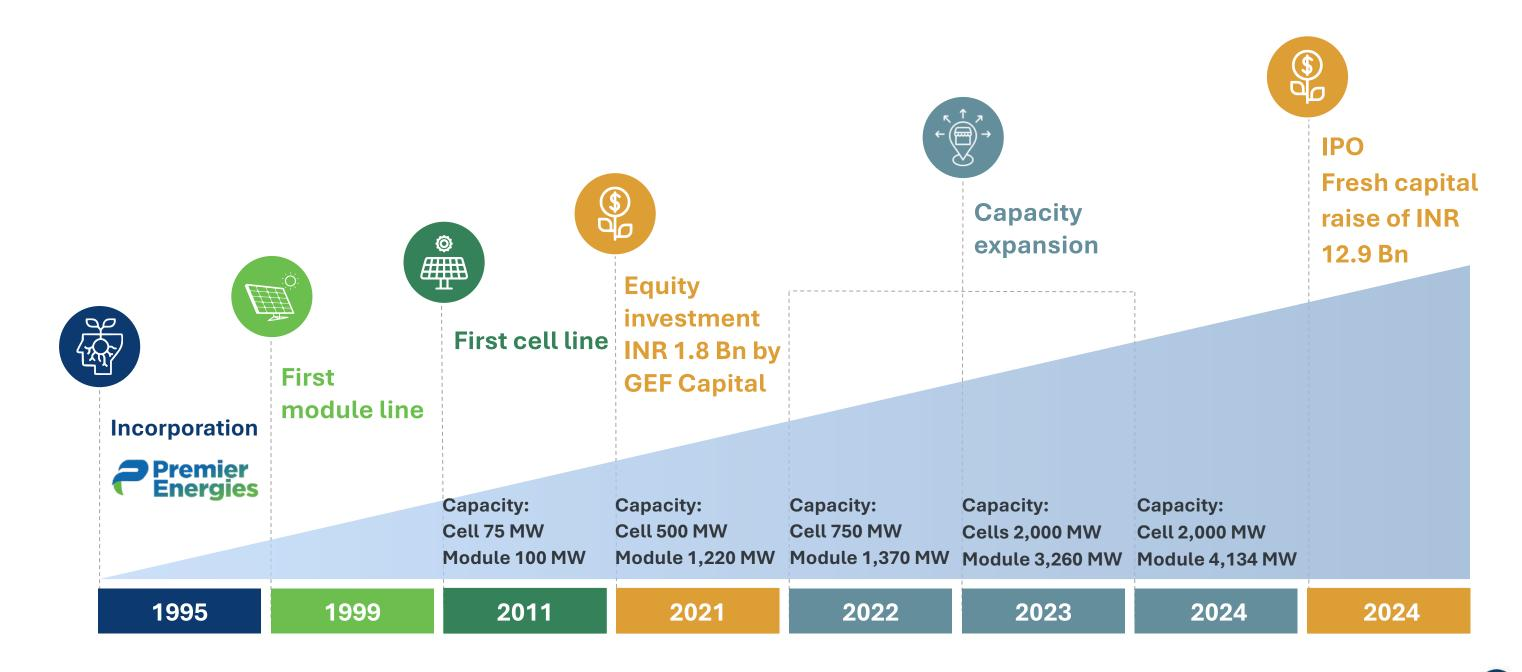


ABOUT US



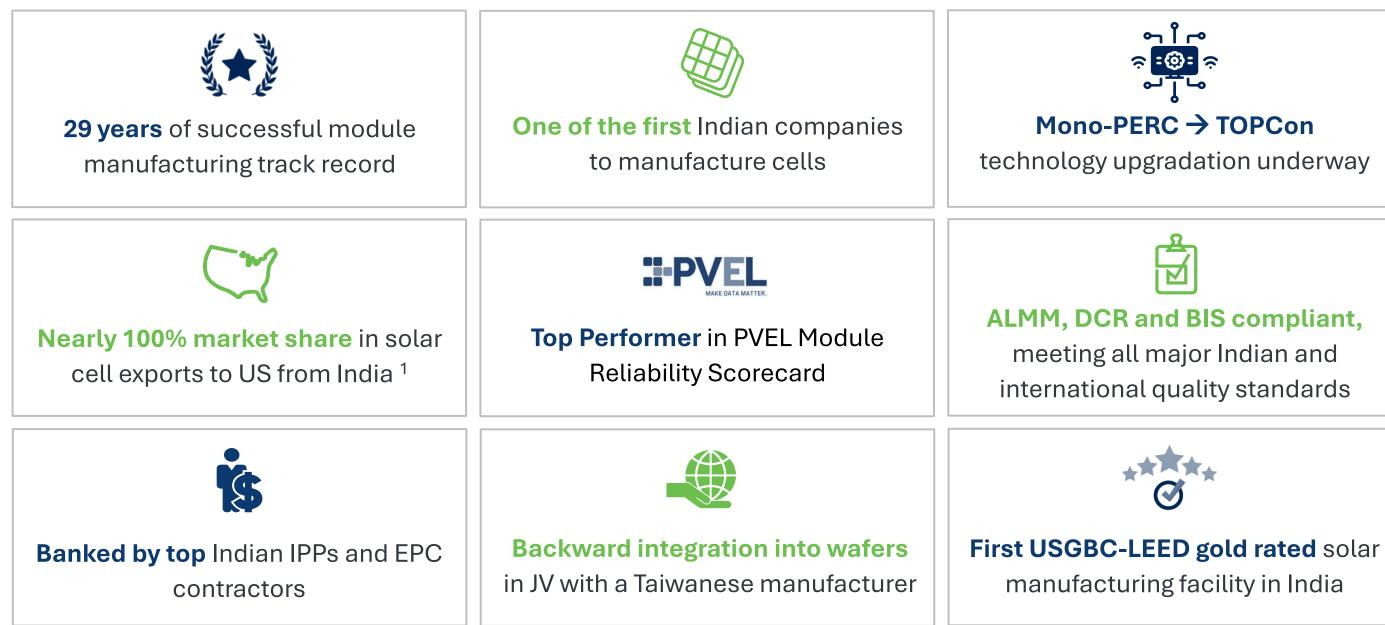


A pioneer in solar cell and module manufacturing





Leading Indian manufacturer of cells and modules







Moving towards integrated operations

Wafer manufacturing 2.0 GW pa	Cell manufacturing 2.0 GW pa	Additional Module manufacturi 4.1 GW pa	ng	
Production expected to commence in FY 2026	Expansion to 7 GW capacity by Q1 FY 2027	Expansion to 9.1 GW capacity by Q4 FY 2026		C I S





Ground-mounted projects, rooftop systems and solar pumps

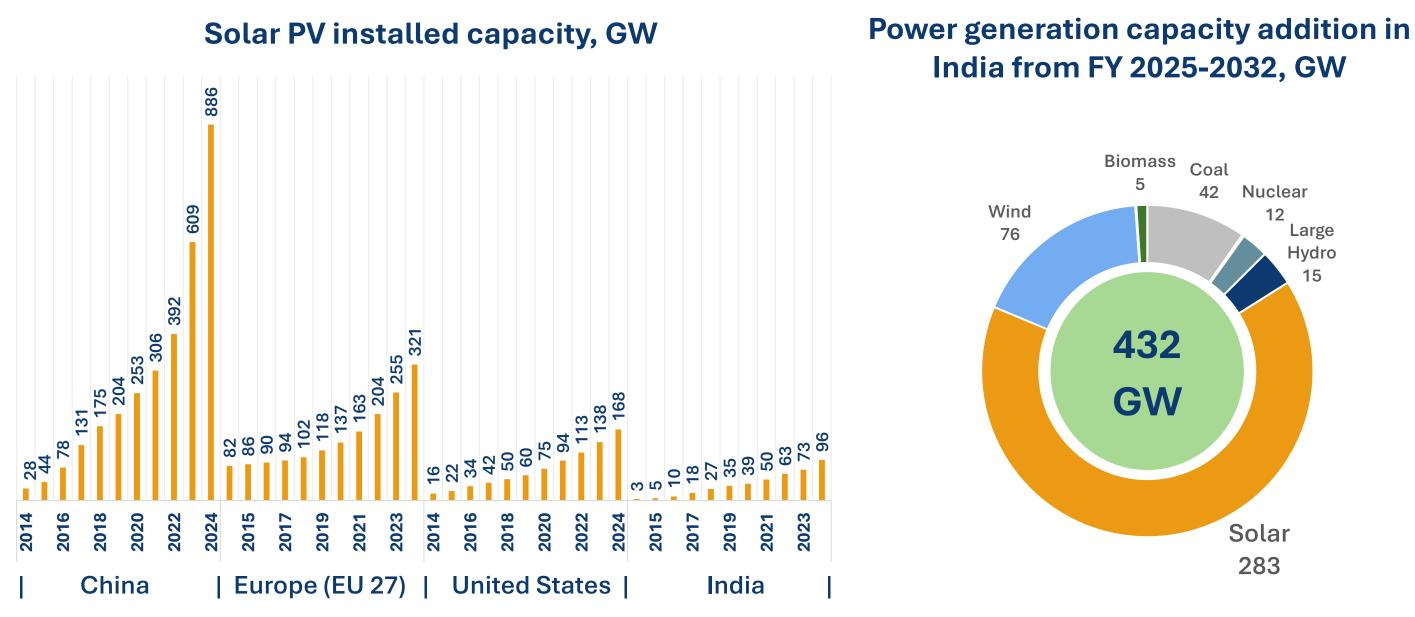
INDUSTRY HIGHLIGHTS



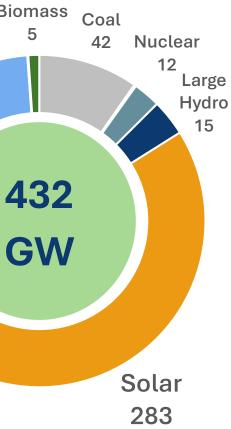




Most popular technology worldwide







Strong policy tailwinds for solar sector

Demand-side support

Renewable Purchase Obligation

RPO target for DISCOMs and bulk users rising from 29.9% in FY 2025 to 43.3% in FY 2030

PM Surya Ghar Muft Bijli Yojana (residential rooftop)

25-30 GW residential rooftop installations in 3 years using DCR modules

PM Kusum Scheme (agri-solar)

34.8 GW capacity addition by March 2026 using domestic modules

CPSU Scheme – Phase II

12 GW grid-connected solar power capacity with DCR modules

Green Open Access Rules

Grid access for consumers with over 100 kW consumption

Supply-side support

Solar park scheme

37.7 GW land and transmission infrastructure for project developers by FY2026

Transmission and evacuation system upgrades

INR 2.4 trillion capital expenditure by FY 2030 focused mainly on renewable capacity addition

Standard competitive bidding framework

100% transparency in allocation of all projects

Liberalised investment regime

100% FDI in sector



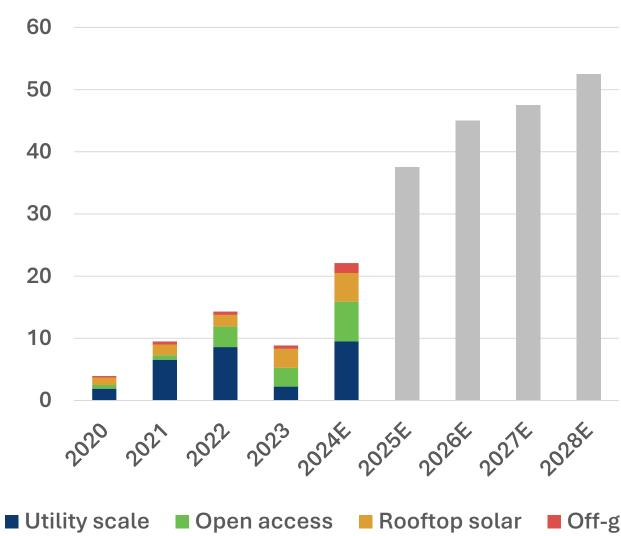
Attractive growth prospects for solar manufacturing

Policy support measures

Production Linked Incentives
INR 240 Bn incentives for 48.3 GW integrated capacity
Import Duties
BCD of 40% on modules, 25% on cells
ALMM
Enlisting requirement for cell and module manufacturing
Lower corporate tax rate
15% tax for companies incorporated on or after October 2019
Domestic Content Requirement
For residential solar, agri-solar and PSU schemes (total up to 77 GW)
State government subsidies

Up to 30% subsidies on capital and/ or operating expenditure by multiple states, plus rebates on GST, water and electricity charges

Solar capacity addition in India, GW AC





Off-grid

Key sector developments in the last quarter

ALMM mandatory for solar cells

Starting June 2026, use of **ALMM-listed solar cells** would be mandatory for most projects. This mandate would also apply to all utility scale projects bid after 9 December 2024.

	_		
	_		
	_		
_	_		

Provisional anti-dumping duty on Chinese and Vietnamese solar glass imports

The Director General of Trade Remedies has set a provisional **minimum import price** on solar glass from **China** (USD 673-677/ MT) and **Vietnam** (USD 565/ MT) to protect domestic industry, potentially raising module manufacturing cost by up to **3%**.



New manufacturing incentives for clean energy equipment in Andhra Pradesh and Telangana

Both states have proposed **multiple benefits** including 25% capital cost subsidy, rebates on water and electricity tariffs, and 100% waiver of grid charges, stamp duty on land and state GST for renewable equipment manufacturers.



Open access market reform in Andhra Pradesh and Haryana

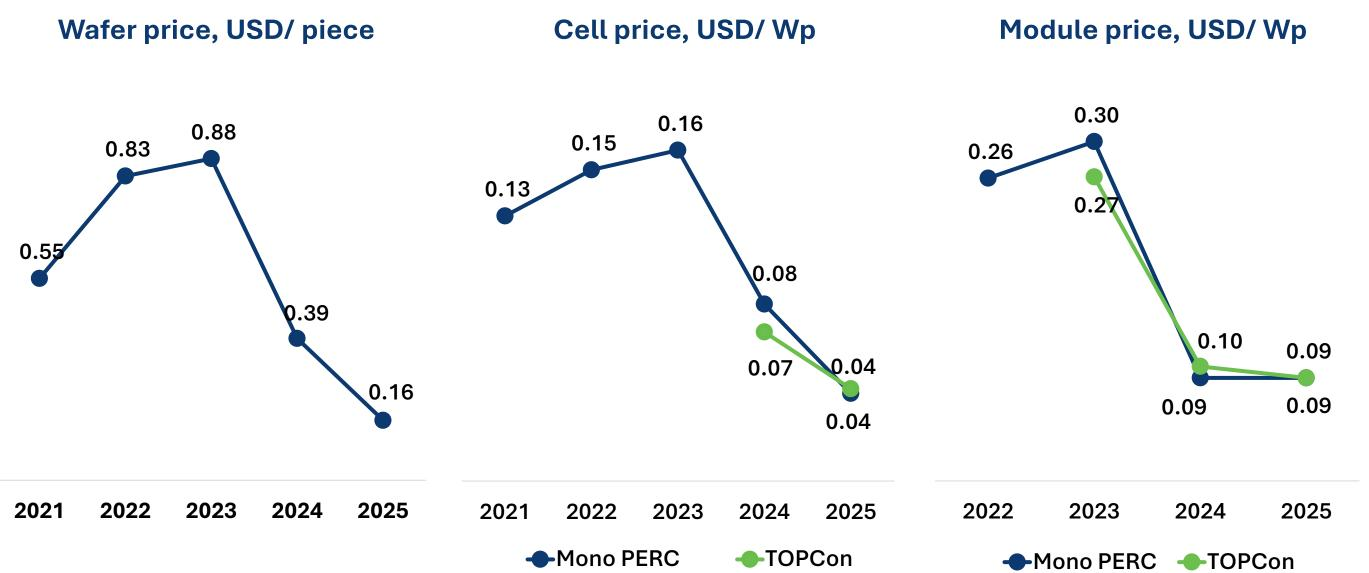
The reforms are expected to provide a further fillip to the growth of this market, already growing strongly in Maharashtra, Gujarat, Karnataka and Tamil Nadu.

US sets anti-dumping duty for South-east Asian solar cells

US trade officials have announced preliminary levy of **anti-dumping duty** ranging between 21.3% and 271.3% on **solar cell imports** from Cambodia, Malaysia, Thailand and Vietnam.



Overcapacity in China leading to decline in prices

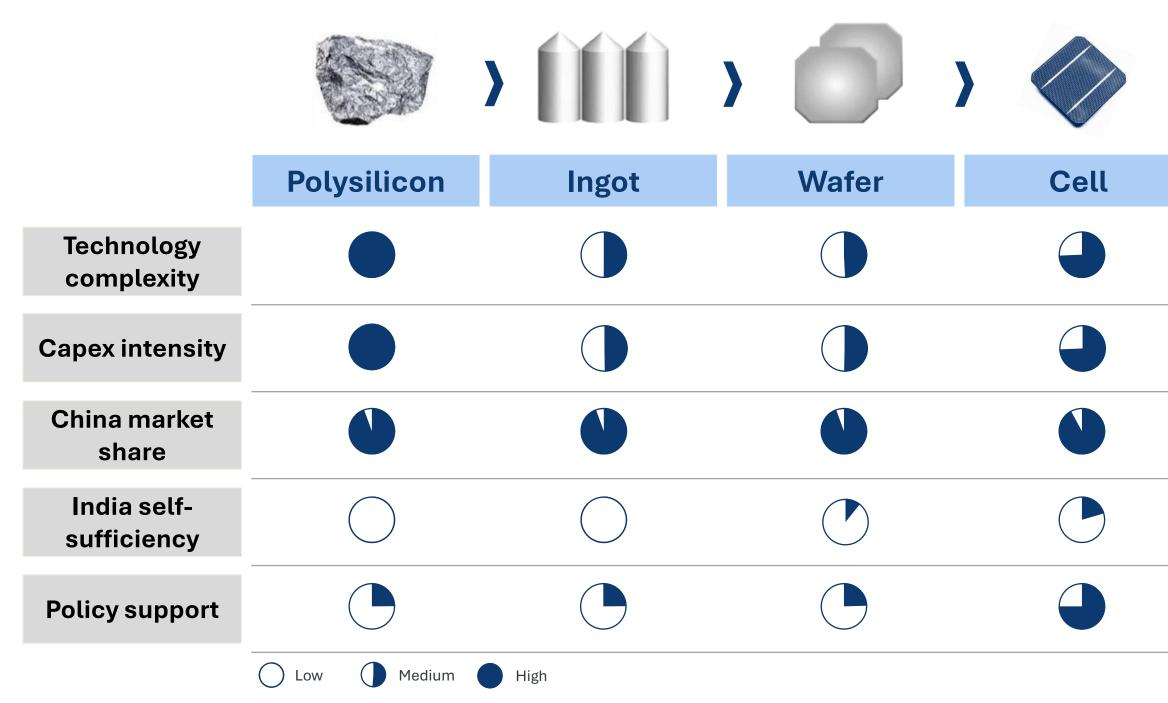


Source: Infolink Consulting | Note: These are FOB China prices.

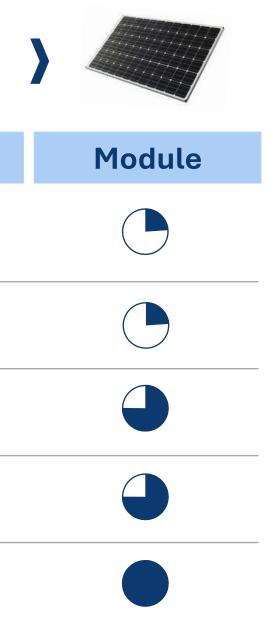




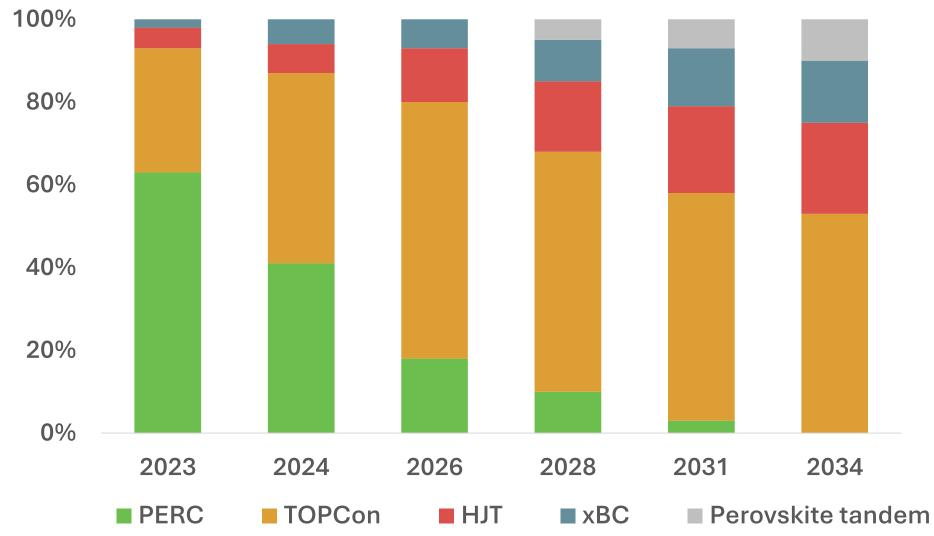
Solar manufacturing value chain







Evolution in solar cell technology



Solar cell technology market share

Source: PV Tech, Infolink Consulting



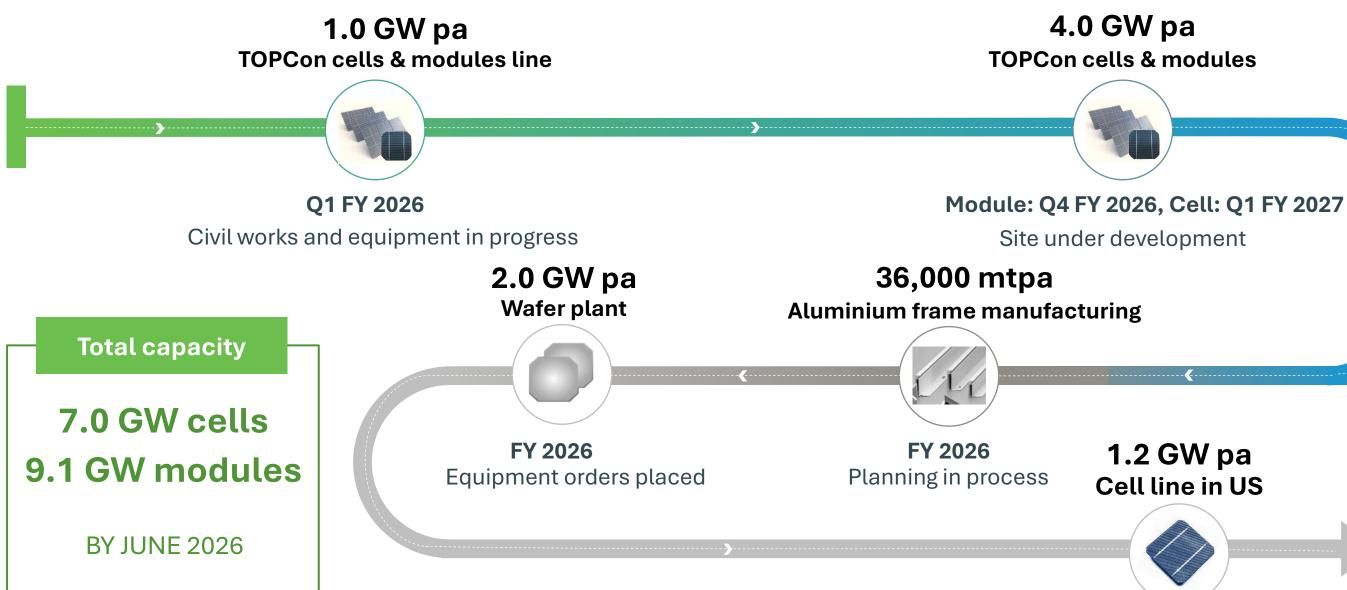
BUSINESS UPDATES

QU

1.1 + 1.2 -



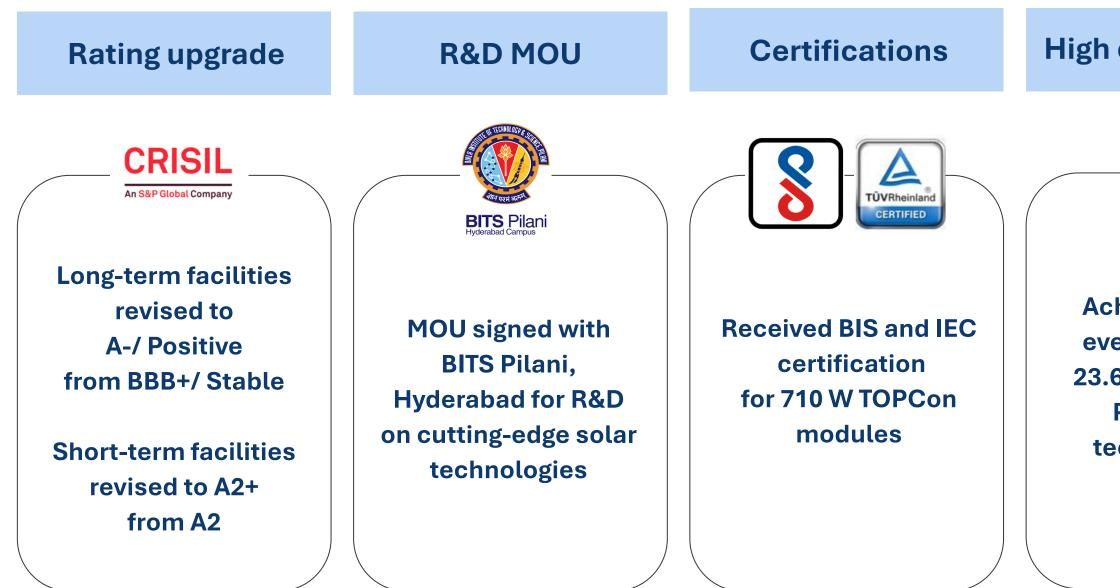
Expansion plans underway





FY 2028 Under review

Other business updates



18



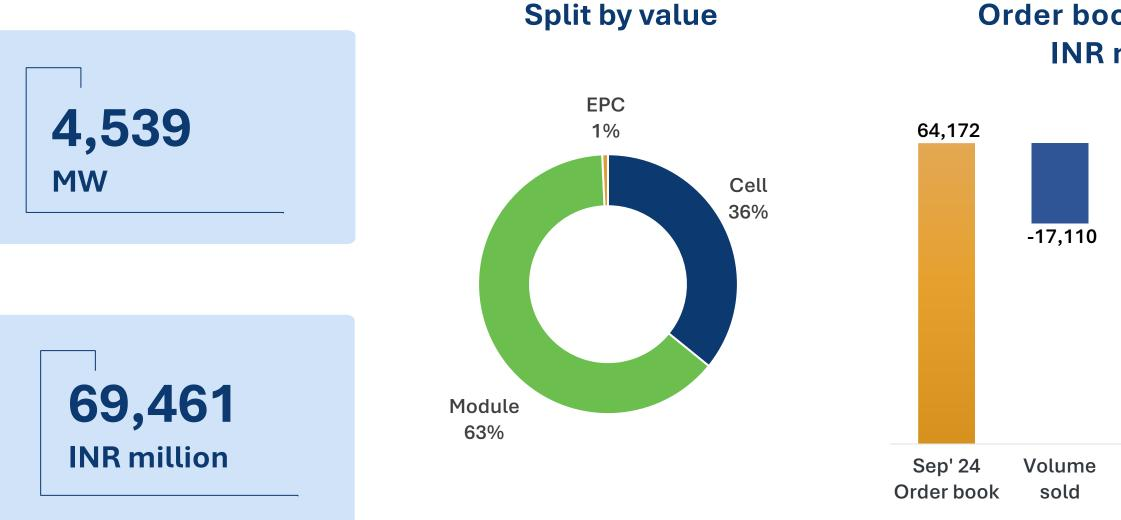
High cell efficiency



Achieved highest ever efficiency of 23.65 % for a Mono PERC, M10R technology cell

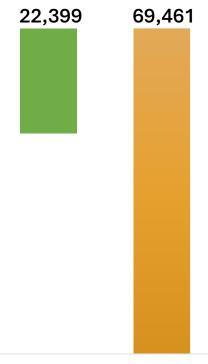
Order book

As on 31 Dec 2024





Order book changes, INR million



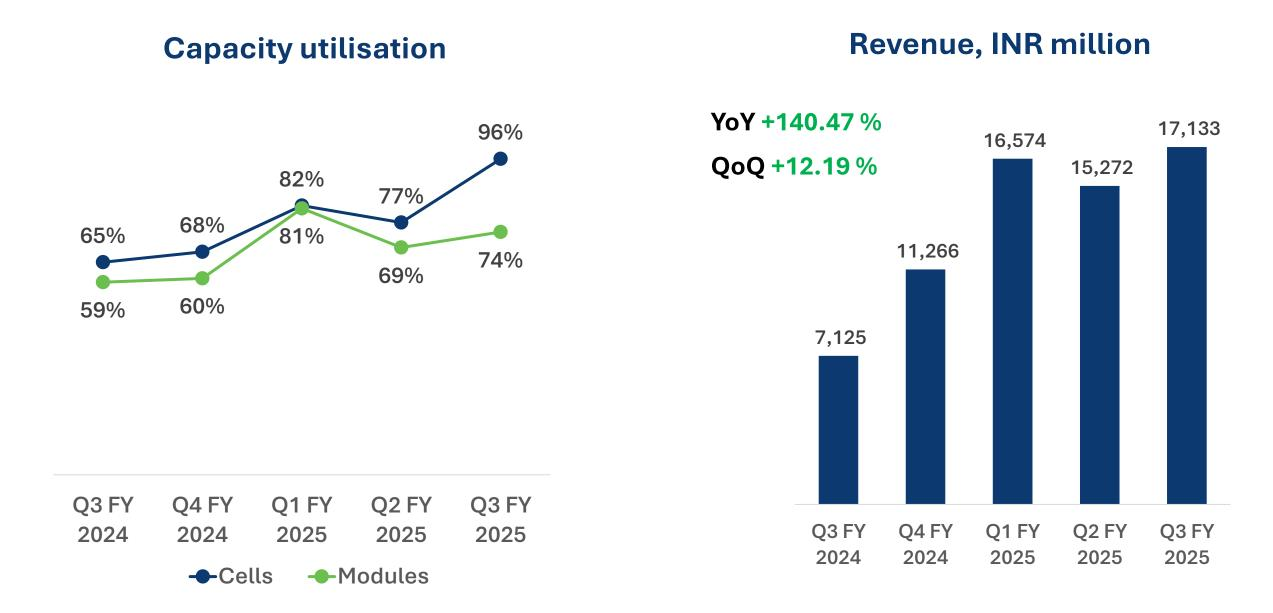
New Dec' 24 bookings Order book

FINANCIAL PERFORMANCE

Premiers

Premier Energies

Operational performance and revenues



Note: All numbers are rounded off to the nearest whole number. Capacity utilisation is calculated with reference to effective capacity for the respective quarter. Effective installed capacity is actual installed capacity adjusted for the type of products being manufactured in the specific production line.

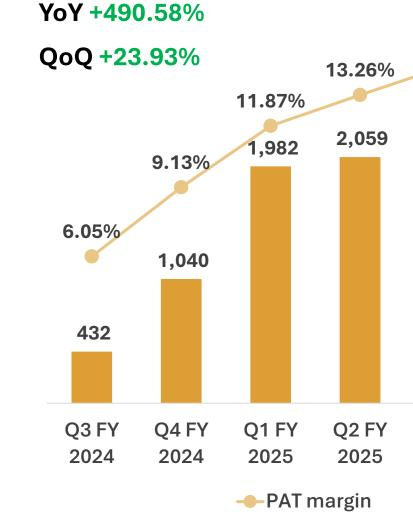


Profitability



Operating EBITDA, INR million









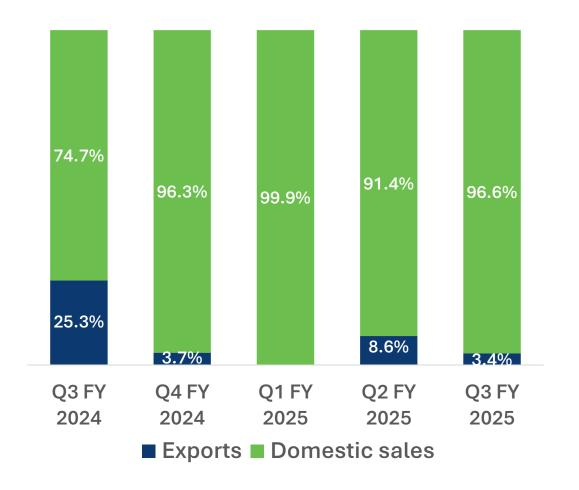
Q3 FY 2025

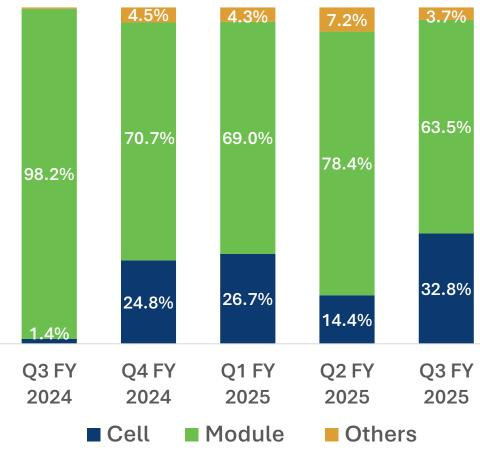
22

Revenue mix

Revenue mix by geography

Revenue mix by business

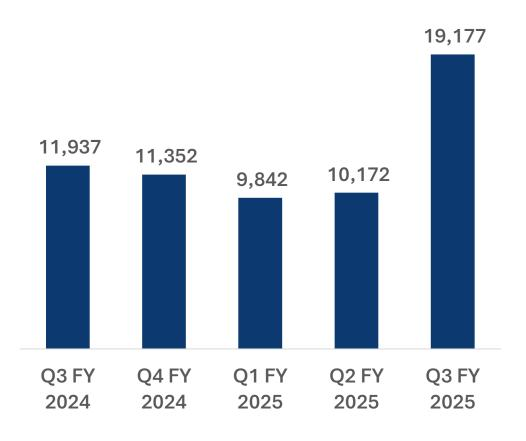


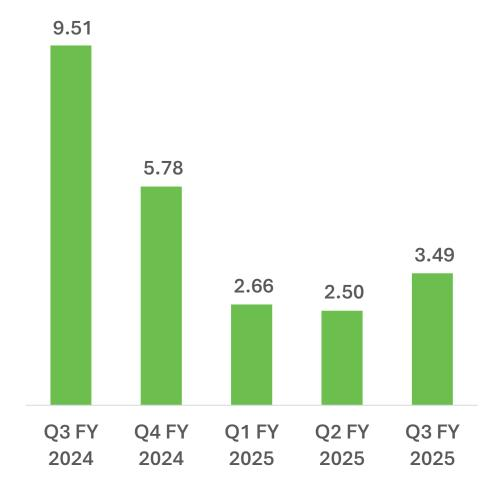




Capital structure

Net debt, INR million





Net debt to EBITDA

Note: All numbers are rounded off to the nearest whole number.





ROE (Annualized)



Q3 FY 2025

ROCE (Annualized)



Q3 FY 2025

Consolidated P&L

Metrics	Q3 FY25	Q3 FY24	Y-O-Y	Q2 FY25	Q-O-Q	9M FY25	9M FY24	Y-O-Y
Revenue from operations	17,133	7,125	140.47%	15,272.20	12.19%	48,979.10	20,172.06	142.81%
Other income	361	22	1505.43%	263.72	36.73%	738.53	155.56	374.76%
Total Income	17,494	7,147	144.76%	15535.92	12.60%	49717.63	20327.62	144.58%
Cost of materials consumed	9,426.09	5,482.54	71.93%	8,212.89	14.77%	27,034.88	15,660.27	72.63%
Purchases of stock-in-trade	1,146.42	207.58	452.28%	2,040.47	-43.82%	4,614.51	1,291.44	257.32%
Change in inventories of finished goods, stock in trade & work in progress	-71.43	-588.07	-87.85%	-1,306.53	-94.53%	-961.55	-1,867.17	-48.50%
Other manufacturing and EPC project expenses	169.01	152.3	10.97%	324.55	-47.92%	638.2	408.57	56.20%
Employee benefit expense	256.54	143.6	78.65%	257.42	-0.34%	813.38	401.69	102.49%
Sales, administration and other expenses	1071.46	493.94	116.92%	1,938.10	-44.72%	4,316.11	1,344.25	221.08%
EBITDA	5,495.72	1,255.41	337.76%	4,069.02	35.06%	13,262.10	3,088.57	329.39%
EBITDA margin	31.42%	17.56%	78.85%	26.19%	19.95%	26.67%	15.19%	75.56%
Depreciation and amortization expense	469.87	368.03	27.67%	420.51	11.74%	1,342.69	759.93	76.69%
Finance costs	1517.5	279.68	442.58%	897.24	69.13%	3,209.09	590.46	443.49%
Profit before tax and exceptional items	3,508.35	607.70	477.32%	2,751.27	27.52%	8,710.32	1,738.18	401.12%
Exceptional items/Share of Profits from Associates	1.39	- 0.88	-257.85%	0.43	223.03%	8.44	9.87	-14.50%
Profit before tax (after exceptional items)	3,509.74	606.82	478.38%	2,751.70	27.55%	8,718.76	1,748.05	398.77%
Tax expenses	957.53	174.67	448.19%	692.24	38.32%	2,125.49	474.03	348.39%
PAT	2,552.21	432.15	490.58%	2,059.46	23.93%	6,593.27	1,274.02	417.52%
PAT margin	14.59%	6.05%		13.26%		13.26%	6.27%	
OP.EBITDA	5,135.14	1,232.95	316.49%	3,805.30	34.95%	12,523.57	2,933.01	326.99%
OP.EBITDA margin	29.97%	17.30%		24.92%		25.57%	14.54%	



SUSTAINABILITY AND ESG



Sustainability goals

Premier Energies contribution to UN Sustainable Development Goals (7/17)






12 RESPONSIBLE CONSUMPTION AND PRODUCTION











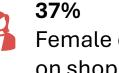


Sustainability goals





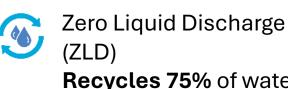




Female employees on shop floor



28% Women on company board



Recycles 75% of water Reuse 80% of water recycled



Inhouse rainwater harvesting facility (35 million litres capacity)



Avoided emission of 2.5 Mn tons CO₂e in last 3 years by supply of modules



Enhanced plant capacity of 4.1 GW- of solar module mfg. to potentially reduce carbon emissions of 6.7 Mn tons CO₂e














Certified "Great Place to Work" for three years in a row

Total green jobs: **4883** (On roll and Contractual)

12000+ hours of employee training

ESOP Scheme

Sustainability goals









India's first LEED gold rated solar manufacturing facility by USGBC



PVEL certified 2023



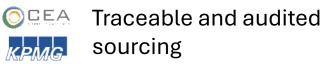




Technology automation



```
Zero waste to land fill
```





state authority



Absolute GHG emission accounting process implemented for scope 1 and 2 emissions



6.6 MW rooftop solar project reducing scope 2 emissions by ~10765 tCO₂e



Adopted 9.74 acres for Greenbelt

development in agreement with



Certifications, awards and accreditations





Excellence in sustainability award

Renewable Energy India Expo

Silver category in best sustainability practices



THANK YOU



Premier Energies Limited Corporate Office 8th floor, Orbit Tower 1, Sy. No. 83/1, Hyderabad Knowledge City, TSIIC, Raidurgam, Hyderabad-500081, Telangana, India.

Email: investors@premierenergies.com

