

Ref No. 3152/25 4 February 2025

The Department of Corporate Services BSE Limited P. J. Towers, Dalal Street, Fort, Mumbai 400001 (Scrip code: 500245)

Dear Sir / Madam,

Subject: Presentation for the conference call

Pursuant to Regulation 30 of the SEBI (Listing Obligations and Disclosure Requirements) Regulations, 2015 and in continuation of earlier communication vide letter 3147/25 dated 31 January 2025; this is to inform you that the presentation to be discussed at conference call for investors and analysts has been uploaded at the website of the Company viz. <a href="https://www.kirloskarferrous.com/documents/174991/065ecf08-2c3f-37f1-6bde-69ccb5134ff1">https://www.kirloskarferrous.com/documents/174991/065ecf08-2c3f-37f1-6bde-69ccb5134ff1</a>. The same has also been enclosed.

You are requested to take the same on record.

Thanking you,

Yours faithfully, For Kirloskar Ferrous Industries Limited

Mayuresh Gharpure Company Secretary

Encl: a/a

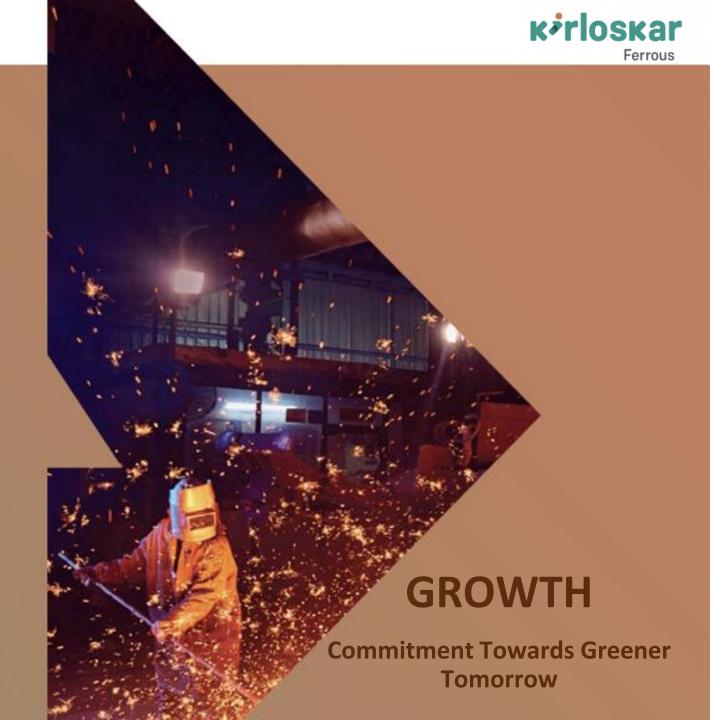
#### Kirloskar Ferrous Industries Limited

A Kirloskar Group Company

Registered Office:

'One Avante', Level 5, Karve Road, Kothrud, Pune 411038, Maharashtra Telephone : +91 (20) 69065040 Email : <u>kfilinvestor@kirloskar.com</u>

Website: www.kirloskarferrous.com CIN: L27101PN1991PLC063223





## Disclaimer



This presentation has been prepared solely for use at the investor/analyst presentation. By attending the meeting where this presentation is made, or by reading the presentation slides, you agree to be bound by the following limitations:

Statements in this presentation, particularly those which relate to management's views and analysis, describing the Company's objectives, projections, estimates and expectations may constitute "forward looking statements" within the meaning of applicable laws and regulations. Actual results may differ materially from those anticipated in the forward-looking statements. The company assumes no obligation to update forward-looking statements to reflect actual results, changed assumptions or other factors.









**Financial Highlights** 



Other Updates



#### **Macro Environment**

- Early signs of recovery for automotive sector
- Pig Iron and Steel realization continue to stay weak

#### **Business Operations**

- During the quarter, we commissioned oxygen enrichment, enabling increased utilization of pulverized coal,
   which reduces coke consumption thereby enhancing productivity
- Mining operations restarted, annual permitted quantity 1.24 lakh metric tons
- This helps KFIL to integrate the entire business as it becomes mines to machined castings and mines to seamless tube providers
- Phase II of Jalna Solar plant commissioned- Total capacity of 69 MW DC at Jalna









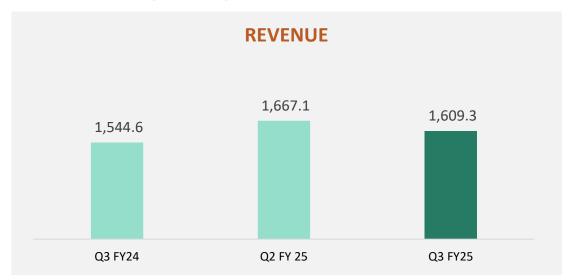
**Financial Highlights** 

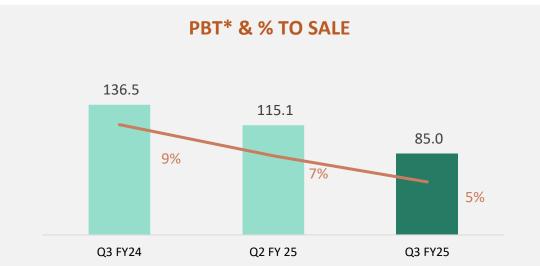


Other Updates

# **P&L Highlights —** Standalone Quarterly









**EBITDA# & %TO SALE** 

195.4

2%

216.0

14%

#EBITDA excluding Other Income and Exceptional Item. \*PBT before exceptional items.

6

All amounts in INR Crores.

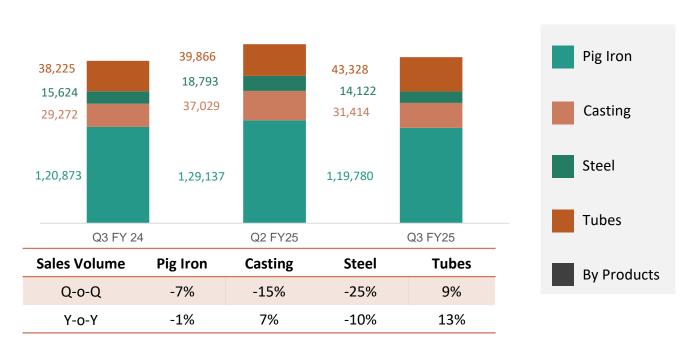
176.6

11%

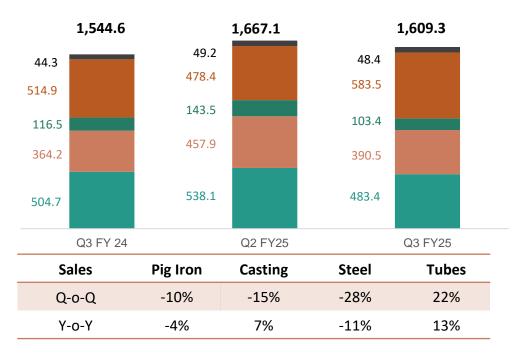
# Volume and Sales Update- Standalone Quarterly



#### **SALES VOLUME(MT)**



#### **SALES(INR Crore)**



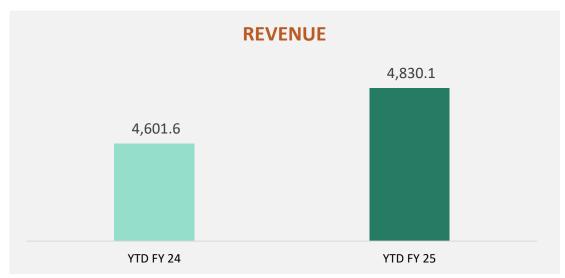
#### **REALISATIONS**

INR per MT	Q3FY24	Q2FY25	Q3FY25
Pig Iron	41,754	41,670	40,354
Casting	1,24,419	1,23,653	1,24,323
Steel	74,538	76,362	73,228
Tubes	1,34,708	1,20,010	1,34,670

# P&L Highlights— Standalone YTD



All amounts in INR Crores.





#EBITDA excluding Other Income and Exceptional Item. \*PBT before exceptional items.

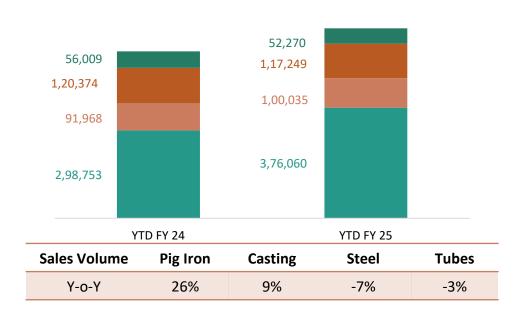




## **Volume and Sales Update-Standalone YTD**

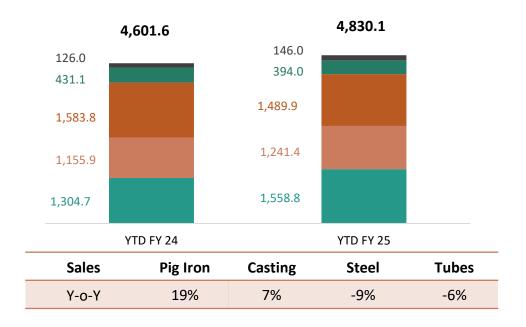


#### **SALES VOLUME (MT)**



# Pig Iron Casting Steel Tubes By Products

#### **SALES (INR Crore)**



#### **REALISATIONS**

INR per MT	YTDFY24	YTDFY25
Pig Iron	43,672	41,450
Casting	1,25,690	1,24,098
Steel	76,970	75,382
Tubes	1,31,575	1,27,071





All amounts in INR Crores.

		Quarter ended		Period	Year ended	
Particulars	31-Dec-24	30-Sep-24	31-Dec-23	31-Dec-24	31-Dec-23	31-Mar-24
	Unaudited	Unaudited	Unaudited	Unaudited	Unaudited	Audited
Revenue from Operations	1,609.3	1,667.1	1,544.6	4,830.1	4,601.6	6,133.9
Other Income	9.7	16.6	9.5	34.2	16.0	21.8
Total income (1+2)	1,618.9	1,683.7	1,554.1	4,864.3	4,617.6	6,155.7
Expenses						
(a) Cost of Materials consumed	944.2	999.8	844.0	2,865.1	2,524.1	3,389.4
(b) Purchase of stock-in-trade	-	-	-	-	-	-
(c) Changes in inventories of finished goods, Stock-in - Trade and work-in-						
progress	(49.5)	(70.7)	4.4	(160.8)	(30.2)	(19.5)
(d) Employee benefits expense	92.6	93.3	86.8	273.6	248.9	331.3
(e) Finance costs	38.9	36.9	29.5	109.1	88.2	120.1
(f) Depreciation and amortisation	62.3	60.0	59.6	180.1	162.7	231.6
(g) Other expenses	445.4	449.3	393.4	1,292.8	1,176.3	1,569.2
Total Expenses	1,533.9	1,568.6	1,417.6	4,559.8	4,170.0	5,622.1
Exceptional Items	-	-	-	-	(33.2)	(56.7)
Profit Before tax (Before exceptional						
Item)	85.0	115.1	136.5	304.4	447.6	533.5
Profit After tax	61.2	84.9	94.0	221.7	277.4	321.6
EBITDA (excluding other income)	176.6	195.4	216.0	559.4	682.5	863.5



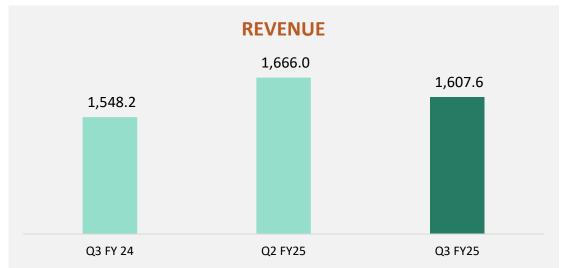
# Key Ratios Standalone

		Quarter Ended		Period	Year Ended	
Particulars	31 December 2024	30 September 2024	31 December 2023	31 December 2024	31 December 2023	31 March 2024
Material Costs	55.6%	55.7%	54.9%	56.0%	54.2%	54.9%
Power Costs	7.6%	9.1%	8.5%	8.5%	8.8%	8.8%
Employee Benefit Expenses	5.8%	5.6%	5.6%	5.7%	5.4%	5.4%
Finance Costs	2.4%	2.2%	1.9%	2.3%	1.9%	2.0%
PBT(before exceptional items)	5.3%	6.9%	8.8%	6.3%	9.7%	8.7%
PAT	3.8%	5.1%	6.1%	4.6%	6.0%	5.2%
EBITDA(excluding other income)	11.0%	11.7%	14.0%	11.6%	14.8%	14.1%

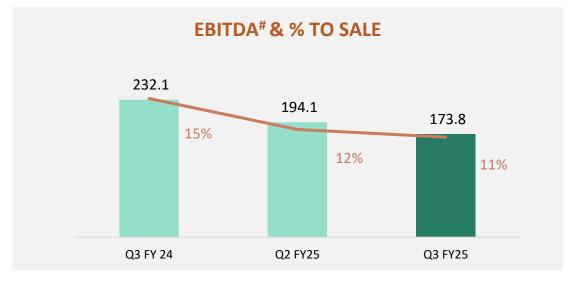
## P&L Highlights—Consolidated Quarterly



All amounts in INR Crores.









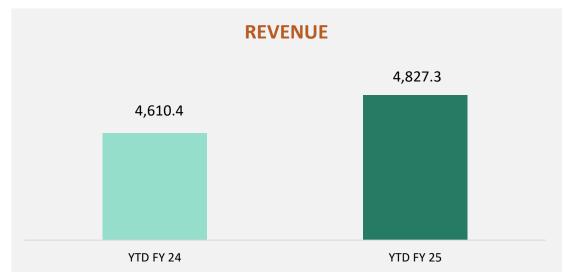
#EBITDA excluding Other Income and Exceptional Item.

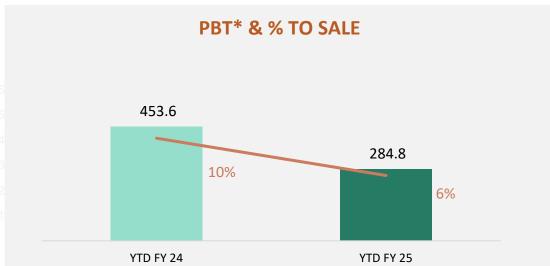
<sup>\*</sup>PBT before exceptional items.

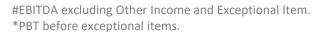
# P&L Highlights—Consolidated YTD



















All amounts in INR Crores.

	Quarter ended		Period ended		Year ended	
Particulars	31-Dec-24	30-Sep-24	31-Dec-23	31-Dec-24	31-Dec-23	31-Mar-24
	Unaudited	Unaudited	Unaudited	Unaudited	Unaudited	Audited
Revenue from Operations	1,607.6	1,666.0	1,548.2	4,827.3	4,610.4	6,146.3
Other Income	9.0	13.7	8.9	28.2	16.1	18.0
Total income (1+2)	1,616.6	1,679.7	1,557.1	4,855.5	4,626.5	6,164.2
Expenses						
(a) Cost of Materials consumed	942.5	998.8	844.7	2,862.3	2,526.1	3,392.3
(b) Purchase of stock-in-trade	-	-	-	-	-	-
(c) Changes in inventories of finished goods, Stock-in - Trade and work-in-progress	(49.5)	(70.7)	4.0	(160.8)	(29.1)	(17.8)
(d) Employee benefits expense	92.6	93.3	88.8	273.6	254.5	336.9
(e) Finance costs	38.9	36.9	29.6	109.1	88.5	120.5
(f) Depreciation and amortisation	65.4	63.1	63.5	189.2	167.2	239.4
(g) Other expenses	448.1	450.6	378.7	1,297.2	1,165.6	1,576.7
Total Expenses	1,538.0	1,571.9	1,409.2	4,570.6	4,172.8	5,648.0
Exceptional Items	-	-	-	-	(36.7)	(63.3)
Profit Before tax (Before exceptional Item)	78.5	107.8	147.9	284.8	453.6	516.2
Profit After tax	54.3	77.6	105.3	201.7	279.9	297.7
EBITDA (excluding other income)	173.8	194.1	232.1	554.9	693.3	858.1



## **Consolidated Segment Report**

All amounts in INR Crores.

		Quarter ended		Period	Year ended	
Particulars	31-Dec-24 30-Sep-24		31-Dec-23	31-Dec-24	31-Dec-23	31-Mar-24
	Unaudited	Unaudited	Unaudited	Unaudited	Unaudited	Audited
1. Segment Revenue						
(a) Casting Segment	936.79	1,090.51	955.15	3,055.95	2,746.40	3,681.24
(b) Tube segment	598.07	503.78	545.79	1,555.91	1,671.76	2,181.24
(c) Steel Segment	354.79	458.51	393.71	1,240.68	1,251.90	1,652.26
(d) Unallocated Total	28.40	23.17	19.84	74.49	52.20	119.82
Less: Inter Segment Revenue (including inter division)	310.45	409.95	366.28	1,099.75	1,111.89	1,488.27
Net sales/Income From Operations	1,607.60	1,666.02	1,548.21	4,827.28	4,610.37	6,146.29
<ol> <li>Segment Results</li> <li>(Profit (+) / Loss (-) before tax and interest from Each segment) #</li> </ol>						
(a) Casting Segment	55.42	97.98	91.63	241.04	288.93	348.08
(b) Tube segment	57.22	17.44	76.01	102.13	227.39	245.19
(c) Steel Segment	0.81	19.47	9.22	37.75	26.93	42.59
(d) Unallocated Total	3.96	9.79	0.59	12.96	(37.81)	(62.47)
Total	117.41	144.68	177.45	393.88	505.44	573.40
Less: Interest	38.88	36.88	29.57	109.06	88.54	120.50
Total Profit before exceptional items and tax	78.53	107.80	147.88	284.82	416.90	452.90









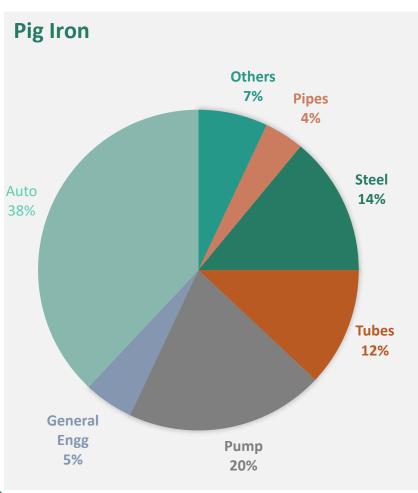
**Financial Highlights** 

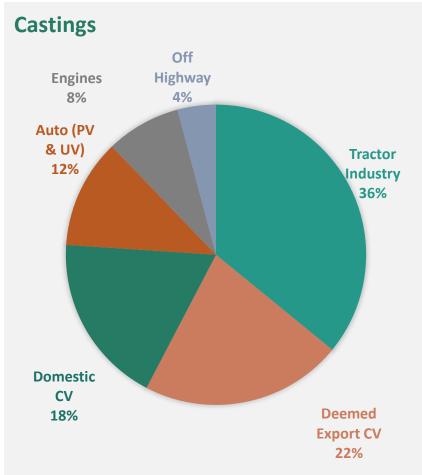


**Other Updates** 

## **End User Profile**





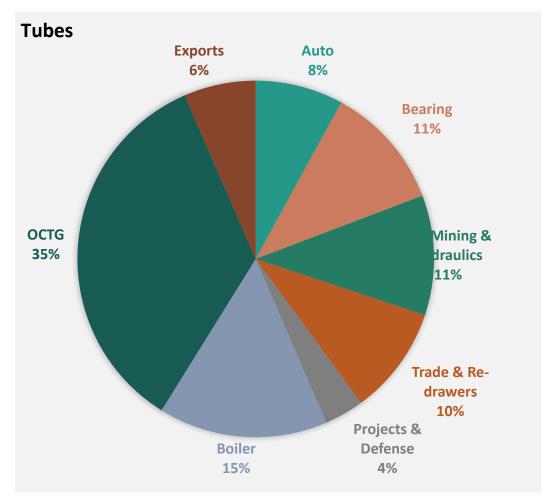


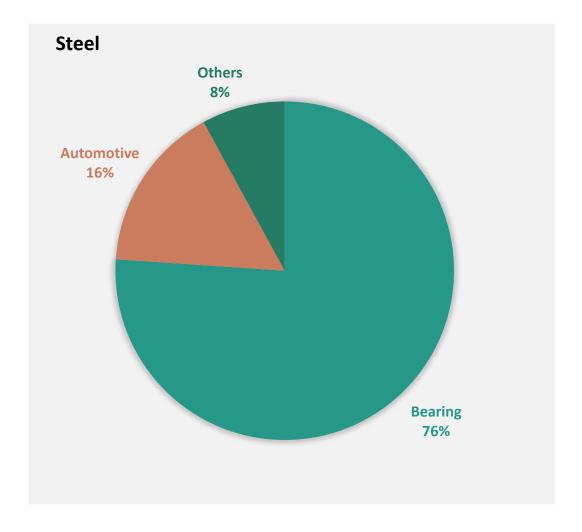


**Updates-Q3FY25** 

## **End User Profile**







**Updates-Q3FY25** 

# **Key Project Updates**



Sr.No	Project Key Objective		Projected timeline for completion		
1	O2 Plant	Oxygen Injection in blast furnaces	>	QIII 2024-25	
2	Pig casting Machine	To convert the extra hot metal production after oxygen enrichment	>	QIV 2024-25	
3	Machining capacity enhancement	Ramping up machine shop capacity	>	QIV 2024-25	
4	New Foundry Line at Solapur - Pha	II High pressure module; for auto sector opportunity	>	QIV 2024-25	
5	SOLAR PROJECT - JALNA -1	Power cost Reduction	>	QII 2024-25	
6	SOLAR PROJECT - BEED -1	Power cost Reduction	<b>&gt;</b>	QI 2025-26	

**Updates-Q3FY25** 



# **Thank You**

## **KFIL Company Secretary:**

Mr. Mayuresh Gharpure

Tel:(020)69065040

Email: kfilinvestor@kirloskar.com

## **Group Investor Relations:**

Ms. Mayura Bhusari

Tel:(020)69065009

Email: mayura.bhusari@kirloskar.com