Magnum Ventures Limited

CIN: L21093DL1980PLC010492 Registered Office: HNO-MN01, Hub and Oak, E-14, Lower Ground Floor, Defence Colony, New Delhi-110024 Phone: +91-11-42420015 E-mail: info@magnumventures.in Website: www.magnumventures.in

Date: 12th June, 2024

Department of Corporate Services	Department of Corporate Communications
BSE Limited	National Stock Exchange India Limited
Phiroze JeeJeebhoy Towers,	Exchange Plaza, C-1, Block G, Bandra-Kurla
Dalal Street, Fort	Complex, Bandra(E)
Mumbai-400001	Mumbai-400 051

Sub: Investor Presentation

Ref: Scrip Code

BSE: 532896

NSE: MAGNUM

Dear Sir/ Madam,

In terms of Regulation 30 read with Para A of Part A of Schedule III to the SEBI (Listing Obligations and Disclosure Requirements) Regulations, 2015, we hereby submit enclosed Updated Investor Presentation.

This aforesaid Investor Presentation is also available on the company's website www.magnumventures.in

You are requested to kindly note the same.

Thanking You

Yours Sincerely, For Magnum Ventures Limited



Aaina Gupta Company Secretary cum Compliance Officer Enclosed: a/a.





Magnum Ventures Ltd.

HOTEL | PAPER

INVESTOR PRESENTATION - Q4 & FY24



 \sim

ናሐን

 \checkmark

Disclaimer

This document has been prepared for information purposes only and is not an offer or invitation or recommendation to buy or sell any securities of Magnum Ventures Ltd ("Magnum", "Company"), nor shall part, or all, of this document form the basis of, or be relied on in connection with, any contract or investment decision in relation to any securities of the Company. This document is strictly confidential and may not be copied, published, distributed or transmitted to any person, in whole or in part, by any medium or in any form for any purpose. The information in this document is being provided by the Company and is subject to change without notice. The Company relies on information obtained from sources believed to be reliable but does not guarantee its accuracy or completeness. This document contains statements about future events and expectations that are forward-looking statements. These statements typically contain words such as "expects" and "anticipates" and words of similar import. Any statement in this document that is not a statement of historical fact is a forward looking statement that involves known and unknown risks, uncertainties and other factors which may cause our actual results, performance or achievements to be materially different from any future results, performance or achievements expressed or implied by such forward-looking statements. None of the future projections, expectations, estimates or prospects in this document should be taken as forecasts or promises nor should they be taken as implying any indication, assurance or guarantee that the assumptions on which such future projections, expectations, estimates or prospects have been prepared are correct or exhaustive or, in the case of the assumptions, fully stated in the document. The Company assumes no obligations to update the forward-looking statements contained herein to reflect actual results, changes in assumptions or changes in factors affecting these statements. You acknowledge that you will be solely responsible for your own assessment of the market and the market position of the Company and that you will conduct your own analysis and be solely responsible for forming your own view of the potential future performance of the business of the Company.



 $\boldsymbol{\wedge}$ \bigcirc \sim

Table of Content

01.	02.
Performance	About
Highlights	Us
04.	

Annual Highlights

03. **Business** Way Overview Forward

- **Hotel** Division
- **Paper** Division



PERFORMANCE HIGHLIGHTS (Q4'FY24)





Quarterly Income Statement (Q4'FY24)

Particulars (INR Mn)	Q4FY24	Q3FY24	Q4FY23	ΥοΥ%	QoQ%	FY24	FY23
Net Sales	1,309.7	966.2	1,199.7	9.2	35.6	4,608.4	4,600.1
Other Income	-84.8	81.6	25.0	-439.7	-204.0	15.1	54.8
Total Revenue from Operations	1,224.9	1,047.8	1,224.6	0.0	16.9	4,623.5	4,655.0
Total Expenditure	1,098.9	927.3	973.4	12.9	18.5	4,081.7	4,180.7
EBITDA	125.9	120.4	251.2	-49.4	4.6	541.8	474.3
EBITDA Margin (%)	10.3%	11.5%	20.5%	-1,023 bps	-11 bps	11.7%	10.2%
Depreciation	115.7	111.4	41.8	177.0	3.8	443.9	167.5
Profit Before Interest & Tax	10.2	9.0	209.5	-95.1	13.7	97.9	306.8
Bank charges/Interest	28.3	8.0	13.8	106.0	253.9	49.8	40.0
Profit Before Tax	-18.1	1.0	195.7	-109.3	-1,942.7	48.1	266.7
Тах	(93.7)	(24.6)	(11.2)	739.9	281.3	(140.2)	(15.1)
Adjusted Profit After Tax	75.6	25.6	206.9	-63.5	195.8	188.3	281.9
Adjusted PAT Margin (%)	6.2%	2.4%	16.9%	-1072 bps	153 bps	4.1%	6.1%
*Exceptional Items	*(58.7)	-	-	-	-	*(58.7)	*(426.7)
Reported Profit After Tax	134.3	25.6	206.9	-35.1	425.4	247.0	708.6
Reported PAT Margin (%)	11.0%	2.4%	16.9%	-593 bps	+350 bps	5.3%	15.2%
Adjusted Earnings Per Share (Rs)	1.28	0.53	4.91	-73.9	140.2	3.20	6.69
Reported Earnings Per Share (Rs)	2.74	0.53	5.48	-50.0	412.8	5.04	18.78

*Exceptional Items includes Profit/(Loss) on sale of asset & Gain Arising from restructuring of AARC Loan.

 $\boldsymbol{\wedge}$

Quarterly Segmental Break-up

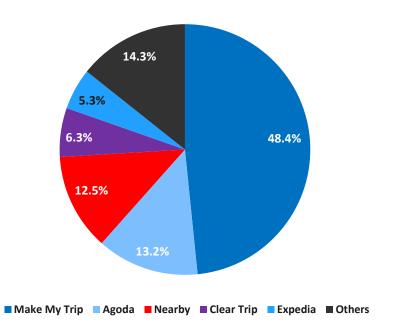
Particulars (INR Mn)	Q4FY24	Q3FY24	Q4FY23	YoY%	QoQ%	FY24	FY23	ΥοΥ%
Segment Revenue								
Paper	924.6	798.2	891.8	3.7	15.8	3 <i>,</i> 570.8	3,768.5	-5.2
Hotel	300.2	249.5	332.9	-9.8	20.3	1,052.7	886.5	18.7
Total Revenue from Operations	1,224.9	1,047.8	1,224.6	0.0	16.9	4,623.5	4,655.0	-0.7
Segment Results								
Paper	-14.6	-49.7	55.6	-126.3	-70.6	-102.8	478.7	-121.5
Hotel	83.5	58.7	153.9	-45.7	42.3	259.4	254.8	1.8
Total	68.8	9.0	209.5	-67.1	666.6	156.6	733.5	-78.7
Less:Finance Cost	28.3	8.0	13.8	106.0	253.9	49.8	40.0	24.4
РВТ	40.6	1.0	195.7	-79.3	4,035.9	106.8	693.5	-84.6
Segment Assets								
Paper	7,773.8	7,117.3	7,105.6	9.4	9.2	7,773.8	7,105.6	9.4
Hotel	3,580.7	3,451.7	3,321.6	7.8	3.7	3,580.7	3,321.6	7.8
Total Assets	11,354.4	10,569.0	10,427.2	8.9	7.4	11,354.4	10,427.2	8.9
Segment Liabilities								
Paper	4,383.3	4,299.1	4,428.1	-1.0	2.0	4,383.3	4,428.1	-1.0
Hotel	161.7	114.0	159.7	1.3	41.8	161.7	159.7	1.3
Total Segment Liability	4,545.0	4,413.2	4,587.8	-0.9	3.0	4,545.0	4,587.8	-0.9
Constal Fundavial (Securent Accets								
Capital Employed (Segment Assets - Segment Liabilities)								
Paper	3,390.5	2,818.2	2,677.5	26.6	20.3	3,390.5	2,677.5	26.6
Hotel	3,419.0	3,337.6	3,161.9	8.1	2.4	3,419.0	3,161.9	8.1
Total Capital Employed	6,809.5	6,155.9	5,839.4	16.6	10.6	6,809.5	5,839.4	16.6
INVESTOR PRESENTATION								

6

Quarterly Highlights - Hotel Division

Particulars (INR Mn)	Q4FY24	Q3FY24
No. of room nights	19,656	19,872
Capacity Utilization	16,169	16,248
ARR	4,595	4,348
Rev par	3,780	3,553
F&B Revenue	87.0	83.0
Banqueting Revenue	131.4	88.8
Others	83.2	85.5
Total Revenue	301.6	257.3
Cost of F&B	41.4	46.5
Franchisee Fee	5.0	4.6
Manpower Expenses	48.7	48.7
Power & Fuel Expenses	11.5	7.7
Other Operating Expenses	70.5	50.3
Other Fixed Expenses	0.0	0.0
Hotel EBITDA	124.5	99.5

Revenue from Online Platforms (%) Q4'FY24

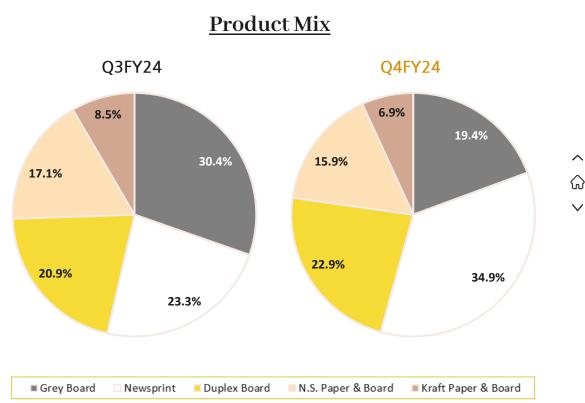


Quarterly Highlights - Paper Division

_

Particulars	Q4FY24
Production (MT)	17,438.5
Capacity Utilisation (%)	82%
Sale (MT)	21,781.9
Paper Revenue (Rs Mn)	871.4
ASP (per MT)	40,005.4

Export Earnings (INR Mn)					
Q3FY24 Q4FY24					
6.94	5.84				
0.9% (of total Revenue)	0.7% (of total Revenue)				




AGNU

AGNU

へ ふ ~

ABOUT US



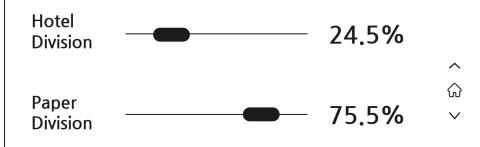
MAGNUM

About Us



Magnum currently operates in Paper Industry and Hotel Industry. The Company is manufacturing papers since more than 30 Years. The Company is one of the largest paper (newsprint, duplex board, etc.) printing concern in the Northern region.

Revenue Break-Up (FY24)





Lead Management



Mr. Praveen Jain Chairman & Promoter Director

He has an experience of 36+ years in the Paper industry.

He is primarily involved in strategic decision-making.

He has been instrumental in development of the Hotel project in the Company and structuring technological upgradation & modernization program undertaken in the Paper Units.

He has hands-on experience in the areas of finance department. He is looking after the finance & accounts function of the company, besides company secretarial function.



Mr. Pradeep Kumar Jain Managing Director

Associated with the Company as Director since its takeover in 1984.

Managing Director from February 4, 2006.

Besides assuming overall responsibility of the company, he is looking after the production function of the paper division of the Company.

He has 41+ years of experience in the Paper Industry.

He is responsible for production, marketing & administration of the Paper Unit of the Company. He is also responsible for the administration of the Hotel Unit of the Company.



Mr. Abhay Jain Managing Director

୍ଦି ~

 \wedge

Whole-Time Director of the Company from December 10, 2009. Managing Director on August 10, 2022.

Experience of 28+ in the Paper Industry.

He is handling the purchase of Raw Materials and looking after the Marketing and manufacturing process of Paper and also new product development.

Besides Mr. Jain is also involved in the marketing and business development of the Hotel Business of the Company.

INVESTOR PRESENTATION ·



 \wedge

Core Team



Mr. Parv Jain Chief Financial Officer (CFO)

He joined the company and was overseeing the operations of hotel/paper unit along with handling the CFO role.

Based on his working experience and knowledge, he was appointed as CFO of the company from September 2016 and is working in this capacity until date.

Ms. Aaina Gupta Company Secretary (CS)

An associate member of The Institute of Company Secretaries of India.

Has a post qualification experience of 7+ years in finance, legal & secretarial.

She was appointed as Company Secretary from 1st December, 2021.





IGNUA

へ 公 >

Our Journey (1/2)



Magnum Ventures Ltd. formerly known as Magnum Papers Private Ltd. was incorporated.

·1984·

Taken over under the leadership of Late. Shri Salek Chand Jain along with his Sons Mr. Vinod Jain, Mr. Parmod Kumar Jain, Mr. Pradeep Kumar Jain & Mr. Praveen Jain.

Ventured into hospitality business with the opportunity of doing good business due to the Commonwealth Games held in Delhi NCR in 2010. Formed partnership with Radisson Hotel Group.

Our Journey (2/2)



COUNTRY INN & SUITES By Radisson A 5 Star Hotel was soft launched in January, 2009. Maintenance work in the factory as well as hotel. Installed FGD equipment in thermal power plant and are therefore treated at par with the other thermal power plants. Installed solar energy panels and got government approval for use of bio diesel for the paper mill.

 \sim

AGNU

 $\boldsymbol{\wedge}$

 $\hat{\mathbf{u}}$

 \checkmark

BUSINESS OVERVIEW





 \wedge

ଲି ~

Business Operations



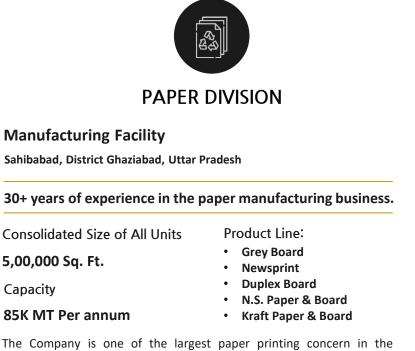
Country Inn & Suites, by Radisson

Sahibabad, District Ghaziabad, Uttar Pradesh

Operational Since: February, 2009			5 7	Vegetarian Hotel
9 Banquet	216 Luxurious	52 Seat Home	er	60,000+ Sq. Ft. of
Halls	Rooms	Theatre		Meeting Space

Recreational amenities: Health Club, Swimming Pool, Bar & Saloon.

The hotel has a **USP** of being the **1**st **all-Vegetarian Hotel** to have been formally certified as a **5 star hotel** by (HRACC) **Ministry of Tourism.**



The Company is one of the largest paper printing concern in the Northern region. The company has been engaged in the **manufacture of paper from 100% wastepaper**.

MAGNUM

~ 公 ~

Hotel Division

Country Inn & Suites, by Radisson

Sahibabad, District Ghaziabad, Uttar Pradesh

5 ★ Hotel

216 Rooms 9 Banguets

52 Seater Home - Theatre (Affiliation with PVR)



What Sets Us Apart?

HOTEL DIVISION

Reputed Brand Name

- Radisson is an international hotel company that operates **multiple hotels worldwide**.
- Radisson Hotel Group is one of the largest hotel groups in the world in terms of rooms and Hotels.
- Radisson Hotel is ranked 34th globally, amongst the Travel & Hospitality Brands.

Customer Relationship

 By the virtue of offering only vegetarian cuisine, its hotel has established customer trust related to utensil, integrity and noncross over of resources from nonvegetarian to vegetarian counters.

5 Star Property

- 1st all-Vegetarian Hotel to have been formally certified as a 5 star hotel by (HRACC) Ministry of Tourism.
- The Hotel is attractively placed to address the needs of the Vegetarian & Vegan customers.

Location

- 50 minutes from the International Airport,
- 10 minutes from the Akshardham Temple
- Just a 25 minutes' drive from the Hotel to India Gate and Connaught Place.
- Strategically located close to the Delhi Meerut Expressway

i n i

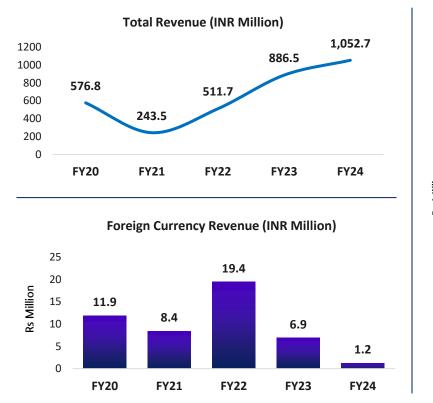


 \wedge

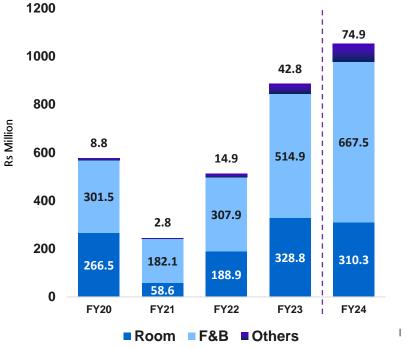
 \bigcirc

 \sim

Business Overview



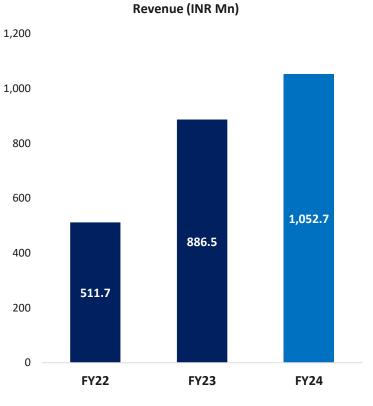
Revenue Break-up (INR Million)

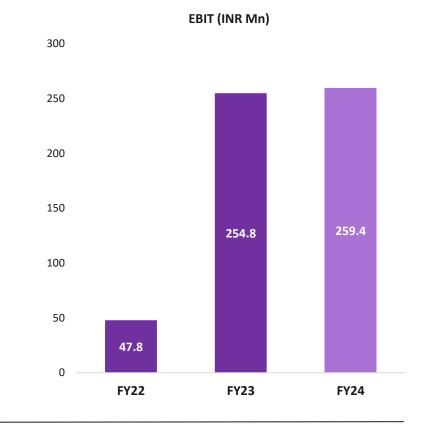


MAGNUM

~ 公 ~

Business Overview







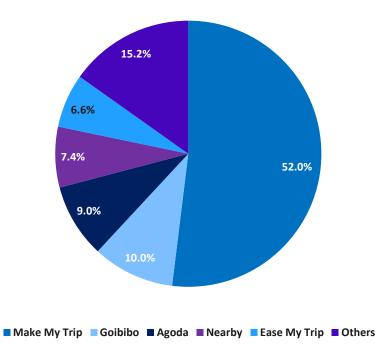
 $\boldsymbol{\wedge}$

୍ଦି ~

Business Analysis

FY	Room keys/ Room Nights (p.a.)	Occupancy Rate (%)	ARR (Rs)	RevPar (Rs)
2020	216 (78,840)	82	4,191	3,455
2021	216 (78,840)	54	5,271	1,491
2022	216 (78,840)	71	3,393	2,397
2023	216 (78,840)	90	4,610	4,170
FY24	216 (78,840)	83	4,742	3,925

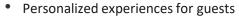
Revenue from Online Platforms [FY24] (%)





SWOT Analysis

Strength



- Multiple Cuisines & Award winning Chefs
 - Best occupancy rates in the area
 - Strong banqueting led by 9 banquets
- Parking for 700+ cars in own hotel + leased adjoining land to support banqueting experience
 - High occupancy rates even during the week



Threat

- High Employee Turnover
- Pandemic-induced situations / Global travel uncertainties
- Any new hotel coming up in the near future in adjoining region



Weakness

- Higher tax structure and approvals for the industry
- High cost of real estate is a deterrent to setting up own hotels
- Brand used is on "Royalty" from Radisson and not owned by the company.



Opportunity


- Targeting the most profitable customer segment business travelers
- Less price sensitive consumer base
- Extensive under-supply in hotel rooms in the region
- Widening connectivity road, air and rail

 $\boldsymbol{\wedge}$

 \bigcirc

 \checkmark

Country Inn & Suites, By Radisson





 $\boldsymbol{\wedge}$

ሐ

 \checkmark

Why Radisson?



95+ Countries Global Presence 1,160 + Hotels In EMEA & APAC

2,04,000 + Rooms 10+ Distinctive Brands Global Reach

- Since 2018, Radisson Hotel Group is part of Jin Jiang International
- It is one of the Top 2 largest hotel groups in the world by number of rooms and hotels.
- It is recognized as 4th Best Employer in the Travel & Leisure industry by Forbes.
- Radisson Hotel Group cemented its position in EMEA as one of the leading international hotel groups by ranking 3rd in total number of signed rooms in H1 FY22.
- In India, Radisson Hotel Group is one of the largest international hotel groups with more than 100 hotels in operation and under development and aims to double its portfolio by 2050.

Source: https://www.radissonhotels.com/en-us/corporate/about-us/our-presence | https://www.hospitalitynet.org/news/4113087.html





Hotel Industry - India

65% Occupancy Rate – 2022 4% Business Spending Contribution to India's direct Travel & Tourism GDP - 2021

Rs. 4,938 Arr -Fy22

96% Leisure Spending Contribution to India's direct Travel & Tourism GDP - 2021 7.8% per annum CAGR of Travel & Tourism Industry

5.8% per annum Travel & Tourism Industry contribution to GDP - FY22

USD 178 Billion

Industry contribution to the GDP - 2022

USD 512 Billion

Industry contribution to the GDP Est - 2028 \sim

India ranks 10th among 185 countries in terms of Travel & Tourism contribution to the GDP, 2019.

- The enunciation of long-term policies by the Indian government has inspired unprecedented foreign direct investment and industrial growth.
- The announcement of production-linked incentives has catalyzed the growth of a number of downstream sectors.
- 35 lakh + couples were to tie the knot in the first half of 2023 (estimate by the Confederation of All India Traders), leading to boost in the Banquet Business.

Source: https://www.ibef.org/industry/tourism-hospitality-india , https://hotelivate.com/wp-content/uploads/2022/09/TO-2022.pdf

Way Forward - Hotel Division

Enhance Digital Marketing

Implementing new digital marketing platforms that can rope in banquet functions during the off season.

Enhance Inhouse Offerings

We have recently signed an agreement with the Little Italy brand of restaurants for creating their offerings within the hotel.

Higher ARRs

occupancies Higher even during weekdays and the strategic location of our hotel offers scope for increasing ARRs and subsequent increase in RevPAR. hotel continues to The improvise on amenities and services for guests to enhance their overall experience.

Adapting to Health Trends

Company The has witnessed а growing incidence of health consciousness among its customers. The hotel chefs have taken these changing trends into account and modified their recipes to healthier versions.

Expand Our Veg Footprint

Over the next 5 years it is our endeavor to expand our operations in 8 to 10 new destinations of religious and tourist importance supported by our all vegetarian concept. ゝ

MAGNU

Paper

Division

INVESTOR PRESENTATION

BUSINESS OVERVIEW

MAGNUM

What Sets Us Apart?

PAPER DIVISION

Business Associations

- Close proximity to raw material sources (scrap Paper)
- Strong and long term vendor relationships (local & global) help the Company ensure steady availability of high quality raw material.

Competitive Rates Globally


 Leveraging economies of scale, cutting-edge technology, and strategic partnerships with all stakeholders, gives the Company the competitive advantage to offer competitive rates globally.

100% inhouse Thermal Power

- 6 MW Thermal Power Plant for in-house consumption
- Only company in the region allowed to use thermal power generation
- Installed FGD equipment and are therefore treated at par with the other thermal power plants

Compliant to Environment Norms

- Installed solar energy panels and use bio diesel as permitted by the government.
- Complete system of recycling of water in place as per the norms.
- Abiding by the stringent standards of pollution control laid down by the Central Pollution Control Board and CAQM.



MAGNUM

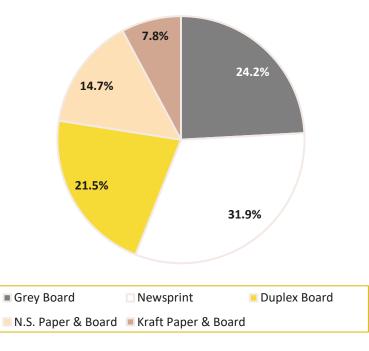
 \wedge

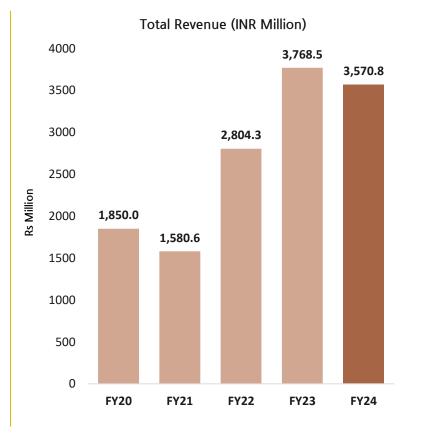
 \bigcirc

 \sim

Business Overview

Product Mix - FY24







Clientele







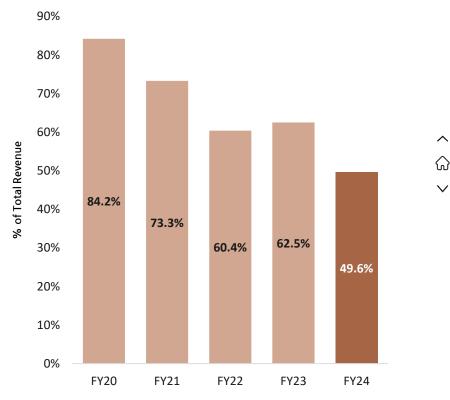
anil agencies





UNITED TRADERS

Top 10 Customer Contribution (%)





 \wedge

ፈ

 \checkmark

Business Features

Quality Assurance

- The R & D lab is fully equipped with the latest testing machines and round the clock checking of the product.
- Detailed analysis of process materials, intermediate product, water are carried out in the central laboratory.
- Customers' service, complaints, product development apart from normal work of inspection, testing and monitoring is carried out by the quality control laboratory.

INVESTOR PRESENTATION

Research Centre

The company has set up a separate Research & Development Department with a modern research center at Sahibabad to carry out the research on:

- Suitability of pulping
- Improving process efficiency
- Developing / optimization of processes for improving productivity and energy conservation
- Substituting import.

Industrial Safety

- The company has facilities for industrial safety, which are more than required by the law.
- The safety department has qualified and trained people and is fully equipped with safety equipment.
- The company is meeting the standards laid down by pollution control board for air & water and also making conscious efforts to reduce water consumption. The consents granted by pollution control board are valid.



Focus on the Environment

Magnum Ventures has been a wastepaper-based paper manufacturer for 30+ years. Over the years the company has elected to manufacture 100% of its' produce with waste paper acquired from local & global sources.

The company manufactures **paper using waste (scrap paper)**, transforming into an economic resource.

Complete system of recycling of water as per the norms.

Pollution Control Equipment

as per the international standards suggested by the governing bodies.

Flue Gas Desulphurization (FGD) Equipment

Installed in the thermal power plant to ensure emission within permissible standards laid down by Central Pollution Control Board, Uttar Pradesh Pollution Control Board and Commission for Air Quality Management.

LED Lights with Sensors

Reduced consumption of resources in order to save energy

Solar Energy Systems

Installed throughout the plant and planting trees in the surrounding areas in order to increase green cover.





SWOT Analysis

Strength

- Environmentally Responsible & Sustainable
- Invested in cutting-edge equipment & infrastructure
 - Long-term relationships and credible reputation amongst trade partners (domestic & global)
- Does not manufacture writing & printing paper that has faced extensive market erosion on account of digitalization and paperless processes.



Weakness

- Demand Compression
- Cheap Imports
- Increased competition from the digital media especially for newsprint
- Competition from unorganized players



- Quality and cost of raw materials procurement
 - Predominance of small unorganized players
 - Capital-intensive industry
 - High cost of technology
 - High power consuming industry



- New Value added products to improve profitability
- Identifying Breakthrough technologies
- Relaxed rules & regulations by Govt. of India



~ 公 ~

Paper Mill















Paper Industry - India

500,000 people

Direct Employment

526+

Operational Paper Mills

15 Million

Tonnes per annum -2023

24 Million Tonnes per annum -2024E

5% share India's share on a Global Level

15 Kgs per annum Per capita consumption -India

57 Kgs per annum

Per capita consumption -Global Average

200 Kgs per annum Per capita consumption -Developed Countries

India ranks 15th among paper manufacturing nations in the world.

- Paper manufacturing scenario in India is witnessing a significant shift towards sustainability with large paper mills working to improve efficiencies, increase productivity, and reduce resource intensity.
- The industry has been working on new practices including research and development towards energy efficiency, environment preservation, and better overall process technology.

Source: https://prepp.in/news/e-492-paper-industry-in-india-geography-notes | https://unacademy.com/content/railway-exam/study-material/static-gk/paper-manufacturing-industry-in-india/ INVESTOR PRESENTATION



 $\overline{}$ ረጋ \checkmark

Way Forward - Paper Division



its production capacity from 85,000 TPA in 2021-22 to 1.00.000 TPA in 2023-24.

going to fetch a larger market in due course of time and better margin profile.

markets by exporting prominent products.

added and fast-moving paper varieties that are presently being imported into India.



ANNUAL HIGHLIGHTS



Annual Income Statement

Particulars (INR Mn)	FY20	FY21	FY22	FY23	FY24
Revenue from Operations	2,410.6	1,766.0	3,283.0	4,600.1	4,608.4
Other Income	15.7	58.1	33.0	54.8	15.1
Net Income from Operations	2,426.3	1,824.1	3,316.0	4,654.9	4,623.5
Total Expenditure	2,356.4	1,639.0	3,062.4	4,180.7	4,081.7
EBITDA	69.9	185.1	253.6	474.3	541.8
EBITDA Margin (%)	2.9%	10.1%	7.6%	10.2%	11.7%
Depreciation	155.3	166.9	150.8	167.5	443.9
Profit Before Interest & Tax	-85.4	18.2	102.8	306.8	97.9
Bank Charges/Interest	11.6	16.2	24.1	40.0	49.8
Profit Before Tax	-97.0	2.0	78.7	266.8	48.1
Tax	171.6	(11.4)	(4.7)	(15.1)	(140.2)
Adjusted Profit After Tax	(268.7)	13.4	83.4	281.9	188.3
Adjusted PAT Margin (%)	-11.1%	0.7%	2.5%	6.1%	4.1%
*Exceptional Items	5.5	-	32.0	*(426.7)	*(58.7)
Reported Profit After Tax	(274.1)	13.4	51.4	708.6	247.0
Reported PAT Margin (%)	-11.3%	0.7%	1.5%	15.2%	5.3%
[#] Other Comprehensive Income	1.0	2.7	4.1	#5,468.7	3.0
Total Comprehensive Income	(273.1)	16.1	55.5	6,177.3	250.0
Reported Earnings Per Share (Rs)	(7.26)	0.43	1.37	18.78	5.04

*Exceptional Items includes Profit/(Loss) on sale of asset & Gain Arising from restructuring of AARC Loan.

*Comprehensive Income revaluation of Property, Plant & Equipment by adopting revaluation model. (BSE Link)

へ ふ ~



へ ふ ~

Annual Balance Sheet

Particulars (INR Mn)	FY24	FY23
Equity & Liabilities		
Equity		
Share Capital	588.9	421.0
Other Equity	6,220.6	5,418.4
Total Equity	6,809.5	5,839.4
Liabilities		
Non-Current Liabilities		
Financial Liabilities		
i) Borrowings	1,490.6	997.7
ii) Lease Liabilities	375.5	186.6
Provisions	60.5	56.3
Deffered Tax Liabilities	1,870.8	2,012.4
Total Non-Current Liabilities	3,797.3	3,253.1
Current Liabilities		
Financial Liabilities		
i) Borrowings	85.0	663.5
ii) Lease Liabilities	35.0	35.5
iii) Trade Payables	387.9	320.4
iv) Other Financial Liability	125.4	216.8
Other Current Liabilities	88.8	78.2
Provisions	25.6	20.4
Total Current Liabilities	747.7	1,334.8
Total Equity & Liabilities	11,354.4	10,427.2

Particulars (INR Mn)	FY24	FY23
Assets		
Non-Current Assets		
Property Plant & Equipment	8,901.5	9,102.2
Capital work in Progress	142.5	-
Intangible Assets	0.6	0.8
Right of Use Asset	371.3	198.2
Financial Asset		
i) Other Financial Asset	60.1	17.9
Total Non-Current Assets	9,476.0	9,319.1
Current Assets		
Inventories	418.8	568.5
Financial Assets		
i) Trade Receivables	649.1	399.0
ii) Cash & Cash Equivalent	200.1	21.5
iii) Other Cash Balance	274.6	22.1
iv) Loans	1.9	1.6
v) Other Financial Assets	2.1	0.9
Other Current Assets	331.9	94.5
Total Current Assets	1878.5	1,108.1
Total Assets	11,354.4	10,427.2

MAGNUM

 $\boldsymbol{\wedge}$

<u>ہ</u>

 \checkmark

THANKS!

Magnum Ventures Ltd

Aaina Gupta - Company Secretary Email: <u>investor@magnumventures.in</u> www.magnumventures.in

KAPTIFY® CONSULTING

Strategy & Investor Relations | Consulting Tel: +91-845 288 6099 | Email: <u>info@kaptify.in</u> www.kaptify.in