



Date: November 12, 2024

To Listing Department National Stock Exchange of India Limited Exchange Plaza, C-1, Block G, Bandra Kurla Complex, Bandra (E), Mumbai – 400 051 Through: NEAPS

Symbol/Security ID: POWERMECH

Dear Sir/Madam,

To

Dept. of Corp. Services

BSE Limited

Phiroze Jeejeebhoy Towers

Dalal Street

Mumbai- 400001

Through: BSE Listing Centre

Security Code: 539302

Sub: **Investor Presentation**

Please find the enclosed Investor Presentation on the Un-audited Financial Results of the Company for the quarter and half year ended September 30, 2024.

The above information also available website Company: is on the of the https://powermechprojects.com/investor-presenations/

Thanking you. Yours faithfully,

For Power Mech Projects Limited

M. Raghavendra Prasad Company Secretary and Compliance Officer ICSI M. no. A41798

Encl: as above

POWER MECH PROJECTS LIM

AN ISO 14001:2015, ISO 9001:2015 & ISO 45001:2018 CERTIFIED COMPANY



Regd. & Corporate Office: Plot No. 77, Jubilee Enclave, Opp. Hitex, Madhapur, Hyderabad-500081 Telangana, India

CIN: L74140TG1999PLC032156











Power Mech Projects Limited



Investor Presentation – November 2024



Disclaimer



This investor presentation has been prepared by Power Mech Projects Limited and does not constitute a prospectus or placement memorandum or an offer to acquire any securities. This presentation or any other documentation or information (or any part thereof), delivered or supplied, should not be deemed to constitute an offer.

No representation or warranty, express or implied, is made as to, and no reliance should be placed on, the fairness, accuracy, completeness, or correctness of such information or opinions contained herein. The information contained in this presentation is only current as of its date. Certain statements made in this presentation may not be based on historical information or facts and may be 'forward-looking statements', including those relating to the general business plans and strategy of Power Mech Projects Limited, its future financial condition and growth prospects, future developments in its industry, and its competitive and regulatory environment, and statements which contain words or phrases such as 'will', 'expected to', 'horizons of growth', 'strong growth prospects', among many others, or similar expressions or variations of such expressions. These forward-looking statements involve a number of risks, uncertainties, and other factors that could cause actual results, opportunities, and growth potential to differ materially from those suggested by the 'forward-looking statements'.

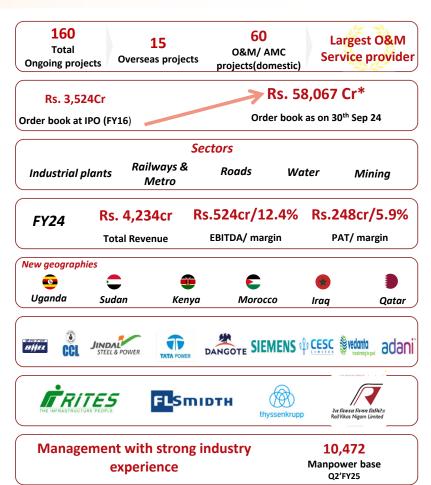
Power Mech Projects Limited may alter, modify, or otherwise change, in any manner, the content of this presentation without obligation to notify any person of such revision or changes. This presentation cannot be copied and disseminated in any manner.

Power Mech at a Glance



A leading industrial services and construction Company providing comprehensive service in power and infrastructure sector

- Comprehensive service provider in power and infrastructure sector
- 2 Significant orderbook scale up since IPO
- Largest service provider in O&M space with backward and Forward integration.
- 4 Consistent track record of growth with stable margins
- Diversified service presence across sectors with Pan India presence and expansion across international geographies
- 6 Long term relationships with Marquee clientele
- 7 Strategic partnerships and JVs
- 8 Professional management team and skilled workforce



^{*}Including MDO contracts of Rs. 9,294Cr and Rs.30,383Cr (Execution considered up to 30th June 2024)

Business Overview

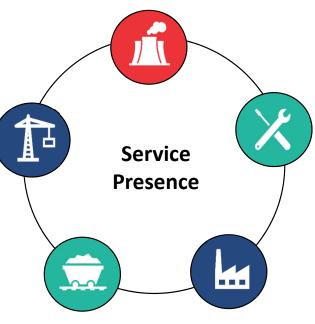




- ☐ Erection, Testing & Commissioning (ETC) of projects in Power, Nuclear, Refinery, Petro Chemicals, Oil & Gas, Steel & Minerals
- □ Caters Coal-based Power Plants BTG & BOP works with unit capacities ranging from 150 MW to 800 MW including FGD & SCR.
- ☐ Cross Country Pipelines, Erection of Piping Packages & Tankages

1 Infrastructure Construction

- ☐ Civil works of Foundations, Decks, Chimney, Cooling Towers, Green Buildings, Coal Handling Plants etc for Power & other Industrial Plants
- ☐ Cater EPC works for Railways & Metro, Roads & Water Projects



Mining

☐ Development of mine infrastructure, removal of overburden and extraction of coking coal and carry all other activities incidental to coking coal contract mining

Industrial Services Operation & Maintenance (Domestic & Overseas)

- ☐ Provide comprehensive & integrated O&M services in mechanical, electrical & C&I including control room / desk operations of Power Plants
- Overhauling and Maintenance of Boiler, Turbine & Auxiliaries, R&M of BTG, GTG, CHP, BOP.
- ☐ Global presence in Saudi Arabia, Oman, Kuwait, Bangladesh, Nepal, Bhutan & Nigeria
- ☐ Expanded O&M services footprint to Refinery, Petrochemical, Steel, Drinking Water, Mineral & Material Handling Services.

Manufacturing & Heavy Fabrication

- Backward integration to O&M business, advanced manufacturing facility at Noida for service need of Power and Non Power sector
- ☐ Cates to fabrication of heavy structures, large & high-pressure tanks, hydro turbines etc.

Established Track Record















69,966 MW
Capacity addition of Boiler,
Turbine, Generator and

Balance of Plant



15 Lakhs sq. ft.
Completed infra development work within an year at Vizag,



546 Km
Execution of Natural
Gas Cross Country
Pipeline











Journey of 3 decades



Power Mech has built experience in executing projects in diversified fields in the last 10 years resulting in a better pre-qualification clearance for new projects



Company's Strengths



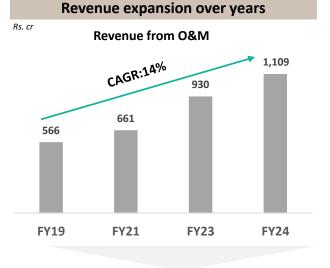


Expansion of Operation and Maintenance (O&M) business



Largest O&M player in the Country, expanding services into other sectors & new horizons

Fully Developed Thermal, Gas & Hydro Power (Domestic) Exports (Power & Desalination Plants)









To Be Developed



Water Projects



Mining



Iron Ore, Mineral Processing & Cross Country Pipeline Potentially higher margins

Long term and sustainable revenues

Mining, Development and Operations order (MDO)



Coking Coal Mining – Strategic step in forward integration in line with overall business plan



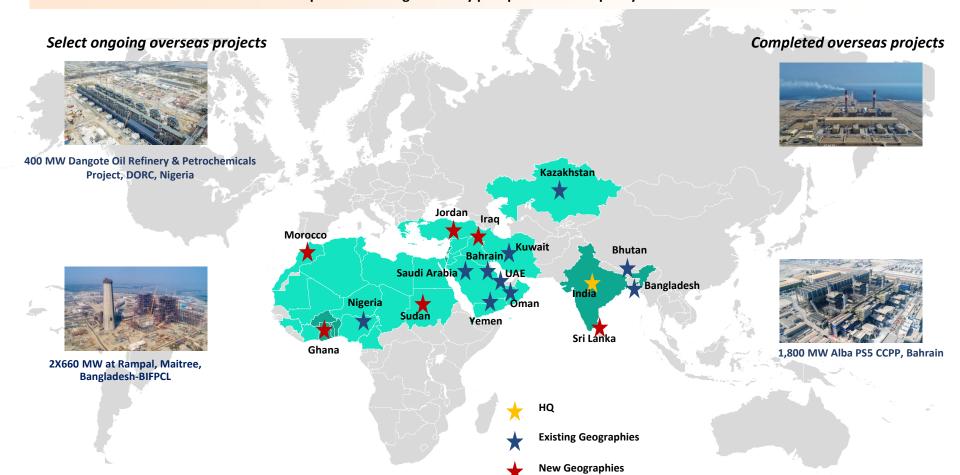
^{*}including development period of 2 years

MDO

Global Footprint (as a service provider)



Power Mech has diversified across geographies, hedging risks, protecting margins and enhancing revenue visibility with international presence strengthened by pre-qualification capacity



Business Strategy



Strategic areas					
Backward & Forward integration	Core of business consolidation				
Identifying feasible & rewarding opps.	Identifying EPC¹ contracts in infra segment in Railway, Water Projects, Roads, Urban Infra Development, Energy				
Tie-ups	Foray into Flue- gas desulfurization retrofit via tie ups with EPC and technology players				
Enhancing project execution capabilities	Expanding EPC¹ capabilities in non power sectors, enhancement in HR base and better utilization of assets & timely completion of Projects.				
Expanding O&M profile	Focus on utility thermal power plants and captive power plants, integrating spare parts business, international operations and penetration into non power sector				
Entering value added services	Transformation as a total service provider enhancing engineering and project based solutions				
Digital initiatives	Risk management and productivity improvement with various digital initiatives				
Geographical expansion	Focus on export space with consolidation in overseas business				

...with focus on diversification

Expanding MDO capabilities



15 MTPA

Capacity expansion over 10 years



Sustained Visible revenue

Leveraging ongoing government investment in NIP² to drive Power Mech's growth across sectors



Rs.111 Lakh Crore

Investment under National Infrastructure Pipeline (NIP)

Across sectors

Industrial Plants Railways & Metro Energy & power

Roads Water Mining

Power Mech is undertaking measures to expand its service offering in other sectors and utilizing the technical knowledge to achieve higher margin contracts

1. EPC – Engineering, Procurement and Construction 2. NIP – National Infrastructure Pipeline

Domestic Clients

Power Mech

Established Relationships with Clients – Domestic Projects



























ओएनजीसी


onec























पावरग्रिड Power Grid Corporation of India





Power Mech

Established Relationships with Clients – International Projects



















































Board of Directors





Mr. Sajja Kishore Babu (Founder, CMD)

- 37+ years experience in Power and Infrastructure sector
- Serves on Board of subsidiary and joint venture companies
- Holds a Bachelor degree in Mechanical Engineering



Ms. Sajja Lakshmi (Non-Executive Director)

- Holds a place in the HR management of the Company and CSR Committee
- Ms Lakshmi is a science graduate who is deeply engaged in social service



Mr. Vivek Paranjpe (Independent Director)

- 45+ years experience in leadership roles in India and abroad
- Previous associations include Hewlett Packard, Reliance Industries Ltd
- Holds B.Sc (Honors) from Fergusson College, Pune and Post-Graduate degree from XLRI Jamshedpur



Mr. J P Chalasani (Independent Director)

- 40+ years experience in the Indian infrastructure industry
- · He is the CEO of Suzlon Energy Limited
- Previous associations include NTPC, Reliance Power, Punj Lloyd and others



Mr. M Rajiv Kumar (Non-Executive Director)

- 38+ years experience in BHEL
- Rose to the level of Executive Director, Power Sector, Eastern Region
- Mr Kumar is a graduate in Electrical Engineering



Ms. Lasya. Y (Independent Director)

- 16+ years exp. In IT Project Management & & delivery, client engagement, IT strategy, business development
- Holds Post-Graduate in Management from ISB and MS in Electrical and Computer Engineering from the University of Texas

Professional and Experienced Management





Mr. S. Rohit (President, BD & Operations)

- Leads Overseas Operations, Business Development, Corporate Strategy and digital initiatives for Power Mech group of companies
- MBA from University of Oxford & Master's Engineering Management degree from USC



Mr. S Kodandaramaiah (Director – BD Non-Board)

- 40+ years experience in power and industry sector related to EPC, Construction, project management, Business Development
- Previous associations include BHEL, GE



Mr. G. Srinivasulu (Executive Director Non-Board)

30+ years experience in the Power Sector dealing in Project & Construction Management, Erection & Commissioning



Mr. K Ajay Kumar (ED - O&M Non-Board)

- 23+ years experience in Operation & Maintenance, Business Development
- Previous associations include Indwell Constructions



Mr. K Sekhar Babu (Vice President O&M)

 25+ years experience in the Power plant Construction Management and Operation & Maintenance



Mr. Anantha Reddy (Sr. VP - Electrical T&D)

- 28+ years experience in Business Development, Project Management & Site Execution of T&D
- MBA in Project Management, B.E.E. (AMIE) Kolkata & Diploma in Electrical Engineering



Mr. M Ramesh (Vice President - Subcontracting Works)

- 35+ years experience in tendering and subcontracting works.
- · Past associations include APSEB, Spectra Engineering Co., Indure Pvt Ltd.



Mr. Umesh Mehta (Chief Techno Commercial Officer)

- 40+ years experience in Procurement for Mega Operations & Projects
- Previous associations include Vedanta Ltd., Sterile Industries, Vaaman Engineers (I)



Mr. Nani Aravind Nallamothu, Chief Financial Officer

- · 22+ years of experience in Infra structure & Energy sector
- Previous associations include IJM India Infrastructure Ltd, BSCPL Infrastructure Ltd, GMR Energy Limited, GKC Projects Ltd, Barclays bank PLC & ICICI Bank.



Mr. Sibiram Swain - Vice President Project Management

- 39 years of experience in power sector
- He formerly worked as a Principle Engineer for Fichtner & BHEL, where he
 accomplished many significant projects.



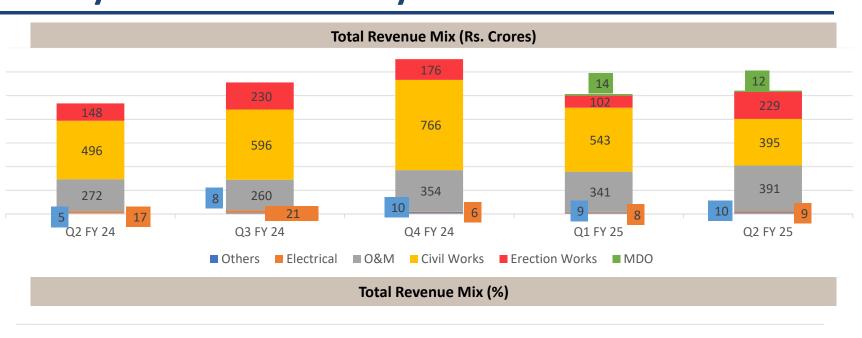
Mr. Nannuri Srinivasa Rao (CEO- Africa & Saudi Region)

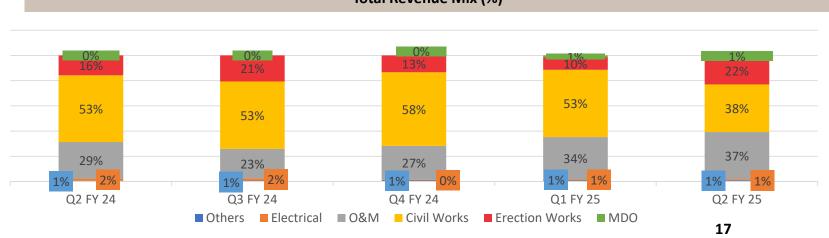
- 30+ years experience in the power industry
- Previous associations include Shapoorji Pallonji Infra Capital Co Ltd.



Quarterly Performance Analysis

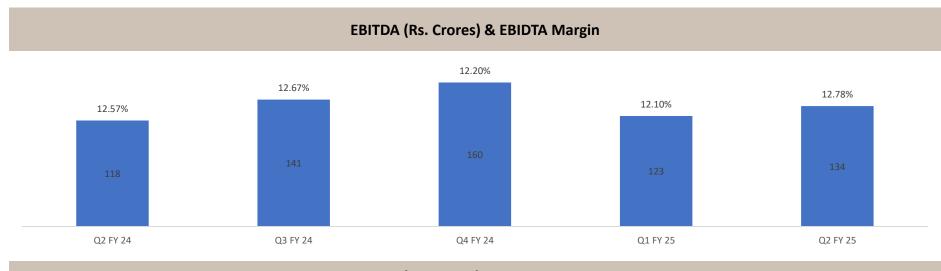


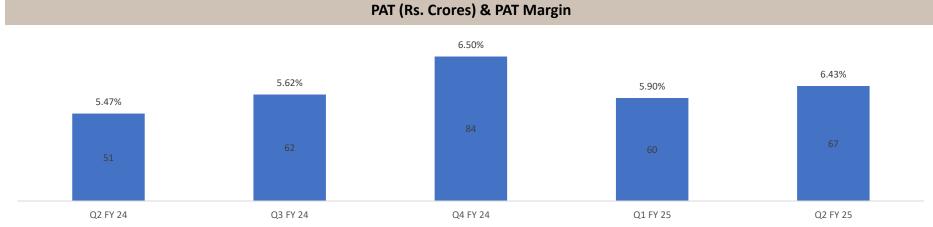




Quarterly Performance Analysis

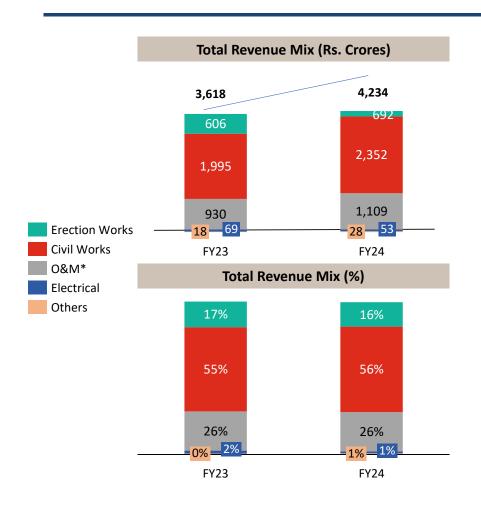


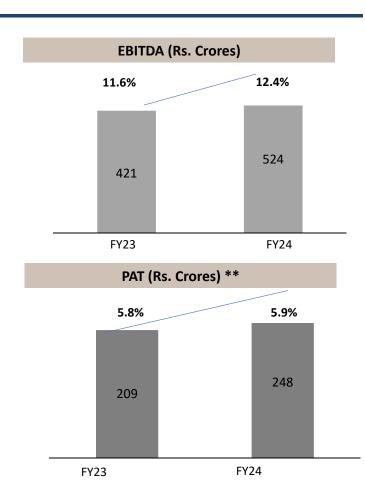




FY24 Performance







*High Margin Service Segment; ** PAT after Minority Interest

19

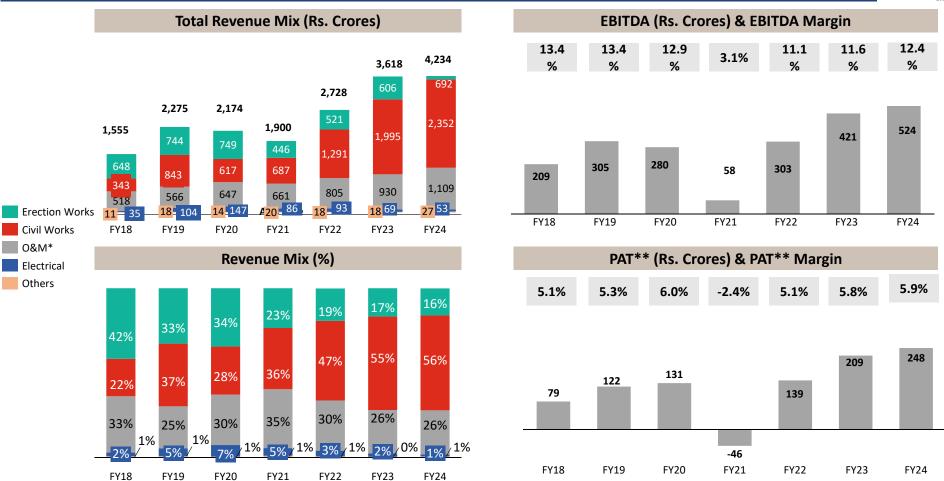


Power Mech TM	
(
Growth Unlimited	

Particulars (Rs. in Cr)	Q2FY25	Q2FY24	YOY	H1FY25	H1FY24	YOY
Revenue from Operations	1035	933	11%	2043	1,798	14%
Other Income	10	4		19	10	
Total Revenue	1045	937	12%	2062	1,808	14%
Material Consumed	169	128		317	240	
Contract Execution Expenses	568	536		1141	1045	
Employee Cost	154	140		306	272	
Other Expenses	20	15		41	28	
EBITDA	134	118	13%	257	223	15%
EBITDA Margin	12.78%	12.57%	22bps	12.45%	12.31%	14 bps
Depreciation	13	10		26	20	
EBIT	121	108	12%	231	202	14%
EBIT Margin	11.56%	11.50%	-51bps	11.20%	11.19%	1bps
Finance Cost	19	25		41	45	
Share of profit of Associates	-1	-2		-1	-2	
Profit before Tax	101	80	26%	189	155	22%
PBT Margin	9.69%	8.57%	112bps	9.17%	8.57%	60bps
Tax	32	29		58	53	
PAT	69	51		131	102	
Minority Interest	2	0		4	0	
PAT after Minority Interest	67	51	31%	127	102	24%
PAT Margin %	6.43%	5.47%	41bps	6.17%	5.66%	51bps
EPS	42.43	34.40		80.46	68.60	

Historical Performance





Due to Covid-19, FY 21 figures do not represent normal operations and are not strictly comparable

^{*}High Margin Service Segment; ** PAT after Minority Interest

Power Mech To Growth Unlimited

Consolidated Profitability Statement

Profit and Loss (Rs. in Cr)	FY17	FY18	FY19	FY20	FY21	FY22	FY23	FY24
Revenue from Operations	1,338	1,548	2,261	2,165	1,884	2,711	3,601	4206
Other Income	8	7	14	9	16	17	17	28
Total Revenue	1,346	1,555	2,275	2,174	1,900	2,728	3,618	4234
Material Consumed	122	188	330	312	270	335	519	625
Contract Execution Expenses	793	815	1,215	1,230	1,224	1,633	2,093	2448
Employee Cost	227	312	393	325	322	423	543	573
Other Expenses	31	31	33	27	26	34	43	64
EBITDA	174	209	305	280	58	303	421	524
EBITDA Margin	12.9%	13.4%	13.4%	12.9%	3.1%	11.1%	11.6%	12.4%
Depreciation	41	43	46	39	36	37	43	44
EBIT	133	166	259	241	22	266	378	480
EBIT Margin	9.9%	10.7%	11.4%	11.1%	1.2%	9.8%	10.4%	11.3%
Finance Cost	33	36	55	74	79	79	90	94
Share in Profit/(loss) in JV and Associates	1	0	2	2	-3	-2	-8	-4
Profit before Tax	100	130	206	168	-60	185	280	382
Profit before Tax Margin	7.5%	8.4%	9.0%	7.7%	-3.2%	6.8%	7.7%	9.0%
Tax	36	39	62	37	-11	46	73	133
PAT	65	91	143	131	-49	139	207	249
Minority Interest	0	11	22	0	3	0	-2	1
PAT after Minority Interest	65	79	122	131	-46	139	209	248
PAT Margin %	4.8%	5.1%	5.3%	6.0%	-2.4%	5.1%	5.8%	5.9%
EPS	43.96	54.01	82.69	89.24	-31.00	94.48	141.26	162.28

Due to Covid-19, FY 21 figures do not represent normal operations and are not strictly comparable

Consolidated Balance Sheet

Assats (Da. in Cu)	Mar-23	N/av 24	
Assets (Rs. in Cr)	573	Mar-24 673	
Non - Current Assets			
Property Plant & Equipments	182	223	
CWIP	3	11	
Right-of-Use Assets	4	6	
Goodwill	0	0	
Other Intangible Assets	2	3	
Financial Assets			
(i) Investments	36	36	
(ii) Loans	0	0	
(iii) Other Financial Assets	332	375	
Deferred Tax Assets	12	9	
Other Non Current Assets	2	10	
Current Assets	2,481	2896	
Inventories	147	122	
Financial Assets			
(i) Investments	0	1	
(ii) Trade Receivables	894	1040	
(iii) Cash	44	52	
(iv) Bank	127	428	
(v) Loan	5	4	
(vi) Other financial assets	678	832	
Income Tax Assets	60	0	
Other Current Assets	526	417	
Total Assets	3,054	3569	

Equity & Liabilities (in Rs. Cr)	Mar-23	Mar-24	
Total Equity	1,277	1840	
Share Capital	15	16	
Reserves & Surplus	1,261	1,822	
Non-Controlling Interest	1	2	
Non-Current Liabilities	208	320	
Financial Liabilities			
(i) Borrowings	26	46	
(ii) Other Financial Liabilities	87	116	
(iii) Lease Liabilities	1	2	
Provisions	4	5	
Other Non Current Liabilities	90	151	
Current Liabilities	1,569	1,409	
Financial Liabilities			
(i) Borrowings	449	345	
(ii) Trade Payables	749	720	
(iii) Lease Liabilities	0	2	
Other Financial Liabilities	134	144	
Other Current Liabilities	236	185	
Provisions	1	1	
Current tax Liabilities	0	12	
Total Equity & Liabilities	3,054	3,569	

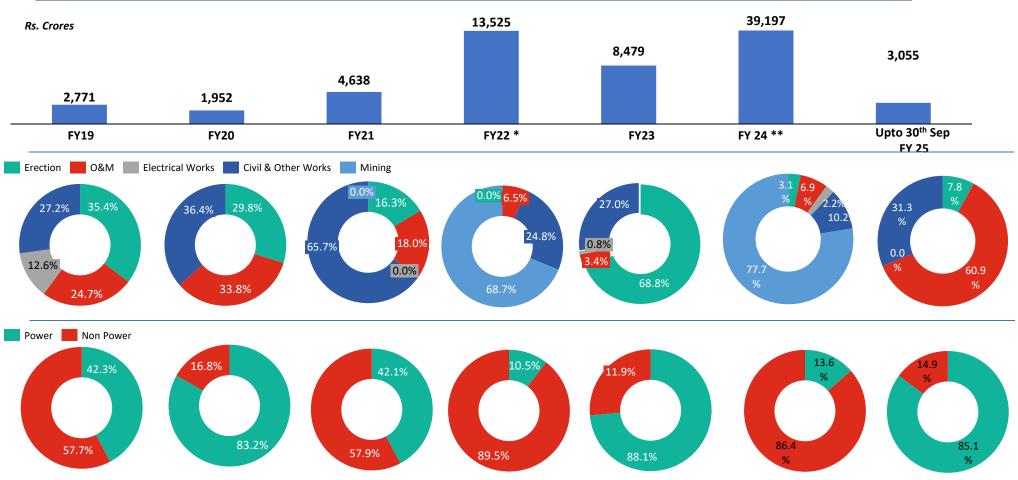
Consolidated Cashflow Statement



Particulars (Rs. in Cr)	Mar-23	Mar-24	
Net Profit Before Tax	280	382	
Adjustments for: Non -Cash Items / Other Investment or Financial Items	131	92	
Operating profit before working capital changes	411	474	
Changes in working capital	-155	-198	
Cash generated from Operations	256	276	
Direct taxes paid (net of refund)	74	72	
Net Cash from Operating Activities	182	204	
Net Cash from Investing Activities	-91	-373	
Net Cash from Financing Activities	-120	176	
Net increase/ (Decrease) in Cash and Cash equivalents	-29	7	
Add: Cash & Cash equivalents at the beginning of the period	73	44	
Cash & Cash equivalents at the end of the period	44	51	

Power Mech To Growth Unlimited

Strong Order Inflow

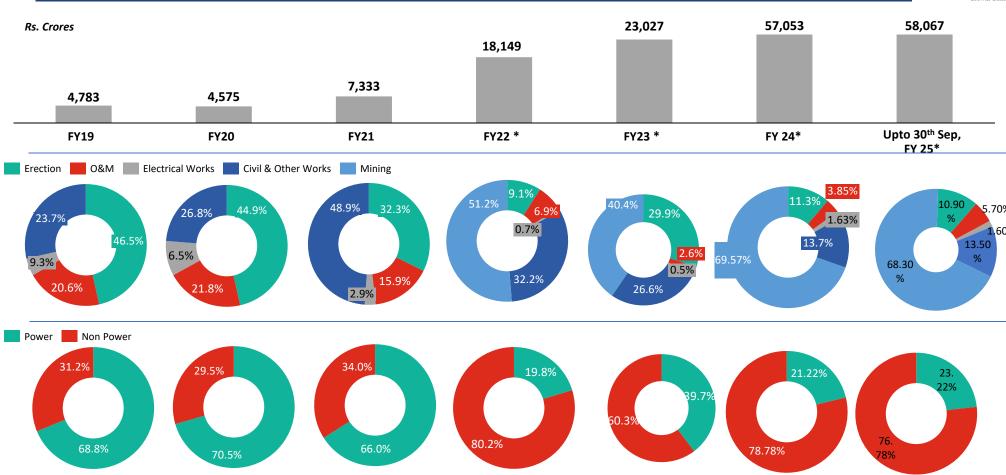


^{*}Include MDO contract of Rs. 9,294 crores (executable over 25 years)

^{**}Include MDO contract of Rs. 30,371 crores, execution considered up to Sep 24 (executable over 28 years)

Power Mech

Order Back Log



^{*}Include 2 MDO contracts of Rs. 39,665 crores (executable over 25 years)

Contact Us



For further information, please contact:

Company



CIN: L74140TG1999PLC032156

Mr. M. Raghavendra Prasad Company Secretary and Compliance Officer +91-40-30444418 / +91 9948041312

Email: cs@powermech.net

www.powermechprojects.com

Thank You