www.rajratan.co.in





#### RGWL/24-25/

24<sup>th</sup> Janaury, 2025

| То                        | То                                       |
|---------------------------|------------------------------------------|
| BSE Limited               | National Stock Exchange of India Limited |
| Phiroze Jeejeebhoy Towers | 'Exchange Plaza', C-1, Block G,          |
| Dalal Street              | Bandra Kurla Complex,                    |
| Mumbai 400001             | Bandra (E), Mumbai – 400 051             |
| Scrip Code – 517522       | Symbol - RAJRATAN                        |

#### **Sub: Investor Presentation**

Dear Sir,

With reference to above subject, please find attached herewith Investor Presentation.

You are requested to kindly update the same on your website.

Thanking you, Yours faithfully, For **Rajratan Global Wire Limited** 

Shubham Jain Company Secretary & Compliance Officer

Regd. Office: Rajratan House, 11/2, Meera Path, Dhenu Market, Indore-452003, Madhya Pradesh, India. Tel.: +91-731-2546401 Factory: 200-B, Sector-1, Pithampur-454775, Dist. Dhar, Madhya Pradesh, India. Tel.: +91-7292-253429, 253375



### BUILDING A GLOBAL CORPORATION

RAJRATAN GLOBAL WIRE LIMITED

INVESTOR PRESENTATION | Q3FY2024-25

## Safe harbour

The presentation has been prepared by Rajratan Global Wire Limited ("Rajratan" or the "Company") solely for information purposes and does not constitute an offer to sell or recommendation or solicitation of an offer to subscribe for or purchase any securities and nothing contained herein shall form the basis of any contract or commitment whatsoever. By accessing this presentation, you are agreeing to be bound by the trading restrictions. The information contained in this presentation should be considered in the context of the circumstances prevailing at the time and has not been, and will not be, updated to reflect material developments which may occur after the date of the presentation. The information set out herein may be subject to updating, completion, revision, verification and amendment and such information may change materially. This presentation is based on the economic, regulatory, market and other conditions as in effect on the date hereof. It should be understood that subsequent developments may affect the information contained in this presentation, which neither the Company nor its affiliates, advisors or representatives are under an obligation to update, revise or affirm.

Certain statements contained in this presentation may be statements of the Company's beliefs, plans and expectations about the future and other forward-looking statements. The forward-looking statements are based on management's current expectations or beliefs as well as a number of assumptions about the Company's operations and factors beyond the Company's control or third-party sources and involve known and unknown risks and uncertainties that could cause actual results to differ materially from those contemplated by the relevant forward-looking statements. Forward-looking statements contained in this presentation regarding past trends or activities should not be taken as a representation that such trends or activities will continue in the future. There is no obligation to update or revise any forward-looking statements, whether as a result of new information, future events or otherwise. You should not place undue reliance on forward-looking statements, which speak only as of the date of this presentation.

The Company, as such, makes no representation or warranty, express or implied, as to and does not accept any responsibility or liability with respect to, the fairness, accuracy, completeness or correctness of any information or opinions contained herein. You acknowledge and agree that the Company and/or its affiliated companies and/or their respective employees and/or agents have no responsibility or liability (express or implied) whatsoever and howsoever arising (including, without limitation for any claim, proceedings, action, suits, losses, expenses, damages or costs) which may be brought against or suffered by any person as a result of acting in reliance upon the whole or any part of the contents of this presentation and neither the Company, its affiliated companies nor their respective employees or agents accepts any liability for any error, omission or misstatement, negligent or otherwise, in this presentation and any liability in respect of the presentation or any inaccuracy therein or omission therefrom which might otherwise arise is hereby expressly disclaimed.



## About Rajratan

Rajratan Global Wire Ltd., a leading and trusted bead wire manufacturer and supplier of highquality products to prestigious customers worldwide.

The Company has a capacity of 72,000 TPA (60,000 TPA for bead wire) in India and 60,000 TPA in Thailand. The Company has set up a greenfield unit in Chennai with capacity to go upto 60,000 TPA, of which 30,000 TPA is currently being installed in Phase 1.

- All three Rajratan manufacturing facilities are world-class.
- The only bead wire manufacturer in Thailand.
- Working towards Increasing market share in the bead wire industry in both Thailand and India.

#### **BIG NUMBERS**

#### 64

%, revenue share from India operations in Q3FY25

#### 36

%, revenue share from Thailand operations in Q3FY25

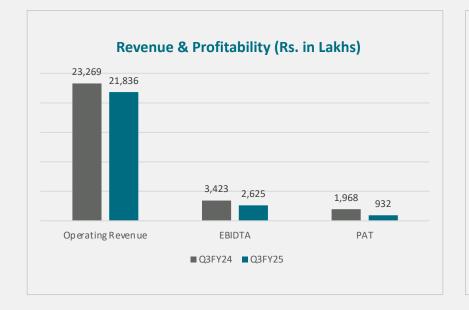
#### 2450

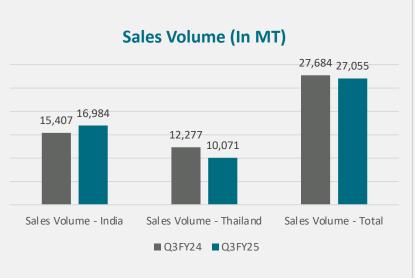
Rs. crores, market capitalisation as on December 31, 2024

### **Executive summary**


**Consolidated Financial Highlights (Q3FY25)** 

**Operational Highlights (Q3FY25)** 









What our Chairman has to say about our Q3FY25 performance The performance of the company during this quarter was mixed. Profit before tax was impacted by 50% YoY, as a result of higher interest costs and depreciation as well as a pressure on realisations. Standalone revenues were softer by 0.3% and EBITDA was lower by 23% YoY (consolidated) following a lower coverage of operating costs (fixed costs) for the Chennai plant.

India sales by volume increased 10% YoY. There was an increase in sales to new international geographies.

The Chennai greenfield plant commenced phased production; assets under use were capitalised from 7th August 2024 and those under installation were reflected in capital work in progress.

Chennai trial run losses (Rs 83.9 mn) for the period ended 31st December 2024 were capitalised and recognised in CWIP.

On the positive side, the company retained its market share across geographies; customer approvals for its new Chennai plant increased, and TPM certification (second stage, Pithampur plant) was received.

This indicates a resilience that should translate into improved financials.

Sunil Chordia, Chairman & Managing Director

#### Macro realities that influenced our performance, Q3FY25

Customers turning to 'China + 1' back-up

Increased competition within India

Sustained aggression in the global market by Chinese manufacturers

Lower demand by tyre companies



# How we responded to the macro realities in Q3FY25

We enhanced manufacturing efficiencies

We deepened product and process quality, amortising fixed costs effectively

We sought approvals from more international customers

We started trial production and commercial dispatches from our Chennai unit

We commissioned marketing and distribution facilities in USA and Europe

We broadbased our global presence

We passed the second stage of TPM certification (Pithampur plant)

# How the macro realities translated into our consolidated performance, Q3FY25

- The greenfield project at Chennai has commenced production in phased manner and accordingly the assets which are ready for their intended use have been capitalised w.e.f. 7th August 2024 and those under installation have been carried in Capital WIP
- The Installation and trial run losses incurred by the company at Chennai amounting to Rs 83.9 mn (Net of sales of Rs 204.7 mn) for the period ended 31st December 2024 have been capitalised and are recognised in CWIP, being cost of ensuring that the assets are performing at desired level of output in terms of quality and productivity.
- India Sales Volume were up 10% YoY. Standalone Revenue was softer at 0.3% led by initial trial volumes from the new Chennai plant.
- EBITDA too was impacted, and hence lower by 23% YoY on a consolidated basis, led by lower coverage of operating costs (fixed costs) for the Chennai plant, due to lower volume offtake from the unit.
- Profit before tax was impacted significantly by 50% YoY led by lower EBITDA, led by higher interest costs (term loan for Chennai capex) and depreciation.



° Sustainability at Rajratan Implementing robust sustainability measures

The Company is integrating extensive sustainability practices throughout its operations to reduce environmental impact and promote responsible resource management.

Certification for recycled steel bead wire

Efforts are underway to secure certification for recycled steel bead wire, supporting circular economy principles and reducing the Company's carbon emissions. Setting net zero goals

In collaboration with an external consultant, the Company is defining achievable net zero targets that align with industry benchmarks.

### Tree plantation initiative

Over 10,000 saplings planted around the Indian facility using the Miyawaki method, contributing to a reduced carbon footprint and enhanced green cover.

## **Consolidated** financials

Rs. In Lakhs

| Consolidated                     | Q3FY25 | Q2FY25 | Q3FY24 | YoY (%) | 9MFY25 | 9MFY24 | YoY (%) |
|----------------------------------|--------|--------|--------|---------|--------|--------|---------|
| Sales Volume - India (in MT)     | 16,984 | 17,174 | 15,407 | 10%     | 50,118 | 45,526 | 10%     |
| Sales Volume - Thailand (in MT)  | 10,071 | 11,541 | 12,277 | -18%    | 32,114 | 29,018 | 11%     |
| Sales Volume - Total (MT)        | 27,055 | 28,715 | 27,684 | -2%     | 82,232 | 74,544 | 10%     |
| Revenue                          | 21,836 | 24,533 | 23,269 | -6%     | 68,383 | 65,088 | 5%      |
| EBITDA                           | 2,625  | 3,789  | 3,423  | -23%    | 9,364  | 9,327  | 0.4%    |
| Other Income*                    | 41     | 15     | -8     | 100%    | 112    | 240    | -53%    |
| Depreciation                     | 644    | 571    | 464    | 39%     | 1,676  | 1,317  | 27%     |
| Interest                         | 787    | 769    | 503    | 56%     | 2,069  | 1,512  | 37%     |
| Profit before tax                | 1,235  | 2,464  | 2,448  | -50%    | 5,731  | 6,738  | -15%    |
| Profit after tax                 | 932    | 1,905  | 1,968  | -53%    | 4,361  | 5,159  | -15%    |
| Equity capital (Rs.2 face value) | 1,015  | 1,015  | 1,015  | _       | 1,015  | 1,015  | -       |
| Earnings per share (Rs.)         | 1.84   | 3.75   | 3.88   | -53%    | 8.59   | 10.16  | -15%    |
| EBITDA margin (%)                | 12.02% | 15.44% | 14.71% |         | 13.69% | 14.33% |         |
| PBT margin (%)                   | 5.66%  | 10.04% | 10.52% |         | 8.38%  | 10.35% |         |
| PAT margin (%)                   | 4.27%  | 7.77%  | 8.46%  |         | 6.38%  | 7.93%  |         |

\* Other Income was negative in corresponding period of last year

## **Our clients**





H.

For more details please contact: **Rajratan Global Wire Ltd** Shubham Jain, Company Secretary investor.cell@rajratan.co.in www.rajratan.co.in KAPTIFY<sup>®</sup> Consulting Strategy & Investor Relations Consulting contact@kaptify.in Tel:+91-8452886099 www.kaptify.in

## Thank you

and the life