

November 4, 2024

National Stock Exchange of India Limited

Exchange Plaza Bandra Kurla Complex, Bandra (East), Mumbai 400 051. Corporate Relationship Department

Scrip Code: 542399

BSE Limited

Phiroze Jeejeebhoy Towers, Dalal Street, Fort, Mumbai 400 001.

Scrip Code: CHALET

Dear Sir / Madam,

Sub: <u>Intimation of Investor Conferences pursuant to the SEBI (Listing Obligations and Disclosure Requirements) Regulations, 2015</u>

Pursuant to the provisions of Regulation 30(6) read with Para A of Part A of Schedule III of the SEBI (Listing Obligations and Disclosure Requirements) Regulations, 2015, please find below the details of the Investor Conferences, in which the Company proposes to participate:

Date	Date Name of the Investor Conference		Nature of interaction
November 7, 2024	BofA 2024 India Corporate Day – Singapore		
November 12, 2024	Nirmal Bang Investor Conference – Mumbai	In noroon	Croup
November 18, 2024	Anand Rathi Annual Flagship Conference G-200 Summit – Mumbai	In-person	Group
November 19, 2024	JM Financial India Conference – Mumbai		

Note: The above schedule is subject to change depending upon exigencies.

The presentation to be used during the aforesaid interactions is enclosed herewith.


You are requested to take the same on record.

Thanking You.

Yours sincerely, For Chalet Hotels Limited

Christabelle Baptista Company Secretary and Compliance Officer

Enclosed: As above



CHALET HOTELS LIMITED CORPORATE PRESENTATION

November 2024





Safe Harbor



This release has been prepared by Chalet Hotels Limited (CHL) and the information on which it has been based has been derived from sources that we believe to be reliable. Whilst all reasonable care has been taken to ensure the facts stated are accurate and the opinions given are fair and reasonable, neither CHL, nor any director or employee of CHL shall in any way be responsible for the contents.

Certain statements in this release concerning our future growth prospects are forward-looking statements within the meaning of applicable securities laws and regulations, and which involve a number of risks and uncertainties, beyond the control of the Company, that could cause actual results to differ materially from those in such forward-looking statements.

The risks and uncertainties relating to these statements include, but are not limited to, risks and uncertainties regarding fluctuations in earnings, our ability to manage growth, intense competition including those factors which may affect our cost advantage, wage increases, our ability to attract and retain highly skilled professionals, political instability, legal restrictions on raising capital or acquiring companies outside India, and unauthorized use of our intellectual property and general economic conditions affecting our industry.

Chalet Hotels Limited may, from time to time, make additional written and oral forward looking statements, including our reports to shareholders. The Company does not undertake to update any forward-looking statement that may be made from time to time by or on behalf of the company. The Company also expects the media to have access to all or parts of this release and the management's commentaries and opinions thereon, based on which the media may wish to comment and/or report on the same. Such comments and/or reporting maybe made only after taking due clearance and approval from the Company's authorized personnel. The Company does not take any responsibility for any interpretations/ views/commentaries/reports which may be published or expressed by any media agency, without the prior authorization of the Company's authorized personnel.

This release does not constitute a sale offer, or any invitation to subscribe for, or purchase of equity shares.

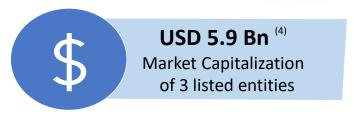


K Raheja Corp – Group Overview









Office

Hospitality

Malls

Residential

Retail







Leasable Area c. 55 msf⁽¹⁾





c. 4,500+ keys (2)

Group Hotels

Partner with Marriott, Accor Group Hyatt and IHCL⁽³⁾





7 malls

4 operational and 3 underconstruction



Developed residential spaces across 5 cities



Operates **280** retail stores across India

SHOPPERS STOP

Note: All data as on March 31, 2024

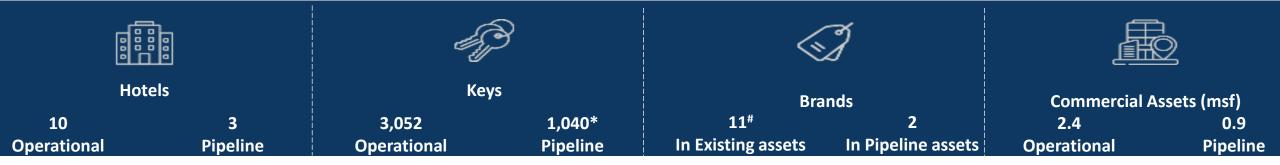
1. Includes completed area – c. 34msf; under construction- c. 12 msf and future development – c. 9 msf; includes REIT and sponsor's portfolio

- 2. Includes joint ownership assets of K Raheja Corp: c. 1,000 keys under development
- 3. Marriott Hotels India Pvt. Ltd and its affiliates AAPC India Hotel Management Private Limited and its affiliates
- 4. Market Capitalization as on Oct 08, 2024 on BSE (Mindspace REIT, Chalet Hotels & Shoppers Stop)



Chalet Overview





Active Asset Management & Operating Model

- Track record of delivering robust financial and operational performance
- ☐ Focused on ramping-up in-house capabilities in hotel management
- Responsible growth by leading ESG initiatives and benchmarks for the industry

High-end Hotels Strategically Located in CBDs^{\$} of Key Metro Cities & leisure locations

- Combining right hotels in right locations with right brand partnerships
- Strategically maximizing development potential with complementary commercial spaces and creating an additional diversified revenue stream

Growth From Quality Developments & Acquisitions

- New developments and acquisitions done with a focus on generating high return on capital employed
- Focused on maximising returns Strong emphasis on asset maintenance & refurbishment
- Tangible pipeline of asset additions providing visibility of future growth

Benefiting from Industry Trends

- Indian economy on a strong growth path
- Hospitality continues to be on the rise and our assets are located in the key metro cities and drivable leisure locations near metros
- Long term demand growth outpacing the supply growth in all key markets

^{*} Including expansions; portfolio data is as of 30 Sep 2024; # Brands include hospitality, commercial and residential portfolio



Chalet: At the inflection point





Focused on remaining at the forefront of growth

- Addition of 418 keys and 1.2 msf office space in the operating portfolio FY24
- Building up a pipeline to increase hospitality keys by
 ~34% and office pipeline by ~37% by FY28



Capital efficiency & productivity

- Efficiencies on greenfield hotel development
- Brownfield assets acquired with capacity addition opportunities leading to incremental returns on investments
- Residential project restructured for accretive cashflows
- Realigned assets based on market conditions



Operating Efficiencies & Margins amongst best#

- Improvement in Adjusted EBITDA margins from 41.3% in FY23 to 43.8% in FY24
- Better than Industry headcount metrics: Our associate to room ratio is at 0.93 as against industry average of 1.1 to 2.1 for 4-star to 5-star deluxe**



Diversified into multiple asset classes

- Diversified revenue streams by building complimentary commercial assets
- Allows us to counter any cyclicality impact on the portfolio

#in terms of EBITDA margins of top 10 listed hospitality peers, by market capitalization
**As per FHRAI data as of Dec 2023



H1FY25 Overview



HIGHEST H1 PERFORMANCE

STABLE & RESILIENT OPERATIONS

REVENUE: 19%

EBITDA: 25%

SUSTAINABLE & DIVERSIFIED GROWTH



- ✓ 7% Expected GDP growth in FY25
- √ Focused infrastructure development
- ✓ Demand outpaces supply*
- ✓ Air traffic & Infrastructure continued to improve

Strong Macro Story Resilient **Business** Structure

- ✓ **Strong Pipeline** & diversified portfolio
- ✓ Resilient operational efficiency
- √ Capital intensive growth across 3 asset classes

Strong H1 Growth

Hospitality: Revenue 17% ***** EBITDA 18%

Rental & Annuity: Revenue 32% 🛊 EBITDA 26% 🛊

Residential: Sales picking up & commanding higher Average price psf



High-end hotels strategically located in CBDs of key metro cities & strong leisure locations





Right Hotels in Right Locations with Right Brand Partnerships




3,052 Keys

MUMBAI



JW Marriott Mumbai Sahar 588 Keys



The Westin Mumbai Powai Lake 604 Keys



Lakeside Chalet, Mumbai -Marriott Executive Apartments 173 Keys



Four Points By Sheraton Navi Mumbai, Vashi 152 Keys

PUNE



Novotel Pune Nagar Road 311 Keys (Including 88 rooms added in Oct 23)

LONAVALA



The Dukes Retreat, Lonavala - 80 Keys (Pipeline - 65 Keys)

NCR



Courtyard by Marriot Aravali Resort, 158 Keys (~6 acres available for capacity addition)

HYDERABAD



The Westin Hyderabad Mindspace 427 Keys



The Westin Hyderabad HITEC City 168 Keys

BENGALURU



Bengaluru Marriott Hotel Whitefield - 391 Keys (Pipeline ~ 125 - 130 Keys)



Complementary Commercial Spaces



MUMBAI



The Orb - Retail & Office Tower 0.5 Mn Sq. ft.



CIGNUS Powai® Tower I
0.9 Mn Sq. ft.

BENGALURU



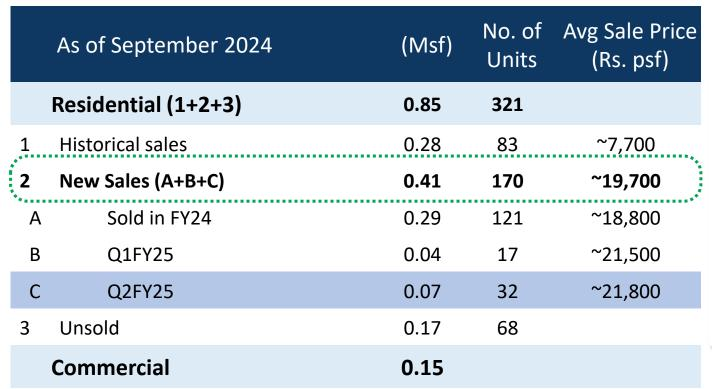
CIGNUS Whitefield Bangalore® Tower I 0.7 Mn Sq. ft.

CIGNUS Whitefield Bangalore® Tower II
0.3 Mn sq. ft



Real-estate Development in Bengaluru









Rs. 3,392 Mn

Receivables (September 2024) *For existing sales*

9

Residential Towers close to completion 10 Floors each

2

New Residential Towers 11 Floors each 1

Commercial Tower For Strata Sale

Strong sales velocity





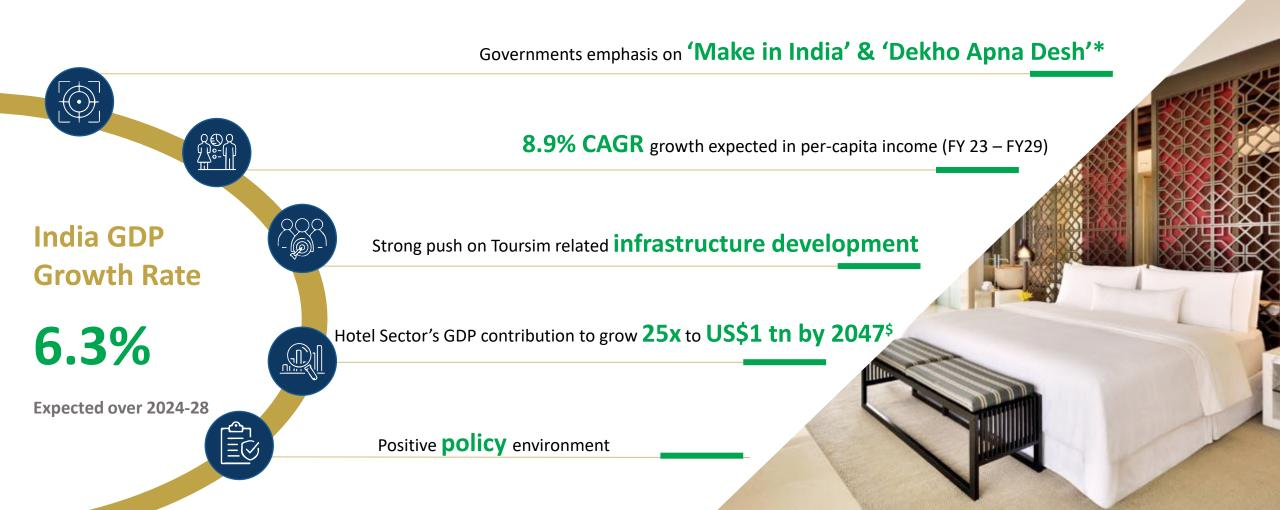
Poised to Benefit from Industry Trends





Strong India story





largest economy in terms

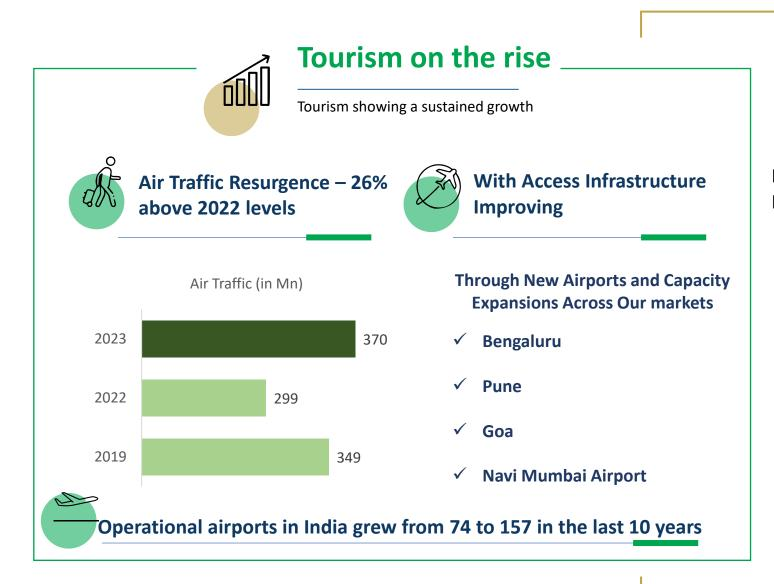
of nominal GDP

largest economy in terms of purchasing power parity

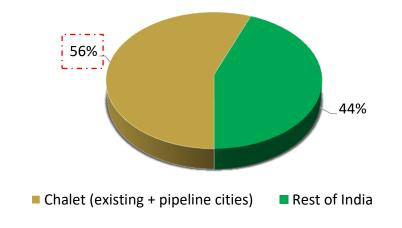


Tourism and Infrastructure growth to boost hospitality demand





Establishing presence in cities handling 56%* of India's Air traffic



Source: Horwath HTL Data as on 31 Dec 2023



Hospitality Sector in India is Significantly underpenetrated...



Number of Hotel Keys per Mn Sq Office Space (Dec 2023)

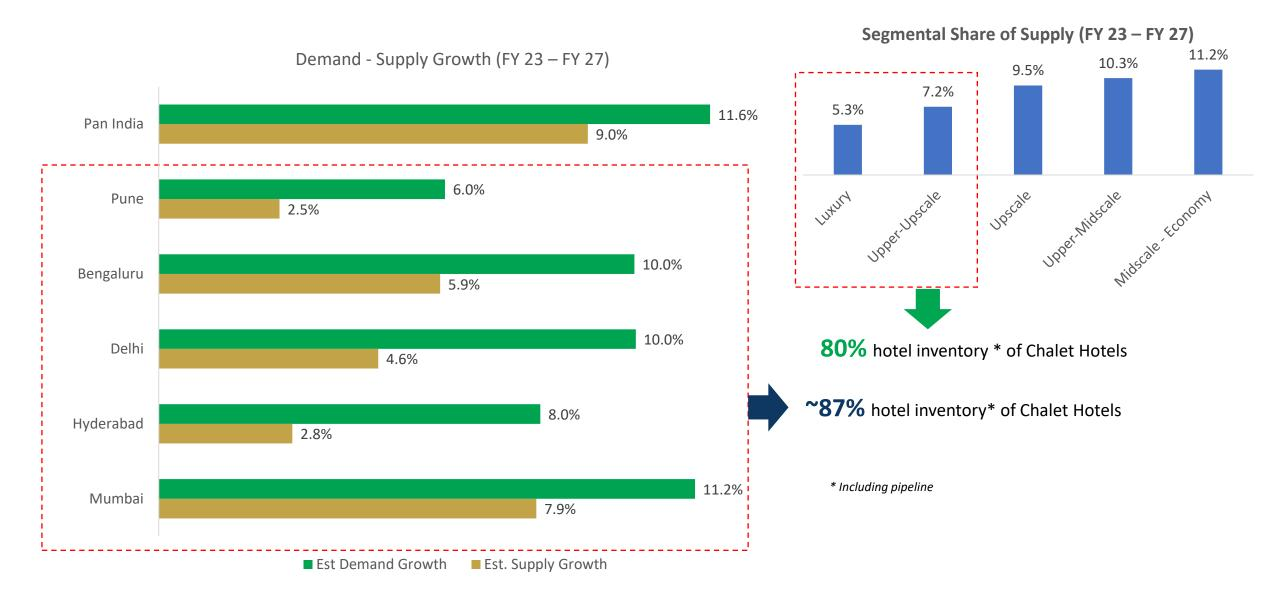


Source: Horwath HTL Data as on 31 Dec 2023



...with Long-term demand growth outpacing supply growth





Source: Horwath HTL Data as on 31 Dec 2023



Operating efficiencies





Financial Highlights H1FY25



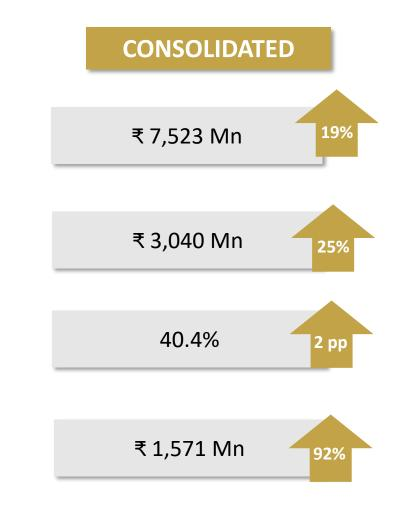
YoY Growth %

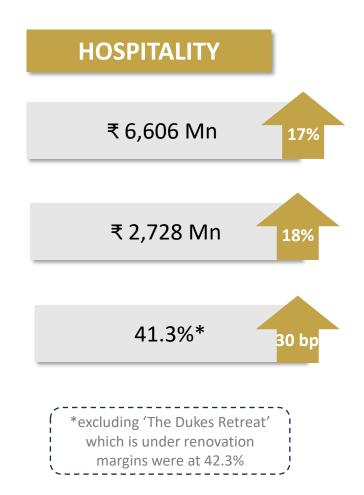












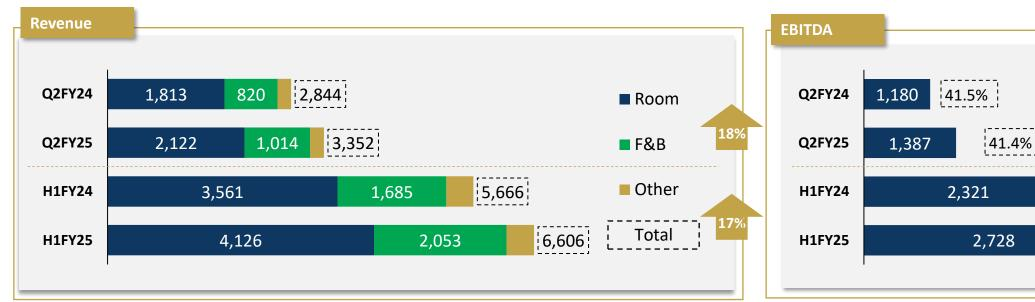


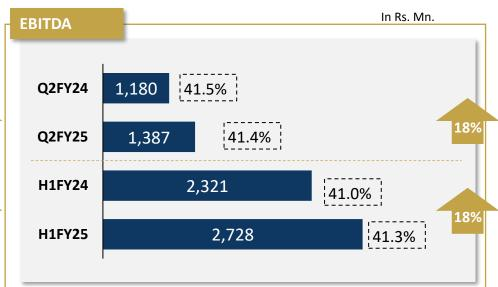
All adjustments detailed in Slide 22

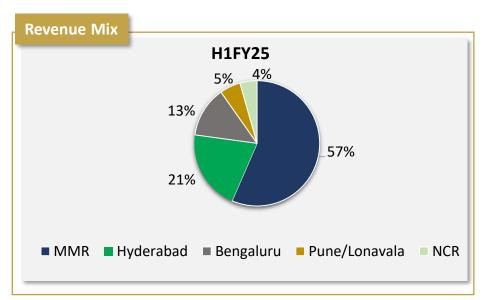


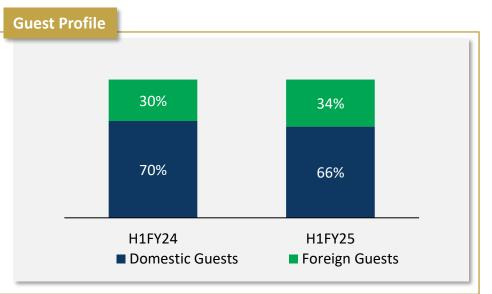
Hospitality















Hospitality Performance



Portfolio level	Q2FY25	Q2FY24	YoY%	Same store*	H1FY25	H1FY24	YoY%
ADR (Rs.)							
MMR	10,580	9,861	7%	7%	10,555	10,340	2%
Others	10,480	9,309	13%	11%	10,415	9,418	11%
Combined	10,532	9,610	10%	9%	10,490	9,944	5%
Occupancy (%)							
MMR	75%	74%	1%	1%	77%	74%	3%
Others	72%	72%	0%	4%	67%	69%	-1%
Combined	74%	73%	1%	2%	72%	71%	1%
RevPAR (Rs.)							
MMR	7,969	7,288	9%	9%	8,090	7,630	6%
Others	7,540	6,737	12%	16%	7,018	6,459	9%
Combined	7,756	7,034	10%	12%	7,559	7,109	6%

MMR: Mumbai Metropolitan Region; NCR: National Capital Region. Others include Pune, Hyderabad, Bengaluru and NCR

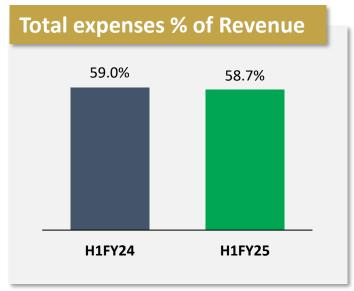
Rooms out of actions hence removed from inventory—43 keys in Dukes, 35 keys in Four Points by Sheraton Navi Mumbai due to renovation in the current year

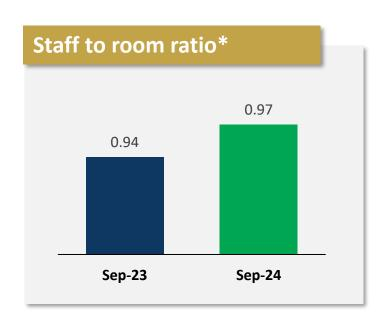
^{*}Excludes Courtyard by Marriott, Aravali and The Dukes Retreat which is under full renovation

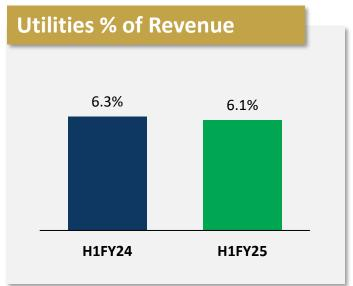


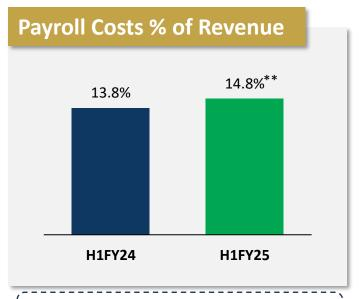
Hospitality: Retained Efficiencies











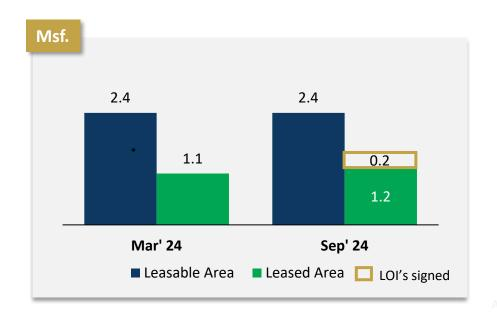
^{**}excluding 'The Dukes Retreat' which is under renovation payroll costs were at 14.4%

^{*}Includes full time and fixed term contract employees



Rental & Annuity: Performance Highlights





(Rs. Mn.)	Q2FY25	H1FY25	FY24
Total Revenue	419	774	1,241
EBITDA	323	587	988
EBITDA%	77%	76%	80%



CIGNUS Powai® Tower I 0.9 Mn Sq. ft.



CIGNUS Whitefield Bengaluru® Tower I – 0.7 Mn Sq. ft. **Tower II** – 0.3 Mn Sq. ft.



Profit & Loss Statement



Particulars (in Rs. Mn)	Q2FY25	Q2FY24	YoY%	H1FY25	H1FY24	YoY%	FY24
Total Income	3,832	3,182	20%	7,523	6,327	19%	14,370
Total Expenditure	2,275	1,886	21%	4,483	3,896	15%	8,327
EBITDA	1,556	1,296	20%	3,040	2,432	25%	6,044
Margin %	40.62%	40.72%		40.41%	38.43%		42.10%
Adjusted EBITDA	1,556	1,302 ¹	20%	3,040	2,601 ¹	17%	6,294 ¹
Adjusted Margin %	40.6%	40.9%		40.4%	41.1%		43.8%
Depreciation and Amortisation	424	350	21%	813	659	23%	1,384
Finance costs	339	501	-32%	655	955	-31%	1,967
Exceptional items (expense)/income							-
Profit/ (Loss) before income tax	794	445	79%	1,571	817	92%	2,694
Tax Expense	2,179²	80	-	2,350	-434	-	-88
Profit / (Loss) for the year	-1,385	364	-	-779	1,251	-	2,782
Other comprehensive (expense)/income	-2.1	-1.3	-	-4.2	-2.6	-	-8.4
Total Comprehensive Income	-1,387	363	-	-783	1248	-	2,773
EPS (Rs.)	*-6.35	*1.78		*-3.57	*6.10		13.54

^{*}Not annualized

¹Previous year Adjusted for FY24: Rs. 250 Mn H1FY24: Rs. 169 Mn, Q2FY24: Rs. 6 mn towards GST Payments, Westin Hyderabad Hitec pre-operating expenses, Dukes Decapitalisation, Acquisition cost of LLP (Aravali), along with unusable stock of Bengaluru Residential

²The Finance (No. 2) Act, 2024 withdrew the indexation benefit on long-term capital gains, as a result the company reversed the deferred tax assets created on certain capital assets (carried at indexed cost) having one time non cash impact of ₹ 2,021.72 million on the profit after tax for the quarter ended 30th September 2024.



Balance Sheet



Particulars (in Rs. Mn)	Sep-24	Mar-24
Fixed Assets	26,014	24,464
Capital Work in-progress	2,208	11,089
Investment Property	17,891	7,727
Right Of Use Asset	427	460
Goodwill	688	686
Other Non-Current assets	4,080	4,249
Cash and Cash Equivalents	1,601	1,323
Other Current Assets	7,483	7,498
Total ASSETS	60,392	57,495
Total Equity	28,142	18,509
Total Gross Debt	18,252	26,855
Preference Capital	1,922	2,003
Loan from related party	41	645
Lease Liabilities	526	549
Other Non-Current Liabilities	1,097	814
Current Liabilities	10,412	8,120
TOTAL EQUITY AND LIABILITIES	60,392	57,495

¹ As per Finance (No.2) Act 2024, enacted in August 2024, the rate at which capital gains were taxed have changed and indexation benefits has been withdrawn while calculating long term capital gains on capital assets. Consequently, the Holding Company has reversed deferred tax assets created on certain capital assets (carried at indexed cost) having one time impact of ₹ 2,021.72 million in the statement of profit and loss. Further, on remeasurement of deferred tax on revaluation created on land, the Company has reversed Deferred tax liability on account of rate change, amounting to ₹ 553.62 million in the retained earnings



Leverage Position



in Rs. Mn	30 Sep 24	Mar-24	Mar-23	Mar-19	Mar-18
Allocable to operating assets	8,951	11,486	11,768	13,572	23,323
Allocable to under-construction/to be operationalized assets	~7,700	~13,600	~12,600	~900	~3,700
Net Debt	16,651#	25,086	24,368	14,472	27,023
Strategic Investments*	4,150	6,596	5,985	656	1,100
EBITDA YTD	3,040	6,044	5,023	3,668	3,005
Interest Rate (%)	8.52	8.87	8.75	9.4	8.4

Significant improvement

Credit ratings status:

New long-term rating - CRISIL (AA-)
Upgraded long term ratings India Ratings (A- to AA-) & ICRA (A to A+)

Note: Net debt does not include preference shares and intercorporate deposits

Capital productivity
Optimal leverage

[#] We raised ~Rs. 10bn in QIP in April 2024, of which Rs. 9 bn was utilised to reduce debt.

^{*}Includes Capital expenditure and strategic acquisitions



Focused on ramping-up in-house capabilities in hotel management



• Pipeline: Hyatt Regency at Airoli and Taj at Delhi International Airport will be under franchising model

 Enables presence across operating models of asset ownership, franchising and in-house hotel management (Dukes Retreat)

Allows multiple modes of scale-up

- Dedicated on Improving sourcing costs across our assets through centralized procurement
- Supported by specialized team and reaping benefits of economies of scale

Adding the Franchise

model to portfolio

Talent Management

Financial

Benefits

- Apart from traditional asset management, Chalet has also been focused on building capabilities and talent pool for undertaking complete hotel management
- Scale and Size of operations allow efficient talent deployment

Focused Operational Excellence

Procurement

• Franchise and in-house hotel management models will allow enhanced revenue and bring savings in fees

• In-house talent and centralized procurement allows better control over costs thereby

improving efficiencies



Led by an Experienced Board





Mr. Hetal Gandhi
Chairman & Independent Director
Co-Founder & MD Tano India Advisors Pvt. Ltd.



Mr. Arthur De Haast Independent Director Chairman of JLLs Global Capital Markets Advisory Council



Mr. Joseph Conrad D'Souza Independent Director Former Executive management & CIRO* HDFC Limited



Ms. Radhika Piramal
Independent Director
Executive Vice Chairperson of VIP Industries Ltd



Mr. Ravi C. Raheja Promoter & Non- Executive Director



Mr. Neel C. Raheja
Promoter & Non- Executive Director



Mr. Sanjay Sethi
Managing Director and Chief Executive Officer



Mr. Shwetank Singh Executive Director



Our Sustainability story







Corporate Sustainability Assessment

57

Placed 8th in the world

among category of hotels, resorts and cruise line



ENERGY MANAGEMENT

61%

Renewable energy FY24



WATER & WASTE MANAGEMENT

Wet waste treated through organic waste composters

Recycling of wastewater
Rainwater harvesting system



E Mobility

100%

Operational assets have EV charging stations[^]

2 properties have 100% fleet as EVs

^The Dukes Retreat is under renovation



Best Workplaces

in Building a Culture of

DIVERSITY AND INCLUSION

Best Workplaces[™] for Women 23%

Women in workforce as on

30 September 2024 From 17% in March 2023



CSR

over 230+ Youth got skilled under Pankh, TRRAINHer and The Plus initiative including dedicated batch of PWDs, women in F&B and Housekeeping services.

Supported 'School and Public Health care centre Upgradation' in Maharashtra



STRONG GOVERNANCE

50%

Of the board are

Independent directors



GREEN BUILDINGS

5 USGBC LEED Gold certified properties

The Westin Hyderabad Hitec City & CIGNUS Bangalore now certified





Climate Change Actions





Chalet Hotels commits to achieve Net-Zero Greenhouse gas (GHG) emissions by 2040.

°CLIMATE GROUP Initiative

RE 100

RE100 (Renewable Energy): Move to 100% renewable energy by 2030

The Company sourced **61%** of its electricity from renewable sources

EP 100

EP100 (Energy Productivity):
Double energy productivity
(revenue per unit of electricity
consumed) by 2028

The Company achieved 65%

IoT-enabled solutions such as
Digital check-ins, Mobile key,
Building Management System,
IOT system for HVAC to address
reduction in energy
consumption.

EV 100

EV100 (Electric Vehicles): Move entire fleet to EVs for guest transportation by 2025

All our operational assets are equipped with EV charging points accessible to both employees and visitors.

2 properties have 100% fleet as EVs

Chalet Hotels is a member of CII-IBBI that develops and provides inputs on the interface of industry with biodiversity conservation and sustainable management of ecosystem services.



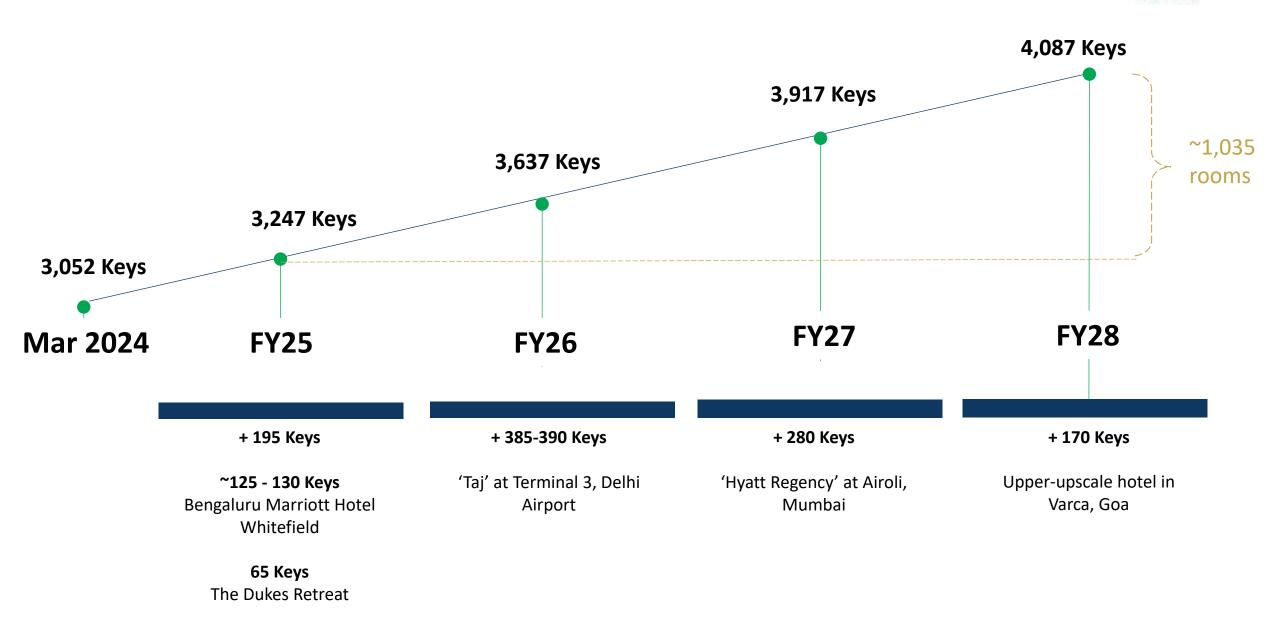
Chalet's Pipeline: Growth From Quality Development & Acquisitions leading to Value Creation





Hospitality Pipeline

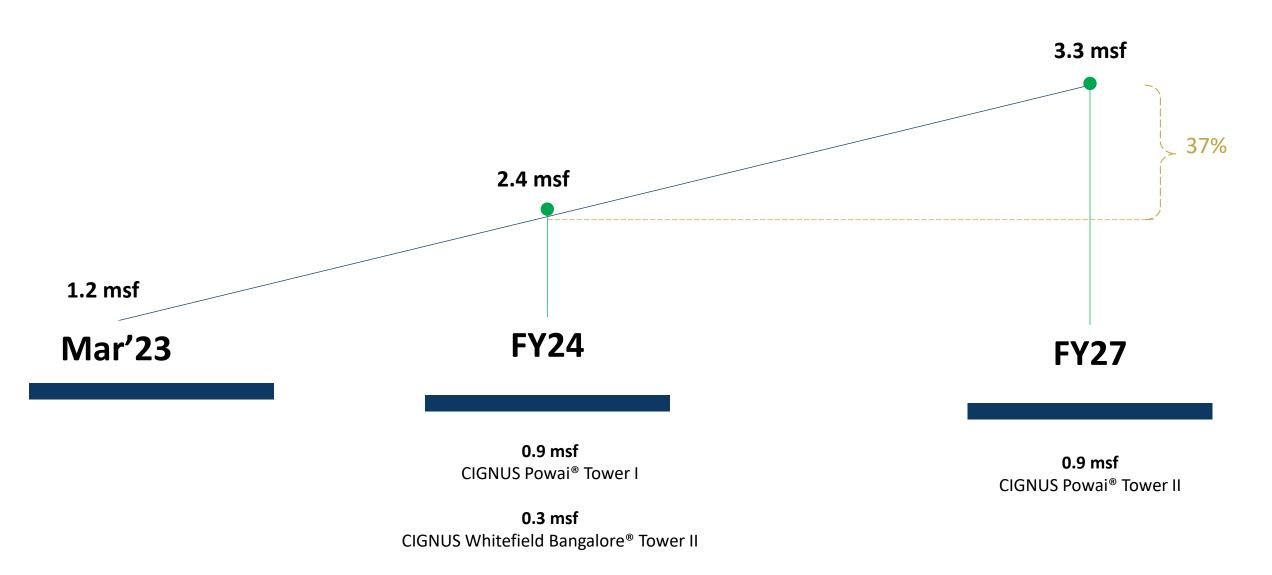






Rental/Annuity: Growth and Announced pipeline







Profit & Loss Statement – 5 Year trend



Particulars (Consolidated) (in Rs. Mn)	FY24	FY23	FY22	FY21	FY20	FY19
ADR	10,718	9,169	4,576	4,040	8,482	8,210
Occupancy	73%	72%	51%	30%	71%	77%
RevPAR	7,776	6,605	2,355	1,214	6,022	6,283
Total Income	14,370	11,780	5,297	3,075	10,087	10,348
Total Expenditure	8,327	6,757	4,093	2,785	6,380	6,680
EBITDA from continued operations	6,044	5,023	1,204	290	3,708	3,668
Margin%	42%	43%	23%	9%	37%	36%
Adjusted EBITDA from continued operations	6,294 ¹	4,760 ²	1,099	325	3,708	3,668
Adjusted Margin%	44%	41%	22%	11%	37%	36%
Profit/ (Loss) before income tax	2,694	2,728	-1,534	-2,446	1,008	-183
Tax Expense	-88	895	-720	-1,092	12	-107
Profit/(Loss) for the year	2,782	1,833	-815	-1,391	996	-76
Other comprehensive (expense)/income	-8.4	-4.64	1.50	0.28	-11	-8
Total comprehensive Income	2,773	1,828	-813	-1,391	985	-84
EPS (Rs.)	13.54	8.94	-3.98	-6.78	5.01	-0.43

¹ FY24 Adjusted for Rs. 250 Mn towards GST Payments, Westin Hyderabad Hitec pre-operating expenses, Dukes Decapitalisation, Acquisition cost of LLP (Aravali), along with unusable stock of Bengaluru Residential 2 FY23 Adjusted gain in the estimated cash outflows for redemption of 0% NCRPS: Koramangala Project.

Notes on earlier years are part of respective year's presentations



Balance Sheet – 5 Year trend



Particulars (in Rs. Mn)	FY24	FY23	FY22	FY21	FY20	FY19
Inventory						
Hotels	10	8	7	7	7	6
Rooms	3,052	2,634	2,554	2,554	2,554	2,311
Capital Employed	38,368	38,531	35,821	32,276	32,816	28,348
Investments [#]	6,596	5,985	3,489	1,433	3,277	656
Net Worth	18,509	15,415	13,410	14,329	15,492	14,469
Net Debt (Excl. Pref Capital & ICD from Promoters)	25,086	24,368	22,338	18,711	16,570	14,472
Debt to Equity Ratio	1.45	1.67	1.76	1.4	1.2	1.0
Cost of Debt	8.9%	8.8%	7.5%	8.0%	9.2%	9.4%
Cash Flow from operations	6,894	4,769	622	602	2,564	3,603

[#] Investments includes Capital expenditure and strategic acquisitions

Thank You



Chalet Hotels Limited

Raheja Towers, 4th Floor, Block G, BKC, Mumbai 400 051

Investor Relations Contact:

Ruchi Rudra ruchi.rudra@chalethotels.com

investorrelations@chalethotels.com