

VSTL/SE/2024-25

The General Manager – Listing, National Stock Exchange of India Ltd. Plot No. C/1, G Block, Bandra – Kurla Complex, Bandra (E), MUMBAI – 400 051

February 11, 2025

The Manager Listing, BSE Ltd., Floor 25, P.J. Towers, Dalal Street, MUMBAI – 400 001

Dear Sir/Madam,

Sub: Regulation 30 of the Securities and Exchange Board of India (Listing Obligations and Disclosure Requirements) Regulation, 2015 – Presentation to be made to the Investors.

In pursuance of Regulation 30 of the Securities and Exchange Board of India (Listing Obligations and Disclosures Requirements) Regulations, 2015, please find attached, the Presentation on the Financial Results. The same will be presented at the analyst call today at 11:30 am.

This is for your information and records.

Thank you, Yours truly, **for V.S.T. Tillers Tractors Ltd**,

Chinmaya Khatua Company Secretary & Compliance Officer M. No. A21759

Encl: a/a



V.S.T. TILLERS TRACTORS LIMITED CIN-L34101KA1967PLC001706
Plot No.1 Dyavasandra Indl. Layout, Whitefield Road, Mahadevapura Post, Bengaluru-560048, India
Phone: 91-80-67141111 Toll Free: 1-800-4190136 Email: vstgen@vsttractors.com
www.vsttractors.com
Gr

Financial Results





anna

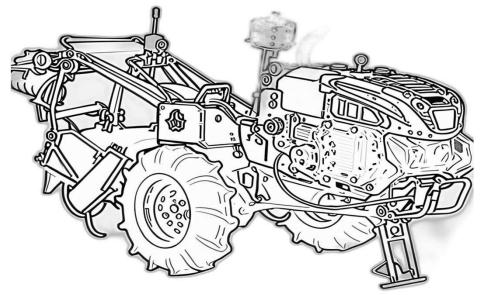
VST Tillers Tractors Limited





Contents of The Report

 \rightarrow



01. Highlights and Key Updates
02. Sales Volume
03. Income Statement Quarter
04. Income Statement 9 Month
05. PAT analysis
06. Conclusion



Highlights and Key Updates



Achieved a 29% growth in revenue over Q3FY24.

Company achieved 29% revenue growth compared to the same quarter of previous year

Operational EBIDTA jumps 105% to Rs 19.55 Cr, from Rs 9.53 Cr of Q3FY24

Operational EBIDTA for the quarter improves from 5.61% to 8.92% compared to Q3 of FY24

We are on track with last year revenue with the growth momentum.

Despite the challenges faced in Q1, including the monsoon, lower reservoir levels, and the general elections, the company has recovered in 2nd and 3rd quarter.

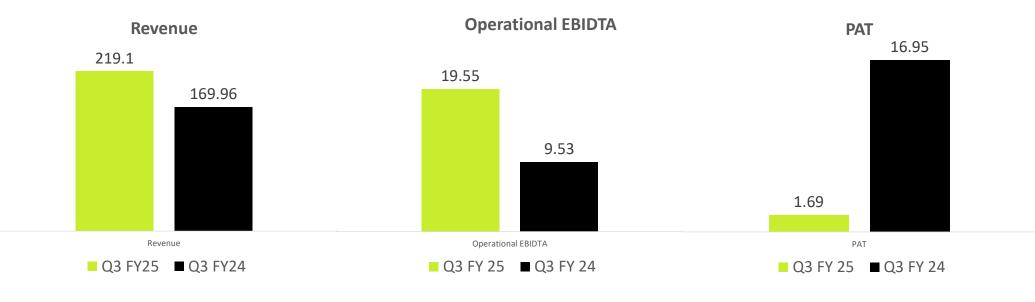
Sales Volume



Product	Q3 FY 25	Q3 FY 24	% Growth	9M FY25	9M FY24	% Growth
Power Tiller	6,694	5,060	32%	24,019	24,914	-4%
Tractors	1,398	979	43%	3,997	3,903	2%
Power Weeder	1,650	976	69%	5,140	3,182	62%
Reaper	1,614	1,192	35%	2,246	1,849	21%



Income Statement – Q3



Revenue

Revenue increased by 29%, reaching Rs 219.1 Cr compared to Q3 of FY24.

Operational EBIDTA

Operating profit margin increased to 8.92% from 5.61%, an increase of 105% PAT

PAT impacted due to mark-tomarket loss of Rs 11.04 Cr, against last year mark to market gain of Rs 15.42 Cr.

Rs Cr

Income Statement – 9 Month Ended Dec 24

Rs Cr



Revenue

Despite the challenges faced in Q1, including the monsoon, lower reservoir levels, and the general elections, the company has recovered in Q2 & Q3.

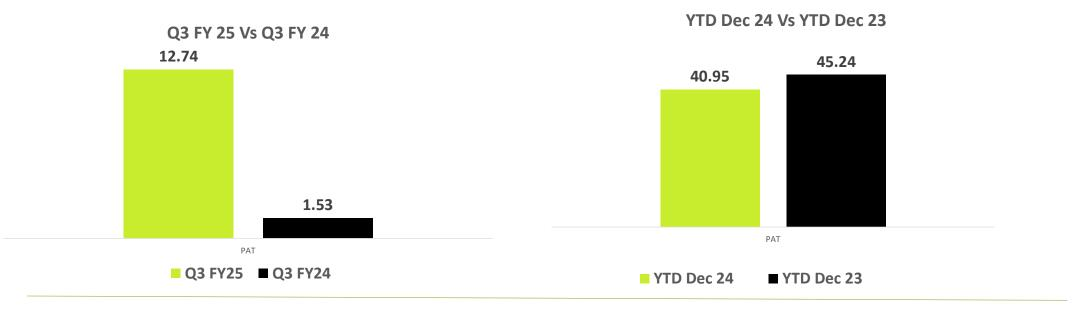
Operational EBIDTA

Operating profit is down due to the Strategic investments in manpower resources for the future growth PAT

PAT impacted due to lower markto-market gain of Rs 28.54 Cr against Rs 41.15 Cr, on YoY basis.



PAT (without Mark-to-Market impact)



Notes

□ The above PAT for the quarter is excluding the impact of the mark-to-market Loss of Rs 11.04 Cr in Q3 FY25, compared to profit of Rs 15.42 Cr in Q3 FY24

Similarly, PAT for YTD Dec 24 is excluding the impact of mark-to-market profit is Rs 28.5 Cr Vs Rs 41 Cr for YTD Dec 23



Rs Cr



Feel free to reach out to us if you have any question



Nitin Agrawal

Chief Financial Officer nitin.agrawal@vsttractors.com

Chinmaya Khatua

Company Secretary chinmaya@vsttractors.com



www.vsttractors.com



Thank You For Your Attention