

SEC/276/2024 July 29, 2024

BSE Limited, Phiroze Jeejeebhoy Towers, Dalal Street, Mumbai 400001.

Scrip code: 542867

Dear Sir/Madam,

National Stock Exchange of India Ltd., Exchange Plaza, 5th Floor, Bandra-Kurla Complex, Bandra (E), Mumbai 400051.

Symbol: CSBBANK

Presentation to Institutional Investors/Analyst - Unaudited Financial Results for the quarter ended June 30, 2024

Pursuant to Regulation 30 of the Securities and Exchange Board of India (Listing Obligations and Disclosure Requirements) Regulations, 2015 and in continuation of our letter no. SEC/275/2024 dated July 29, 2024, please find enclosed a copy of Investor Presentation on financial and business

performance of the Bank for the quarter ended June 30, 2024.

This intimation shall also be made available on the Bank's website at www.csb.co.in

Kindly take the same on records.

Thanking You,


Yours faithfully,

Sijo Varghese Company Secretary

Encl: As above.

INVESTOR PRESENTATION

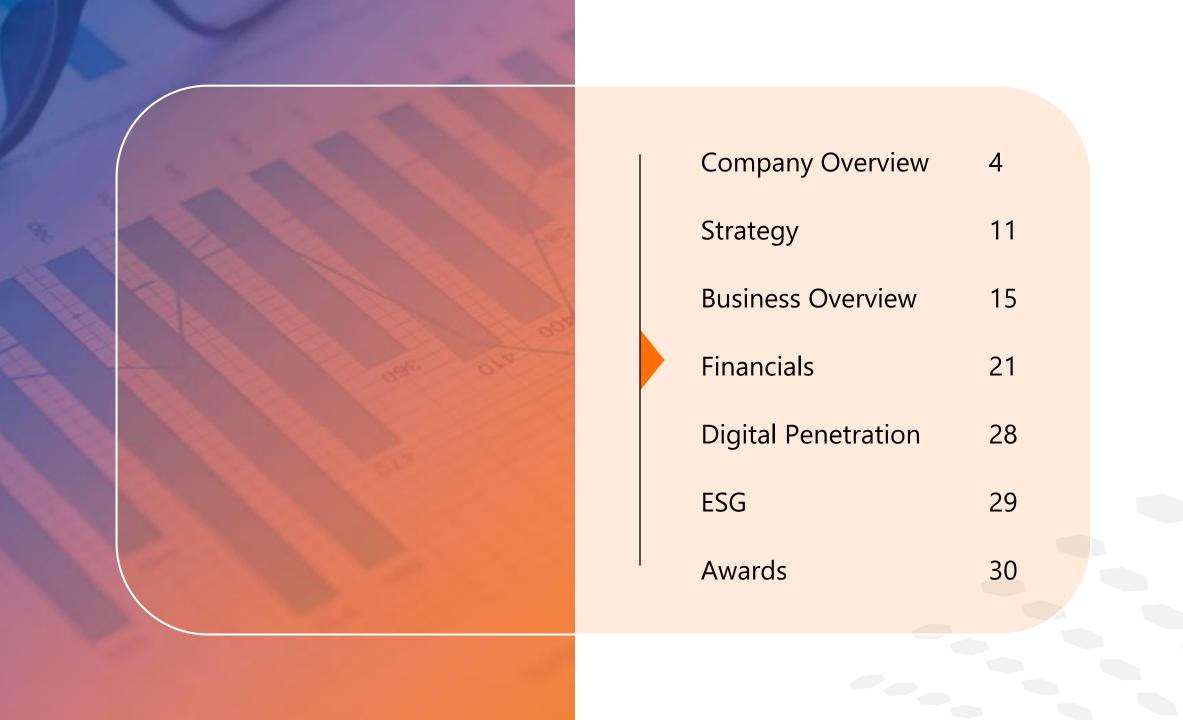




Banking Driven by Purpose...

With over a century of banking excellence, CSB Bank stands as a testament to resilience and innovation in the financial sector. Founded 103 years ago, the bank has continuously evolved to meet the dynamic needs of its diverse clientele.





Performance Highlights – Q1 FY25



₹ 36,583 Cr

Balance Sheet Size



25% Y-o-Y

₹ 25,099 Cr

Gross Advances



18% Y-o-Y

₹ 29,920 Cr

Deposits



22% Y-o-Y

₹ 55,019 Cr

Total Business



20% Y-o-Y

₹ 1,004 Cr

Total Income



▲ 25% Y-o-Y

₹ 362 Cr

Net Interest Income



1% Y-o-Y

₹ 172 Cr

Non Interest Income



43% Y-o-Y

₹ 113 Cr

Profit After Tax



14% Y-o-Y

23.61%

Capital Adequacy Ratio



Q1-FY24 25.99%

0.68%

Net NPA



Q1-FY24 0.32%

1.27%

ROA



Q1-FY24 1.79%

4.36%

NIM



Q1-FY24 5.40%

Y-o-Y: Q1 FY25 v/s Q1 FY24

Company Overview

Driven by Purpose, since 1920





Journey began in November 1920



Oldest private sector bank in Kerala



Offer products and services across Personal Banking, Loans and Advances, Corporate Banking, Digital Banking



Promoted by FIH Mauritius Investments Ltd, an entity backed by Fairfax Group



Focus on comprehensive financial needs of

- Retail customers
- SME customers
- Corporate Clients
- Agricultural Sectors

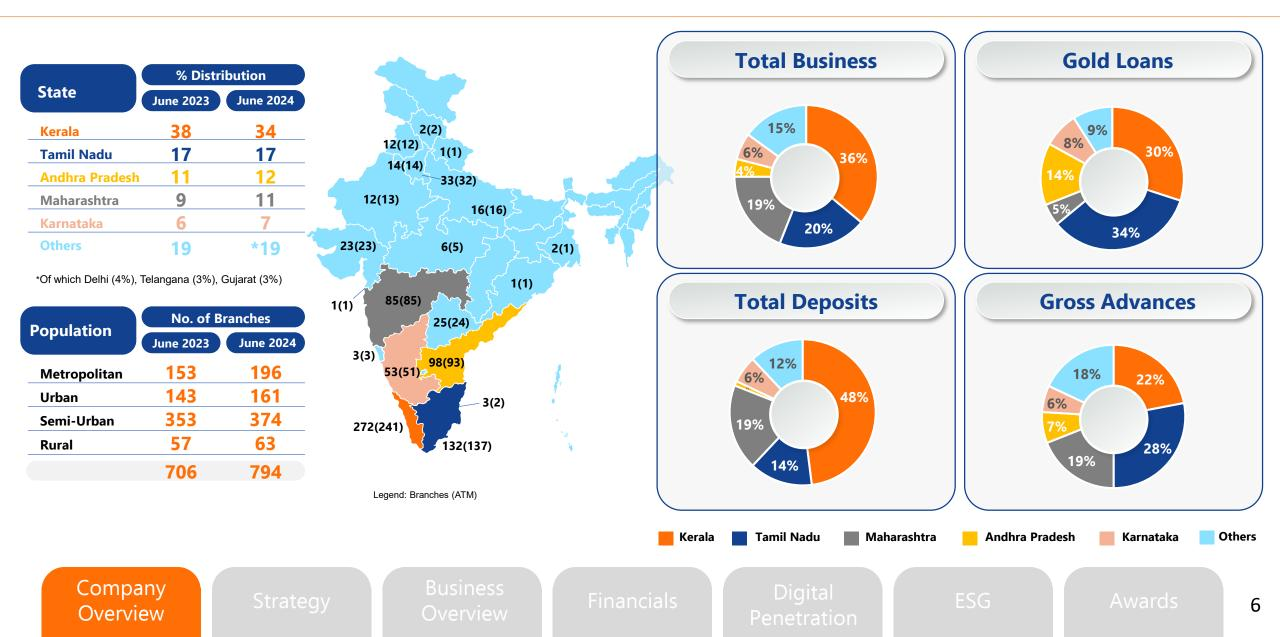
- Microfinance and Underbanked Segments
- High-Net-Worth Individuals (HNIs)
- Digital Banking Customers



CSB Bank endeavours to be a leading bank striving to excel in bringing products that satisfy the needs of targeted client segments, backed by excellent service – through our branches and technology driven initiatives in a compliant and regulated manner. For our employees, we want to create a culture of pride – driven by performance and productivity that should eventually result in sustainable growth in business and deliver superior returns to our shareholders.

Robust Network, Extensive Reach

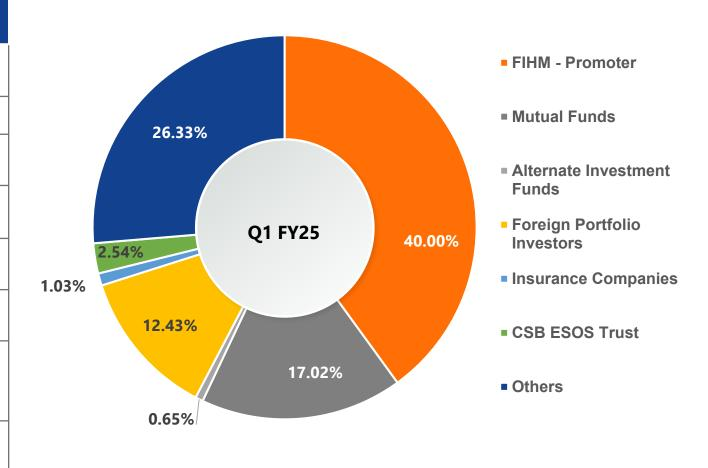




Shareholding Pattern



Category	No of Shareholders	No of Share Held (in Mio)	% Of holding	
FIHM - Promoter	1	69.40	40.00%	
Mutual Funds	16	29.54	17.02%	
Alternate Investment Funds	9	1.13	0.65%	
Foreign Portfolio Investors	66	21.56	12.43%	
Insurance Companies	3	1.78	1.03%	
CSB ESOS Trust	1	4.40	2.54%	
Others (incl. non- resident Indians, body corporates, resident individuals)	66908	45.68	26.33%	
Total	67004	173.49	100%	



Our Board of Directors



Ms. Bhama Krishnamurthy

Non-Executive Independent Chairperson

A seasoned banker with over four decades of experience in the industry. Her areas of specialisation include resource raising and management, integrated treasury operations, credit dispensation and management, risk management, Human Resources and more. She held various positions in erstwhile IDBI Limited, currently IDBI Bank and SIDBI.

Mr. Pralay Mondal

Managing Director & CEO

He has over 30 years of banking experience across multiple businesses and functions, including retail assets, retail liabilities, business banking, products, and technology. He is also credited with building capital market, wealth management, private banking, NBFC, credit cards, payments, and digital businesses. Mr. Mondal has played a pivotal role/s in leading banks such as Axis Bank, Yes Bank, HDFC Bank, and Standard Chartered Bank

Mr. B K Divakara

Executive Director

He has over 37 years of banking experience spanning various spheres and had worked closely especially in finance, credit, priority sector lending, balance sheet management, planning & forecasting, capital raising programme, credit monitoring, recoveries, operations, Treasury, internal audit, risk management, transaction banking, etc. Prior to joining the CSB Bank, Mr. B. K. Divakara was Executive Director of Central Bank of India.

Mr. Madhavan Menon

Non-Executive Director

He has over three decades of experience in finance, banking and service sectors and had held various positions at ANZ Grindlays Bank Limited, Citibank N.A., Emirates Bank International, and Birla Capital International AMC Limited. He is currently the Managing Director of Thomas Cook (India) Limited. He earlier held the position of Non-Executive Chairman of the Bank.

Mr. Sumit Maheshwari

Non-Executive Director

He is the Managing Director of Fairbridge Capital, part of Fairfax Group and is responsible for monitoring the portfolio companies of the group. He serves on the boards of directors for many of Fairfax's portfolio companies. Prior to joining Fairbridge Capital, Mr. Maheshwari worked with KPMG in India and UK, in their audit and accounting advisory functions.

Our Board of Directors



Ms. Sharmila Abhay Karve

Independent Director

She has over three decades of association with the Network of Price Waterhouse firms in India in various capacities, including the roles of Head of Audit and Head for Risk & Quality, till she retired in 2019. She was appointed as the Diversity & Inclusion Leader for the PwC Global network and was on the Global Leadership Team and the Global Human Capital Team.

Mr. Sudhin Choksey

Independent Director

He has over fourty years of professional experience, both in India and overseas. He was the former Managing Director of GRUH Finance Ltd., which was merged with Bandhan Bank. He has expertise in the mortgage finance business and skilled in lending business.

Mr. Sharad Kumar Saxena

Independent Director

He has over 30 years of experience in banking and had held almost all the leadership positions in ICICI Bank technology group. He was the Chief Technology Officer of Bank of Baroda, and as the Head of IT of Bank of Baroda, he successfully led the bank merger of erstwhile Vijaya Bank and erstwhile Dena Bank with Bank of Baroda.

Ms. Renu Kohli

Independent Director

She is an economist with research and practitioner experience on macroeconomic policies and issues. She is currently the Senior Fellow, at the Centre for Social and Economic Progress (CSEP) an independent, public policy think tank based in New-Delhi. She has previously worked with the RBI, the IMF and thinktanks including ICRIER and the Institute of Economic Growth.

Mr. Deepak Maheshwari

Additional Director - Independent

He is an experienced banker with an impressive career spanning over four decades in top banking institutions in the country, such as the State Bank of India, HDFC Bank and Axis Bank. His expertise extends to credit decision making, credit underwriting and monitoring of large credit exposures.

Our Strong Leadership Team



Pralay Mondal

Managing Director & CEO



B K Divakara

Executive Director



Narendra Kumar Dixit

Head - Retail Banking



Satish Gundewar

Chief Financial Officer



Manish Modi

Head - Wholesale Banking



Shyam Mani

Head – SME and Transaction Banking



Rajesh Choudhary

Chief Technology Officer



Manish Agarwal

Chief Credit Officer



Alok Singh

Head-Treasury



Ajith Jose

Chief Compliance Officer



Satyendra Sharma

Chief Risk Officer



Punit Saruparia

Head - Audit & Inspection



K Chandrashekhar

Head-Operations



Jaikumar S.

Chief Internal- Vigilance Officer



Sijo Varghese

Company Secretary



Raju Kumar Ojha

Senior Manager – Planning & Execution (MD's Office)





Experience of Executives

Company Overview

Strategy

Business Overview

Financials

Digital Penetration

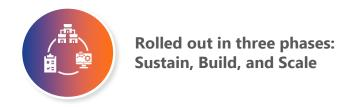
ESG

Driven by SBS 2030











SustainCore Strengths



BuildPlatforms for Future



Execute with Guardrails

Sustain and Build Phase (Till FY26)

- Expand operations pan-India
- Build new-age technology platform
- Enhanced product suite
- Strong liability franchise

- Continued focus on gold loan
- Process re-engineering
- Strengthened risk management framework

Company Overview Strategy Busi Over

Financials

Digital Penetration

ESC

Driven by SBS 2030 (contd.)





Sustain

Core Strengths



Build

Platforms for Future



Building for Scale Phase (FY27 to FY30)

- Transform into full-service new age private sector bank
- Enhanced product suite across all customer segments
- Customer centricity at heart
- Focus on innovation and collaboration
- Connecting ecosystem: partnerships and alliances
- Create value

Driven by SBS 2030 (contd.)



Key Enablers



Good Governance Structure



Clear Executable Strategy



Board Support and Guidance



Growth-Oriented Policy



Building Infrastructure in Physical, Hybrid, and Digital



Robust and Efficient **Customer-Centric Process**



Strong Leadership



Innovation, Agility, and Digitalisation

Key Objectives



Growth in granular liability franchise with ever-improving CASA Ratio



Focus on strong operating performance with consistency



Major investments in the initial 3-4 years with a defined payback period



Prudent treasury investment strategy viz. wholesale funded book growth with the right balance of risk vs. return



Well-diversified retail book to manage cycles



Relentless focus on fee business and non-interest income earnings



Well-capitalised bank with an adequate liquidity buffer to manage economic and credit cycles



Enhance coverage, create segmentation, and whitelist opportunities in wholesale business



Focus on asset quality, risk management, and strong collection framework

Strategy

Driven by SBS 2030 (contd.)



Pillars











Company Overview Strategy Busin
Overv

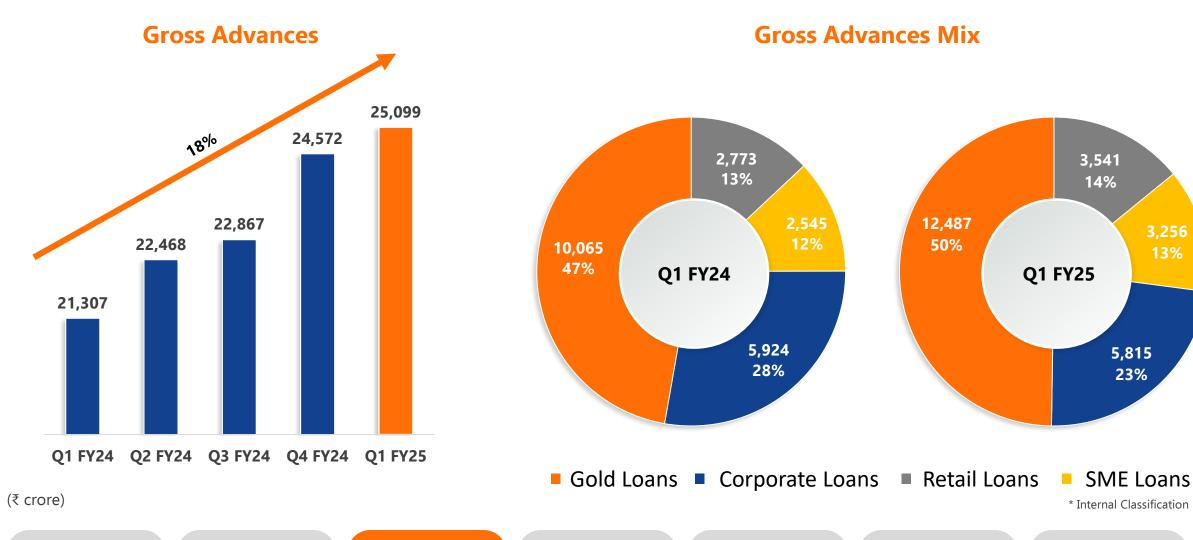
Financials

Digital Penetration

ESG

Advances





Company Overview

Strategy

Business Overview

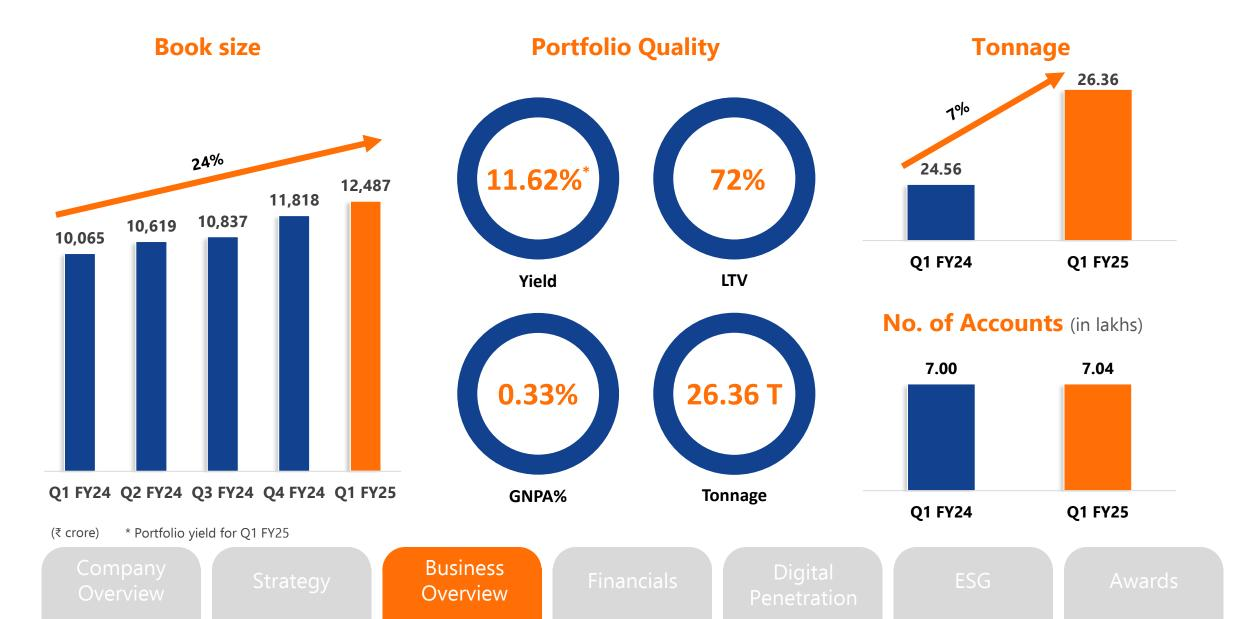
Financials

Digital enetration

ESG

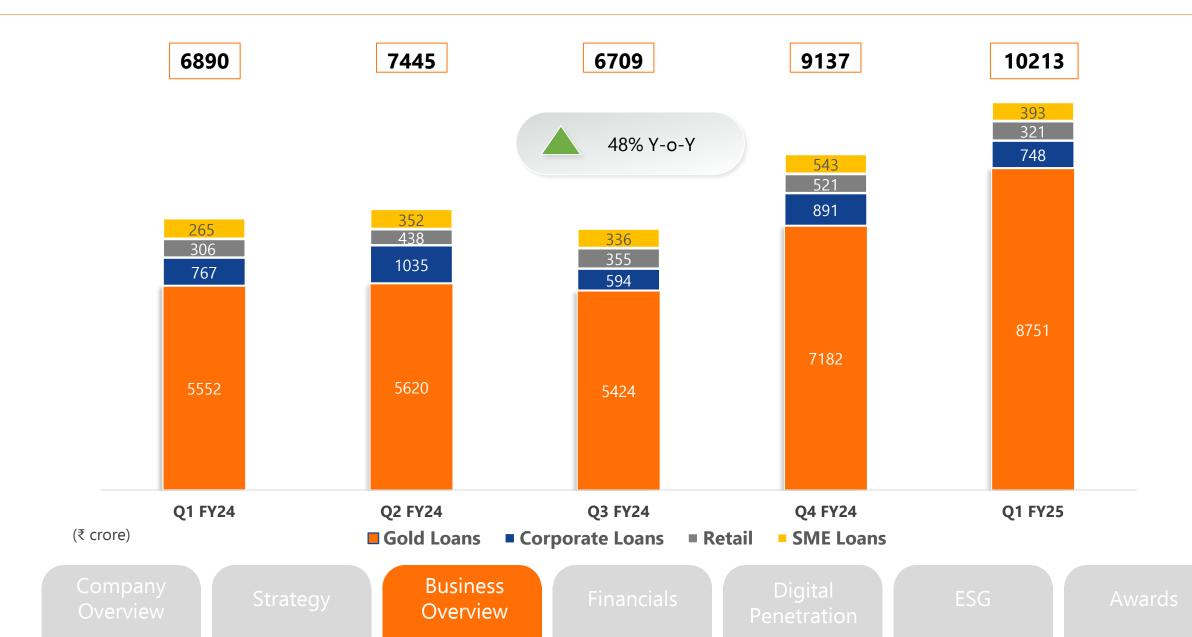
Gold Loan Portfolio





Disbursements

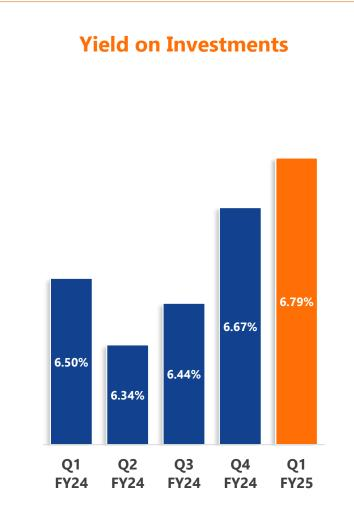


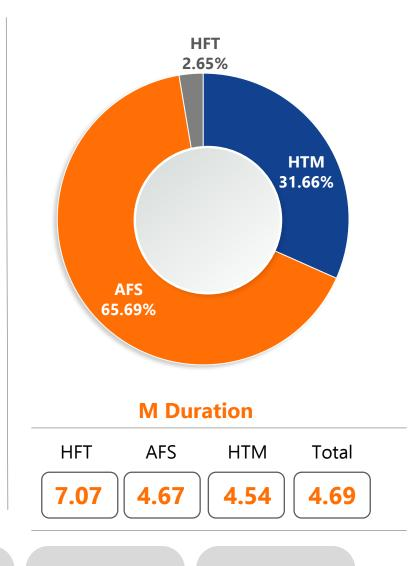


Investments









Company Overview

Strategy

Business Overview

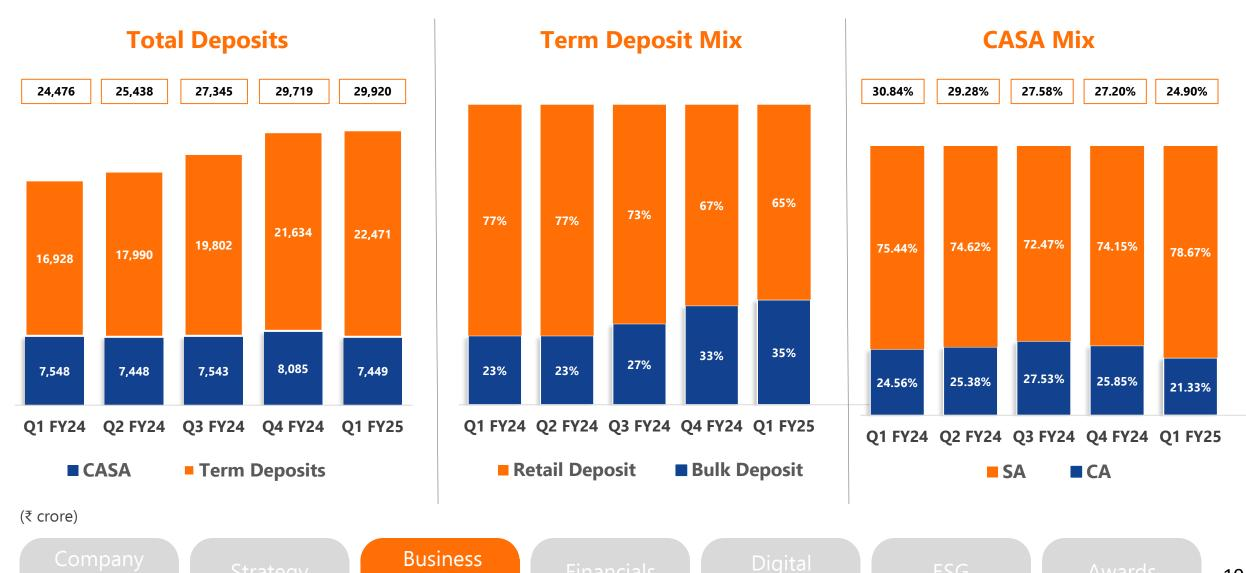
Financials

Digital enetration

G

Deposits

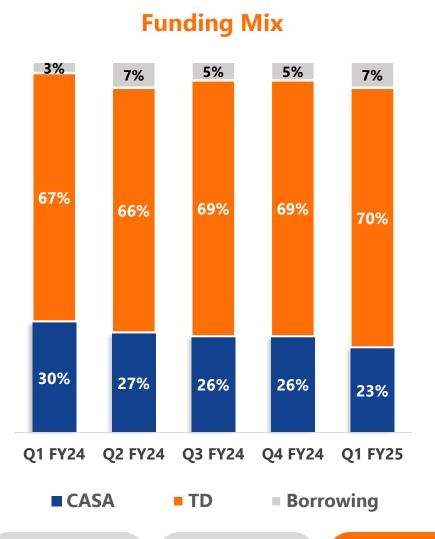




Overview

Funding





Credit Rating

Instrument	Rating		
Tier II Bonds (Under Basel III)	CRISIL A/ Stable IND A/Stable		
Short Term Fixed Deposit	CRISIL A1+		
Certificate of Deposit	CRISIL A1+		

Company Overview

Strategy

Business Overview

Financials

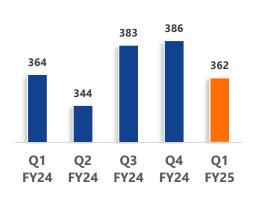
Digital Penetration

ESG

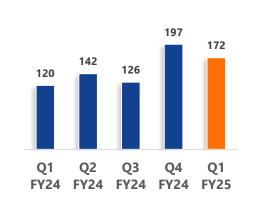
Key Performance Matrix



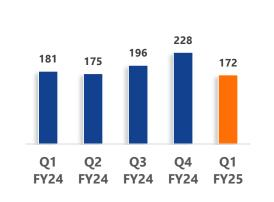
Net Interest Income



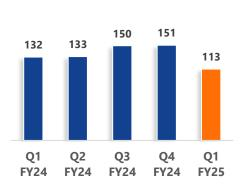
Non Interest Income



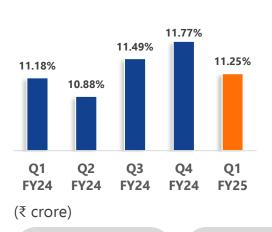
Operating Profit



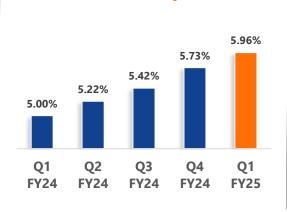
Net Profit



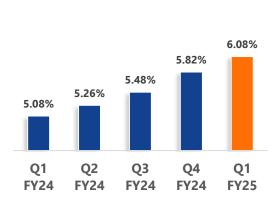
Yield On Advances



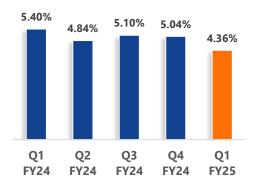
Cost Of Deposits



Cost Of Funds



Net Interest Margin



Company Overview

Strategy

Business Overview

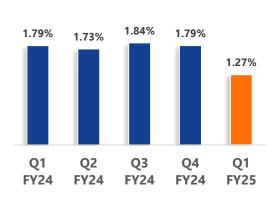
Financials

Digital enetration

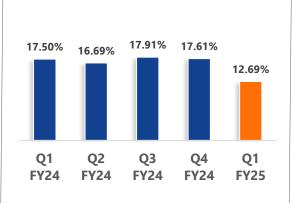
ESG



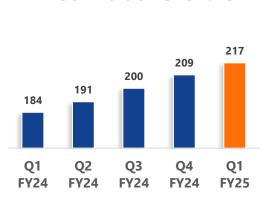
Return on Assets



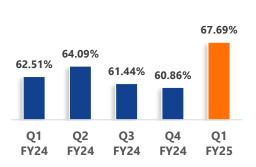
Return on Equity



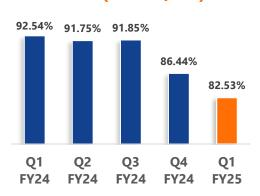
Book Value Per Share



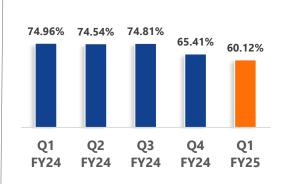
Cost to Income



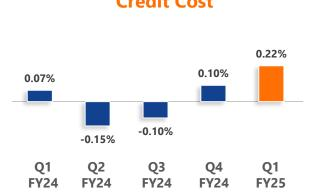
PCR (Incl. w/off)



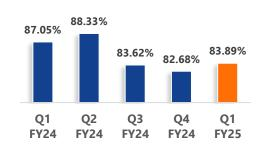
PCR (excl. w/off)



Credit Cost



CD Ratio (Gross)



Company Overview

Strategy

Business Overview

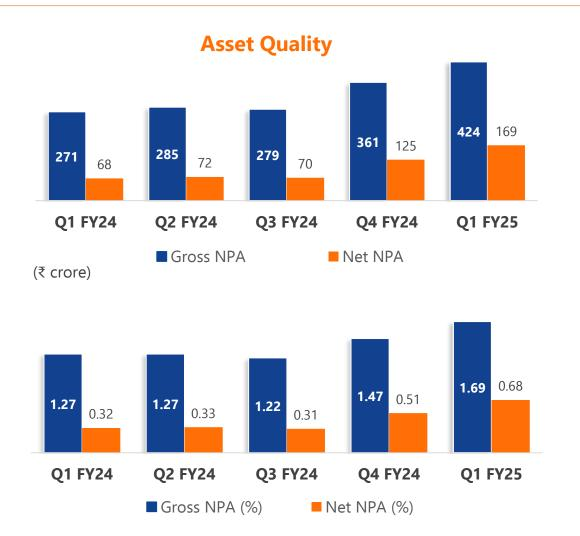
Financials

Digital Penetration

ESG

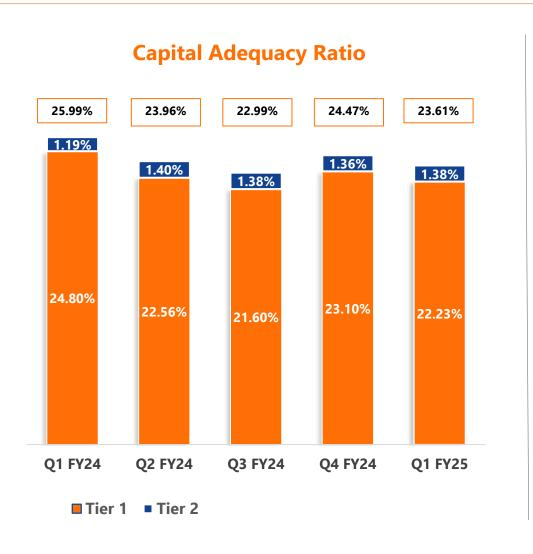


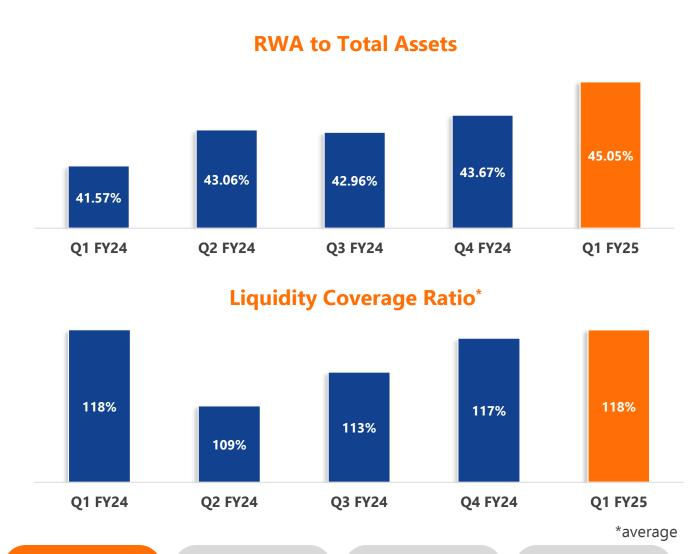
(₹ crore)



Gross NPA Movement	Q1 FY24	Q2 FY24	Q3 FY24	Q4 FY24	Q1 FY25		
Opening Balance of Gross NPA	263	271	285	279	361		
Additions	33	54	36	122	103		
Sub Total (A)	296	325	321	401	464		
Less							
(i) Upgradations	7	14	12	7	7		
(ii) Recoveries	16	26	22	32	23		
(iii) Write-Offs (incl. PWO)	2	1	8	1	10		
Sub Total (B)	25	40	42	40	40		
Closing Balance of Gross NPA (A-B)	271	285	279	361	424		







Company Overview

Strategy

Business Overview

Financials

Digital enetration

ESG

Awards

24

Profit and Loss Account



	Q1 FY24	Q4 FY24	Q1 FY25	YoY	QoQ
Interest Income	683	795	832	22%	5%
Interest Expense	319	409	470	47%	15%
Net Interest Income	364	386	362	-1%	-6%
Treasury Profit	15	23	19	29%	-17%
Fee income	105	174	153	45%	-12%
Net Operating Income	484	583	534	10%	-8%
Staff Cost	176	190	177	1%	-7%
Other Opex	126	165	184	46%	12%
Total Opex	302	355	361	19%	2%
Operating Profit	182	228	172	-5%	-24%

	Q1 FY24	Q4 FY24	Q1 FY25	YoY	QoQ
Operating Profit	182	228	172	-5%	-24%
Provision for NPA	4	6	20	451%	273%
Other Provisions	1	16	-	-	-
Total Provisions	5	22	20	324%	-7%
Profit Before Tax	177	206	152	-14%	-26%
Тах	45	55	39	-12%	-29%
Profit/Loss After Tax	132	151	113	-14%	-25%

(₹ crore)

Company Overview

Bus Ove

Business Overview

Financials

Digital Penetration

ESG

Balance Sheet



Liabilities	June 30, 2023	March 31, 2024	June 30, 2024	YoY(%)	QoQ (%)
Capital	174	174	174	-	-
Reserves & Surplus	3,164	3,630	3,767	19%	4%
Deposits	24,476	29,719	29,920	22%	1%
Of which CASA	7,548	8,084	7,449	-1%	-8%
Borrowings	914	1,757	1,963	115%	12%
Other Liabilities & Provisions	637	776	759	19%	-2%
Total	29,365	36,056	36,583	25%	1%
Assets	'	'	'		
Cash & Balance with RBI	1,415	3,090	1,539	9%	-50%
Balance with Banks Money at call & Short Notice	72	65	52	-28%	-20%
Investments	5,751	7,551	8,803	53%	17%
Advances	21,104	24,336	24,844	18%	2%
Fixed Assets	320	406	470	47%	16%
Other Assets	703	608	875	25%	44%
Total	29,365	36,056	36,583	25%	1%

(₹ crore)

Company Overview Bu: Ove

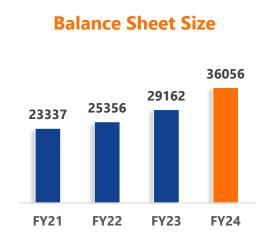
Susiness Overview

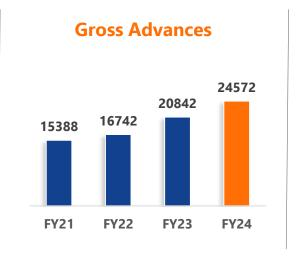
Financials

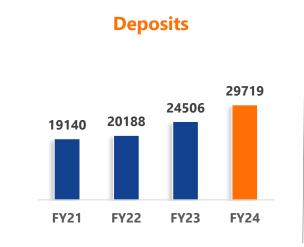
Digital Penetration

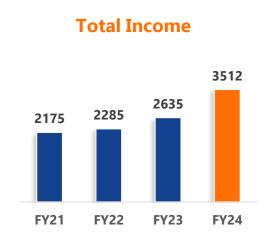
ESG



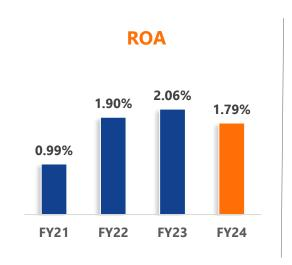


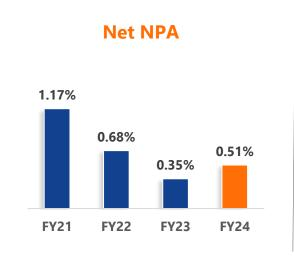


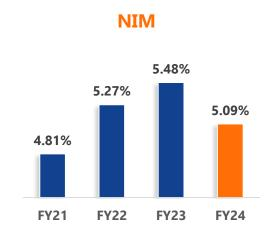












Company Overview

Strategy

Business Overview

Financials

Digital enetration

ESG

Enhancing Digital Footprint



Mobile Banking 5.76 lakh+ Users Net Banking 5.87 lakh+ Users Digital 354 lakh+ Transaction * % of Digital 92.11% Transaction^{*}



*for Q1 FY25

Company Overview

Strategy

Business Overview

Financials

Digital Penetration

ESG

ESG Framework



Environmental

- Compliance on Environmental Regulations
- Initiatives towards Reduction in Energy/Fuel Consumption
- Effluent and Waste Management
- Promotion of Digital Initiatives
- Defined Exclusion List promoting Green Financing
- Climate Risk Assessment/Stress Tests
- Trainings & Workshops promoting Environmental Awareness

Social

- Employees- We Care through Equality, Diversity, Growth and Inclusion
- Customers Customer Centricity /Experience, Grievance Redressal Forum, Feedback Mechanism
- Community- CSR Initiatives, Responsible Banking, Distribution, FI initiatives
- Cyber Security- ISO 27001 certification, Policies, Audits, 24/7 FRM cell

Corporate Governance

- ESG /Sustainable Development
 Policy
- Board Oversight/ Diversity/
 Stakeholder Engagement
- Board/Board Committees comprise of Independent Directors
- Minority Shareholder Participation
 & Protection Mechanisms
- Compliance/Vigilance Policies and Framework

Awards & Recognition



Mint BFSI Best Small Bank Award for FY24



Disclaimer



This presentation has been prepared by CSB Bank Limited (the "Bank") solely for information purposes, without regard to any specific objectives, financial situations or informational needs of any particular person. All information contained has been prepared solely by the Bank. No information contained herein has been independently verified by anyone else. This presentation may not be copied, distributed, redistributed or disseminated, directly or indirectly, in any manner. This presentation does not constitute an offer or invitation, directly or indirectly, to purchase or subscribe for any securities of the Bank by any person in any jurisdiction, including India and the United States. No part of it should form the basis of or be relied upon in connection with any investment decision or any contract or commitment to purchase or subscribe for any securities. Any person placing reliance on the information contained in this presentation or any other communication by the Bank does so at his or her own risk and the Bank shall not be liable for any loss or damage caused pursuant to any act or omission based on or in reliance upon the information contained herein. No representation or warranty, express or implied, is made as to, and no reliance should be placed on, the fairness, accuracy, completeness or correctness of the information or opinions contained in this presentation. Such information and opinions are in all events not current after the date of this presentation. Further, past performance is not necessarily indicative of future results. This presentation is not a complete description of the Bank. This presentation may contain statements that constitute forward-looking statements. All forward looking statements are subject to risks, uncertainties and assumptions that could cause actual results to differ materially from those contemplated by the relevant forward-looking statement. Important factors that could cause actual results to differ materially include, among others, future changes or developments in the Bank's business, its competitive environment and political, economic, legal and social conditions. Given these risks, uncertainties and other factors, viewers of this presentation are cautioned not to place undue reliance on these forward-looking statements. The Bank disclaims any obligation to update these forward-looking statements to reflect future events or developments. Except as otherwise noted, all of the information contained herein is indicative and is based on management information, current plans and estimates in the form as it has been disclosed in this presentation. Any opinion, estimate or projection herein constitutes a judgment as of the date of this presentation and there can be no assurance that future results or events will be consistent with any such opinion, estimate or projection. The Bank may alter, modify or otherwise change in any manner the content of this presentation, without obligation to notify any person of such change or changes. The accuracy of this presentation is not guaranteed, it may be incomplete or condensed and it may not contain all material information concerning the Bank. This presentation is not intended to be an offer document or a prospectus under the Companies Act, 2013 and Rules made thereafter, as amended, the Securities and Exchange Board of India (Issue of Capital and Disclosure Requirements) Regulations, 2009, as amended or any other applicable law. Figures for the previous period / year have been regrouped wherever necessary to conform to the current period's / year's presentation. Total in some columns / rows may not agree due to rounding off. Note: All financial numbers in the presentation are from Audited Financials or Limited Reviewed financials or based on Management estimates.



CSB BANK LIMITED

Regd. Office: CSB Bhavan, St. Mary's College

Road, Thrissur, Kerala 680 020

Tel: +91 487 2333020

Fax: +91 487 2338764

Email: board@csb.co.in

CIN: L65191KL1920PLC000175

THANKYOU