

November 11, 2024

То,	То,
National Stock Exchange of India Ltd.,	BSE Limited,
Exchange Plaza, C-1 Block G, Bandra Kurla	Phiroze Jeejeebhoy Towers, Dalal Street,
Complex Bandra [E], Mumbai – 400051	Fort, Mumbai -400 001
NSE Scrip Symbol: BLSE	BSE Scrip Code: 544107
ISIN: INEONLT01010	ISIN: INEONLTO1010

Subject: Investor Presentation

Pursuant to Regulation 30 read with Schedule III of Securities and Exchange Board of India (Listing Obligations and Disclosure Requirements) Regulations 2015, please find enclosed an Investor Presentation with respect to unaudited financial results of the Company for the Second quarter and Half year ended September 30, 2024.

You are requested to take the same on your records.

For BLS E- Services Limited

.....

Sameer Kumar Company Secretary & Compliance Officer Membership No. A32216

Encl: as above



Investor Presentation Q2 & H1 FY25









This Presentation and the accompanying slides (the "presentation"), have been prepared by BLS E-Services Limited (the "Company"), solely for information purposes and do not constitute any offer, recommendation or invitation to purchase or subscribe for any securities, and shall not form the basis or be relied on in connection with any contract or binding commitment whatsoever. No offering of securities of the Company will be made except by means of a statutory offering document containing detailed information about the Company.

This presentation has been prepared by the Company based on information and data which the Company considers reliable, but the Company makes no representation or warranty, express or implied, whatsoever, and no reliance shall be placed on the truth, accuracy, completeness, fairness and reasonableness of the contents of this presentation. This presentation may not be all inclusive and may not contain all of the information that you may consider material. Any liability in respect of the contents of, or any omission from this Presentation is expressly excluded.

This presentation contains certain forward-looking statements concerning the Company's future business prospects and business profitability, which are subject to a number of risks and uncertainties and the actual results could materially differ from those in such forward-looking statements. The risks and uncertainties relating to these statements include, but are not limited to, risks and uncertainties regarding fluctuations in earnings, our ability to manage growth, competition (both domestic and international), economic growth in India and abroad, ability to attract and retain highly skilled professionals, time and cost over runs on contracts, our ability to manage our international operations, government policies and actions regulations, interest and other fiscal costs generally prevailing in the economy. The Company does not undertake to make any announcement in case any of these forward-looking statements become materially incorrect in future or update any forward-looking statements made from time to time by or on behalf of the Company.





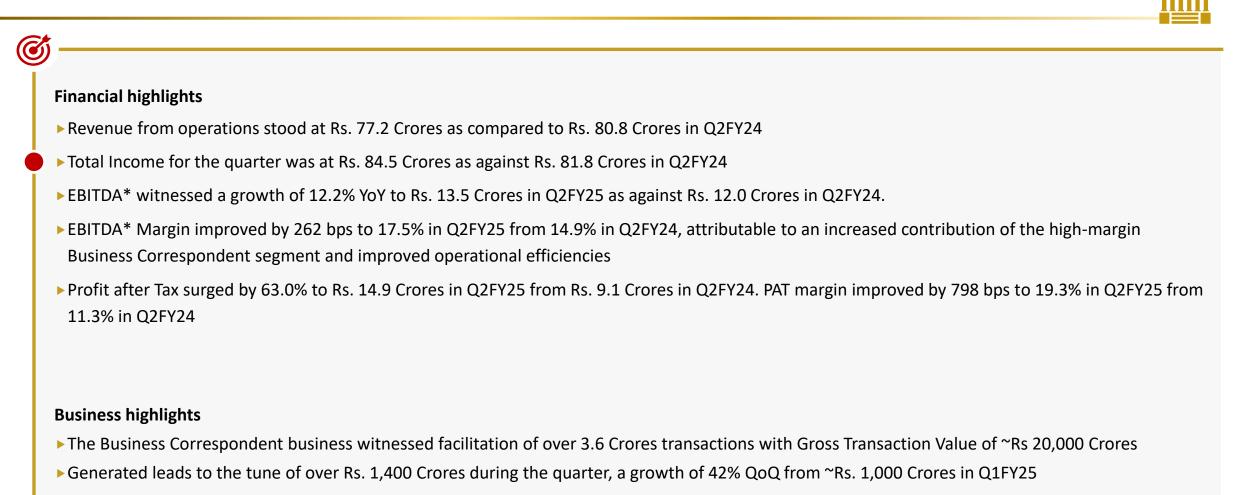
Contents

► Q2 & H1 FY25 Performance Highlights

- ► Company Overview
- ► Industry Overview
- Historical Performance Highlights
- ► Key Investment Highlights

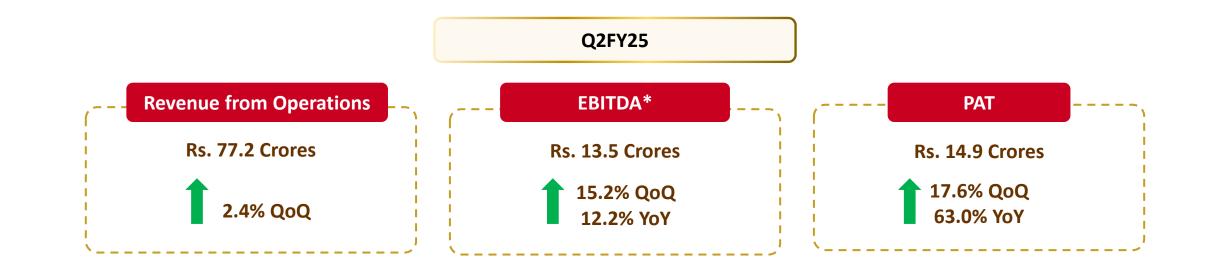
Q2 & H1 FY25 Performance

Highlights



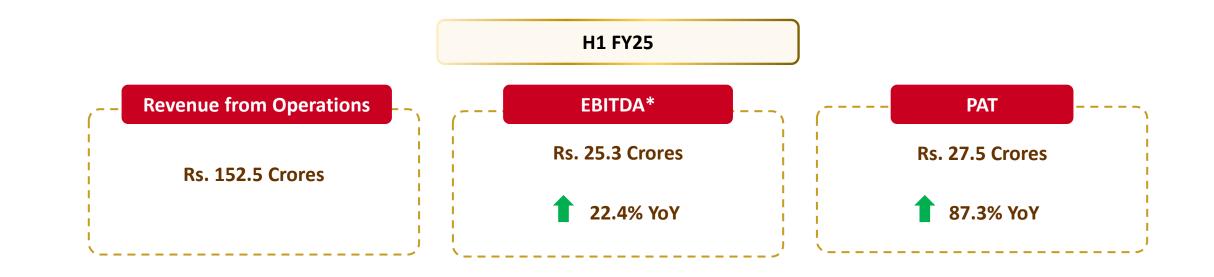
► As of September 30, 2024, the business had 29,700+ CSPs and 121,000+ touchpoints



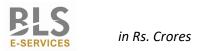






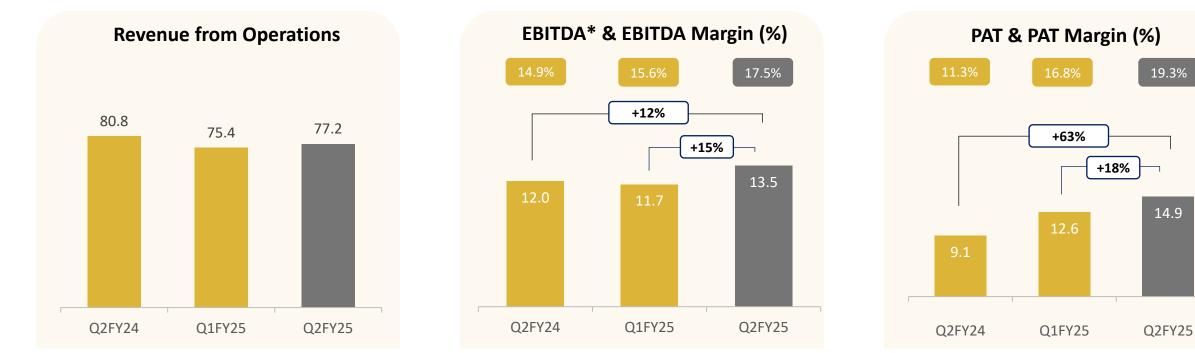






Consolidated Key Financial Highlights – Q2FY25





▶ Revenue from Operations stood at Rs. 77.2 Crores in Q2FY25, as compared to Rs. 80.8 Crores in Q2FY24

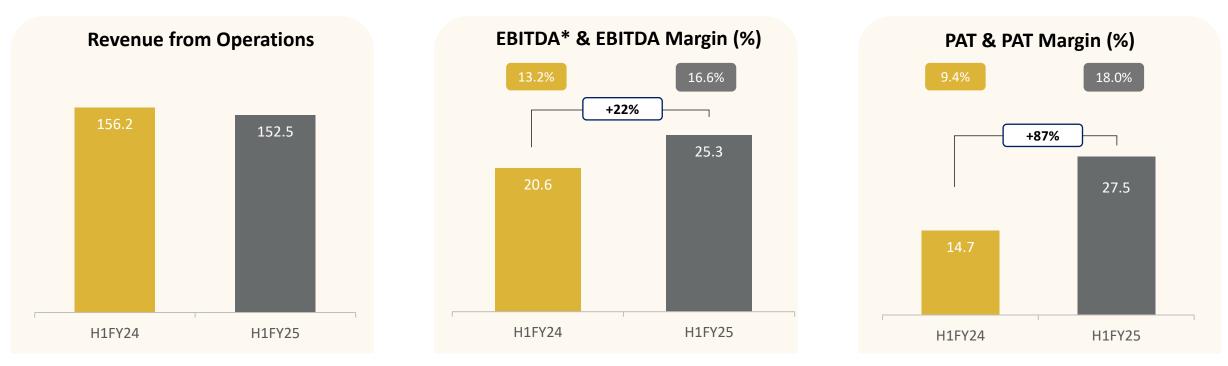
- EBITDA* increased by 12.2% YoY to Rs. 13.5 Crores in Q2FY25 from Rs. 12.0 Crores in Q2FY24
- EBITDA* Margin expanded by 262 bps YoY from 14.9% in Q2FY24 to 17.5% in Q2FY25
- ▶ Profit after tax grew by 63.0% YoY from Rs. 9.1 Crores in Q2FY24 to Rs. 14.9 Crores in Q2FY25
- ▶ PAT margin expanded by 798 bps to 19.3% in Q2FY25

Ø

E-SERVICES

Consolidated Key Financial Highlights – H1 FY25





S

E-SERVICES

- Revenue from Operations stood at Rs. 152.5 Crores in H1FY25
- EBITDA* increased by 22.4% YoY to Rs. 25.3 Crores in H1FY25 from Rs. 20.6 Crores in H1FY24
- EBITDA* Margin expanded by 335 bps YoY from 13.2% in H1FY24 to 16.6%
- ▶ Profit After Tax (PAT) grew by 87.3% YoY from Rs. 14.7 Crores in H1FY24 to Rs. 27.5 Crores in H1FY25
- ▶ PAT Margin surged by 862 bps to 18.0% in H1FY25



Particulars (₹ in Crore)	Q2FY25	Q2FY24	ΥοΥ	Q1FY25	QoQ	H1 FY25	H1 FY24	ΥοΥ
Revenue from Operations	77.2	80.8	(4.6%)	75.4	2.4%	152.5	156.2	(2.3%)
Cost of Services	50.8	54.6		50.8		101.6	107.2	
Employee Benefit Expenses	9.2	7.4		8.4		17.6	14.2	
Other Expenses	3.7	6.8		4.4		8.1	14.2	
EBITDA*	13.5	12.0	12.2%	11.7	15.2%	25.3	20.6	22.4%
EBITDA* Margin (%)	17.5%	14.9%	262 bps	15.6%	195 bps	16.6%	13.2%	335 bps
Finance Costs	0.1	0.2		0.2		0.3	0.3	
Depreciation	1.3	0.7		1.1		2.4	1.4	
Other Income	7.3	1.0		6.9		14.2	1.9	
PBT before Exceptional Items	19.4	12.2	59.0%	17.3	11.7%	36.7	20.8	76.7%
PBT Margin (%)	25.1%	15.1%	1,004 bps	23.0%	209 bps	24.1%	13.3%	1,077 bps
Tax Expenses	4.5	3.1		4.7		9.2	6.1	
PAT	14.9	9.1	63.0%	12.6	17.6%	27.5	14.7	87.3%
PAT Margin (%)	19.3%	11.3%	798 bps	16.8%	248 bps	18.0%	9.4%	862 bps



in Rs. Crores

Company Overview



- BLS E-Services Limited (BLSe), through its tech-enabled integrated business model, provides digital and physical products and services in the G2C, B2C, B2B categories in semi-urban, rural and remote areas.
- BLSe has three business segments Business Correspondent (BC) Services, E-Governance Services and Assisted E-services
- Incorporated in 2016 and listed on BSE & NSE in February 2024, it is a subsidiary of BLS International Services Ltd., which is one of the largest global players in visa & consular services outsourcing segment.









Tech-enabled Digital Service Offerings



- BLS works as Business Correspondents for Banks i.e., being an extended arm of the Banks to increase accessibility of their services to the citizens.
- We have a PAN-India presence for banks like SBI, HDFC, BoB, Axis Bank, UGB (Uttarakhand Gramin Bank), UBI, CBI, PNB, Kotak, Indian Bank, IOB, Karur Vysya Bank, Utkal Grameen Bank, etc.

- Referring to our Business-to-Business-to-Citizens model where we use 3rd party businesses as partners & touch-points to provide our services to the citizens.
- Provide services related to PAN Card, IRCTC Tickets, Bill Payments, Tele-Medical Consultancy, Insurance & Corporate Banking Services, AEPS, e-Learning/BLS Edutech, etc.



- Government services facilitated to citizens directly via BLS owned kiosks such as BLS Sewa.
- This involves all the services floated either via State Government, Central Government, or District Jurisdictions.
- Current presence includes, UP CSC (Uttar Pradesh), West Bengal, Aadhar FCS (Punjab) and Aadhar QC
- Touch-points working as a fully-branded BLS Centres to offer all B2B2C services along with additional services & product offerings.
- Having a PAN-India presence, it will offer all BLS services such as PAN Card, IRCTC Tickets, MATM, Money Transfer, e-Commerce, etc.

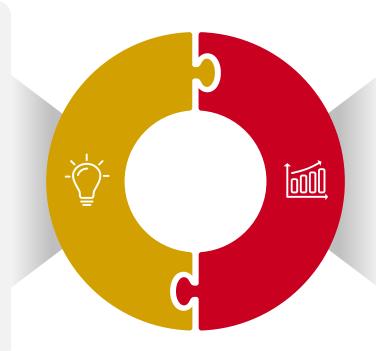




Banking CSP

Micro ATM

- ► AEPS
- Travel
- Money Transfer
- Ayushmaan Bharat PM-JAY
- ► Recharge
- IRCTC Train Ticket



- Insurance
- E-learning / BLS Edutech
- ► Telemedicine
- Refurbished Smart Phones
- Assisted E-Commerce
- VISA & Passport Application
- PAN Card Services



Business Correspondent Services



Delivering last mile banking services to unserved and underserved rural and remote population as a part of the Financial Inclusion Program of Govt. of India

Comprehensive range of solutions

- Channels and distribution strategies
- Sales force recruitment and tracking
- Customer database maintenance
- Business and market intelligence
- Back-end sales support services

Grameen Bank

Advantage gained by our clients

- Highly motivated workforce
- > Cutting edge processes higher productivity and efficiency & return on investment
- Improve businesses competitiveness in their markets
- Huge network of partners and channels
- Clear understanding of how the services offered will impact their sales

Existing Customers	SBI - Reaching further Uttarakhand Gramin Bank - Expanding footprints		Business Correspondent Coverage *		
O SBI				No. of Services Offered	290+
		A network of 29,700+ BCs		Rural / Semi rural codes (#)	23,100+
ৰ্জন নাদ্য প্ৰদিন্দ্ৰ নাদ্য প্ৰদিয়ে। Central Bank of India	Solo Burn and a set	spread across		Urban Code (#)	6,600+
Indian Overseas Bank		India*		Transaction Volumes (in Mn) (for H1FY25)	70+
Utkal	En and the second				





One stop shop platform to offer citizen centric services of all the Government Departments. Majorly: Identity enrolment & updation, certificates, etc.





- Efficient and cost-effective methods of service delivery
- Enhance transparency and responsiveness of the Government to citizen needs
- Convenience to citizens by reducing the travel time to avail services from haphazardly located service delivery centres.
- Bring uniformity across states and reducing the need for intermediaries

- Jan Seva Kendra (CSC) on behalf of Uttar Pradesh Government in India
- Services of all UP-Government Departments through 21,900+ CSCs
- 330+ G2C & B2C services provided through CSCs

B2B2C Services being provided through Portal & Mobile App



- 'BLS Center' is a dedicated B2B2C services portal
- 'BLS Center' is helping the village level entrepreneurs / retailers earn money from various value-added services that they can cross-sell to the citizens visiting their centers for G2C services
- Millions of citizens are already getting benefitted by accessing such value-added services near their habitat



We intend to become the "Go to Market Platform" for various business verticals including fintech and digital platforms. The assisted digital convenience stores (BLS Touchpoints) act as the "One-stop solution" for availing various products & services on the digital platform called BLS Sewa app.

Future BLS Center – One Stop Solution



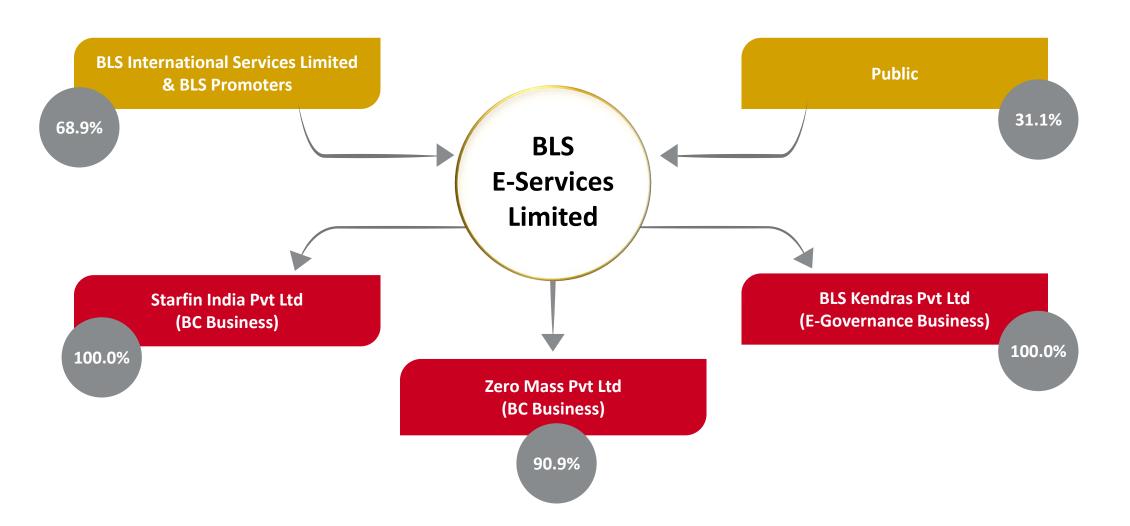
BLS E-Services (a subsidiary of BLS International Services Ltd.) has recently concluded its IPO. ~Rs. 170 Crores out of the total proceeds of ~ Rs. 277 crores will be utilized to further strengthen the technological infrastructure and upgradation of BLS



Board & Management



Shikhar Aggarwal	Chairman	He holds a bachelors from Delhi University. He has over 10 years of experience and is the Joint Managing Director of BLS International Services Ltd. His business acumen and innovative thinking have played a vital role in the BLS International's exponential growth and successful corporate partnerships. He has received several prestigious awards, including the "ET Global Indian Leaders 2022 of the Year Award" and was included in "Times 40under40" list for the year 2021.
Rahul Sharma	Executive Director & Chief Financial Officer	He is a Chartered Accountant and Fellow member of ICAI, Bachelors' of commerce (hons) degree from the University of Delhi. Associated with BLS group since 2012 and has over 16+ years of experience in the field of finance and accounts, leading technology integration, ERP development, and managing a vast network of 121,000+ touchpoints. He is committed to financial inclusion, strategic leadership, and innovation.
Ram Prakash Bajpai	Independent Director	He holds a bachelors' degree in science from Agra University. He was awarded doctorate in physics from the Indian Institute Technology, Delhi and a doctorate in science from Hokkaido University, Japan. He has been associated with the Central Scientific Instruments Organisation, under the Department of Scientific & Industrial Research, Ministry of Science & Technology, the Government of India.
Rakesh Mohan Garg	Independent Director	He holds a bachelors' degree in arts (honours) in mathematics from Guru Nanak Dev University and Masters of business administration degree from Panjab University. He is retired as the Indian Revenue Services officer of the 1983 batch. He was also the principal chief commissioner of the Income Tax Department, Delhi region. While serving in the Government of India, he has also attended several mid-career training programs at institutes such as the Indian Institute of Management, Ahmedabad, the Indian Institute of Management, Bengaluru, the Syracuse University and the Harvard Business School on various aspects of management.
Shivani Mishra	Independent Director	She holds a bachelors' degree in commerce from Chaudhary Charan Singh University, Meerut. She also holds a masters' degree in business administration from Punjab Technical University, Jalandhar. Presently, she is also associated with Bright Avenue School as a senior manager accounts and has more than nine years of experience in the field of finance and accounts.
Manoj Joshi	Independent Director	He holds a bachelors' degree in commerce and a masters' degree in commerce from the University of Rajasthan. He has over three decades of experience in the area of board management. He is presently associated with Morepen Laboratories Limited as an independent director.
Lokanath Panda	Chief Operating Officer	He holds a bachelors' degree in engineering from Sambalpur University, Odisha. He has over 20 years of experience in the field of payment systems, financial inclusion, citizen services portfolio and expansion of retail channel for other value-added services and products. Presently, he is also a Whole-time Director in ZMPL (Subsidiary of BLSe).





Industry Overview



E-Governance Services Industry

- Department of Administrative Reforms & Public Grievances (DARPG) had formulated the National e-Governance Service Delivery Assessment (NeSDA) in 2019 to boost the e-governance endeavors and drive digital government excellence.
- A total of 56 mandatory services were assessed for every State & UT and 27 services were assessed for Central Ministries.
- As per NeSDA report for States/UTs (March 2023); Departments across States/UTs provides 15,601 services. 12,561 out of this 15,601 services are provided online(i.e. 80.5% of the services are digitized across States/UTs).

 \oplus

Business Correspondent Industry

- Business Correspondent (BCs) work on a commission-based model. The commission is paid as a certain percentage of the value transacted or a fixed fee per transaction depending on the agreement.
- Factors affecting BC industry includes increasing outreach of BCs in rural areas, increasing volume and value of transactions through BCs, facilities to make various types of bill payments through BCs, etc.
- BC industry size expected to grow at CAGR of 19% from FY22 to FY25.

Assisted E-Services Industry

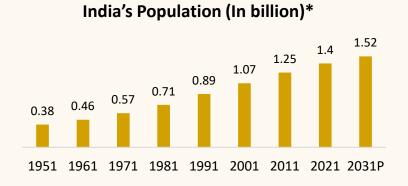
- Assisted e-commerce rests on Information Communication Technology application to build a win-win solution for village-level entrepreneurs and for people residing in rural regions who can assist them in a buying decision.
- Growth drivers for assisted e-commerce includes increasing internet penetration rate in India, increase in literacy rate in India, reduction in cost of fixed and wireless internet in India.

Ē

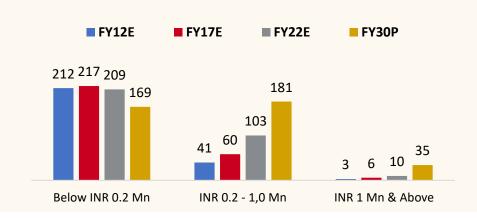
Industry Dynamics & Key Growth Drivers

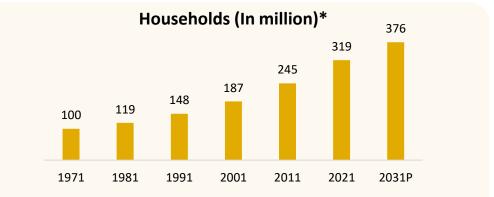


India's population surpassed China in January 2023 and has become the most populous country. Additionally, India is expected to be the fastest growing economy. This would lead to significant demand for E-services, Banking Correspondent Services as well as assisted e-commerce services.

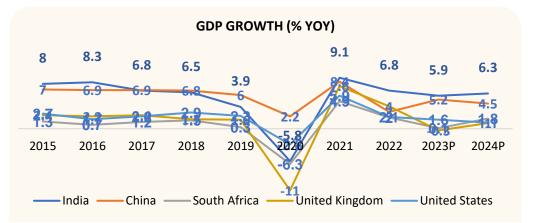


Middle India households witnessed high growth over fiscal 2012 to fiscal 2022*





India is expected to be the fastest-growing major economy

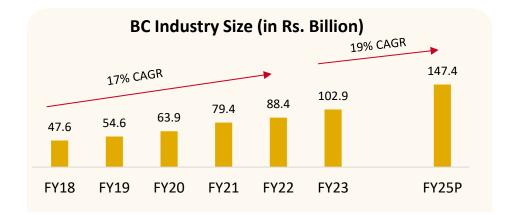




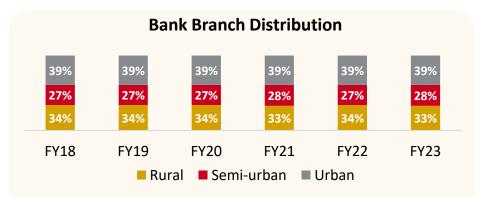


- BCs work on a commission-based model. The commission is paid as a certain percentage of the value transacted or a fixed fee per transaction depending on the agreement.
- Some of the factors which are expected to drive growth of BC industry size are
- increasing outreach of BCs in rural areas,
- increase in BSBDA accounts and deposits,
- increasing volume and value of transactions through BCs,
- increasing government's DBT schemes and funds, facilities to make various types of bill payments through BCs,
- various value-added services provided by BCs such as Aadhaar seeding, mobile seeding, etc.
- Additionally, growth in microfinance lending through BCs will increase revenue of BCs.

BC Industry is expected to grow at 19% CAGR from FY22 to FY25P



Rural and semi-urban areas present significant opportunity for BCs

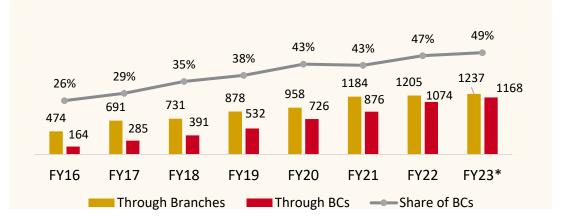


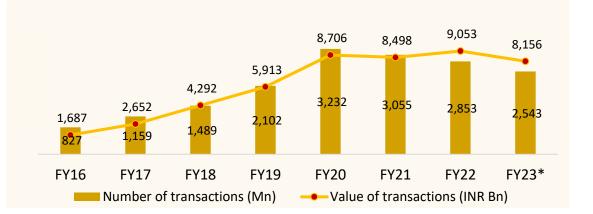
Source: CRISIL MI&A Research



Amount transacted in BSBDA accounts through BCs increased over the years (Rs. Billion)

Number of transactions in Basic Savings Account through BC





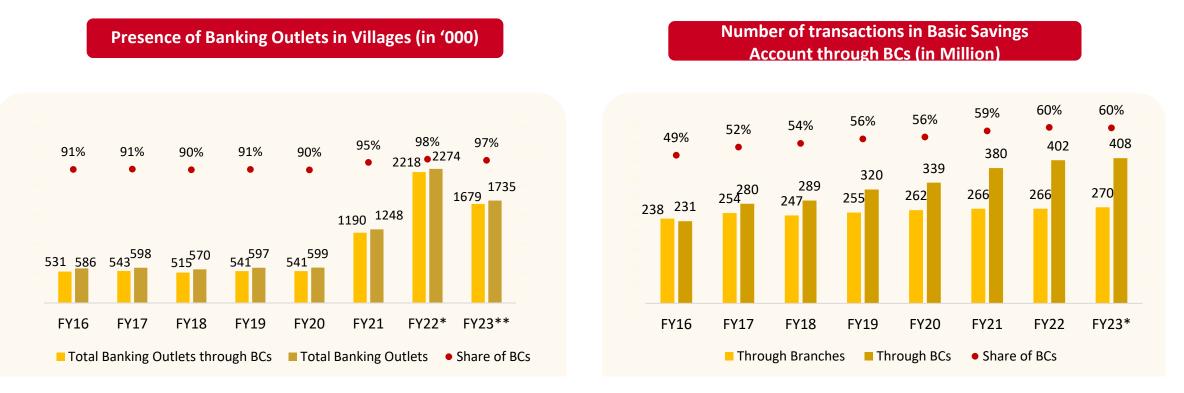
Increase in Basic Savings Bank Deposit Account (BSBDA) due to Pradhan Mantri Jan-Dhan Yojana (PMJDY) and increase in Direct Benefit Transfer

(DBT) amounts and beneficiaries have led to surge in volume of transactions in BSBDA through BCs over the years

> Number of transactions through BCs witnessed a growth of 23% CAGR while value of transaction witnessed a growth of 32% from FY16 to FY22.

E-SERVICES





- > Banking outlets in villages grew at a CAGR of 33% between FY17-FY22 with 98% of banking outlets being operated through business correspondents in FY22
- > RBI guidelines state that at least 25% of the total number of banking outlets opened during a financial year should be opened in unbanked rural centers.
- The share of BCs in the total number of transactions increased from 52% in FY17 to 60% in FY22 majorly due to opening of banking outlets through BCs in rural areas and facilitating door-step transactions in remote parts of the country



*FY22 – provisional data by the RBI, there is a significant increase in data reported by few private sector banks for FY22 **FY23 – Data till December 2022.Source: RBI, CRISIL MI&A Research



India's scores are low compared to other countries providing government services online

Particulars	EGDI	OSI
China	0.8119	0.8876
Russia	0.8162	0.7368
Brazil	0.7910	0.8964
South Africa	0.7357	0.7487
India	0.5883	0.7934

India's rank in e-Governance is improving, as per UN Survey

Particulars	2014	2022
EGDI Composite Score	0.3834	0.5883
Rank	118	105

The E-Government Development Index (EGDI) is the weighted average of normalised scores on the three most important dimensions of e-Government:

- The Scope and quality of online services as online Service Index (OSI)
- > The Status of the development of telecommunication infrastructure or the Telecommunication Infrastructure Index (TII)
- > The inherent human capital or the Human Capital Index (HCI)

Key Trends in E-Governance:

▶ In India, the national level e-governance programme called National e-Governance Plan (NeGP) was initiated in 2006 with 31 Mission Mode Projects (MMP)

Due to the shortcomings in NeGP, the Government of India conceptualized 'eKranti' or NeGP 2.0

New and revamped projects are in accordance with the key principles of e-Kranti namely 'Transformation and not Translation', 'Integrated Services and not Individual

- Services', 'Government Process Reengineering (GPR), among others
- ▶ The portfolio of Mission Mode Projects has increased from 31 to 44 MMPs

Advantages of E-Governance

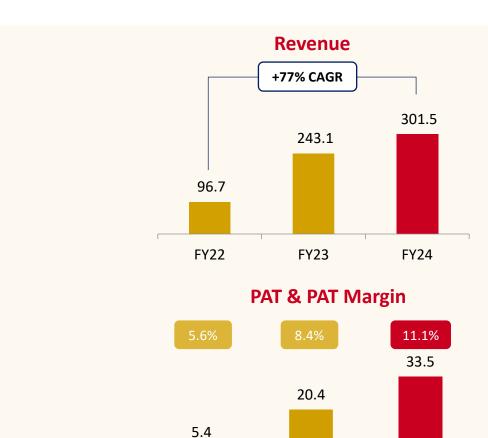




Historical Financial Highlights

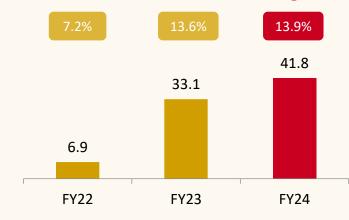
Consolidated Key Financial Highlights



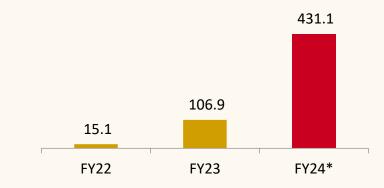


FY22

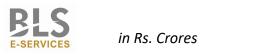
EBITDA* & EBITDA* Margin



Net Worth



FY24 includes ~ Rs. 300 crores proceeds from IPO done in February 2024



FY23

FY24

Consolidated Historical P&L Statement

Particulars (in Rs. Crores)	FY22	FY23	FY24	H1 FY25
Revenue from Operations	96.7	243.1	301.5	152.5
Cost of Services	63.5	161.7	207.6	101.6
Employee Benefit Expenses	6.4	23.2	29.7	17.6
Other Expenses	19.9	25.1	22.3	8.1
EBITDA	6.9	33.1	41.8	25.3
EBITDA Margin (%)	7.1%	13.6%	13.9%	16.6%
Finance Costs	1.0	3.9	0.9	0.3
Depreciation	0.8	2.8	3.4	2.4
Other Income	1.7	3.2	8.1	14.2
PBT before Exceptional Items	6.8	29.6	45.7	36.7
PBT Margin (%)	7.0%	12.2%	15.2%	24.1%
Tax Expenses	1.4	6.6	12.2	9.2
PAT	5.4	20.4	33.5	27.5
PAT Margin (%)	5.6%	8.4%	11.1%	18.0%





Consolidated (in Rs. Crores)	Mar-22	Mar-23	Mar-24	Sep-24
ASSETS				
Non-current assets				
Property, Plant and Equipment	0.2	1.1	4.7	10.8
Goodwill	8.0	81.5	81.5	81.5
Other Non-Current Assets	20.9	26.7	115.0	24.7
Current Assets				
Inventories	-	0.6	1.6	2.8
Trade Receivables	8.5	18.2	25.2	36.1
Other Current Assets	18.3	51.5	281.7	400.3
Total Assets	55.9	179.5	509.7	556.2
EQUITY & LIABILITIES				
Equity Share Capital	0.0	66.7	90.9	90.9
Other Equity	6.8	40.2	340.3	366.3
Share Capital pending allotment	8.3	-	-	
Non-Controlling Interest	-	4.5	6.6	7.8
Total Equity	15.1	111.5	437.8	465.0
Long-term Borrowings	7.3	-	-	
Other Non-Current Liabilities	5.8	4.1	6.1	5.0
Short-term Borrowings	1.5	-	-	
Trade Payables	7.9	2.5	3.2	3.8
Other Financial Liabilities	15.2	53.4	53.8	72.9
Other Current Liabilities	3.2	8.0	8.8	9.5
Total Equity & Liabilities	55.9	179.5	509.7	556.2



Key Investment Highlights

Investment Rationale

Merchant led business model wherein all the BLS touch points & BLS E-stores are either owned or leased by merchants.

BLSe provide them with necessary technology and other infrastructure (as applicable) enabling them to extend services to the end consumers

Asset Light Model

02

BLSe's ability to bring together the advantages of G2C, B2B and B2C models within a single platform, provides a significant opportunity to cross sell and up-sell wide range of products & services to the citizens through its vast network.

Cross-selling & Up-

selling opportunities

BLSe charge consumers with a service fee and transactional commission. Further charge merchants a registration fee, renewal fee, new service activation fee, etc other than the transaction fee for use of services available on their portal.

03

Diverse sources of revenue and negligible customer acquisition and retention costs 04

BLSe have a history of acquiring complementary businesses, that complement existing capabilities, revenue streams and marketing presence. Past acquisitions include Starfin and Zero Mass (ZMPL). Definitive agreement to acquire 57% of Aadifidelis Solutions Pvt. Ltd., a loan distribution and processing company in India

Proven track record of successfully integrating acquisitions BLSe has Pan India presence through its widespread network of 121,000 BLS Touchpoints.

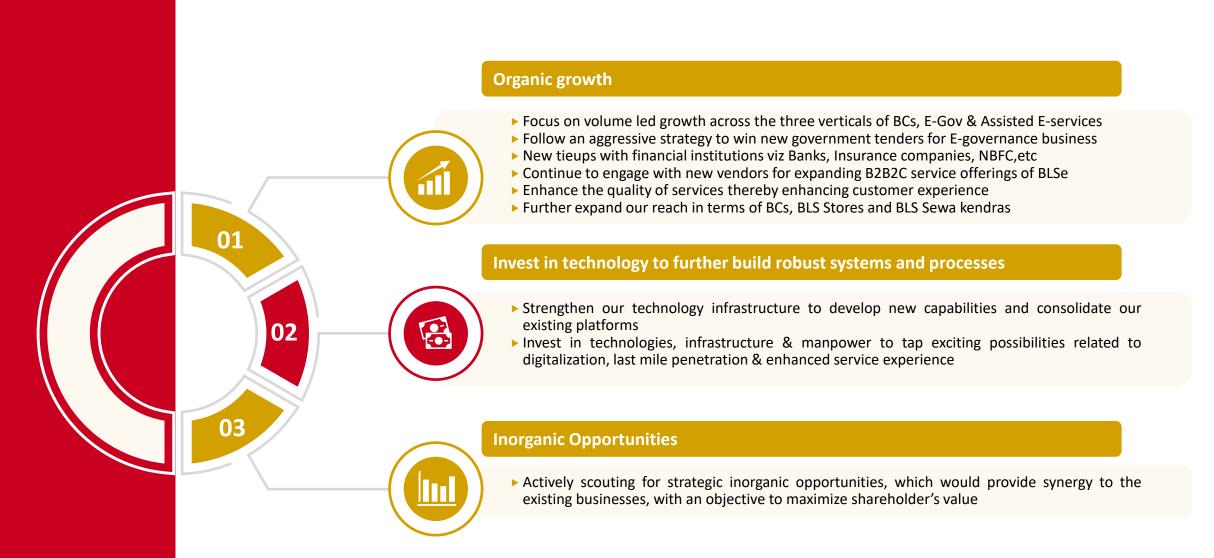
05

Network with Pan India presence



Way forward





Thank You



BLS E-Services Limited Mr. Rahul Sharma, Executive Director & CFO cs@blseservices.com



Ernst & Young LLP Vikash Verma / Rohit Anand / Riddhant Kapur vikash.verma1@in.ey.com /

<u>rohit.anand4@in.ey.com</u> / <u>riddhant.kapur@in.ey.com</u>