SPICE ISLANDS INDUSTRIES LIMITED

(Earlier known as Spice Islands Apparels Limited)

Regd. Office: Unit No. 3043-3048, 3rd Floor, Bhandup Industrial Estate, Pannalal Silk Mills Compound, L.B.S. Marg, Bhandup (West), Mumbai – 400 078. Tel.: +91 (22) 6740 0800, 2282 3128 Fax: +91 (22) 22826167, Email-id: sales@spiceislandsindia.com CIN NO: L11045MH1988PLC050197

Date: November 14, 2024

To, **The Listing/Compliance Department, BSE LTD.** Phiroze Jeejeebhoy Towers, Dalal Street, Mumbai – 400001

BSE CODE: 526827

Sub: Disclosure under Regulation 30 and Regulation 47 of the SEBI (Listing Obligations and Disclosure Requirements) Regulations, 2015.

Ref.: Regulation 47 of SEBI (LODR) Regulations, 2015.

Dear Sir/Madam,

Pursuant to Regulation 30 read with Schedule III Part A Para A (12) and Regulation 47 of the Securities and Exchange Board of India (Listing Obligations and Disclosure Requirements) Regulations, 2015, we hereby enclose copies of the notice of meeting of the Board of Directors of the Company scheduled to be held on Tuesday, November 12, 2024, at 11.00 am at the registered office of the Company inter-alia, to consider inter alia, the un-audited Financial Results for the 2nd quarter and half year ended September 30, 2024 and any other business (s) as per discretion of the Board of Directors., as published in the following newspapers:

- 1. The Free Press Journal, in English;
- 2. Navshakti, Mumbai in Marathi

You are requested to kindly take the above information on record.

Thanking you,

Yours faithfully,

For Spice Islands Industries Limited

(Arti Lalwani) Company Secretary and Compliance Officer Membership no. A59871

Place: Mumbai

www.freepressjournal.in

SAT INDUSTRIES LIMITED Regd Office : 121, B - Wing, Mittal Tower, Nariman Point, Mumbai - 400021; Tel: 022-66107025 E-mail: corporate@satgroup.in; Website: www.satgroup.in; CIN - L255199MH1984PLC034632 Extract of the Unaudited Standalone & Consolidated Financial Results for the Quarter and Six Months Ended 30th September, 2024 (Rs. in Lakhs) Particulars Standalone Consolidated Quarter Quarter Half Year Quarter Quarter Half Year Ended Ended Ended Ended Ended 30-09-2024 30-09-2023 30-09-2024 30-09-2024 30-09-2023 30-09-2024 Unaudited Unaudited Unaudited Unaudited Unaudited Unaudited 21,219.48 1,415.67 14,907.69 32,364.75 27,856.89 794.58 Total Income from Operations Net Profit for the period (befor ax, Exceptional and/or 18,697.84 1,134.35 20,075.71 5,487.17 Extraordinary items) 637.40 3,105.00 Net Profit for the period before ax (after Exceptional and/or 18,697.84 1,134.35 20,075.71 5,474.36 637.40 3,092.19 Extraordinary items) Net Profit for the period after ta after Exceptional and/or 475.07 16,477.92 847.88 2,236.65 17,480.53 4,037.54 Extraordinary items) Total Comprehensive Income for the period [Comprising Profit for the period (after tax) and Other Comprehensive Income (after tax)] 488.46 16.480.21 867.42 2.314.70 17.533.80 4.122.35 Equity Share Capital 2,261.70 2,261.70 2,261.70 2,261.70 2,261.70 2,261.70 Reserves (excluding Revaluation Reserve) as shown in the Audite Balance Sheet of the previous yea Earnings Per Share (of Rs 2/- each) (for continuin and discontinued operations) 0.42 14.57 0.75 1.98 15.46 3.57 Basic Diluted 0.42 14.57 0.75 1.98 15.46 3.57

Notes :

The above information is an extract of the detailed format of unaudited result for the quarter and six months ender on September 30, 2024 filed with BSE Limited & National Stock Exchange of India Limited under Regulation 33 of the SEBI (Listing and Other Disclosure Requirements) Regulations, 2015. The full format of the unaudited standalone and consolidated financial results for the second quarter and six months ended September 30, 2024 are available on the Company website i.e www.satgroup.in and the Stock Exchange websites i.e. www.bseindia.co and www.nseindia.com

By Order of the Board of Directors

Place : Mumbai Date : 12th November, 2024

of SAT Industries Limited Harikant Turgalia Whole-Time Director (DIN: 00049544) Place: Mumbai Date: November 11, 2024

(SANGEETA KETAN SHAH) DIRECTOR

HEM HOLDINGS AND TRADING LIMITED

CIN: L65990MH1982PLC026823 Registered Office :601/602A, Fair Link Centre, Off Andheri Link Road, Andheri (West), Mumbai- 400053, Email:compliance@hemholdings.com

							<u>n Rs. Lakh</u>
SI			Quarter ende	d	Half Yea	Year Ended	
	Particulars	30.09.2024	30.06.2024	30.09.2023	30.09.2024	30.09.2023	31.03.2024
No		(Unaudited)	(Unaudited)	(Unaudited)	(Unaudited)	(Unaudited)	(Audited)
1	Total Income from Operations	6.66	3	5.5	9.66	5.50	35.10
2	Net Profit/(Loss) from operations before						
	exceptional items and tax	3.25	(2.77)	(0.28)	0.48	(6.39)	18.70
3	Net Profit/(Loss) before tax	3.25	(2.77)	(0.28)	0.48	(6.39)	18.70
4	Net Profit/(Loss) for the period after tax	3.25	(2.77)	(0.28)	0.48	(6.39)	15.16
5	Total Comprehensive Income for the period		, ,	. ,			
	(Comprising Profit/(Loss) and						
	other Comprehensive income for the period)	3.25	(2.77)	(0.28)	0.48	(6.39)	54.40
6	Paid-up equity share capital	24	24	24	24	24	24
	(Face Value of the Share shall be indicated)	10.00	10.00	10.00	10.00	10.00	10.00
7	Other Equity						
8	Reserve excluding Revaluation Reserve						219.06
9	Earnings Per Share of Rs 10/- each						
	(not annualised):						
	a) Basic	1.35	(1.15)	(0.12)	0.20	(2.66)	6.32
	b) Diluted	1.35	(1.15)	(0.12)	0.20	(2.66)	6.32

Notes The above results were reviewed by the Audit Committee in its meeting held on held on 12th November 2024 and approved by the Board of Directors in its meeting held on 12th November 2024

. The Main Business of the company is investment activity, hence there are no separate reportable segments The figures for the previous periods have been regrouped, wherever necessary, to make them comparable with the current period.

The Statutory Auditors of the Company have carried out limited review of the financial Results for the Quarter ended 30th September 2011 2024

The above results are also available on Company website www.hemholdings.com and also on the website of BSE

BY ORDER OF THE BOARD For HEM HOLDINGS AND TRADING LTD.

Date - 12/11/2024 Place - Bhilai

DÍN-05322039

SPICE ISLANDS INDUSTRIES LIMITED (Earlier known as Spice Islands Apparels Ltd.)

Regd.Office: Unit 3043-3048, 3rd Floor, Bhandup Industrial Estate Pannalal Silk Mills Compd. L.B.S Marg, Bhandup (W), Mumbai-400078 🛛 Phone: +91-22-6740 0800,

□ Website: www.spiceislandsapparelslimited.com □ CIN:CIN:L11045MH1988PLC050197

Statement of UnAudited Financial Results For the Quarter Ended September , 30, 2024 Prepared in compliance with the Indian Accounting Standards(Ind-AS)

CD.			ino maran	ACCOUNTI	ng otanut	arus(inu /	,	in Lakhs)	issuar	nce of the Duplicate Share Certificates in favour of the said applicants he	/ she	Total Comprehensive Inco		Les personales and a second		7,054.26	4,697.91
SR.	PARTICULARS	30 09 202	Quarter Ende	ed 30.09.2023		f Yearly 30.09.2023	Year E	Ended		r should lodge claim(s) or objection(s) with HPCL at its registered office a ss given above.	it the	the period (after tax) and Paid up Equity share capit			x)] 1,371.21	1,371.21	1,382.01
NO.	TANIOULARO			UnAudited			Audited	Audited		claim(s) and / or objection(s) is / are received within 15 days from the days (the second sec		Reserves (excluding Reva	aluation Reserve as		Not applicable		Not applicable
	Income Revenue from operations	10.03	24.37	12.50	34.40	32.17	85.88	89.81		ation of this notice, HPCL will consider the issue of Duplicate Share Certifica r of the said applicants.	tes in	balance sheet of previous Earnings per share (of ₹ 2					
	Other Income	6.48	0.00 24.37	7.55	6.48 40.88	8.76 40.93	22.08 107.96	43.17 132.98	PLAC	E: Mumbai V MURALI		Basic: ₹			4.50		6.80
	Expenses	16.51						132.98	DATE	: 13/11/2024 Company Secre	tary)	Diluted: ₹			4.50	10.27	6.80
	Cost of materials consumed Purchase of stock in trade	5.57	0.00	0	5.57 0.58	0.00	48.96	-		⊖/hpcl /hpcl ❻/hpcl		Notes 1) Information on Standalo	ne Financial Result	te ·			∓in lakka
	Change in inventories of finished goods, stock in trade	d 0.00	0.00	0	0.00	0.00	-	-		www.hindustanpetroleum.com			ine i maneiari tesut		Quarter	Half Year	₹ in lakhs Quarter
	Employee benefit expenses Finance costs	3.61	2.18 1.57	0.75 1.59	5.79 3.21	1.50 3.15	3.80 6.00	4.26 6.37	Begunne H	हिन्दुस्तान पेट्रोलियम कॉर्पोरेशन लिमिटेड पंजीकृत कार्यालयः १७, जमशेदजी टाटा रोड, मुंबई - ४०० ०२०.		Particulars			ended	ended	ended
	Depreciation and amortisation	1.64 -0.57	2.95	0.81	2.38	1.67	4.28	3.97		पंजीकृत कार्यालयः 17, जमशेदजी टाटा रोड, मुंबई - 400 020. सीआईएन: L23201MH1952GO1008858	TT .				30.9.2024 (Unaudited)	30.9.2024 (Unaudited)	30.9.2023 (Unaudited)
	Other Expenses Total Expenses	35.37 46.21	11.54 18.24	8.49 11.64	46.91 64.45	21.20 27.52	55.17 118.21	86.52 101.12			101	Total Income from Operat	ione (not)		93,346.66	```	90,303.62
	Profit/(Loss) before exceptional	items -29.69	6.13	8.41	-23.56	13.41	(10.25)	31.86	एतददा	शेयर प्रमाणपत्र क्षति की सूचना ारा सचना दी जाती है कि एचपीसीएल के शेयर प्रमाणपत्र जिनका अंकित मल्य 10/– रुप	ये प्रति	Profit / (Loss) before tax	ions (net)		4,673.65	<i>' '</i>	6,015.08
	and Tax Exceptional Items-Others Gain/(-				-	-		है, कहीं खो गए हैं जिसका विस्तृत विवरण नीचे दिया जा रहा है:		Profit / (Loss) after tax			3,181.41	7,411.15	4,755.92
	Profit/(Loss) before Tax Tax Expenses	-29.69	6.13	8.41	-23.56	13.41	(10.25) 1.98	31.86	क्र.		ां की	2) The above is an extra					
	Deffered Taxes asset/(liability) Income Tax Earlier Year Adjustm	-66.54 nent 2.88	-		-66.54 2.88		-	-	सं.	संख्या के नाम संख्या से तक संख्या 928785 208318001 208318100 11		30 th September, 2024		-	-	• -	-
	Profit/(Loss) for the period fro		6.13	8.41	-87.22	13.41	(12.23)	31.86		रोमा वाज़िरानी 976245 220103501 220103600 10		Disclosure Requiremer ended 30 th September, 2	, 0 ,				,
	Continuing operations Other Comprehensive Income									Jt1: रमेश पी <u>1164445</u> 287440201 287440250 5		and on the Company's v					w.noomula.com/
	(net of income tax) A Items that will not be reclassif	fied to					1.81	0.72	'	0089210 वाज़िरानी Jt2: रोहिन आर 1179208 288667496 288667545 5		3) The above unaudited co				lit Committee and	approved by the
	profit or loss B Items that will be reclassified t	to								वाज़िरानी 1306432 341907301 341907900 6		Board of Directors at its 4) Savita Greentec Limite				a vot to commor	noo ito huqinooo
	profit or loss. Total other Comprehensive In	come					1.81	0.72	एचपीर	1314247 1018391721 1018392170 4 नीएल द्वारा खोए हुए शेयर प्रमाणपत्र के एवज में इप्लीकेट शेयर प्रमाणपत्र जारी करने का	· .	operations.	u (SGL), a wholly			s yet to commen	
	Total Comprehensive Income for the period	(93.35)	6.13	8.41	(87.22)	13.41	(10.42)	32.58	दिया ः	जाता है। यदि कोई भी व्यक्ति/व्यक्तियों के पास उपरोक्त शेयर संबंधी कोई दावा या	कथित	5) During the quarter en	ided 30 th Septemb	per, 2024, the Com	npany purchased i	ts own 5,40,000	D equity shares
	Paid up Equity Share Capital	430.00	430.00	430.00	430.00	430.00	430.00	430.00		नकर्ता के नाम पर डुप्लिकेट शेयर जारी करने संबंधी कोई आपत्ति है तो वे दावा (दावे) या नीएल के पंजीकृत कार्यालय में ऊपर दिए गए पत्ते पर दर्ज करा सकते हैं।	आपत्ति	(face value of ₹ 2 each)			•		
	(Face value ₹ 10 per share) Earnings per_share									गेई दावा (दावे) और / या आपत्ति (आपत्तियां) इस नोटिस के प्रकाशन की तारीख से 19		of shares, the Paid-up E 6) Previous quarter's / yea					
	(Equity shares ,par value Rs.10/ Basic	/- each) (2.17)	0.14	0.20	(2.03)	0.31	(0.24)	0.74		तर प्राप्त नहीं होती है तो एचपीसीएल कथित आवेदकों के पक्ष में डुप्लीकेट शेयर प्रमाणपट के मुद्दे पर विचार करेगी।	जारा	current guarter / year cl	•	oon rogroupou / rou			
	Diluted (Below notes are integral part of fina	(2.17)	0.14	0.20	(2.03)	0.31	(0.24)	0.74		ः मुंबई वी मुरले वी मुरले कः 13/11/2024 (कंपनी सचि					Fo	or Savita Oil Tech	0
			hilition Fo	r the Que	utor Endo	d Sontom	har 20.20	24	दिनांव	रुः 13/11/2024 विद्यु (कंपनी सरि	ाव)	Mumhai				Chairman and Ma	G. N. Mehra
	Un Audited Statement of Prepared in co	mpliance with t	he Indian	Accountin	rter Ende 1g Standa	a Septem rds(Ind-A	lber 30 20 (S)	124		€ /hpcl		Mumbai 12 th November, 2024					(DIN:00296615)
	For the period ended		the ended			For the eriod ended	For the eriod ended p	For the period ended		www.hindustanpetroleum.com		, .					,
	PARTICULARS period ended 30.09.2024 (Unaudited)	30.09.2023 31.03	.2024 lited)	PARTICU		30.09.2024 3		31.03.2024 (Audited)				GTL Infrastructure	Limited				
ASS	ETS -current assets		EQU	JITY & LIAE	BILITIES			·//////////////		G T L Registered O	ffice: Glo	bal Vision, 3rd Floor, Electro		IDC. TTC Industrial	Area.		
Prop	erty, Plant and 79.35	58.60 2															
	pment			ity share cap	pital	430.00	430.00	430.00		wanape, Navi wai		0 710, Maharashtra, India.		3500 Fax: +91 22			
	t of Use Asset -		Oth	ity share cap er equity	pital	430.00 -547.13 - 117.13	430.00 (479.08) -49.08	430.00 -459.91 -29.91		NFRASTRUCTURE	Websit	e: www.gtlinfra.com CIN: L	_74210MH2004PL	3500 Fax: +91 22 _C144367			
Intar Fina	nt of Use Asset ngible Assets ncial assets			ity share cap		-547.13	(479.08)	-459.91		NFRASTRUCTURE EXTRACT	Websit	e: www.gtlinfra.com CIN: L ATEMENT OF UNAUDI	_74210MH2004PL	3500 Fax: +91 22 _C144367 AL RESULTS			
Intar Fina	t of Use Asset ngible Assets ncial assets estments		Othe LIAI Non Fina	ity share cap er equity BILITIES I-current liab ancial liabiliti	ilities	-547.13	(479.08)	-459.91		NFRASTRUCTURE EXTRACT	Websit	e: www.gtlinfra.com CIN: L	_74210MH2004PL	3500 Fax: +91 22 _C144367 AL RESULTS			
Intar Fina - Inv - Loa - Oth	t of Use Asset ngible Assets ncial assets estments ans er financial assets 0.37	2.49	Othe LIAI Non Fina - Bo 0.37 - Ot	ity share cap er equity BILITIES -current liab ancial liabilitio rrowings her financial	ilities es	<u>-547.13</u> <u>-117.13</u> 12.00	(479.08) -49.08 62.50	<u>-459.91</u> <u>-29.91</u> 12.00		NFRASTRUCTURE EXTRACT	Websit	e: www.gtlinfra.com I CIN: L ATEMENT OF UNAUDI R AND HALF YEAR EI	L74210MH2004PL TED FINANCIA NDED SEPTEM	3500 Fax: +91 22 _C144367 AL RESULTS IBER 30, 2024	6829 3545		cept Share Data)
Intar Fina - Inv - Loa - Oth Non- Defe	t of Use Asset gible Assets ncial assets estments ans financial assets -Current Tax Assets red tax assets (Net) 0.88	2.49 7.63 67.42 6	- Bo 0.37 - Oti 9.64 Prov 7.42	ity share cap er equity BILITIES -current liab ancial liabiliti rrowings her financial visions	ilities es liabilities	-547.13 -117.13	(479.08) -49.08	-459.91 - 29.91		NFRASTRUCTURE EXTRACT FOR THE Q	Websit	e: www.gtlinfra.com I CIN: L ATEMENT OF UNAUDI R AND HALF YEAR EI	L74210MH2004PL TED FINANCIA NDED SEPTEM Quarter ended	3500 Fax: +91 22 .C144367 AL RESULTS IBER 30, 2024 Quarter ended	6829 3545 Half Year ended	lalf Year ended	Year ended
Intar Fina - Inv - Loa - Oth Non- Defe Othe	t of Use Asset ngible Assets estments ans er financial assets current Tax Assets rred tax assets (Net) er non-current assets f1.00 145.73	2.49 7.63 67.42 6	- Othu Fina - Bo 0.37 9.64 7.42 8.65 Fina - Bo Prov Cur 8.65	ity share cap er equity BILITIES I-current liab ancial liabiliti mowings her financial visions rent liabiliti ancial liabili	ilities es liabilities es	-547.13 -117.13 -12.00 3.14 15.14	(479.08) -49.08 62.50 3.84	-459.91 -29.91 12.00 3.14 15.14		NFRASTRUCTURE EXTRACT	Websit	e: www.gtlinfra.com I CIN: L ATEMENT OF UNAUDI R AND HALF YEAR EI	L74210MH2004PL TED FINANCIA NDED SEPTEM	3500 Fax: +91 22 _C144367 AL RESULTS IBER 30, 2024	6829 3545		
Intar Fina - Inv - Loa - Oth Non- Defe Othe Curr Inve	t of Use Asset rgible Assets ncial assets estments ans er financial assets cCurrent Tax Assets rren tax assets (Net) ern assets ntories	2.49 7.63 67.42 6		ity share cap er equity BILITIES -current liab ancial liabilitio rrowings her financial visions rent liabiliti ancial liabili prrowings ade and othe	ilities es liabilities es ities	-547.13 -117.13 12.00 3.14	(479.08) -49.08 62.50 3.84	<u>-459.91</u> <u>-29.91</u> 12.00 3.14		NFRASTRUCTURE EXTRACT FOR THE Q	Websit	e: www.gtlinfra.com I CIN: L ATEMENT OF UNAUDI R AND HALF YEAR EI	L74210MH2004PL TED FINANCIA NDED SEPTEM Quarter ended 30-Sep-24	3500 Fax: +91 22 .C144367 AL RESULTS IBER 30, 2024 Quarter ended 30-Sep-23	6829 3545 Half Year ended H 30-Sep-24	lalf Year ended 30-Sep-23	Year ended 31-Mar-24
Intar Fina - Inv - Loa - Oth Non- Defe Othe Curr Inve Fina - Inv	t of Use Asset rgible Assets estments ans er financial assets current Tax Assets re dax assets (Net) r non-current assets tories nocial assets estments total assets cell total assets total assets cell total assets total assets cell total assets total assets tot	2.49 7.63 67.42 136.15 9 0.24	Bo 0.37 - Oth 9.64 Prov. 7.42 Cur 8.65 - Fina - pay: 0.40 Due	ity share cap er equity BILITIES I-current liab Incial liability wrowings her financial visions rent liabiliti ancial liabili prowings ade and othe ables to Micro, Sr	liabilities es liabilities es ities er mall and	-547.13 -117.13 -12.00 3.14 15.14	(479.08) -49.08 62.50 3.84	-459.91 -29.91 12.00 3.14 15.14		VFRASTRUCTURE EXTRACT FOR THE Q Particulars 1 Total Income	Websit	e: www.gtlinfra.com I CIN: L ATEMENT OF UNAUDI R AND HALF YEAR EI	24210MH2004PL TED FINANCIA NDED SEPTEM Quarter ended 30-Sep-24 Unaudited 34,636	3500 Fax: +91 22 .C144367 AL RESULTS IBER 30, 2024 Quarter ended 30-Sep-23 Unaudited 35,507	6829 3545 Half Year ended H 30-Sep-24 Unaudited 68,348	alf Year ended 30-Sep-23 Unaudited 74,701	Year ended 31-Mar-24 Audited 1,42,325
Intar Fina - Inv - Loa - Oth Non- Defe Othe Curr Inve Fina - Inv	t of Use Asset ngible Assets ncial assets estments ans Current Tax Assets current Tax Assets renon-current assets ntories ncial assets estments tax assets ncial assets tax a	2.49 7.63 67.42 136.15 9 0.24	Bo 0.37 9.64 7.42 8.65 - Bc Tra pays 0.40 - Mec	ity share cap er equity BILITIES I-current liab incial liabiliti morial liabiliti ancial liabiliti ancial liabiliti ade and othe ables	ilities es liabilities es ities er mall and ises	-547.13 -117.13 -12.00 3.14 15.14	(479.08) -49.08 62.50 3.84	-459.91 -29.91 12.00 3.14 15.14	11	VFRASTRUCTURE EXTRACT FOR THE Q Particulars Net Profit / (Loss) for the period (before tax, exceptional and / or extraol	Websit	e: www.gtlinfra.com I CIN: L ATEMENT OF UNAUDI R AND HALF YEAR EN	24210MH2004PL TED FINANCIA NDED SEPTEM Quarter ended 30-Sep-24 Unaudited 34,636 (21,405)	3500 Fax: +91 22 .C144367 AL RESULTS IBER 30, 2024 Quarter ended 30-Sep-23 Unaudited 35,507 (16,953)	6829 3545 Half Year ended H 30-Sep-24 Unaudited 68,348 (41,611)	Itelal Year ended30-Sep-23Unaudited74,701(27,203)	Year ended 31-Mar-24 Audited 1,42,325 (66,593)
Intar Fina - Inv - Loa - Oth Non- Defe Othe Curr Inve Fina - Inv - Tra - Loa - Cas	t of Use Asset gible Assets estments ans er financial assets current Tax Assets rend assets (Net) ern on-current assets ntories nocial assets ern assets ntories estments basets estments basets estments basets estments basets basets estments basets basets 145.73	2.49 7.63 67.42 136.15 9	Oth Non Fina - Bo 0.37 9.64 7.42 8.65 - Tra - Bo - Tra pay: 0.40 - Due 1.50 sma	ity share cap er equity BILITIES -current liab nacial liabilitio mrowings her financial visions rent liabiliti ancial liabiliti orrowings ade and othe ables to Micro, Sr dium Enterpor to Other tha II and Mediu	ilities es liabilities es ities er mall and ises an Micro,	-547.13 -117.13 12.00 3.14 15.14 175.74 -	(479.08) -49.08 62.50 3.84	-459.91 -29.91 12.00 3.14 15.14 62.50	11	VFRASTRUCTURE EXTRACT FOR THE Q Particulars 1 Total Income	Websit	e: www.gtlinfra.com I CIN: L ATEMENT OF UNAUDI R AND HALF YEAR EN	24210MH2004PL TED FINANCIA NDED SEPTEM Quarter ended 30-Sep-24 Unaudited 34,636	3500 Fax: +91 22 .C144367 AL RESULTS IBER 30, 2024 Quarter ended 30-Sep-23 Unaudited 35,507	6829 3545 Half Year ended H 30-Sep-24 Unaudited 68,348	alf Year ended 30-Sep-23 Unaudited 74,701	Year ended 31-Mar-24 Audited 1,42,325
Intar Fina - Inv - Loa - Oth Non- Defe Othe Curr Inve Fina - Inv - Tra - Loa - Cas equiv - Oth	t of Use Asset ngible Assets ncial assets estments ans current Tax Assets ren financial assets ren on-current assets ent assets ntories motories estments de receivable ans sh and cash ren balances 6.28 t du t du	2.49 7.63 67.42 136.15 9 0.24 - 1.61 1 6.28	Oth LIA Non - Boo 0.37 9.64 Prov 7.42 Cur 8.65 - Tra - Due 1.50 Sinte 6.28	ity share cap er equity BILITIES I-current liab ancial liability rorowings her financial visions rent liability ancial liability ade and othe ables to Micro, Sr dium Enterpr to Other tha ill and Mediu enprises her financial	liabilities es liabilities es ittes er mall and ises an Micro, im	-547.13 -117.13 12.00 3.14 15.14 175.74 -	(479.08) -49.08 62.50 3.84	-459.91 -29.91 12.00 3.14 15.14 62.50	11	VFRASTRUCTURE EXTRACT FOR THE Q Particulars Net Profit / (Loss) for the period (before tax, exceptional and / or extraol	Websit OF ST UARTE	e: www.gtlinfra.com CIN: L ATEMENT OF UNAUDI R AND HALF YEAR EN ns) y items)	24210MH2004PL TED FINANCIA NDED SEPTEM Quarter ended 30-Sep-24 Unaudited 34,636 (21,405)	3500 Fax: +91 22 .C144367 AL RESULTS IBER 30, 2024 Quarter ended 30-Sep-23 Unaudited 35,507 (16,953)	6829 3545 Half Year ended H 30-Sep-24 Unaudited 68,348 (41,611)	Itelal Year ended30-Sep-23Unaudited74,701(27,203)	Year ended 31-Mar-24 Audited 1,42,325 (66,593)
Intar Fina - Inv - Ott Non- Defe Othe Curr Inve Fina - Inv - Tra - Cas - Cas - Cas - Cas - Ott	t of Use Asset rgible Assets ans estments ans finitial assets estments ans current Tax Assets current Tax Assets red tax assets (Net) r non-current assets nocial assets estments bit and cash red cash no.22 to 22 to	2.49 7.63 67.42 136.15 9 0.24 - 1.61 1.61 1 6.28 - 19.33	Cur Cur S.65 Cur S.62 Cur S.62 Cur S.62 Cur S.62 Cur S.62 Cur S.62 Cur Cur S.62 Cur Cur S.62 Cur Cur Cur S.62 Cur Cur Cur S.62 Cur Cur Cur S.62 Cur Cur S.62 Cur Cur Cur S.62 Cur Cur Cur Cur S.62 Cur Cur Cur S.62 Cur Cur Cur S.62 Cur Cur Cur Cur S.62 Cur Cur Cur Cur Cur Cur S.62 Cur Cur Cur Cur S.62 Cur Cur Cur Cur S.62 Cur Cur Cur S.62 Cur Cur S.62 Cur Cur S.62	ity share cap er equity BILITIES -current liab ancial liabiliti rrrowings her financial visions rent liabiliti ancial liabili orrowings ade and othe ables to Micro, Sr dium Enterpr to Other tha ull and Messi her financial lities er current lia	liabilities es liabilities es tities er mall and ises an Micro, im	-547.13 -117.13 12.00 3.14 15.14 175.74 64.80 22.57 45.90	(479.08) -49.08 62.50 3.84 66.34 - - 41.88 96.86	-459.91 -29.91 12.00 3.14 15.14 62.50 2.45 34.24 43.85	11	VFRASTRUCTURE	Websit OF ST UARTE dinary iter traordinary	e: www.gtlinfra.com CIN: L ATEMENT OF UNAUDI R AND HALF YEAR EN ns) y items) tems)	24210MH2004PL TED FINANCIA NDED SEPTEM Quarter ended 30-Sep-24 Unaudited 34,636 (21,405) (21,405) (21,405)	3500 Fax: +91 22 .C144367 AL RESULTS IBER 30, 2024 Quarter ended 30-Sep-23 Unaudited 35,507 (16,953) (16,953) (16,953)	6829 3545 Half Year ended 30-Sep-24 Unaudited 68,348 (41,611) (41,611) (41,611)	Iaif Year ended 30-Sep-23 Unaudited 2 74,701 2 (27,203) 2 (27,203) 2 (27,203) 2	Year ended 31-Mar-24 Audited 1,42,325 (66,593) (68,136) (68,136)
Intar Fina - Inv - Ott Non- Defe Othe Curr Inve Fina - Inv - Tra - Cas equiv - Ott	t of Use Asset gible Assets estments ans er financial assets current Tax Assets ron o-current assets estments and assets er non-current assets ntories ncial assets er non-current assets totries nocial assets estments de receivable ans sh and cash ter bank balances er financial assets 6.28 er financial assets bar non-current assets current Tax Assets 51.00 145.73 current Tax Assets 51.00 145.73 current Tax Assets 51.00 145.73 current assets current assets	2.49 7.63 67.42 136.15 9 0.24 1.61 1.61 1 9.33 2.7.46 2	- Other - - 0.37 - 9.64 Prov 7.42 Cur 8.65 Fina - - 0.40 Due 1.50 sma Ente 6.28 0.62 liabi 1.07 Other	ity share cap er equity BILITIES -current liab ancial liabilition rrowings her financial visions rent liabilition ancial liabilition ancial liabilition orrowings ade and other ables to Micro, Sr dium Enterpor to Other tha at and Mediu erprises her financial litites	liabilities es liabilities es tities er mall and ises an Micro, im	-547.13 -117.13 -12.00 3.14 15.14 175.74 - 64.80 22.57 45.90 1.08 310.09	(479.08) -49.08 62.50 3.84 66.34 - - 41.88 96.86 7.61 146.36	-459.91 -29.91 12.00 3.14 15.14 62.50 2.45 34.24 43.85 0.25 143.29	11	VFRASTRUCTURE EXTRACT FOR THE Q Particulars I Total Income Net Profit / (Loss) for the period (before tax, exceptional and / or extraor Net Profit / (Loss) for the period after tax (after exceptional and / or extraor Net Profit / (Loss) for the period after tax (after exceptional and / or extraor Net Profit / (Loss) for the period after tax (after exceptional and / or extraor)	Websit OF ST UARTE dinary iter traordinary	e: www.gtlinfra.com CIN: L ATEMENT OF UNAUDI R AND HALF YEAR EN ns) y items) tems)	24210MH2004PL TED FINANCIA NDED SEPTEM Quarter ended 30-Sep-24 Unaudited 34,636 (21,405) (21,405)	3500 Fax: +91 22 .C144367 AL RESULTS IBER 30, 2024 Quarter ended 30-Sep-23 Unaudited 35,507 (16,953) (16,953)	Half Year ended Half Year ended 30-Sep-24 4 Unaudited 68,348 (41,611) (41,611)	Image: Name of the second se	Year ended 31-Mar-24 Audited 1,42,325 (66,593) (68,136)
Intar Fina - Inv - Ott Non- Defe Othe Curr Inve Fina - Inv - Tra - Cas equiv - Ott	t of Use Asset gjible Assets estments ans er financial assets ren current Tax Assets ren current Tax Assets ars bill friend tax assets (Net) friend tax assets (Net) friend tax assets fill friend tax assets fi	2.49 7.63 67.42 136.15 9 0.24 1.61 1.61 1 9.33 2.7.46 2	- Oth - - 0.37 - 9.64 Prov 7.42 Cur 8.65 Fina - - 9.040 - - Tra - - 0.40 - 1.50 sma 5.062 - 1.50 Sma 6.28 - 0.62 1.07 9.87 Prov	ity share cap er equity BILITIES -current liab morial liability movings her financial visions rent liabiliti ancial liabilit ancial liabilit prowings ade and othe ables to Micro, Sr dium Enterpr to Other tha all and Mediu arprises her financial lities er current lia visions	liabilities es liabilities es tities er mall and ises an Micro, m	-547.13 -117.13 -12.00 3.14 15.14 175.74 - 64.80 22.57 45.90 1.08 310.09 208.10	(479.08) -49.08 62.50 3.84 66.34 - - 41.88 96.86 7.61 7.61 146.36 163.61	-459.91 -29.91 12.00 3.14 15.14 62.50 2.45 34.24 43.85 0.25	11	VFRASTRUCTURE	Websit OF ST UARTE dinary iter traordinary	e: www.gtlinfra.com CIN: L ATEMENT OF UNAUDI R AND HALF YEAR EN ns) y items) tems)	24210MH2004PL TED FINANCIA NDED SEPTEM Quarter ended 30-Sep-24 Unaudited 34,636 (21,405) (21,405) (21,405)	3500 Fax: +91 22 .C144367 AL RESULTS IBER 30, 2024 Quarter ended 30-Sep-23 Unaudited 35,507 (16,953) (16,953) (16,953)	6829 3545 Half Year ended 30-Sep-24 Unaudited 68,348 (41,611) (41,611) (41,611)	Iaif Year ended 30-Sep-23 Unaudited 2 74,701 2 (27,203) 2 (27,203) 2 (27,203) 2	Year ended 31-Mar-24 Audited 1,42,325 (66,593) (68,136) (68,136)
Intar Fina - Inv - Loa - Ott Non- Defe Othe Curr Inve Fina - Inv - Tra - Loa - Cas equi - Ott - Ott Othe	t of Use Asset gjible Assets ncial assets estments ans current Tax Assets ren financial assets ren tassets estments current tax assets (Net) rent assets ntories sh and cash valents er financial assets estments b and cash valents er financial assets estments b and cash valents er financial assets estments b and cash valents er financial assets estments b and cash valents er financial assets estment b balances er financial assets er fin	2.49 7.63 67.42 136.15 9 0.24 0.24 1.61 1 9.33 27.46 2 163.61 12 19.33	- Oth - LIA Non Fina - Bob 0.37 - Oth 9.64 Prov 7.42 Cur 8.65 Fina - Due - Tr 0.40 Mec - Due 1.50 Ente 6.28 .062 1.07 Oth 9.87 Prov 8.52 Bele Bele	ity share cap er equity BILITIES -current liab inncial liabilition rrowings her financial visions rent liabilition ancial liabilition ancial liabilition ancial liabilition rrowings ade and other ables to Micro, Sr fuum Enterprises her financial lities er current lia visions	ilities es liabilities es tites ar mall and ises an Micro, m bilities 	-547.13 -117.13 -12.00 3.14 15.14 175.74 - 64.80 22.57 45.90 1.08 310.09 208.10 rt of financia rt of financia	(479.08) -49.08 62.50 3.84 66.34 - - 41.88 96.86 7.61 146.36 146.36 146.36 146.36 136.36 146.36 136.36 146.36 136.36 146.36 136.36 - - - - - - - - - - - - -	-459.91 -29.91 12.00 3.14 15.14 62.50 2.45 34.24 43.85 0.25 143.29 128.52 2024:	11	I Total Income I Total Income I Total Income I Net Profit / (Loss) for the period (before tax, exceptional and / or extraor I Net Profit / (Loss) for the period before tax (after exceptional and / or extraor I Net Profit / (Loss) for the period after tax (after exceptional and / or extraor I Net Profit / (Loss) for the period after tax (after exceptional and / or extraor I Net Profit / (Loss) for the period after tax (after exceptional and / or extraor I Net Profit / (Loss) for the period after tax (after exceptional and / or extraor I Net Profit / (Loss) for the period after tax (after exceptional and / or extraor I Net Profit / (Loss) for the period after tax (after exceptional and / or extraor I Net Profit / (Loss) for the period after tax (after exceptional and / or extraor I Net Profit / (Loss) for the period after tax (after exceptional and / or extraor I Net Profit / (Loss) for the period after tax (after exceptional and / or extraor I Net Profit / (Loss) for the period after tax (after exceptional and / or extraor I Net Profit / (Loss) for the period after tax (after exceptional and / or extraor I Net Profit / (Loss) for the period after tax (after exceptional and / or extraor I Net Profit / (Loss) for the period [Comprising Profit / (Loss) for the period after tax] I Net Profit / (Loss) for the period [Comprising Profit / (Loss) for the period after tax] I Net Profit / (Loss) for the period [Comprising Profit /	Websit OF ST UARTE dinary iter traordinary aordinary od (after ta	e: www.gtlinfra.com CIN: L ATEMENT OF UNAUDI R AND HALF YEAR EN ns) y items) tems) ax) and Other Comprehensive	24210MH2004PL TED FINANCIA NDED SEPTEM Quarter ended 30-Sep-24 Unaudited 34,636 (21,405) (21,405) (21,405) (21,440)	3500 Fax: +91 22 .C144367 AL RESULTS IBER 30, 2024 Quarter ended 30-Sep-23 Unaudited 35,507 (16,953) (16,953) (16,953) (16,948)	6829 3545 Half Year ended 30-Sep-24 Unaudited 68,348 (41,611) (41,611) (41,611) (41,648)	Iaif Year ended 30-Sep-23 Unaudited 74,701 (27,203) (27,203) (27,203) (27,203) (27,203) (27,203) (27,260) 2	Year ended 31-Mar-24 Audited 1,42,325 (66,593) (68,136) (68,136) (68,174) 12,80,702
Intar Fina - Inv - Loz - Ott Non- Defe Othe Curr Inve Fina - Inv: - Tra - Loz - Car - Car - Cott - Ott Othe Ott - Ott - Ott	t of Use Asset gjible Assets ncial assets estments ans ter financial assets Current Tax Assets ared tax assets (Net) or non-current assets ntories ncial assets estments de receivable ans ter financial assets estments de receivable ans ter financial assets estments de receivable ans ter financial assets estments ter financial assets function ter financial assets function function ter ter financial assets function function ter financial assets function function function ter financial assets function f	2.49 7.63 67.42 6 136.15 9 0.24 0.24 1.61 1 6.28 2.7.46 2 163.61 12 19.33 27.46 2 163.61 12	- Other - - 0.37 - 9.64 Prov - - 9.64 Prov - - 8.65 Fina - - 0.40 - 0.40 Due - - 1.50 Ente 6.28 - 0.62 Othe 1.07 Prov 8.62 Bela Bela recognized a	ity share cap er equity BILITIES -current liab incial liability movings her financial visions rent liabiliti ancial liability ancial liability orrowings ade and other ables to Micro, Sr dium Enterpri- to Other tha ull and Mediu erprises her financial lities er current lia visions ow notes are the quarter Indian Accour	ilities es liabilities es ities an Micro, um bilities e integral pa and year e nting Standa actices and p	-547.13 -117.13 -117.13 -12.00 3.14 15.14 175.74 - 64.80 22.57 45.90 1.08 310.09 208.10 art of financia rded Septe rds)Rules, 22 solicies to the	(479.08) -49.08 62.50 3.84 66.34 - - 41.88 96.86 7.61 146.36 163.61 146.36 163.61 als) extent appli	-459.91 -29.91 12.00 3.14 15.14 62.50 2.45 34.24 43.85 0.25 143.29 128.52 128.52 2024: prescribed icable.	11		Websit OF ST UARTE dinary iter traordinary aordinary od (after ta alance Sh	e: www.gtlinfra.com I CIN: L ATEMENT OF UNAUDI R AND HALF YEAR EI ns) y items) tems) tems) tems) eet of the previous year	24210MH2004PL TED FINANCIA NDED SEPTEM Quarter ended 30-Sep-24 Unaudited 34,636 (21,405) (21,405) (21,405) (21,440)	3500 Fax: +91 22 .C144367 AL RESULTS IBER 30, 2024 Quarter ended 30-Sep-23 Unaudited 35,507 (16,953) (16,953) (16,953) (16,948)	6829 3545 Half Year ended 30-Sep-24 Unaudited 68,348 (41,611) (41,611) (41,611) (41,648)	Iaif Year ended 30-Sep-23 Unaudited 74,701 (27,203) (27,203) (27,203) (27,203) (27,203) (27,203) (27,260) 2	Year ended 31-Mar-24 Audited 1,42,325 (66,593) (68,136) (68,136) (68,174)
Intar Fina - Inv - Loc - Ott Non- Defe Othe Fina - Inv - Tra - Loc - Carr Inve Fina - Inv - Tra - Loc - Carr - Ott - Ott Othe Othe Othe - Inv - Ott - Ott - Inv - Inv - Inv - Ott - Ott - Ott - Inv - Inv - Inv - Ott -	t of Use Asset gible Assets estments ans er financial assets current Tax Assets rend assets (Net) er tax assets (Net) er assets ntories nocial assets estments ntories nocial assets estments de receivable ans sh and cash valents her financial assets estments de receivable ans sh and cash valents her bank balances er current assets er financial assets estments de receivable ans sh and cash valents er bank balances er financial assets er financial assets er financial assets er financial assets er financial assets er financial assets fuer bank balances er current assets fuer bank balances er current assets fuer bank balances er current assets fuer bank balances fuer bank balances er dinancial assets fuer bank balances fuer fuer fuer bank balances fuer fuer fuer bank balances fuer fuer fuer bank balances fuer fuer to the Statement of Un- er results have been prepared in a der section 133 of the Companies te above financial results have bech Directors at its respective meetity	2.49 2.49 7.63 67.42 6 136.15 9 0.24 0.24 1.61 1 6.28 1.9.33 27.46 2 163.61 12 Audited Financial coordance with the (Act,2013 and other an other the set of	Oth LIA Non - Bob 0.37 9.64 7.42 Cur 8.65 - Tra - Bob - Due 1.50 6.28 0.62 1.07 9.87 8.52	ity share cap er equity BILITIES -current liab mocial liabilition rrowings her financial visions rent liabilition ancial liabilition ancial liabilition ancial liabilition rrowings ade and othe ables to Micro, Sr fium Enterpr to Other tha and Mediu appress and and Mediu appress and and Mediu appress and and Mediu appress and and Mediu appress and manufactor the quarter indian Accoun counting pra-	ilities es liabilities es ities an Micro, im ibilities e integral pa an Micro, im	-547.13 -117.13 -12.00 3.14 15.14 175.74 175.74 64.80 22.57 45.90 1.08 310.09 208.10 art of financia inded Septe inded Septe	(479.08) -49.08 62.50 3.84 66.34 - - 41.88 96.86 7.61 146.36 163.61 146.36 163.61 als.) ember 30, 2 015 (Ind AS) extent appli	-459.91 -29.91 12.00 3.14 15.14 62.50 2.45 34.24 43.85 0.25 143.29 128.52 143.29 128.52 2024: prescribed icable. v the Board	11		Websit OF ST UARTE dinary iter traordinary aordinary od (after ta alance Sh	e: www.gtlinfra.com I CIN: L ATEMENT OF UNAUDI R AND HALF YEAR EI ns) y items) tems) tems) tems) eet of the previous year	24210MH2004PL TED FINANCIA NDED SEPTEM Quarter ended 30-Sep-24 Unaudited 34,636 (21,405) (21,405) (21,405) (21,440)	3500 Fax: +91 22 .C144367 AL RESULTS IBER 30, 2024 Quarter ended 30-Sep-23 Unaudited 35,507 (16,953) (16,953) (16,953) (16,948)	6829 3545 Half Year ended 30-Sep-24 Unaudited 68,348 (41,611) (41,611) (41,611) (41,648)	Iaif Year ended 30-Sep-23 Unaudited 74,701 (27,203) (27,203) (27,203) (27,203) (27,203) (27,203) (27,260) 2	Year ended 31-Mar-24 Audited 1,42,325 (66,593) (68,136) (68,136) (68,174) 12,80,702
Intar Fina - Inv - Loa - Ott Non- Defe Othe Curr Inve Final - Inv - Tra - Ca equi - Ott Othe Othe - Ott Othe Othe - Othe - Othe	t of Use Asset gible Assets ncial assets estments ans Current Tax Assets ren financial assets current Tax Assets ren tax assets (Net) ent assets ncial assets estments ncial assets estments de receivable ans sh and cash rer bank balances ter financial assets of 10.50 de receivable ans sh and cash rer taxsets ter financial assets ter financial assets ter bank balances ter financial assets ter bank balances ter financial assets ter bank balances ter bank b	2.49 2.49 7.63 67.42 6 136.15 9 0.24 1.61 1 6.28 1.61 1 6.28 1.61 1 4.628 1 1.61 1 6.28 1 2.7.46 2 163.61 12 Autited Financial coordance with the t Act.2013 and other and other an reviewed by the ngs held on 12th No ar Known as Spice Is	Oth LIA Non - Bob 0.37 9.64 7.42 Cur 8.65 - Tra - Bob - Due 1.50 6.28 0.62 1.07 9.87 8.52 Bela results for Companies (I recognized a Audit Comm vember , 202 slands Appara	ity share cap er equity BILITIES -current liab mocial liabilition modial liabilition modial liabilition modial liabilition modial liabilition modial liabilition modial liabilition modial liabilition modial liabilition ancial liabilition modial content and and Media appression and and Media appression and modial and Media appression and modial and Media appression and and Media appression and and Media appression and and Media appression and Accounting pre- titee of the b 24. The result rest Limited)	ilities es liabilities es ities an Micro, im ibilities e integral pa an Micro, im	-547.13 -117.13 -12.00 3.14 15.14 175.74 64.80 22.57 45.90 1.08 310.09 208.10 anded Septe anded Septe anded Septe anded Septe because the set of the	(479.08) -49.08 62.50 3.84 66.34 - - 41.88 96.86 7.61 146.36 163.61 146.36 163.61 163.61 als) extent appli approved by y the Statute	-459.91 -29.91 12.00 3.14 15.14 62.50 2.45 34.24 43.85 0.25 143.29 128.52 2024: prescribed icable. y the Board ory Auditor		PRASTRUCTURE EXTRACT FOR THE Q Particulars I Total Income Net Profit / (Loss) for the period (before tax, exceptional and / or extraor Net Profit / (Loss) for the period before tax (after exceptional and / or extraor Net Profit / (Loss) for the period after tax (after exceptional and / or extra Net Profit / (Loss) for the period after tax (after exceptional and / or extra Net Profit / (Loss) for the period after tax (after exceptional and / or extra Net Profit / (Loss) for the period after tax (after exceptional and / or extra Net Profit / (Loss) for the period after tax (after exceptional and / or extra Net Profit / (Loss) for the period [Comprising Profit / (Loss) for the peri Net Profit / (Loss) for the period [Comprising Profit / (Loss) for the perior Net Profit / (Loss) for the period [Comprising Profit / (Loss) for the perior Net Profit / (Loss) for the period [Comprising Profit / (Loss) for the perior Net Profit / (Loss) for the period [Comprising Profit / (Loss) for the perior Net Profit / (Loss) for the period [Comprising Profit / (Loss) for the perior Net Profit / (Loss) for the period [Comprising Profit / (Loss) for the perior Net Profit / (Loss) for the period [Comprising Profit / (Loss) for the perior Net Profit / (Loss) for the period [Comprising Profit / (Loss) for the perior Net Profit / (Loss) for the period [Comprising Profit / (Loss) for the perior Net Profit / (Loss) for the period [Comprising Profit / (Loss) for the perior Net Profit / (Loss) for the period [Comprising Profit / (Loss) for the perior Net Profit / (Loss) for the period [Comprising Profit / (Loss) for the perior Net Profit / (Loss) for the period [Comprising Profit / (Loss) for the perior Net Profit / (Loss) for the period [Comprising Profit / (Loss) for the perior Net Profit / (Loss) for the perior (Loss) for the perior Net Profit / (Loss) for the perior (Loss) for the perior (Loss) for the perior Net Profit / (Loss) for the perior (L	Websit OF ST UARTE dinary iter traordinary aordinary od (after ta alance Sh	e: www.gtlinfra.com I CIN: L ATEMENT OF UNAUDI R AND HALF YEAR EI ns) y items) tems) tems) tems) eet of the previous year	24210MH2004PL TED FINANCIA NDED SEPTEM Quarter ended 30-Sep-24 Unaudited 34,636 (21,405) (21,405) (21,405) (21,400) 12,80,702	3500 Fax: +91 22 .C144367 AL RESULTS IBER 30, 2024 Quarter ended 30-Sep-23 Unaudited 35,507 (16,953) (16,953) (16,953) (16,948) 12,80,702	Half Year ended Half Year ended 30-Sep-24 I Unaudited I 68,348 I (41,611) I (41,611) I (41,614) I 12,80,702 I	Iaif Year ended 30-Sep-23 Unaudited 1 74,701 1 (27,203) 1 (27,203) 1 (27,260) 1 12,80,702 1	Year ended 31-Mar-24 Audited 1,42,325 (66,593) (68,136) (68,136) (68,174) 12,80,702 (17,89,358)
Intar Fina - Inv - Loa - Ott Non- Defe Othe Curr Inve Fina: - Inv - Tra - Loa - Cas equiv - Ott - Ott - Ott Othe Othe - Inv - Ott -	t of Use Asset gible Assets ncial assets estments ans current Tax Assets rren tax assets (Net) er non-current assets ntories ncial assets estments de receivable ans sh and cash valents ter financial assets estments basets ans sh and cash valents ter financial assets estments basets function there bank balances ter financial assets function ter bank balances ter bank balances ter bank balances ter financial assets function ter bank balances ter bank balances	2.49 7.63 67.42 6 136.15 9 0.24 1.61 1.61 1.61 1.9.33 27.46 2 163.61 12 Audited Financial ccordance with her Act,2013 and other sen reviewed by the ngs held on 12th No ark souch no further SAs such no further	LIAN Non Fina - 0th - 0th	ity share cap er equity BILITIES -current liab morial liabilitien rrowings her financial visions rent liabilitien ancial liabilitien ancial liabilitien ancial liabilitien ancial liabilitien er differ differ to Other the ables to Micro, Sr dium Enterpr to Other the ables to Micro, Sr dium Enterpr to Other the ables to Other the ables to Micro, Sr dium Enterpr to Other the ables the financial lities er current liavisions ow notes are the quarter Indian Accour counting pre- hittee of the b 24. The result i are required are required nece	ilities es liabilities es ities ar mall and ises an Micro, im bilities <u>e</u> integral pa and year e datices and p ocard and su ts have beel o (the Comp essary to con	-547.13 -117.13 -117.13 -12.00 3.14 15.14 175.74 - 64.80 22.57 45.90 1.08 310.09 208.10 art of financia ard of Septe ards Nules, 20 policies to the bisequently in reviewed b policies to the bisequently operat aform to the pr	(479.08) -49.08 62.50 3.84 66.34 66.34 - - 41.88 96.86 7.61 146.36 163.61 146.36 163.61 146.36 163.61 146.36 2015 (Ind AS) extent appli approved by by the Statution test in a single resent present	-459.91 -29.91 12.00 3.14 15.14 62.50 2.45 34.24 43.85 0.25 143.29 128.52 2024: prescribed cable. y the Board ory Auditor e business ntation.			Websit OF ST UARTE dinary iter traordinary aordinary od (after ta alance Sh (Face val	e: www.gtlinfra.com I CIN: L ATEMENT OF UNAUDI R AND HALF YEAR EI ns) y items) tems) tems) tems) ux) and Other Comprehensive eet of the previous year ue of ₹ 10/- each)*	24210MH2004PL TED FINANCIA NDED SEPTEM Quarter ended 30-Sep-24 Unaudited 34,636 (21,405) (21,405) (21,405) (21,440) 12,80,702 (0.16)	3500 Fax: +91 22 .C144367 AL RESULTS IBER 30, 2024 Quarter ended 30-Sep-23 Unaudited 35,507 (16,953) (16,953) (16,953) (16,948) 12,80,702 (0.13)	6829 3545 Half Year ended 30-Sep-24 2 Unaudited 2 68,348 2 (41,611) 2 (41,611) 2 (41,613) 2 (41,648) 2 12,80,702 2 (0.32) 2	Iaif Year ended 30-Sep-23 Unaudited 1 74,701 1 (27,203) 1 (27,203) 1 (27,260) 1 12,80,702 1	Year ended 31-Mar-24 Audited 1,42,325 (66,593) (68,136) (68,136) (68,174) 12,80,702 (17,89,358)
Intar Fina - Inv - Loz - Ott Non- Defe Othe Curr Inve Fina - Inv - Tra - Loz - Car - Cur - Tra - Loz - Cur - Ott - Ott Othe Othe - Ott - O	t of Use Asset gible Assets ncial assets estments ans ter financial assets Current Tax Assets red tax assets (Net) rent assets ntories ncial assets estments ther financial assets estments de receivable ans ter financial assets estments de receivable ans ter financial assets ter bank balances ter financial assets abs and cash valents ter bank balances ter current assets ter bank balances ter transi assets abs and cash valents ter bank balances ter current assets abs abs the comparies abs abs the comparies abs abs the comparies abs abs the comparies the company. bice Islands Industrie sLtd. (earlie gments, of Hospitability business, y to day logistic needs, and once	2.49 7.63 67.42 6 136.15 9 0.24 0.24 1.61 1 6.28 - 1.9.33 27.46 2 163.61 12 19.33 27.46 2 163.61 12 Audited Financial ccordance with the I Act.2013 and other sen reviewed by the ngs held on 12th No er known as Spice Is . As such no further grouped/rearranged the company is neg operational regula	LIAN Non Fina - 0 0.37 9.64 Prov 7.42 Cur 8.65 - Tr pay: 0.40 - Due Ente 6.28 - Oth 9.62 - Oth 9.87 Rote 2.0 - Oth 9.87 Rote 9.87 Rote 2.0 - Oth 9.87 Rote 2.0 - Oth 9.87 Rote 9.87 Rote 2.0 - Oth 9.87 Rote 2.0 - Oth 9.87 Rote 1.07 Rote 1.07 Rote 1.07 Rote 2.07 Rote 1	ity share cap er equity BILITIES -current liab morial liability movings her financial visions rent liability ancial liability ancial liability ancial liability ancial liability ancial liability orrowings ade and othe ables to Micro, Sr dium Enterpri- to Other tha et of Micro, Sr dium Enterpri- dium Enterpri- dium Enterpri- to Other tha et of Micro, Sr dium Enterpri- to Other tha et of the Dium Enterpri- to Othe	ilities es liabilities es ities er mall and ises an Micro, um bilities e integral pa and year e tring Standa actices and year eatites and year e and year e to ard and su ts have beer or the Comp essary to cone e ustomers e generated	-547.13 -117.13 -117.13 -12.00 3.14 15.14 175.74 - 64.80 22.57 45.90 1.08 310.09 208.10 art of financia olicies to the bisequently in n reviewed to bany) operat form to the pristorent out in to rent out in this y	(479.08) -49.08 62.50 3.84 66.34 66.34 - - 41.88 96.86 7.61 146.36 163.61 146.36 163.61 als) extent appli approved by by the Statutor terms in a single resent present ts EV scoote	-459.91 -29.91 12.00 3.14 15.14 62.50 2.45 34.24 43.85 0.25 143.29 128.52 128.52 2024: prescribed icable. y the Board ory Auditor e business ntation. ers for their ccordingly,			Websit OF ST UARTE dinary iter traordinary aordinary od (after ta alance SF (Face val e Audit Co	e: www.gtlinfra.com I CIN: L ATEMENT OF UNAUDI R AND HALF YEAR EI ns) y items) tems) tems) tems) ux) and Other Comprehensive eet of the previous year ue of ₹ 10/- each)*	24210MH2004PL TED FINANCIA NDED SEPTEM Quarter ended 30-Sep-24 Unaudited 34,636 (21,405) (21,405) (21,405) (21,440) 12,80,702 (0.16) Board of Directors in	3500 Fax: +91 22 .C144367 AL RESULTS IBER 30, 2024 Quarter ended 30-Sep-23 Unaudited 35,507 (16,953) (16,953) (16,953) (16,948) 12,80,702 (0.13) its meeting held on No	6829 3545 Half Year ended 30-Sep-24 2 Unaudited 2 68,348 2 (41,611) 2 (41,611) 2 (41,613) 2 (41,648) 2 (0.32) 2 ovember 12, 2024.	Iaif Year ended 30-Sep-23 Unaudited 1 74,701 2 (27,203) 2 (27,203) 2 (27,260) 1 12,80,702 2 (0.21) 1	Year ended 31-Mar-24 Audited 1,42,325 (66,593) (68,136) (68,136) (68,174) 12,80,702 (17,89,358) (0.52)
Intar Fina - Inv - Loc - Ott Non- Defe Othe Eina - Inv. - Tra - Loc - Carr Inve Fina - Inv. - Tra - Loc - Carr Inve Eina - Inv. - Tra - Ott - Ot	t of Use Asset gible Assets estments ans ter financial assets current Tax Assets current Tax Assets red tax assets (Net) ent assets estments rent assets ntories nocial assets estments to ciel assets estments de receivable ans sh and cash valents ter financial assets estments de receivable ans sh and cash valents ter bank balances er financial assets estments de receivable ans sh and cash valents ter bank balances ter financial results have been prepared in a de recetive meetir the Company. bice Islands Industrie s.Ltd. (earlie gments, of Hospitability business, y to day logistic needs, and once a accompanying Company's fina neer which contemplates the	2.49 7.63 67.42 6 136.15 9 0.24 1 6 1.61 1 6.28 1 1.9.33 1 27.46 2 163.61 12 Audited Financial coordance with the t Act,2013 and other sen reviewed by the togs held on 12th No er known as Spice Is . As such no further grouped/rearranged/the company is necessional regular noial statements ha cold the company of asse	LIAN Non Fina - 0 9.64 Pro - 0 9.64 Pro - 0 - 0 - 0 - 0 - 0 - 0 - 0 - 0 - 0 - 0	ity share cap er equity BILITIES -current liab incial liability movings her financial visions rent liability ancial liability ancial liability ancial liability ancial liability ancial liability ancial liability ancial liability to Micro, Sr dium Enterprises her financial lities er current lia visions ow notes are the quarter Indian Account counting pra- titte of the b 24. The result rels Limited) are required sidrered nece the probable pared assum	ilities es liabilities es tites er mall and ises an Micro, im bilities e integral pa and year en thing Standa actices and poord and su ts have beer o (the Comp sesary to con e customers g egnerated ing that the f liabilities	-547.13 -117.13 -12.00 3.14 15.14 175.74 - 64.80 22.57 45.90 1.08 310.09 208.10 art of financia art of financia art of space to the provide to the pro- to rent out if within this y company w	(479.08) -49.08 62.50 3.84 66.34 66.34 - - 41.88 96.86 7.61 146.36 163.61 146.36 163.61 146.36 163.61 146.36 163.61 146.36 163.61 146.36 163.61 146.36 153.61 146.36 153.61 146.36 153.61 146.36 153.61 146.36 153.61 146.36 153.61 155.65	-459.91 -29.91 -29.91 12.00 3.14 15.14 62.50 2.45 34.24 43.85 0.25 143.29 128.52 143.29 128.52 2024: prescribed (cable. y the Board ory Auditor e business ntation. ers for their ccordingly, as a going			Websit OF ST UARTE dinary iter traordinary aordinary od (after ta alance Sh (Face val e Audit Co sults filed	e: www.gtlinfra.com I CIN: L ATEMENT OF UNAUDI R AND HALF YEAR EN ns) y items) te	24210MH2004PL TED FINANCIA NDED SEPTEM Quarter ended 30-Sep-24 Unaudited 34,636 (21,405) (21,405) (21,405) (21,405) (21,400) 12,80,702 (0.16) Board of Directors in er Regulation 33 of fi	3500 Fax: +91 22 C144367 AL RESULTS IBER 30, 2024 Quarter ended 30-Sep-23 Unaudited 35,507 (16,953) (16,953) (16,953) (16,948) 12,80,702 (0.13) its meeting held on No the SEBI (Listing Oblice	6829 3545 Half Year ended 30-Sep-24 2 Unaudited 68,348 (41,611) (41,611) (41,611) (41,648) 12,80,702 4 (0.32) ovember 12, 2024. gations and Disclosu	Iaif Year ended 30-Sep-23 Unaudited 74,701 (27,203) (27,203) (27,203) (27,203) (27,260) 12,80,702 (0.21) (0.21)	Year ended 31-Mar-24 Audited 1,42,325 (66,593) (68,136) (68,136) (68,174) 12,80,702 (17,89,358) (0.52)
Intar Fina - Inv - Loa - Ott Non- Defe Othe Curr Inve Fina - Inv - Tra - Loa - Caur - Tra - Cott Othe Ott - Ott Othe Ott - Ott - Ott	t of Use Asset gible Assets ncial assets estments ans current Tax Assets Current Tax Assets current Tax Assets current Tax Assets current Tax Assets current assets rent assets ncial assets estments cer hank balances hand cash valents rer bank balances financial assets current assets financial assets estments current assets financial assets financ	2.49 7.63 67.42 6 7.63 67.42 6 7.63 7.63 7.63 7.63 7.64 7.63 7.65 7.55 7.	LIAN Non Fina - 0 0.37 9.64 Prov 7.42 Cur 8.65 - Tr pay 0.40 - Due 1.50 Ente 6.28 0.62 - Oth 0.62 -	ity share cap er equity BILITIES -current liability movings her financial liability ancial liability ancial liability ancial liability ancial liability ancial liability ancial liability ancial liability to Other tha ables to Micro, Sr dium Enterpr to Other tha ables er current liabilities er current liabilities er current liabilities er current liabilities ow notes are the quarter the quarter the quarter the quarter the result are required sidrered nece the probable yected to be pared assum ettlement of concern basis iar	ilities es liabilities er mall and ises an Micro, im bilities e integral pa and year en hord and su ts have been o (the Comp essary to con e customers o generated ing that the f liabilities in s	-547.13 -117.13 -12.00 3.14 15.14 175.74 - 64.80 22.57 45.90 1.08 310.09 208.10 art of financia rided Septe art of financia rided Septe to pant ot he pr art ot protect ot he art ot protect ot he basequently in n reviewed to pany) operat within this y company v n the normal	(479.08) -49.08 62.50 3.84 66.34 66.34 - - 41.88 96.86 7.61 146.36 163.61 146.36 163.61 146.36 163.61 als) extent appli approved by by the Statut resent preser tes EV scoote tes EV scoote tes er en a singler tes EV scoote tes er en a. Ar will continue al course of	-459.91 -29.91 12.00 3.14 15.14 62.50 2.45 34.24 43.85 0.25 143.29 128.52 2024: prescribed crable. y the Board ory Auditor e business htation. ers for their ccordingly, as a going f business.			Websit OF ST UARTE dinary iter traordinary aordinary od (after ta alance Sh (Face val e Audit Co sults filed	e: www.gtlinfra.com I CIN: L ATEMENT OF UNAUDI R AND HALF YEAR EN ns) y items) te	24210MH2004PL TED FINANCIA NDED SEPTEM Quarter ended 30-Sep-24 Unaudited 34,636 (21,405) (21,405) (21,405) (21,405) (21,400) 12,80,702 (0.16) Board of Directors in er Regulation 33 of fi	3500 Fax: +91 22 C144367 AL RESULTS IBER 30, 2024 Quarter ended 30-Sep-23 Unaudited 35,507 (16,953) (16,953) (16,953) (16,948) 12,80,702 (0.13) its meeting held on No the SEBI (Listing Oblice	6829 3545 Half Year ended 30-Sep-24 2 Unaudited 68,348 (41,611) (41,611) (41,611) (41,648) 12,80,702 4 (0.32) ovember 12, 2024. gations and Disclosu	Iaif Year ended 30-Sep-23 Unaudited 74,701 (27,203) (27,203) (27,203) (27,203) (27,260) 12,80,702 (0.21) (0.21)	Year ended 31-Mar-24 Audited 1,42,325 (66,593) (68,136) (68,136) (68,174) 12,80,702 (17,89,358) (0.52)
Intar Fina - Inv - Loa - Ott Non- Defe Othe Curr Inve Fina - Inv - Tra - Loa - Caur - Tra - Cott Othe Ott - Ott Othe Ott - Ott - Ott	t of Use Asset gible Assets ncial assets estments ans current Tax Assets rren tax assets (Net) er non-current assets ntories ntories hand cash valents er financial assets estments de receivable ans sh and cash valents er financial assets estments band cash valents er financial assets estments band cash valents er financial assets er financial assets fi.000 145.73 0.37 14.12 0.88 51.000 145.73 0.50 62.28 39.00 5.06 62.38 208.10 Notes to the Statement of Un- te results have been prepared in a der section 133 of the Companies be Directors at its respective meetir the Company. bice Islands Industrie s.Ltd. (earlieg gments, of Hospitability business evious period figures have been reg art from Hospitability business evious period figures have been reg acompanying Company's fina ncern which contemplates the iccordingly, the financial statement	2.49 7.63 67.42 6 7.63 67.42 6 7.63 7.63 7.63 7.63 7.64 7.63 7.65 7.55 7.	LIAN Non Fina - 0 0.37 9.64 Prov 7.42 Cur 8.65 - Tr pay 0.40 - Due 1.50 Ente 6.28 0.62 - Oth 0.62 -	ity share cap er equity BILITIES -current liab mocial liabilition movings her financial visions rent liabilition movings ade and othe ables to Micro, Sr dium Enterpr to Other tha all and Mediu erprises her financial lities er current liabilities er cur	ilities es liabilities es ities an Micro, m bilities an Micro, m bilities and year enting Standa actices and poord and su ts have beer of (the Comp essary to con e customers e generated ming that the f liabilities in s r and on be SPI	-547.13 -117.13 -117.13 -12.00 3.14 15.14 175.74 - 64.80 22.57 45.90 1.08 310.09 208.10 art of financia rded Septe rds)Rules, 22 solicies to the previewed to basequently in reviewed to basequently operat form to the pr is to rent out if within this y o Company on the normal company on the normal the normal company on the normal the	(479.08) -49.08 62.50 3.84 66.34 66.34 - - 41.88 96.86 7.61 146.36 163.61 146.36 163.61 13s) ember 30, 2 015 (Ind AS) e extent appli- approved by by the Statutor tes in a single resent preser ts EV scoote rear end. AX will continue al course of board of Di DS INDUSTI	-459.91 -29.91 -29.91 12.00 3.14 15.14 62.50 2.45 34.24 43.85 0.25 143.29 128.52 143.29 128.52 2024: prescribed (cable. y the Board ory Auditor e business ntation. ers for their ccordingly, as a going f business. iirector of RES LTD			Websit OF ST UARTE dinary iter traordinary aordinary od (after ta alance Sh (Face val e Audit Co sults filed	e: www.gtlinfra.com I CIN: L ATEMENT OF UNAUDI R AND HALF YEAR EN ns) y items) te	24210MH2004PL TED FINANCIA NDED SEPTEM Quarter ended 30-Sep-24 Unaudited 34,636 (21,405) (21,405) (21,405) (21,405) (21,400) 12,80,702 (0.16) Board of Directors in er Regulation 33 of fi	3500 Fax: +91 22 C144367 AL RESULTS IBER 30, 2024 Quarter ended 30-Sep-23 Unaudited 35,507 (16,953) (16,953) (16,953) (16,948) 12,80,702 (0.13) its meeting held on No the SEBI (Listing Oblice	6829 3545 Half Year ended 30-Sep-24 2 Unaudited 68,348 (41,611) (41,611) (41,611) (41,648) 12,80,702 4 (0.32) ovember 12, 2024. gations and Disclosu	Iaif Year ended 30-Sep-23 Unaudited 74,701 (27,203) (27,203) (27,203) (27,260) 12,80,702 (0.21)	Year ended 31-Mar-24 Audited 1,42,325 (66,593) (68,136) (68,136) (68,174) 12,80,702 (17,89,358) (0.52)
Intar Fina - Inv - Loa - Ott Non- Defe Othe Curr Inve Fina - Inv - Tra - Loa - Caur - Tra - Loa - Caur - Tra - Cott - Ott Othe Othe - Ott - Ott	t of Use Asset gible Assets ncial assets estments ans current Tax Assets rren tax assets (Net) er non-current assets ntories ntories hand cash valents er financial assets estments de receivable ans sh and cash valents er financial assets estments band cash valents er financial assets estments band cash valents er financial assets er financial assets fi.000 145.73 0.37 14.12 0.88 51.000 145.73 0.50 62.28 39.00 5.06 62.38 208.10 Notes to the Statement of Un- te results have been prepared in a der section 133 of the Companies be Directors at its respective meetir the Company. bice Islands Industrie s.Ltd. (earlieg gments, of Hospitability business evious period figures have been reg art from Hospitability business evious period figures have been reg acompanying Company's fina ncern which contemplates the iccordingly, the financial statement	2.49 7.63 67.42 6 7.63 67.42 6 7.63 7.63 7.63 7.63 7.64 7.63 7.65 7.55 7.	LIAN Non Fina - 0 0.37 9.64 Prov 7.42 Cur 8.65 - Tr pay 0.40 - Due 1.50 Ente 6.28 0.62 - Oth 0.62 -	ity share cap er equity BILITIES -current liab mocial liabilition movings her financial visions rent liabilition movings ade and othe ables to Micro, Sr dium Enterpr to Other tha all and Mediu erprises her financial lities er current liabilities er cur	ilities es liabilities es ities an Micro, m bilities an Micro, m bilities and year enting Standa actices and poord and su ts have beer of (the Comp essary to con e customers e generated ming that the f liabilities in s r and on be SPI	-547.13 -117.13 -117.13 -12.00 3.14 15.14 175.74 - 64.80 22.57 45.90 1.08 310.09 208.10 art of financia rded Septe rds)Rules, 22 solicies to the previewed to basequently in reviewed to basequently operat form to the pr is to rent out if within this y o Company on the normal company on the normal the normal company on the normal the	(479.08) -49.08 62.50 3.84 66.34 66.34 - - 41.88 96.86 7.61 146.36 163.61 146.36 163.61 146.36 2015 (Ind AS) extent appli approved by by the Statution tess in a single resent present ts EV scoote tes in a single resent present ts EV scoote tes in a single resent present ts EV scoote tes an a single resent present ts EV scoote to a single resent present ts EV scoote to a single resent present ts EV scoote to a single resent present ts EV scoote all course of board of Di	-459.91 -29.91 -29.91 12.00 3.14 15.14 62.50 2.45 34.24 43.85 0.25 143.29 128.52 143.29 128.52 2024: prescribed (cable. y the Board ory Auditor e business ntation. ers for their ccordingly, as a going f business. iirector of RES LTD	 		Websit OF ST UARTE dinary iter traordinary aordinary od (after ta alance Sh (Face val e Audit Co sults filed	e: www.gtlinfra.com I CIN: L ATEMENT OF UNAUDI R AND HALF YEAR EN ns) y items) te	24210MH2004PL TED FINANCIA NDED SEPTEM Quarter ended 30-Sep-24 Unaudited 34,636 (21,405) (21,405) (21,405) (21,405) (21,400) 12,80,702 (0.16) Board of Directors in er Regulation 33 of fi	3500 Fax: +91 22 C144367 AL RESULTS IBER 30, 2024 Quarter ended 30-Sep-23 Unaudited 35,507 (16,953) (16,953) (16,953) (16,948) 12,80,702 (0.13) its meeting held on No the SEBI (Listing Oblice	6829 3545 Half Year ended 30-Sep-24 2 Unaudited 68,348 (41,611) (41,611) (41,611) (41,648) 12,80,702 4 (0.32) ovember 12, 2024. gations and Disclosu	Iaif Year ended 30-Sep-23 Unaudited 74,701 (27,203) (27,203) (27,203) (27,203) (27,260) 12,80,702 (0.21) (0.21)	Year ended 31-Mar-24 Audited 1,42,325 (66,593) (68,136) (68,136) (68,174) 12,80,702 (17,89,358) (0.52)
Intar Fina - Inv - Loc - Oth Othe Othe Enna - Inv· - Tra - Loc - Carr Inve Enna - Inv· - Tra - Loc - Carr Inve Enna - Inv· - Tra - Loc - Carr - Oth -	t of Use Asset gible Assets ncial assets estments ans current Tax Assets rren tax assets (Net) er non-current assets ntories ntories hand cash valents er financial assets estments de receivable ans sh and cash valents er financial assets estments band cash valents er financial assets estments band cash valents er financial assets er financial assets fi.000 145.73 0.37 14.12 0.88 51.000 145.73 0.50 62.28 39.00 5.06 62.38 208.10 Notes to the Statement of Un- te results have been prepared in a der section 133 of the Companies be Directors at its respective meetir the Company. bice Islands Industrie s.Ltd. (earlieg gments, of Hospitability business evious period figures have been reg art from Hospitability business evious period figures have been reg acompanying Company's fina ncern which contemplates the iccordingly, the financial statement	2.49 7.63 67.42 6 7.63 67.42 6 7.63 7.63 7.63 7.63 7.64 7.63 7.65 7.55 7.	LIAN Non Fina - 0 0.37 9.64 Prov 7.42 Cur 8.65 - Tr pay 0.40 - Due 1.50 Ente 6.28 0.62 - Oth 0.62 -	ity share cap er equity BILITIES -current liab mocial liabilition movings her financial visions rent liabilition movings ade and othe ables to Micro, Sr dium Enterpr to Other tha all and Mediu erprises her financial lities er current liabilities er cur	ilities es liabilities etites ar mall and ises an Micro, im ibilities and year e thing Standa actices and p ise standa actices and p ise standa actices and p ise standa is standa actices and p is standa is standa is standa actices and p is standa is standa	-547.13 -117.13 -117.13 -12.00 3.14 15.14 175.74 - 64.80 22.57 45.90 1.08 310.09 208.10 att of financia rded Septe rds)Rules, 20 policies to the bisequently in reviewed bisequently in the normal sequently in the provided bisequently in the normal sequence in the provided bisequently in the sequence in the provided bisequence in the sequence in the provided bisequence in t	(479.08) -49.08 62.50 3.84 66.34 66.34 66.34 - - 41.88 96.86 7.61 146.36 163.61 146.36 163.61 138) extent appli approved by by the Statutor the statu	-459.91 -29.91 -29.91 12.00 3.14 15.14 62.50 2.45 34.24 43.85 0.25 143.29 128.52 2024: prescribed cable. y the Board ory Auditor e business ntation. ers for their ccordingly, as a going f business. irrector of IRES LTD rels Ltd.) SD/- I Chapra			Websit OF ST UARTE dinary iter traordinary aordinary od (after ta alance Sh (Face val e Audit Co sults filed	e: www.gtlinfra.com I CIN: L ATEMENT OF UNAUDI R AND HALF YEAR EN ns) y items) te	24210MH2004PL TED FINANCIA NDED SEPTEM Quarter ended 30-Sep-24 Unaudited 34,636 (21,405) (21,405) (21,405) (21,405) (21,400) 12,80,702 (0.16) Board of Directors in er Regulation 33 of fi	3500 Fax: +91 22 C144367 AL RESULTS IBER 30, 2024 Quarter ended 30-Sep-23 Unaudited 35,507 (16,953) (16,953) (16,953) (16,948) 12,80,702 (0.13) its meeting held on No the SEBI (Listing Oblice	6829 3545 Half Year ended 30-Sep-24 2 Unaudited 68,348 (41,611) (41,611) (41,611) (41,648) 12,80,702 4 (0.32) ovember 12, 2024. gations and Disclosu	Ialf Year ended 30-Sep-23 Unaudited 74,701 (27,203) (27,203) (27,203) (27,203) (27,260) 12,80,702 (0.21) (0.21)	Year ended 31-Mar-24 Audited 1,42,325 (66,593) (68,136) (68,136) (68,174) 12,80,702 (17,89,358) (0.52)

E)	ctract of Financial Results for the	quarter end		er 30, 2024 Rupees in Millions)
	Particulars	For the quarter ended 30.09.2024	For the quarter ended 30.09.2023	For the year ended 31.03.2024
		(Unaudited)	(Unaudited)	(Audited)
1.	Total Income from Operations	791.96	592.86	2,495.09
2.	Net Profit/(Loss) for the period (before Tax, Exceptional and/or Extraordinary items)	223.44	118.86	990.96
3.	Net Profit/(Loss) for the period before tax (after Exceptional and/or Extraordinary items)	223.44	118.86	990.96
4.	Net Profit/(Loss) for the period after tax (after Exceptional and/or Extraordinary items)	165.93	86.18	739.57
5.	Total Comprehensive Income for the period [Comprising Profit for the period (after tax) and Other Comprehensive Income (after tax)]	170.41	83.83	743.05
6.	Paid up Equity Share Capital	528.85	528.85	528.85
7.	Reserves (excluding Revaluation Reserve)	2,429.58	1,577.29	2,148.64
8.	Securities Premium Account	7,195.80	7,195.80	7,195.80
9.	Net worth	10,106.37	9,016.94	9,729.54
10.	Total Outstanding Debt	19,114.58	21,041.26	19,890.90
11.	Debt Equity Ratio	1.88	2.26	2.01
12.	Basic & Diluted Earnings Per Share (of Rs. 10/- each) (for continuing operations)	3.14	1.63	13.98

DEUTSCHE INVESTMENTS INDIA PRIVATE LIMITED

Exchanges under Regulation 52 of LODR Regulations. The full format of the quarterly /annual financial results are available on the website of the Stock Exchange viz. www.nseindia.com and Company's website https://country.db.com/india/deutsche-investments-india/

For the other line items referred in regulation 52 (4) of the LODR Regulations, pertinent disclosures hav been made to the National Stock Exchange and can be accessed on the www.nseindia.com.

For Deutsche Investments India Private Limited Manu Sharma Anjallee Paatil **CEO & Director** Director DIN: 09744923 DIN: 00643278

CIN: L67120MH1994PLC080572 Regd. Office: 104, M.K. Bhavan, 300, Shahid Bhagat Singh Road, Fort, Mumbai 400001. Phone: 022- 22658108 / 09 E-mail: investorrelations@libord.com									
EXTRACT OF STATEMENT OF UNAUDITED STANDALONE FINANCIAL RESULTS For the quarter and half year ended september 30, 2024 (rs. in Lakhs)									
Quarter 6 Months Quarter									
Particulars	Ended	Ended	Ended						
r artioului o		30.09.2024							
	Reviewed								
Total Income from Operations	23.34	65.35	24.50						
Net Profit / (Loss) for the period before Tax	13.55	45.41	17.87						
Net Profit / (Loss) for the period after Tax	9.81	33.65	13.53						
Total Comprehensive Income for the period	12.01	36.85	17.50						
Equity Share Capital	500.00	500.00	500.00						
Reserves (excluding Revaluation Reserve)	(14.32)	(14.32)	(84.08)						
Net Worth	485.68	485.68	415.92						
Earnings Per Share (of Rs. 10/- each)									
(for continuing and discontinued operations)			0.07						
1. Basic:	0.20	0.67	0.27						
2. Diluted:	0.20	0.67	0.27						
Note: The above is an extract of the Half Yearly Financial Results filed Regulation 33 of the SEBI (LOD	with the S	tock Excha	nge under						
format of the said Financial Res									
Exchange website www.bseindia.c	om and th	e Company	/'s website						
atwww.libord.com.	For Libor	d Securitie							
Place : Mumbai Date : November 12, 2024		Ramesh Ku Authorised							

INDUSTAN PETROLEUM CORPORATION LIMITED HP Regd. Office: 17, Jamshedji Tata Road, Mumbai – 400 020 CIN: L23201MH1952GOI008858

NOTICE OF LOSS OF SHARE CERTIFICATES Notice is hereby given that Share Certificates of HPCL's shares having face value of ₹10/- each, as detailed below are stated to have been lost.

l	Sr.	Folio No.	Name of	Cert. No.	Distinc	tive No.	No. of			
	No.	FOIIO NO.	shareholders	Cert. No.	From	То	Shares			
			ROMA	928785	208318001	208318100	100			
			VAZIRANI	976245	220103501	220103600	100			
			Jt1:	1164445	287440201	287440250	50			
	1	0089210	RAMESH P VAZIRANI	1179208	288667496	288667545	50			
			Jt2: ROHIN	1306432	341907301	341907900	600			
			R VAZIRANI	1314247	1018391721	1018392170	450			
 	If any ssua they addre f no public avou	person(s) nce of the should lo ess given al claim(s) ar cation of thi	nd / or objection s notice, HPCL d applicants.	claims in respe e Certificates in objection(s) w n(s) is / are re	ect of said shar n favour of the vith HPCL at it ceived within 1	es or any object said applicant s registered of 5 days from th	ction(s) for s he / she fice at the he date of tificates in			
	DATE : 13/11/2024 (Company Secretary)									
Γ				⊖/hpcl ⊗/hpcl	@/hpcl					

RISHABH	INSTRUMENTS Bishabh Instruments Private	LIMIT
(Formerly	Bishahh Instruments Private	Limited)

RISHABH

Head Office: F-31, MIDC, Satpur, Nashik-422007, India | Regd. office: A-54, MIDC, Andheri (E), Mumbai-400093, India. Tel: +91 253 2202099/028/008 | e-mail: marketing@rishabh.co.in

web: www.rishabh.co.in | GSTN: 27AAACR222801Z2 | CIN: L31100MH1982PLC028406

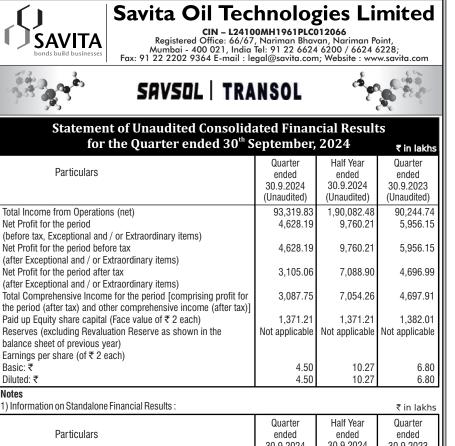
EXTRACT OF UNAUDITED CONSOLIDATED FINANCIAL RESULTS FOR THE QUARTER AND HALF YEAR ENDED SEPTEMBER 30, 2024

(INR Million, except earnings per share)							
			C	onsolidated			
	(Quarter Enc	led	Half Yea	Year Ended (Audited)		
Particulars		(Unaudited	i) (t	(Unau			
	Sept. 30, 2024	June 30, 2024	Sept. 30, 2023	Sept. 30, 2024	Sept. 30, 2023	March 31, 2024	
Total Income from Operations (net)	1,823.59	1,693.45	1,800.65	3,517.04	3,525.32	6,897.46	
Net Profit / (Loss) for the period before Tax (before Exceptional and/or Extraordinary items)*	55.02	46.19	253.46	101.21	366.49	510.63	
Net Profit / (Loss) for period before tax	E4.07	46.16	050.05	101 10	200 45	510.48	
(after Exceptional &/or Extraordinary item)	54.97	40.10	203.30	101.13	300.45	510.46	
Net Profit / (Loss) for period after tax	20 OE	22.00	000 10	70.04	200 77	398.94	
(after Exceptional & /or Extraordinary items)	30.00	32.09	222.12	70.94	302.77	390.94	
Total Comprehensive Income for the period [Comprising Profit / (Loss) for the period (after tax) and Other Comprehensive Income (after tax)]	196.15	(7.29)	83.57	188.86	312.37	614.92	
Paid- up Equity Share Capital (Face value of Rs. 10/- each [#])	382.19	382.19	379.61	382.19	379.61	382.05	
Earnings Per Share (Face Value of Rs. 10/- each) (for continuing and discontinued operations)**-							
1. Basic:	1.08	0.95	5.83	2.03	7.97	10.71	
2. Diluted:	1.07	0.95	5.79	2.02	7.91	10.61	
	Total Income from Operations (net) Net Profit / (Loss) for the period before Tax (before Exceptional and/or Extraordinary items)* Net Profit / (Loss) for period before tax (after Exceptional &/or Extraordinary items) Net Profit / (Loss) for period after tax (after Exceptional &/or Extraordinary items) Total Comprehensive Income for the period [Comprising Profit / (Loss) for the period (after tax) and Other Comprehensive Income (after tax)] Paid- up Equity Share Capital (Face value of Rs. 10/- each") Earnings Per Share (Face Value of Rs. 10/- each) (for continuing and discontinued operations)**- 1. Basic:	Particulars Sept. 30, 2024 Total Income from Operations (net) 1,823.59 Net Profit / (Loss) for the period before Tax (before Exceptional and/or Extraordinary items)* 55.02 Net Profit / (Loss) for period before tax (after Exceptional &/or Extraordinary items) 54.97 Net Profit / (Loss) for period after tax (after Exceptional &/or Extraordinary items) 38.85 Total Comprehensive Income for the period [Comprising Profit / (Loss) for the period (after tax) and Other Comprehensive Income (after tax)] 196.15 Paid- up Equity Share Capital (Face value of Rs. 10/- each") 382.19 Earnings Per Share (Face Value of Rs. 10/- each) (for continuing and discontinued operations)**- 1.08	Particulars(Unaudited)Sept. 30, 2024June 30, 2024Total Income from Operations (net)1,823.59Net Profit / (Loss) for the period before Tax (before Exceptional and/or Extraordinary items)*55.0246.19Net Profit / (Loss) for period before tax (after Exceptional &/or Extraordinary items)54.9746.16Net Profit / (Loss) for period after tax (after Exceptional &/or Extraordinary items)38.8532.09Total Comprehensive Income for the period (Comprising Profit / (Loss) for the period (after tax) and Other Comprehensive Income (after tax)]196.15Paid- up Equity Share Capital (Face value of Rs. 10/- each")382.19Earnings Per Share (Face Value of Rs. 10/- each) (for continuing and discontinued operations)**-1.080.95	Particulars Construction Total Income from Operations (net) 1,823.59 June 30, 2024 203 204	Consolidated Consolidated Quarter Ended Half Yea Consolidated Guarter Ended Half Yea Quarter Ended Quarter Ended Half Yea Consolidated Quarter Ended Mathematicaling for four Conspan="2">Quarter Ended		


Notes: 1) These unaudited Consolidated Financial results have been reviewed by the Audit Committee and approved by the Board of Directors of the Holding Company at its Meeting held on November 12, 2024.

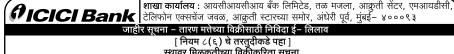
2) The above Statement has been prepared in accordance with the Indian Accounting Standards notified under Section 133 of the Companies Act 2013, as amended, read with relevant rules thereunder and in terms of Regulation 33 of the SEBI (Listing Obligation and Disclosure Requirements), 2015 as amended. 3) Standalone information

				5	Standalone		
S.		(Quarter End	led	Half Yea	Year Ended	
No.	Particulars		(Unaudite	d)	(Unau	(Audited)	
		Sept. 30, 2024	June 30, 2024	Sept. 30, 2023	Sept. 30, 2024	Sept. 30, 2023	March 31, 2024
1	Revenue from operations	588.69	526.85	628.88	1,115.55	1,196.85	2,245.70
2	Profit Before Tax	86.90	55.86	134.66	142.75	255.92	409.34
3	Net Profit after Tax for the period	68.20	37.11	101.58	105.30	192.06	323.84
4	Other Comprehensive Income/(Losses)	(1.11)	(1.11)	(0.11)	(2.21)	(0.30)	(4.44)
5	Total Comprehensive Income	67.09	36.00	101.47	103.09	191.76	319.40
	he above is an extract of the detailed format of the Un						
	ck Exchanges under Regulation 33 of the SEBI (Listing						
	nats of the same are available on the website of the St	ock Exchan	ge(s) at ww	/w.bseindia	com & ww	w.nseindia.	com and the
	npany at www.rishabh.co.in.						
	he statutory auditors have carried out limited review of	the financia	l results of t	he Compan	y for the qua	arter and ha	lf year ended
Sep	tember 30, 2024 (with unmodified opinion).			For	Rishabh In:	struments	l imited
						Sd/-	
	Place: Nashik					ra J Goliva	
	Date: November 12, 2024					e Chairma	



मुंबई, बुधवार, १३ नोव्हेंबर २०२४





जाहार सूंट्रना – तार्थ्य मत्वच्या विक्रासाठी नाव्या विक्रास विक्रासाठी नाव्या विक्रासाठी नाव संवित्रासान्य नात्या विक्रासा विक्रासाठी नाव्या विक्रासाठी नाव्या वेत्या ताव्या आय सीठाया वेक्रा विक्रासाठी नाव केडीटर यांव्याके नाव्या तिक्रासाठी नाव्या साठासा प्रत्यासाठी वार्या वेत्राती वार्या विक्रासाठी नाव्या वात्या ता कोही नाव्याको नाव्या तिक्रासा त्याती आस्ताताया आयसीआया बंक तित्या वार्यात वेत्यात आले आहेत.

_	हाजय आह्र , ज आहत आह्र आण त. कर्जदाराचे / सह- कर्जदाराचे / हमीदाराचे नाव / कर्ज खाते क्रमांक	काही असल्यास ज्ञात बोजासह तारण मत्तेचा तपशील		आरक्षित मूल्य (₹) इसारा अनामूत ठेव ₹	मालमत्तेच्या परीक्षणची तारीख आणि वेळ	तारीख आणि वेळ
<u>(</u>	(वी) मे. डीपी असोसिएट्स (कर्जदाराचे)/ श्री दविंदर सिंग किरपालसिंग अरोरा श्रीमती मनजीतकौर दविंदर सिंग अरोरा श्री समरजीत देविंदर सिंग अरोरा (जामीनदार/गहाणखत) कर्ज खाते क्रमांक- 020305500704/ 02035500009	(सी) फलॅंट क्र. ३०३, तिसरा मजला, ड्रीम होम्स, गौरीपाडा, कल्याण पश्चिम, स्व्हें क्र. १३, हिसा क्र. ०१, गाव गौरीपाडा, तालुका कल्याण, जिल्हा ठाणे, महाराष्ट्र– ४२१३०१ मोजमापित क्षेत्र– ३९२.८८ चौरस फूट	(डी) 020305500704 ₹ 4,३,१९,६२४.१४/- 02035500009 ₹ 9,०६,३३०.६७/- (ऑक्टोबर ०३,२०२४ पर्यंत)	(ई) ₹३,००, ०००/- ₹ ३,३०, ०००/-	(एफ) डिसेंबर २२, २०२४ सकाळी ११:०० ते दुपारी ०२:००पर्यंत	सकाळी ११:०० पासन

काण	:	मुंबई	.,	-		

SPICE ISL	ANDS	INDUSTRIES	LIMITED
	(Carlian knawn	na Cinica Islanda Annarala I td)	

		-					(₹ in Lakhs)		
SR.			Quarter Ende	d	Ha	f Yearly	Year	Ended	
NO.	PARTICULARS	30.09.2024	30.06.2024	30.09.2023	30.09.2024	30.09.2023	31.03.2023	31.03.2024	
		UnAudited	UnAudited	UnAudited	UnAudited	UnAudited	Audited	Audited	
1	Income								
	Revenue from operations	10.03	24.37	12.50	34.40	32.17	85.88	89.81	
	Other Income	6.48	0.00	7.55	6.48	8.76	22.08	43.17	
		16.51	24.37	20.05	40.88	40.93	107.96	132.98	
2	Expenses								
	Cost of materials consumed	5.57	0.00	0	5.57	0.00	48.96		
	Purchase of stock in trade				0.58				
	Change in inventories of finished goods, stock in trade	0.00	0.00	0	0.00	0.00	-		
	Employee benefit expenses	3.61	2.18	0.75	5.79	1.50	3.80	4.26	
	Finance costs	1.64	1.57	1.59	3.21	3.15	6.00	6.37	
	Depreciation and amortisation	-0.57	2.95	0.81	2.38	1.67	4.28	3.97	
	Other Expenses	35.37	11.54	8.49	46.91	21.20	55.17	86.52	
	Total Expenses	46.21	18.24	11.64	64.45	27.52	118.21	101.12	
	Profit/(Loss) before exceptional items	-29.69	6.13	8.41	-23.56	13.41	(10.25)	31.86	



Registered Office : Knowledge House, Shyam Nagar, Off. Jogeshwari - Vikhroli Link Road, Jogeshwari East, Mumbai - 400060 Email :info.fmnl@futuregroup.in, website :www.fmn.co.in

EXTRACT OF UNAUDITED FINANCIAL RESULTS FOR THE QUARTER AND SIX MONTHS ENDED SEPTEMBER 30, 2024

(Rs. In Lakhs) Except EPS												
			-	STANDALONE		-	CONSOLIDATED					
Sr. No	Particulars	Quarter Ended (Unaudited)	Quarter Ended (Unaudited)	Quarter Ended (Unaudited)	Six Months Ended (Unaudited)	Year Ended (Audited)	Quarter Ended (Unaudited)	Quarter Ended (Unaudited)	Quarter Ended (Unaudited)	Six Months Ended (Unaudited)	Year Ended (Audited)	
		September 30, 2024	June 30, 2024	September 30, 2023	September 30, 2024	March 31, 2024	September 30, 2024	June 30, 2024	September 30, 2023	September 30, 2024	March 31, 2024	
1	Total Income from Operations	2,369.53	2,210.85	2,148.98	4,580.38	8,287.98	2,616.08	2,456.76	2,413.28	5,072.84	9,303.26	
2	Net Profit / (Loss) for the period (before Tax,											
	Exceptional and/or Extraordinary items#)	851.44	743.03	(1,566.96)	1,594.48	628.44	730.51	735.93	(1,451.13)	1,466.44	391.60	
3	Net Profit / (Loss) for the period before tax											
	(after Exceptional and/or Extraordinary items#)	851.44	8,349.27	(1,566.96)	9,200.71	628.44	730.51	8,342.16	(1,451.13)	9,072.67	391.60	
4	Net Profit / (Loss) for the period after tax											
	(after Exceptional and/or Extraordinary items#)	731.42	8,234.43	(1,668.70)	8,965.84	(580.05)	607.48	8,223.36	(1,564.89)	8,830.84	(820.11)	
5	Total Comprehensive Income for the period											
	[Comprising Profit / (Loss) for the period (after tax)											
	and Other Comprehensive Income (after tax)]	731.42	8,234.43	(1,668.70)	8,965.84	(663.32)	607.48	8,223.36	(1,564.89)	8,830.84	(903.38)	
6	Equity Share Capital	5,754.44	5,754.44	5,754.44	5,754.44	5,754.44	5,754.44	5,754.44	5,754.44	5,754.44	5,754.44	
7	Reserves (excluding Revaluation Reserve) as shown in the Audited Balance Sheet											
	of the previous year	-	-		-	(2,267.15)	-	-	-	-	(3,522.04)	
8	Earnings Per Share (of Rs 10/- each)					, ,						
	(not annualised)											
	1. Basic:	1.27	14.31	(2.90)	15.58	(1.01)	1.14	14.34	(2.65)	15.49	(1.08)	
	2. Diluted:	1.27	14.31	(2.90)	15.58	(1.01)	1.14	14.34	(2.65)	15.49	(1.08)	
 Note: a) The above is an extract of the detailed format of Quarterly and six month ended September 30, 2024 Financial Results filed with the Stock Exchanges under Regulation 33 of SEBI (Listing Obligations and Disclosure Requirements) Regulations, 2015. The full Financial Results are available on the websites of Stock Exchange(s) (www.bseindia.com and www.nseindia.com) and the website of the Company at www.fmn.co.in. b) # - Exceptional and/or Extraordinary items adjusted in the Statement of Profit and Loss in accordance with Ind-AS Rules /AS Rules, whichever is applicable. 												

By Order For Future Market Networks Limited

Sd

Shreesh Misra Whole Time Director

नव 🌡 शोक्त

DIN: 01641532

प्रपत्र सी-२

(संकेतस्थळ, वर्तमानपत्र, दुरदर्शन यामध्ये प्रसिध्द करण्यासाठी राजकीय पक्षांकरिता)

पक्षाने उभ्या केलेल्या उमेदवारांच्या गुन्हेगारी पूर्वचरित्राबद्दलचे घोषणपत्र:

(माननीय सर्वोच्च न्यायालयाने रिट विनंती अर्ज (नागरी) क्रमांक २०११ या ५३६ (पब्लिक इंटरेस्ट फाउंडेशन आणि इतर वि. युनियन ऑफ इंडिया आणि इतर) या प्रकरणी दिनांक २५ सप्टेंबर २०१८ रोजी दिलेल्या न्यायनिर्णयानुसार.)

राजकीय पक्षाचे नाव : नॅशनॅलिस्ट कॉंग्रेस पार्टी - शरदचंद्र पवार

निवडणुकीचे नाव : सार्वत्रिक निवडणुक विधानसभा २०२४

राज्याचे/संघराज्य क्षेत्राचे नाव : महाराष्ट्र राज्य

Date : Novemebr 12, 2024

Place : Mumbai

ऑनलाईन लिलाव वेबसाईट- (URL Link-https://disposalhub.com) मे. नेक्सझेन सोल्यूशन्स प्रायव्हेट लिमिटेड या ई-लिलाव एजन्सीच्या वेबसाईटवर आयोजित करण्यात येईल. तारणदार/नोटीसी यांना डिसेंबर १८, २०२४ रोजी संध्याकाळी ०५.०० वाजणेपूर्वी एकूण थकबाकी आणि पुढील व्याजासह रक्कम परतफेड करण्याची संधी देण्यात येत आहे. अन्यथा सदर ताराण मालमत्तावरील परिशिष्टाप्रमाणे विक्री करूपया ते येईल. संभाव्य बोलीदारांनी बयाणा रक्कम (ईएमडी) आयसीआयसीआय बैंक लिमिटेड, लेवल ३-५, ७४ टेकनो पार्क, सीप्झ गेट क्रमांक ०२ समोर, मरोल एमआयडीसी, अंधेरी पूर्व, मुंबई- ४०००९३ यांचेकडे डीमांड ड्राफ्ट (डीडी) (कॉलम ई पहा) डिसेंबर १८, २०२४ रोजी संध्याकाळी ०५.०० वाजणेपूर्वी संदर करावी आणि त्यानंतर त्यांनी त्यांचा प्रस्ताव फक्त वर नमूद वेबसाईटमार्फत डिसेंबर १८, २०२४ रोजी संध्याकाळी ०५.०० वाजणेपूर्वी संदर करावी आणि त्यानंतर त्यांनी त्यांचा प्रस्ताव फक्त वर नमूद वेबसाईटमार्फत डिसेंबर १८, २०२४ रोजी संध्याकाळी ०५.०० वाजणेपूर्वी संदर करावी आणि त्यानंतर त्यांनी त्यांचा प्रस्ताव फक्त वर नमूद वेबसाईटमार्फत डिसेंबर १८, २०२४ रोजी संध्याकाळी ०५.००	अ. क. (१)	क. संघाचे नाव (४)		फौजदारी अपराधांकरिता दोषसिध्द ठरविलेल्या प्रकरणांबद्दलचा तपशील (५)				
जर संभोव्य बोलीदारांना वेबसाईटमार्फत त्यांचे प्रस्ताव सादर करणे शक्य नसल्यास, स्वाक्षरीकृत निविदा दस्तावेजाची प्रत आयसीआयसीआय बँक लिमिटेड, लेवल ३-५, ७४ टेकनो पार्क, सीख गेट क्रमांक ०२ समोर, मरोल एमआयडीसी, अंधेरी पूर्व, मुंबई- ४०००९३ येथे डिसेंबर १८, २०२४ रोजी संध्याकाळी ५.०० वाजणेपूर्वी सादर करता येतील. बयाणा रक्कम राष्ट्रीयकृत न्वींकृत बैंककडील डीडी/पीओ ''आयसीआयसीआय बॅंक लिमिटेड' 'यांच्या नावे मुंबई येथे देय सादर करता. पाहणीसंबंधित, ई-लिलावाच्या शर्ती व अटी किंवा निविदा सादर करण्याशी संबंधित कोणत्याही खुलशाकरिता कृपया संपर्क आयसीआयसीआय बॅंक कर्मचारी फोन नंबर ७७३०४९१५५९४ / ८८७९७७०३०६ / ८१०४५४८०३१ / ९००४३९२४१६ वर संपर्क करा. कृपया नोंद घ्यावी की मार्केटिंग एजन्सी १. मे. नेक्सझेन सोलयुशन्स प्रायखेट लिमिटेड, २. ऑजीओ ॲसेट मॅनेजमेंट प्रायव्हेट लिमिटेड, ३. मंटेक्स नेट प्रायव्हेट लिमिटेड यांनादेखील सदर मालमत्तेच्या विक्री सुविधेसाठी नेमण्यात आले आहे. कोणतेही कारण न देता कोणतीही किंवा सर्व बोली स्विकाणे किंवा नाकारणेचा अधिकार प्रायक्ते अर्थको डा. वेक्रिती नेम्प्यात स्तान केणतीही किंवा सर्व बोली स्विकारणे किंवा नाकारणेचा अधिकार प्रायिकृत अजिको उसे स्वर्म कर कोणतेही कारण न देता कोणतीही किंवा सर्व बोली स्विकारणे किंवा नाकारणेचा अधिकार प्रायिकृत अधिकान्यांकडे राखीव आहे. विक्रीच्या विस्तृत शर्ती व अर्टी करिता कृपया मेटा www.icicibank.com/n4p4s				न्यालयाचे नाव प्रकरण क्रमांक व प्रकरणाची (प्रकरणांची) सद्यःस्थिती	संबंधित अधिनियमांची कल्रमे व अपराधाचे (अपराधांचे) संक्षिप्त वर्णन	न्यायालया चे नाव व आदेशाचा (आदेशांचे) संक्षिप्त वर्णन	अपराधाचे (अपराधांचे) संक्षिप्त वर्णन व ठोठावलेली शिक्षा	जास्तीत जास्त ठोठावलेली शिक्षा
दिनांक : नोव्हेंबर १३, २०२४ ठिकाण : मुंबई SPICE ISLANDS INDUSTRIES LIMITED (Earlier known as Spice Islands Apparels Ltd.) Regd.Office: Unit 3043-3048, 3 st Floor, Bhandup Industrial Estate Pannalal Silk Mills Compd, L.B.S Marg, Bhandup (W), Mumbai-400078 □ Phone: +91-22-6740 0800, □ Website: www.spiceislandsapparelslimited.com □ CIN:CIN:L11045MH1988PLC050197 Statement of UnAudited Financial Results For the Quarter Ended September , 30, 2024 Prepared in compliance with the Indian Accounting Standards(Ind-AS) (₹ in Lakhs)	- 2	२४५- माढा	अभिजीत धनंजय पाटील	मा. ना. उच्च न्यायाऌय, मुंबई फौजदारी अर्ज क्र. १४६ / २००९ दि.०७.०२.२००९	भारतीय दंड संहितेचे कलम ३९५, ३६३, ३६२, ३४१, ३२३, १४३, १४७, १४८,१४९,५०४,५०६ सत्र खटला क्रमांक २६/२००७ मध्ये पंढरपुर येथील सत्र न्यायालयाने सर्व आरोपींची दिनांक २४.०३.२००८ रोजी निर्दोष मुक्तता केली आहे. त्या विरोधात सरकार पक्षाने मा.ना. उच्च न्यायालय मुंबई येथे अपील् कुमांक १४६/२००९ हे	लगु नाही	लगु नाही	लगु नाही
SR. NO. PARTICULARS Uarter Ended Tail Tear Tear Tail Tear Tear Tail Tear <th></th> <th></th> <th></th> <th></th> <th>प्रकरण दाखल केले असून प्रकरण न्यायप्रविष्ठ आहे. मौजे देगाव येथुन सरपंचाचे अपहरण करून नेणे, डांबुन ठेवणे व मारहाण केली म्हणुन आरोपीं विरूध्द फिर्याद दाखल केली होती.</th> <th></th> <th></th> <th></th>					प्रकरण दाखल केले असून प्रकरण न्यायप्रविष्ठ आहे. मौजे देगाव येथुन सरपंचाचे अपहरण करून नेणे, डांबुन ठेवणे व मारहाण केली म्हणुन आरोपीं विरूध्द फिर्याद दाखल केली होती.			
Change in inventories of finished goods, stock in trade 0.00 0.00 0 0.00 0.00 0.00 - <					भारतीय दंड संहितेचे कलम ३७९,४२०,४६५,४६७,४६८,४७१, ३४ पर्यावरण संरक्षण अधिनीयम चे कलम १५ . आरोपींनी संगनमताने भीमानदीपात्रात चिंचोली भोसे येथे अनधिकृतपणे गौण खनिजाचे उत्खनन करून त्याची बनावट पावती तयार करून रू. ८,४२०/– किमतीची बनावट पावती बनवून तो किमती दस्तऐवज आहे असे भासवुन शासनाची फसवणूक केली असा आरोप आहे सदरील प्रकरण न्यायप्रविष्ट आहे.	लगु नाही	लगु नाही	लगु नाही
B Items that will be reclassified to profit or loss. a. a. b.					भारतीय दंड संहितेचे कलम ३४१, १८८, १६९, २७० आपत्ती व्यवस्थापन अधिनीयम चे कलम ५१ ब साथरोग अधिनीयम चे कलम २,३,४ मुंबई पोलीस अधिनीयम चे कलम १३५. एम.एस.ई.बी. चे विरोधात वीजबिल भरणार नाही लाईट आल्याशिवाय उठणार नाही अशा प्रकारे घोषणाबाजी केली, मा. जिल्हा अधिकारी सोलापुर यांचा पाच व त्यापेक्षा अधिक लोक एकत्र येऊ नयेत तसेच तोंडाला मास्क न लावता बाहेर येउ नये असा आदेश असतानासुध्दा भोसेपाटी चौकात राष्ट्रीय महामार्गाच्या मधोमध बसून महामार्ग वाहनांची अडवणुक केली व पोलीस अधिकारी यांनी दिलेल्या नोटीसचे उल्लंघन केले असा आरोप आहे सदरचे प्रकरण न्यायप्रविष्ट आहे.	लगु नाही	लगु नाही	लगु नाही
Non-Current Tax Assets 14.12 7.63 9.64 Provisions 3.14 3.84 3.14 Deferred tax assets (Net) 0.88 67.42 67.42 67.42 15.14 66.34 15.14 Other non-current assets 145.73 136.15 98.65 Financial liabilities 175.74 62.50 Inventories - <td></td> <td></td> <td></td> <td></td> <td>भारतीय दंड संहितेचे कलम ४०६, ४२०, ४२१ व ३४ श्री विठ्ठल सहकारी साखर कारखाना लि वेणुनगर च्या संचालक मंडळाने राज्य सहकारी बॅकेच्या माल तारण कर्जापोटी अपेक्षीत गाळप हाऊनसुध्दा बॅकेचे देय रक्कम भरणा केलेली नाही. संचालक मंडळाने बॅकेची फसवणुक केली आहे असा आरोप आहे. पंढरपुर तालुका पोलीस स्टेशन गु.रं.नं. ३२/२०२४ नुसार प्रकरण तपासावर आहे. मा. उच्च न्यायालय मुंबई येथे सदरील नोंद केलेला गुन्हा रद्द करणेसाठी क्रिमीनल अर्ज क्रमांक २६१/२०२४ प्रकरण दाखल असून न्यायप्रविष्ट आहे.</td> <td>लगु नाही</td> <td>लगु नाही</td> <td>लगु नाही</td>					भारतीय दंड संहितेचे कलम ४०६, ४२०, ४२१ व ३४ श्री विठ्ठल सहकारी साखर कारखाना लि वेणुनगर च्या संचालक मंडळाने राज्य सहकारी बॅकेच्या माल तारण कर्जापोटी अपेक्षीत गाळप हाऊनसुध्दा बॅकेचे देय रक्कम भरणा केलेली नाही. संचालक मंडळाने बॅकेची फसवणुक केली आहे असा आरोप आहे. पंढरपुर तालुका पोलीस स्टेशन गु.रं.नं. ३२/२०२४ नुसार प्रकरण तपासावर आहे. मा. उच्च न्यायालय मुंबई येथे सदरील नोंद केलेला गुन्हा रद्द करणेसाठी क्रिमीनल अर्ज क्रमांक २६१/२०२४ प्रकरण दाखल असून न्यायप्रविष्ट आहे.	लगु नाही	लगु नाही	लगु नाही
 Segments, of Hospitability business. As such no further disclosures are required Previous period figures have been regrouped/rearranged wherever considered necessary to conform to the present presentation. Apart from Hospitability business, the company is negotiating with the probable customers to rent out its EV scooters for their day to day logistic needs, and once operational regular revenue expected to be generated within this year end. Accordingly, the accompany ing Company's financial statements have been prepared assuming that the Company will continue as a going concern which contemplates ther ealization of assets and the settlement of liabilities in the normal course of business. Accordingly, the financial statement has been prepared on a going concern basis Deprecation Includes reversal of excess depreciation provided earlier For and on behalf of the board of Director of SPICE ISLANDS INDUSTIRES LTD (earlier known as Spice islands Apparels Ltd.) Place : Mumbai Date 12" November, 2024 					Party-Schoner	नाव व पदनाम	š)	वाक्षरी टर्टी -शरदचंद्र पवार