

Fortis Healthcare Limited

Tower-A, Unitech Business Park, Block-F, South City 1, Sector – 41, Gurgaon,

Haryana – 122 001 (India)

Tel : 0124 492 1033 Fax : 0124 492 1041

Emergency: 105010

Email : secretarial@fortishealthcare.com

Website : www.fortishealthcare.com

February 07, 2025

FHL/SEC/2024-25

The National Stock Exchange of India Ltd. BSE Limited
Scrip Symbol: FORTIS Scrip Code:532843

Sub: <u>Press Release and Earnings Presentation under Regulation 30 of SEBI (Listing Obligations & Disclosure Requirements) Regulations, 2015</u>

Dear Madam/Sir,

Pursuant to the provisions of Regulation 30 of SEBI (Listing Obligations and Disclosure Requirements) Regulation, 2015, please find enclosed herewith the press release and earnings presentation for the quarter and period ended on December 31, 2024.

The date and time of occurrence of event is February 07, 2025 at 1740 Hours.

This is for your information and records.

Thanking you, Yours Sincerely, For Fortis Healthcare Limited

Satyendra Chauhan Company Secretary & Compliance Officer M. No. – A14783 Encl: as above



Fortis Healthcare announces Q3 FY25 Financial Results

Consolidated Revenues increase 14.8% to INR 1,928 Cr; Operating EBITDA up 32.0% to INR 375 Cr, 19.4% Margin (vs Q3FY24 at 16.9%)

Hospital Business Revenues increase 16.8% to INR 1,623 Cr; Operating EBITDA up 29.8% to INR 325 Cr, 20.0% Margin (vs Q3FY24 at 18.0%)

Company consolidates its stake in Agilus Diagnostics Limited from 57.68% to 89.20%

Gurugram, February 07, 2025: Fortis Healthcare Ltd. ("Fortis" or the "Company"), amongst India's leading healthcare delivery companies, today announced its unaudited consolidated financial results for the quarter and nine months ended December 31, 2024.

Financial Snapshot

Consolidated (INR Cr)	Q3FY24	Q3FY25	% Change YoY	9MFY24	9MFY25	% Change YoY
Revenue	1,680	1,928	14.8%	5,107	5,776	13.1%
Operating EBITDA	284	375	32.0%	887	1,152	30.0%
Operating EBITDA Margin	16.9%	19.4%		17.4%	20.0%	
Profit Before Tax (Before exceptional item)	175	256	45.7%	574	806	40.5%
Profit After Tax*	134	254	89.5%	442	621	40.6%
Profit After Tax after Minority Interest and Share in Associates*	135	248	84.1%	420	590	40.5%
Earnings per share (EPS)	1.78	3.28		5.57	7.82	

^{*}PAT includes an exceptional gain of INR 23.5 Cr pertaining to the divestment of the Richmond Road, Bangalore facility in December 2024 and INR 0.3 Cr related to reversal of allowance on interest accrued in Q3FY25 and INR 7.7 Cr in Q3FY24 which pertains to reversal of impairment in an associate Company

Hospital Business (INR Cr)	Q3FY24	Q3FY25	% Change YoY	9MFY24	9MFY25	% Change YoY
Revenue	1,389	1,623	16.8%	4,196	4,827	15.0%
Operating EBITDA	251	325	29.8%	725	967	33.4%
Operating EBITDA Margin	18.0%	20.0%		17.3%	20.0%	

Diagnostic Business (INR Cr)	Q3FY24	Q3FY25	% Change YoY	9MFY24	9MFY25	% Change YoY
Revenue (net)	290	305	5.2%	911	948	4.1%
Operating EBITDA	33	49	48.8%	162	185	14.3%
Operating EBITDA Margin	11.4%	16.2%		17.8%	19.5%	

1



Q3 FY25 Financial Highlights

- Q3FY25 consolidated revenues were at INR 1,928.3 Cr, up 14.8% versus Q3FY24.
 The operating margins for the quarter were 19.4%, versus 16.9% in the corresponding previous period.
- Q3FY25 hospital business revenues grew 16.8% to INR 1,623.1 Cr as compared to INR 1,389.5 Cr in Q3FY24. Operating margins stood at 20.0% for the period versus 18.0% in the corresponding previous period.
- Q3FY25 diagnostic business net revenue were at INR 305.2 Cr versus INR 290.2 Cr in Q3FY24. Operating margins stood at 16.2% for the period versus 11.4% in the corresponding previous period. Excluding one offs, the operating EBITDA margins stood at 23.9% versus 20.8% in Q3 FY24.

Balance Sheet

 The Company's net debt as of 31st December 2024 stood at INR 644 Cr with a Net Debt to EBITDA of 0.41x as compared to the 0.45x as on 31st December 2023 (basis Q3 annualized EBITDA). Net debt to equity was at 0.07x versus 0.06x as on 31st December 2023.

HOSPITAL BUSINESS HIGHLIGHTS

KPIs	Q3 FY25	Q3 FY24	9M FY24	9M FY25
Occupancy	67%	64%	65%	69%
ARPOB (INR/Cr p.a.)	2.45	2.23	2.19	2.40
ALOS (Days)	4.20	4.32	4.24	4.19

- Revenue growth in the hospital business for the quarter was led by an increase in ARPOB of 9.9% and a growth of 6.2% in occupied beds compared to Q3FY24.
- International Patient revenues grew 17% to INR 132 Cr in Q3FY25 vs INR 113 Cr in Q3FY24. The business contributed 7.7% to overall hospital business revenues, similar the corresponding previous period.
- Key surgical procedure volumes performed across some of our focus specialties such as Neuro Sciences and Robotic Surgeries increased by 23% and 77% YoY.
- Revenues from digital channels viz website, mobile application and digital campaigns witnessed a 36.2% YoY growth. Digital revenues contributed 29.9% to overall hospital revenues versus 25.7% in Q3FY24.
- Continuing with the portfolio rationalization strategy, the company divested business operations of Richmond Road facility, Bangalore in December 2024. This is the third facility divested by the company after the divestment of Malar facility (Feb'24) and Vadapalani facility (Jul'23) in Chennai.

February 07, 2025



DIAGNOSTICS BUSINESS HIGHLIGHTS

- Q3FY25 diagnostic business gross revenue were at INR 342.3 Cr compared to INR 330.7 Cr in Q3FY24. Operating EBITDA margins (basis gross revenues) stood at 14.4% versus 10.0% in Q3FY24. Excluding one offs, the operating EBITDA margins stood at 21.3% versus 18.3% in Q3 FY24.
- Continuing with its network expansion strategy, primarily the addition of new customer touch points (CTPs); Total CTPs as on 31st December 2024 stood at 4,126.
- In Q3 FY25, Agilus conducted ~10.29 Mn tests versus ~9.85 Mn tests in Q3 FY24.
- The preventive portfolio revenues in Agilus' overall revenues grew 17% in Q3FY25.

Commenting on the results for the quarter, Dr Ashutosh Raghuvanshi, MD and CEO, Fortis Healthcare stated, "We have continued our positive momentum in Q3 with the hospital business contributing approximately 84% to our consolidated revenue and 87% to our consolidated EBITDA. As part of the Company's portfolio rationalization strategy, we divested business operations of Richmond Road Hospital, Bangalore in December 2024. This divestment supports our focus on improving overall profitability and margins. Leveraging our robust balance sheet, we continue to actively pursue further inorganic growth opportunities in our focus geographic clusters."

He further added "Revenue from focus specialties comprising Oncology, Neurosciences, Cardiac Sciences, Gastroenterology, Orthopedics and Renal Sciences contributed 62% to overall hospital business revenues. Among our key specialties, Oncology grew by a strong 30% led by growth of 44% in Hematology and Bone Marrow Transplant, compared to the same period last year. On the diagnostics business, we consolidated our stake by acquiring 31.5% stake from the PE investors, with the Company now holding 89.2% shareholding in Agilus. The diagnostics business performance continues to recover, with an EBITDA margin (excluding one offs) of 21.3%, compared to 18.3% in Q3FY24. However, the business is still impacted by rebranding expenses which we expect will taper off towards the end of the fiscal".

About Fortis Healthcare Limited: Fortis Healthcare Limited is a leading integrated healthcare delivery service provider in India. The healthcare verticals of the company primarily comprise hospitals, diagnostics and day care specialty facilities. Currently, the company operates 27 healthcare facilities (including JVs and O&M facilities). The Company's network comprises approximately 4,700 operational beds (including O&M beds) and 405 diagnostics labs.

DISCLAIMER

This press release may contain forward-looking statements based on the currently held beliefs and assumptions of the management of the Company, which are expressed in good faith and, in their opinion, reasonable. Forward-looking statements involve known and unknown risks, uncertainties and other factors, which may cause the actual results, financial condition, performance, or achievements of the Company results, to differ materially from the results, financial condition, performance or achievements expressed or implied by such forward-looking statements. Given these risks, uncertainties and other factors, recipients of this press release are cautioned not to place undue reliance on these forward-looking statements. The Company assumes no responsibility to publicly amend, modify or revise any forward-looking statements, on the basis of any subsequent development, information or events, or otherwise. The information contained herein is subject to change without notice and past performance is not indicative of future results. The Company may alter, modify or otherwise change in any manner the content of this press release, without obligation to notify any person of such revision or changes.

For further details please contact: Anurag Kalra / Amit Mahendru Investor Relations +91-9810109253 / +91-9891094323 Fortis Healthcare Limited

Ajey Maharaj Corporate Communication +91-9871798573 Fortis Healthcare Limited

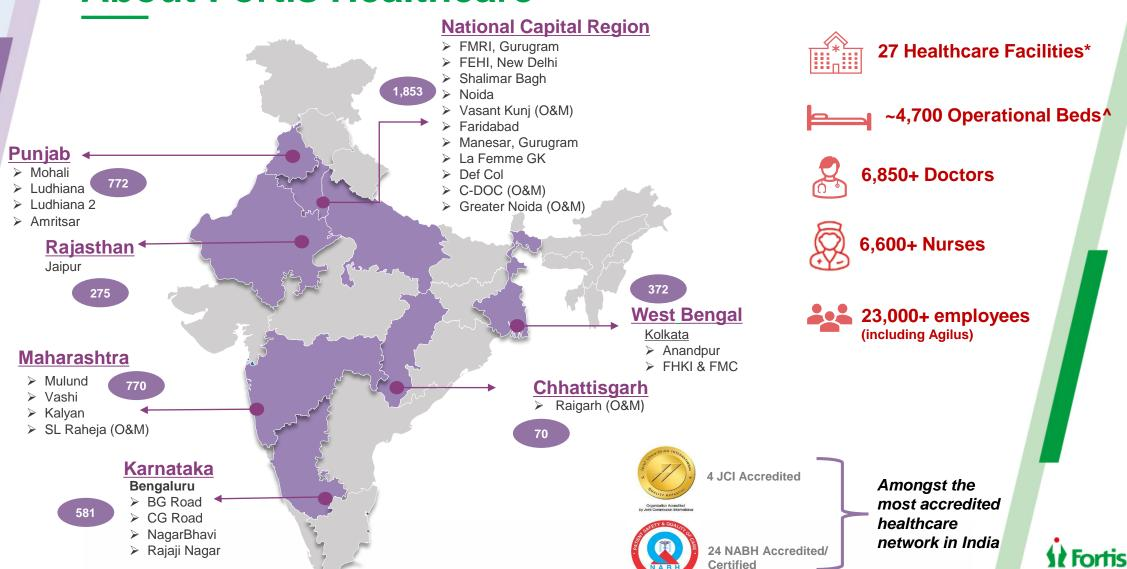




February 07, 2025

FORTIS

About Fortis Healthcare



Beds

Note: *Richmond Road divested in Dec-24

DISCLAIMER

This presentation may not be copied, published, distributed or transmitted. The presentation has been prepared solely by the company.

Any reference in this presentation to "Fortis Healthcare Limited" shall mean, collectively, the Company and its subsidiaries. This presentation has been prepared for informational purposes only. This presentation does not constitute a prospectus, offering circular or offering memorandum and is not an offer or invitation to buy or sell any securities, nor shall part, or all, of this presentation form the basis of, or be relied on in connection with, any contract or investment decision in relation to any securities. Furthermore, this presentation is not and should not be construed as an offer or a solicitation of an offer to buy securities of the company for sale in the United States, India or any other jurisdiction.

Securities may not be offered or sold in the United States absent registration or an exemption from registration. Any public offering in the United States may be made only by means of an offering document that may be obtained from the Company and that will contain detailed information about the Company and its management, as well as financial statements. Any offer or sale of securities in a given jurisdiction is subject to the applicable laws of that jurisdiction.

This presentation contains forward-looking statements based on the currently held beliefs and assumptions of the management of the Company, which are expressed in good faith and, in their opinion, reasonable. Forward-looking statements involve known and unknown risks, uncertainties and other factors, which may cause the actual results, financial condition, performance, or achievements of the Company or industry results, to differ materially from the results, financial condition, performance or achievements expressed or implied by such forward-looking statements. Given these risks, uncertainties and other factors, recipients of this presentation are cautioned not to place undue reliance on these forward-looking statements.

The Company assumes no responsibility to publicly amend, modify or revise any forward-looking statements, on the basis of any subsequent development, information or events, or otherwise. Unless otherwise stated in this presentation, the information contained herein is based on management information and estimates. The information contained herein is subject to change without notice and past performance is not indicative of future results. The Company may alter, modify or otherwise change in any manner the content of this presentation, without obligation to notify any person of such revision or changes.

By attending or assessing this presentation you acknowledge that you will be solely responsible for your own assessment of the market and the market position of the Company and that you will conduct your own analysis and be solely responsible for forming your own view of the potential future performance of the business of the Company.

Neither the delivery of this presentation nor any further discussions of the Company with any of the recipients shall, under any circumstances, create any implication that there has been no change in the affairs of the Company since that date.



AGENDA

- 1. Clinical Excellence at Fortis
- 2. Performance Highlights
 - Earnings and Financial Summary Q3 FY25 and
 9M FY25
- 3. Performance Review Hospital Business
- 4. Performance Review Diagnostics Business
- 5. Appendix





CLINICAL EXCELLENCE AT FORTIS

KEY HIGHLIGHTS

CLINICAL EXCELLENCE

- Fortis Hospital, Gurugram, performed the first-of-its-kind complex portal vein reconstruction by innovatively utilizing the umbilical vein on a 14-year-old child suffering from chronic Budd-Chiari Syndrome, a rare disorder affecting the liver and blood vessels.
- Fortis Hospital, Gurugram, performed specialized endoscopic procedure to treat a rare case of Killian-Jamieson Diverticulum, an upper esophageal disorder, using a cutting-edge modified Per-Oral Endoscopic Myotomy (POEM) technique on a 48-year-old patient.
- Fortis Hospital, Mohali, performed the rare minimally invasive Transcatheter Mitral Valve Replacement (TMVR) procedure on an 81-year-old patient for heart valve replacement, eliminating the need of an for an open heart surgery, reducing pain and recovery time.
- Fortis Hospital, Shalimar Bagh, performed first CAR T-Cell therapy on an elderly patient with relapsed high-grade B-cell lymphoma.



AUGMENTING MEDICAL PROGRAMS

- ➤ Fortis Escorts, Okhla Road, Delhi, launched a next-generation surgical robot, revolutionizing Cardiothoracic & Vascular Surgery (CTVS), Urology, and GI Surgeries. This cutting-edge technology enables minimally invasive procedures with enhanced precision, faster recovery, and reduced complications.
- ➤ Fortis Hospital, Anandapur, Kolkata, inaugurated a 13-bedded Medical Intensive Care Unit (MICU) with particular focus on patients with respiratory illness and is equipped with cutting-edge technology and infrastructure.
- ➤ Fortis Hospital, Shalimar Bagh, Delhi, inaugurated a 10-bedded Liver Transplant ICU, equipped with advanced medical technology and resources to address complex clinical requirements. The ICU is designed to provide the highest standards of care, tailored to the unique needs of liver transplant patients.
- ➤ Fortis Hospital, Gurugram, advanced Vertigo Lab, equipped with cutting-edge diagnostic tools, including Video Nystagmography, Dynamic Visual Acuity, and Subjective Visual Vertical tests, the Vertigo Lab assesses eye movements and detects abnormalities in the vestibular system.







Q3FY25 SNAPSHOT

Consolidated Revenue

1,928 Crores



14.8%

Consolidated Op EBITDA

375 Crores (19.4% Margin)



32.0%

Consolidated PBT¹

256 Crores



45.7%

Consolidated PAT¹

231 Crores



82.2%

Net Debt / (Cash)³

644 Crores

Net Debt to EBITDA^{2,3}

0.41x vs 0.45x

^{1.} Excluding exceptional items

^{2.} Basis Q3FY25 annualized EBITDA; 3. Net Debt as on 31st Dec 2024

9MFY25 SNAPSHOT

Consolidated Revenue

5,776 Crores



13.1%

Consolidated Op EBITDA

1,152 Crores (20.0% Margin)



30.0%

Consolidated PBT¹

806 Crores



40.5%

Consolidated PAT¹

657 Crores



53.1%

Net Debt / (Cash)³

644 Crores

Net Debt to EBITDA^{2,3}

0.41x vs 0.45x

^{1.} Excluding exceptional items

^{2.} Basis Q3FY25 annualized EBITDA; 3. Net Debt as on 31st Dec 2024

Recent Key Updates

Hospital Business

December 2024: Continuing with the portfolio rationalization strategy, the company divested business operations of the Richmond Road facility, Bangalore. This is the third divestment by the company after the divestment of Malar facility (Feb'24) and Vadapalani facility (Jul'23) in Chennai.

Diagnostics Business

December 2024 and January 2025: In December 2024, the company successfully raised INR 1,550 crores through the issuance of Non-Convertible Debentures (NCDs). Leveraging these funds, along with internal accruals, the company consolidated its stake in Agilus Diagnostics Ltd. to 89.20% by acquiring 31.52% from Private Equity investors as on January 2025.

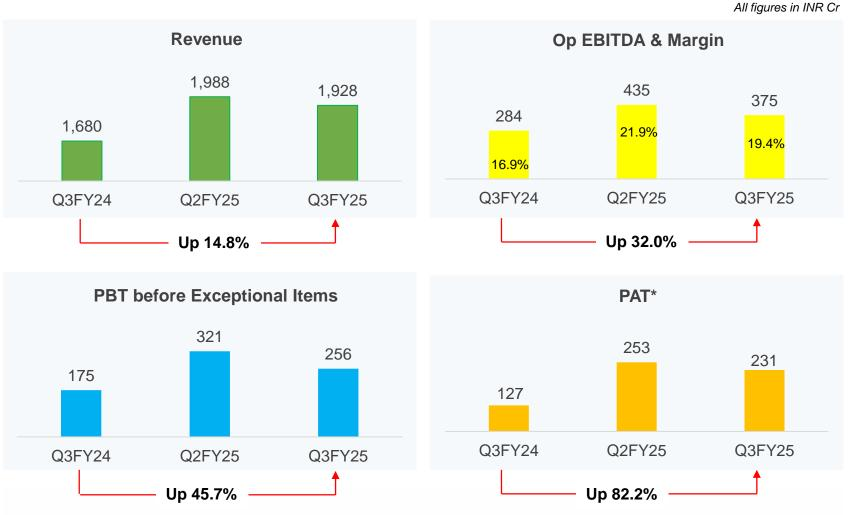


Q3FY25 SNAPSHOT

- Hospital business revenues grew 16.8% to INR 1,623 Cr versus INR 1,389 Cr in Q3FY24
- ➤ Hospital Business Operating EBITDA stood at INR 325 Cr, up 29.8%; while operating margin was at 20.0% versus 18.0% in Q3FY24
- ➤ Q3FY25 hospital business ARPOB was at INR 2.45 Cr per annum vs INR 2.23 Cr in Q3FY24, up 9.9%; Surgical : Non-Surgical mix stood at 58:42, similar to corresponding previous period.
- Occupancy for the quarter stood at 67% versus 64% in Q3FY24
- ➤ The company's diagnostics business reported gross revenues of INR 342.3 Cr versus INR 330.7 Cr in Q3FY24.
- Operating EBITDA Margin of the diagnostics business (basis gross revenues) stood at 14.4% versus 10.0% in Q3FY24.



CONSOLIDATED EARNINGS SUMMARY – Q3FY25



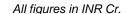
^{*} Q3FY25 PAT excludes exceptional gain of INR 23.5 Cr related to the divestment of the Richmond Road, Bangalore facility in December 2024 and INR 0.3 Cr related to reversal of allowance on interest accrued

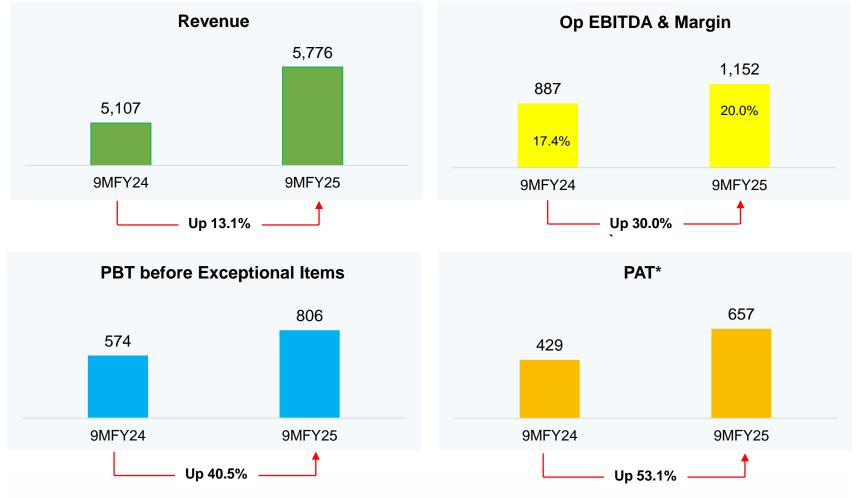


^{*} Q2FY25 PAT excludes exceptional loss of 59.8 Cr which pertains primarily to the impairment movement in an associate Company

^{*} Q3FY24 PAT excludes exceptional net gain of INR 7.7 Cr related to reversal of impairment in an associate Company

CONSOLIDATED EARNINGS SUMMARY – 9MFY25





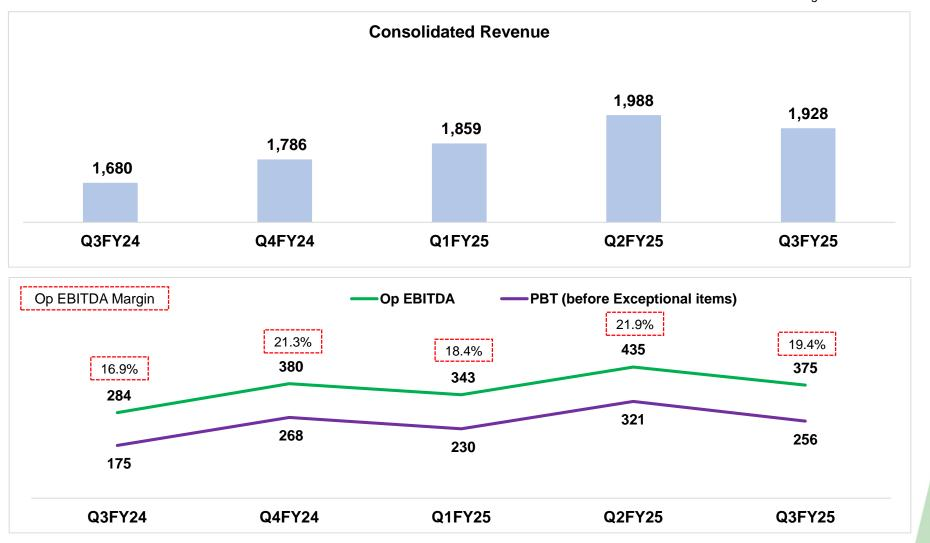
^{* 9}MFY25 exceptional net loss of INR 35.8 Cr relates to impairment movement in an associate Company (INR 59.6 Cr) set off by gain of INR 23.5 Cr related to the divestment of the Richmond Road, Bangalore facility in December 2024 and INR 0.3 Cr related to reversal of allowance on interest accrued



^{* 9}MFY24 PAT excludes exceptional net gain of INR 12.9 Cr related to the divestment of the Vadapalani, Chennai facility in July 2023 and reversal of impairment in an associate Company

CONSOLIDATED EARNINGS SUMMARY

All figures in INR Cr



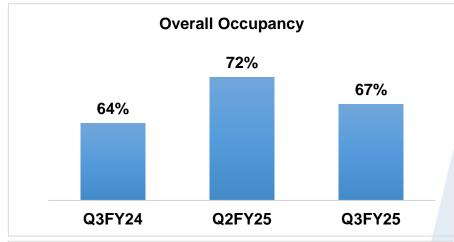


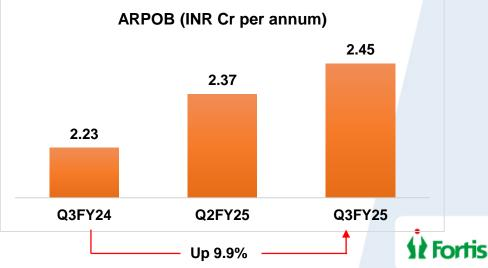
Q3FY25

HOSPITAL BUSINESS HIGHLIGHTS

- Occupancy was at 67%, compared to 64% in Q3FY24.
 Occupied beds increased to 2,790 compared to 2,627 in Q3FY24, a growth of 6.2%.
- Revenue from focus specialties comprising Oncology, Neurosciences, Cardiac Sciences, Gastroenterology, Orthopedics and Renal Sciences grew 17.0% and contributed 62% to overall hospital business revenues compared to 61% in Q3FY24.
- International Patient revenues grew 17% to INR 132 Cr in Q3FY25 vs INR 113 Cr in Q3FY24. The business contributed 7.7% to overall hospital business revenues, similar to Q3FY24.
- Revenues from digital channels viz website, mobile application and digital campaigns witnessed a 36.2% YoY growth; contributed 29.9% to overall hospital revenues versus 25.7% in Q3FY24.
- Key surgical procedure volumes performed across Neuro Sciences and Robotic Surgeries increased by 23% and 77% YoY.

Key Performance Indicators

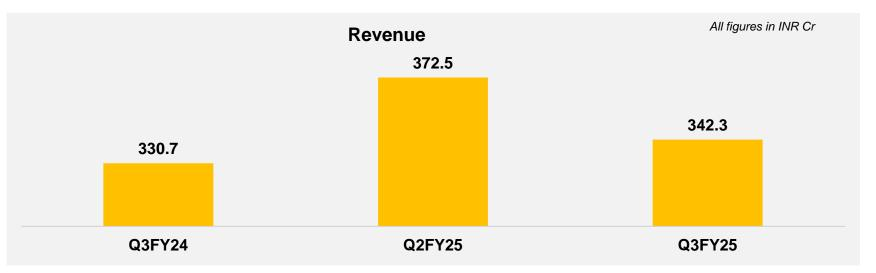




Q3FY25

DIAGNOSTIC BUSINESS HIGHLIGHTS

- Agilus reported gross revenue of INR 342.3 Cr in Q3 FY25 as compared to INR 330.7 Cr in Q3FY24, resulting in YoY growth of 3.5%.
- Operating EBITDA (basis gross revenues) stood at INR 49.4 Cr versus INR 33.2 Cr in Q3FY24 (14.4% versus 10.0% EBITDA margin).
- Operating EBITDA before one-off expenses* was at INR 73 Cr versus INR 60 Cr in Q3FY24 (21.3% versus 18.3% EBITDA margin basis gross revenues).



^{*} In Q3FY25, one off expenses primarily relates to rebranding expenses



^{*} In Q2FY25, one off expenses includes rebranding expenses, reversal of provision related to certain government business and a contingent consideration payment for an earlier lab acquisition

^{*} In Q3FY24, one off expenses pertain primarily to rebranding cost and provision related to certain government businesses

OPERATING PERFORMANCE

HOSPITAL BUSINESS

Particulars (INR Cr)	Hospital Business					
	Q3FY24	Q2FY25	Q3FY25	9MFY24	9MFY25	
Operating Revenue	1,389	1,655	1,623	4,196	4,827	
Revenue Growth vs LY	9.6%	13.9%	16.8%	11.7%	15.0%	
Reported EBITDA	254	369	340	751	1,004	
EBITDA growth vs LY	16.9%	27.5%	34.0%	8.5%	33.7%	
Margin	18.2%	22.3%	20.9%	17.9%	20.8%	
Adj: Other Income^	3	14	14	26	37	
Operating EBITDA	251	355	325	725	967	
Margin	18.0%	21.4%	20.0%	17.3%	20.0%	

- Above financials includes financials of International entities which are part of Fortis group; mainly RHTTM
- ^Hospital business reported EBITDA for 9MFY24 and Q2FY25 includes other income primarily as a result of the dividend income received from the Company's majority owned subsidiary Agilus Diagnostics
- ^Hospital business reported EBITDA for Q3FY25 includes other income primarily pertaining to gain on sale of assets, tax refund and interest income
- ^Hospital business reported EBITDA for 9MFY25 includes other income primarily pertaining to gain on sale of assets, tax refund, interest income and dividend income received from the Company's majority owned subsidiary Agilus Diagnostics



OPERATING PERFORMANCE

DIAGNOSTIC BUSINESS

Dowling (IND Cv)		Dia	agnostic Busine	ess	
Particulars (INR Cr)	Q3FY24	Q2FY25	Q3FY25	9MFY24	9MFY25
Operating Revenue	331	372	342	1,034	1,058
Revenue Growth vs LY	(0.2%)	3.4%	3.5%	1.8%	2.4%
Reported EBITDA	37	87	56	177	203
EBITDA growth vs LY	(47.7%)	27.9%	51.1%	(14.7%)	14.5%
Margin	11.2%	23.3%	16.4%	17.2%	19.2%
Adj: Other Income incl FX	4	7	7	16	18
Operating EBITDA	33	80	49	162	185
Margin	10.0%	21.5%	14.4%	15.6%	17.5%
Adj: One off expenses*	27	9	24	52	37^
Operating EBITDA before one off exp	60	89	73	214	222
Margin	18.3%	24.0%	21.3%	20.7%	21.1%

- * In Q3FY25, one off expenses primarily relates to rebranding expenses; In Q2FY25, one off expenses includes rebranding expenses, reversal of provision related to certain government business and a contingent consideration payment for an earlier lab acquisition; In Q3FY24, one off expenses pertain primarily to rebranding cost and provision related to certain government businesses
- ^For 9MFY25, one off expenses includes rebranding expenses, reversal of provision related to certain government business and a contingent consideration payment for an earlier lab acquisition; These expenses have been adjusted for unclaimed balances written back (more than 3 years) that were INR 4.5 Cr during the Q1FY25; Margin has been calculated by adjusting the same amount from Operating Revenue (Rs 1,054 Cr)
- Diagnostics business revenue is on Gross Basis; Diagnostic business Q3FY25 net revenue (net of inter company elimination) stood at INR 305.2 Cr versus INR 290.2 Cr in Q3FY24 and INR 333.7 Cr in Q2FY25



BALANCE SHEET (CONSOLIDATED)

December 31, 2024

Balance Sheet (INR Cr)	Dec 31, 2023	March 31, 2024	Dec 31, 2024
Shareholder's Equity	8,598	8,556	8,984
Debt	812	859	2,341
Lease Liabilities (Ind AS 116)*	299	297	268
Total Capital Employed	9,709	9,711	11,593
Net Fixed Assets (including intangibles & CWIP)	6,184	6,221	6,477
Goodwill	4,214	4,194	4,194
Investments	227	230	178
Cash and Cash Equivalents	294	595	1,697
Net Other Assets^	(1,210)	(1,529)	(953)
Total Assets	9,709	9,711	11,593
Net Debt / (cash)	518	264	644
Net Debt to Equity	0.06x	0.03x	0.07x

- *Pertains to lease liability on account of adoption of new accounting standard on leases w.e.f. April 1, 2019
- Net Debt excludes lease liabilities
- Net Debt to EBITDA was at 0.41x vs 0.45x for Q3FY25 and Q3FY24 (basis annualized EBITDA of Q3FY25 and Q3FY24, respectively)
- Ancludes PUT option liability pertaining to Agilus' 31.52% Stake held by private equity investors; 7.61% stake was acquired from one of the private equity investors in Dec-24 and the remaining was acquired in Jan-25

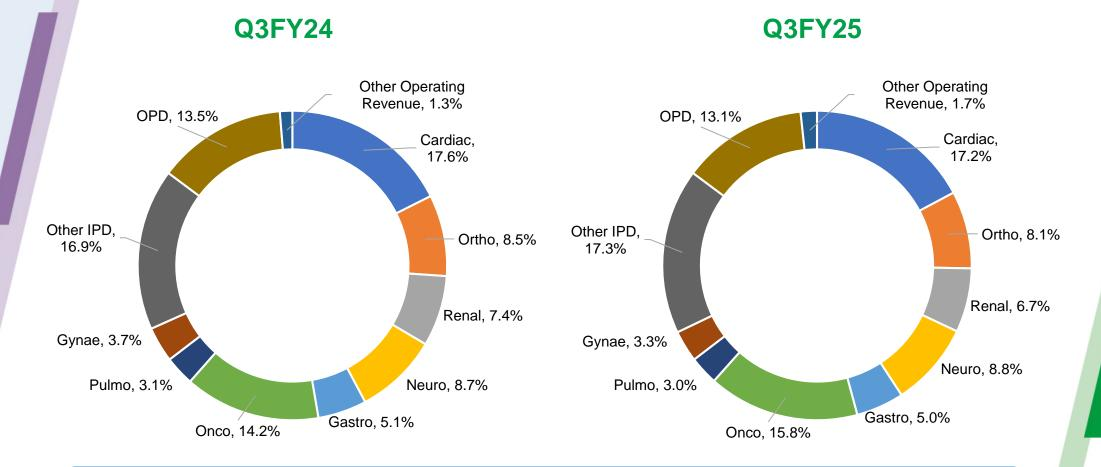




PERFORMANCE REVIEW

HOSPITALS BUSINESS

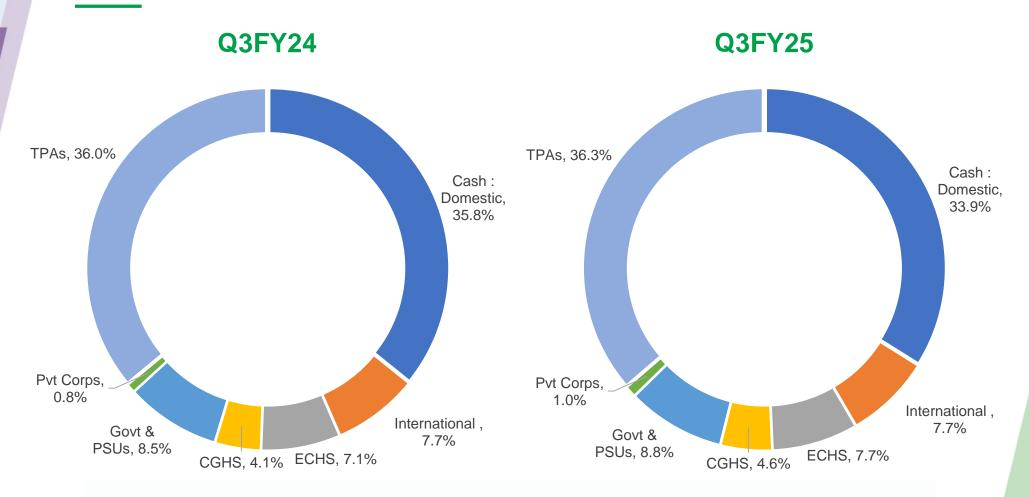
SPECIALTY MIX



Specialties such as Oncology and Neurology witnessed Y-o-Y revenue growth of 30% and 18%, respectively

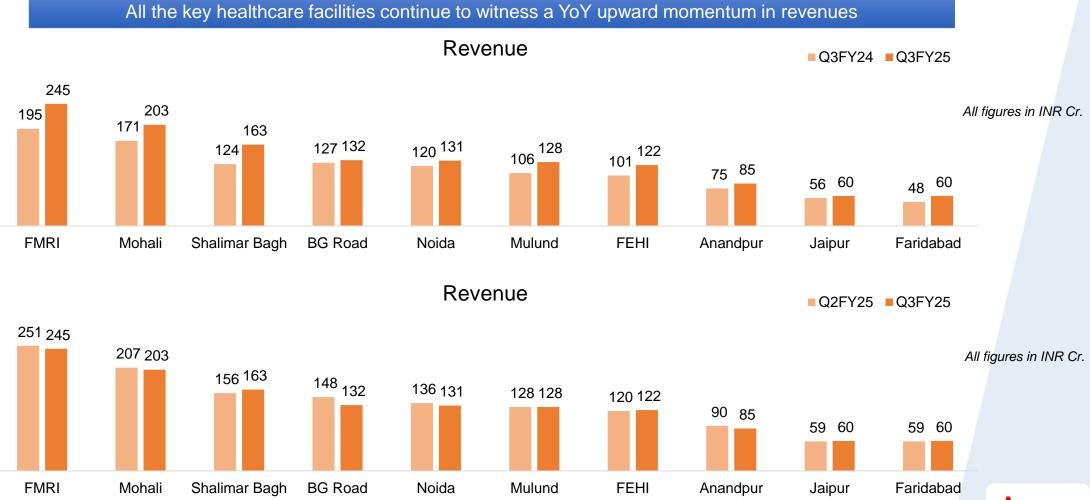


PAYOR MIX





HOSPITAL BUSINESS PERFORMANCE – Q3FY25



HOSPITAL MARGIN MATRIX

EBITDA	No of Facilities	Revenue Contribution	Operational beds	ARPOB (INR Cr)	Occupancy
>20%	11	74.3%	2,658	2.61	72%
15% - 20%	2	6.4%	379	1.48	77%
10% - 15%	3	4.4%	201	2.53	57%
<10%	5^	13.6%	830	1.96	58%

^ Note: <10% EBITDA Margin facilities include Ludhiana 2 (commissioned in Dec'23) and Manesar (commissioned in Sep'24)

EBITDA	No of Facilities	Revenue Contribution	Operational beds	ARPOB (INR Cr)	Occupancy
20% - 25%	8	62.2%	1,998	2.56	72%
15% - 20%	5	13.4%	745	1.76	62%
10% - 15%	3	13.8%	640	1.89	70%
<10%	5	8.1%	551	1.81	50%

Note: *FY24 numbers exclude Vadapalani, Malar facilities and include Ludhiana 2 facility; 9MFY25 numbers exclude Richmond Road facility, Bangalore





Key Ongoing Expansion Projects

Manesar Facility (~300 Beds)* –
Phase 1 Operationalized (~75 Beds)
Expected Phase 2 Capacity Addition: H1FY26



Noida New Tower (~145 Beds) – Expected operationalization: Phase 1 and Phase 2 H1FY26



Note: *Manesar facility's total capacity is ~350 beds.

Capacity of ~200 beds has been added across Manesar, Shalimar Bagh, Anandpur, NagarBhavi in 9MFY25; an additional capacity of ~70 beds will be added in FMRI and Faridabad in Q4FY25

Faridabad New Tower (50 Beds) – Expected operationalization Q4FY25



FMRI New Tower (220 Beds) – Expected operationalization H2FY26



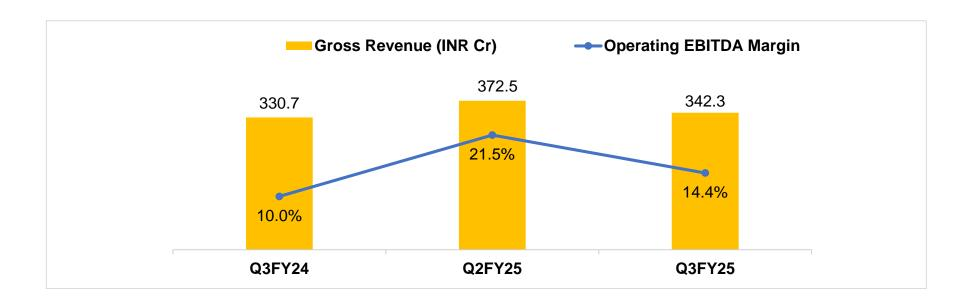


PERFORMANCE REVIEW

DIAGNOSTICS BUSINESS

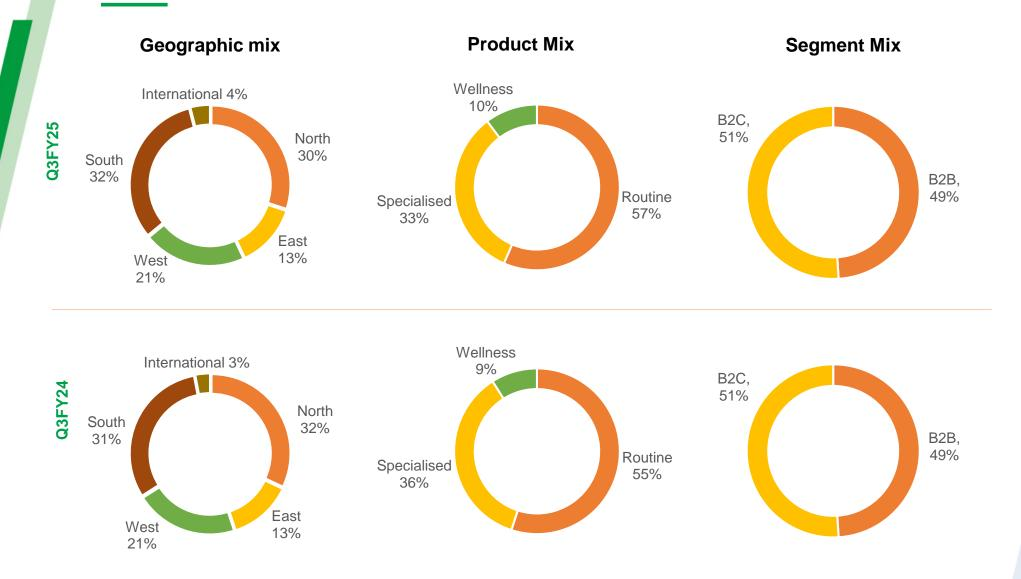
DIAGNOSTICS BUSINESS

- During Q3FY25, Agilus conducted 10.29 Mn tests, versus 9.85 Mn in Q3FY24.
- Agilus added 160+* Customer touchpoints to its network in Q3FY25. Total CTPs as on 31st December 2024 stood at 4,126.
- Agilus' B2C: B2B revenue mix stood at 51:49 in the quarter, similar to corresponding previous period.

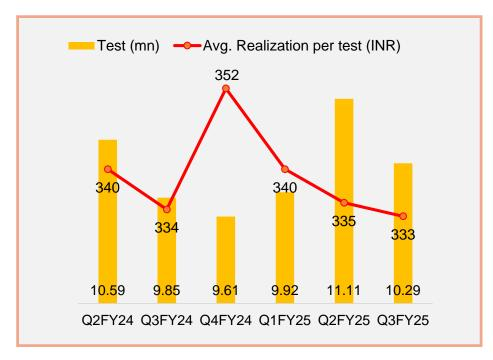


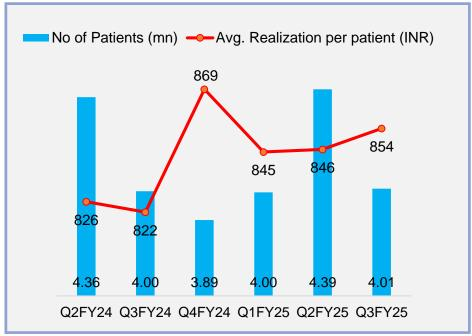


QUARTERLY REVENUE MIX



QUARTERLY KEY PERFORMANCE METRICS







APPENDIX

GROUP CONSOLIDATED P&L – Q3FY25

Particulars (INR Cr)	Q3FY24	Q2FY25	Q3FY25
Revenue from operations	1,679.7	1,988.4	1,928.3
Other income	6.8	13.2	20.9
Total income	1,686.5	2,001.6	1,949.2
Expenses	1,395.7	1,553.6	1,553.1
EBITDA*	290.8	448.1	396.0
Margin	17.3%	22.5%	20.5%
Finance costs	33.0	36.4	45.2
Depreciation and amortisation expense	86.9	95.1	97.3
РВТ	170.9	316.6	253.5
Share of profit / (loss) of associates and joint ventures (net)	4.5	4.2	2.1
Net profit / (loss) before exceptional items and tax	175.5	320.8	255.6
Exceptional gain/loss**	7.7	-59.8	23.8
Profit / (loss) before tax from continuing operations	183.2	261.1	279.4
Tax expense / (credit)	48.9	68.0	25.1
Net profit / (loss) for the period from continuing operations	134.2	193.1	254.3
Profit / (loss) from continuing operations attributable to Owners of the company	134.7	176.5	247.9

^{*} EBITDA includes other income, forex and exceptional/non-recurring expenses



^{**} Q3FY24 exceptional net gain of INR 7.7 Cr related to reversal of impairment in an associate Company

^{**} Q2FY25 exceptional loss of INR 59.8 Cr, pertains primarily to the impairment movement in an associate Company

^{**} Q3FY25 exceptional gain of INR 23.5 Cr related to the divestment of the Richmond Road, Bangalore facility in December 2024 and INR 0.3 Cr related to reversal of allowance on interest accrued

GROUP CONSOLIDATED P&L – 9MFY25

Particulars (INR Cr)	9MFY24	9MFY25
Revenue from operations	5,107.0	5,775.6
Other income	28.5	47.1
Total income	5,135.5	5,822.7
Expenses	4,220.4	4,623.1
EBITDA*	915.1	1,199.6
Margin	17.9%	20.8%
Finance costs	96.3	116.9
Depreciation and amortisation expense	250.3	283.4
РВТ	568.5	799.4
Share of profit / (loss) of associates and joint ventures (net)	5.2	6.9
Net profit / (loss) before exceptional items and tax	573.7	806.3
Exceptional gain/loss**	12.9	-35.8
Profit / (loss) before tax from continuing operations	586.6	770.5
Tax expense / (credit)	144.5	149.1
Net profit / (loss) for the period from continuing operations	442.1	621.4
Profit / (loss) from continuing operations attributable to Owners of the company	420.2	590.3

^{*} EBITDA includes other income, forex and exceptional/non-recurring expenses



^{** 9}MFY24 exceptional net gain of INR 12.9 Cr related to the divestment of the Vadapalani, Chennai facility in July 2023 and reversal of impairment in an associate Company

^{** 9}MFY25 exceptional net loss of INR 35.8 Cr relates to impairment movement in an associate Company (INR 59.6 Cr) set off by gain of INR 23.5 Cr related to the divestment of the Richmond Road, Bangalore facility in December 2024 and INR 0.3 Cr related to reversal of allowance on interest accrued



THANK YOU