

# Bhagiradha Chemicals & Industries Limited.

Unit No.1011A, Level 1, Sky One (Wing A), Prestige SkyTech, Financial District, Nanakramguda, Hyderabad - 500032, Telangana, INDIA.

Tel: +91-40-65440409 Fax: +91-40-23540444 E-Mail: info@bhagirad.com

Ref: BCIL/SE/2025/17

February 19, 2025

To, The Secretary, BSE Limited, Phiroze Jeejeebhoy Towers, Dalal Street, Mumbai - 400 001

To,
The Manager,
Listing Department,
National Stock Exchange of India Limited,
Exchange Plaza, C-1, G Block, Bandra-Kurla,
Complex, Bandra (East), Mumbai – 400 051

Scrip Code: 531719 Symbol: BHAGCHEM

Dear Sir/Madam,

**Sub: Investor Presentation** 

Pursuant to Regulation 30 of the Securities and Exchange Board of India (Listing Obligations and Disclosure Requirements), Regulations, 2015, we enclose herewith Investors Presentation on the Financial Highlights for the quarter and nine months ended December 31, 2024.

The copy of the same is also available on the website of the Company i.e. <a href="https://www.bhagirad.com">https://www.bhagirad.com</a>

Kindly take the same on record and display on the website of your exchange.

Thanks & Regards,

For Bhagiradha Chemicals & Industries Limited

Sharanya. M Company Secretary & Compliance Officer M. No: ACS-63438



### Safe Harbor



This presentation and the accompanying slides (the "Presentation"), which have been prepared by Bhagiradha Chemicals and Industries Limited (the "Company"), have been prepared solely for information purposes and do not constitute any offer, recommendation or invitation to purchase or subscribe for any securities, and shall not form the basis or be relied on in connection with any contract or binding commitment whatsoever. No offering of securities of the Company will be made except by means of a statutory offering document containing detailed information about the Company.

This Presentation has been prepared by the Company based on information and data which the Company considers reliable, but the Company makes no representation or warranty, express or implied, whatsoever, and no reliance shall be placed on, the truth, accuracy, completeness, fairness and reasonableness of the contents of this Presentation. This Presentation may not be all inclusive and may not contain all of the information that you may consider material. Any liability in respect of the contents of, or any omission from, this Presentation is expressly excluded.

Certain matters discussed in this Presentation may contain statements regarding the Company's market opportunity and business prospects that are individually and collectively forward-looking statements. Such forward-looking statements are not guarantees of future performance and are subject to known and unknown risks, uncertainties and assumptions that are difficult to predict. These risks and uncertainties include, but are not limited to, the performance of the Indian economy and of the economies of various international markets, the performance of the industry in India and world-wide, competition, the company's ability to successfully implement its strategy, the Company's future levels of growth and expansion, technological implementation, changes and advancements, changes in revenue, income or cash flows, the Company's market preferences and its exposure to market risks, as well as other risks.

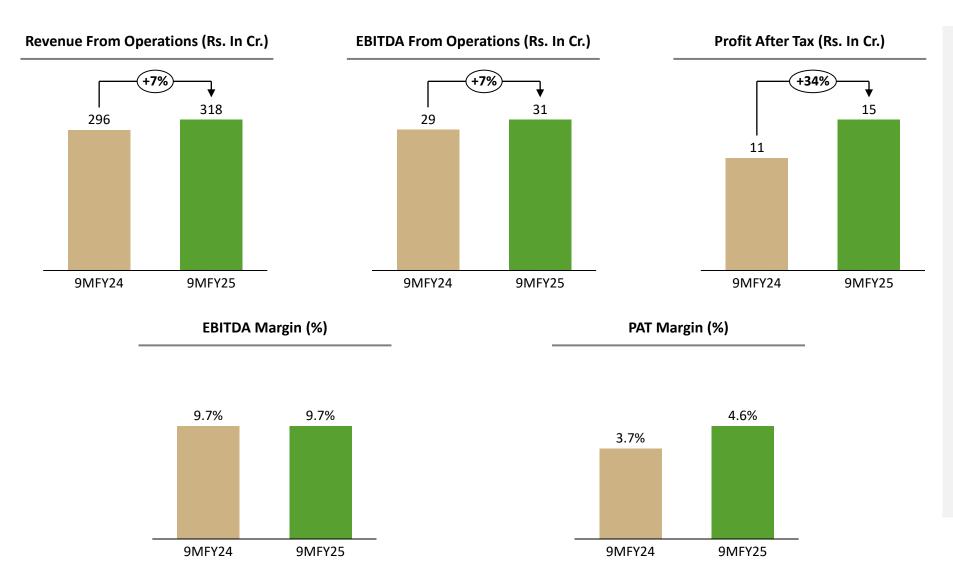
The Company's actual results, levels of activity, performance or achievements could differ materially and adversely from results expressed in or implied by this Presentation. The Company assumes no obligation to update any forward-looking information contained in this Presentation. Any forward-looking statements and projections made by third parties included in this Presentation are not adopted by the Company and the Company is not responsible for such third party statements and projections



# Q3 & 9MFY25 Result Highlights

# Result Snapshot 9MFY25

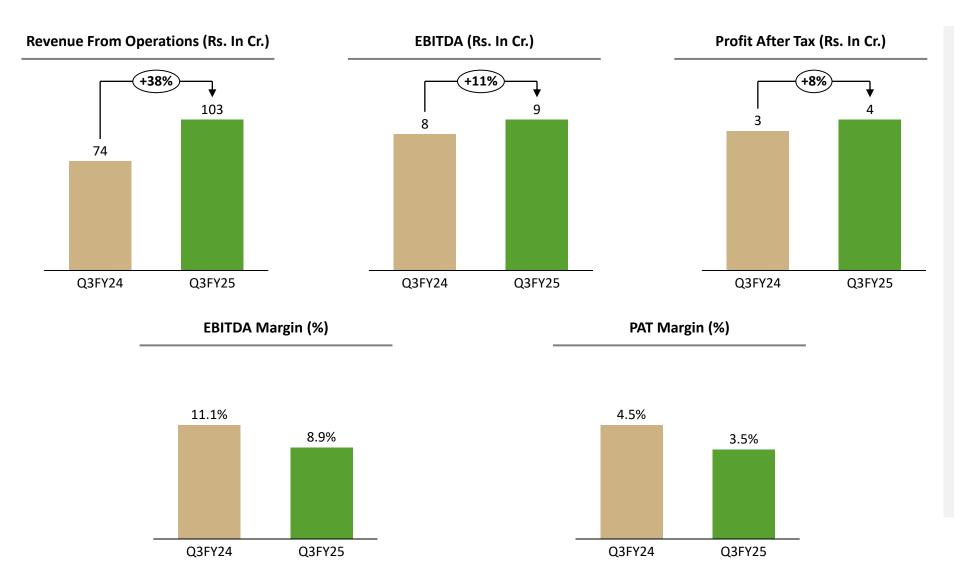




- Revenue: Revenue grew by 7%, Volume growth was near double digit. The growth was offset due to subdued prices
- EBITDA: EBITDA grew in line with sales growth, Impact of lower price realisation to some extent was offset by better cost absorption
- PAT: : Increased at a higher rate on the back of Other income, as warrants got converted

# Result Snapshot Y-o-Y





- Revenue: Witnessed a volume uptick for some of the products, however the price realisation compared to last year was lower by mid to high teens
- to Revenue growth as Raw material prices didn't get adjusted to fall in sales price impacting both Gross and operating profit
- PAT: Was further impacted due to high interest and depreciation on the back of capex however was offset by higher other income as warrants got converted

# Consolidated Profit & Loss Statement



Particulars (Rs. In Cr.)	Q3FY25	Q3FY24	YoY	Q2FY25	QoQ	9MFY25	9MFY24	YoY
Revenue From Operations	102.7	74.4	38%	103.7	-1%	317.9	296.4	7%
Cost of Raw Materials Consumed	61.8	35.8		63.1		194.4	180.6	
Gross Profit	40.9	38.6	6%	40.7	1%	123.4	115.8	7%
Gross Profit Margin (%)	39.9%	51.9%		39.2%		38.8%	39.1%	
Employee Benefit Expenses	9.8	8.3		10.2		29.7	24.5	
Other Expenses	22.0	22.0		20.7		62.9	62.5	
EBITDA	9.2	8.3	11%	9.7	-6%	30.9	28.8	7%
EBITDA Margin (%)	8.9%	11.1%		9.4%		9.7%	9.7%	
Depreciation & Amortization	3.6	2.7		3.4		10.3	8.1	
EBIT	5.6	5.6		6.3		20.6	20.7	
Interest Expense	2.4	1.6		1.8		5.6	5.5	
Other Income	2.4	0.8		3.2		8.0	1.2	
Exceptional Gain/Loss	0.0	0.0		0.0		0.0	0.0	
Profit Before Tax	5.6	4.8		7.8		23.0	16.4	
Tax Expense	2.0	1.5		2.3		8.3	5.4	
Profit After Tax	3.6	3.3	8%	5.4	-34%	14.7	11.0	34%
Profit After Tax Margin (%)	3.5%	4.5%		5.2%		4.6%	3.7%	

# **Management Commentary**





A. Arvind Kumar
Executive Director & CEO

"The first nine months of FY25 have been satisfactory in terms of volume growth, particularly in the third quarter. However, pricing challenges persist due to oversupply from Chinese competitors. For 9MFY25, revenue from operations, gross profit, and EBITDA grew by only 7% year-over-year, as the decline in raw material prices was not as steep as the drop in sales realizations. Meanwhile, PAT rose by 34%, driven by higher other income from warrant conversions. The funds raised through these conversions will be allocated towards the company's planned capital expenditure in the coming quarters.

The capex plan is progressing on schedule, with Phase I expected to become operational by June/July 2025, followed by a 12–18-month ramp-up period. The full impact of this phase is projected to be realized in FY27. Additionally, during the quarter, the company introduced two new products targeting the insecticides and fungicides markets, further expanding its portfolio, and strengthening its market presence.

Despite ongoing global headwinds and pricing pressures, early signs of demand recovery are emerging. Volumes have rebounded significantly, and with prices likely having bottomed out. An upward trend is anticipated from the second half of FY26. The broader industry is already witnessing volume improvements as prices for select products stabilize.

Looking ahead, with the launch of greenfield expansion, the introduction of new products and molecules, and further backward integration, the company expects stronger revenue growth and improved operating profitability."

### **Key Business Updates**



### **Q3FY25** Key Highlights

- We have witnessed a strong volume recovery since Q2 FY25, driven by increased demand and market expansion
- In Q3 FY25, our volumes growth has been near double digit compared to the same period last year, reflecting exceptional growth momentum
- Despite strong volume growth, we saw pricing pressures on some key products
- We expanded our portfolio this quarter with two new launches—one in insecticide and one in fungicide category

### **Capex Update**

- Total expansion plan of ~Rs. 800 crore, including a ~Rs. 100 crore for solar project
- For Phase 1, an estimated capital investment of ~Rs. 385 crore, ~Rs. 185 crore was utilized as of December 2024; structured ramp-up over the next 12–18 months
  - Aiming 5 to 8 new & existing molecules, with higher gross material margin
- Phase 2 yet to operationalise; expected to commence by Q1FY27, with an estimated capital investment of ~Rs. 350 crore



# **Company Overview**

# Bhagiradha at a Glance



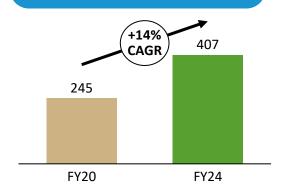
### 30+ years establishment

Established in **1993** by visionary entrepreneur, late Sri. S. Koteswara Rao who was well recognised scientist in South India

### **Unique Proposition**

**Backward integration** to basic chemicals and faster adaptation to new chemistries is the core strength applied across multiple products

### Revenue (Rs. In Cr.)



### **Manufacturing facilities**

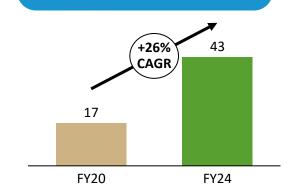
2 manufacturing facilities at Andhra Pradesh (existing) & Karnataka (upcoming)

Capacity at existing facility is **3,250 MT**Capacity of upcoming facility is **9,000 MT** 

#### **Product Portfolio**

**32** Active Ingredients, Intermediates & Formulations

### EBITDA (Rs. In Cr.)



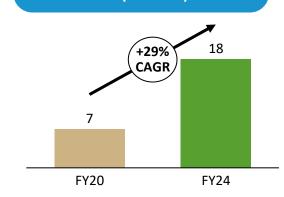
### **Strong Customer base**

**Long-standing relationship of 10+ years** with top customers in domestic and international markets

#### **Robust R&D infrastructure**

One of the few R&D focused active ingredient players in India - Tactically curated product basket comprising 'Exclusive' and 'Complex' products

### PAT (Rs. In Cr.)



BCIL is well-established, trusted and respected name in the Agrochemical space whose DNA is to Deliver Quality products on consistent basis

# Founded by Well-recognised Scientist





Late Singavarapu Koteswara Rao Scientist Founder

- Late Sri Koteswara Rao was one of the well-recognized scientists in South India. His years of hard work, research and innovative mindset have spurred the growth and success of BCIL.
- He held a postgraduate degree in Chemical Engineering from IIT Madras.
- He started his career working in research related roles at global reputed institutes. He joined University of Stuttgart, Germany as a research fellow, after which he played a key role as production engineer at Chemische WorkeHuels AG for 6 years.
- After a successful stint in Germany, Mr. Rao returned to India and joined as a Senior Scientist at Indian Institute of Chemical Technology, Hyderabad.
- In 1988, he co-promoted Vantech Industry Limited to set up a Monocrotophos plant.
- He founded BCIL in 1993 along with his former colleague. He steered the company to success as its Managing Director.
- Under his leadership, BCIL became an internationally respected agrochemical player in a short period of time.

### Have Strong Leadership Team





### S. Chandrasekhar Promoter & Managing Director

- Inspired by his father and owing to his keen interest and aptitude for research, he joined the company in 2002 as its R&D Manager.
- He took charge as BCIL's Managing Director in 2012 and played a significant role in the success of BCIL over the last few years.
- Holds a Master's degree in chemical engineering from University of Illinois, Chicago, USA and a degree in Chemical Engineering from Osmania University.



A. Arvind Kumar
Executive Director & CEO

- 20+ years of experience in the chemical industry including designing and setting up of chemical plants.
- Joined the group in 2007; moved as COO in 2014, and then promoted as CEO in May 2019, became a whole time Director since August 2023
- Holds Postgraduate degree in Chemical Engineering from IIT Madras and graduated in Chemical Engineering from Osmania University.



B. Krishna Mohan Rao Chief Financial Officer

- Graduate in Arts and Associate of the Indian Institute of Banking & Finance.
- 35+ years of experience Corporate finance function, Commercial and SME banking.
- Responsible for the financial operations of the Company, and legal & regulatory compliances.



Dr. Venkatesan Subbusamy
Vice President - Regulatory Affairs
& Registration

- Holds a PhD degree in Entomology from the University of Madras.
- Associated with BCIL since 2022.
- Prior to joining BCIL, Dr Subbusamy held senior positions in UPL, NACL and ZIBO NAB Agrochemicals, China.
- Responsible for product registration in India and overseas geographies.



S. Ramakrishna Head - International Business

- 22 years of experience in institutional sales in Domestic and International markets. Joined BCIL in 2022.
- Previously worked at Coromandel International, IG Petrochemicals, Kanoria Chemicals & Industries, Sulphur Mills and Kohinoor International Agro Products.
- Responsible for managing international operations of the Company.



Sharanya M.
Company Secretary &
Compliance Officer

- Mrs. Sharanya. M is a Qualified Company Secretary, Member of the Institute of Company Secretaries of India (ICSI) and a Law Graduate.
- With over 5+ years of experience in Secretarial, Legal, Regulatory Compliances and Corporate laws.
- She is responsible for ensuring compliance with Secretarial,
   Statutory and legal requirements while promoting effective corporate governance practices.

# **Experienced Board Members**





Kishor Shah
Non-executive Chairman

- Board member since 2020.
- 30+ years of experience in various senior positions in Finance and Accounts.
- Associated with Balrampur Chini Mills Ltd. for over 21 years as its CFO and as a Board member.
- He is a Fellow Member of the Institute of Chartered Accountants of India.



GSV Krishna Rao
Independent Non-executive Director

- Board member since 2018.
- 30+ years of experience and retired in the position of a General Manager in a nationalized bank.



Dr. G. Aruna
Independent Non-executive Women Director

- Board member since 2020.
- 27+ years of professional experience in Engineers India Limited and SABIC Research and Technology Pvt Ltd.
- She holds a B. Tech., M.Sc. (Chem Engineering) and PhD in Chem Engineering from Indian Institute of Science, Bangalore.

#### **Non-Independent Directors**



S. Chandrasekhar Managing Director

- Immediately on completion of his Master's in Chemical Engineering from the University of Illinois, Chicago, being passionate in Chemical Research, began his career as Manager, R&D in BCIL and rose to the position of MD in 2012.
- A good number of generic products have been commercialized in BCIL under his guidance and with his active participation in developing non-infringing process technologies.
- Under his leadership as the MD since 2012, BCIL scaled new heights in terms of turnover and profits and gained recognition for its R&D capabilities.



L. S. Singavarapu
Non-Independent NonExecutive Director

- Board member since 2014.
- Involved in the activities relating to the employees and the matters relating to Corporate Social Responsibility.
- She is a Postgraduate in Commerce from Osmania University.



A. Arvind Kumar
Executive Director & CEO

- 20+ years of experience in the chemical industry including designing and setting up of chemical plants.
- Joined the group in 2007; moved as COO in 2014, and then promoted as CEO in May 2019, became a whole time Director since August 2023.
- Holds a Postgraduate degree in Chemical Engineering from IIT – Madras and graduated in Chemical Engineering from Osmania University...



Suresh Kumar Somani Non-Independent Non-executive Director

- The Founder and Joint Managing Director of Ratnabali Group.
- He is an entrepreneur, investor and philanthropist with a substantial experience of over 40 years in the equity market.
- He is a commerce graduate from St Xavier's college, Kolkata.

# Transformational Journey so far



#### **BCIL 1.0**

1993 - 2004

FY04 Revenue: 52 crores

- 1993: Founded by Sri Koteswara Rao, a well-recognized scientist in South India.
- 1995: Set-up manufacturing plant and launched Chlorpyriphos as Flagship product.
- 1996: Launched IPO and listed on BSE
- 1998: Ventured into international regulated markets including EU, Australia, Peru and Costa Rica.
- 2002: Founder's son, S. Chandrasekhar, joined the business.
- 2004: Set-up 2<sup>nd</sup> manufacturing block and also launched a dedicated inhouse R&D facility.
- 2004: Launched herbicide Triclopyr for exports to Australia and insecticide Imidacloprid in domestic market.

2005 - 2011

FY11 Revenue: 60 crores

- 2005: Started contract manufacturing for US based MNC.
- 2008: Set up Block 3, enhancing capacity to 3,250 MT for manufacturing new molecules.
- 2009: Commercialized Herbicide products Clodinafop Propargyl and Cloquintocet Mexy.
- **2010:** Launched insecticide Thiamethoxam.
- 2011: Launched Azoxystrobin at N-1.

2012 - 2019

FY19 Revenue: 384 crores

- 2012: Backward integration of Azoxystrobin to N-5 level.
- 2012: Ventured into regulated markets of Brazil and EU.
- 2014-16: Launched 3 new intermediates for contract manufacturing business for India and US market.
- 2017: Expanded export markets by adding big ticket customers in regulated markets like US.

2020 - 2024

FY24 Revenue: 408 crores

- 2020: backward integration of Azoxystrobin to N-7, highest among the Indian peers.
- 2021: Evolved a large molecule -Fipronil at high backward integration level.
- 2023: Turnover crossed Rs. 500 crores.
- 2024: Commencement of operations of wholly owned subsidiary Bheema Fine Chemicals.

**BCIL 2.0** 

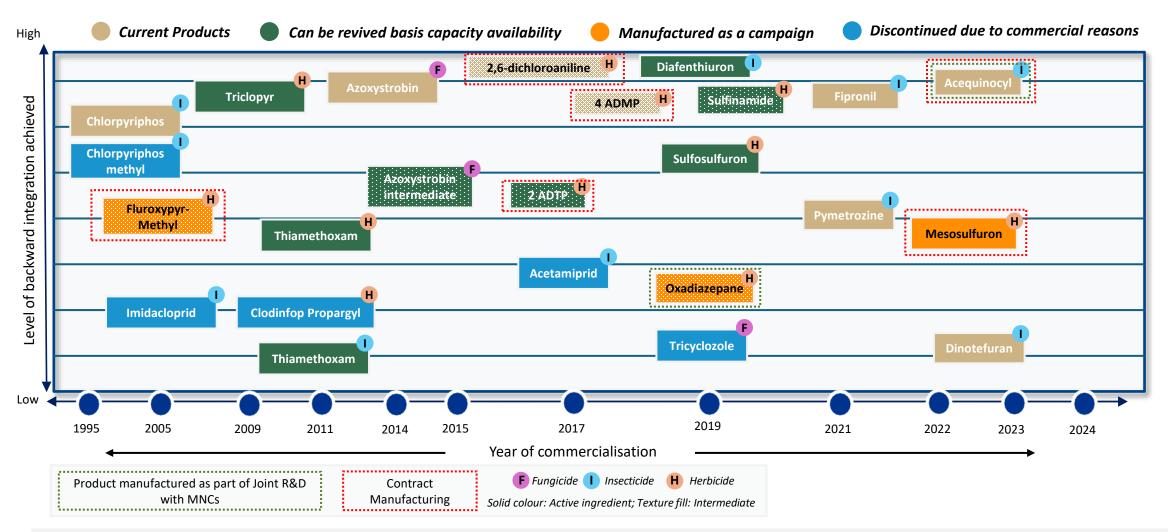
#### **Growth Phase**



- ✓ Commencement of operations of wholly owned subsidiary Bheema Fine Chemicals.
- ✓ Greenfield expansion with incremental capacity of 9,000 MTPA.
- ✓ New Products/molecule introduction.
- ✓ Further backward integration.
- ✓ Revenue Target of ~5x in next 6 to 7 years with operating efficiency and better margin profile.

# With Product Launches at Regular Intervals

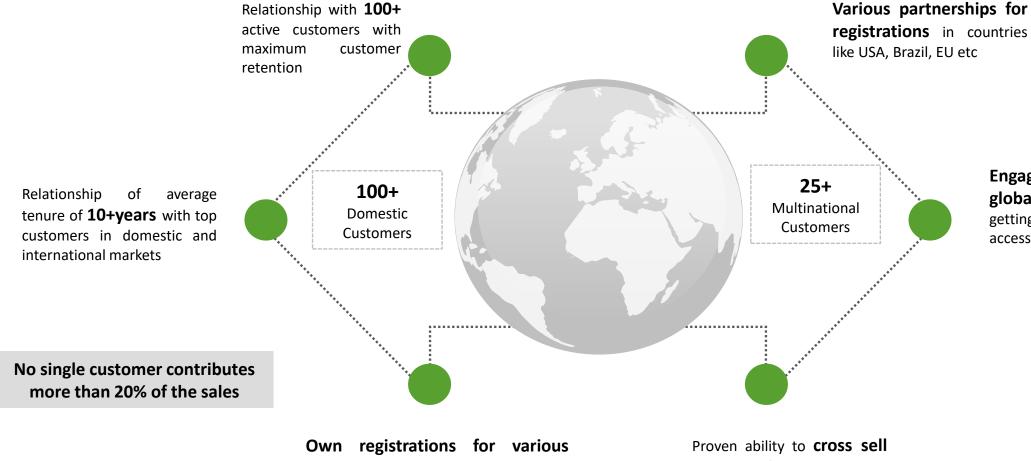




Over the years successfully launched 30 Active Ingredients, Intermediates & Formulations at regular intervals, through strong in-house R&D, reflecting the innovative mindset of the leadership and R&D team

### and Established Customer Base





Engage with various global consultants for getting market and customer access for various products

**Own registrations for various products** in countries like Brazil,
Australia and EU

Proven ability to **cross sell new products** to existing customers

Relationship with almost all the Top Agrochemical companies in India having B2C presence

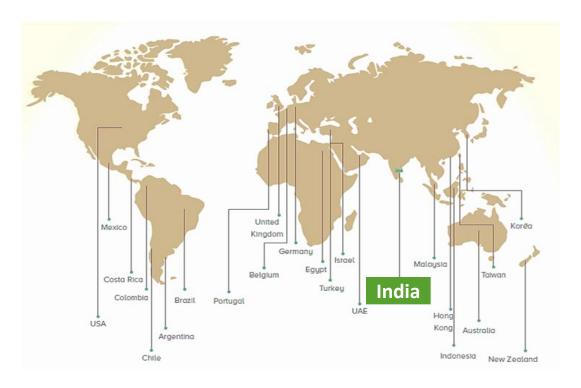
Tier II & Tier III customers in Export market

# Along with Strong Market Presence



### Presence in 20+ countries - Serving the farming communities worldwide

Manufacturing Plants in Andhra Pradesh & Karnataka (India)



>80% of exports sales in regulated markets

### **Andhra Pradesh**

(Existing Plant)

- No. of production blocks: 3 production blocks with 4 process lines
- Capacity: 3,250 MT / p. a.
- Capacity Utilization: ~80%
- No. of products manufactured in an year: 7-10

# (New Plant)

- No. of production blocks: 2 production blocks with 5 process lines (proposed)
- Capacity: 9,000 MT/p.a.
- No. of products proposed to be manufactured in a year: 10-14

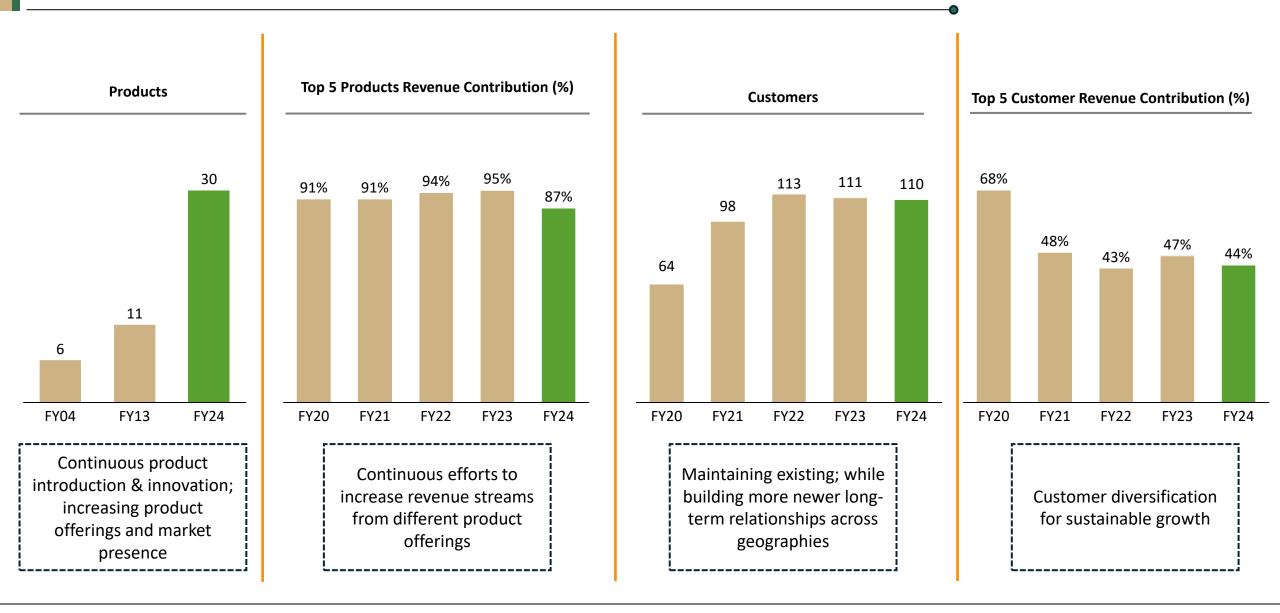


# Production blocks are equipped to manufacture multiple products as per business requirement

- **Quality infrastructure :** Well, laid out infrastructure with assured water supply by KIADB, with no dependency on outside water supply
- Access to work force: Proximity to key towns, help in sourcing skilled manpower
- Cost savings on waste disposal: Availability of TSDF inside industrial area, leading to reduced transport cost related to waste disposal
- Zero liquid discharge effluent treatment facility

# Leading to sustainable growth







Bhagiradha's competitive edge

# Research & Development a Growth Engine





### Well-established R&D centre -

Approved by Department of Scientific and Industrial Research & Ministry of Technology and Science, Government of India

8 Synthesis labs with 60+ Chemists

R&D center,
Pilot and semi
commercial plant

R&D lab for new products; pilot plant for product samples; semicommercial plant for early commercialization of new products

- New Process development: Identification and development of synthesis routes for off patent / to be off patent molecules
- Off Patent Products: Development of commercially viable and non-infringing processes for off patent molecules
- **Backward Integration:** Increase level of backward integration of commercialized products to a significant level which is at par with the leading global active ingredient players
- Library of Reactions: Design of manufacturing facilities/chemicals plant which can carryout a wide range of reactions. 25+ chemistries comprising 120+ reactions have been practiced in R&D lab
- Launch Complex Products in Quick Turnaround Time: Competency to develop complex products from lab to production scale; with quick turnaround time

#### **Joint R&D with Multinationals**

Joint R&D programs in collaboration with leading multinational companies from Japan, US, Israel

\*further recruitments underway

# Supported by Robust R&D Infrastructure





R&D Facility – Synthesis, Kilolab & Process Safety Lab

# R&D lab is equipped with infrastructure and analytical equipment for:

- Process development for new products and optimization studies for existing products
- Generation of product samples and impurities to support registration process
- Process safety studies



**Pilot Plant** 

### Pilot plant is equipped with infrastructure for:

- Scaling of process up to 25 kg per batch
- Generation of product samples to support registration process
- Scale-up studies for technology transfer to semi-commercial / commercial plant



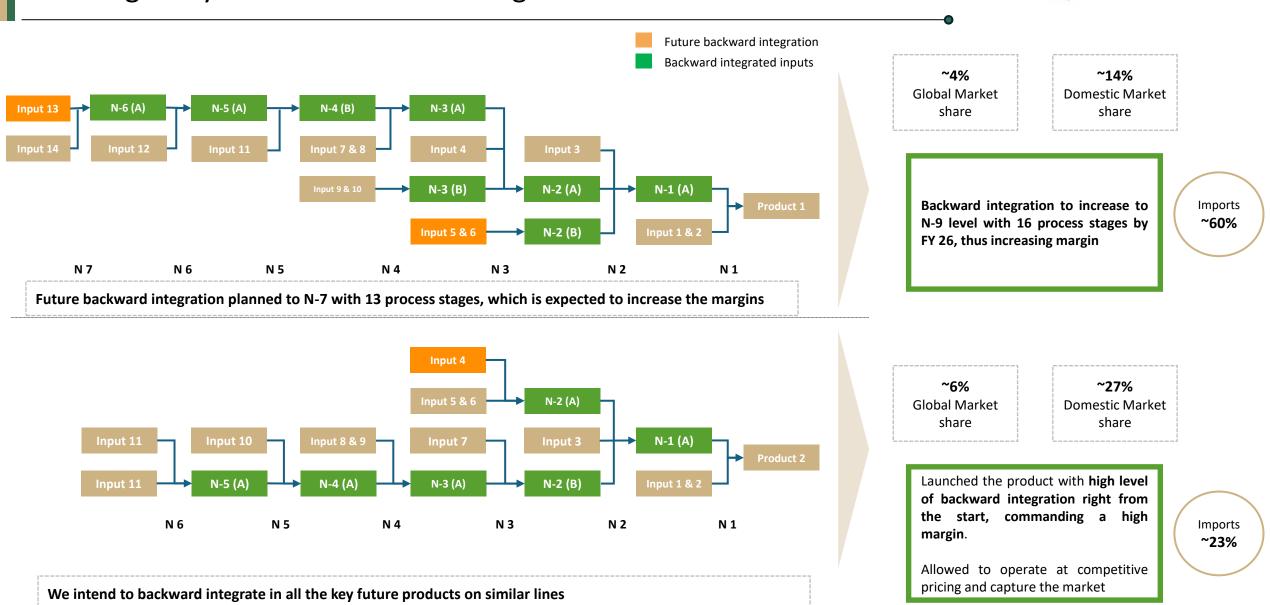
Semi - Commercial Plant

### Semi-commercial pilot plant is equipped with:

- Batch reactors, autoclave, condensers, etc.
   that can produce up to 250 kg/batch
- Support customer campaigns and enabling customer feedback to support future commercial scale campaigns

# Creating Entry Barrier: Backward Integration





# with Environmentally Responsible & Utmost Safety Measures



#### **Effluent Treatment Plant**

- Zero Liquid Discharge (ZLD) ETP which recycles water for reuse.
   ~30% of daily water requirement is catered through recycling
- Organic waste generated is sent to authorized cement plant for coincineration while Inorganic solid waste is disposed to APPCB\* approved secured landfill
- Biological sewage treatment plant has been set up for treatment of domestic wastewater

01

#### **Electro Oxidation Plant**

- Effluent treatment process based on electro-oxidation technology implemented for first time in an agrochemical facility
- Highly effective process for treatment of Chemical Oxygen Demand (COD) in waste waters which improve the quality of recycle water

02

#### **Pollution Control Measures**

- Multi-stage scrubbers installed to control gaseous emission
- Mechanical dust collector, bag filter and stack of adequate height provided for boilers to control suspended particulate matter (SPM)
- Online Continuous Monitoring Systems (OCMS) installed as per the CPCB and APPCB guidelines

03

### **Fire Safety Measures**

- Nitrogen breathing systems installed for all bulk storage tanks (flammable solvents) and process equipment to ensure inert atmosphere (fire safety)
- Continuous earth monitoring systems installed to ensure the earth bonding to ensure no static charge accumulation
- Fire hydrant systems implemented as per Tariff Advisory Committee guidelines

04

# Has been Validated by Customers & External Agencies







# Audit by Reputed External Agencies



- Ground water quality assessment (2020, 2022, 2024)
- Odor Assessment Report (2022)





Off-site emergency plan (2021)



• Safety audit (2019)





Risk assessment and disaster management planning

- ✓ Plant is regularly reviewed / audited by its MNC clients to check even their local country compliance
- ✓ Safety Audit conducted by Director of Factories; approved Competent Person/Auditors every year to ensure compliance to the regulatory requirements
- ✓ Third party safety audits by industrial safety consultancy firms



# **BCIL 2.0**Growth Investment

### **Investment in Subsidiary**



**Bhagiradha Chemicals & Industries Limited** (BCIL)

**Bheema Fine Chemicals Private Limited** (100% subsidiary)



Incorporated in July 2020 in Karnataka



Commenced commercial production on 27th March 2024



Tax rate (@ 17.16%) for newly established manufacturing units

### **Expansion Plan**



New manufacturing facility at Kadechur Industrial area, Karnataka

### **Automated** Operation

through implementation of Distributed Control Systems

### 9,000 MT

Installed capacity with 2 processing blocks

### **Higher level of** backward integration

for new molecules

### **Zero Liquid Discharge ETP**

with complete water recycling

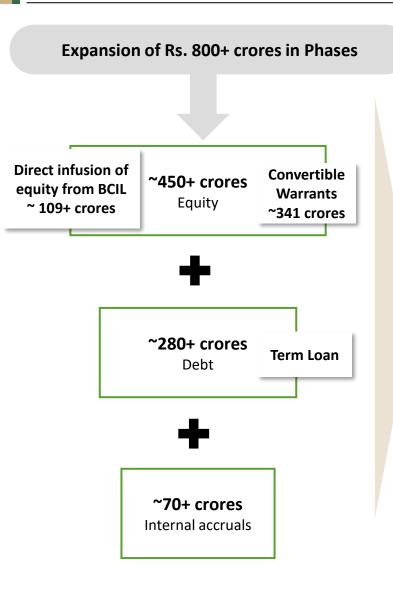
**Solar Power Plant** 

for saving in power cost

Total investments of ~800+ crores

# will have Exponential Growth

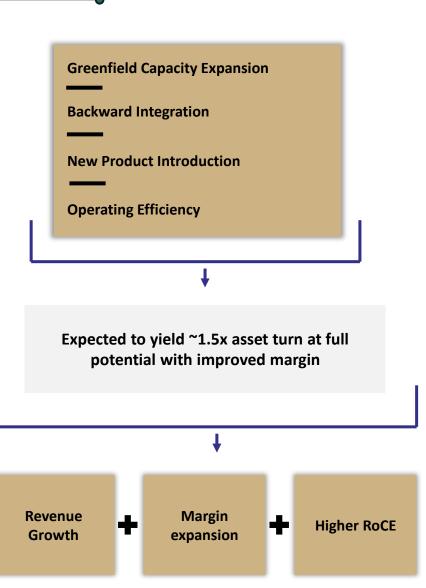




### Allocation of Funds

- Land & Building: ~190 crores
- Plant & Machinery: ~540 crores
- Solar Project: ~70 crores

Phases	Capex incurred	Expected Commencement Date	Ramp-up
Phase 1A	~39 crores	Commenced in March 2024	
Phase 1B	~346 crores	Q1 FY26	<b>12–24 months</b> from date of commencement
Phase 2	~350 crores	Q1 FY27	<b>12–24 months</b> from date of commencement



### and Growth Strategies



- ✓ Leveraging existing relationships to capture markets & adding new customers through competitiveness pricing & ability to offer high quality products
- ✓ Launching new products which are globally top selling molecules in their respective categories with significant level of backward integration.
- ✓ New products expected to have higher margins because of the limited competition, first mover advantage & high level of backward integration
- ✓ Partnering with innovators on exclusive basis by leveraging our product development capabilities.
- ✓ Ability to decode complex chemistries and develop non-infringing processes within a reasonable turnaround time.
- ✓ Preferred partner in regulated markets by virtue of its intellectual property rights in respect of certain processes

Increase level of backward integration in existing key molecules so as to have minimum dependency on Chinese imports thereby improving the margins

Expand product portfolio by developing and introducing new off-patent and High Margin Products along with focus on higher level of backward integration

To be established as a sizeable and stable segment with higher margins. Working closely with few multinationals

Improve efficiency through yield enhancement, improvement in reactor volume throughput, lowering power cost through Solar investments.

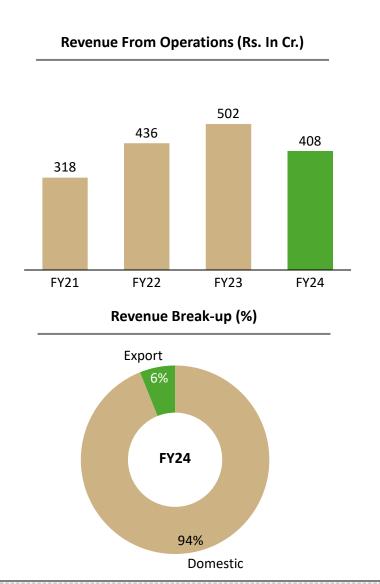


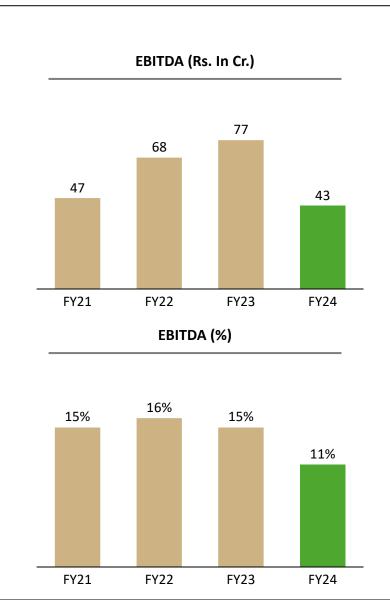


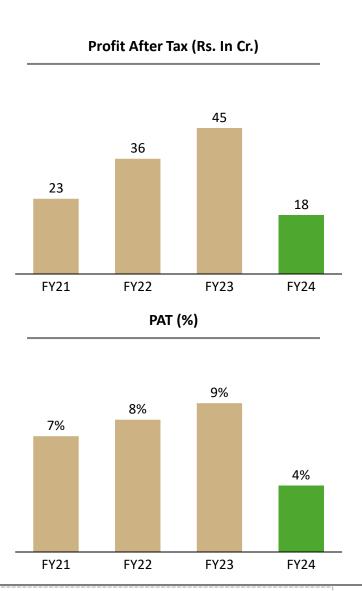
# **Historical Performance**

# Financial Snapshot









# **Expense Snapshot**

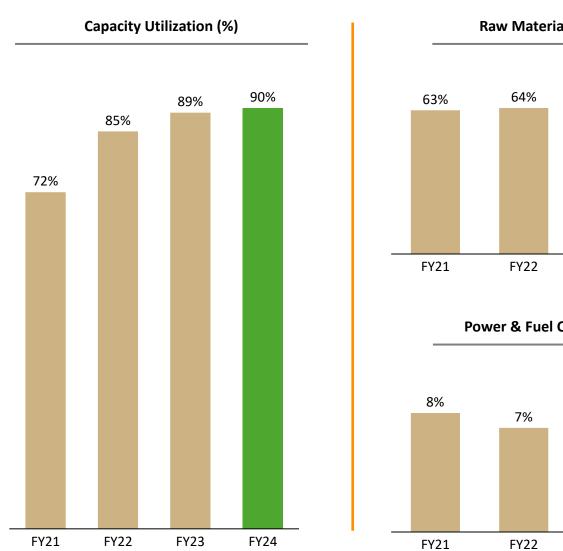


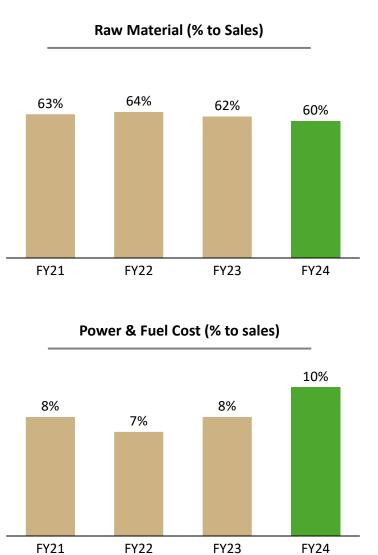
8%

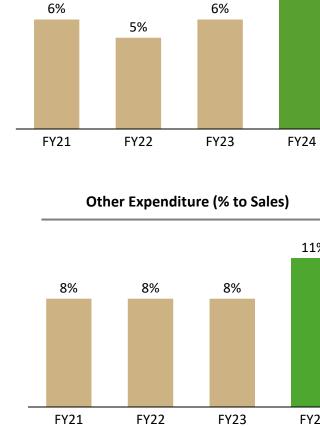
11%

FY24

**Employee Cost (% to Sales)** 

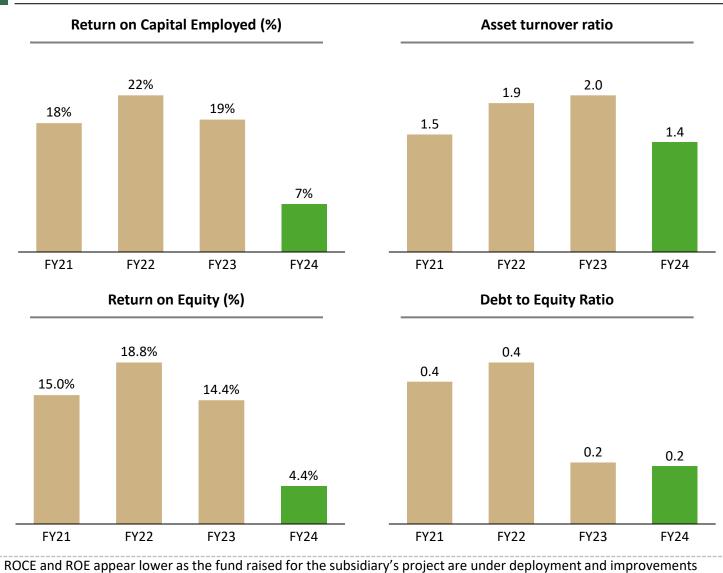






# **Key Ratios**





**Working Capital (No. of Days)** 99 days 73 days 132 days 164 days 165 106 96 97 94 92 90 87 81 68 68 FY21 FY22 FY23 FY24 Inventory days Debtor days Creditor days

ROCE and ROE appear lower as the fund raised for the subsidiary's project are under deployment and improvements shall be reflected upon achieving full scale operations

# Consolidated Historical Profit & Loss Statement



Particulars (Rs. In Cr.)	9MFY25	FY24	FY23	FY22	FY21
Revenue From Operations	317.9	407.6	502.1	435.7	317.9
Cost of Raw Materials Consumed	194.4	246.6	313.4	276.7	200.9
Gross Profit	123.4	161.0	188.7	159.0	117.0
Gross Profit Margin (%)	39%	40%	38%	36%	37%
Employee Benefit Expenses	29.7	33.3	29.6	23.9	19.4
Other Expenses	62.9	84.8	81.8	66.8	50.7
EBITDA	30.9	42.9	77.3	68.3	46.9
EBITDA Margin (%)	10%	11%	15%	16%	15%
Depreciation & Amortization	10.3	11.0	9.8	8.7	8.2
EBIT	20.6	31.9	67.5	59.5	38.7
Interest Expense	5.6	7.7	5.0	9.1	8.3
Other Income	8.0	2.7	1.3	0.8	0.6
Exceptional Gain/Loss	-	-	-	-	1.1
PBT	23.0	26.9	63.8	51.3	32.1
Tax Expense	8.3	8.7	18.6	15.6	8.8
Profit After Tax	14.7	18.2	45.2	35.7	23.3
Profit After Tax Margin (%)	5%	4%	9%	8%	7%

# **Consolidated Balance Sheet**



Assets (Rs. In Cr.)	Sept-24	Mar-24	
Non- Current Assets (A)	379.5	295.8	
Property, Plant & Equipment	219.9	213.7	
Capital Work in Progress	120.3	65.5	
Right use of Assets	0.2	0.2	
Intangible Assets	1.6	0.1	
Intangible Assets under Development	0.9	2.1	
Financial Assets			
(i) Others Financial Assets	7.2	7.1	
Other Non-Current Assets	29.4	7.0	
Current Assets (B)	453.9	280.3	
Inventories	119.5	111.5	
Financial Assets			
(i) Trade Receivables	158.1	107.1	
(ii) Investments	105.4	38.5	
(iii) Cash & Cash Equivalent	58.5	9.9	
(iv) Bank Balance other than Cash	1.0	1.0	
(v) Others Financial Assets	0.2	0.4	
Current Tax Assets (net)	0.0	-	
Other Current Assets	11.0	11.9	
Total Assets (A+B)	833.4	576.0	

Equity & Liabilities (Rs. In Cr.)	Sept-24	Mar-24
Equity (A)	627.0	413.7
Equity Share Capital	12.4	10.4
Other Equity	614.6	403.3
Non-Current Liabilities (B)	49.9	36.8
Financial Liabilities		
(i) Borrowings	27.7	16.9
(ii) Other Financial Liabilities & Lease Liabilities	1.0	1.1
Provisions	0.0	0.0
Deferred Tax Liabilities (net)	21.2	18.7
Current Liabilities (C)	156.4	125.5
Financial Liabilities		
(i) Borrowings	59.7	44.5
(ii) Trade Payables	71.3	65.3
(iv) Other Financial Liabilities & Lease Liabilities	21.9	13.5
Other Current Liabilities	1.0	0.8
Provisions	1.9	1.2
Current Tax Liabilities (net)	0.6	0.3
Total Equity & Liabilities (A+B+C)	833.4	576.0

# **Consolidated Cash Flow Statement**



Particulars (Rs. In Cr.)	Sept-24	FY24	FY23
Net Profit Before Tax	17.4	26.9	63.8
Adjustments for: Non -Cash Items / Other Investment or Financial Items	3.7	15.0	12.3
Operating profit before working capital changes	21.2	41.9	76.1
Changes in working capital	-51.7	2.8	50.3
Cash generated from Operations	-30.6	39.1	25.8
Direct taxes paid (net of refund)	-3.5	4.8	11.9
Net Cash from Operating Activities	-34.1	34.3	13.9
Net Cash from Investing Activities	-175.7	(120.6)	(59.6)
Net Cash from Financing Activities	226.2	88.3	46.5
Net Decrease in Cash and Cash equivalents	16.5	2.0	0.7
Add: Cash & Cash equivalents at the beginning of the period	0.0	2.9	2.2
Cash & Cash equivalents at the end of the period	4.9	4.9	2.9

### Corporate Action Update – Convertible warrants issued on preferential basis



#### Warrants issued in November 2023

Particulars		Remarks
No. of shares Issued & Allotted	25,61,425	Equity shares of Rs. 10/- each
Price	Rs. 1,332/-	Incl. premium of Rs. 1,322/- per share warrant
Total	Rs. 340 crores	-
Upfront Payment	25%	Equity warrants amounting to Rs. 85.30 Crores

#### **Subdivision of Shares: May 2024:**

The existing equity shares of the Company of face value of Rs. 10/-have undergone sub-division/split into 10 equity shares of face value of Re. 1/- each fully paid up.

Pre-conversion of securities					Post-conversion of securities *			
Particulars (May-24)	Total no. shares held	Shareholding as a % of total no. of shares	No. of Shares Underlying- Outstanding convertible securities (including Warrants)	%	No. of Shares (assuming full conversion of convertible securities)	Shareholding as a % assuming full conversion of convertible securities		
Promoter & Promoter Group	2,44,73,640	23.52%	11,26,100	4.4%	2,55,99,740	19.74%		
Public	7,95,81,190	76.48%	2,44,88,150	95.6%	1,04,06,9340	80.26%		
Total	10,40,54,830	100%	2,56,14,250	100.0%	12,96,69,080	100.00%		

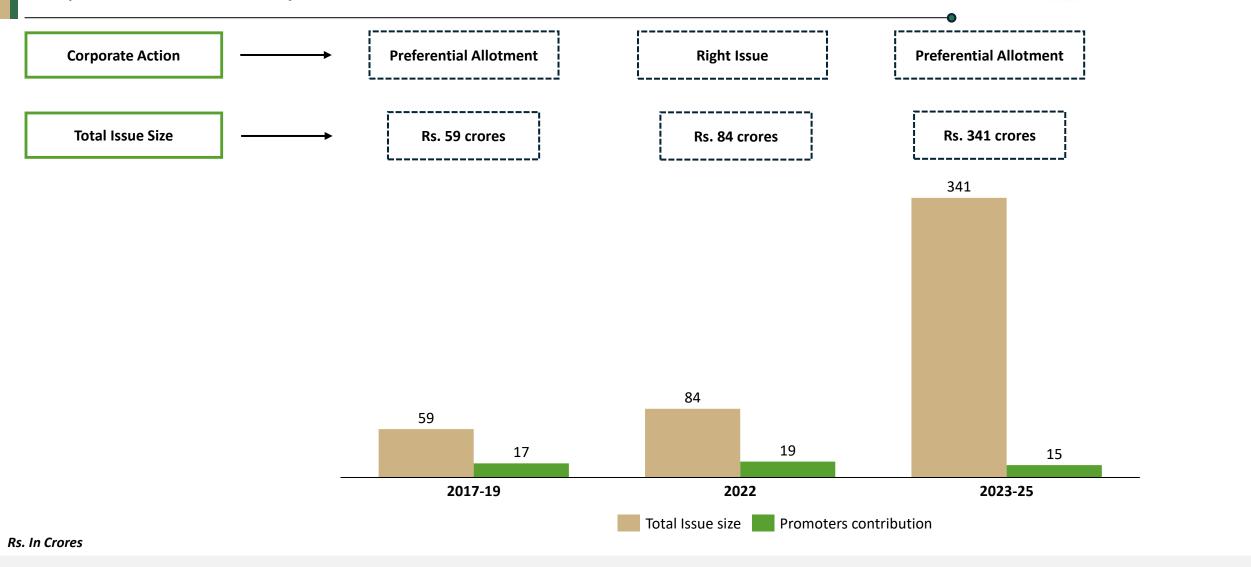
<sup>\* 20,38,015</sup> Warrants have been converted into 2,03,80,150 equity shares of face value of Re. 1 each consequent to sub division

Till 31.12.2024 Rs. 288.90 crores received under preferential issue.

Proceeds will be channeled into investments for growth purpose in the subsidiary company – Bheema Fine Chemicals Private Limited

# **Capital Raise History**





Cumulative promoters participation is to the tune of Rs. 51 crores into company





Thank You!

### **Company:**

### **Investor Relations Advisors:**



SGA Strategic Growth Advisors

CIN: L24219TG1993PLC015963

CIN: U74140MH2010PTC204285

Mrs. Sharanya. M - Company Secretary & Compliance Officer

cs@bhagirad.com

+91-40-42221212 / 42212323 / 23540616

www.bhagirad.com

Ms. Neha Shroff / Mr. Mayur Pednekar

neha.shroff@sgapl.net / mayur.Pednekar@sgapl.net

+91 77380 73466 / +91 70213 26784

www.sgapl.net