Dhampur Bio Organics Ltd.



Date: February 5, 2025

To, The Manager – Listing Dept of Corp. Services, BSE Limited P.J. Towers, Dalal Street, Fort, Mumbai – 400 001 Scrip Code: 543593

The Manager – Listing National Stock Exchange of India Ltd. Exchange plaza, Bandra Kurla Complex Bandra East Mumbai – 400 051 Symbol: DBOL

Dear Sir/Mam,

Sub: Investor Presentation - Q3 FY 2024-25

Please find attached herewith Investor Presentation on the performance of the Company for the quarter and nine months ended December 31, 2024.

The same is also being uploaded on the website of the Company i.e. www.dhampur.com.

You are requested to take the same on record.

Thanking you

Your Sincerely, For Dhampur Bio Organics Limited

Ashu Rawat Company Secretary & Compliance officer



Dhampur Bio Organics Limited

A leading integrated sugarcane processing company in India

Q3 & 9MFY25 Results Presentation





This presentation is strictly confidential and may not be copied, published, distributed or transmitted. The information in this presentation is being provided by Dhampur Bio Organics Limited (also referred to as the 'Company'). By attending the meeting where this presentation is being made or by reading the presentation materials, you agree to be bound by following limitations:

The information in this presentation has been prepared for use in presentations by the Company for information purposes only and does not constitute, or should be regarded as, or form part of any offer, invitation, inducement or advertisement to sell or issue, or any solicitation or initiation of any offer to purchase or subscribe for, any securities of the Company in any jurisdiction, including the United States and India, nor shall it, or the fact of its distribution form the basis of, or be relied on in connection with, any investment decision or any contract or commitment to purchase or subscribe for any securities of the Company in any jurisdiction, including the United States and India. This presentation does not constitute a recommendation by the Company or any other party to sell or buy any securities of the Company.

This presentation and its contents are not and should not be construed as a prospectus or an offer document, including as defined under the Companies Act, 2013, to the extent notified and in force) or an offer document under the Securities and Exchange Board of India (Issue of Capital and Disclosure Requirements) Regulations, 2009 as amended.

This presentation and its contents are strictly confidential to the recipient and should not be further distributed, re-transmitted, published or reproduced, in whole or in part, or disclosed by recipients directly or indirectly to any other person or press, for any purposes. In particular, this presentation is not for publication or distribution or release in any country where such distribution may lead to a breach of any law or regulatory requirement. No person is authorized to give any information or to make any representation not contained in or inconsistent with this presentation or and if given or made, such information or representation must not be relied upon as having been authorized by us. Receipt of this presentation constitutes an express agreement to be bound by such confidentiality and the other terms set out herein. Any failure to comply with this restriction may constitute a violation of applicable securities laws.

No representation or warranty, express or implied, is made as to, and no reliance should be placed on, the fairness, accuracy, completeness or correctness of the information or opinions contained in this presentation. Neither the Company nor any of its affiliates, advisors or representatives shall have any responsibility or liability whatsoever (for negligence or otherwise) for any loss howsoever arising from any use of this presentation or its contents or otherwise arising in connection with this presentation. The information set out herein may be subject to updating, completion, revision, verification and amendment and such information may change materially. This presentation is based on the economic, regulatory, market and other conditions as in effect on the date hereof. It should be understood that subsequent developments may affect the information contained in this presentation, which neither the Company nor its affiliates, advisors or representatives are under an obligation to update, revise or affirm.

This presentation contains forward-looking statements based on the currently held beliefs and assumptions of the management of the Company, which are expressed in good faith and, in their opinion, reasonable. Forward-looking statements involve known and unknown risks, uncertainties and other factors, which may cause the actual results, financial condition, performance, or achievements of the Company or industry results, to differ materially from the results, financial condition, performance or achievements expressed or implied by such forward-looking statements. Unless otherwise indicated, the information contained herein is preliminary and indicative and is based on management information, current plans and estimates. Industry and market-related information is obtained or derived from industry publications and other sources and has not been independently verified by us. Given these risks, uncertainties and other factors, recipients of this document are cautioned not to place undue reliance on these forward-looking statements. The Company disclaims any obligation to update these forward-looking statements to reflect future events or developments.

THIS PRESENTATION IS NOT AN OFFER FOR SALE OF SECURITIES IN INDIA OR ELSEWHERE.

- • • •
- • • •
- • • •
- • • • •
- • • •

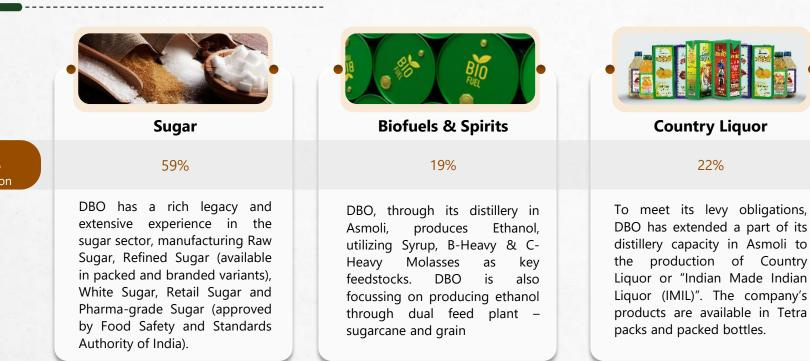
Company Overview

Company at a Glance

Business Overview

Dhampur Bio Organics Limited (DBO) is a leading cane processing company with experience and pedigree extending across 9 decades. Utilising its advanced and integrated manufacturing setups, DBO capitalises on the favourable trends in the sugar and broader agricultural economy. The company is focussed on repositioning itself as a value-added sugar manufacturer on one hand and a bio-energy company on the other. The three manufacturing facilities – in Asmoli, Mansurpur and Meerganj; are strategically located in close proximity to each other enabling better utilisation of resources and increased synergies in production and management.

DBO operates in three business verticals





₹ 2,361 Crores FY24 Revenue

₹ 162 Crores FY24 EBITDA

0.24x Long-term Debt to Equity as on 31st March 24

3 Integrated manufacturing facilities

29,500 TCD Consolidated Sugarcane Crushing Capacity

312.5 KLPD Biofuels & Spirits Capacity on BH Molasses

4.2 Million

Cases per year Country Liquor Capacity

FY24 Revenue Contribution

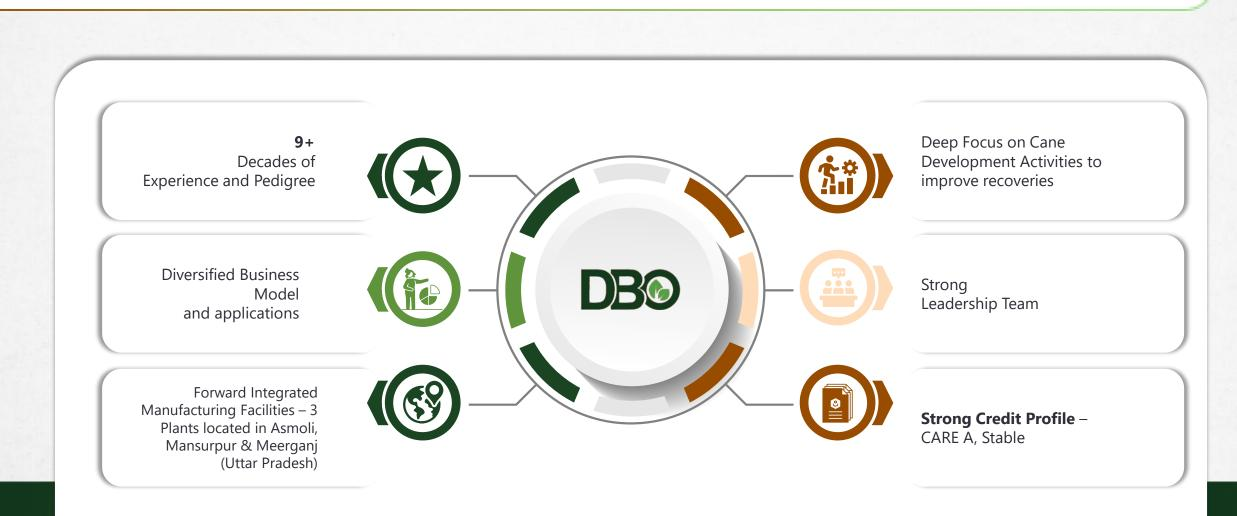
Our Capacities



Capacity	Asmoli Plant (District Sambhal)	Mansurpur Plant (District Muzaffanagar)	Meerganj Plant (District Bareilly)	Total Capacity
	5	Sugar		
Sugarcane Crushing (TCD)	12,500	8,000	9,000	29,500
Sugar Refinery (TPD)	1,100	900	_	2,000
Pharma Grade Sugar (TPD)**	700	_	_	700
LQW Sugar (TPD)	_	_	800	800
	Bio-Fu	els & Spirits		
Bio-Fuels & Spirits (LPD) on BH Molasses	3,12,500	_	-	3,12,500
	Country	Liquor (IMIL)		
Domestic Spirits (Million cases per year)	4.2	-	-	4.2
	I	Power		
Renewable Energy (MW)	43.5	33	19	95.5
Carbon Dioxide (CO2) (TPD)	80	_	_	80

Key Strengths

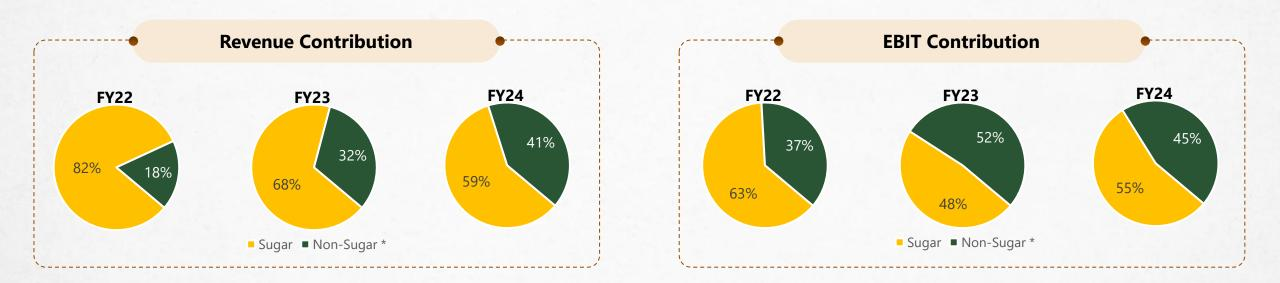




Integrated Business Model with diversified Revenue streams



The company's Sugar division is fully forward integrated into cogeneration and distillery operations that de-risk the core sugar business of the company

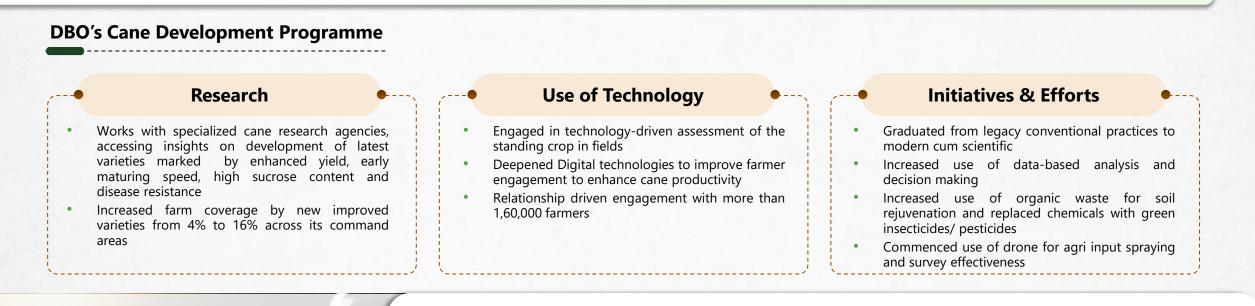


Increasing contribution from Biofuels & Spirits segment bodes well for the company's overall profitability as these segments have more stable margins than Sugar

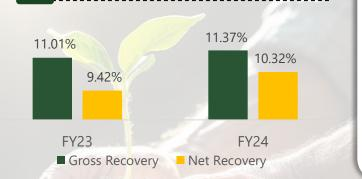
Regular Cane Development & Management activities leading to improved Recovery



The company treats land as a long-term principal asset in the sugar business and recognizes the priority of being able to generate more from less



Leading to improved Recovery Rates



Focus in the future

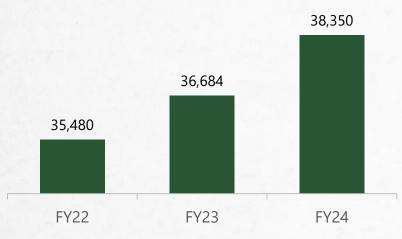
- Implement more transformation initiatives that becomes a recurring culture which Is taken ahead by farmers
- Enhance the intensity of Cane farming which results in more cane from given area with a corresponding decline in logistics time and costs and thus, increased margins
- Understand the agronomy, acclimatize and then replicate new cane variants for improved outcomes
- Embrace international certifications in the cane development process
- Develop and enhance the knowledge of the Cane Development team

Focussing on Sugar Premiumization



The company intends to enhance production of niche, processed and value-added sugar; and moderate exposure to conventional sugar exposed to commodity price risks

Increasing Sugar Realizations (₹/Ton)





Packaged sugar, which currently accounts for less than 2% of country's sugar consumption is likely to grow faster than the existing 12% CAGR



Commencement of institutional supplies began the transformation journey from conventional loose and bulk sugar sales into niche and value-added segment



Intends to enhance packaged sugar capacity at Asmoli and manage inventories and dispatched on behalf of the customer, thus enhancing value and moving closer to the customer





Manufacturing of Pharma-grade sugar by prominent formulation brands which put in repeat engagement orders due to the company's product quality



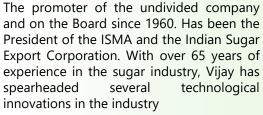
Transforming into a comprehensive sugar solution provider – across grain size, processing, packaging, applications and logistics.

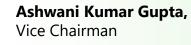
Strong Leadership Team





Vijay Kumar Goel, Chairman







CA with over 40 years of experience in finance, treasury management and capital markets. He has been associated with the Company for over 40 years. Ashwani is a Government nominee on the Boards of Joint Sector Companies and the RBI nominee on the Board of various Banks.

Gautam Goel, Managing Director & CEO



The promoter of the undivided company and was on the Board since 1994. He is President of the ISMA. Gautam has led teams in expanding operations and capacities of the Company. Focused on value-addition, which included pioneering the production of refined sugar in India.



Sandeep Kumar, Whole-time Director

He joined the engineering team of the Company in 1980 and over 40 years of experience in operations, projects, & administration



Vishal Saluja, Independent Director

Vishal has over 20 years of experience as a fund manager. He founded and successfully managed 2 healthcare focused hedge funds in the USA.



Bindu Vashist Goel, Non-Executive Director

Bindu is a promoter of the Company. She is a qualified lawyer and has spearheaded Company's CSR endeavours in education and supports our efforts to achieve diversity in the workplace

Samir Thukral, Independent Director

Samir has been involved since 1982 in commodity trading with a focus on sugar. Samir has domain expertise in Sugar trading which includes logistics and the international sugar futures market.



Ruchika Amrish Mehra Kothari, Independent Director

Ruchika has over 30 years of experience in the woollen textile industry . She has domain knowledge in purchase and import of wool, conversion and marketing and exports of finished yarn



Kishor Shah, Independent Director

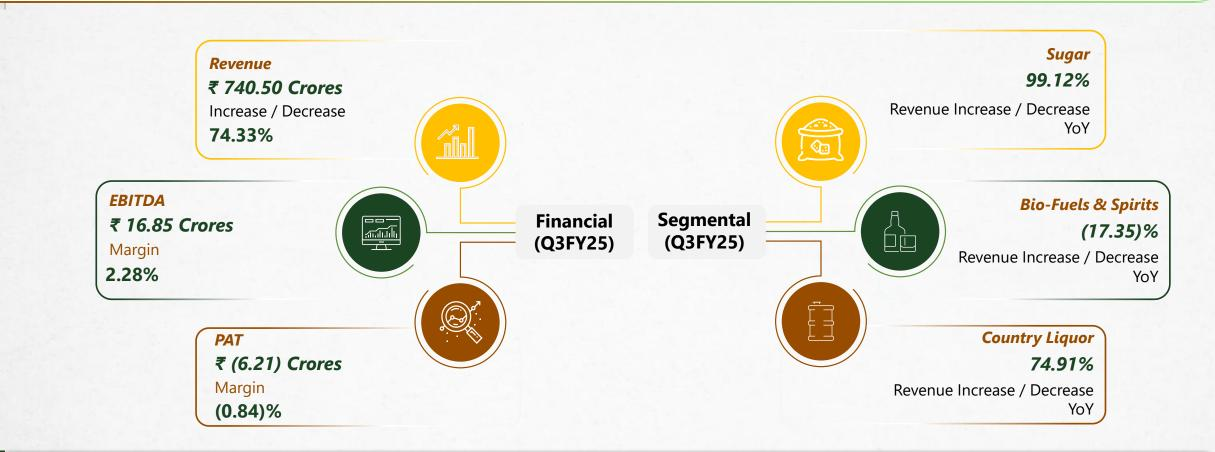
Kishor is a CA with domain expertise in the sugarcane processing industry. He was a Director and CFO of a leading sugar company in India from 1994 to 2015

Financial & Operational Highlights | Q3 & 9M FY25

(Standalone Financials)

Q3FY25 | Highlights

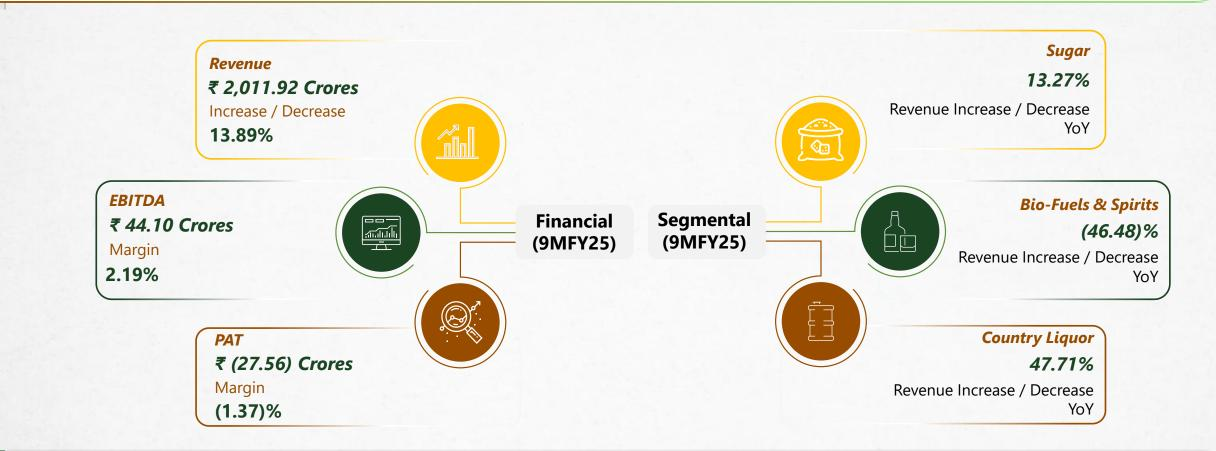




- Revenue reported a robust growth primarily due to strong performance in Sugar and country liquor segments
- EBITDA up by 30.72% YoY to ₹ 16.85 Crs in Q3FY25 as compared to ₹ 12.89 Crs in Q3FY24

9MFY25 | Highlights

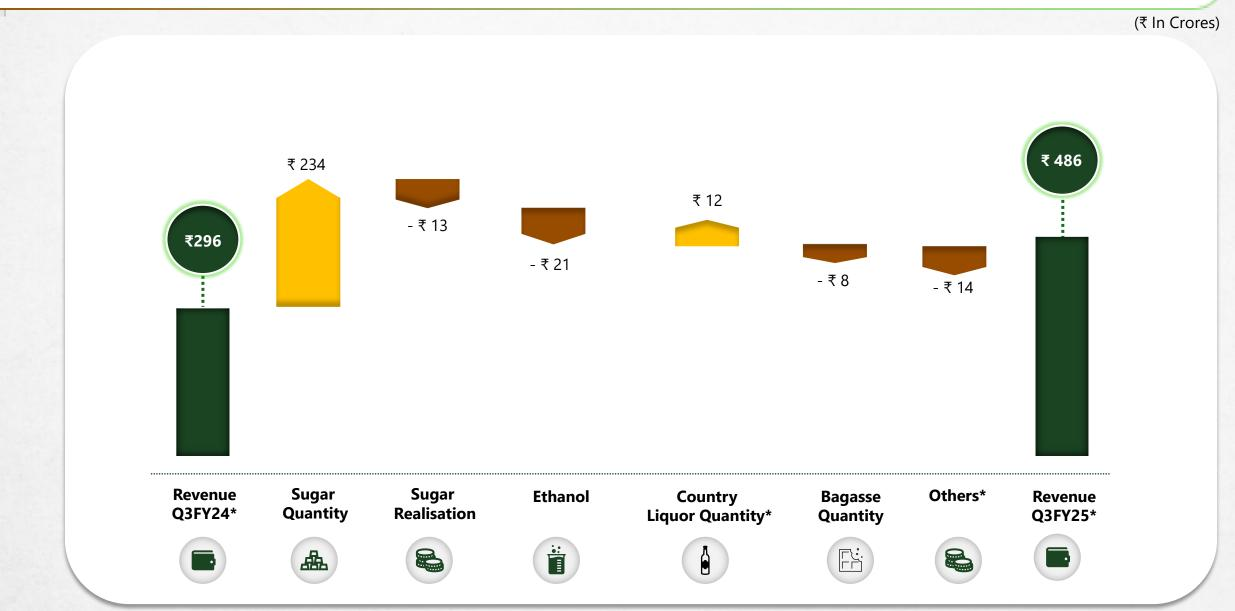




- Revenue reported an upside of 13.89% YoY to ₹ 2,011.92 Crs in 9MFY25 supported by positive performance in sugar and country liquor segments
- EBITDA was stood at ₹ 44.10 Crs in 9MFY25

Net Revenue Analysis (Q3FY25 vs Q3FY24)



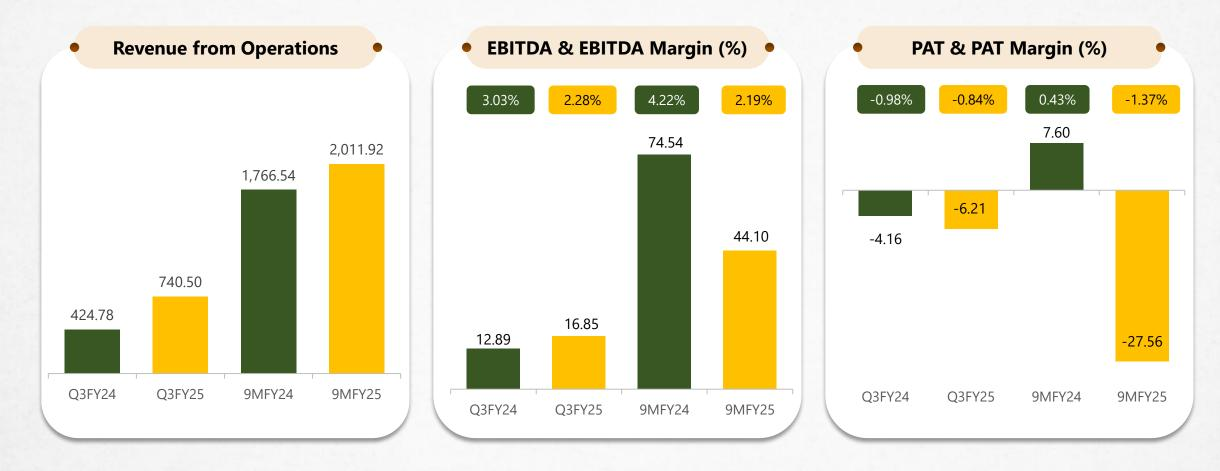


* Revenue net of excise; Others includes other ancillary products

Key Financials – Q3 & 9M FY25



(₹ In Crores)





(₹ In Crores)

Particulars	Q3FY25	Q3FY24	ΥοΥ	9MFY25	9MFY24	ΥοΥ
Revenue from Operations	740.50	424.78	74.33%	2,011.92	1,766.54	13.89%
EBITDA	16.85	12.89	30.72%	44.10	74.54	(40.84%)
EBITDA Margin (%)	2.28%	3.03%	(76 bps)	2.19%	4.22%	(203 bps)
Depreciation and Amortization Expense	14.66	13.61	7.71%	37.86	35.17	7.65%
EBIT	2.19	(0.72)	NM	6.24	39.37	(84.15%)
EBIT Margin	0.30%	(0.17%)	NM	0.31%	2.23%	(192 bps)
Interest	10.04	5.64	78.01%	46.91	27.72	69.23%
PBT*	(7.85)	(6.36)	NM	(40.67)	11.65	NM
PBT Margin (%)	(1.06%)	(1.50%)	NM	(2.02%)	0.66%	NM
РАТ	(6.21)	(4.16)	NM	(27.56)	7.60	NM
PAT Margins(%)	(0.84%)	(0.98%)	NM	(1.37%)	0.43%	NM
EPS (₹ / Share)	(0.94)	(0.63)	NM	(4.15)	1.14	NM

 Revenue at ₹ 740.5 Crores (Including excise duty) in Q3 FY25 –

Sugar sales up by 64%, at ₹ 346 crore, on account of higher volumes

Bio Fuels volumes down by 26% (44000 KL) at ₹ 83 crore

Sharp increase in CL volumes by 68% (464129 cases) at 283 cr (Including excise)

Operating profitability has been impacted due to substantially reduced pol levels

Interest Costs up by 78.01%, mainly on account of higher working capital requirements due to higher sugar inventory levels

* Before exceptional item

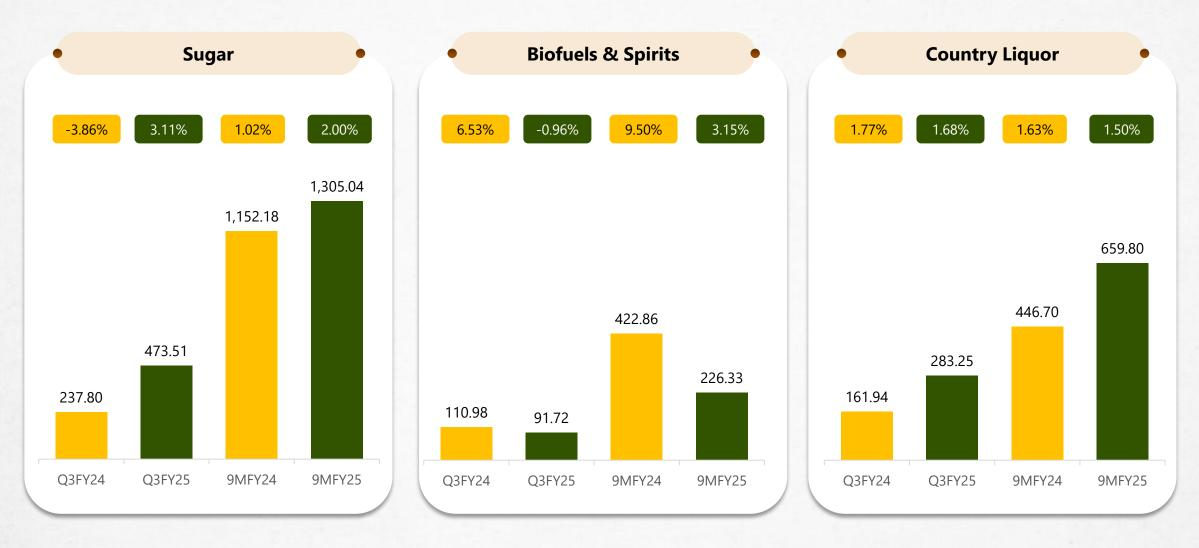
Segmental Performance Q3FY25

(Standalone Financials)

Segment Highlights – Q3 & 9MFY25



Revenue (₹ In Crores) & EBIT Margin (%)



Segment Overview – Q3 & 9MFY25



(₹ In Crores)

Segment Performance

Particulars (₹ in Crores)	Q3FY25	Q3FY24	ΥοΥ	9MFY25	9MFY24	ΥοΥ
		Sugar				
Revenue	473.51	237.80	99.12%	1,305.04	1,152.18	13.27%
EBIT	14.72	(9.17)	NM	26.11	11.72	122.78%
EBIT Margin (%)	3.11%	(3.86%)	NM	2.00%	1.02%	98 bps
		Biofuels & S	pirits			
Revenue	91.72	110.98	(17.35%)	226.33	422.86	(46.48%)
EBIT	(0.88)	7.25	NM	7.13	40.16	(82.25%)
EBIT Margin (%)	(0.96%)	6.53%	NM	3.15%	9.50%	(635 bps)
		Country Lic	luor	•	·	
Revenue	283.25	161.94	74.91%	659.80	446.70	47.71%
EBIT	4.77	2.86	66.78%	9.91	7.30	35.75%
EBIT Margin (%)	1.68%	1.77%	(8 bps)	1.50%	1.63%	(13 bps)



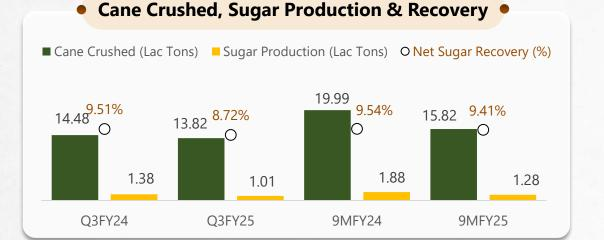
Revenue Mix




Particulars	UOM	Q3FY25	Q3FY24	9MFY25	9MFY24		
Sugar							
Sugar Production	Tons	1,01,401	1,37,761	1,28,212	1,87,676		
Sugar Sales	Tons	89,252	30,948	2,83,556	2,23,785		
Avg. Realisation	₹/Ton	38,714	40,142	38,895	37,966		
Inventory*	Tons	1,11,428	1,06,578	1,11,428	1,06,578		
Valuation Rate *	₹/Ton	37,648	34,445	37,648	34,445		
Renewable Energy							
Power Generation	In Mn. Units	87.58	99.73	105.69	182.87		
Power Export	In Mn. Units	29.16	37.48	35.71	58.24		
Avg. Realisation	₹/Unit	3.44	3.44	3.44	3.44		
Biofuels & Spirits							
Ethanol Production	Mn BL	15.60	19.51	34.72	70.94		
Ethanol Sale	Mn BL	12.90	17.35	33.43	67.66		
Avg. Realisation	₹/BL	64.02	58.87	59.92	58.52		
Ethanol Stock	Mn BL	0.86	1.24	0.86	1.24		
	C	ountry Liquor					
Sales	No. of Cases	11,50,923	6,86,794	26,86,104	18,76,830		
Avg. Realisation (Net of Excise)	₹/Cases	274.67	280.15	274.54	282.27		

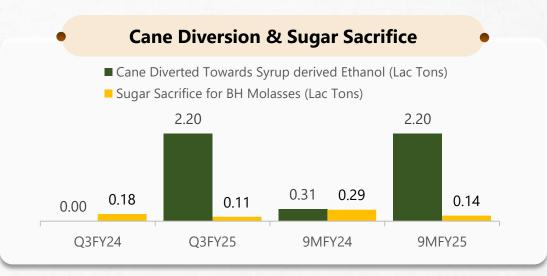
Operational Highlights - Sugar





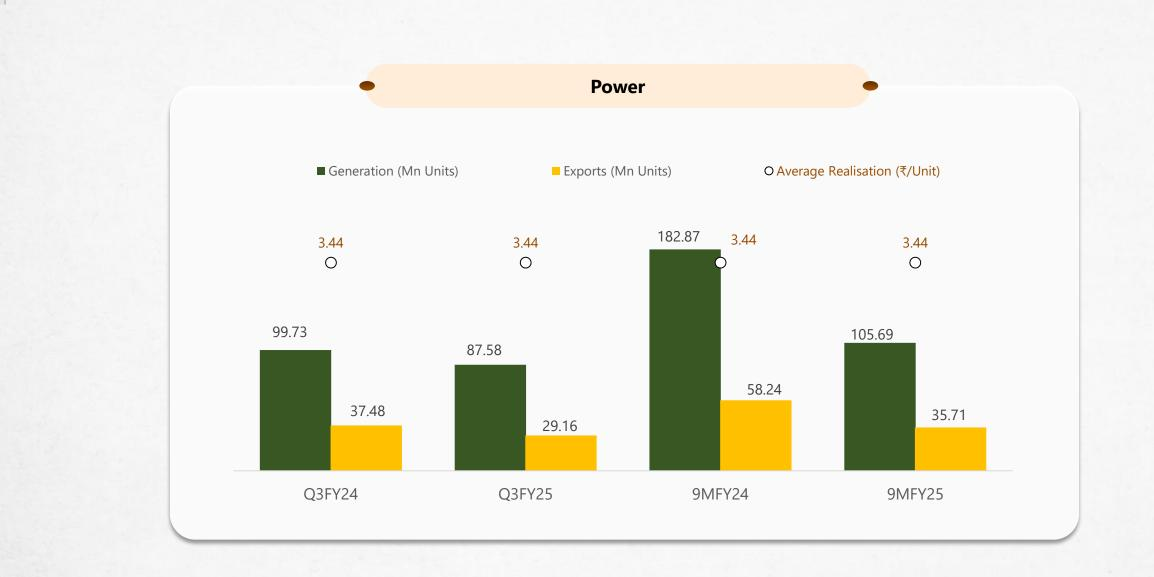






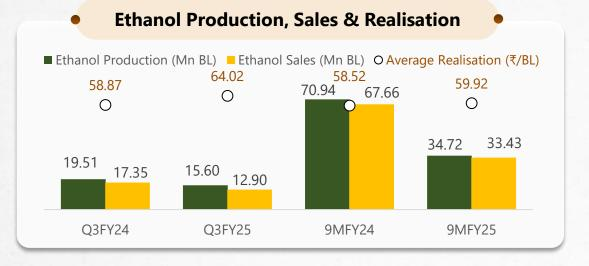
Operational Highlights - Power

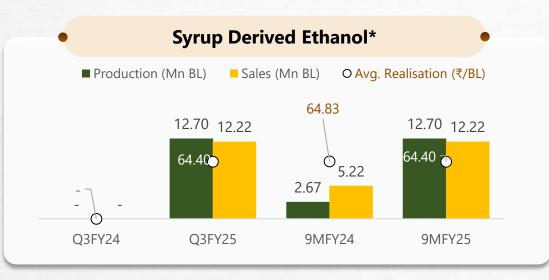


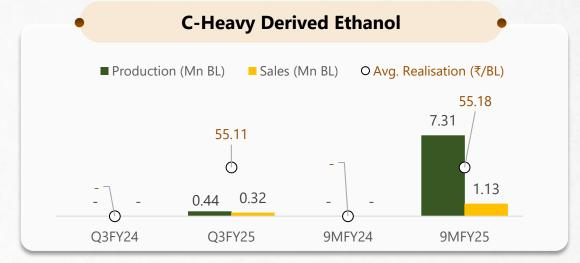


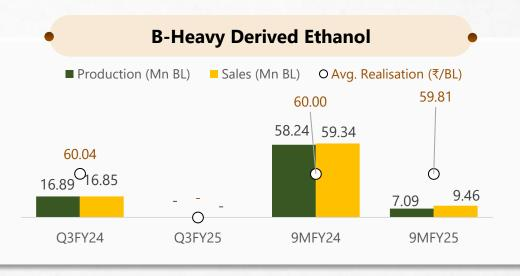
Operational Highlights - Bio Fuels & Spirits





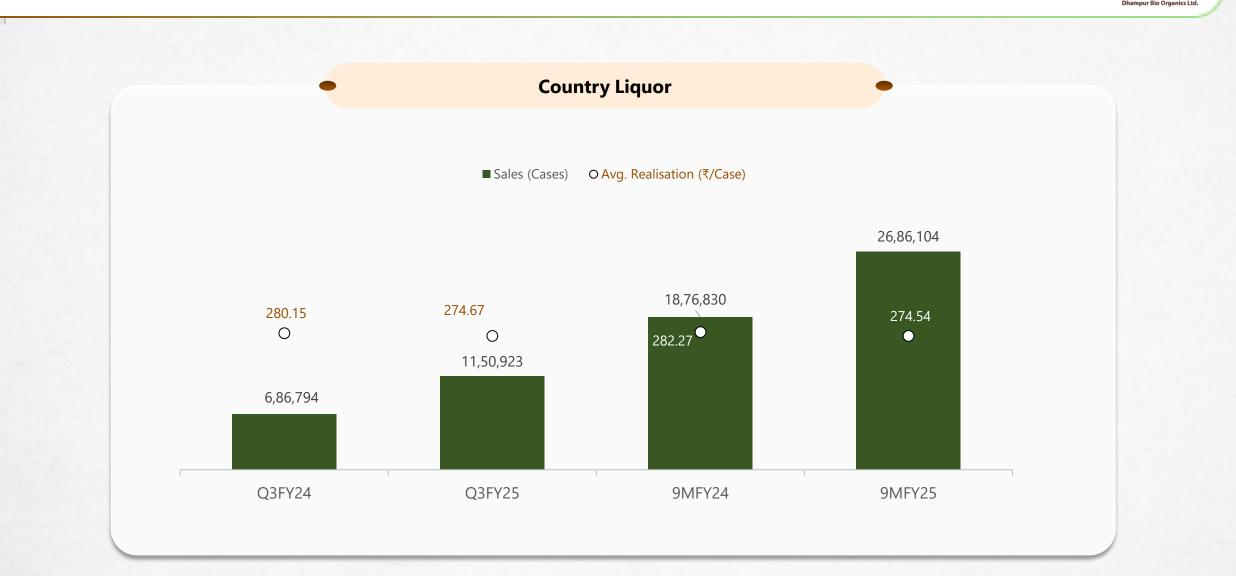






1. Ethanol Stock as on 31st December 2024 was at 0.86 (Mn BL) and as on 31st December 2023 was at 1.24 (Mn BL) 2. Cane diverted for sugarcane derived ethanol was at 2.20 Lacs tons in the Q3FY25

Operational Highlights - Country Liquor



Balance Sheet Highlights





- Long term and short-term ratings of the Company assigned at A (Outlook-Stable) by Care Ratings
- The Company repaid long term loans of ₹ 49 crores for 9 Months ending FY'25



Industry dynamics

26



- The gross sugar production for SS 2024-25 has been revised to 31 million tons. Sugar diversion towards ethanol is expected to be around 3.75 million tons. Domestic sugar consumption is projected at 28 million tons.
- The government has allowed the export of 1 million tons of sugar, considering the adequate stock levels in India.
- The price of C-heavy derived ethanol has been increased by INR 1.69/ltr, from INR 56.28/ltr to INR 57.97/ltr.
- Other feed-stock based Ethanol prices remain unchanged.
- As of December 22, 2024, approximately 79 crore liters of ethanol have been supplied against the allocated 835 crore liters in cycle 1 for ESY 2024-25, representing 9.5% of the allocation. The supply breakdown stands at 47% from the sugar sector and 53% from the grain sector.
- As of December 22, 2024, the ethanol blending percentage has reached 15.7%.

• • • • • •

- • • •
- • • • •
- • • •

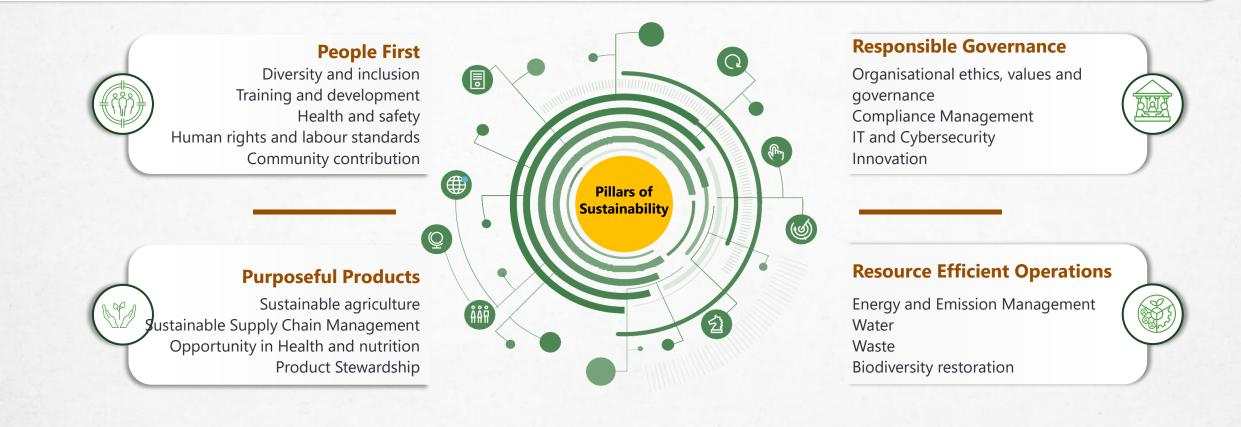
Balanced Growth for a Sustainable Tomorrow

Summary of ESG content

Our ESG Strategy Construct




During FY 2022-23, the Company conducted a materiality assessment to identify sustainability issues that are important to both the company and its stakeholders. This assessment involved identifying potential issues, engaging with stakeholders to understand their perspectives, and prioritizing the most important issues to address. Basis the same, DBO's ESG strategy construct is designed comprising four pillars: Responsible Governance, Resource Efficient Operations, People First, and Purposeful Products. Each pillar plays a crucial role in promoting long-term value creation, mitigating risks, and fostering positive impacts on the environment, society, and the company's stakeholders.



Our Contribution to UN SDGs



Our material topics align with the following Sustainable Development Goals set forth by United Nations (UN SDGs)





Annexures

Our Certifications



J		
1		K
	$\mathbf{\mathbf{v}}$	K
٦		- /

Certificate of Drug Formulation Approval

Dhampur Bio Organics Limited, Unit-Asmoli Division Sugar has been granted license(s) to manufacture Pharmaceutical Grade Sugar Quality ICUMSA 45 conforming to I.B./B.P./U.S.P specification



Certificate of Drug Formulation Approval

Dhampur Bio Organics Limited, Unit-Mansurpur has been certified with ISO 9001:2015 for manufacturing of Refined White Sugar



ISO 14001:2015

Dhampur Bio Organics Limited, Unit-Mansurpur has been certified with ISO 14001:2015 for manufacturing of Refined White Sugar.

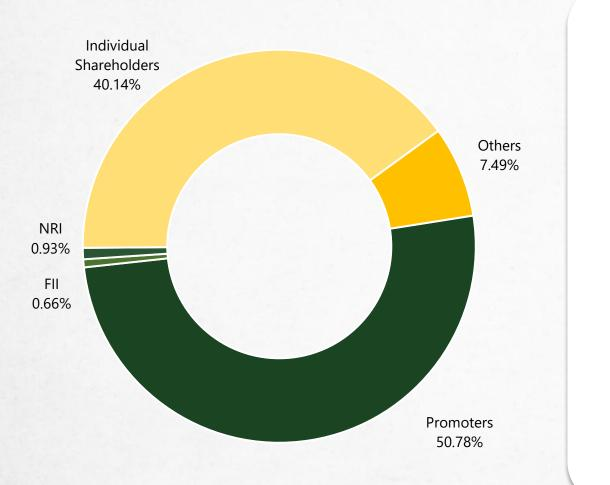


GFSSC 22000 Food Safety System Certification FSSC 22000

Dhampur Bio Organics Limited, Unit-Mansurpur has been certified with FSSC 22000 for manufacturing of Refined Sugar.

Shareholders Information





Shareholder Information as on 31 st December 2024					
BSE Ticker	543593				
NSE Symbol	DBOL				
Market Cap (in Rs. Crores)	754.83				
% Free- float	49.22%				
Free Float Market Cap (in Rs. Crores)	522.98				
Shares Outstanding (Crores)	6.64				
3M ADTV (Shares)	1,29,363				
3M ADTV (in Rs. Crores)	1.74				
Industry	Sugar				

Thank You



Dhampur Bio Organics Limited: Nalin Kumar Gupta, Chief Financial Officer nalingupta@dhampur.com



Ernst & Young LLP:

Rohit Anand: <u>Rohit.anand4@in.ey.com</u> Riddhant Kapur: <u>Riddhant.kapur@in.ey.com</u> Anubhav Khandelwal: <u>Anubhav.khandelwal@.in.ey.com</u>