CONCORD BIOTECH LIMITED

B-1601-1602, B-wing Mondeal Heights, Iskcon Cross Road, S. G. Highway, Ahmedabad-380015, Gujarat. Phone: +91-79-68138700 Fax: +91-79-68138725 CIN No.: L24230GJ1984PLC007440

Email ID: complianceofficer@concordbiotech.com

February 14, 2025

To

The Manager, Listing Department

National Stock Exchange of India Ltd.

Plot No. C/1 G Block,

Bandra-Kurla Complex, Bandra (East),

Mumbai -400 051 Symbol: CONCORDBIO To

General Manager, Listing Department

BSE Limited

Phiroze Jeejabhoy Towers,

Dalal Street,

Mumbai – 400 001 Scrip Code: 543960

Dear Sir/Ma'am,

Sub.: Investor's Presentation for the Third Quarter and Nine Months ended December 31, 2024

Pursuant to Regulation 30 of Schedule III Part A of SEBI (Listing Obligations and Disclosure Requirements) Regulations, 2015," INVESTOR'S PRESENTATION" on Financial Results for the Third Quarter and Nine Months ended December 31, 2024 is enclosed.

Kindly take the above on records.

Thanking you,

For Concord Biotech Limited

Prakash Sajnani Company Secretary and Compliance Officer M. No. F6242

Encl: As above

Regd. Office & Plant: 1482-1486, Trasad Road, Dholka, Dist. Ahmedabad-382225. (India) Phone: +91-2714-222604, 398200 Fax: +91-2714-222504 Website: www.concordbiotech.com



Safe Harbor

This presentation and the accompanying slides (the "Presentation"), which have been prepared by **Concord Biotech Limited** (the "Company"), have been prepared solely for information purposes and do not constitute any offer, recommendation or invitation to purchase or subscribe for any securities, and shall not form the basis or be relied on in connection with any contract or binding commitment whatsoever. No offering of securities of the Company will be made except by means of a statutory offering document containing detailed information about the Company.

This Presentation has been prepared by the Company based on information and data which the Company considers reliable, but the Company makes no representation or warranty, express or implied, whatsoever, and no reliance shall be placed on, the truth, accuracy, completeness, fairness and reasonableness of the contents of this Presentation. This Presentation may not be all inclusive and may not contain all of the information that you may consider material. Any liability in respect of the contents of, or any omission from, this Presentation is expressly excluded.

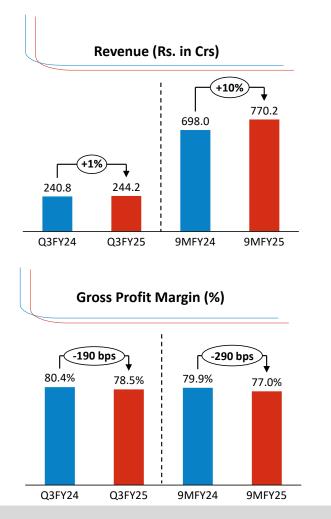
Certain matters discussed in this Presentation may contain statements regarding the Company's market opportunity and business prospects that are individually and collectively forward-looking statements. Such forward-looking statements are not guarantees of future performance and are subject to known and unknown risks, uncertainties and assumptions that are difficult to predict. These risks and uncertainties include, but are not limited to, the performance of the Indian economy and of the economies of various international markets, the performance of the industry in India and world-wide, competition, the company's ability to successfully implement its strategy, the Company's future levels of growth and expansion, technological implementation, changes and advancements, changes in revenue, income or cash flows, the Company's market preferences and its exposure to market risks, as well as other risks. The Company's actual results, levels of activity, performance or achievements could differ materially and adversely from results expressed in or implied by this Presentation. The Company assumes no obligation to update any forward-looking information contained in this Presentation. Any forward-looking statements and projections made by third parties included in this Presentation are not adopted by the Company and the Company is not responsible for such third party statements and projections.

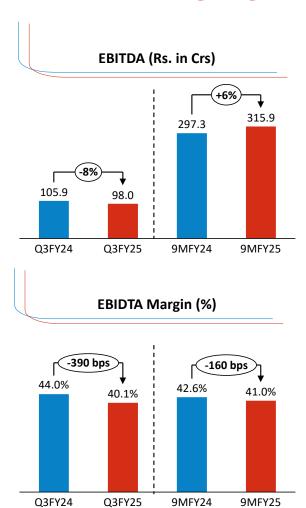
All Maps used in the presentation are not to scale. All data, information, and maps are provided "as is" without warranty or any representation of accuracy, timeliness or completeness

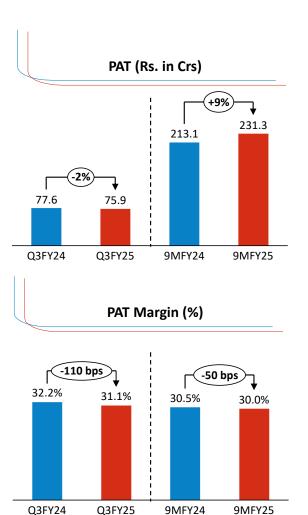


Q3 & 9MFY25 Key Financial Highlights

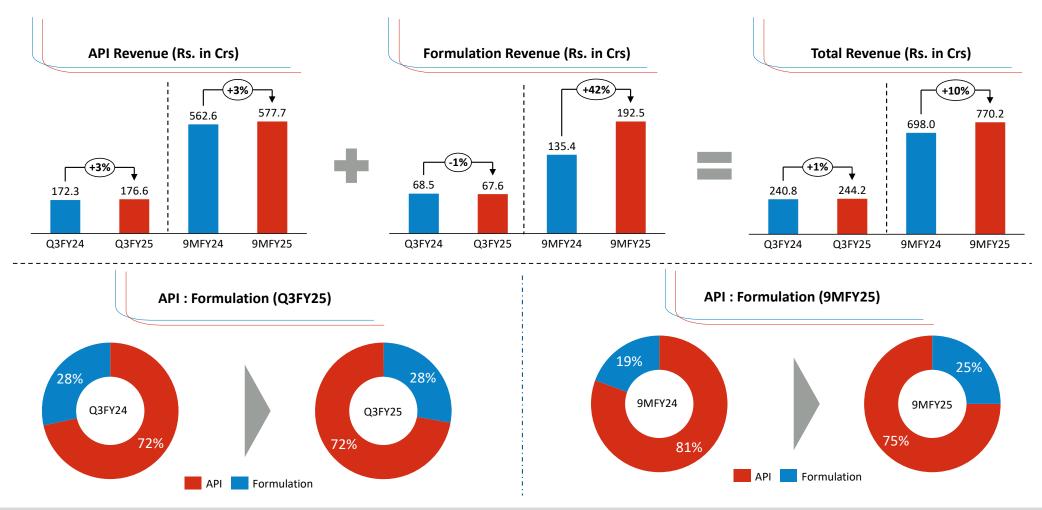
Q3 & 9MFY25 Consolidated Financial Highlights



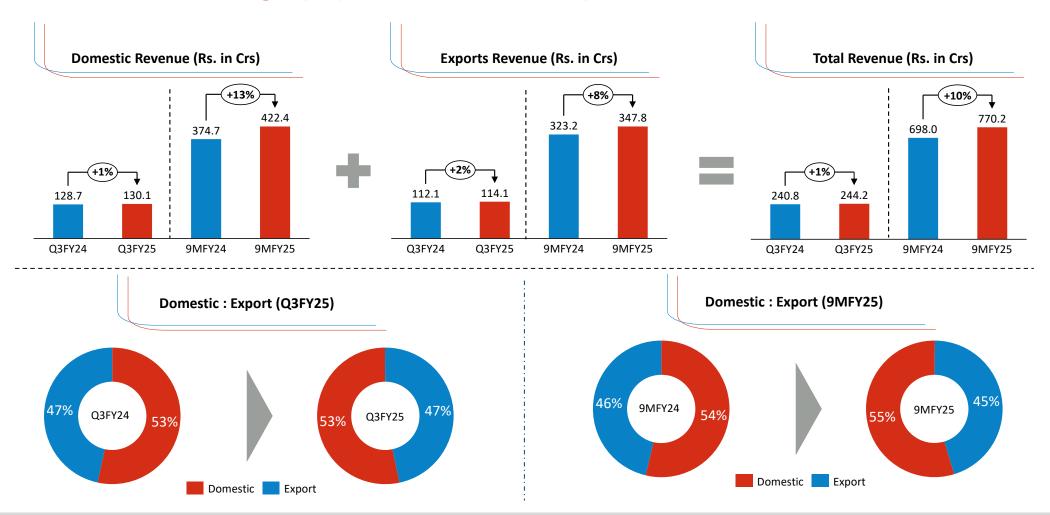




Q3 & 9MFY25 Segment wise Revenue Split



Q3 & 9MFY25 Geography wise Revenue Split



Management Commentary



Ankur Vaid

Joint Managing Director &
Chief Executive Officer

Commenting on the Q3FY25 performance of the company Mr. Ankur Vaid, Joint Managing Director & Chief Executive Officer for Concord Biotech Limited said,

Revenue for Q3FY25 stood at Rs. 244 crs as, a growth of 1% on a Y-o-Y basis. Our EBIDTA margins stood at 40.1%. Our Profit after tax stood at Rs. 75.9 crs in Q3FY25. Revenues from API segment grew at 3% over the same period last year, the growth was impacted on account of lumpiness in the procurement pattern of customers and some spill over of revenue to the following quarter. We remain optimistic of our growth in both API & Formulation segment on the back of new product addition, customer addition and incremental wallet share gain from existing customers.

At Concord, with the largest portfolio of fermentation-based APIs for immunosuppressants, along with the addition of new products in Anti-Infectives, Oncology, and Anti-Bacterial therapies, alongside our rapidly growing formulation business in critical care in India and emerging markets, we are poised to outpace industry growth. We remain optimistic about achieving our long-term target of a 25% CAGR over the next five years.

Additionally, we are actively exploring CDMO/CMO opportunities with customers worldwide. Given Concord's capabilities and capacities, we are confident in seizing this opportunity sooner rather than later, which will further accelerate our growth trajectory.

We remain highly optimistic about the future growth of both segments. Our continued focus on reliable supply, innovation, and customer satisfaction remains the driving force behind our success and growth moving forward.

Q3FY25 Consolidated Profit & Loss Account

Profit and Loss (Rs. in Crs)	Q3FY25	Q3FY24	YoY	9MFY25	9MFY24	YoY
Revenue from Operations	244.2	240.8	1%	770.2	698.0	10%
Cost of Goods Sold	52.4	47.1		177.0	140.4	
Gross Profit	191.8	193.7	-1%	593.2	557.6	6%
Gross Profit Margin	78.5%	80.4%		77.0%	79.9%	
Employee Cost	34.6	30.7		100.0	89.1	
Other Expenses	59.2	57.1		177.3	171.3	
EBITDA	98.0	105.9	-8%	315.9	297.3	6%
EBITDA Margin	40.1%	44.0%		41.0%	42.6%	
Depreciation	13.3	13.5		39.8	39.9	
Other Income	14.7	8.2		35.1	23.0	
ЕВІТ	99.4	100.6	-1%	311.2	280.4	11%
Finance Cost	0.1	0.5		0.4	2.1	
Share in Profit/(loss) in JV and Associates	1.8	3.0		0.2	5.6	
Profit before Tax	101.2	103.1	-2%	311.0	283.8	10%
Tax	25.2	25.5		79.8	70.8	
PAT	75.9	77.6	-2%	231.3	213.1	9%
PAT Margin %	31.1%	32.2%		30.0%	30.5%	
EPS	7.26	7.41		22.11	20.37	



Company Overview

Concord Biotech at a Glance

Concord Biotech Limited is a R&D driven biopharma Company that manufactures

Active Pharmaceutical Ingredients (API) through fermentation & semi-synthetic process and finished formulations.

Key Highlights

Portfoliospanning

30+

FermentationAPIs

135+

Drug Master Files (DMFs) filed globally

98

Approved formulation products across markets

Fermentation capacity of

1,250m³

4

ANDAs approved for products from our facilities

Overall formulation manufacturing capacity of

802Mn Units



Expertise in Fermentation Technology

- ✓ **Expertise in fermentation-**based API manufacturing with high entry barriers
- ✓ One of the few global players **delivering consistently** in this specialized segment
- ✓ Built one of the largest fermentation capacities globally



Continuous
Investment in R&D
Driven Innovation

- ✓ Strong focus on R&D & State-of-the-art R&D facilities.
- ✓ Dedicated team of scientists.
- ✓ **Commitment to innovation** enables us to stay ahead of market trends.
- ✓ **Robust pipeline** for addition **of new products** to meet evolving market demands



Upholding the Highest Standards of Quality and Compliance

- ✓ World-class infrastructure adhering to global quality benchmark
- ✓ Facilities inspected by USFDA, EU GMP, WHO, and PMDA, Japan
- ✓ Presence in over 70 countries, including regulated markets



Driven by Expertise and Consistent

Performance

- ✓ **Visionary leadership** driving consistent growth and global expansion
- ✓ Evolved from single-product to **multi-product company**
- ✓ Focus on fermentation, research, manufacturing, and compliance
- ✓ Positioned for **sustained leadership through innovation**

Driving Innovation Through Our Expertise

Mission Focus

Dedicated to deliver high-quality product that enhance human health, driven by innovation and customer centricity, fostering partnerships that make a meaningful impact

Visionary Leadership

Led by industry veterans. Our strategic decisions help us navigate challenges and drive sustained growth. This positions us as a trusted industry leader, committed to shaping a healthier tomorrow

Regulatory Compliance

Rigorous adherence to regulatory standards is integral to our operations, ensuring product integrity and customer trust, bolstering our reputation as a reliable partner in healthcare

Fermentation Expertise

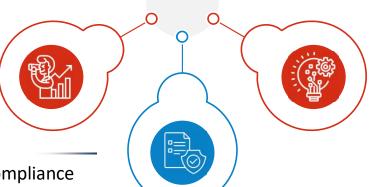
Through our strong fermentation capabilities, we produce high-quality APIs, setting us apart in biotechnology and ensuring superior efficacy in medicines

Diversified Portfolio

We offer full baskets of immunosuppressants in addition to our products in oncology and anti infectives making total count of 30 fermentation-based API's. This helps in ensuring resilience against market fluctuations and meeting diverse pharmaceutical needs effectively

Commitment to Innovation

Our heavy investment in R&D drives continuous process optimization, new product development, and industry leadership, fueling breakthroughs that shape the future of healthcare



ши

API Business Overview

API Overview

One of the **leading global** developers and manufacturers of **Fermentation-based APIs**

Focus on Niche Fermentation API's with backward integration to Key Starting Material

Diversified Product Portfolio of API's including Immuno-suppressant, Oncology, Anti-Infectives & Anti-Fungal

Key Products

- Immunosuppressant	Oncology	Antibacterial	Antifungal	Others
→ Tacrolimus	→ Temsirolimus	→ Mupirocin	→ Anidulafungin	+ Lovastatin
→ Mycophenolate Mofetil	→ Everolimus	→ Mupirocin Calcium	→ Capspofungin Acetate	→ Pravastatin Sodium
→ Mycophenolate Sodium	→ Romidepsin	→ Polymyxin B Sulfate	→ Micafungin Sodium	◆ Enzymes
→ Cyclosporine	→ Mitomycin	→ Teicoplanin	→ Amphotericin B	
→ Sirolimus	→ Dactinomycin	→ Vancomycin Hydrochloride	→ Nystatin	
→ Pimecrolimus	→ Staurosporin	→ Fidaxomicin		
→ Everolimus Premix 2%	→ Midostaurne			
+ Voclosporin	→ Everolimus Premix 9.09%			
Y24 – Rs~828 Crores Rev	enue	FY24 – 81% Revenue Split		30+ Fermentation APIs

Formulation Business Overview

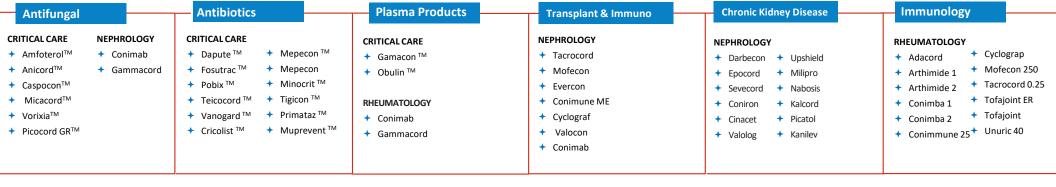
Formulation Overview

Commercialization of Formulations business in 2016 to capitalize on the **benefits of backward integration**

Operate through **B2B model** across regulated and emerging markets
For India Market, operate via **B2B & B2C model**

Currently manufacturing **Oral Solid Dosages** (tablets, capsules and oral suspension)
Foraying into **Injectables** with our upcoming facility

Key Products



FY24 - Rs~189 Crores Revenue

FY24 – 19% Revenue Split

98 Approved Products

Trusted CDMO partner for Fermentation & Semi-Synthetic API's

CDMO Overview

Provide contract research and manufacturing services for developing APIs and formulations.

Prioritizes innovation, backed by a DSIRcertified R&D facility with a team of 170+ people **Expertise in fermentation technology** and **strong R&D infrastructure** enable us to undertake complex projects and deliver **high-quality outcomes**

Key Strengths & Opportunities Services Include Strain Improvement Advanced fermentation capabilities, expertise in strain isolation and enhancement, and scalable processes Media Optimization Facilitates smooth transitions from lab research to full-scale production Specializes in Contract Research Manufacturing, with a focus on fermentation Process Development and semi-synthesis The Biosecure Act enhancing further opportunities for global players to evaluate us Downstream Processing as a trusted CDMO player

Pushing Boundaries through Manufacturing Capabilities

Unit I (API) - Dholka, Gujarat



FY2000 Operations commenced

112302 sq.m. Spread across

450 m³ Installed capacity

Unit II (Formulations) - Valthera, Gujarat



FY2016 Operations commenced

94826 sq.m. Spread across

802Mn Units Installed capacity

Unit III (API) - Limbasi, Gujarat



FY2021 Operations commenced

596309 sq.m. Spread across

800 m³ Installed capacity



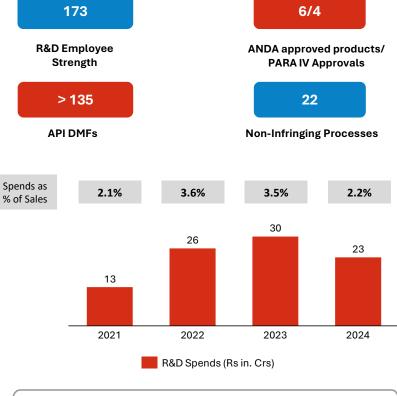
Quality is deeply ingrained in our DNA ensuring processes and products meet the highest international standards. Both our API facilities are designed and operated in strict adherence to Current Good Manufacturing Practices (cGMP). This commitment has been validated by inspections from various global regulatory bodies such as the USFDA, EUGMP, Japanese AFM, Korean FDA, and Indian State GMP.



Accreditation: Formulation

Quality is of utmost importance in our formulation operations. Dedicated quality control, quality assurance, and regulatory affairs teams ensure compliance with national and international standards. Our formulation facility aligns with global regulatory requirements and has been successfully inspected by leading regulatory authorities worldwide, reflecting our cGMP commitment

Pioneering R&D Capabilities



Robust pipeline of more than 10 products across different therapeutic segments of Oncology, Anti-Infectives & Anti-Fungal

R&D Initiatives:

Cost Improvement

New Product Development

Process Improvement

Technology Transfer

Scale-Up Initiatives

Enhancement of Backward Integration

State-of-the-Art Facilities: Where Ideas Materialise

API R&D Lab

- Specialized capabilities for isolation of strains, mutation, and passive selection of microbial strains, as well as strain improvement processes.
- Our R&D strengths enable us to drive innovation and develop new active pharmaceutical ingredients efficiently
- Equipped with fermenters and a pilot plant facility, allowing us to seamlessly scale up fermentation processes from lab scale to commercial production scale.

Our integrated R&D capabilities across API and formulations development allow us to bring new and innovative pharmaceutical products to the market effectively.

Formulations R&D Lab

- Focus on formulation development leveraging advanced analytical capabilities.
- R&D team works closely with our API experts to ensure our products meet the highest standards of quality and efficacy while providing optimal drug delivery and patient convenience

DMF Fillings Across Geographies

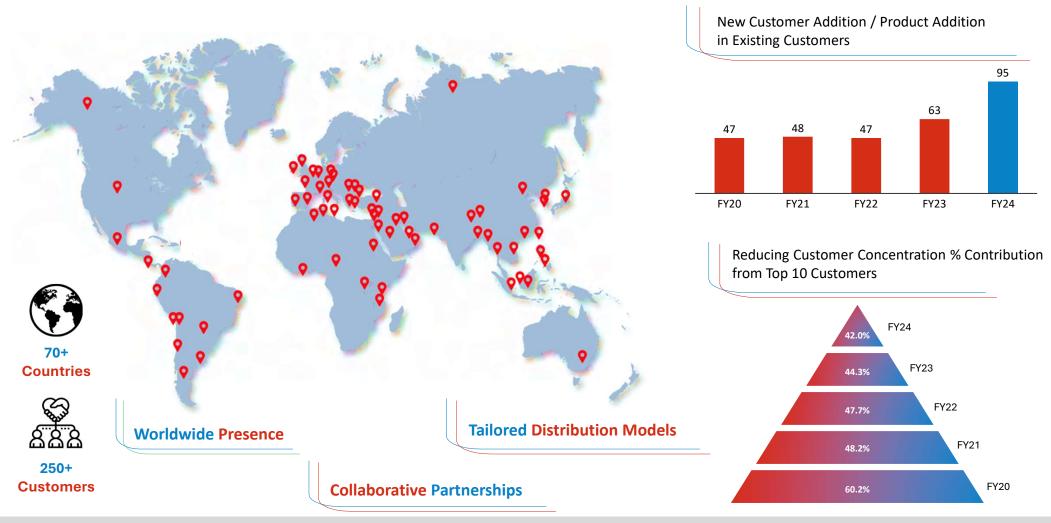
	Molecules —	US	EU	Canada	Japan	China
Immuno- Suppressants	Tacrolimus	✓	✓	✓	✓	✓
	Mycophenolate Mofetil	✓	✓	✓	✓	✓
	Mycophenolate Sodium	✓	✓	✓		✓
	Cyclosporine	✓	✓	✓	✓	✓
	Sirolimus	✓	✓		✓	
	Pimecrolimus	✓				
Oncology	Temsirolimus	✓				
	Everolimus	✓	✓	✓	✓	
	Romidepsin	✓				✓
	Mitomycin	✓	✓			
	Dactinomycin	✓				
	Midostaurin	✓				
Anti- Bacterial	Mupirocin	✓	✓	✓		✓
	Mupirocin Calcium	✓	✓	✓		
	Vancomycin Hydrochloride	✓	✓			
Others –	Lovastatin	✓	✓			
	Pravastatin Sodium	✓	✓			

Wide Range of Formulation Product Portfolio for Overseas Markets

Regulated Markets Product Name ANDA Approval Mycophenolate Mofetil Capsules Mycophenolic Acid DR Tablets USP Mycophenolate Mofetil Tablets Tacrolimus Capsules USP



Diversified Customer Base



Paving the Way for Sustainability

Our Vision for Sustainability

Sustainable Manufacturing

Global Green Leadership

Environmental Conservation

The Path of Sustainability

Research & Development

Efficient Resource Management

Constant Improvement & Adaptation





Awarded Bronze Medal by EcoVadis



Our Initiatives on Sustainability

- ✓ Corporate Social Responsibility
- ✓ Driving towards sustainable future
- ✓ Reduced ecological harm
- ✓ Improved water quality



Received

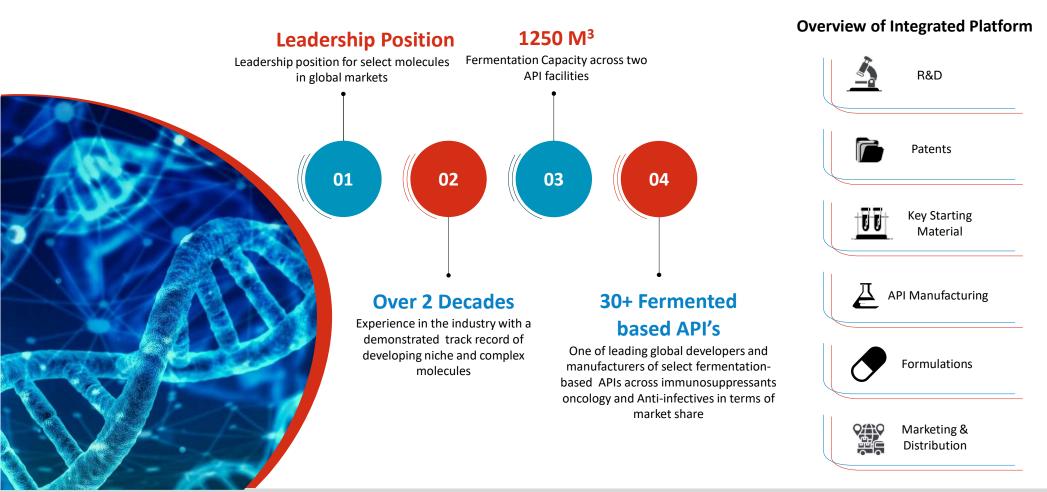
ISO-14001:2015 & ISO-45001:2018

Certifications



Key Business Differentiators

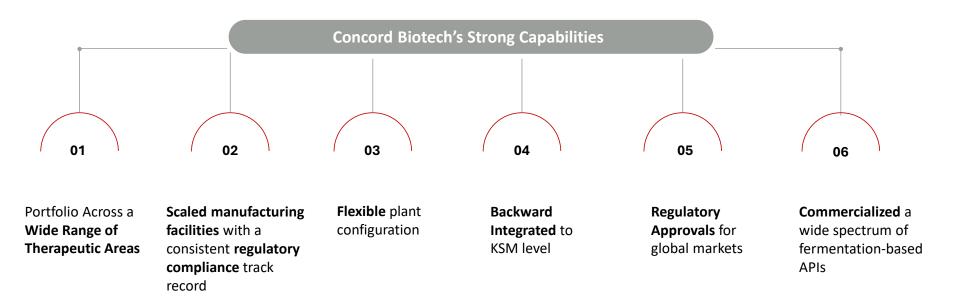
End-to-End Expertise in Complex Fermentation Value Chain



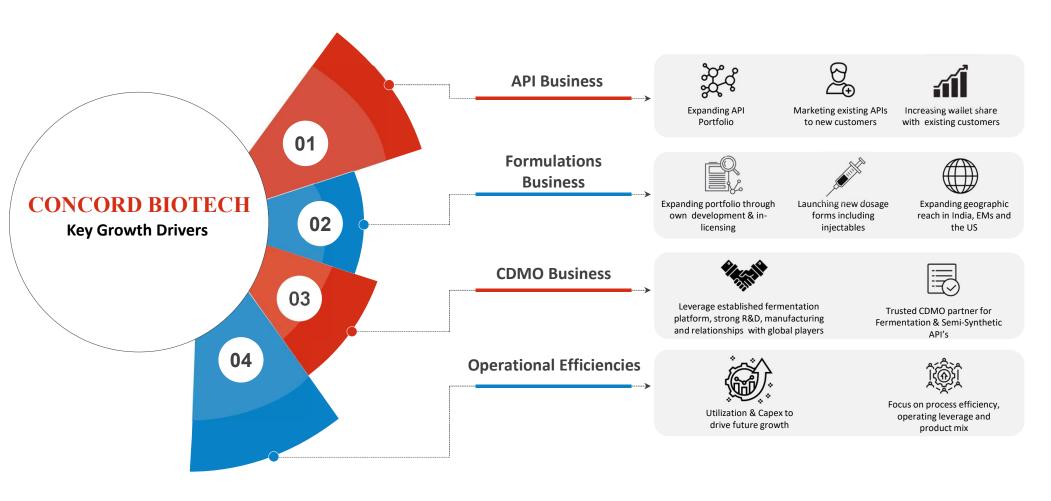
Constructing Formidable Barriers to Entry



Complex technical capabilities, difficulties in scaling up operations and substantial capital investment required have resulted in significant barriers to entry in the fermentation-based API space



Key Growth Drivers



For further Information, please contact

Company:

CONCORD BIOTECH

Concord Biotech Limited

CIN: L24230GJ1984PLC007440

Mr. Lalit Sethi – Chief Financial Officer

lalitsethi@concordbiotech.com

www.concordbiotech.com

Investor Relations Advisor:

$SGA^{\underline{\mathtt{Strategic\ Growth\ Advisors}}}$

Strategic Growth Advisors Pvt. Ltd.

CIN - U74140MH2010PTC204285

Mr. Jigar Kavaiya / Mr. Sagar Shroff

jigar.kavaiya@sgapl.net / sagar.shroff@sgapl.net

+91 99206 02034 / +91 98205 19303

www.sgapl.net