

October 23, 2024

National Stock Exchange of India Limited

Exchange Plaza,

Plot No. C/1, G Block,

Bandra Kurla Complex, Bandra (E)

Mumbai - 400 051

Symbol: LALPATHLAB

BSE Limited

Corporate Relationship Department

Phiroze Jeejeebhoy Towers

Dalal Street

Mumbai - 400 001

Scrip Code: 539524

Sub: <u>Earnings Presentation on Un-audited Financial Results (Standalone and Consolidated)</u> for the Quarter and Half Year ended September 30, 2024

Dear Sir/Madam,

Please find attached a copy of Company's Q2 & H1 FY25 Earnings Presentation, which the Company proposes to share with Analysts / Investors with respect to its Un-audited Financial Results (Standalone and Consolidated) for the Quarter and Half Year ended September 30, 2024, as approved by the Board of Directors in their meeting held on October 23, 2024.

We request you to please take the same on record.

Thanking You,

Yours Faithfully,

For Dr. Lal PathLabs Limited

Vinay Gujral
Company Secretary & Compliance Officer


Encl.: As above



Dr. Lal PathLabs Limited (DLPL)

Q2 & H1 FY25
Results Presentation

October 2024



Disclaimer

By attending the meeting / telephonic call where this presentation is made, or by reading the presentation materials, you agree to be bound by the following limitations:

The information in this presentation has been prepared by Dr Lal PathLabs Limited (the "Company") for use in presentations by the Company at analyst and investor meetings and does not constitute a recommendation regarding the securities of the Company. No representation or warranty, express or implied, is made as to, and no reliance should be placed on, the fairness, accuracy, completeness or correctness of the information, or opinions contained herein. Neither the Company nor any of its advisors or representatives shall have any responsibility or liability whatsoever (for negligence or otherwise) for any loss howsoever arising from any use of this presentation or its contents or otherwise arising in connection with this presentation. The information set out herein may be subject to updating, completion, revision, verification and amendment and such information may change materially. Neither the Company nor any of its advisors or representatives is under any obligation to update or keep current the information contained herein. The information communicated in this presentation contains certain statements that are or may be forward looking. These statements typically contain words such as "will", "expects" and "anticipates" and words of similar import. By their nature forward looking statements involve risk and uncertainty because they relate to events and depend on circumstances that will occur in the future. Any investment in securities issued by the Company will also involve certain risks. There may be additional material risks that are currently not considered to be material or of which the Company and its advisors or representatives are unaware. Against the background of these uncertainties, readers should not unduly rely on these forward-looking statements. The Company, its advisors and representatives assume no responsibility to update forward-looking statements or to adapt them to future events or developments.

This presentation has been prepared for informational purposes only. This presentation does not constitute a prospectus under the (Indian) Companies Act, 2013 and will not be registered with any registrar of companies. Furthermore, this presentation is not and should not be construed as an offer or a solicitation of an offer to buy securities for sale in the India. This presentation and the information contained herein does not constitute or form part of any offer for sale or subscription of or solicitation or invitation of any offer to buy or subscribe for any securities of the Company, nor should it or any part of it form the basis of, or be relied on in connection with, any contract or commitment whatsoever. The securities of the Company have not been and will not be registered under the U.S. Securities Act of 1933, as amended (the "Securities Act"), and may not be offered, sold or delivered within the United States or to U.S. persons absent from registration under or an applicable exemption from the registration requirements of the United States securities laws. This presentation and the information contained herein is being furnished to you solely for your information and may not be reproduced or redistributed to any other person, in whole or in part. In particular, neither the information contained in this presentation, nor any copy hereof may be, directly or indirectly, taken or transmitted into or distributed in the U.S., Canada, Australia, Japan or any other jurisdiction which prohibits the same except in compliance with applicable securities laws. Any failure to comply with this restriction may constitute a violation of the United States or other national securities laws. No money, securities or other consideration is being solicited, and, if sent in response to this presentation or the information contained herein, will not be accepted.

By reviewing this presentation, you are deemed to have represented and agreed that you and any person you represent are either (a) a qualified institutional buyer (within the meaning of Regulation 144A under the Securities Act) or (b) not a U.S. person (as defined in Regulation S under the Securities Act) and are outside of the United States and not acting for the account or benefit of a U.S. person.

Table of Contents

Q2 FY25 Performance Overview	4
Financials	5
Key Performance Highlights	6
Management Commentary	10
Corporate Overview	11
Shareholding	28
Contact Us	30

Q2 FY25 Performance Overview

	Q2 FY25		Q2 FY24
9.8%	Rs. 660 crore	Revenue	Rs. 601 crore
13.9%	Rs. 202 crore	EBITDA	Rs. 178 crore
18.1%	Rs. 131 crore	PAT	Rs. 111 crore
8.6%	23 Mn	Samples	21 Mn
3.9%	7.8 Mn	Patients SwasthFit	7.5 Mn
+3%	24%	Contribution	21%

Financials

Particulars (Rs. Cr.)	Q2 FY25	Q2 FY24	Gr %	H1 FY25	H1 FY24	Gr %
Revenue	660	601	9.8%	1,262	1,142	10.5%
Operating Expenditure	458	424		890	818	
EBITDA	202	178	<i>13.9%</i>	372	324	15.0%
Margins	30.7%	29.6%		29.5%	28.4%	
Other Income	22	18		42	32	
Depreciation	35	36		70	71	
EBIT	189	160	18.2%	345	285	20.8%
Margins	28.6%	26.6%		27.3%	25.0%	
Finance Cost	6	8		12	16	
PBT	183	152	20.3%	333	270	23.5%
Margins	27.7%	25.3%		26.4%	23.6%	
PAT	131	111	18.1%	239	194	22.8%
Margins	19.8%	18.4%		18.9%	17.0%	
EPS (Basic)	15.5	13.2		28.3	23.1	

Key performance highlights

- Highest ever revenue of Rs. 660 cr in Q2 FY25 with 9.8% growth Y-o-Y
- Revenue of Rs. 1262 cr in H1FY25, registering a growth of 10.5% Y-o-Y [comparable H1FY24 growth was 10.2% over H1FY23, this growth had a favourable impact of price increase in FY24]
- Q2FY25 sample growth of 8.6% and patient volume growth of 3.9% Y-o-Y
- H1FY25 sample growth of 9.1% and patient volume growth of 4.8% Y-o-Y
- Revenue per patient stood at Rs. 844, higher by 5.7% Y-o-Y
- Update on Suburban Diagnostics
 - Significant improvement in revenue growth of ~11.6 %
 - EBITDA margin is trending up, 20% for Q2 FY 25

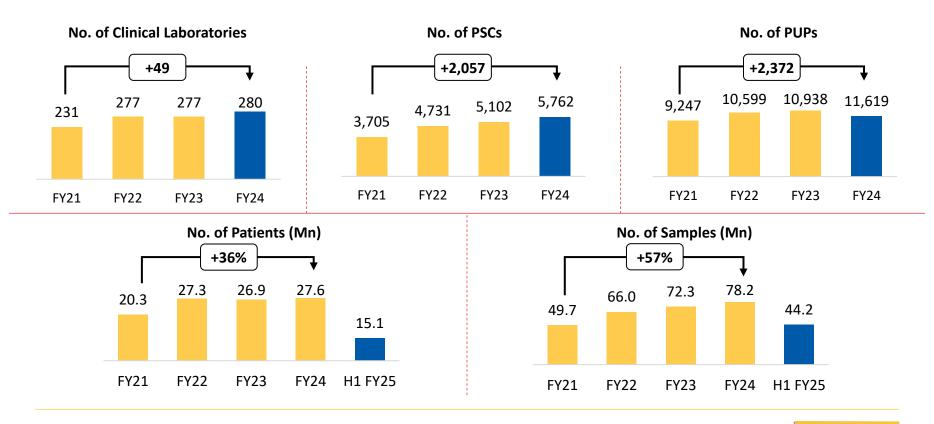
g Dr Lal PathLabs

Key performance highlights

- Robust profitability was a result of operational leverage realized through expanded tests per patient and strategic initiatives to optimize costs by leveraging technological advancements
 - EBITDA Margin continued to trend higher, 29.5 % in H1FY25
- On track to open 15-20 new labs this year, as indicated earlier
- Continue to add more collection centers; on track to add ~800 collection centers collectively across both brands
- Our SwasthFit portfolio continue to deliver robust growth, Q2FY25 contribution at 24%

💆 Dr Lal PathLabs

Operating Highlights



Increasing DLPL reach in Tier 3+

	Particulars	FY20	FY21	FY22	FY23	FY 24	17% 14%
	Revenue Tier 3+	421	544	683	685	789	Tier 3+ 4 Yr. CAGR Total 4 Yr. CAGR
	Total DLPL Revenue	1330	1,581	2,087	2,017	2227	Contribution from
	% Revenue from Tier 3+	32%	34%	33%	34%	35%	+3% Tier 3+
	Infra Count in Tier 3+*		-				+24
	Labs	60	64	69	70	84	Labs
	CCs	1762	1,988	2,416	2,848	3,446	+1,684
	PUPs	4475	5,560	6,363	6,863	7,668	+3,193
	<u> </u>						– PUPs
	CC Per Lab	29	31	35	41	41	
	PUP Per Lab	75	87	92	98	91	

Management Commentary

Commenting on the performance, (Hony) Brig. Dr. Arvind Lal. Executive Chairman said:

"I am glad that we have been able to maintain our market position in the highly fragmented Indian diagnostics space due to strong brand, exceptional service quality and extensive network. We are building on this strength to remain competitive and expand our presence in the underserved Tier 3 and 4 towns.

Today, there is growing importance of digital health solutions, and we are making best efforts to leverage technology to enhance patient experience and efficiency. While doing so, we are exploring opportunities in home healthcare, recognizing the increasing demand for convenient and personalized services. All this without increasing prices, and keen focus on volume growth and operational efficiency.

Govt. initiatives, rising consumer awareness and technological advancements are driving consolidation in the industry where organised players are gaining market share. DLPL, best known for its emphasis on quality, reliability, affordability and accuracy, is well-positioned to capitalize this opportunity and drive sustained outperformance."

(Hony) Brig. Dr. Arvind Lal, Executive Chairman



Commenting on the performance, Dr. Om Manchanda, Managing Director said:

"We are pursuing initiatives that will drive growth in the longterm, across both core and upcoming geographies. Our early expansion into Tier 3 and Tier 4 towns is a step in this direction and remains supported by creation of new testing infrastructure and improved patient access.

Swasthfit remains a significant contributor to our volumes and revenue, and we continue to expand this offering. There is a clear focus to strengthen digital infrastructure too, where we are focusing on automation and cybersecurity so as to enhance both, data protection and service quality.

Our asset-light strategy for organic expansion remains on track. In the West, the Suburban acquisition is yielding positive results, given our franchising and B2B initiatives. In the South we are evaluating options that can be a right fit to our approach.

Thus, given our brand, reach and outlined growth initiatives it should be natural for us to sustain leadership in key operating parameters going forward."

Dr. Om Manchanda,Managing Director



Commenting on the performance, Mr. Shankha Banerjee, Chief Executive Officer said:

"We are pleased to report continued momentum, with a 9.8% growth in revenue and 18.1% PAT growth. Whereas we are gradually building back volumes, there is momentum in realization mix. Our expansion efforts remain on track, with plans to open 15-20 additional labs while increasing the number of collection centers in an accelerated manner.

Our focus on reaching underserved markets remains unwavering. In line with our strategic goals, we are advancing our offerings, particularly in bundled testing for noncommunicable diseases, which aligns with growing healthcare needs.

We are executing broader brand campaigns across major cities and especially in newer towns, to strengthen brand visibility within local communities. Initiatives to foster loyalty are also underway, so as to encourage patient growth within our core audience. Our Centers of Excellence are ramping up well and contributing to this objective.


As a leading national network, Dr. Lal Pathlabs is in the right position to sustain benchmarks on the operating and performance metrics."

Mr. Shankha Banerjee, Chief Executive Officer





Corporate Overview



Dr. Lal PathLabs – At a Glance

12%

3 Year Revenue CAGR 35%

ROCE Excl. Cash & Investments 240%

Dividend for FY23-24

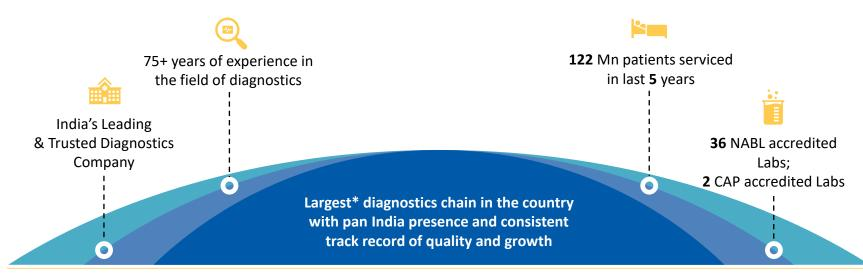
4,857#

Pathology & Radiology tests; Comprehensive Test menu 280

Labs; Geographically spread-out network

5,762

Patient Service Centers (PSC's)



As on March 31, 2024

^{*}Largest on the basis of revenue and presence

[#] Test count has been rationalized basis current practice

Overview of Dr. Lal PathLabs



Established brand

Established consumer healthcare brand in diagnostic services



Pan-India integrated coverage

280 clinical labs (including National Reference Lab at Delhi and Regional Reference labs at Kolkata, Bangalore & Mumbai), **5,762** Patient Service Centers (PSCs) and **11,619** Pick-up Points (PUPs)



Varied Offerings

Catalogue of **343** test panels, **3,075** pathology tests and **1,439** radiology and cardiology tests



Unique and successful operating model

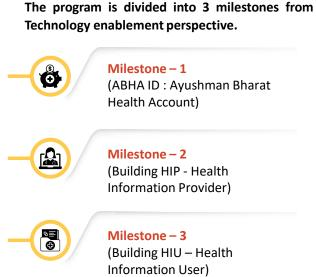
Scalable model integrated through centralised IT platform allows for network expansion

Well-positioned in one of the fastest-growing segments of the Indian healthcare industry

ABDM - All Milestones acheived, DLPL among early adopters

Ayushman Bharat Digital Mission aims to create a National Digital Health Ecosystem to bridge the existing gap amongst different stakeholders of Healthcare ecosystem through digital highways. The mission also enables interoperability and portability of health records and support innovation and research in the health sector.



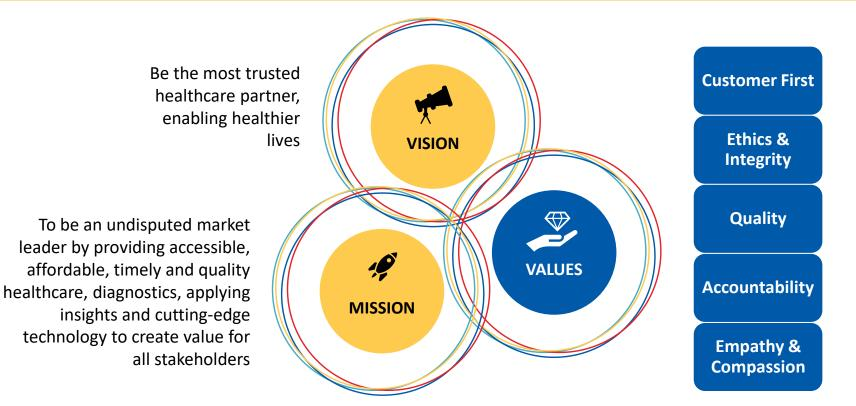




DLPL is among the few early adopters who have received all M1, M2 and M3 certification.

The benefits of the mission are manifold and will help the entire ecosystem, from Policy Makers to Researchers, and Health Care Professionals to Patients.

Vision, Mission & Values



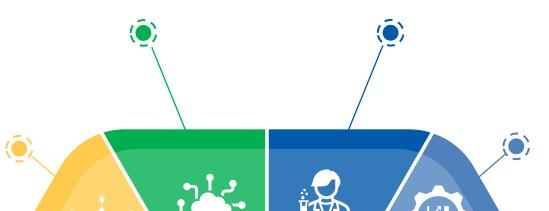
DLPL Strategy for future growth

Significantly leverage the strong digital infrastructure

- Deployed AI, data analytics, machine learning tools to elevate the patient experience & offer customized solutions
- Dedicated digital team in place to amplify the volume trajectory

Maintain leadership position in the existing core markets

- Leverage strong brand equity in core markets of North India including Delhi NCR
- Offer value to patients by upselling opportunities



Enhance high-end test portfolio of super-specialty & bundled test

- Created specialty verticals like Genevolve to focus on genomics, L-CoRD to focus on reproductive diagnostics, and L-ACE to focus on auto-immune disorders.
- 'Swasthfit' remains at the core, to offer comprehensive bundled solutions to patients

Drive higher volumes in high-potential markets of Western & Southern India and hub labs in rest of north

- Follow cluster city approach to steer growth in key pockets
- Enhance presence in Maharashtra especially Mumbai through Suburban Diagnostics
- Launched Reference labs in Bengaluru & Mumbai



Leveraging digital infrastructure to make life easier for patient

New Website Launch

- New age user intuitive website.
- Responsive, mobile friendly web designs.
- SEO friendly for improved customer reach
- Strategic placement of Buttons and Web forms to generate more leads and better order conversion rates from website

Reco.ai

- LPL's own AI based Recommendation Engine
- Recommends Patient relevant tests as per his current health condition, past report trends, demographic details, etc.

Logistics App

- Machine Learning based FE Route Generation
- Machine Learning based Tube Scanning Bag creation process.
- Secure QR Code based handshake for every process.
- Geo-fencing and Precious sample recognition Intra and Intercity sample movement.



Wallet

- Senior Citizen Wallet: Wallet points on every booking for Senior Citizen Patients.
- Phlebo Wallet: Wallet points on enhanced superior services to customers.

One Registration

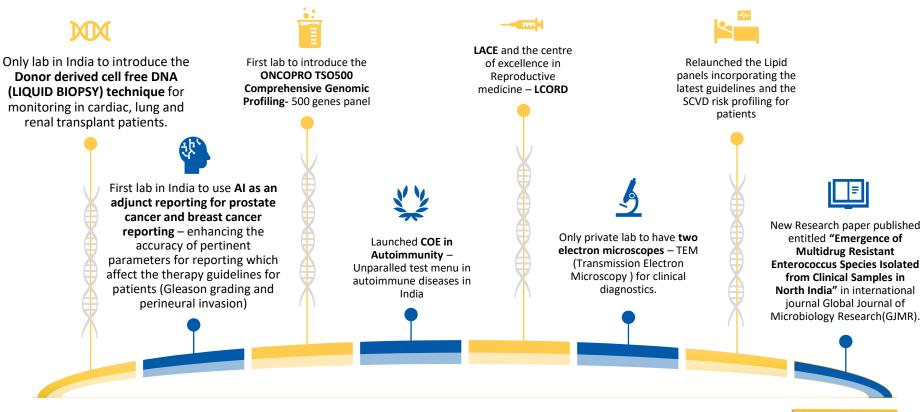
- One unified platform for all POS registrations
- Error Proofing

Chatbot 2.0

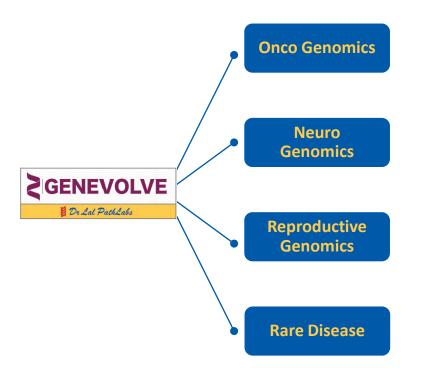
- New version of Chatbot.
- Book an appointment functionality.
- ETR and Report visibility of customer orders.
 Recommendation of Preventive Health
 Checkups



Summary highlights – Technical Lab Operations



Genevolve: Genetic Testing Division





Highest Quality Standards in the Industry

Best in the Industry CAP Proficiency Testing Score at 98.5% for National Reference Lab

Consistently high EQAS Performance Testing Score at 98.5% for Satellite Labs

CAP accreditation 2 labs, NABL accreditation 37 Labs

Real time quality control monitoring

Risk based quality assurance framework

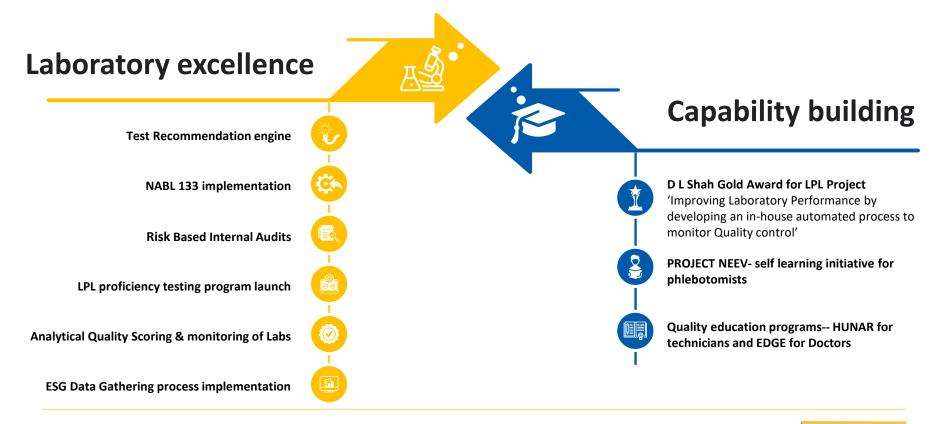
100+ Quality improvement meetings on a daily basis with the network partners

Digitally enabled solutions implemented for quality audits and trainings

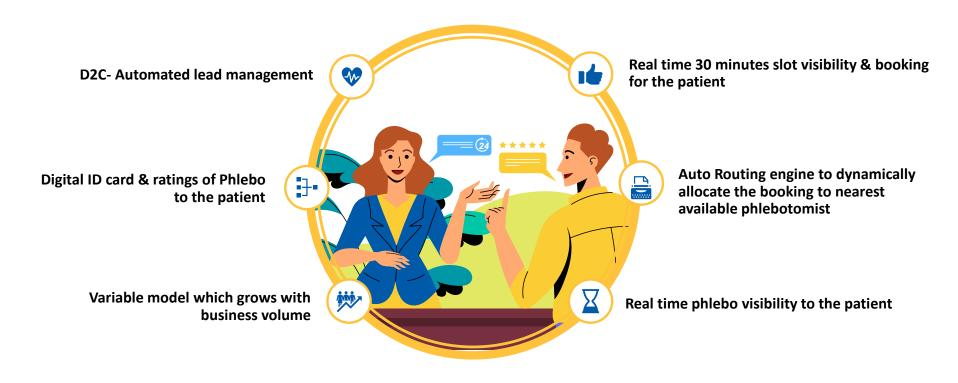


Patent has been granted to Dr. Lal PathLabs for an invention related to REAL TIME QUALITY CONTROL MONITORING for the period of 20 years

Quality Control



Enhanced Customer Experience in Home Collection



CSR Projects

LPL Foundation's flagship program of vocational training focuses on Skilling and Comprehensive School Health Program

1. Skilling: LPL Academy for Laboratory Medicine - Phlebotomist Training

Impact Assessment Metrics (Key findings from survey of sample size)

45% of respondents surveyed were BPL (below the poverty line) candidates.

51% joined the program due to high placement record and 49% due to program certification by authorized bodies and schemes like NSDC and Skill India.

59% of participants' salary expectations were met.

100% of participants completed OJT and found the program to be Good and Very Good.

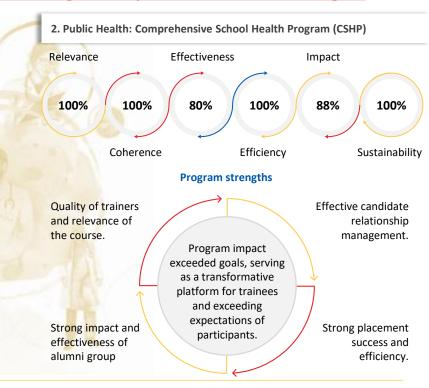
99% of participants responded that they were guided enough during OJT through guidance, feedback, monitoring and follow-ups by the training centre Representatives.

92% of respondents were provided options from multiple employers indicating placement efficiency.

92-93% of respondents reported positive impact in personality, confidence and soft skills.

91-93% provided positive feedback on course content and training implementation.

92% were able to contribute to savings and household expenses indicating a positive impact on quality of life.



Key ESG Initiatives



Use of Electric bikes for sample collection



Use of Solar Panels for Power; addition of 50 KW solar plant at NRL



E-billing and epayment receipt to reduce paper usage



Data centre virtualization to prevent heat and CO2 emission



161

Water saving through treatment & reuse of wastewater



Use of biodegradable bags for sample collection



Descaling of DG
Sets radiator to
improve the smoke
quality



31,348 hours of training for employee development

Savings of >1.3 million aliquots and >5,210 tons of plastic waste in our lab – a strong commitment to sustainability

Dr. Lal Pathlabs' leadership vision focuses on continuous improvement while maintaining best-in-class patient services. Furthermore, we are strongly committed to optimizing our laboratory's environmental footprint.

We reduced the need for aliquots by 93% by replacing our previous system configuration^{1,2} with new, innovative automation, analyzers, and IT solutions. Reduced use of plastic for aliquots optimizes waste management and significantly reduces CO² emissions.







>21,571 tons of CO₂ emissions

eliminated every year4

Equivalent to carbon sequestered by

3,231 tree seedlings

grown for 1 year4



Protecting resources







Combating climate change



Supporting return on investment

^{1.} Siemens Healthineers automation and IT solution vs. the previous system configuration from Roche Diagnostics, Abbott Diagnostics, and Beckman Coulter Diagnostics.

^{2.} Case study: Dr. Lal Pathlabs harnesses the power of digitalization. Published by Siemens Healthcare Diagnostics Inc. · Order No. 30-22-DX-1342-76 · 08-2022 · © Siemens Healthcare Diagnostics Inc., 20222.

 $^{{\}tt 3.\,ZWE_Policy-briefing_The-impact-of-Waste-to-Energy-incineration-on-Climate.pdf}$

^{4.} Theoretical worldwide average using the epa.gov/energy/greenhouse-gases-equivalencies-calculator

Theoretical worldwide average using the epa-gov/energy/greenhouse-gases-equivalencies-calculator
 Expected financial savings for the contract duration, depending on test mix and market pricing during this time period.

Cyber Security Capability

Data Loss Prevention

- State-of-the-art data loss prevention technology to monitor and prevent the disclosure of information
- · Data classification platform for information labeling and handling according to severity of data
- Rights management system to enable persistent data-centric protection



Deployed next generation cyber technologies such as CASB (Cloud Access Security Broker), EDR (Endpoint Detection & Response), ATP (Advance Threat Protection), File Sandboxing, Email Zero-Day Protection, Risk-Based Conditional access to prevent the new-age cyberattacks

Extended
Detection and
Response

Software Security

- · Vulnerability Assessment & Penetration Testing of IT apps and systems including cloud infra
- Periodic secure code and configuration reviews of mission-critical systems





- Security operations center to monitor cyber threats 24x7
- Cyber Crisis Management Plan Readiness, Response & Recovery to achieve the cyber resiliency

Security
Operations
Center

Threat Intelligence

- Threat intel platform to monitor the surface, deep and dark web for credential disclosures, data leaks, frauds, scams, etc
- Proactive detection and mitigation of vulnerabilities of publically exposed systems



Experienced Management team



(Hony.) Brig. Dr. Arvind Lal

Executive Chairman



Dr. Om Manchanda
Managing Director



Dr. Vandana Lal
Whole-time Director



Shankha Banerjee
Chief Executive Officer



Ved Prakash Goel

Group Chief Financial Officer &
CEO – International Business



Chief Information Officer

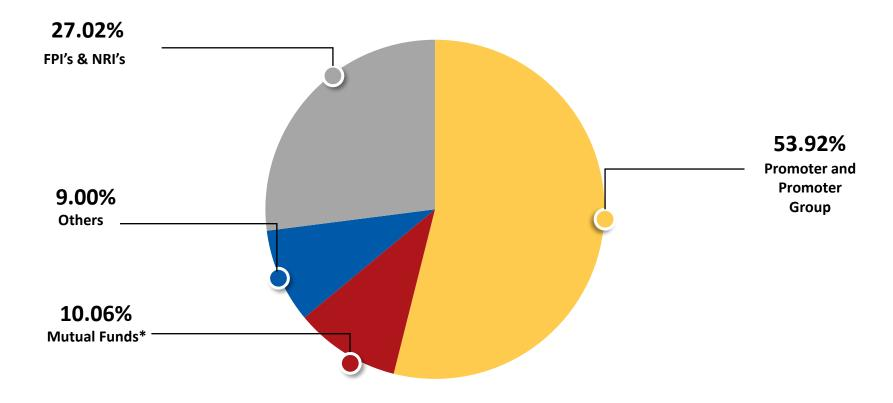


Jai Prakash Meena
Chief Operating Officer



Manoj Garg Group Chief Human Resources Officer

Shareholding as of 30th September 2024



Key Awards & Recognition



Top 100 Global Most Loved Workplace 2023



Gold Award

QCI – D. L. Shah Quality
Awards - 2022



Business Standard Star SME of the year 2022



Best Brands Healthcare 2022



GAPIO Excellence in Diagnostics Award 2022



Diagnostic Chain of the Year – West

Awarded by the prestigious Healthcare Awards, from The Fconomic Times in 2022



CSR Award 2022



ICICI Lombard & CNBC TV18
India Risk Management
Awards 2022 – Healthcare



CFO100 Roll of Honour 2022



Financial Express CFO of the year 2022



FICCI

Dr. Om Manchanda honoured and awarded as 'Healthcare Personality of the Year, 2020' by FICCI



EY Entrepreneur of The Year 2019 – Life Sciences & Healthcare



Data Quest Technology Award 2015 – Excellence in Implementation of Technology

VCCIRCLE

VC Circle Healthcare Summit 2013 – Best Diagnostic Company

COMPUTERWORLD

Computerworld Honors Laureate Program, 2012



Frost and Sullivan 4th Annual India Healthcare Excellence Award, 'Diagnostic Service Provider Company of the Year 2012'

FRANCHISE INDIA

Franchise India Excellence Award in Hall of Fame Category (2011, 2012)



Franchisor of the Year (Healthcare) - Franchise Plus Awards 2010



Padma Shri – (Hony) Brig. Dr. Arvind Lal (2009)



Contact Us

About Dr. Lal PathLabs Limited (DLPL)

Dr. Lal PathLabs Limited is one of India's leading consumer healthcare brand in diagnostic services.

It has an integrated nationwide network, where patients and healthcare providers are offered a broad range of diagnostic and related healthcare tests and services for use in core testing, patient diagnosis and the prevention, monitoring and treatment of disease and other health conditions. The services of DLPL are aimed at individual patients, hospitals and other healthcare providers and corporates. The catalogue of services includes 343 test panels, 3,075 pathology tests and 1,439 radiology and cardiology tests as on March 31, 2024.

As on March 31, 2024, DLPL's has 280 clinical labs (including National Reference Lab at Delhi & Regional Reference Lab at Kolkata, Bangalore & Mumbai), 5,762 Patient Service Centers (PSCs) and 11,619 Pick-up Points (PUPs). In FY23 & FY24, DLPL collected and processed approximately 72 million samples and 78 million samples from 26.9 million and 27.6 million patients, respectively.

Additional information on Dr. Lal PathLabs Limited: Corporate Identification No: L74899DL1995PLC065388

Website: https://www.lalpathlabs.com

For further information please contact:

Ved Goel

Dr. Lal PathLabs Limited

Tel: +91 124 301 6500 Fax: +91 124 423 4468

E-mail: ved.goel@lalpathlabs.com

Siddharth Rangnekar / Nishid Solanki
CDR India

Tel: +91 22 66451209 / 1221

Fax: +91 22 66451213

Email: siddharth@cdr-india.com / nishid@cdr-india.com