

May 22, 2024

To
Listing Department

BSE Limited,
Phiroze Jeejeebhoy Towers,
Dalal Street, Fort,
Mumbai - 400 001

Scrip Code: 539658

To
Listing Department
National Stock Exchange of India Limited,
Exchange Plaza, 5th Floor,
Plot no. C/1, G Block,
Bandra Kurla Complex, Bandra (E),
Mumbai - 400 051

Scrip Code: TEAMLEASE

Dear Sir/Ma'am,

Sub: TeamLease Services Limited (TeamLease/the Company) - Investor Presentation on Financial Results for Q4'FY24

Ref: Regulation 30 and Regulation 46 of the Securities and Exchange Board of India (SEBI) Listing Obligations and Disclosure Requirements) (LODR) Regulations, 2015

In compliance with the provisions of Regulation 30 of the SEBI LODR Regulations, 2015 please find enclosed 'Investor Presentation Q4'FY24' of the Company, towards Financial Results update for Q4'FY24.

Further, in compliance with the provisions of Regulation 46 of the SEBI LODR Regulations, 2015 we shall upload the above on our Company's website https://group.teamlease.com/ for information of our Shareholders/Public.

This is in furtherance of our intimation dated May 08, 2024, pertaining to Conference Call with Investors on Q4'FY24 Results.

Kindly take the above said information on record as per the requirement of SEBI LODR Regulations, 2015.

Thanking You.
Yours faithfully,
For TeamLease Services Limited

Alaka Chanda

Company Secretary and Compliance Officer

Encl: As above

Website: https://group.teamlease.com
Business Portal: https://group.teamlease.com





BSE: 539658 | NSE: TEAMLEASE | ISIN: INE985S01024







Key Performance Highlights

Q4FY24

At the group level, we added ~10,000 headcount during the quarter. Revenue declined by 1% QoQ and EBITDA grew by 2%.

Degree Apprenticeship (DA):Trainee headcount growth is positive, net of NEEM loss, for the current quarter driven by NAPS (National Apprenticeship Promotion Scheme) and WILP (Work Integrated Learning Program).

HR Services: Revenue for the quarter grew by 36% and EBITDA by 41% owing to seasonality in the Edtech business.

General Staffing: Added net
~44k headcount in FY24
taking the total billable
headcount to ~2.67 lakhs.
Staffing revenue is flat on
QoQ largely because of festive
billings in Q3FY24

Specialized Staffing: Headwinds in the IT industry continue to impact the growth and profitability.

110 new logos got added during the quarter and free cash of Rs. 265cr

• TeamLease Putting India to Work

Financial Performance

*All Numbers are in ₹ Crores except for margins

Standalone Performance	Q4FY24	Q3FY24	QoQ %	Q4FY23	YoY %	FY24	FY23	YoY Growth %
Total Revenue	2,224	2,236	-1%	1,804	23%	8,501	6,929	23%
Operating Revenue	2,212	2,222	0%	1,791	24%	8,441	6,876	23%
EBITDA (before exceptional)	23	23	0%	21	10%	85	77	11%
EBITDA margin	1.0%	1.0%		1.2%		1.0%	1.1%	
PBT (before exceptional)	24	27	-10%	26	-7%	105	102	4%
PBT margin	1.1%	1.2%		1.4%		1.2%	1.5%	
Profit after Tax	24	29	-18%	22	8%	106	97	9%
PAT margin	1.1%	1.3%		1.2%		1.2%	1.4%	
EPS (Basic and Diluted) - Rs.	14	17		13		62	57	

Consolidated Performance	Q4FY24	Q3FY24	QoQ %	Q4FY23	YoY %	FY24	FY23	YoY Growth %
Headcount	3,19,030	3,09,250	3%	2,82,450	13%	3,19,030	2,82,450	13%
Total Revenue	2,441	2,455	-1%	2,037	20%	9,368	7,914	18%
Operating Revenue	2,432	2,445	-1%	2,027	20%	9,322	7,870	18%
EBITDA (before exceptional)	37	36	2%	34	9%	131	122	7%
EBITDA margin	1.5%	1.5%		1.7%		1.4%	1.6%	
PBT (before exceptional)	30	29	0%	29	3%	114	117	-3%
PBT margin	1.2%	1.2%		1.4%		1.2%	1.5%	
Profit after Tax	28	31	-10%	24	15%	113	112	1%
PAT margin	1.2%	1.3%		1.2%		1.2%	1.4%	
EPS (Basic and Diluted) - Rs.	17	18		14		66	65	

Consolidated Segment Results



*All Numbers are in ₹ Crores except for margins

Particulars	Q4FY24	Q3FY24	QoQ %	Q4FY23	YoY %	FY24	FY23	YoY Growth %
Revenue:								
General Staffing and Allied Services	2,242	2,255	-1%	1,854	21%	8,591	7,179	20%
Specialised Staffing Services	147	158	-7%	140	5%	589	566	4%
Other HR Services	43	32	36%	34	29%	142	125	14%
Total Income from Operations	2,432	2,445	-1%	2,027	20%	9,322	7,870	18%
EBITDA:								
General Staffing and Allied Services	27.6	27.5	0%	28.7	-4%	106.8	118.1	-10%
Specialised Staffing Services	10.3	11.1	-7%	9.2	13%	40.2	43.8	-8%
Other HR Services	5.3	3.8	41%	4.0	34%	12.0	6.3	92%
Total EBITDA (excluding unallocated)	36.8	36.0	2%	33.7	9%	130.8	122.3	7%
EBITDA Margin								
General Staffing and Allied Services	1.2%	1.2%		1.5%		1.2%	1.6%	
Specialised Staffing Services	7.0%	7.0%		6.5%		6.8%	7.7%	
Other HR Services	12.2%	11.7%		11.8%		8.4%	5.0%	

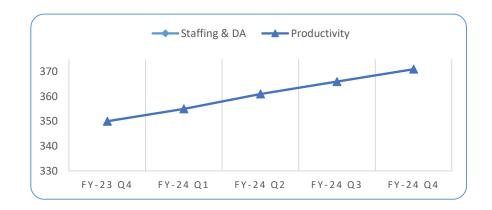


Headcount & Productivity

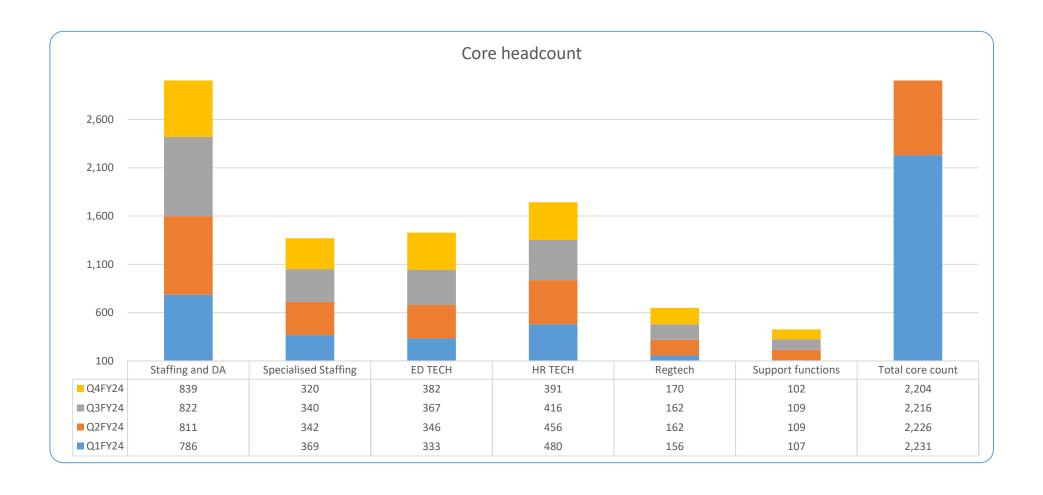
Quarter	General Staffing Associates	DA	Specialized Staffing	Total Headcount
FY-23 Q1	2,08,260	76,847	9,800	2,94,907
FY-23 Q2	2,12,969	79,592	8,883	3,01.444
FY-23 Q3	2,15,000	59,000	9,100	2,83,100
FY-23 Q4	2,23,500	50,350	8,600	2,82,450
FY-24 Q1	2,36,900	42,600	8,320	2,87,820
FY-24 Q2	2,51,150	42,100	8,375	3,01,625
FY-24 Q3	2,58,500	43,150	7,600	3,09,250
FY-24 Q4	2,67,000	44,800	7,230	3,19,030

FTE Productivity – Staffing and DA

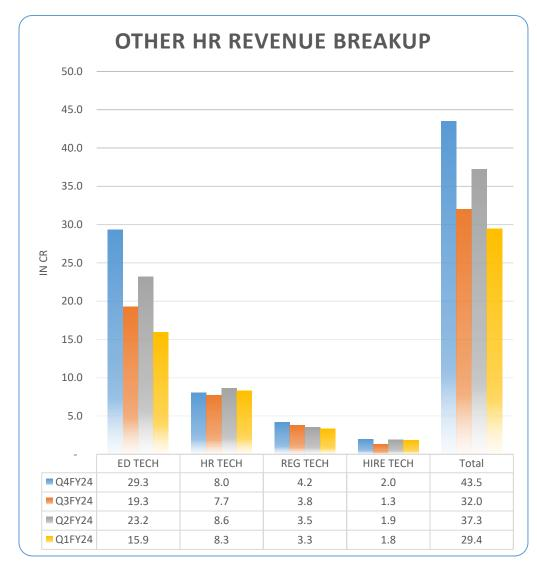
Quarter	Headcount	Core Employees	Productivity
FY-23 Q3	274000	800	342
FY-23 Q4	273850	780	350
FY-24 Q1	279500	786	355
FY-24 Q2	293250	811	361
FY-24 Q3	301650	822	366
FY-24 Q4	311800	829	371

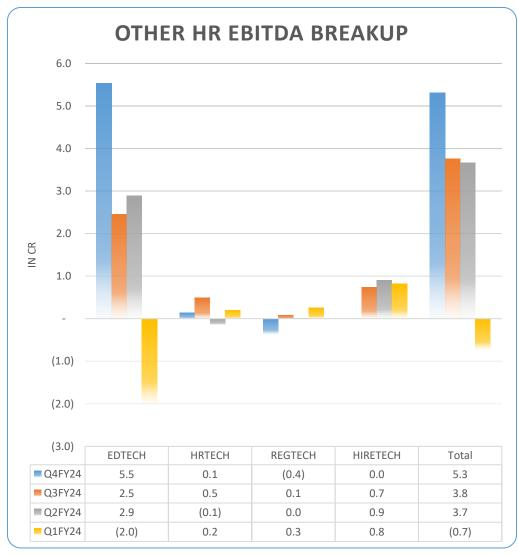


Break-up of core headcount



Other-HR break-up







Company Profile

TeamLease Services is one of India's leading human resource company offering a range of solutions to 3800+ employers for their hiring, productivity and scale challenges. Listed on the NSE & BSE, TeamLease has hired 22 lakhs+ people over the last 23 years. One of India's fastest growing employers, TeamLease also operates India's first Vocational University and India's fastest growing PPP Degree Apprenticeship Program. The Company offers solutions to large, medium and small clients across the 3Es of employment (over 2.74 lakhs employees), employability (over 5.6 lakhs students) and Ease-of-doing Business (over 1000 employers). In FY2015, TeamLease rolled out DA (Degree Apprenticeship) to provide on-the-job training to apprentices.





Our Services



General Staffing



IT Staffing



Telecom Staffing



Hiring



Compliance and Payroll Services



Degree Apprenticeship (DA)



Learning Services



Skill University

TeamLease Overview



India's Leading Human Capital Management company 3,800+

Clients across the spectrum of business with 1000+ digital engagements

~3.2 Lakhs +

Associates/ trainees, making us one of the largest private sector employer

7,500+

Locations across 28 states

5.6 Lakhs+

Students across

TL Skill University & TL EdTech

18%

Revenue growth YoY basis

22+ Lakhs

People hired till date

371

FTE productivity

23 years

Founded 2001 IPO 2016

43k net addition

Staffing on full year basis











Our Journey

- Listed on BSE and NSE.
- Acquired ASAP Info Systems & Nichepro Technologies to offer IT staffing service
- Signed a MoU for setting up the country's first Skills University in association with the government of Gujarat.
 - Became founding members of Indian **Staffing Federation**

Strengthened the technology infrastructure Published first labour report and started new service offerings

2011 2008/09 2015-16

- 1st Round of PE Investment by Gaja Capital.
- · Initiated discussions for revamping apprenticeship. Compliance became a separate business unit.

2005-07

The Company Started

operations from four offices, with 20 clients and 40 employees

2002

Acquired 33.33% stake in Avantis - RegTech

2018 2017

2019

• Raised stake to 100% in FW.com •

Acquired further 36.17%

2020

- stake in Edtech in Sep-20.
- Acquired 4.89% equity stake in Avantis in Oct-20.
- Appointed Narayan as Independent chairman

2021

- 3 New independent directors come on board
- Raised stake in Avantis to 60%

2022 Surrendered PF Trust and

- migrated to EPFO Became India's largest IT
- Staffing Company in terms of headcount

to strengthen IT Staffing

Acquired 30% stake in FW.com

Acquired Keystone business Solutions

- Acquired Evolve Tech. to enter **Telecom Staffing Business**
- Acquired 40% Stake in Online Education Co. Schoolguru

Acquired IT Staffing vertical of Ecentric in April 2019 and IMSI (IT Infra) in Nov.2019

> Change of Names: Schoolguru → TL EdTech Avantis → TL RegTech E-hire → TL HrTech



Our Board of Directors



Manish Sabharwal
Executive Vice-Chairman



Ashok Reddy
Managing Director & CEO



Narayan Ramachandran Non-Executive Chairman and Lead Independent Director



Subramaniam Somasundaram Independent Director & AC Chairman



V. Raghunathan
Independent Director



Rituparna Chakraborty Non-Executive Director



Mekin Maheshwari Independent Director



Latika Pradhan Independent Director



Meenakshi Nevatia Independent Director



Rajnarayan Ramakrishnan Independent Director



Our Vision



Vision

Our Long-term philosophy and goals are best reflected by our purpose of "Putting India to Work"



Our contribution

Our vision has been at the forefront of our existence, helping us employ, "One Indian" every 5 minutes over the past many years.



The Future that we see

Our goal is to become the largest Private sector employer of India, largest staffing company in the world by headcount.



Key Value Drivers



We are one of India's largest staffing companies, have a 6% market share & 3500+ employers.



Productivity



اراته

Technology

The right know-how and data insights to help enhance operational efficiencies



Governance

Strict adherence to labour and corporate laws, backed by strong internal compliance

Compliance

Reach



Presence

Pan India presence to scale our business with increasing trust and reliability



Our Business Focus Areas











Our Strategy








Margin **Expansion**



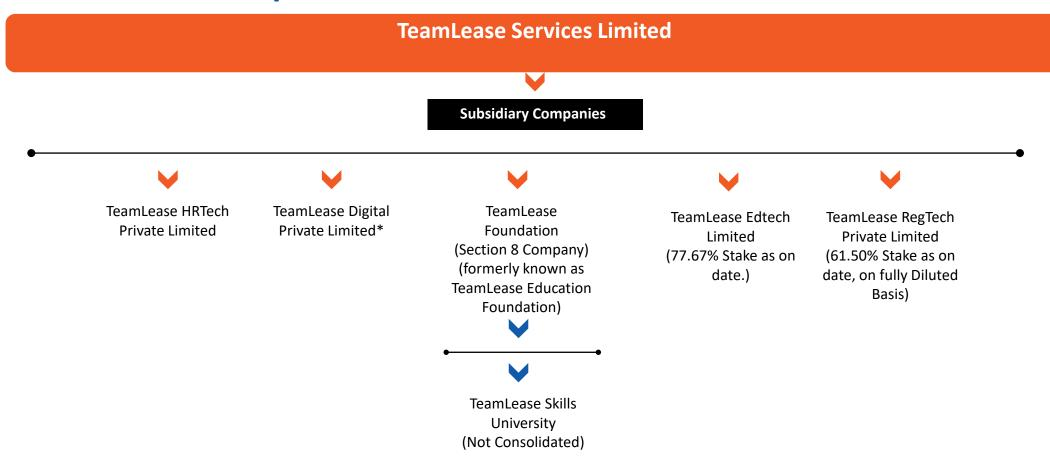
Capital Frugality



Governance



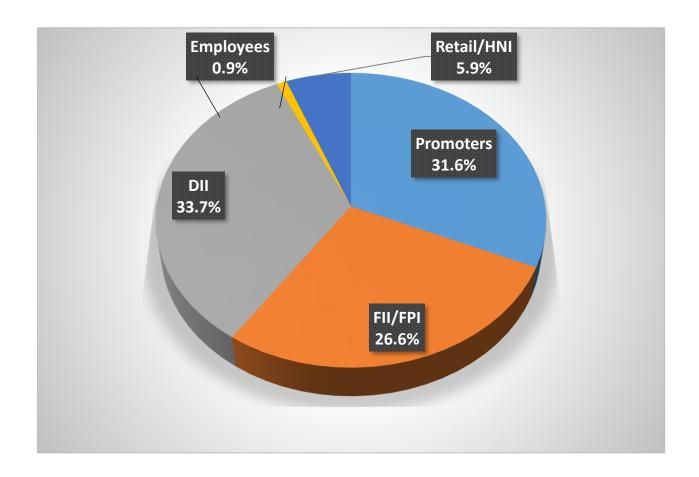
TeamLease Group Structure



^{*}Keystone Business Solutions Private Limited and I.M.S.I Staffing Private Limited got merged into with TeamLease Digital Private Limited with effect from January 04, 2024



Shareholding Structure





Disclaimer

This presentation has been prepared by TeamLease Services Limited ("Company") solely for information purposes without any regard to any specific objectives, financial situations or informational needs of any particular person. This presentation may not be copied, distributed or disseminated, directly, in any manner. Failure to comply with this directive may result in a violation of the applicable law in certain jurisdictions. By reviewing this presentation, you agree to be bound by the restrictions contained herein, and to maintain absolute confidentiality, regarding the information disclosed in these materials.

This presentation does not constitute or form part of and should not be construed as, directly or indirectly, any offer or invitation or inducement to sell or issue, or any solicitation of any offer to purchase or subscribe for, any securities of the Company by any person in any jurisdiction, including in India, nor shall it or any part of it or the fact of its distribution form the basis of, or be relied on in connection with, any investment decision or any contract or commitment therefor.

This presentation contains statements that constitute forward looking statements. These statements include descriptions regarding the intent, belief or current expectations of the Company or its directors and officers with respect to the results of operations and financial condition of the Company. These statements can be recognized by the use of words such as "expects", "plans", 'will", "estimates", "projects", or other words of similar meaning. Such forward-looking statements are not guarantees of future performance and involve risks and uncertainties, and actual results may differ materially from those in such forward-looking statements as a result of various factors and assumptions which the Company believes to be reasonable in light of its operating experience in recent years. The risks and uncertainties relating to these statements include, but not limited to, risks and uncertainties, regarding fluctuations in earnings, our ability to manage growth, competition,, government policies, regulations, etc. The Company does not undertake any obligation to revise or update any forward-looking statement that may be made from time to time by or on behalf of the Company including to reflect actual results, changes in assumptions or changes in factors affecting these statements. Given these risks, uncertainties and other factors, viewers of this presentation are cautioned not to place undue reliance on these forward-looking statements

This presentation is not a complete description of the Company and may not be all inclusive and may not contain all of the information that you may consider material. The information contained in this presentation has not been independently verified. No representation, warranty, guarantee or undertaking, express or implied, is or will be made as to, and no reliance should be placed on, the accuracy, completeness, correctness or fairness of the information, estimates, projections and opinions contained in this presentation. Viewers of this presentation must make their own assessment of the relevance, accuracy and adequacy of the information contained in this presentation and must make such independent investigation as they may consider necessary or appropriate for such purpose. Such information and opinions are in all events not current after the date of this presentation. Further, past performance is not necessarily indicative of future results. Any opinions expressed in this presentation, or the contents of this presentation are subject to change without notice. This presentation should not be construed as legal, tax, accounting, investment or other advice.

Any person placing reliance on the information contained in this presentation or any other communication by the Company does so at his or her own risk and none of the Company nor any of its affiliates, advisers or representatives, any placement agent, promoters or any other persons that may participate in any offering of any securities of the Company shall have any responsibility or liability whatsoever, whether arising in tort, contract or otherwise, for any errors, omissions, insufficiencies or inaccuracies in such information or opinions or for any loss, cost or damage suffered or incurred howsoever arising, directly or indirectly, from any use of this presentation or its contents or otherwise in connection with this presentation.

This presentation has not been and will not be registered as a prospectus with any Registrar of Companies in India. This presentation is not a prospectus, a statement in lieu of a prospectus, an offering circular, an advertisement, a private placement offer letter or an offer document under the Companies Act, 2013 and the rules made thereunder, the Securities and Exchange Board of India (Issue of Capital and Disclosure Requirements) Regulations, 2009, as amended, or any other applicable law.



THANK YOU