

November 11, 2024

Listing Department BSE LIMITED P. J. Towers, Dalal Street, <u>Mumbai–400 001</u> Code: 531 335

Listing Department **NATIONAL STOCK EXCHANGE OF INDIA LIMITED** Exchange Plaza, C/1, Block G, Bandra Kurla Complex, Bandra (E), <u>Mumbai-400 051</u> Code: ZYDUSWELL

Re: Investor Presentation

Dear Sir / Madam,

Please find attached the Investor Presentation on the unaudited financial results for the quarter and half year ended on September 30, 2024.

Please find the same in order.

Thanking you,

Yours faithfully, For, **ZYDUS WELLNESS LIMITED**

NANDISH P. JOSHI COMPANY SECRETARY

Encl.: As above

Zydus Wellness Limited

Regd. Office: 'Zydus Corporate Park', Scheme No. 63, Survey No. 536, Khoraj (Gandhinagar), Nr. Vaishnodevi Circle, S. G. Highway, Ahmedabad – 382481, India. Phone No.: +91-79-71800000; Website: <u>www.zyduswellness.com</u> CIN: L15201GJ1994PLC023490

Q2 FY 2024-25 Earnings Presentation

November 11, 2024





Safe Harbour Statement



This presentation contains certain forward-looking statements including those describing Zydus Wellness's strategies, strategic direction, objectives, future prospects, estimates etc. Investors are cautioned that "forward looking statements" are based on certain expectations, assumptions, anticipated developments and other factors over which Zydus Wellness exercises no control. Hence, there is no representation, guarantee or warranty as to their accuracy, fairness or completeness of any information or opinion contained therein. Zydus Wellness undertakes no obligation to publicly update or revise any forward-looking statement. These statements involve a number of risks, uncertainties and other factors that could cause actual results or positions to differ materially from those that may be projected or implied by these forward-looking statements. Such risks and uncertainties include, but are not limited to: growth, competition, domestic and international economic conditions affecting demand, supply and price conditions in the various businesses in Zydus Wellness's portfolio, changes in Government regulations, tax regimes and other statutes. This document is a presentation and is not intended to be a prospectus or offer for sale of securities.

Agenda











Sugar Free







Operating Environment – Overview & Financial Performance

Zydus Wellness Achieving Key Milestones and Setting Positive Trend





Moderate demand uptick

- Urban demand had been under pressure, the rural demand continued its gradual recovery
- Organized trade continues to shine with upward momentum for both E-Com and Modern trade

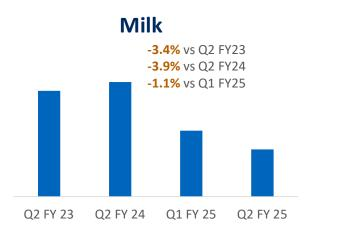


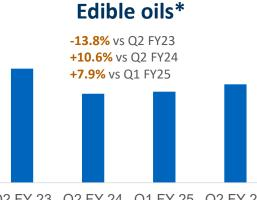
Mixed trend in Commodities

- Sharp spike in few of the commodities prices
- High import duty and inflationary pressure led to sharp increase in edible oils prices

Key input rate trends towards recovery of Margins

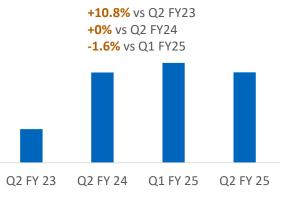




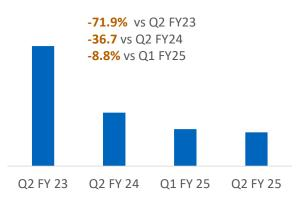




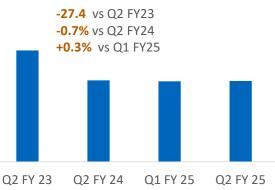


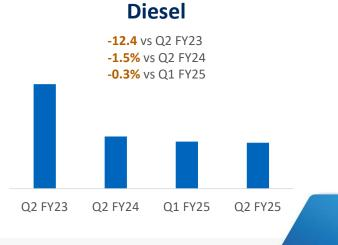


Sucralose









* Edible oils include - Refined Palm Oil and all other oils that are used as inputs.

Gross margin continued its upward trajectory

Zydus Wellness

Effective hedging strategy, Favourable product mix and calibrated price increase helped drive gross margin expansion



Segment performance snapshot for Q2 and H1 FY25

Zydus Wellness

Q2 FY 25 - Net Sales (INR Million) **Personal Care Food & Nutrition** Sugar Free Glucon-D Nutralite everyuth 12.1% I'm*lite* Complan 4,907 4,379 26.0% 9.7% **Growth Y-o-Y Growth Y-o-Y** Q2 FY 2023-24 Q2 FY 2024-25 H1 FY 25 - Net Sales (INR Million) **Food & Nutrition Personal Care** Sugar Free Glucon-D Nutralite 16.9% everyuth 13,298 11,371 I'm*lite* Complan 12.9% 36.6% **Growth Y-o-Y Growth Y-o-Y** H1 FY 2023-24 H1 FY 2024-25

Financial highlight for the quarter and half year ended September 30, 2024



INR Million	Q2 FY25	Q2 FY24	Y-o-Y Growth %	YTD FY25	YTD FY24	Y-o-Y Growth %
Net Sales	4,907	4,379	12.1%	13,298	11,371	16.9%
Total Operating Income	4,929	4,399	12.0%	13,339	11,420	16.8%
Gross Contribution	2,354	1,987	18.5%	7,031	5 <i>,</i> 678	23.8%
Gross Contribution Margin- (% of net sales)	47.5%	44.9%	+261 bps y-o-y	52.6%	49.5%	+306 bps y-o-y
EBITDA	196	168	16.7%	1,749	1,333	31.2%
EBITDA Margin	4.0%	3.8%		13.1%	11.7%	
РВТ	237	86	175.6%	1,753	1,020	71.9%
PAT	209	59	254.2%	1,686	1,163	45.0%
PAT Margin	4.2%	1.3%		12.6%	10.2%	
Adjusted PAT*	150	59	154.2%	1,627	1,117	45.7%
Adjusted PAT Margin	3.0%	1.3%		12.2%	9.8%	

Adjusted PAT is calculated after eliminating the impact of exceptional items in the current year and the comparable previous year, as well as one-time deferred tax assets in the previous year

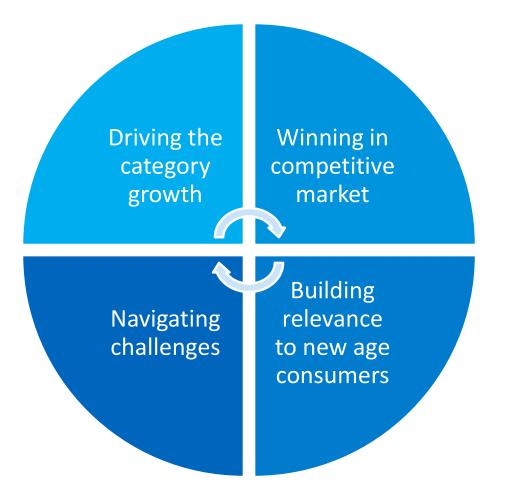


Business Highlights



Building sustainable business performance





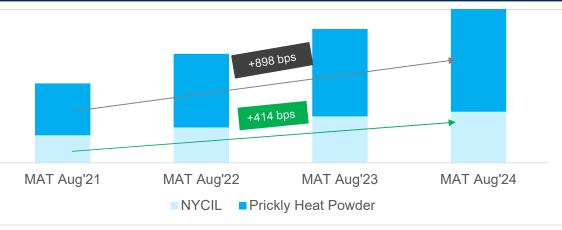
Driving the category growth

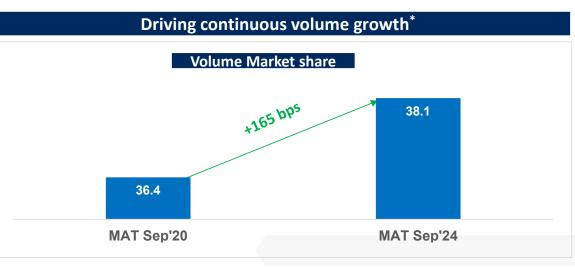






Driving the prickly heat powder category penetration#





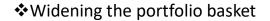
*As per MAT Sep 2024 Nielsen report #As per MAT Aug 24 Kantar World Panel Household data

12

Driving the category growth

Driving market share





everyuth

Nielsen report

- Driving to double digit growth at 5-year CAGR[^]
- Superior product offering along with strong campaigns focused on recruiting new users
- Scrub and peel off continues to strengthen its leadership with growth in volume market share*



Driving the category growth



⁶Creative visualization. Olucon-D does not contain any fruits. Fruits are for creative depiction 'Contains Olucose. Olucose is an instant source of energy. "Vitamin C helps support immunity, Glucon-D flavour variants are a rich source of Vitamin C. They contribute to min. (W of Adult RDA (ICMR-2020) of Vitamin D per serve, when prepared according to the tobelin instruction, "Vitamin D per paport immunity" (Glucon-D regular is a rich source of Vitamin D. Per Serve Vitamin D. contribution: 17% of Adult RDA (ICMR-2020). Refer individual pack for more information. "Registered Trademark."

Recruiting new consumers for the Glucose powder category# +357 bps +287 bps MAT Aug'21 MAT Aug'22 MAT Aug'23 MAT Aug'24 Glucon D Glucose Powder Consumption uptick in FY 2025 due to positive impact of the seasonality and brand building efforts

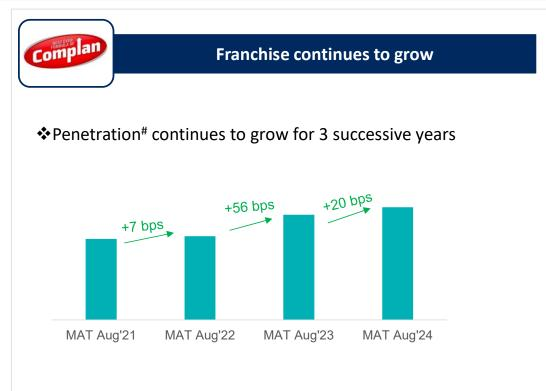
#As per MAT Aug 24 Kantar World Panel Household data

Zvdus

Wellness

Winning in Competitive Market





Strong brand campaign with 360-degree activation and price pack architecture interventions

#As per MAT Aug 24 Kantar World Panel Household data

Complan's foray into Adults Nutrition space delivering high protein with pre & probiotics to support Gut-Muscle axis with the new launch of Viemax







Winning in Competitive Market





Consistent strong volume growth

✤Widening the portfolio basket

- Double digit growth at 5-year CAGR[^] with consistent volume growth driven by a wide portfolio and supported by focused B2B and B2C teams
- Continued to support the brand with digital media, ecom channel activations and consumer sampling initiatives



Launched Nutralite Activ Plant Based Spread



Professional Nutralite Range Extension: Cheese Analogue & Rich Fat Spread



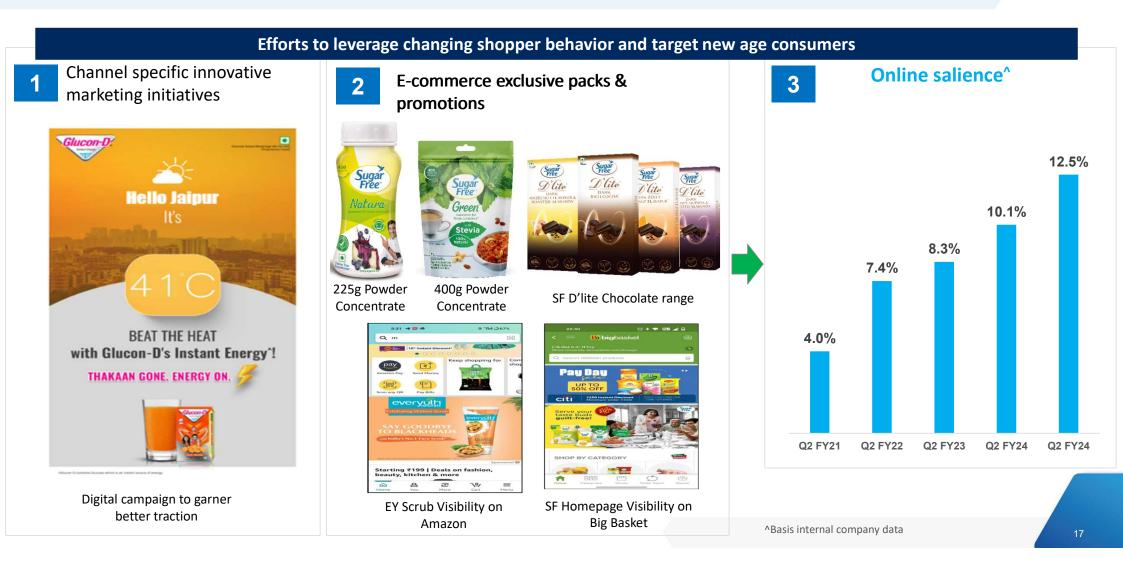




^Basis internal sales

Building relevance to new age consumers





Navigating Challenges





Offtake continues to get stronger



Sugar Free D'Lite Cookies

- Sugar Free has maintained its number one position with a market share of 93.9%*
- Sugar Free Green continues double-digit growth trajectory since last 14 quarters
- Extension of Sugarfree D'lite cookies in domestic market
- In Q1 FY 25 upgraded Sugar Free Gold to Sugar Free Gold+ with a new formulation Sucralose + Chromium. Chromium contributes to the maintenance of normal blood glucose levels
- I'm Lite, a unique formulation of sugar blended with stevia to offer consumers 50% less calories than regular sugar, has continued gaining a positive response in the market



*As per MAT Sep 2024 IQVIA report





Zydus Wellness' Sugar-Free Launches Guilt-Free D'lite Cookies with Shahid Kapoor

Sugar Free D'Lite Gifting Portfolio



Continuing to strengthen brand leadership



Market share source: MAT September 2024 report as per Nielsen and IQVIA. *Everyuth market rank 5 is at Total Facial cleansing segment which includes Face wash, Scrub, Peel-off, face masks

Market rank as per company estimate

Zydus Wellness

Campaigns and initiatives



New TVC

everyuth



Mobile Marketing



Digital Media Via Audio Fingerprinting Technology





Complan Campaigns and initiatives

Zydus Wellness

TVC with Celebrity Madhuri Dixit and Sneha





Print Media with Celebrity Sneha



Nutralite Campaigns and initiatives



Festive Campaigns







Social media engagement







Consumer Offer initiatives





Campaigns and initiatives



Sugar Free D'lite Rakshabandhan

Sugar Free Gold +



Building culinary for Sugar Free with

Sanjeev Kapoor

It is sweet. It is guilt-free. It is a perfect gift this Rakhi. From stealing chocolates to sharing them (sometimes).

Dilite

Driving consumption of Sugar Free Green

#HarBandhanDliteful







I'mlite Campaigns and initiatives







Awareness programs





Awards and Recognitions



Supply Chain Champion



HR Excellency Award





Legal Team of the year

Awards and Recognitions

Zydus Wellness

Marketing Accolades







Marketing (Glucon-D)



Use of E-sports and Gamification



Best Use of Tech

Marketing Campaign – SugarFree & Complan



Zydus Wellness to acquire 100% stake in Naturell (India) Private Limited, a strategic leap into healthy consumer snacking space

- On October 30, 2024, the Company announces entering into a definitive agreement to acquire Naturell (India) Private Limited ("NIPL"), a leading healthy snacking company with the turnover of approx. ₹ 119 crores (FY 2023-24 as per Ind AS).
 - NIPL is engaged in the business of manufacturing, research and development, marketing and selling of Nutrition bars, Protein cookies, Protein Chips and health food products.
 - NIPL business portfolio includes brands Ritebite Max Protein (Protein fueled healthy snacks) and Ritebite (fiber-enriched snacks).
 - The acquisition seamlessly aligns with Zydus Wellness' strategic vision, expanding its footprint in the consumer wellness industry by foraying into the rapidly growing healthy snacking segment. It further strengthens Zydus Wellness' market presence and commitment to addressing the evolving needs and preferences of health-conscious consumers.
 - The transaction is proposed to be funded by cash. It is expected to be EPS accretive for Zydus Wellness from the very next year post-acquisition.
 - The total consideration of ₹ 390 crores comprises of upfront consideration of ₹ 369 crores and earnout ₹ 21 crores which shall be determined upon achievement of agreed milestone for the financial year 2024-25.











Zydus Wellness





Continued momentum in International business..



Targeting 8-10% of revenues in next 4 to 5 years

 $\langle \langle$



Zvdus

Wéllness





OUR COMMUNITY ENGAGEMENT INITIATIVE



Watch the film : <u>http://www.youtube.com/watch?v=Q4sZ9gWm9Uk&feature=youtu.be</u>

Zydus Wellness Limited

Regd. Office: Zydus Corporate Park, Scheme No. 63, Survey No. 536, Khoraj (Gandhinagar), Nr. Vaishnodevi Circle, S. G. Highway, Ahmedabad – 382481, India.

CIN: L15201GJ1994PLC023490



+91-79-71800000

www.zyduswellness.com



