



January 27, 2025

The National Stock Exchange of India
LimitedDepartment of Corporate Services/Listing
BSE LimitedExchange Plaza", 5th Floor,Phiroze Jeejeebhoy Towers,Plot No. C/1, G Block,Dalal Street, Fort,Bandra-Kurla Complex, Bandra (East),Mumbai – 400 001Mumbai – 400 051SCRIP Code: 531761

NSE Symbol: APOLLOPIPE

LOPIPE

Dear Sir/Madam,

<u>Sub: Earnings presentation and Press Release on Unaudited Financial Results</u> (Consolidated & Standalone) for the quarter ended December 31, 2024

Ref.:<u>Regulation 30 of SEBI (Listing Obligations and Disclosure Requirements)</u> <u>Regulations, 2015 (the ''Listing Regulations'') read with Schedule III to the Listing</u> <u>Regulations</u>

In terms of Regulation 30 of the Listing Regulations read with Schedule III to the Listing regulations, please find attached *Annexure A* and *Annexure B* for Earnings Presentation and Press Release respectively made by Apollo Pipes Limited ('Company") on Unaudited Financial Results (Consolidated & Standalone) of the Company for the quarter ended December 31, 2024.

This disclosure along with the enclosures shall be made available on the website of the Company viz. <u>www.apollopipes.com</u>.

The Board meeting commenced 01:30 P.M. and concluded at 02:50 P.M.

Kindly take the same on your records.

Yours Truly For Apollo Pipes Limited

Ajay Kumar Jain Chief Financial Officer

Encl: A/a

APOLLO PIPES LIMITED

Regd. Office : 37, Hargobind Enclave, Vikas Marg, Delhi-110092, India Corporate Office : A-140, Sector 136, Noida (U.P.) - 201301 Manufacturing Unit : Dadri (U.P.), Sikandrabad (U.P.), Ahmedabad (Gujarat), Tumkur (Karnataka), Raipur (Chhattisgarh) India **Toll Free No.: 1800-121-3737** info@apollopipes.com | www.apollopipes.com | CIN : L65999DL1985PLC022723



APOLLO PIPES LTD.

Q3FY25 EARNINGS PRESENTATION

Jan 2025

www.apollopipes.c



Safe harbour

Except for the historical information contained herein, statements in this presentation and the subsequent discussions, which include words or phrases such as "will", "aim", "will likely result", "would", "believe", "may", "expect", "will continue", "anticipate", "estimate", "intend", "plan", "contemplate", seek to", "future", "objective", "goal", "likely", "project", "should", "potential", "will pursue", and similar expressions of such expressions may constitute " forward- looking statements". These forward looking statements involve a number of risks, uncertainties and other factors that could cause actual results to differ materially from those suggested by the forward-looking statements. These risks and uncertainties include, but are not limited to our ability to successfully implement our strategy, our growth and expansion plans, obtain regulatory approvals, our provisioning policies, technological changes, investment and business income, cash flow projections, our exposure to market risks as well as other risks. The Company does not undertake any obligation to update forward-looking statements to reflect events or circumstances after the date thereof.



Table of Content



Apollo Pipes Overview



Growth Levers



Macro-Growth Drivers



Future Outlook



5 Year Financial Highlights



Q3FY25 Highlights



COMPANY OVERVIEW



Apollo Pipes at a Glance



Amongst the Top 6 leading PVC pipe manufactures in India



2,16,000 Ton Capacity



8 Manufacturing Plants



I,000+ Channel Partners



2,600+ SKU's



I 5% 5-year Sales Volume CAGR



22% 5-year Revenue CAGR



20% 5-year EBITDA CAGR



Q3FY25 AT A GLANCE

₹307.9 Cr

Revenue 39% YoY increase 23% QoQ increase



₹6.2 Cr
PAT
32% YoY decline
49% QoQ increase

26,987 MT

Sales Volume 43% YoY increase 34% QoQ increase

₹18.0Cr

Cash Profit

8% YoY increase

22% QoQ increase

_ (₹

₹23.3 Cr EBITDA 16% YoY increase 20% QoQ increase



7.6% **ROCE in HIFY25 10.1% in FY24 7.6% EBITDA Margin 153bps YoY decline 19bps QoQ decline

4.6% ROE in HIFY25 6.4% in FY24

₹12Cr Net cash in 9MFY25 ₹7 Cr Net debt in FY24

54 days NWC days in HIFY25 19 days in FY24

www.apollopipes.com

*Q3FY25 financials are on consolidated basis **Capital Employed for ROCE: Total Assets minus Current Liabilities minus surplus cash



9MFY25 AT A GLANCE

₹866.9 Cr Revenue

₹22.9 Cr PAT 36% YoY decline 73,714 MT Sales Volume 23% YoY increase **₹71.6 Cr EBITDA** 2% YoY increase 8.3% EBITDA Margin I 37bps YoY decline



7.6% **ROCE in H1FY25 10.1% in FY24 **4.6% ROE in HIFY25** 6.4% in FY24

₹I2Cr Net cash in 9MFY25 ₹7 Cr Net debt in FY24

₹55.2Cr

Cash Profit

4% YoY decline

54 days NWC days in HI FY25 19 days in FY24

*9MFY25 financials are on consolidated basis **Capital Employed for ROCE: Total Assets minus Current Liabilities minus surplus cash



Apollo Pipes at a Glance



Agriculture Segment

- Casing pipes
- Drip irrigation &
- Sprinkler system
- Bore well pipes



- Water Management Segment
- Hot & cold potable water distribution & transportation
 - Residential, commercial installations



Construction Segment

(111) (111)

Alle Cost Ann E at Alle E

🚱 waxa 🛕 life 🖬

<u>9</u>

Sanitation & Sewage pipes ٠ ٠

3 2 6

Plumbing Pipes



Oil & Gas Segment

Conveying edible oils and chemicals & corrosive fluids

(would



Telecom Ducting

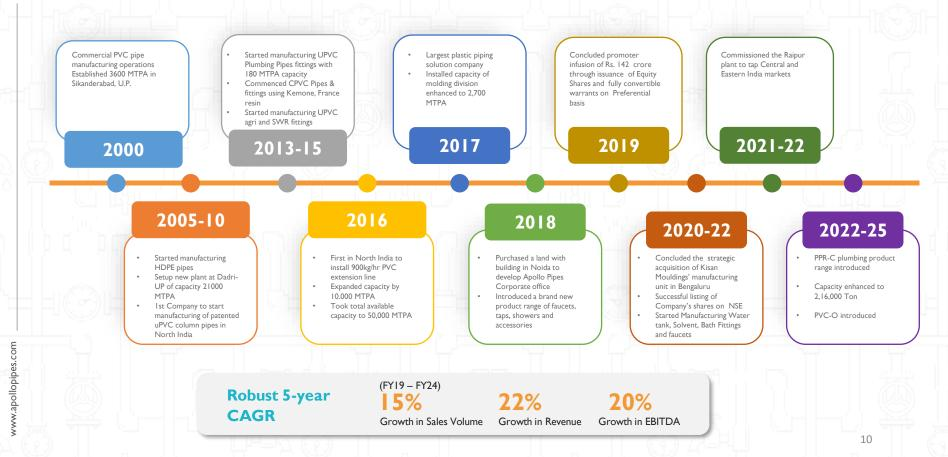
APOLLO PIPES - KEY FOCUS AREA





www.apollopipes.com

APLAPOLLO PIPING SYSTEMS Made ten life Made ten life





1

2

3

4

Announced **Mr. Amitabh Bachchan** as Brand Ambassador CPNC PLUMBING SYSTEM

New Tv Commercial Launched on 19th December 2023

6.3 Million Views

2.1 Million Views

*







Raveena Tandon Appointed as Brand Ambassador

2

Social Media campaign launched in Q3FY22 continue to garner good response

3

Bath Fitting (On Raveena's Platform) 8.5 Million Followers

6.8 Million Followers

4 Digi etc

Digital Campaign, Packaging promotions

 (\mathbf{O})

12



Our Environment, Social, Governance and Safety Policy

Cost Savings and Energy conservation are one of the key focus areas for Apollo

Pipes

- Installed rooftop solar plant at Dadri for optimum utilsation of energy
- Evaluating opportunities to install rooftop solar plants at Ahmedabad and Bengaluru in the near future
- Organized various awareness programmes for Shop-floor manpower to ensure optimum utilization of energy across plants
- Complete in-house set-up for re-use of Polymer Waste ensuring nil environmental pollution

Social Welfare of the Society

- Funds and efforts towards Education and Welfare of orphaned and abandoned children and Health Care of the unprivileged
- Associated with Bharat Lok Shiksha Parishad ("BLSP') and FCS Foundation to include scholarship programme for meritorious students who are socially backward and under-privileged
- Effective safety policy and regular safety audits conducted regularly RO and water softening plant facilitating safe consumption of water Regular workshops & training for machine operations / handling & safety
- Mechanized Finished Goods movement Usage of masks and safety gears for plant personnel

Highest standards of corporate governance practices

• Maintains high levels of transparency, accountability in all its interactions with its stakeholders including shareholders, employees, lenders and the government

Apollo Pipes Ltd. **achieves 62nd Percentile** in industry in S&P Global Corporate Sustainability Assessment (CSA) 2023 in its maiden participation



GROWTH LEVERS



Strategic acquisition of Kisan Mouldings

- Established in 1982 with 40+ yr. old legacy brand
- Have a capacity of ~60k Ton
- Apollo pipes invested Rs 118 Cr for acquiring majority stake (54%) in Kisan.
- Wide range of SKU's including Plastic Pipes and fittings for building and agricultural purposes.
- Cost–effective PVC products
- Wide dealer network with over 300+ dealers and 15,000+ retailers







Diversified Product Portfolio

with total offerings at 2,600+, Aiming to achieve 4,000+ products to the basket

- Range of products manufactured at the technologically-advanced manufacturing facility at Dadri & Sikandrabad at U.P., Ahmedabad at Gujarat, Tumkur (Bangalore) at Karnataka, Raipur at Chattisgarh, Mahagaon (Yavatmal) at Maharashtra, Silvasa at Dadar & Nagar Haveli and Dewas at Madhya Pradesh.
- Successfully added Water Storage Tanks to our product Portfolio
- Launched 'Plastic Faucets, Taps and Showers' in the domestic market – to drive higher brand visibility through New Products
- Launched 'PVC-O Pipes" for increasing in product range and cater to Jal-Jivan Mission Project











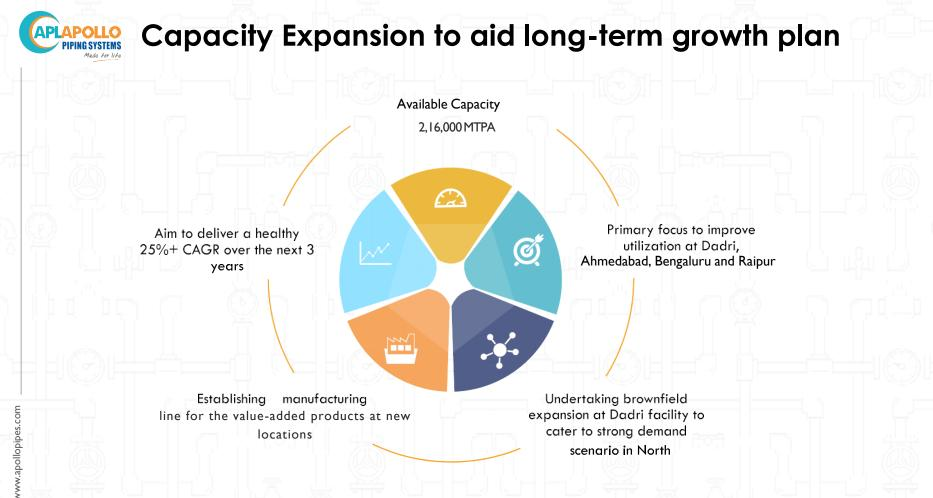














MACRO GROWTH DRIVERS

19

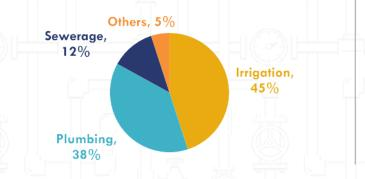


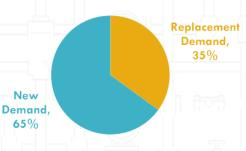
The Indian PVC pipes and fittings market expected to register 15% CAGR during FY24 - FY27

- The domestic plastic pipes industry size at ~ ₹ 350Bn
- Organized players account for ~70% market share
- Key features of plastic pipes against other pipes
 - Lightweight
 - Ease of transportation
 - Longer life span
- Key growth drivers:
 - Government's push for cleanliness and sanitation to boost water management sector
 - Increased Building of affordable houses and growing housing demand
 - Requirement for infrastructure for irrigation and water supplies

Demand Segmentation - Domestic Industry

DemandSplit- Domestic Industry







At the Forefront of multiple sector trends

Urban Infrastructure & Construction



- Infrastructure push plumbing and distribution requirements
- Water Management, Waste Management, Water Drainage & Sewerage System
- 'Housing for All' scheme and 'Smart Cities' scheme to drive demand
- Gol targeted construction of 20M and 40M houses in urban and rural areas,
- One unit in the urban area nearly consumes 200 kg of PVC products
- Rural house consumes ~75kg

Water Management



- Rehabilitation of aging pipelines and installation of new pipes in transportation of liquids offers a significant opportunity
- Government focus on providing clean water, clean cities with well-organized plans for sewage removal and efficient transport facilities
- National Rural Drinking Water Mission (NRDWM) to create a safe drinking water program

Agriculture Focus



- Improving irrigation schemes for farmers
- Water Table Depletion increase in bore well activities leading to higher demand of larger diameter pipes
- Increase in land under irrigation for food production
- Increasing agriculture focus will have better demand for irrigation and thus demand for PVC pipes



FUTURE OUTLOOK



Capacity expansion plan





APLAPOLLO Focus Areas for FY26

Strengthen foothold in Pan India

Undertake a phase-wise capacity expansion at the existing facilities over the next few quarters

Register solid growth in sales targeting revenue growth of around 25%+

Penetrate and establish footprint into neighboring markets in Central, Western and Eastern India

Improve utilization at the existing manufacturing plants at all facilities

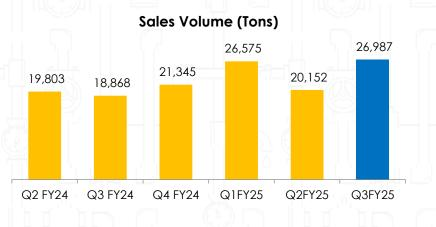


Undertake various brand building exercises and establish stronger brand recall in the established markets of Pan India

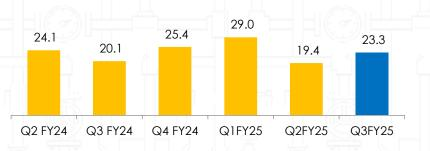


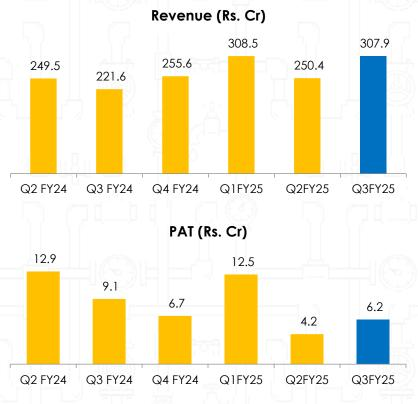
OPERATIONAL & FINANCIAL HIGHLIGHTS



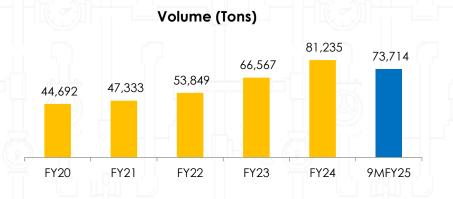


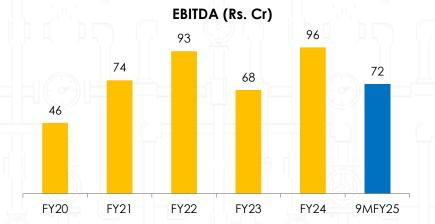
EBITDA (Rs. Cr)

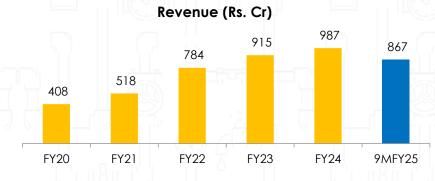




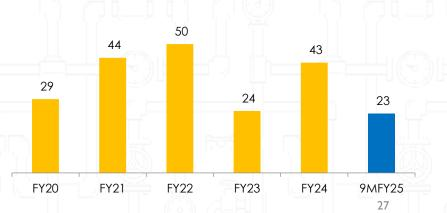
APOLLO PIPINE SYSTEMS Made ten life







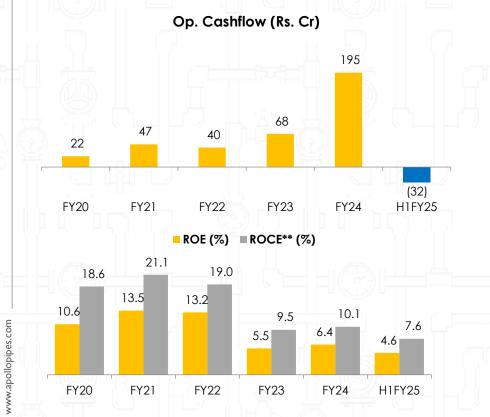
PAT (Rs.Cr)

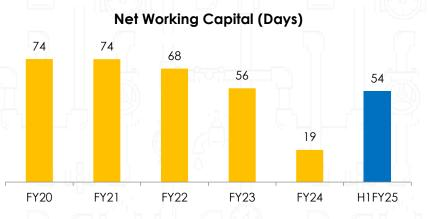


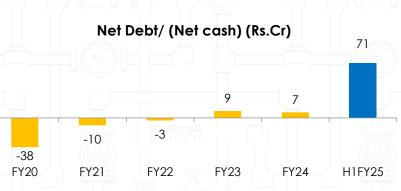
www.apollopipes.com

APOLLO Financial Trend

Made, for life







*Negative due to Net cash, ** Capital Employed: Total Assets minus Current Liabilities minus surplus cash

28

Profit & Loss Statement (Consolidated)

Particulars (Rs Cr)	Q4FY24	Q1FY25	Q2FY25	Q3FY25	FY24	9MFY25
Sales Volume (Ton)	21,345	26,575	20,152	26,987	81,235	73,714
Total Income From Operations (Net)	256	308	250	308	987	867
Total Expenditure	230	280	231	285	891	795
Raw Material expenses	188	216	169	215	714	600
Employee expense	14	23	23	24	61	- 71-
Other expenses	28	40	39	45	116	124
EBITDA	25	29	19	23	96	72
EBITDA margin (%)	9.9%	9.4%	7.7%	7.6%	9.7%	8.3%
Other Income	0	1	1	0	4	2
Finance Costs	1	2	4	3	5	9
Depreciation and Amortization	8	10	11	12	30	32
РВТ	16	18	6	9	65	32
Tax expense	-9	4	2	- 2	22	8
PAT	7	14	4	6	43	24
Minority interest	0.2	1.4	-0.2	0.2	0.2	1.3
PAT (after minority interest)	7	12	4	6	43	23
PAT margin (%)	2.6%	4.0%	1.7%	2.0%	4.3%	2.6%

Apollo Pipes acquired 53.57% stake in Kisan Mouldings on 26th March'24

APLAPOLLO PIPING SYSTEMS Made for life Made for life

Balance Sheet - Assets (Rs Cr)	FY24	H1FY25
Cash & Bank Balance	56	67
Receivables	80	83
Inventories	199	246
Other current assets	- 37	51
Fixed assets (net)	503	549
Right to use Assets	9	9
Investments	52	65
Other assets/goodwill	76	76
Total Assets	1,011	1,145
Balance Sheet - Liabilities	FY24	H1FY25

Balance Sheet - Liabilities	FY24	H1FY25
Trade payables	186	132
Other current liabilities	77	81
Debt	63	138
Others	16	19
Minority Interest	94	95
Shareholders' funds	574	679
Total Equity & Liabilities	1,011	1,145

*Rs 44 Cr of capital advances has been adjusted in Capex from Other Non-current assets

Cashflow Statement (Rs Cr)	FY24	H1FY25
EBITDA	96	50
Change in receivables	19	-2
Change in Inventory	13	-47
Change in payables	- 68	-54
Other WC changes	14	31
Tax —	-18	-8
Other income	4	2
Others	-2	-3
Operating cash flow	195	-32
Сарех	-135	-105
Investments	-117	-1
Interest	-5	-5
Free cash flow	-62	-142
Dividend payments	-2	-4
Capital increase	66	83
Net change in cash flow	1	-64
Net debt beginning	9	7
Net debt end/ (Net cash)	7	71

30

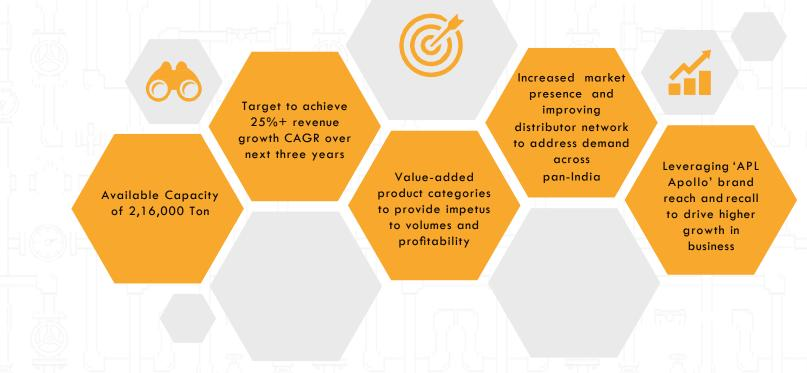
APLAPOLLO Profit & Loss Statement (Standalone)

Q3FY25 (Rs Cr)		Apollo pipes	(Ex- Kisan)	Kisan Mouldings
Sales Volume (Ton)			21,279	5,708
Total Income From Opera	tions (Net)		245	70
Total Expenditure			224	68
Raw Material expenses	3		176	46
Employee expense			17	7
Other expenses			31	14
EBITDA			21.0	2.2
EBITDA margin (%)			8.6%	3.2%
Other Income			0	0
Finance Costs			3	1
Depreciation and Amo	ortization		10	
РВТ			8	0
Tax expense			2	0
PAT			6.0	0.4
PAT margin (%)			2.4%	0.6%



CONCLUSION





33



Apollo Pipes (BSE: 531761; NSE: APOLLOPIPE), is among the top 6 leading piping solution providing Company in India. Headquartered in Delhi, the Company enjoys strong brand equity in the domestic markets. With more than 3 decades of experience in the Indian Pipe Market, Apollo Pipes holds a strong reputation for high quality products and a an extensive distribution network.

Equipped with state-of-the-art infrastructure, the Company operates 8 large manufacturing facilities at Dadri & Sikandrabad-UP, Ahmedabad – Gujarat Tumkur-Karnataka, Raipur- Chhattisgarh, Mahagaon (Yavatmal) at Maharashtra, Silvasa at Dadar & Nagar Haveli and Dewas at Madhya Pradesh with a total capacity of 2,16,000 Ton. The multiple and efficient product profile includes over 2,600+ product varieties of cPVC, uPVC, PVC-O pipe, PVC taps, fittings, water storage tank and solvent of the highest quality. The products cater to an array of industrial applications such as Agriculture, Water Management, Construction, Infrastructure, and Telecom ducting segments. The Company's extensive distribution network spreads for about 1000+ channel partners.







For further information, Please contact:

Ajay Kumar Jain Apollo Pipes Ltd Email: <u>akjain@apollopipes.com</u> +91-120-6587777



THANK YOU







Apollo Pipes Limited

A- 140, Sector 136. Noida, Uttar Pradesh- 201301

Q3FY25 Consolidated Business Performance

- Sales volume increased 43% YoY/34% QoQ to 26,987 Ton
- Revenue increased 39% YoY/23% QoQ to Rs 3.1 Bn
- EBITDA increased 16% YoY/20% QoQ to Rs 233 Mn
- PAT increased 49% QoQ (declined 32% YoY) to Rs 62 Mn

Noida, Jan 27, 2025: Apollo Pipes Limited, among the top 6 leading piping solution providing Company in India, announced its financial results for the quarter and financial year ended December 31, 2024

9MFY25 Financial performance highlights (Consolidated)

- Sales volume increased 23% YoY to 73,714 Ton
- > Revenue increased 19% YoY to Rs 8.7 Bn
- > EBITDA increased 2% YoY to Rs 716 Mn
- > PAT declined 36% YoY to Rs 229 Mn

Management's Message

Commenting on the Company's performance for Q3FY25, Mr. Sameer Gupta, Chairman cum Managing Director, Apollo Pipes (APL) said,

"The company has sailed through in 9MFY25 with 23% YoY volume growth amid a very tough environment for the construction material industry. Our Bath Fittings industry faced significant challenges due to reduced government infrastructure spending, weak retail demand and winter rainfall in South India and some Eastern states.

The strategic acquisition of Kisan Mouldings Limited has boosted the company's presence in Western markets. The company has a robust pipeline of innovative products, and we are on track to expand our annual capacity to 286,000 Ton in the next 2 years from current 2,16,000 Ton" Apollo Pipes (BSE: 531761; NSE: APOLLOPIPE), is among the top 6 leading piping solution providing Company in India. Headquartered in Delhi, the Company enjoys strong brand equity in the domestic markets. With more than 3 decades of experience in the Indian Pipe Market, Apollo Pipes holds a strong reputation for high quality products and an extensive distribution network.

Equipped with state-of-the-art infrastructure, the Company operates 8 large manufacturing facilities at Dadri and Sikandarabad in UP, Ahmedabad – Gujarat, Tumkur – Karnataka, Raipur-Chhattisgarh, Mahagaon (Yavatmal) in Maharashtra, Silvasa in Dadar and Nagar Haveli and Dewas in Madhya Pradesh with a total annual capacity of 2,16,000 Ton. The multiple and efficient product profile includes over 2,600 product varieties of cPVC, uPVC, PPR and HDPE pipes, Water storage tanks, PVC taps, fittings and solvents of the highest quality. The products cater to an array of industrial applications such as Agriculture, Water Management, Construction, Infrastructure, and Telecom ducting segments. The Company's extensive distribution network spreads across 1000+ channel partners.

For more information, please visit www.apollopipes.com or contact: Ajay Kumar Jain Apollo Pipes Ltd Tel: +91 120 6587777; Email: <u>akjain@apollopipes.com</u>

DISCLAIMER:

Certain statements in this document that are not historical facts are forward looking statements. Such forward-looking statements are subject to certain risks and uncertainties like government actions, local, political or economic developments, technological risks, and many other factors that could cause actual results to differ materially from those contemplated by the relevant forward-looking statements. Apollo Pipes Limited will not be in any way responsible for any action taken based on such statements and undertakes no obligation to publicly update these forward-looking statements to reflect subsequent events or circumstances.

