

November 11, 2024

BSE Limited	National Stock Exchange of India Limited
Phiroze Jeejeebjoy Towers	Exchange Plaza, C-1, Block G,
Dalal Street	Bandra Kurla Complex, Bandra (East)
Mumbai 400 001	Mumbai – 400 051
Scrip Code: 543489	Trading Symbol: GATEWAY

Subject: Investors Presentation

Dear Sir / Madam,

Pursuant to the provisions of Regulation 30 and other applicable provisions, if any of SEBI (Listing Obligations and Disclosure Requirements) Regulations, 2015, please find enclosed herewith the Investors Presentation on the Un-audited Financial Results of the Company for the quarter ended on September 30, 2024.

The same is also available on the website of the Company i.e. www.gatewaydistriparks.com

Kindly take the information on record.

Thanking You, Yours faithfully,

For Gateway Distriparks Limited

Divyang Jain Company Secretary & Compliance Officer

Encl. as above

GATEWAY DISTRIPARKS LIMITED





Gateway Distriparks Limited

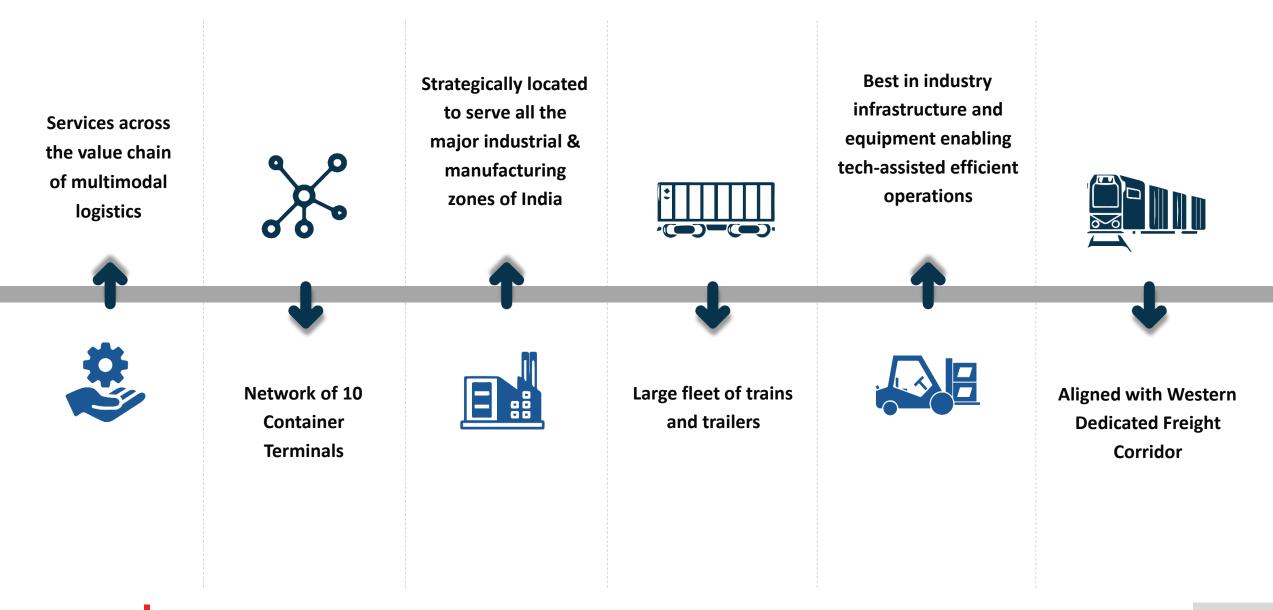
Investor Presentation for the quarter ended **30th September 2024**





India's Leading Multimodal Logistics Company

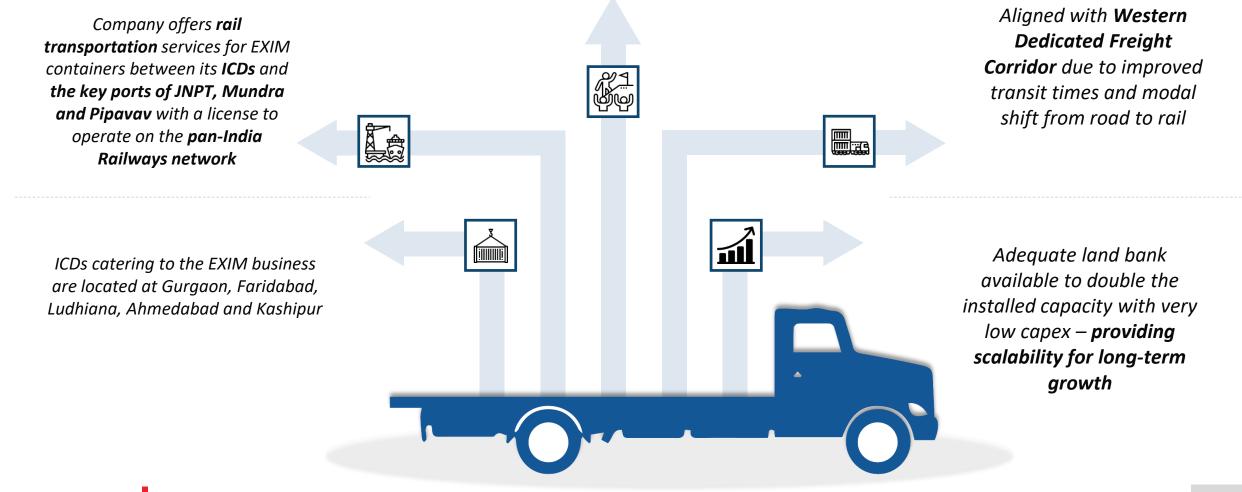




Rail linked Inland Container Depots (ICD)



A strong early mover advantage in creating a network of ICDs, catering to northern markets and offering hub and spoke model of operations



Container Freight Stations (CFS)







Company operates **five CFSs** which caters to Nhava Sheva, Chennai, Visakhapatnam, Kochi and Krishnapatnam



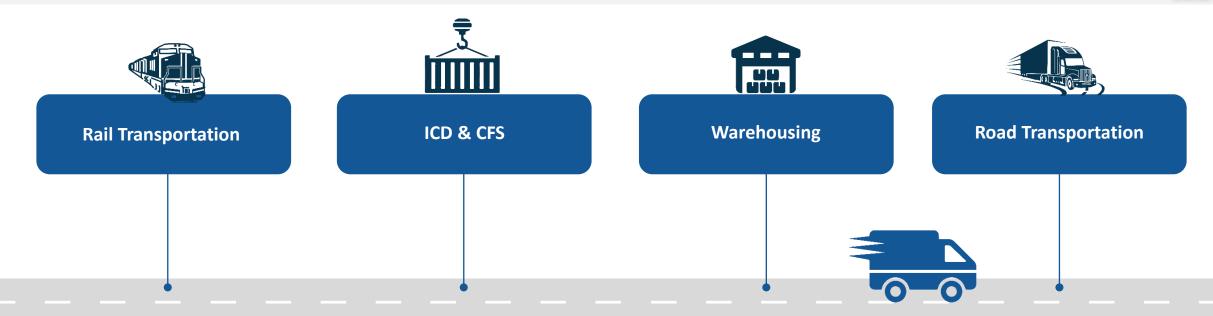
Offer various services like container yards, container handling, transportation, storage, bonded & general warehousing, empty handling & storage, and other VAS



The important sources of revenue in the CFS business include handling & transport, terminal services, warehousing, cargo consolidation, first/last mile delivery and other VAS

Service Offering





- Operating 34 rakes 21 owned and 13 on long term lease
- License to operate on Pan-India Railways Network
- Regular services between JNPT, Mundra, Pipavav and hinterland ICDs in North India
- Dedicated Block Train services
- Reefer rail transportation services

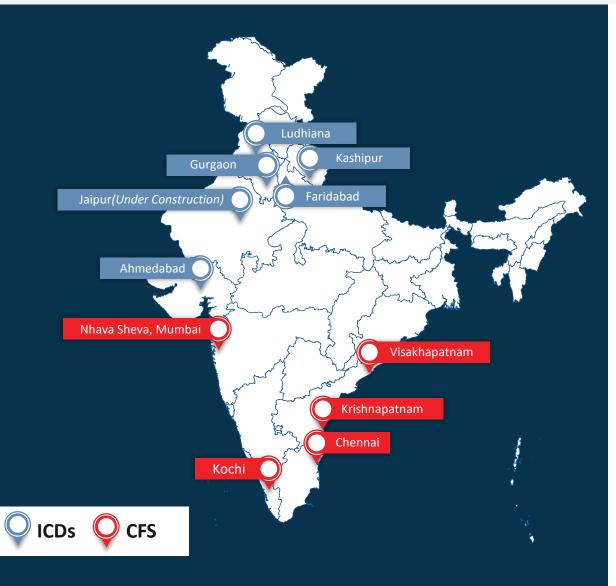
- Pick up & Drop of containers to/fro the port by Rail & Road
- Container yards for handling of containers for both Customs Clearance as well as DPD containers
- Cargo consolidation services
- Container maintenance & repair facilities
- Value added services

- Available at both ICD & CFS
- General, Bonded and Domestic CT-PAT Compliant warehousing
- Racking facilities available with adequate forklift equipment
- Inventory Management
- Customized solutions like Variable Pressure Clamp Forklifts, Garment on Hangar, Palletizing /unitizing and Shrink Wrapping

- First & Last Mile connectivity by road for end to end multimodal services
- GPS enabled tracking & route planning
- Fleet of over 560+ trailers to carry both 20 & 40 feet containers
- CNG enabled vehicles for reaching emission restricted zones

Strategically Located Facilities





* - JV with Chakiat Group (GDL 60%, Chakiat 40%) - Additional 20 acres of Land available for future expansion

ICD Terminals	Land (Acres)	Design Capacity (TEU's)	Installed Capacity (TEU's)
Gurgaon, HR	90	5,00,000	3,00,000
Ludhiana, PB	60	3,00,000	2,00,000
Faridabad, HR	65	3,00,000	1,50,000
Ahmedabad, GJ	40	2,00,000	1,20,000
Kashipur, UK	41	1,50,000	60,000
Jaipur, RJ		Planned Capacity – 1	,25,000

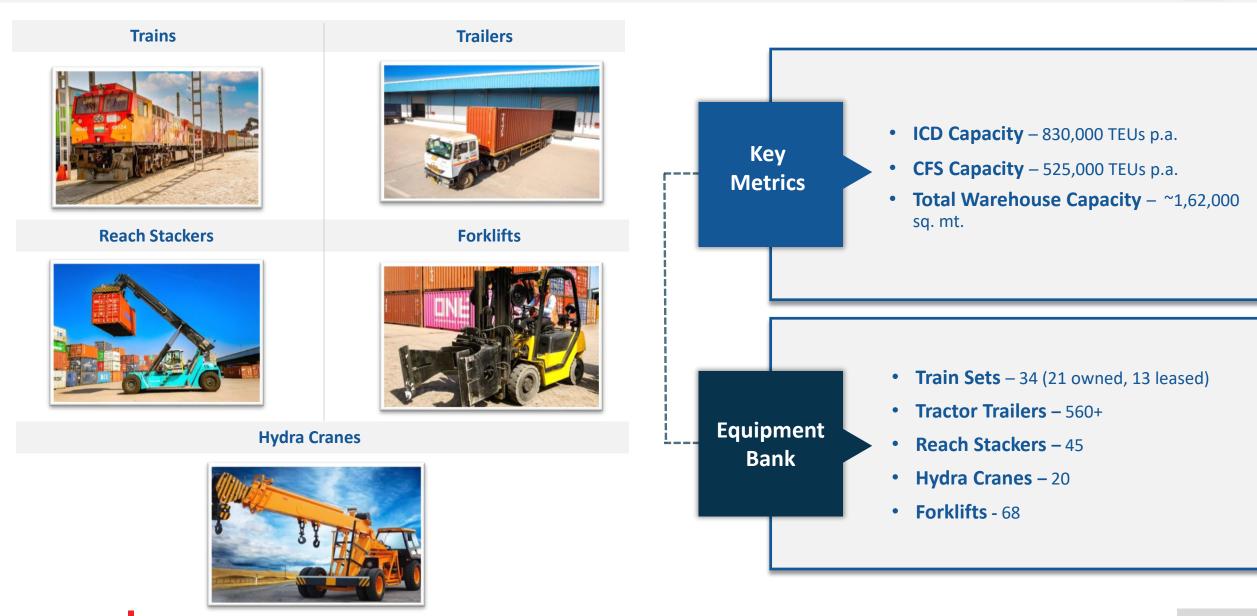
Rail-ICDs located in the North-West region of the country, which contributes to majority of container traffic on west coast

CFS Terminals	Land (Acres)	Installed Capacity (TEU's)
Nhava Sheva, Mumbai, MH	35	2,40,000
Chennai, TN	19	1,50,000
Krishnapatnam, AP	35	-
Kochi, KL (Joint Venture)*	7 + 21	50,000
Visakhapatnam, AP	25	85,000

CFS business located in areas that are prominent hubs for EXIM traffic and account for major part of container movement

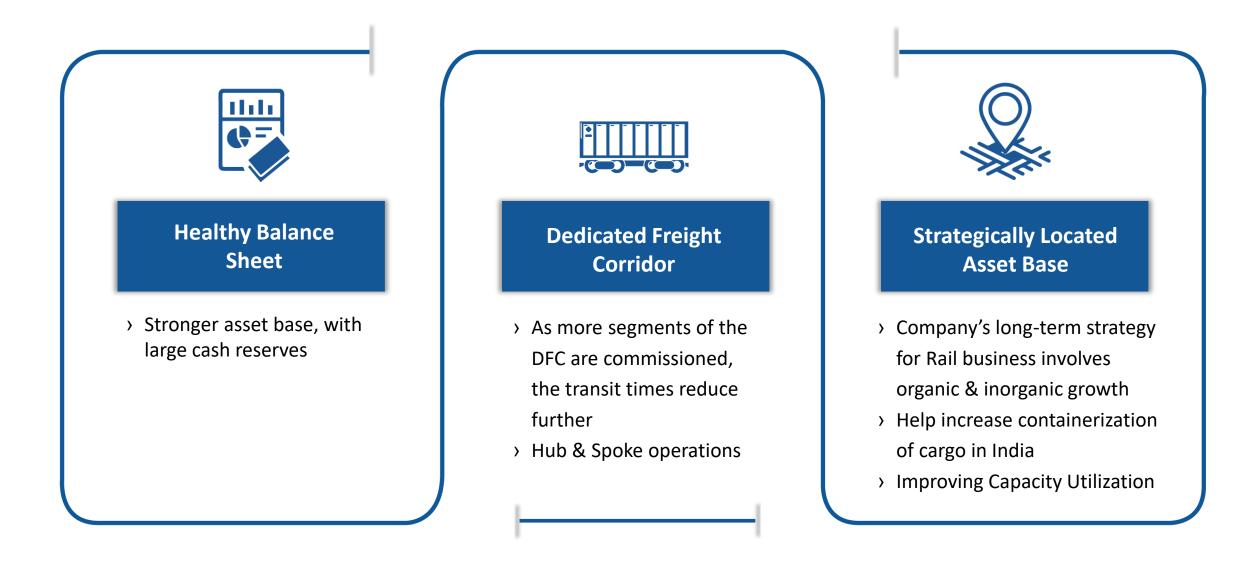
Strong Asset Base





Future Ready

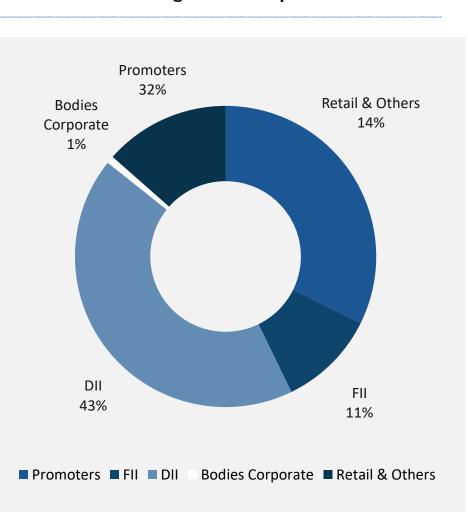




Shareholding Information



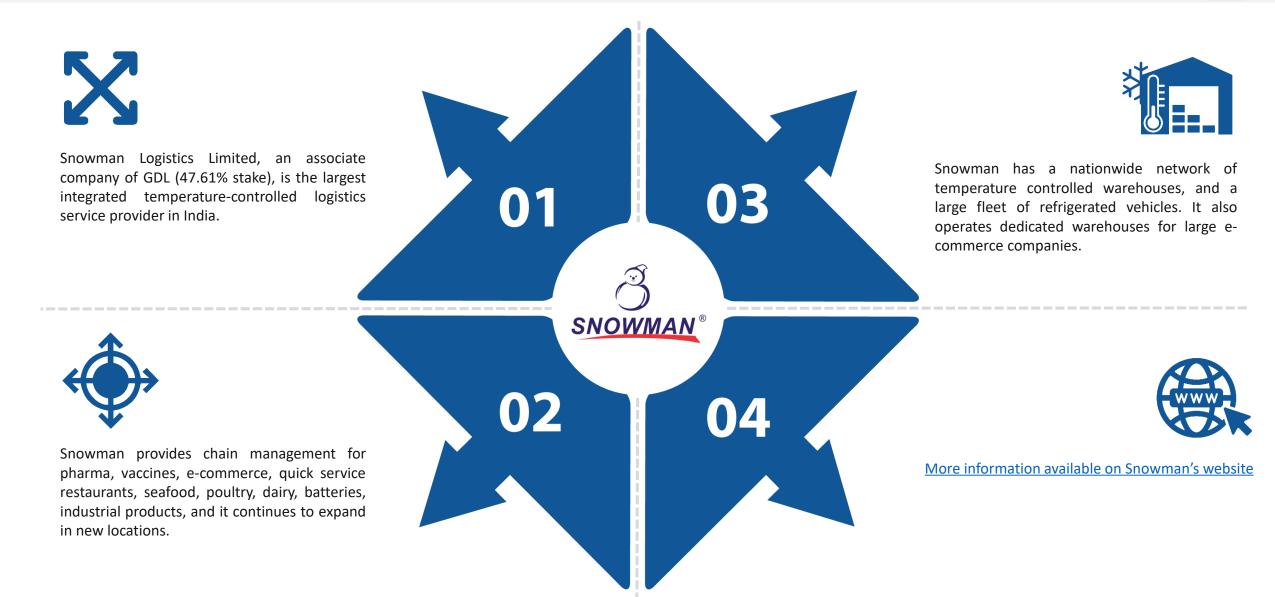
Shareholding Pattern September 2024






Snowman Logistics Limited - An associate company





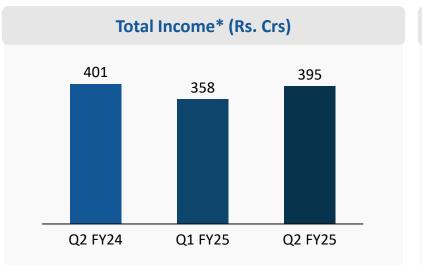


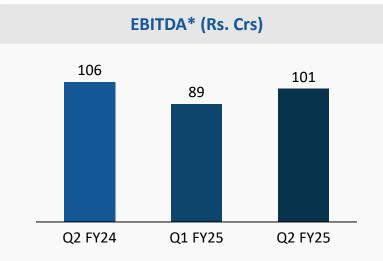
Financial Performance

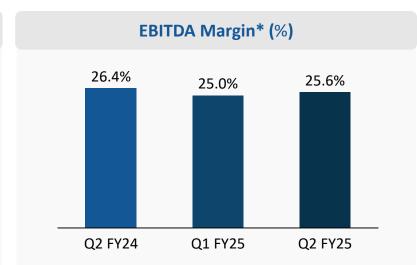


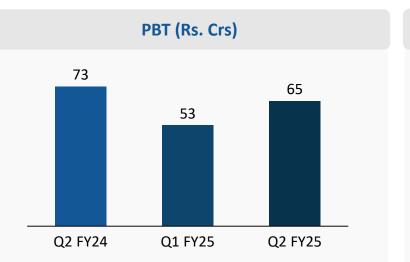
Consolidated Financials – Q2 FY25

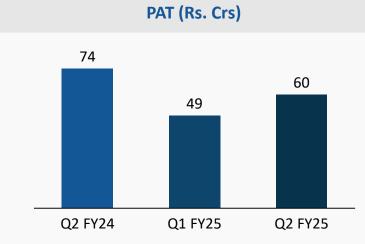


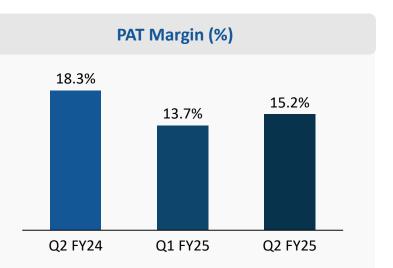










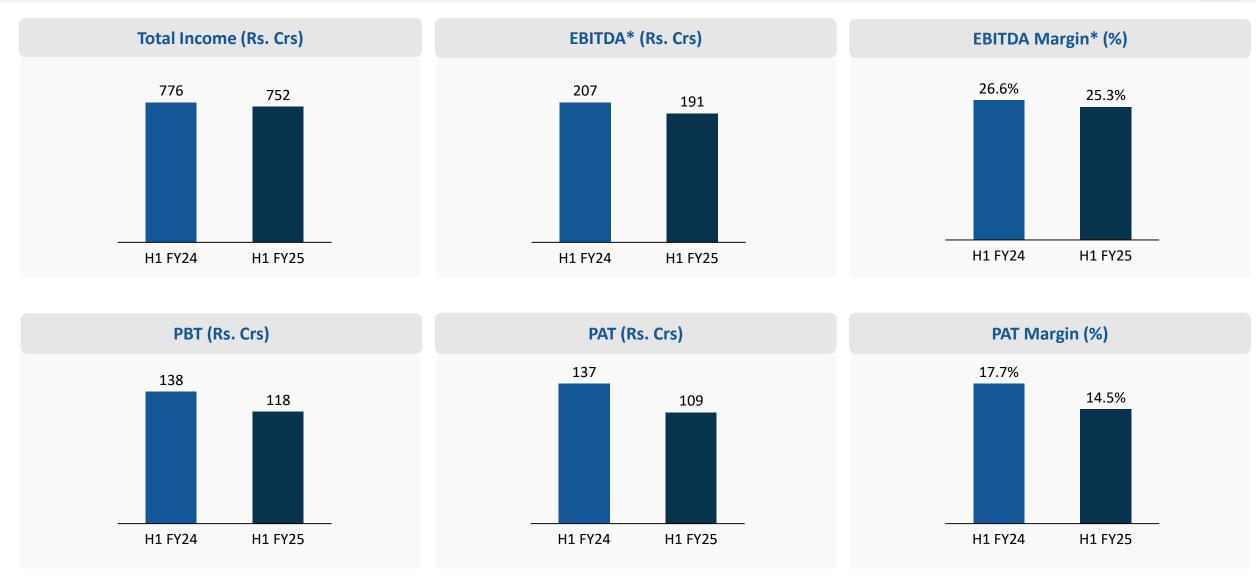


* Includes Other Income

Investor Presentation

Consolidated Financials – H1 FY25



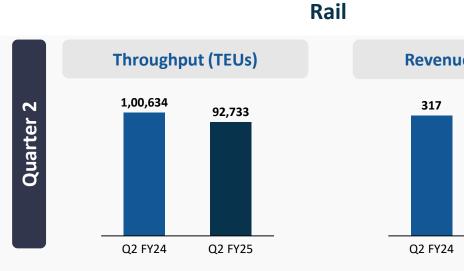


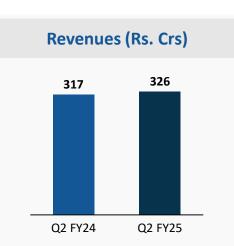
* Includes Other Income

Investor Presentation

Segment highlights

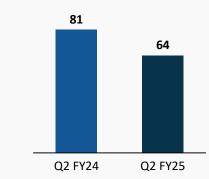


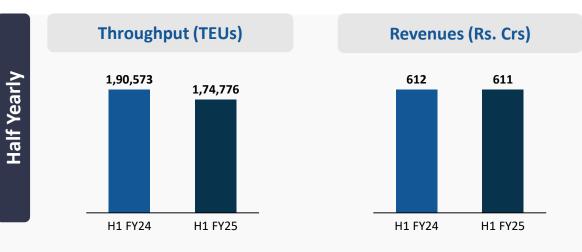


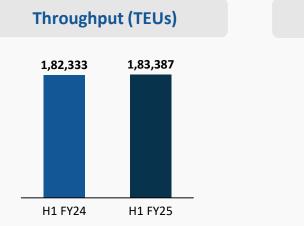




Revenues (Rs. Crs)







Throughput (TEUs)

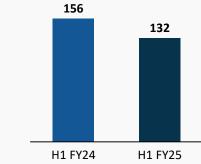
92,375

Q2 FY24

93,982

Q2 FY25





Investor Presentation

Quarterly Profit & Loss Statement



Particulars (Rs. Crs)	Q2 FY25	Q2 FY24	Y-o-Y	Q1 FY25	Q-o-Q
Revenue from Operations	390.0	398.5	-2%	353.1	10%
Other Income	4.6	2.9		4.5	
Total Income	394.6	401.4	-2%	357.6	10%
Operating Expenses	250.1	248.4	1%	223.8	12%
Employee Expenses	19.8	18.9		19.8	
Other Expenses	23.6	28.0		24.6	
EBITDA	101.1	106.1	-5%	89.4	13%
EBITDA Margin (%)	25.6%	26.4%	-81 bps	25.0%	62 bps
Depreciation	25.6	23.1		26.1	
EBIT	75.5	83.0	-9%	63.4	19%
Finance Cost	10.6	11.6		11.5	
Share of Profit/ (Loss) from Associate or JV	0.3	1.3		0.7	
Profit before Tax	65.2	72.8	-10%	52.6	24%
Profit before Tax Margin (%)	16.5%	18.1%	-162 bps	14.7%	180 bps
Тах	5.0	-0.7		3.5	
Profit After Tax	60.1	73.5	-18%	49.1	23%
PAT Margin (%)	15.2%	18.3%	-307 bps	13.7%	152 bps
EPS (in Rs.)	1.20	1.46		0.97	

H1FY25 Profit & Loss Statement



Particulars (Rs. Crs)	H1 FY25	H1 FY24	Y-o-Y
Revenue from Operations	743.1	768.2	-3%
Other Income	9.1	8.1	
Total Income	752.2	776.3	-3%
Operating Expenses	473.9	477.4	-1%
Employee Expenses	39.6	37.6	
Other Expenses	48.2	54.7	
EBITDA	190.5	206.6	-8%
EBITDA Margin (%)	25.3%	26.6%	-129 bps
Depreciation	51.7	48.0	
EBIT	138.9	158.7	-12%
Finance Cost	22.1	22.8	
Share of Profit/ (Loss) from Associate or JV	1.0	2.6	
Profit before Tax	117.8	138.4	-15%
Profit before Tax Margin (%)	15.7%	17.8%	-217 bps
Tax	8.6	1.2	
Profit After Tax	109.2	137.2	-20%
PAT Margin (%)	14.5%	17.7%	-315 bps
EPS (in Rs.)	2.17	2.72	

Balance Sheet



ASSETS (Rs. Crs)	30-Sep-24	31-Mar-24	EQUITY AND LIABILITIES (Rs. Crs)	30-Sep-2
DN-CURRENT ASSETS	2,413.8	2,398.2	EQUITY	1,993.5
roperty, Plant and Equipment	1,381.8	1,378.9	Equity Share capital	499.6
Capital Work In-Progress	12.3	36.5	Other equity	1,479.1
light to use assets	182.8	182.5	Non-Controlling Interests	14.8
ntangible Assets	359.9	360.3	NON-CURRENT LIABILITIES	382.9
quity Investment in associate	209.7	186.1	Financial Liabilities	
nancial Assets			Borrowings	204.0
Investments		_	Lease Liability	160.1
Other	35.3	33.1	Provisions	1.3
			Employee Benefit Obligation	6.7
eferred Tax Assets (net)	181.0	167.1	Government Grants (EPCG)	-
come tax assets (net)	18.8	20.9	Deferred tax liabilities (Net)	10.7
on-Current Assets	32.0	32.8	CURRENT LIABILITIES	306.7
JRRENT ASSETS	269.3	256.0	Contract Liabilities	10.8
ontract Assets	5.8	4.6	Financial Liabilities	
nancial Assets			Borrowings	90.9
Investments	28.6	18.2	Trade Payables	116.9
Trade receivables	173.5	155.5	Lease Liability	25.1
Cash and cash equivalents	2.5	10.3	Other Financial Liabilities	4.1
Bank balances other than Cash	11.9	12.0	Employee Benefit Obligation	21.5
	0.2	10.1	Government Grants (EPCG)	2.3
Other Financial Assets			Other Current Liabilities	30.1
ther Current Assets	16.5	15.1	Provisions	4.0
sset classified as held for sale	30.3	30.3	Income Tax Liability (net)	1.0
OTAL ASSETS	2,683.1	2,654.2	TOTAL EQUITY & LIABILITIES	2,683.1

Safe Harbor

This presentation and the accompanying slides (the "Presentation"), which have been prepared by **Gateway Distriparks Limited**, and/or its group companies including Gateway Distriparks (Kerala) Ltd, Snowman Logistics Limited and Kashipur Infrastructure And Freight Terminal Private Limited (collectively the "Company"), have been prepared solely for information purposes and do not constitute any offer, recommendation or invitation to purchase or subscribe for any securities, and shall not form the basis or be relied on in connection with any contract or binding commitment what so ever. No offering of securities of the Company will be made except by means of a statutory offering document containing detailed information about the Company.

This Presentation has been prepared by the Company based on information and data which the Company considers reliable, but the Company makes no representation or warranty, express or implied, whatsoever, and no reliance shall be placed on, the truth, accuracy, completeness, fairness and reasonableness of the contents of this Presentation. This Presentation may not be all inclusive and may not contain all of the information that you may consider material. Any liability in respect of the contents of, or any omission from, this Presentation is expressly excluded

Certain matters discussed in this Presentation may contain statements regarding the Company's market opportunity and business prospects that are individually and collectively forward-looking statements. Such forward-looking statements are not guarantees of future performance and are subject to known and unknown risks, uncertainties and assumptions that are difficult to predict. These risks and uncertainties include, but are not limited to, the performance of the Indian economy and of the economies of various international markets, the performance of the industry in India and world-wide, competition, the company's ability to successfully implement its strategy, the Company's future levels of growth and expansion, technological implementation, changes and advancements, changes in revenue, income or cash flows, the Company's market preferences and its exposure to market risks, as well as other risks. The Company's actual results, levels of activity, performance or achievements could differ materially and adversely from results expressed in or implied by this Presentation. The Company assumes no obligation to update any forward-looking information contained in this Presentation. Any forward-looking statements and projections made by third parties included in this Presentation are not adopted by the Company and the Company is not responsible for such third party statements and projections.



Thank You

For further information, please contact

Company :

Gateway Distriparks Limited CIN - L60231MH2005PLC344764

www.gatewaydistriparks.com

${ m SGA}^{{ m Strategic Growth Advisors}}$

Investor Relations Advisors :

Strategic Growth Advisors Pvt. Ltd. CIN - U74140MH2010PTC204285

Mr. Jigar Kavaiya / Mr. Parin Narichania jigar.kavaiya@sgapl.net / parin.n@sgapl.net +91 9920602034 / +91 9930025733

www.sgapl.net