

Gulshan Polyols Limited CIN: L24231UP2000PLC034918

Cryporate Office: G-81, Preet Vihar, Delhi-110092, India Phone: +91 11 49999200 Fax: +91 11 49999202

E-mail : <u>cs@gulshanindia.com</u> Website: <u>www.gulshanindia.com</u>

GPL\SEC\71\2024-25 January 30, 2025

To, BSE Limited

Department of Corporate Service, Floor 25, P. J. Towers, Dalal Street, Mumbai Maharashtra- 400 001 National Stock Exchange of India Limited

Listing Department Exchange Plaza, Bandra Kurla Complex, Bandra (E), Mumbai Maharashtra-400 051

Scrip Code: 532457 Symbol: GULPOLY

Sub.: Outcome of the Board Meeting held on January 30, 2025 - Unaudited Standalone and Consolidated Financial Results of the Company for the quarter and nine months ended December 31, 2024.

Dear Sir/Ma'am,

We wish to inform you that the Board of Directors of the Company at its meeting held today i.e. on **Thursday, January 30, 2025** have inter-alia, considered and approved the Unaudited Standalone and Consolidated Financial Results for the quarter and nine month ended December 31, 2024, based on the recommended of the Audit Committee.

Pursuant to Regulations 30 and 33 of SEBI (Listing Obligations and Disclosure Requirements), Regulations, 2015 ("Listing Regulations"), we are enclosing herewith following documents:

- a. Unaudited Standalone and Consolidated Financial Results for the quarter and nine month ended December 31, 2024.
- b. Limited Review Report issued by M/s Shahid & Associates, Statutory Auditors of the Company on the Unaudited Standalone and Consolidated Financial Results for the quarter and nine month ended December 31, 2024.

The Board Meeting of the Company commenced at 03:00 P.M. (IST) and concluded at 5:15 P.M. (IST).

This is for your information and record.

Thanking you, Yours faithfully

For Gulshan Polyols Limited

CHANDRA Digitally signed by CHANDRA KUMAR KUMAR JAIN Date: 2025,01.30 17:25:34 +053.0'

Dr. Chandra Kumar Jain

Chairman and Managing Director

DIN: 00062221

Encl.: A/a

#### **GULSHAN POLYOLS LIMITED** CIN: L24231UP2000PLC034918

Regd. Off.: 9<sup>th</sup> K.M., Jansath Road, Muzaffarnagar, U.P. - 251001

Tel. No.:011-49999200, Fax No.: 011-49999202

Website: www.gulshanindia.com Email: cs@gulshanindia.com

Statement of Unaudited Standalone Financial Results for the Quarter and Nine Months Ended December 31, 2024

(Rs. in Lakhs)


		Quarter ended			Nine Months ended		Year Ended	
Sr.	Particulars	31-12-2024	30-09-2024	31-12-2023	31-12-2024	31-12-2023	31-03-2024	
No.	Turnoularo	(Unaudited)	(Unaudited	(Unaudited	(Unaudited)	(Unaudited	(Audited)	
1	Income:			**************************************				
	(a) Revenue from operations	60,976.45	44,047.46	37,108.17	150,479.54	97,238.44	137,797.58	
	(b) Other income	73.81			408.26	1,078.94	1,220.6	
	Total Income	61,050.26	44,163.44	37,410.45	150,887.80	98,317.38	139,018.2	
2	Expenses:							
	(a) Cost of materials consumed	44,396.03	31,464.35		106,784.65	62,395.74		
	(b) Purchases of Stock-in-Trade	47.09			166.09	355.94	252.2	
	(c) Changes in inventories of	(532.83)	(1,134.53)	259.15	(2,192.70)	(1,123.95)		
	(d) Employee benefits expenses	1,077.56	1,058.56	801.97	2,988.93	2,377.97	3,196.8	
	(e) Finance cost	787.52	The second secon		1,960.32	657.02		
	(f) Depreciation and amortization	1,051.69	807.41	527.44	2,702.71	2,358.84	3,236.9	
	expenses							
	(g) Other expenses	13,313.37	10,933.23	10,588.26	36,076.13			
	Total expenses	60,140.43		36,609.09	148,486.13	96,370.95	136,227.2	
_	Profit before exceptional items	909.83			2,401.67	1,946.43	2,790.9	
3	and tax	909.03	192.50	001.50	2,40 1.01	1,010110		
	Exceptional items			•	-		(22.74	
4	Profit before tax	909.83	192.56	801.36	2,401.67	1,946.43	2,768.2	
5	Tax Expense:							
	Current Tax			-				
	Deferred Tax	232.30	64.02		624.99			
	Total tax expense	232.30	64.02		624.99			
6	Net Profit after tax (4-5)	677.53	128.54	464.55	1,776.68	1,127.35	1,764.0	
	Other Comprehensive							
7	(income)/expenses							
	(i) Items that will not to be							
	reclassified to Profit and Loss:							
	(Gain)/loss on equity instruments	9.91	(47.66)	13.33	(78.18)	(76.75)	(75.5)	
		0.0	,,,,,,		, ,			
	(Gain)/loss of defined benefit	(4.65)	(4.65)	18.34	(13.96)	55.02	(18.6)	
	obligation							
	(ii) Income tax relating to items that	10.05	7.00	(6.14)	18.41	(5.07)	13.3	
	will not be reclassified to profit or	(0.25	7.99	(0.14)	10,41	(0.07)	, , , , ,	
	loss							
	Other Comprehensive	5.01	1 (44.32	25.53	(73.73)	(26.80	(80.8	
	(income)/expenses							
8	Total Comprehensive income for	672.52	2 172.86	439.02	1,850.41	1,154.1	1,844.9	
	the period (6-7)	623.7	1 623.7	623.71	623.71	623.7	623.7	
9	Paid-up equity share capital	023.7	1 023.7	023.71	020.1	02011		
40	Face value of the share (Rs.1)						58,415.3	
10	Other equity Earning per equity share (face	1						
	value Rs. 1/-each) (in rupees)							
11			0.04	0.74	2.85	1.81	2.8	
	Basic	1.09						
	Diluted	1.09	0.21	0.74	2.00	1.01	2.0	

## STANDALONE SEGMENT WISE REVENUE, RESULTS, ASSETS AND LIABILITIES FOR THE QUARTER AND NINE MONTHS ENDED DECEMBER 31,2024

(Rs. in Lakhs)

	Quarter ended Nine Months ended						
	Particulars		Quarter ende			Year Ended	
raiticulais		(Unaudited)	(Unaudited)	(Unaudited)	(unaudited)	(Unaudited)	(Audited)
-		31-12-2024	30-09-2024	31-12-2023	31-12-2024	31-12-2023	31-03-2024
and 1 Inco a) E /Dis b) G c) M d) U	thanol(Bio-Fuel) tillery Grain Processing lineral Processing Inallocated	40,536.85 18,061.48 2,378.12	22,428.34 19,025.80 2,593.32	16,090.43 18,598.42 2,419.32	87,531.20 55,048.22 7,900.12	30,990.24 58,931.38 7,316.82	49,330.06 78,514.74 9,952.78
Tota	al Segment Revenue	60,976.45	44,047.46	37,108.17	150,479.54	97,238.44	137,797.58
2 Exc Inte a) E /Dis b) G c) M	ment Results (Profit ore tax and eptional items and rest) (thanol(Bio-Fuel) tillery Grain Processing lineral Processing linellocated	999.82 263.44 428.87 5.22	579.00 (271.51) 516.79 113.41	(85.35) 204.20 434.01 300.69	3,229.91 (708.29) 1,531.14 309.23	474.09 (251.08) 1,332.98 1,047.46	1,579.55 (633.49) 1,829.49 1,024.20
Tota	al Segment Results	1,697.35	937.69	853.55	4,361.99	2,603.45	3,799.75
	: Exceptional Items s: Finance Cost	787.52	745.13	- 52.19	1,960.32	657.02	(22.74) 1,008.77
Tota	al Profit before Tax	909.83	192.56	801.36	2,401.67	1,946.43	2,768.24
a) E /Dis b) G c) M	ment Assets thanol(Bio-Fuel) tillery train Processing lineral Processing nallocated	80,756.29 40,932.49 5,907.17 2,830.02 <b>130,425.97</b>	77,604.25 37,073.20 5,790.02 1,945.50 <b>122,412.97</b>	68,742.68 36,026.82 4,873.42 6,784.97 <b>116,427.89</b>	80,756.29 40,932.49 5,907.17 2,830.02 130,425.97	68,742.68 36,026.82 4,873.42 6,784.97 <b>116,427.89</b>	73,210.21 34,405.01 5,231.45 2,804.45 <b>115,651.12</b>
a) E	ment Liabilities thanol(Bio-Fuel)						
	tillery	46,779.51	44,046.56	41,787.30	46,779.51	41,787.29	43,330.82
	rain Processing lineral Processing	17,898.47	14,326.08	12,133.47	17,898.47	12,133.47	9,106.60
	nallocated	1,898.78 3,146.89	2,193.88 1,629.52	1,380.03 2,778.88	1,898.78 3,146.89	1,380.03 2,778.88	1,606.33 2,568.34
Tota		69,723.65	62,196.04	58,079.68	69,723.65	58,079.67	56,612.09





#### Notes:

1	The above Standalone Financial Results for the quarter and nine months ended December 31, 2024 have been reviewed and recommended by the Audit Committee and approved by the Board of Directors at its meetings held on January 30, 2025. The Statutory Auditors have carried out the Limited Review of financial results of the Company for the quarter and nine months ended December 31, 2024 in accordance with Regulation 33 of the SEBI (Listing Obligations and Disclosure Requirements) Regulations, 2015 and have issued an unmodified opinion on the aforesaid results.
2	The above Standalone Financial Results has been prepared in accordance with Indian Accounting Standards ("IND AS") prescribed under Section 133 of the Companies Act, 2013 read together with the Companies (Indian Accounting Standards) Rules, 2015 (as amended) and other recognized accounting practices and policies to the extent applicable.
3	Previous year/ periods figures have been regrouped/ reclassified, wherever necessary.
4	The above Financial Results of Company are available on the company's website www.gulshanindia.com and also at www.nseindia.com and www.bseindia.com.

For and on behalf of Board of Directors DE, DE,

Place: New Delhi Date: January 30, 2025

Dr. Chandra Kumar Jain Dr. Chandra Kumar Jain Chairman & Managing Director

DIN: 00062221

## Shahid & Associates

Chartered Accountants

34/49 A, South Civil Lines
Near Harsh Multi Speciality Hospital
Arya Samaj Road
MUZAFFARNAGAR (U.P) - 251001
Phone Cum Fax 2621040
Mobile 8755371568
E-mail: shahidmohd84@yahoo.in

Independent Auditor's Review Report on the Quarterly and Year to Date Unaudited Standalone Financial Results of Gulshan Polyols Limited, pursuant to the Regulation 33 of the SEBI (Listing Obligations and Disclosure Requirements) Regulations, 2015 as amended.

Review Report to, The Board of Directors, Gulshan Polyols Limited

- 1. We have reviewed the accompanying statement of unaudited standalone Financial results of Gulshan Polyols Limited ("the Company") for the quarter ended December 31, 2024 and year to date results from period April 01, 2024 to December 31, 2024 ("the Statement") attached herewith, being submitted by the Company pursuant to the requirements of Regulation 33 of the SEBI (Listing Obligations and Disclosure Requirements) Regulations, 2015, as amended ("the Regulations").
- 2. The Company's Management is responsible for the preparation of the Statement in accordance with the recognition and measurement principles laid down in Indian Accounting Standard 34, (Ind AS 34) "Interim Financial Reporting" prescribed under Section 133 of the Companies Act, 2013 ("the Act") as amended, read with relevant rules issued thereunder and other recognized accounting principles generally accepted in India and is in compliance with Regulation 33 of the Listing Regulations. The Statement has been approved by the Company's Board of Directors. Our responsibility is to express a conclusion on the Statement based on our review.
- 3. We conducted our review of the Statement in accordance with the Standard on Review Engagements (SRE) 2410 "Review of Interim Financial Information Performed by the Independent Auditor of the Entity" issued by the Institute of Chartered Accountants of India. This standard requires that we plan and perform the review to obtain moderate assurance as to whether the Statement is free of material misstatement. A review of interim financial information consists of making inquiries, primarily of persons responsible for financial and accounting matters, and applying analytical and other review procedures. A review is substantially less in scope than an audit conducted in accordance with Standards on Auditing and consequently does not enable us to obtain assurance that we would become aware of all significant matters that might be identified in an audit. Accordingly, we do not express an audit opinion.
- 4. Based on our review conducted as above, nothing has come to our attention that causes us to believe that the accompanying Statement, prepared in accordance with the recognition and measurement principles laid down in the aforesaid Indian Accounting Standard ('Ind

Camp Office: 30 A/2 Arya Samaj Road, Opp. Islamia inter College, Muzaffarnagar (UP)

AS') specified under Section 133 of the Companies Act 2013, as amended, read with relevant rules issued thereunder and other accounting principles generally accepted in India, has not disclosed the information required to be disclosed in terms of the Listing Regulations, including the manner in which it is to be disclosed, or that it contains any material misstatement.

#### Other Matter

5. The comparative Statement of the Group for the quarter and nine months ended December 31, 2023, for the year ended March 31, 2024 and for the quarter ended June 30, 2024, were reviewed/audited by predecessor auditor, i.e. Rajeev Singal & Co. when they were the Statutory Auditors of the Parent Company, vide their unmodified limited review report dated February 9, 2024, unmodified audit report dated May 21, 2024 and unmodified limited review report dated August 13, 2024, respectively.

For Shahid & Associates.

**Ghartered Accountants** 

(Firm Registration No. 002140)

(Mohd. Stahid)

Proprietor

Membership No. 070408 UDIN: 25070408BMNFUS1403

MUZAFFAR NAGAR

Place: Delhi

Date: 30 - (- 2025


#### **GULSHAN POLYOLS LIMITED** CIN: L24231UP2000PLC034918

Regd. Off.: 9<sup>th</sup> K.M., Jansath Road, Muzaffarnagar, U.P. - 251001 Tel. No.:011-49999200, Fax No.: 011-49999202

Website: www.gulshanindia.com Email: cs@gulshanindia.com
Statement of Unaudited Consolidated Financial Results for the Quarter And Nine Months Ended December 31, 2024


			Outsides and a		AC- BF-		Rs. In Lakhs)
Sr.		Quarter ended			Nine Mont	Year Ended	
No.	Particulars	31-12-2024	30-09-2024	31-12-2023	31-12-2024	31-12-2023	31-03-2024
		(Unaudited)	(Unaudited)	(Unaudited)	(Unaudited)	(Unaudited)	(Audited)
1	Income						
	a. Revenue from Operations	60,976.45	44,047.46	37,108.17	150,479.54	97,238.44	137,797.5
	b. Other Income	73.81	115.98	302.28	408.26	1,078.94	1,220.6
	Total Income	61,050.26	44,163.44	37,410.45	150,887.80	98,317.38	139,018.2
2	Expenses:						
	(a) Cost of materials consumed	44,396.03	31,464.34	24,321.86	106,784.65		91,454.3
	(b) Purchases of Stock-in-Trade	47.09	96.73	58.22	166.09	355.94	252.2
	(c) Changes in inventories of finished goods, Stock-in-Trade and work-in-	(532.83)	(1,134.53)	259.15	(2,192.70)	(1,123.95)	(3,356.44
	(d) Employee benefits expenses	1,078.28	1,059.28	802.65	2,991,14	2,380.01	3,199.5
	(e) Finance Cost	788.40	745.90	48.13	1,962.64	659.09	1,011.5
	(f) Depreciation and amortization	1,051.69	807.41	527.44	2,702.71	2,358.84	3,236.9
	(g) Other Expenses	13,314.51	10,938.21	10,593.23	36,082.26	29,354.36	40,440.1
	Total expenses	60,143.17	43,977.34	36,610.68	148,496.79	96,380.03	136,238.3
3	Profit before tax	907.09	186.10	799.77	2,391.01	1,937.35	2,779.9
4	Tax Expense: Current Tax	307.03	100.10	199.11	2,351.01	1,557.55	2,119.5
	Deferred Tax	232.30	64.02	336.81	624.99	819.08	1,004.1
	Total Tax Expense	232.30	64.02	336.81	624.99	819.08	1,004.1
5	Net Profit after tax (3-4)	674.79	122.08	462.96	1766.02	1,118.27	1,775.7
	Other Comprehensive	014.15	122.00	462.96	1766.02	1,110.27	1,775.7
6	(income)/expenses (i) Items that will not to be reclassified to Profit and Loss:						
	(Gain)/loss on equity instruments	9.91	(47.66)	13.33	(78.18)	(76.75)	(75.58
	(Gain)/loss of defined benefit obligation	(4.65)	(4.65)	18.34	(13.96)	55.02	(18.61
	Income tax relating to items that will not be reclassified to profit or loss  (ii) Item that will be reclassified to Profit and Loss:	(0.25)	7.99	(6.14)	18.41	(5.07)	13.33
	(Gain)/Loss on translation of foreign operation	(0.39)	0.28		(0.11)	0.01	(0.01
	Other Comprehensive (income)/expenses	4.62	(44.04)	25.53	(73.84)	(26.79)	(80.87
7	Total Comprehensive Income for the period (5-6)	670.17	166.12	437.43	1,839.86	1,145.06	1,856.64
8	Net Profit attributable to :						
	Owners of the Parent	674.79	122.08	462.96	1,766.02	1,118.27	1,775.7
	Non-Controlling Interest			102.00	1,700.02	.,,,,,,,,,,	1,110.11
_	Other Comprehensive income						
9	attributable to :						
	Owners of the Parent	4.62	(44.04)	25.53	(73.84)	(26.79)	(80.87
	Non-Controlling Interest				,,,,,,,	(205)	,,,,,,,,,,,,,,,,,,,,,,,,,,,,,,,,,,,,,,,
	Total Comprehensive Income						
10	attributable to :						
and the same	Owners of the Parent	670.17	166.12	437.43	1,839.86	1,145.06	1,856.6
	Non-Controlling Interest	0.0.17	100.12	707,70	1,000.00	1,140.00	1,000.0
11	Paid-up equity share capital	623.71	623.71	623.71	623.71	623.71	623.71
-	Face value of the share (Rs.1)	020.71	V4V.71	020.71	ULU.7 1	020.71	020.7
12	Other Equity						58,408.20
_	Earning per equity share (face value Rs. 1/-						00,400.20
13	each) (in rupees)						
	Basic	1.08	0.20	0.74	2.83	1.79	2.85
	Diluted	1.08	0.20	0.74	2.83	1.79	2.85
	*Not annualised except for year end	1,00	0.20	0.74	2,00	1.10	2.00





# CONSOLIDATED SEGMENT WISE REVENUE, RESULTS, ASSETS AND LIABILITIES FOR THE QUARTER AND NINE MONTHS ENDED DECEMBER 31, 2024

	1					(Rs. in Lakhs
	Quarter ended			Nine Mon	Year Ended	
Particulars	(Unaudited)	(Unaudited)	(Unaudited)	(unaudited)	(Unaudited)	(Audited)
	31-12-2024	30-09-2024	31-12-2023	31-12-2024	31-12-2023	31-03-2024
Segment Revenue (Sales and						
1 Other Operating Income)						
a) Ethanol(Bio-Fuel)/Distillery	40,536.85	22,428.34	16,090.43	87,531.20	30,990.24	49,330.06
b) Grain Processing	18,061.48	19,025.80	18,598.42	55,048.22	58,931.38	78,514.74
c) Mineral Processing	2,378.12	2,593.32	2,419.32	7,900.12	7,316.82	9,952.78
d) Unallocated	-	-		- 1,000.12	- 1,010.02	0,002.70
Total Segment Revenue	60,976.45	44,047.46	37,108.17	150,479.54	97,238.44	137,797.58
Segment Results (Profit before						
2 tax and Interest)						
a) Ethanol(Bio-Fuel)/Distillery	999.82	579.00	(05.05)	0.000.04		
b) Grain Processing	263.44		(85.35)	3,229.91	474.09	1,579.55
c) Mineral Processing	428.87	(271.51)	204.20	(708.29)	(251.08)	100000000000000000000000000000000000000
d) Unallocated	3.36	516.79	434.01	1,531.14	1,332.98	1,829.49
Total Segment Results		107.71	295.04	300.89	1,040.45	1,015.89
Total Segment Results	1,695.49	931.99	847.90	4,353.65	2,596.44	3,791.44
Less: Finance Cost	788.40	745.90	48.13	1,962.64	659.09	1.011.50
Total Profit before Tax	907.09	186.09	799.77	2,391.01	1,937.35	1,011.52 2,779.92
	00/100	100.00	733.77	2,331.01	1,937.35	2,119.92
3 Segment Assets						
a) Ethanol(Bio-Fuel)/Distillery	80,756.29	77,604.25	68,742.68	80,756.29	68,742.68	73,210.21
b) Grain Processing	40,932.49	37,073.20	36,026.82	40,932.49	36.026.82	34,405.01
c) Mineral Processing	5,907.17	5,790.02	4,873,42	5,907.17	4.873.42	5,231.45
d) Unallocated	2,847.94	1,965.76	6,757.54	2,847.94	6,757.54	2,797.32
Total	130,443.89	122,433.23	116,400.46	130,443.89	116,400.46	115,643.99
4 Segment Liabilities						
a) Ethanol(Bio-Fuel)/Distillery	46,779.51	44,046.56	44 707 00	40 770 54	44 707 00	10.000.00
b) Grain Processing	17,898.47	14,326.08	41,787.30	46,779.51	41,787.30	43,330.82
c) Mineral Processing	1,898.78		12,133.47	17,898.47	12,133.47	9,106.60
d) Unallocated	3,182,48	2,193.88 1,665.09	1,380.03 2,779.34	1,898.78	1,380.03	1,606.33
Total	69,759.24	62,231.61	2,779.34 	3,182.48 <b>69,759.24</b>	2,779.34 <b>58,080.14</b>	2,568.33 <b>56,612.08</b>



#### Notes:

1	The above Consolidated Financial Results for the quarter and nine months ended December 31,2024 have been reviewed and recommended by the Audit Committee and approved by the Board of Directors at its meetings held on January 30, 2025. The Statutory Auditors have carried out the Limited Review of Consolidated financial results of the Company for the quarter and nine months ended December 31, 2024 in accordance with Regulation 33 of the SEBI (Listing Obligations and Disclosure Requirements) Regulations, 2015 and have issued an unmodified opinion on the aforesaid results.					
2	The above Consolidated Financial Results have been prepared in accordance with Indian Accounting Standards ("IND AS") prescribed under Section 133 of the Companies Act, 2013 read together with the Companies (Indian Accounting Standards) Rules, 2015 (as amended) and other recognized accounting practices and policies to the extent applicable.					
3	The above Consolidated Financial Results have been prepared by the Group, in accordance with the Companies (Indian Accounting Standard) Rules, 2015 (Ind AS) prescribed under Section 133 of the Companies Act 2013 and other recognised accounting practices and policies to the extent applicable. The said Financial Results of the Company and its Subsidiary have been prepared in accordance with Ind AS 110 "Consilidated Financial Statements".					
4	The Consolidated Financial Results include the financial result of the following:  - Wholly Owned Subsidiary Company- Gulshan Overseas FZCO, UAE.  The Financials of subsidiary are certified by the management. In opinion of the management, financials of the subsidiary are not material to the Company.					
5	Previous year/ periods figures have been regrouped/ reclassified, wherever necessary.					
6	The above Consolidated Financial Results of Company are available on the company's website www.gulshanindia.com and also at www.nseindia.com and www.bseindia.com.					

Place: Delhi

Date: January 30, 2025

For and on behalf of Board of Directors

Dr. Chandra Kumar Jain Chairman & Managing Director DIN: 00062221

### Shahid & Associates

Chartered Accountants

34/49 A, South Civil Lines
Near Harsh Multi Speciality Hospital
Arya Samaj Road
MUZAFFARNAGAR (U.P) - 251001
Phone Cum Fax 2621040
Mobile 8755371568
E-mail: shahidmohd84@yahoo.in

Independent Auditor's Review Report on the Quarterly and Year to Date Unaudited Consolidated Financial Results of Gulshan Polyols Limited, pursuant to the Regulation 33 of the SEBI (Listing Obligations and Disclosure Requirements) Regulations, 2015 as amended.

Review Report to, The Board of Directors, Gulshan Polyols Limited

- 1. We have reviewed the accompanying Statement of Unaudited Consolidated Financial Results of Gulshan Polyols Limited ("the Holding Company") and its subsidiary ("the Holding Company and its subsidiary hereinafter referred to as the Group") (refer paragraph 4) for the quarter ended December 31, 2024 and year to date from April 1, 2024 to December 31, 2024 ("the Statement") attached herewith, being submitted by the Holding Company pursuant to the requirement of Regulation 33 of the SEBI (Listing Obligations and Disclosure Requirements) Regulations, 2015, as amended ("the Listing Regulations").
- 2. The Holding Company's Management is responsible for the preparation of the Statement in accordance with the recognition and measurement principles laid down in Indian Accounting Standard 34, ("Ind AS 34") "Interim Financial Reporting" prescribed under Section 133 of the Companies Act, 2013 ("the Act"), as amended, read with relevant rules issued thereunder and other accounting principles generally accepted in India and in compliance with Regulation 33 of the Listing Regulations. The Statement has been approved by the Holding Company's Board of Directors. Our responsibility is to express a conclusion on the Statement based on our review.
- 3. We conducted our review of the Statement in accordance with the Standard on Review Engagements (SRE) 2410, "Review of Interim Financial Information Performed by the Independent Auditor of the Entity" issued by the Institute of Chartered Accountants of India. This standard requires that we plan and perform the review to obtain moderate assurance as to whether the Statement is free of material misstatement. A review of interim financial information consists of making inquiries, primarily of persons responsible for financial and accounting matters, and applying analytical and other review procedures. A review is substantially less in scope than an audit conducted in accordance with Standards on Auditing and consequently does not enable us to obtain assurance that we would become aware of all significant matters that might be identified in an audit. Accordingly, we do not express an audit opinion.

Camp Office: 30 A/2 Arya Samaj Road, Opp. Islamia Inter College, Muzatta maga (UP)

We also performed procedures in accordance with the Circular issued by the Securities and Exchange Board of India under Regulation 33 (8) of the Regulations, to the extent applicable.

4. The Statement includes the results of the following entities:

Holding Company Gulshan Polyols Limited

Subsidiary Company Gulshan Overseas-FZCO

- 5. Based on our review conducted and procedures performed as stated in paragraph 3 above and based on the consideration of the review reports of the other auditor referred to in paragraph 6 below, nothing has come to our attention that causes us to believe that the accompanying Statement, prepared in accordance with the recognition and measurement principles laid down in the aforesaid Indian Accounting Standards ('Ind AS') specified under Section 133 of the Companies Act, 2013, as amended, read with relevant rules issued thereunder and other accounting principles generally accepted in India and has not disclosed the information required to be disclosed in terms of the Regulations, including the manner in which it is to be disclosed, or that it contains any material misstatement.
- 6. The accompanying Statement includes the unaudited interim financial results and other unaudited financial information, in respect of one (1) subsidiary whose unaudited interim financial results and other financial information reflect total revenues of NIL and NIL; total net loss after tax of Rs. 2.75 lacs and Rs. 10.66 lacs, each for the quarter ended December 31, 2024 and the period ended on that date respectively, and net cash Inflow of Rs.11.75 lacs for the period from April I, 2024, to December 31, 2024. The unaudited interim financial results and other unaudited financial information of this subsidiary have not been audited or reviewed by any auditor and these have been approved and furnished to us by the Management, and our conclusion on the Statement, in so far as it relates to the affairs of this subsidiary, is based solely on such unaudited interim financial results and other unaudited financial information. According to the information and explanations given to us by the Management, these unaudited interim financial results of this subsidiary are not material to the Group.

Our conclusion on the Statement in respect of matters stated in paragraphs 6 above is not modified with respect to our reliance on the work done and the financial results certified by the Management.

#### Other Matter

7. The comparative Statement of the Group for the quarter and nine months ended December 31, 2023, for the year ended March 31, 2024 and for the quarter ended June 30, 2024, were reviewed/audited by predecessor auditor, i.e. Rajeev Singal & Co. when they were the Statutory Auditors of the Parent Company, vide their unmodified limited

review report dated February 9, 2024, unmodified audit report dated May 21, 2024 and unmodified limited review report dated August 13, 2024, respectively.

For Shahid & Associates.

Chartered Accountants
(Firm Registration No. 1002140C)

(Mohd. Shahid)

Proprietor

Membership No. 070408 UDIN: 25070408BMNFUT3613

Place: Delhi

Date: 30-1-2025