

Date: 20th August, 2024

To

The Listing Department, National Stock Exchange of India Limited

Exchange Plaza, C-1, Block-G Bandra Kurla complex, Bandra-East Mumbai-400 051

Stock code: STARCEMENT

To

The Listing Department **BSE Limited**

Phiroze Jeejeebhoy Towers Dalal Street Mumbai-400 001

Stock code: 540575

Dear Sir/Madam,

Subject: Investor Presentation for the first Quarter ended 30th June, 2024

Pursuant to the Regulation 30 of Securities and Exchange Board of India (Listing obligations and Disclosures Requirements) Regulation, 2015, an Investor Presentation for the first quarter ended 30th June, 2024 has been prepared and the same has been disseminated on the Company's website at https://www.starcement.co.in/investor/investors-presentation. We are enclosing herewith a copy of the Presentation for your information and record.

Request you to kindly take this communication on record.

Thanking you,

Yours faithfully,

For Star Cement Limited

DEBABRAT Digitally signed by DEBABRATA

THAKURTA THAKURTA Date: 2024.08.20 16:59:09 +05'30'

Debabrata Thakurta (Company Secretary)

Encl. as stated



BSE Ticker: 540575

NSE Ticker: STARCEMENT

Bloomberg Ticker: STRCEM:IN Q1 Presentation | JUN 2024



Key achievements in Q1-FY25

- New clinker in Meghalaya with 3.3 MTPA capacity commissioned on 21st Apr'24. Production of 54kT in Q1 FY25.
 - Market share in NE increased from 25% to 27% QoQ
 - Accrual of refund started in new grinding unit in Assam from mid-June.
 - Launch of new premium brand Star Dhalai Master.
 - Highest ever Premium sales in Q1FY25 at 9.1% of Trade sales; Jun'24 being the highest in a month at 13.3%.
 - Group Captive of 18MW with JSW Green Energy finalized & signed on 8th Aug'24.



Know Us Better: Company Snapshot

Lumshnong



GGU



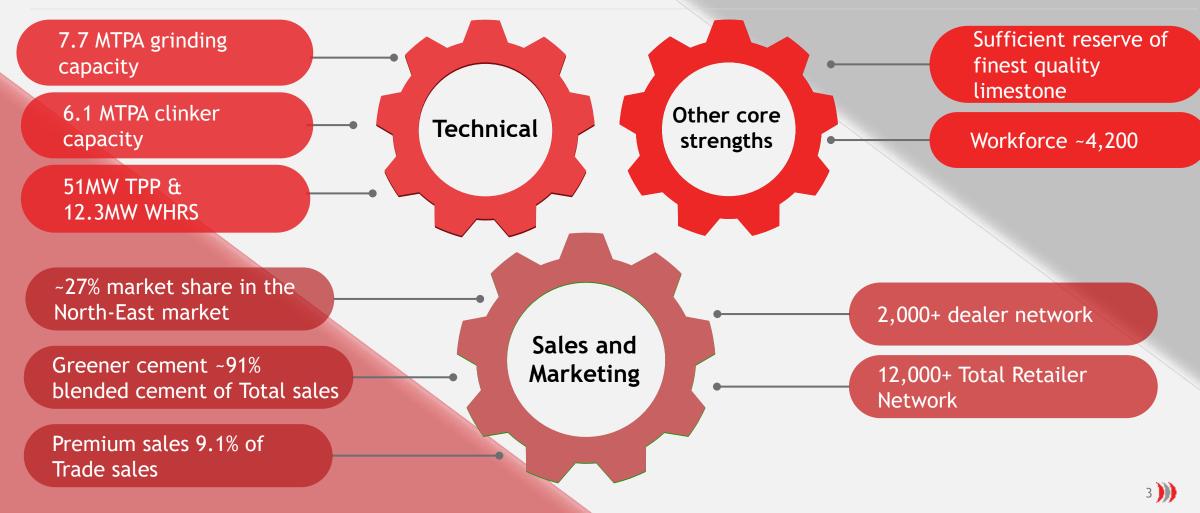
SGU





Star Cement - Company snapshots

Star Cement Limited is one of the leading names among Eastern India's cement manufacturers. The organisation has created a strong brand recall with its endeavor to maintain superior quality product, comprehensive supply chain eco-system, and unmatched efforts to uplift the whole community.





Largest Cement manufacturer in North-East India

Current capacities

7.7 MTPA

Cement pdn. capacity

51 MW

TPP

6.1 MTPA

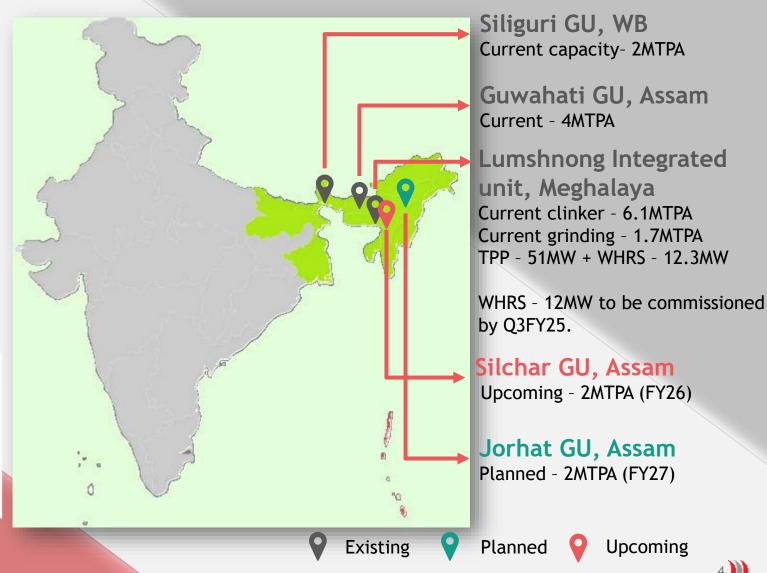
Clinker pdn. capacity

12.3 MW

WHRS

Our expansion plan

- Two grinding units (Silchar and Jorhat) and 800 CBM AAC block plant in Assam ~ INR 1,000 Cr.





A history of excellent execution and sustained expansion

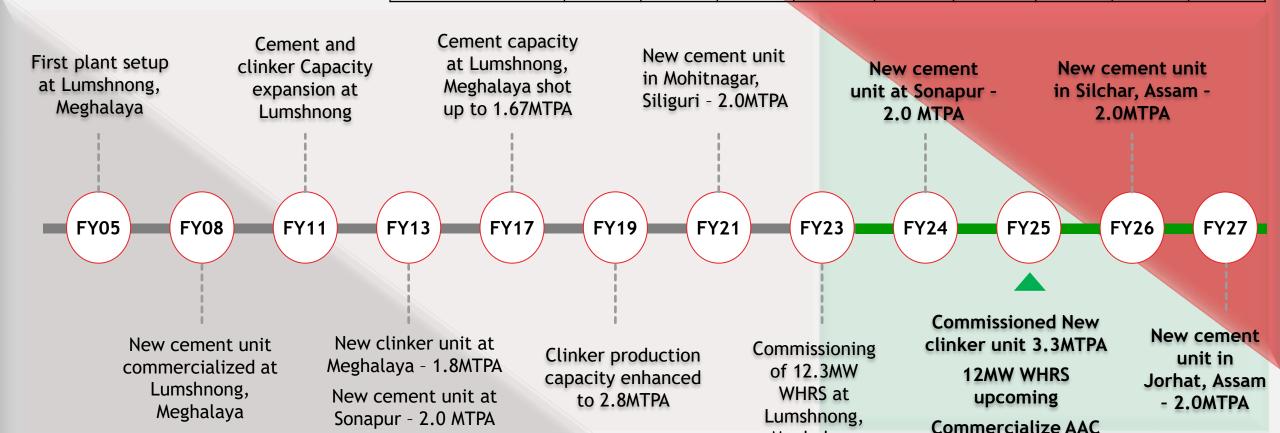
Plan to take cement capacity to ~12MTPA by FY27.

Capacities	FY19	FY20	FY21	FY22	FY23	FY24	FY25	FY26	FY27 ¹
Clinker capacity	2.8	2.8	2.8	2.8	2.8	2.8	6.1	6.1	6.1
Cement capacity	3.67	5.67	5.67	5.67	5.67	7.67	7.67	9.67	11.67

Meghalaya

block 800 CBM cap.

5



1. Based on ongoing greenfield projects only.



ESS Goals & Targets

Modules	Target	Present Status					
Green energy (Q1 FY25 ~	Green energy share of 55%	Group captive PPA of 18MW finalized & signed with JSW Green Energy on 8 th Aug 2024.					
36.4%)	by FY26.	Existing WHRS- 12.3MW; Upcoming - 12MW (New clinker line)					
Thermal Substitution Rate (TSR) (Q1 FY25 ~ 10.5%)	15% by FY25 20% by FY26	AFR System for new clinker unit, Design and Engineering completed. Order placed; site execution in progress.					
Net Zero Carbon footprint	By 2050	We aim to follow sectoral roadmap to achieve Net Zero concrete by 2050 and we regularly review & monitor our progress to achieve set targets.					
Water positivity		1. Construction of new water reservoir at Lumshnong.					
	2x water positive by 2025	2. Collaboration with communities for rainwater harvesting via pond and to assist in agriculture using drip irrigation.					
Mine's 5 Star Rating	All mines to achieve 4-star rating	For FY23, self-assessment and inspection completed; Rating from IBM awaited. (For FY24 - assessment in Q3FY25)					
Diversity and Inclusion	10% women of total workforce in 2025 and 12% by 2027	Head count raised from 168 in July'23 to 221 in June'24 (rising from 8% to 10% of the total workforce)					





Financial Highlights



EBITDA Q1-FY25 and major reason for downfall

EBITDA Q1 FY25 INR 118Cr. (Q1 FY24 - INR 138Cr.)

11.5 lac tons
Cement sold

8.5 lac MT 3% growth in NE

3.0 lac MT

(8%) de-growth in OSNE

	INR/ton
EBITDA - Q1 FY25	1,018
One-time exceptional items	
Non availability of clinker during Q1, additional clinker purchased 141kT; Additional Cost ~INR 28 Cr.	242
SCNEL and SCL L2, both in primary stage after commissioning, hence operational parameters are not in-line; Impact of INR 4 Cr.	35
Adjusted EBITDA (w/o exceptional items)	1,295





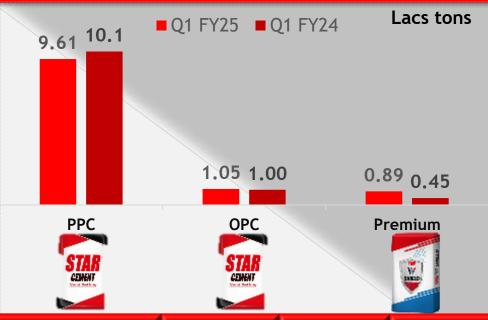
Cement Sales

Trade vs Non-trade - Q1 FY25 vs Q1 FY24



	Q1 F	Y25	Q1 F	FY24		
Segments	Lacs tons	% mix	Lacs tons	% mix	% Change	
Trade	9.72	84%	10.11	88%	(4%)	
Non-Trade	1.82	16%	1.43	12%	27%	
Total sales	11.54	100%	11.54	100%	-	

Product-wise sales - Q1 FY25 vs Q1 FY24

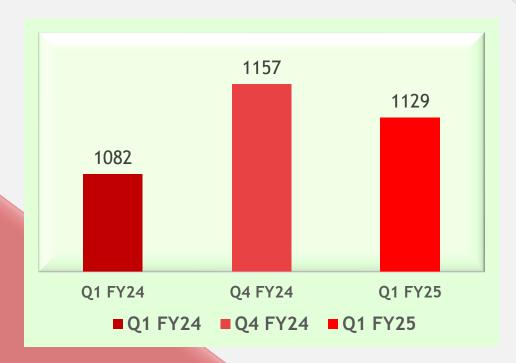


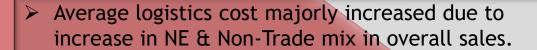
Product	Q1 FY25	Q1 FY24	% Change	
PPC	9.61	10.10	(5%)	
OPC	1.05	1.00	5%	
Premium*	0.89	0.45	98%	
Total sales	11.54	11.54	-	

^{*} Premium includes both WSC, ARC & DM

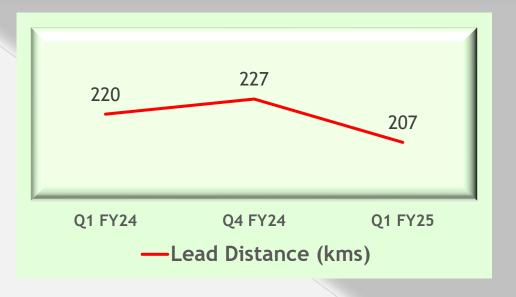


Logistics





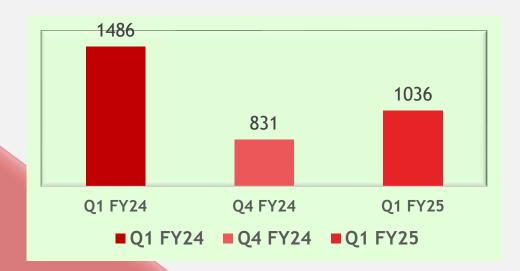
> 100 new truck will be inducted in Star Cement's fleet from Q2. This will significantly reduce our dependence on market fleet.

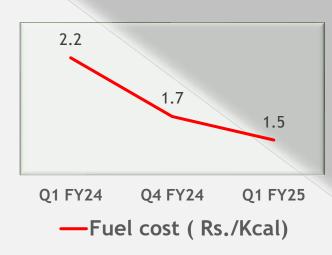






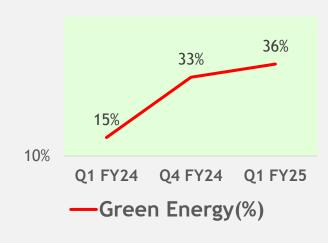
Power & Fuel

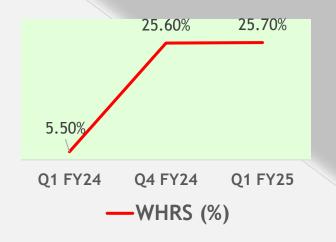






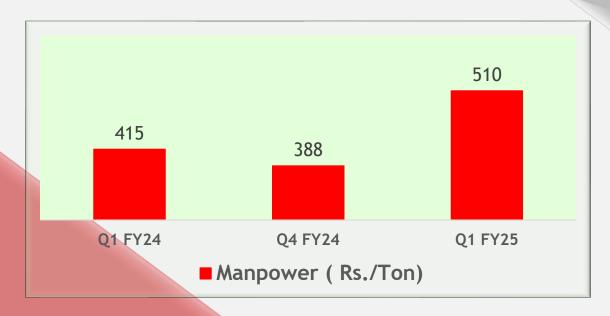
- Impact in power & fuel cost in Q1 due to changes in Clinker stock and some onetime expenses including clinker purchase & stabilization expenses.
- > 12 MW new WHRS & AFR processing unit is coming up in Q3 (part of newly commissioned clinker line) to further reduce Power Cost.
- New FSA allotted 3.6 Lac MT has started coming from late Q1.

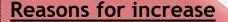




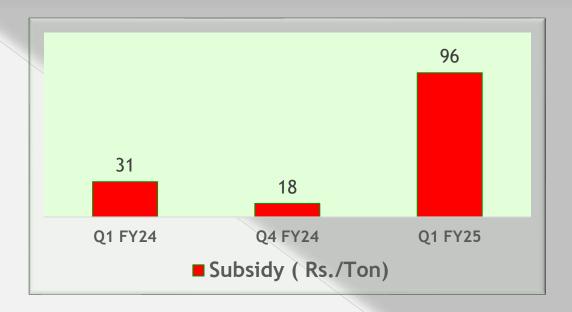


Other Key Levers





- > YOY sales is flat; annual increment took place and
- Onetime expenditure like project incentives and project manpower cost came into operation. Steps are taken to rationalize the same.



- Accrual of Incentive is started in newly commissioned plant in Guwahati from mid June'24.
- > Full impact will start flowing in financials from Q2 onwards.



Financial Highlights - YoY Comparative

Particulars	Q1 FY25	Q1 FY24	YoY%	Q4 FY24	FY24
Quantity Sales (Lacs tons)					
Cement and Clinker Sales	11.54	11.65	(1%)	14.11	44.43
Income and Expenses (INR Cr)					
Revenue from sale of cement and Clinker	751	760	(1%)	914	2,894
Other Revenue	1	9	(84%)	8	43
EBITDA	118	138	(15%)	188	583
Depreciation	73	32	(128%)	42	147
Interest	6	2	(163%)	4	13
Profit Before Tax	39	104	(62%)	141	424
Profit After Tax	31	93	(67%)	88	295
Gross Cash Accruals	104	125	(17%)	130	442
Per Unit details (INR/ton cement)					
EBITDA	1,018	1,185	(14%)	1,329	1,315
Profit Before Tax	339	892	(62%)	1,000	956
Profit After Tax	269	800	(66%)	621	666





Sustainability & CSR: Integrating as key business principles



Social Initiatives

Health and Sanitation

- 500 spectacles distributed in eye check-up camp in Silchar
- General Health Camp has been organized in Assam covering ~350 people with free medicine & consultation
- Under Star Jaladhara, 85 ring wells constructed benefitting over 450 people of Mohitnagar
- 1500-meter water pipeline for 2000 communities of Mohitnagar
- Community drinking water system has been established at Dickchak village, Assam covering 150 households











Health Camp

Water Connection

Water Reservoir

Grocery Support

Eye Camp

Drinking Water Service

Livelihood & Skill Building

- STAR SAMARTH, incubation center is operational with 140 participants & 3 entrepreneurs started their own venture
- **STAR UPABAN** is ongoing with necessary support from Star Cement. 22 beneficiaries set up green house & other structures.
- 3 Milking cows has been distributed under Surabhi Project in Assam
- Cattle Care Camp has been arranged in Sonapur & Mohit Nagar covering 3000 cattle in both locations with medication, vaccine and required consultation from veterinary department.











TAILORING CLASS

MATSYA SAMRIDDHI

STAR UPABAN

STAR TEJASWINI

SELF EMPLOYMENT

BEAUTICIAN CLASS



Social Initiatives

Education

- School Infrastructure Development works initiated covering over 50 schools in all locations
- Classes for Kala Mandir are going on as per schedule with all other extra-curricular activities for 350 students
- Student Support Programme has been arranged covering 1500 students of Silchar. All children of these schools were supported with school bags, Umbrella, Water Bottle and Pencil box etc.
- Computer Education on Wheels has been initiated in Mohitnagar covering 15 LP schools covering 500 students













Infrastructure Support

Student Support

Digital Literacy

Braille System

Student Support

Kala Mandir

Rural Development

- Construction & Renovation of boundary wall, children park, drain, public utility areas, Rural reintegration
- Rural Rehabilitation Programme for 5 families of Assam has been done with roof sheet, kitchen & household utensils, mattress, pillow, filter and financial assistance.
- Flood relief programme for thousands of flood victims of Assam & Silchar covering over 30,000 flood affected population with all required grocery items and relief materials.



Public Utility Area



Boundary Wall



Children Park



Community recreation



Flood Relief

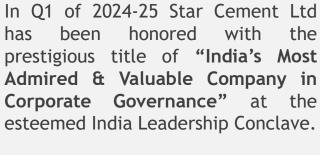


Rural rehabilitation



Awards & Accolades







Star Cement Ltd also won the **Brand of the Decade Awards 2024** in the cement category. nationwide presented by BARC Asia alongside Herald Global & ETC Media.



Adding to this momentous achievement, our Deputy Managing Director, Sri Tushar Bhajanka, has been bestowed with "The Inspiring Business Leadership Award."





GST department of Meghalaya & Assam recognized Star Cement Ltd. as one of the highest tax-payer.



In Q1 Star Cement Ltd. was also awarded "India's Rising Star" & "Social Impact Award" at the Prestigious Indian Brand & Leadership Conclave 2024.



Star Cement Ltd was **felicitated for CSR Initiative** at Northeast Development
Conclave, Software Technology Park,
Borjar, 29th May'24



Safe Harbour Clause

The given communication, except for historical information reflect current estimates and views of the management and no representation or warranty, express or implied, is made as to, and no reliance should be placed on, the fairness, accuracy, completeness, or correctness of such information or opinions contained herein. Certain statements made in this presentation may not be based on historical information or facts and may be 'forward-looking statements, including those relating to the general business plans and strategy of Star Cement, its future financial condition and growth prospects, future developments in its industry, and its competitive and regulatory environment, and statements which contain words or phrases such as 'will', 'expected to', 'horizons of growth', 'strong growth prospects', among many others, or similar expressions or variations of such expressions. These forward-looking statements involve several risks, uncertainties, and other factors that could cause actual results, opportunities, and growth potential to differ materially from those suggested by the forward-looking statements. These risks and uncertainties include, but are not limited to, risks with respect to its cement business.

Star Cement may alter, modify, or otherwise change in any manner, the content of this presentation, without obligation to notify any person of such revision or changes. This presentation cannot be copied and disseminated in any manner.

Star Cement Limited

www.starcement.co.in

CIN: L26942ML2001PLC006663

NSE Ticker: STARCEMENT | BSE Ticker: 540575

Date: 17th Aug 2024

Corporate Office:

Century House, 2nd Floor, P-15/1, Taratala Road, CPT Colony, Taratala, Kolkata - 700088