

Creating value. Sharing Value.



August 27, 2024

BSE Limited Phiroze Jeejeebhoy Towers, Dalal Street, Fort, Mumbai 400001 Scrip Code: 532504 National Stock Exchange of India Limited Exchange Plaza, Bandra Kurla Complex, Bandra (East), Mumbai 400051 Symbol: NAVINFLUOR

Dear Sir/Madam,

Subject: Intimation of Schedule of Analyst / Institutional Investor Meets

Pursuant to Regulation 30 of SEBI (Listing Obligations and Disclosure Requirements) Regulations, 2015, we would like to inform you that the officials of Navin Fluorine International Limited ('the Company') will be interacting with Analysts / Investors on September 18, 2024. The details are as under:

Date	Conference detail	Mode of Interaction	Type of Interaction
18.09.2024	Dolat Capital Conference	Physical	Group Meeting

Presentation to be made at the Meetings is enclosed. Discussions will be based on publicly available information. Kindly note that changes may happen due to exigencies on the part of Host / Company.

This intimation is also being made available on the Company's website at www.nfil.in

Kindly take this intimation on record.

Thanking you, For NAVIN FLUORINE INTERNATIONAL LIMITED

Niraj B. Mankad President Legal and Company Secretary

Empowering Progress



Navin Fluorine

Investor Presentation - July 2024



This presentation and the accompanying slides (the "**Presentation**"), which have been prepared by Navin Fluorine International Limited (the "Company"), have been prepared solely for information purposes and do not constitute any offer, recommendation or invitation to purchase or subscribe for any securities, and shall not form the basis or be relied on in connection with any contract or binding commitment whatsoever. No offering of securities of the Company will be made except by means of a statutory offering document containing detailed information about the Company.

This Presentation has been prepared by the Company based on information and data which the Company considers reliable, but the Company makes no representation or warranty, express or implied, whatsoever, and no reliance shall be placed on, the truth, accuracy, completeness, fairness and reasonableness of the contents of this Presentation. This Presentation may not be all inclusive and may not contain all of the information that you may consider material. Any liability in respect of the contents of, or any omission from, this Presentation is expressly excluded.

Certain matters discussed in this Presentation may contain statements regarding the Company's market opportunity and business prospects that are individually and collectively forward-looking statements. Such forward-looking statements are not guarantees of future performance and are subject to known and unknown risks, uncertainties and assumptions that are difficult to predict. These risks and uncertainties include, but are not limited to, the performance of the Indian economy and of the economies of various international markets, the performance of the industry in India and world-wide, competition, the company's ability to successfully implement its strategy, the Company's future levels of growth and expansion, technological implementation, changes and advancements, changes in revenue, income or cash flows, the Company's market preferences and its exposure to market risks, as well as other risks. The Company's actual results, levels of activity, performance or achievements could differ materially and adversely from results expressed in or implied by this Presentation. The Company assumes no obligation to update any forward-looking information contained in this Presentation. Any forward-looking statements and projections made by third parties included in this Presentation are not adopted by the Company and the Company is not responsible for such third party statements and projections.

Centenary birth year of Shri Arvind N. Mafatlal





Our Beloved Visionary Founder Shri Arvind N. Mafatlal

30


A Life Lived With Grace (27th October, 1923 - Forever) Celebrating His Centenary Birth Year

Arvind N. Mafatlal Postal Stamp



Prime Minister Shri. Narendra Modi released a special postal stamp in honour of industrialist and philanthropist Shri Arvind Bhai Mafatlal to celebrate the centenary birth year of the late businessman and philanthropist

Q1FY25 - Operational Performance



Q1FY25 Performance at a glance

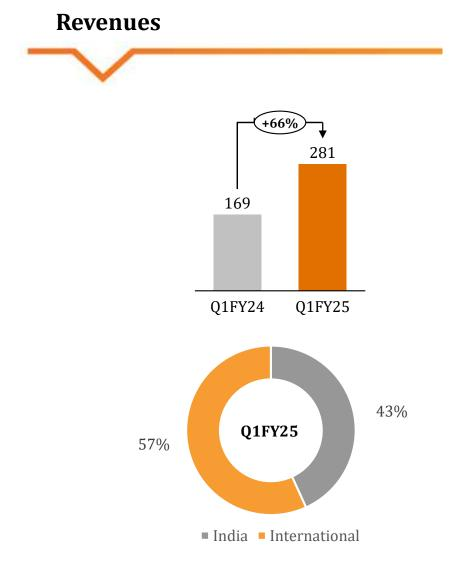
PADMANABH MAFATLAL GROUP



5

Business Vertical - HPP





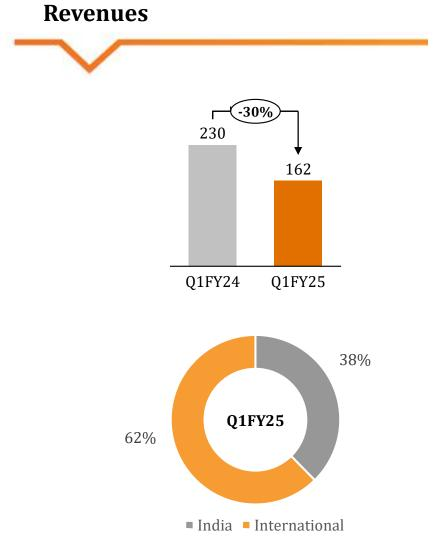
Q1FY25 Highlights

- ✓ Increase reflects stable HFO operations and strong sales of new R32 capacity
- Refrigerant Gas prices continue to show recovery
- AHF capex for Rs. 450 crore on schedule to commission by end FY 25/ early FY 26
- Additional R32 capacity at a capex of Rs. 84 crore progressing on schedule for commissioning by Feb 25

* Consolidated Financials

Business Vertical - Specialty Chemicals





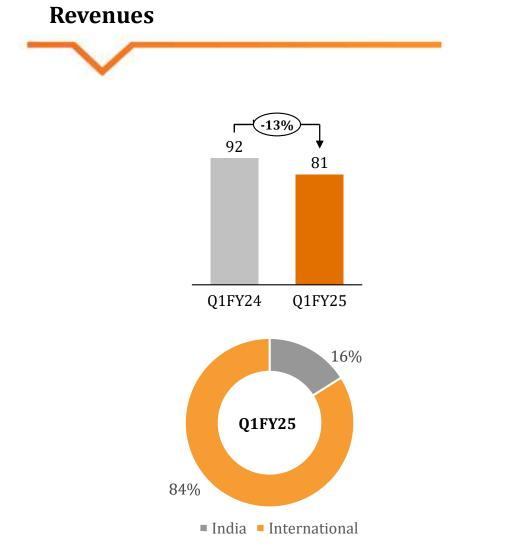
^{*} Consolidated Financials

Q1FY25 Highlights

- Sales impacted by inventory level rationalization
- Supply agreement for a patented agrochemical product catering to the Japanese market incremental annual revenue potential ~ Rs. 20-30 crore from CY25
- One new agro molecule added at Surat for a global major
 annual peak revenue potential ~ Rs. 40-50 crore
- Agro specialty capex at Dahej of Rs. 540 crore commercial production by September 24
- Capex of Rs. 30 crore towards development of a completely new capability at Surat is on track for completion in Q2FY25

Business Vertical - CDMO





*Consolidated Financials

Q1FY25 Highlights

Improving order book visibility

European CDMO MSA – drug application expanded leading to optimism on initial peak revenue projections

Strategy in action –

- Healthy share of late stage/ commercial molecules
- UK Pharma Major Development completed, scale up order received.
- EU Major Pre-validation completed
- US Major (commercial stage) Development completed, scale up order received.
- CGMP4 capex for Rs. 288 crore Phase 1 capex with an outlay of Rs. 160 crore on track to commission by end of CY25



Particulars (Rs. Crs.)	Q1 FY25	Q1 FY24	Y-o-Y Change %	Q4 FY24	Q-o-Q Change %	FY24	FY23	Y-o-Y Change %
Net Revenue from Operations	523.68	491.15	7%	601.95	-13%	2065.01	2077.40	-1%
Raw Material	230.39	202.69		301.04		935.43	896.01	
Employee Expenses	78.19	79.19		71.26		285.84	249.41	
Other Expenses	114.75	95.05		119.60		445.46	381.67	
Operating EBITDA	100.35	114.22	-12%	110.05	-9%	398.28	550.31	-28%
Operating EBITDA Margin	19.2%	23.3%	-409 Bps	18.3%	88 Bps	19.3%	26.5%	-720 Bps
Interest Expenses	15.60	19.43		17.44		74.56	27.52	
Depreciation	26.71	21.32		25.71		96.16	62.64	
Operating PBT	58.04	73.47	-21%	66.90	-13%	227.56	460.15	-51%
Operating PBT Margin	11.08%	15.0%	-388 Bps	11.11%	-3 Bps	11.02%	22.2%	-1113 Bps
Other Income	10.26	8.30		12.52		55.85	35.73	
Exceptional items	0.00	0.00		0.00		52.13	0.00	
Profit before tax	68.30	81.77	-16%	79.42	-14%	335.54	495.88	-32%
Tax	17.10	20.24		9.04		65.03	120.69	
Profit After Tax	51.20	61.53	-17%	70.38	-27%	270.51	375.19	-28%
(Loss) from Associates and joint ventures (net)	0.00	0.00		0.00		-0.01	-0.01	
Other Comprehensive Income								
Items that will not be reclassified to Profit & Loss (net of tax)	0.54	-0.59		-0.27		-0.54	0.77	
Items that may be reclassified to profit and loss	0.09	0.90		-0.58		0.56	1.27	
Total Comprehensive income for the Period	51.83	61.84	-16%	69.53	-25%	270.52	377.22	-28%

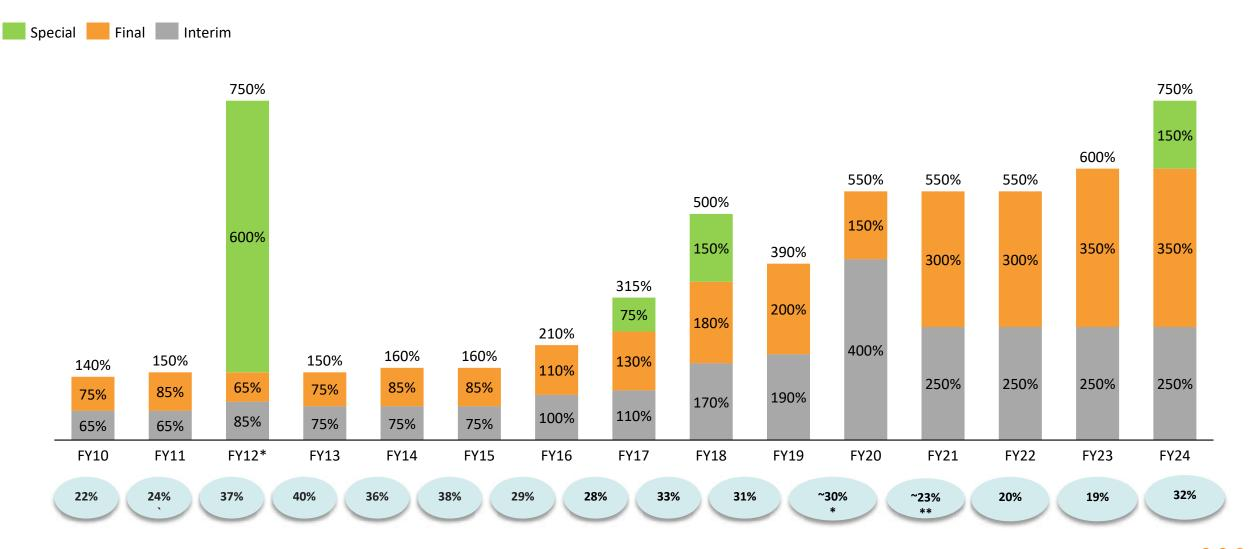


Particulars (Rs. Crs.)	Q1 FY25	Q1 FY24	Y-o-Y Change %	Q4 FY24	Q-o-Q Change %	FY24	FY23	Y-o-Y Change %
Net Revenue from Operations	376.28	350.71	7%	396.63	-5%	1,420.83	1,628.14	-13%
Raw Material	171.13	145.43		203.58		667.25	715.26	
Employee Expenses	57.19	58.69		57.92		209.50	202.98	
Other Expenses	84.53	62.05		84.47		308.56	288.01	
Operating EBITDA	63.43	84.54	-25%	50.66	25%	235.51	421.89	-44%
Operating EBITDA Margin	16.9%	24.1%	-725 Bps	12.8%	408 Bps	16.6%	25.9%	-934 Bps
Interest Expenses	0.69	1.60		1.30		4.96	2.05	
Depreciation	16.57	11.59		16.00		57.58	42.60	
Operating PBT	46.16	71.35	-35%	33.36	38%	172.97	377.24	-54%
Operating PBT Margin	12.27%	20.3%	-808 Bps	8.4%	386 Bps	12.2%	23.2%	-1100 Bps
Other Income	20.05	11.58		15.15		67.37	41.00	
Exceptional items	0.00	0.00		0.00		52.13	0.00	
Profit before tax	66.21	82.93	-20%	48.50	37%	292.47	418.24	-30%
Тах	16.19	19.92		4.50		57.30	105.75	
Profit After Tax	50.02	63.01	-21%	44.00	14%	235.17	312.50	-25%
(Loss) from Associates and joint ventures (net)	0.00	0.00		0.00		0.00	0.00	
Other Comprehensive Income								
Items that will not be reclassified to Profit & Loss (net of tax)	0.50	-1.32		-0.47		-1.58	0.78	
Items that may be reclassified to profit and loss	0.00	0.00		0.00		0.00	0.00	
Total Comprehensive income for the Period	50.53	61.69	-18%	43.53	16%	233.59	313.27	-25%

Consistent Dividend Performance

Dividend as % of Face Value






* Adjusted for excess tax provisions for earlier years

11 ** - Adjusted for exceptional gain on sale of shares in Convergence Chemicals Pvt. Ltd. and gain on account of giving up lease rights in land situated at Dahej to NFASL

 $\mathbf{\Theta} \mathbf{\Theta} \mathbf{\Theta}$

Navin Fluorine at a glance



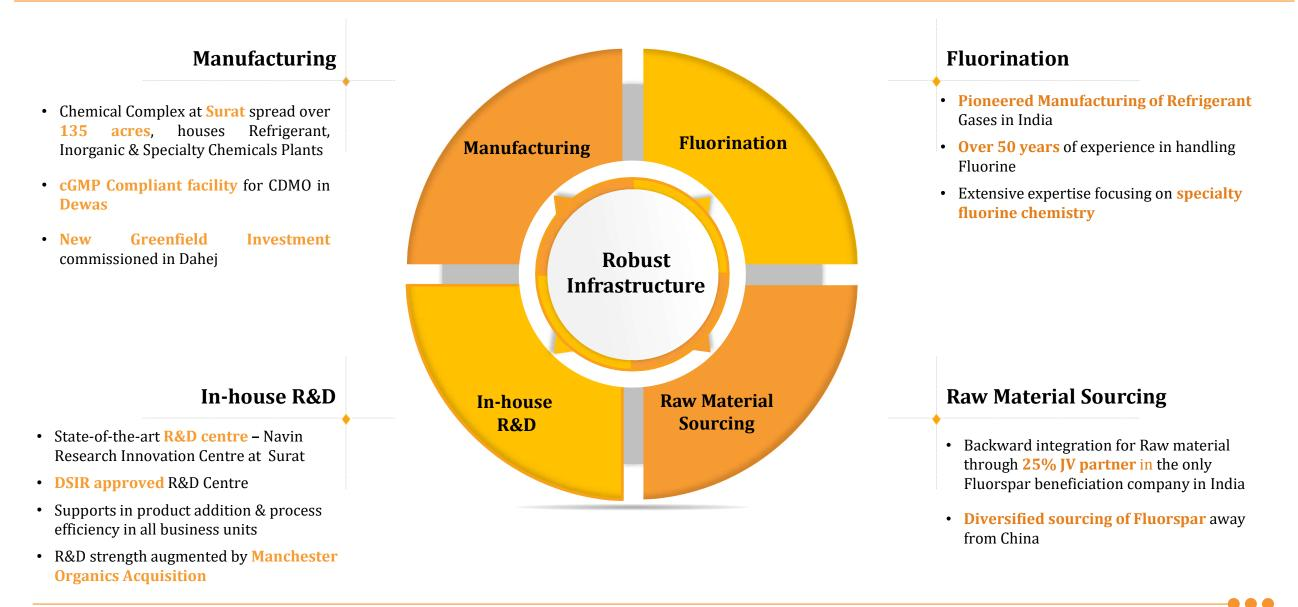
Navin Fluorine – Trusted Global Partner





Integrated Pathway for **Driving Growth**







	Presence into High- demand specialized product basket	Customer's clear choice - Strong pillar of Partnership	Valuable and Dependable Fluorochemical Company	
--	---	--	---	--

Driving operational excellence, ensuring financial robustness, disciplined execution, diversifying

revenue streams, strengthening partnerships, and building scalable platforms

Journey of Transformation continues...

Reinforcement of **Trust**



Delivering on the 3P Strategy (Product, Platform and Partnerships) through New Capex Programs



Our Competitive Edge





Reputed Brand

Market leader known for service reliability, manufacturing excellence, and superior value



State-of-the-art Facilities

Investments in modern technologies enhance process and product outcomes.



Building Scale

The Group, one of the fastest growing entities, owns one of the largest fluorination facilities in India.



Backward Integration

Secure supply chain with strategic supply arrangements, offering a reliable, cost-effective, China-free alternative



Deep Expertise

The Group has decades of operating experience, establishing itself as a trusted supplier.



Integrated Fluorine Provider

The Group caters to a wide range of customer needs, from gram-scale to multi-hundred tonne quantities, serving as a one-stop fluorine chemistry solution provide



Credible Certifications

To enhance stakeholder confidence through accreditations such as ISO 45000-1, ISO 14000-1, ISO 9000-1 and Responsible Care.



Team Competency

Market leadership maintained through selective recruitment, training, and talent retention



Safety

Prioritizes safety with in-house process safety lab for hazardous chemicals

Proximity

Manufacturing units are strategically located, close to multi-modal logistical options, enhancing connectivity to vendors & customers



Sustainable Practices


Commitment to environmental conservation, water and energy efficiency, and workplace safety







ESG represents the foundation of our business



Our Approach to **Sustainability**



Approach	Environment	Social	Governance
	 ✓ Effective control systems 	✓ Workforce	✓ Board of Directors
	 ✓ Reducing greenhouse gas emissions 	✓ Customer and Vendors	✓ Integrity
	✓ Compliance	✓ Community	✓ Long Term
(PBR)	✓ Audit		✓ Managed Expansion
			✓ Brand

Our Environment Conservation initiatives

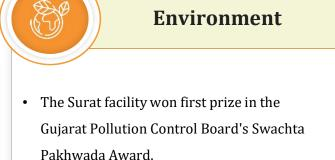


Water Conservation

- Installed a flow meter to monitor consumption, replaced damaged pipelines, and installed auto cut-off valves on overhead water tanks.
- Developed condensate collection system in addition to the existing recovery system, to recover condensate from 11 low-pressure traps and 4 hot water systems, leading to savings in natural gas, electricity and water consumption



- Enhanced natural gas consumption by optimizing flue gas recycling into the water pre-heater system and implemented waste heat recovery in the new MEE system to reduce steam and power requirements.
- Replaced LCD (CFL) lighting with LED lighting, combined different capacity air compressors for load management, and installed auto cut-off systems in cooling tower fans for power savings.
- Initiated and completed third-party Power Purchase Agreements to expand renewable electricity utilization, converting 1.38 crores kWh/year to solar and wind energy.



- Developed landscaping at the ETP area by planting nearly 100 new saplings.
- Improved ETP efficiency by replacing disctype diffusers in the bioreactor tank and upgrading the TOC meter at the effluent discharge line with the latest technology model.



Dewas plant is a **Zero Liquid Discharge facility**

74.1% Total waste recycled

₽<u></u>

23.6% renewable electricity 7-fold increase from previous year °°°∥

224.9 kl/day of water

Recovery of water from steam condensate directly fed to the boiler

* 4°

1.38 crores kwh units

Consumed renewable electricity across the operations

ĠG

80,766 kwh Reduction in electricity consumption of air compressor



3.1% reduction in landfill Total waste reduction



20,819

trees planted across the operations (96,696 trees cumulative as on March 31, 2024)



5,58,048 kl

Water recycled (85% of total water demand Filled from recycled water)



5,432.2 gi

Total energy conserved

Our **Social** Initiatives



Workforce

Strategic investments in its workforce, including recruitment, retention and training, to improve efficiency and effectiveness.



Community

Sustained stable engagements with communities surrounding its sites, promoting prosperity through interventions aligned with Sustainable Development Goals - United Nations

Customers & Vendors

Strengthened engagements with vendors, in addition to customers. Due to the complex nature of resources being used, the Company focused its collaboration with prominent vendors.

Governance Best Practice



Governance Programme

Reported NO

- ✓ Defaults for repayments, creditors, dividends and statutory dues
- ✓ Auditor qualification against the Company
- ✓ Re-statements of financial statements
- ✓ Allegations of financial imprudence





- Structured policies and processes addressed investor grievances
- Accepted all the resolutions proposed by the Board to shareholders except one



Employed a rigorous Board evaluation policy; Board comprised eminent members

Implemented an active succession pipeline for critical roles and the Board



Carried out an Internal audit through an independent audit firm reporting directly to the Audit Committee



Implemented two ESOP plans

Composition of Committees as on March 31, 2024

Out of four Members of NominationandRemunerationCommittee,three are Independent and one Non-Executive

Out of four Members of the Audit Committee, three were Independent and one Non-Executive

All three Members of **Stakeholders Relationship Committee** were Independent

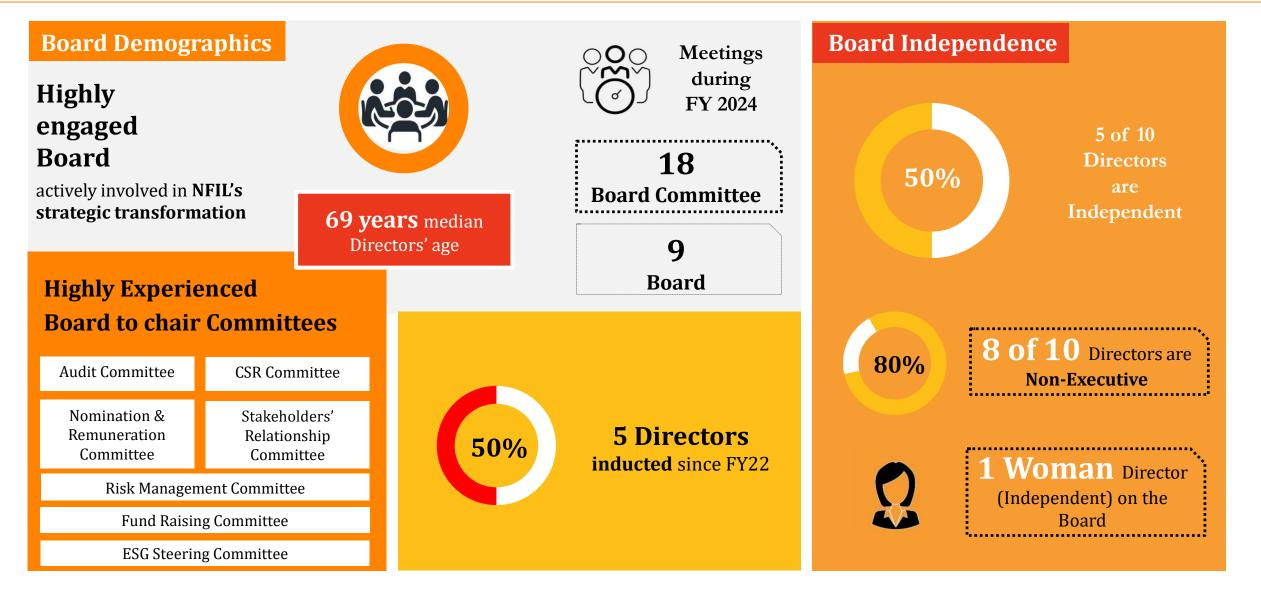
Out of four Members of the CorporateSocial ResponsibilityCommittee,three were Independent

Out of four Members of the **Fund Raising Committee**, three were Independent

0

Balanced Board with Experience and Expertise







Board of Directors

Mr. Vishad P. Mafatlal (Chairman)

He is an industrialist having varied experience of over 27+ Years in the field of Textiles and Chemicals. He holds a Bachelor of Science Degree in Economics from University of Pennsylvania, Wharton School.

Mr. Mohan M. Nambiar (Non-Executive Non-Independent Director)

He has a vast experience of over 60 years. He was associated for more than 26 years with the Associated Cement Company Ltd., including 6 years as its Managing Director. He is a commerce graduate and member of the Institute of Chartered Accountants of India.

Mr. Atul K. Srivastava (Independent Director)

He has an experience of over 46 years in large corporates, in the areas of Finance, Accounting, Taxation and Commerce. He is a Science Graduate and a Fellow Chartered Accountant - B. Sc (Hons), FCA.

Mr. Sunil S. Lalbhai (Non-Executive Non-Independent Director)

He is an industrialist having varied experience of over 33 years in chemicals and general management. He is a science graduate and holds M.S degree in chemistry from USA and also M.S degree in economic planning & policy from the Boston University of USA.

Mr. Ashok U. Sinha (Independent Director)

He has a wealth of experience, competencies and expertise from his leadership journey at Bharat Petroleum Corporation Ltd. He has a BTech in Electrical Engineering from IIT, Kanpur, and a Post Graduate Diploma in Management from IIM, Bangalore, with specialisation in Finance.

Mr. Sujal A. Shah (Independent Director)

He has an experience of over 30 years in the fields of Valuation, Due Diligence, Corporate Restructuring, Audit and Advisory. He is a commerce graduate and member of the Institute of Chartered Accountants of India.

Ms. Apurva S. Purohit (Independent Director)

She is a prominent Indian Business leader with over 31 years of experience in the media and entertainment industry. She has managed a diverse portfolio of businesses in partnership with private equity players and promoters, from early stage businesses to mature ones. She has a postgraduate diploma in management from IIM, Bangalore.

Mr. Abhijit Joshi (Independent Director)

Mr. Joshi is the Founding and Managing Partner of Veritas Legal being regarded among Asia's Top 15 Private Wealth and M&A Lawyers with a legal career spanning 3 decades. Over the years, he has advised various business houses, promoter families, global conglomerates and large private equity houses across industry sectors on numerous complex deals and cases. He is a dual-qualified solicitor in India and England.

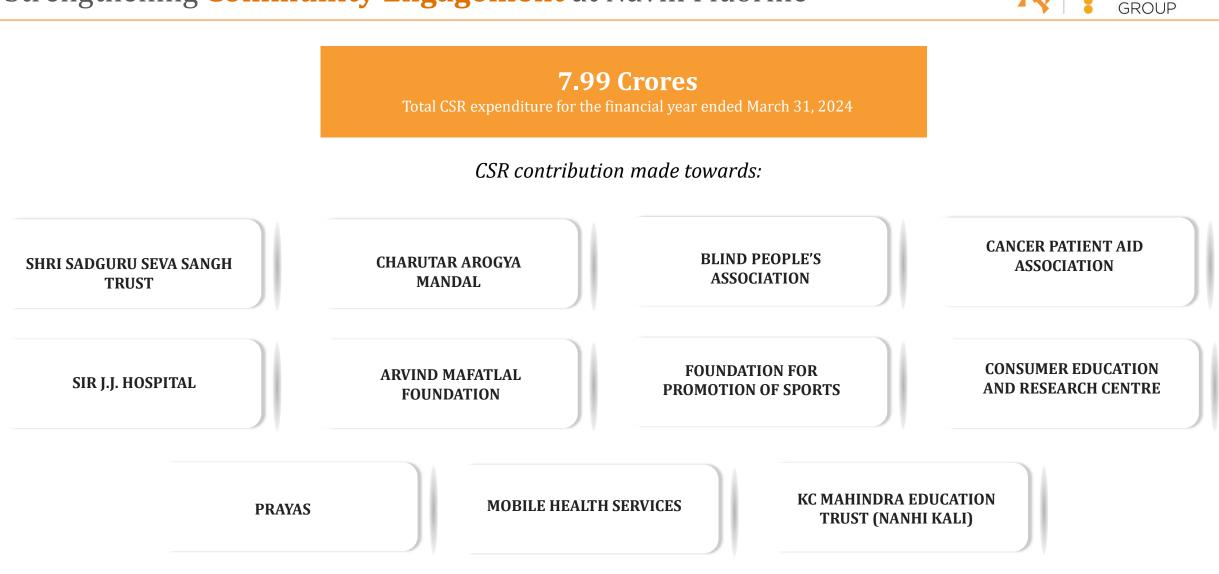
Mr. Sudhir R. Deo (Non-Executive Non-Independent Director)

Mr. Deo has 44 years of association with Arvind Mafatlal Group (AMG), retired as Managing Director of NOCIL in July 2023. He has headed multiple mandates of the business including Manufacturing, Technology, Research, Strategy, Marketing and Supply Chain. He is an expert in ESG and Sustainability, focusing on implementation to elevate business value. He holds an M. Tech. in Chemical Engineering from IIT Kanpur.

Mr. Nitin G. Kulkarni (Managing Director)

Mr. Kulkarni has over 3 decades of rich experience across the specialty chemicals value chain, specifically covering fluoro-chemicals and CDMO. He is a highly respected leader with a proven track record of: driving growth, establishing new business verticals, embedding manufacturing excellence, and execution of large projects, both brownfield and greenfield. He is also passionate about HSE and sustainability. He holds a Masters degree in Organic Chemistry from the University of Mumbai.

Strengthening **Community Engagement** at Navin Fluorine



PADMANABH

MAFATLAL

For further information, please contact:

Company :



Navin Fluorine International Ltd. CIN : L24110MH1998PLC115499

Mr. Anish Ganatra Chief Financial Officer anish.ganatra@nfil.in

<u>www.nfil.in</u>

NV VI

Investor Relations Advisors :



Orient Capital (a division of Link Group) **Ms. Payal Dave** +91 9819916314 <u>payal.dave@linkintime.co.in</u>

Mr. Bhavya Shah +91 8082748577 bhavya.shah@linkintime.co.in

www.orientcap.com