



-LEADER IN EXPRESS-

To, Dated: October 30, 2024

Listing Department BSE Limited

Scrip Code: 540212

Phiroze Jeejeebhoy Towers Dalal Street-Mumbai-400001 Listing Department
National Stock Exchange of India Ltd.

Exchange Plaza, C-1, Block G, Bandra Kurla Complex, Bandra (E) Mumbai-400051

Scrip Symbol: TCIEXP

<u>Sub: Intimation under Regulation 30 of the SEBI (Listing Obligations and Disclosures Requirements)</u> <u>Regulations, 2015</u>

Dear Sir/Madam,

In compliance with Regulation 30 of the SEBI (Listing Obligations and Disclosures Requirements) Regulations, 2015, please find enclosed Earning/Investment Presentation being made to the investors to overview on Company performance and un-audited Financial Results for Q2/HY1 2024- 2025.

This Presentation is also available on the website of the Company at https://www.tciexpress.in/investor-analyst-corner.aspx?invid=15&key=9bf31c7ff062936a96d3c8bd1f8f2ff3

We request you to kindly take the above information on records.

Thanking you,
For **TCI Express Limited**

PRIYANKA
(Company Secretary & Compliance Officer)

Encl: as above

S. P. Road, Secunderabad – 500003 • Tel.: ++91 40 27840104



EMPOWERING BUSINESSES WITH EXPRESS SPEED

Revolutionizing Speed, Service, and Sustainability













Q2 & H1 FY25 Earnings Presentation

TCI Express | Fastest Express Delivery Company in India





- Completed 8 years post demerging, positioning itself as a leading B2B delivery company in India. Ranked 713 by market capitalization as of March 31, 2024
- Serves 97% of B2B customers and 3% of B2C customers

- ERP enabled operations, automated processes, barcoding on packaging, enabled vehicles and CCTV surveillance all India
- Leading sustainability by focusing on renewable energy, reducing emissions, and while ensuring strong ethical governance and diverse leadership.
- The only express cargo company in India with own set up across nation. Offers services on Sunday, Holiday and late pickup
- Specialized in offering time-definite solutions with focus on Tier II and III cities









60,000+ **Location Served**



Air Gateways





5,500+ Containerized **Vehicles**





Sorting Centers













TCI Express | Why TCI Express?







Asset Light Business Model:

Operating with an asset-light model, optimizing efficiency and flexibility without heavy investments in physical assets



High Value Cargo (Low volume, high margins):

Transporting compact, high-value goods for maximum profitability, with specialized handling and security for efficient, secure shipments



Low Working Capital Requirement:

Minimized working capital needs, enhancing financial stability and operational agility



Lowest Cost Structure:

Lowest cost structure in the industry, ensuring cost-effective solutions for our clients



Expansion of Services:

Expanding service offerings to meet evolving market needs and provide comprehensive logistics solutions



No Franchise, All owned Branches:

All branches owned and operated directly, ensuring consistent quality and control across its network



API based backend technology:

Streamlining processes and integrating seamlessly with client systems for enhanced operational efficiency



Containerized Movement:

Containerized movement for secure and efficient transport, minimizing handling and reducing the risk of damage



Superior Customer Support Services:

Delivering exceptional customer support, providing responsive and personalized service to meet diverse client needs



Focus on Automation:

Prioritizing automation to optimize processes, increase efficiency and ensure timely delivery of services









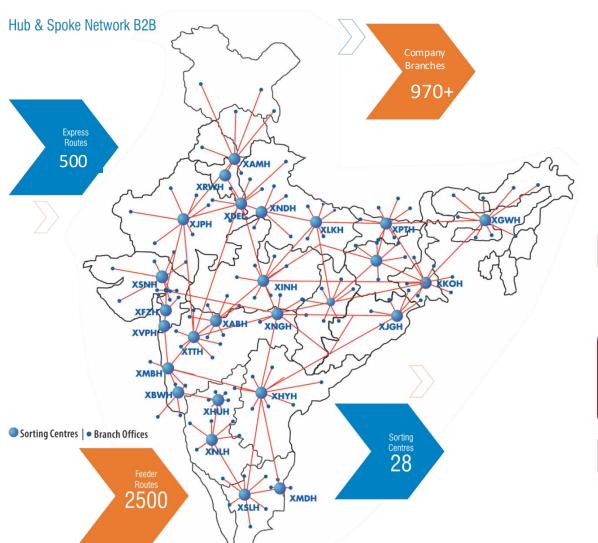


TCI Express | Geographical Footprint





Navigating complex Industry Landscapes With Agility and Innovation



Express Services



Surface Express



Domestic and International Air Express



C2C Express



Rail Express



Pharma Cold Chain **Express**



E Commerce Express









TCI Express | Sorting Centers





GIGA Sorting Centre, Gurugram

Chakan Sorting Centre, Pune

Location: Gurugram

2 lakh sq.ft Area:

Solar Panel: 600 KW

Operational: India's first and largest

> automated B2B sorting center operational from

March 2022

Location: Pune

1.40 lakh sq.ft Area:

Solar Panel: 280 KW

Operational: Equipped with AI cross-belt

> sorter speeds up sorting, minimizing errors for faster deliveries and reduced


inventory times



GIGA Sorting Centre, Gurugram



Chakan Sorting Centre, Pune





The company achieved full automation at GIGA Sorting Centre, Gurugram and Chakan Sorting Centre, Pune delivering 40% turnaround time reduction and enhanced operational efficiency with AI-enabled technology



Inhouse ERP and Automation



Shorter Turnaround Time



24x7 Higher Capacity Utilization



Enhance Customer Satisfaction



Enhanced **Profitability**









TCI Express | Expanding Service Offering: Rail Express





Expanding Horizons with Rail: Faster, Greener, and Cost-Effective Freight Solutions

- Asset Light Business Model
 - Planning to secure dedicated train space to optimize capacity utilization
 - Independent team to manage this business offering
- Advantages
 - Faster transit time at a lower cost substituting Air Cargo
 - Optimize economies of scale at branches and routes
 - Use of strong railway network
 - Direct transfer of goods from the consignor to the train, followed by delivery from the train to the consignee
- Infrastructure Development backed by government
 - ✓ Indian railways aims to increase its freight traffic from 1.1 billion tons in 2017 to 3.3 billion tons in 2030
 - ✓ Lower carbon footprint and sustainable mode of transport

5000+ **Customer Base**

150

Route Presence





Shorter **Turnaround Time** Synergistic with Existing **Express Business**

Higher Margin Business

Uninterrupted **Transportation**

Bridging the Gap between Air & Surface Infrastructure Backed by Government











TCI Express | Expanding Service Offering: C2C Express





TCI Express offers India's first C2C Express service, utilizing an asset-light business model

Full truckload services nationwide with expedited trucking

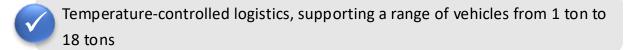
Comprehensive GST and GTA compliance services Advanced API solutions for seamless integration with logistics systems

A single point of contact for all queries



Transportation Mode – Milk Run





Real-time GPS tracking along with temperature monitoring using specialized devices

Transportation Mode – Fast Trucking

Secure transportation of high-value goods

Multimodal transport options, including road, air, and rail services

Versatile fleet, including open and containerized vehicles for diverse transport needs









TCI Express | Expanding Service Offering: Pharma Cold Chain Express





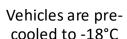
TCI Express has effectively implemented the Pharma Cold Chain Express Service, utilizing an asset-light approach

Standard Operating Procedures followed by TCI Express

Temperature monitoring during loading and unloading

Additional data loggers at doors for extra checks

Minimizing time for loading and unloading





Real-time temperature tracking with advanced systems

Performing regular pull-down and holding tests

Conducting air leakage inspections

TCI Express Pharma Cold Chain Transportation

- ➤ TCI Express continues to use the asset-light model for Cold Chain logistics in the pharma sector
- Ensuring temperature stability for pharma shipments like frozen blood plasma or vaccines, adhering to industry standards
- Frozen products are dispatched according to FSSAI guidelines, maintaining temperature consistency
- Temperatures are monitored via data loggers, with realtime tracking provided through advanced tracing technology
- > GPS tracking and real-time data are available for customers
- Proper handling during loading and unloading to ensure no temperature deviations











TCI Express | Expanding Service Offering: Money Back Guarantee





www.tciexpress.in

TCI Express has Introduced an Industry-leading Money Back Guarantee Initiative

Guarantees all deliveries will arrive within the agreed-upon time

Provides a full reimbursement of the basic freight charges if deliveries are delayed beyond the guaranteed schedule

Applies across all transportation methods, including Surface Express, Rail Express, and Air Express

Ensures an easy booking experience and a seamless claims process

Increases flexibility by offering solutions for a wide array of logistics needs



TCI Express | Q2 FY2025 Highlights





Total Income

Rs. 313.9 Cr

EBITDA

Rs. 40.5 Cr **12.9% Margin** **Profit After Tax**

Rs. 26.3 Cr 8.4% Margin **Dividend per** Share

Rs. 3.0

Key Highlights

- The company faced cost pressures, particularly in the Air Express division due to airline consolidation and increased pricing. To manage this, we aim to pass on the cost impacts to our customers
- Slower growth in sectors such as Manufacturing, Automobile, and Textile led to reduced demand, resulting in softer revenues and profit margins
- TCI Express successfully expanded its multimodal services. The growth of Rail Express significantly optimized transport times and opened new avenues for enhancing margins, positioning the company for stronger long-term performance and operational resilience
- The capacity utilization during the quarter was at 83.0%
- The company continued to invest in expansion, successfully opening three new branches to strengthen its market presence and reach









TCI Express | Management Perspective







Commenting on the performance, Mr. Chander Agarwal, Managing Director, said:

"TCIEXPRESS, showing modest improvement in revenues and maintained its margins sequentially in Q2 FY2025, reflecting the company's efficient operational strategies, innovative service offerings and market adaptability, strengthening its position as India's most trusted and fastest-growing express delivery company.

However, year-on-year revenue saw a slight dip due to certain factors, including prolonged monsoon rains led to waterlogging and flooding, causing supply chain disruptions and delivery delays. Additionally, lower activity in manufacturing and automotive sectors, coupled with geopolitical tensions, softened logistics demand. We continue to adapt and take proactive steps to mitigate these factors.

Amidst these challenges, TCI Express remains focused on driving operational efficiencies and positioning the company for long-term growth. We have made significant strides in automation, with our sorting centres in Gurugram and Pune already demonstrating improved operational efficiency. We are now planning to extend this initiative to our upcoming facilities in Ahmedabad and Kolkata. With a focus on expanding its network, the company has successfully launched three new branches to enhance accessibility and market reach. Additionally, our multimodal express services having both rail and air solutions as major contributors, continue to grow and we aim to increase their contribution to 20-22% of total revenue over the next 2-3 years, further strengthening our service offerings and competitive position.

We are pleased to announce our first interim dividend of Rs. 3.00 per share for FY24-25, reflecting our dedication to delivering value to our shareholders. This demonstrates our ongoing commitment to rewarding investor confidence while maintaining a focus on sustainable growth and profitability.

CSR continues to be a core focus at TCI Express, resulting in the formation of the CSR arm 'TCIEXPRESS Foundation'. We recently inaugurated our first Jaipur Foot and Rehabilitation Centre in Lucknow, aimed at improving the lives of physically challenged individuals (Divyang) across the region. This initiative, in collaboration with TCI foundation provides free artificial limbs, crutches, and calipers to those in need. The centre has already served ~100 individuals. Additionally, the foundation organized the Shri P.D. Agarwal Blood Donation Drive 2024, with 1,334 participants nationwide. We are proud to have received the Iconic Brand of India 2024 award and the Rajasthan Business Award for Best in Logistics.

Looking ahead, we anticipate a recovery in demand with the upcoming festive season. TCI Express remains steadfast in its commitment to leveraging its strengths, seizing growth opportunities, and maintaining a customer-centric approach. Our strategic initiatives and robust fundamentals will continue to propel us towards sustained growth and enable us to deliver superior value to our customers."



TCI Express | Q2 FY2025 Performance Discussion





- Total Income for the quarter stood at Rs. 313.9 Crores, registering an increase of 6.3%, if compared with Q1 FY25 and a decrease of 2.4% Y-o-Y
- Sustaining margins:
 - o EBITDA and PAT margins demonstrated an upward trend, having increased since the previous quarter
 - The contribution to revenue from extended services, particularly from rail express, has been steadily increasing
- Capital expenditure of Rs. 10.62 Crores in Q2 FY25 for expansion of our branch network, construction of sorting centers and ramping up our IT infrastructure
- Multimodal express services continues to diversify its service offerings, with plans to increase their revenue contribution to 20-22% over the next 2-3 years, thereby enhancing competitiveness

TCI Express | Q2 FY2025 Performance Discussion





- Persistent inflation led to higher transportation costs and compressing margins. Heavy monsoon conditions resulted in water logging, causing longer delivery lead times and operational setbacks
- Lower demand especially in production-dependent sectors such as Automobile, Textile contributed to softer revenues and reduced profit margins
- Significant strides were made in automation, with sorting centers in Gurugram and Pune demonstrating improved efficiency.
 The extension of these enhancements to Ahmedabad and Kolkata is planned to further boost performance
- SME performance showed slight improvement, but the overall impact remained limited due to broader economic challenges from high inflation, rising labor costs and elevated interest rates
- The company anticipates a demand recovery with the upcoming festive season, supported by ongoing customer-centric approaches and strategic growth initiatives



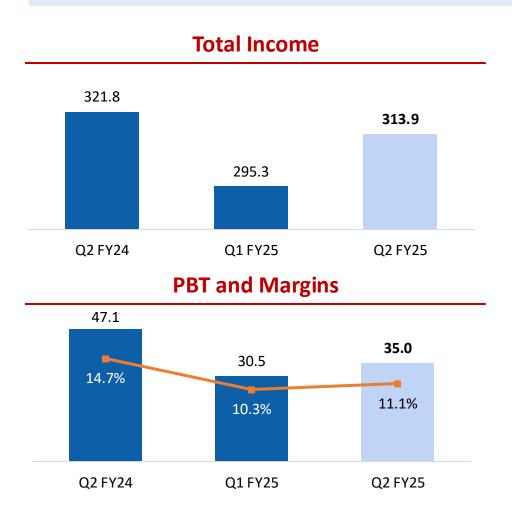


TCI Express | Quarter Performance Trends

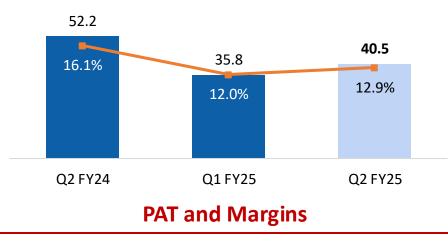


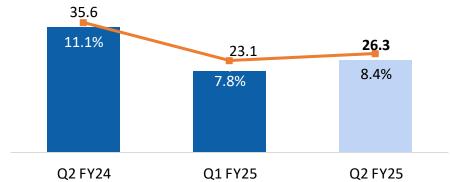


Resilient financial performance and profitability by maintaining industry leading margin profile









Notes

- EBITDA includes other income
- 2. All Margins are calculated on Total Income



TCI Express | Q2 and H1 FY25 Financial Performance





	Q	2	Y-o-Y	Q1	Q-o-Q	H	11	Y-o-Y
Particulars (in Cr)	FY2025	FY2024	Growth (%)	FY2025	Growth (%)	FY2025	FY2024	Growth (%)
Income from Operations	311.5	320.0	(2.7)%	293.0	6.3%	604.5	624.9	(3.3)%
Other Income	2.5	1.8		2.3		4.7	3.3	
Total Income	313.9	321.8	(2.4)%	295.3	6.3%	609.2	628.1	(3.0)%
EBITDA	40.5	52.2	(22.4)%	35.8	13.2%	76.4	100.1	(23.7)%
Margin (%)	12.9%	16.2%		12.1%		12.5%	15.9%	
EBIT	35.2	47.5	(25.9)%	30.7	14.6%	66.0	90.8	(27.3)%
Margin (%)	11.2%	14.8%		10.4%		10.8%	14.4%	
PBT	35.0	47.1	(25.8)%	30.5	14.8%	65.4	90.0	(27.3)%
Margin (%)	11.1%	14.7%		10.3%		10.7%	14.3%	
PAT	26.3	35.6	(26.1)%	23.1	13.8%	49.4	67.9	(27.2)%
Margin (%)	8.4%	11.1%		7.8%		8.1%	10.8%	
EPS	6.9	9.3	(26.0)%	6.0	13.6%	12.9	17.6	(27.1)%

Notes





EBITDA and EBIT includes other income

^{2.} All Margins calculated on Total Income

TCI Express | H1 FY2025 Highlights





Maintained stable Gross margins and showcasing our resilience through consistent capacity utilization and operational efficiencies

Total Income

Rs. 609.2 Cr

EBITDA

Rs. 76.4 Cr 12.5% Margin **Profit After Tax**

Rs. 49.4 Cr 8.1% Margin Cash Flow from Operations

Rs. 22.0 Cr

Key Highlights

- The capacity utilization during H1 FY25 was at 82.5%
- The automation of sorting centers in Gurugram and Pune has boosted efficiency and streamlined processes
- Strong cash flow from operation of Rs. 22 crores
- Paid a total dividend of Rs. 3 per share for H1 FY25
- The revenue mix comprised a 49% contribution from SME customers, with the remaining 51% from other customers
- Achieved cash profit* of Rs. 33.07 Crores in Q2 FY2025 compared to Rs. 28.78 Crores in Q1 FY2025



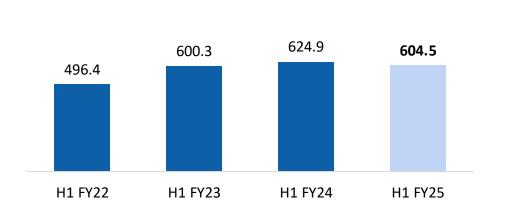
TCI Express | Half Year Performance Trend



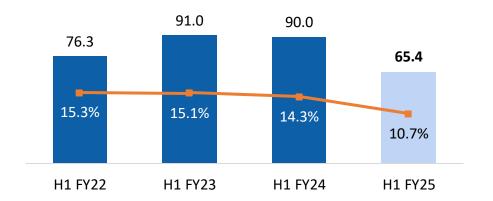


Strong track record of consistently delivering an industry-leading margin profile

Total Income from Operations



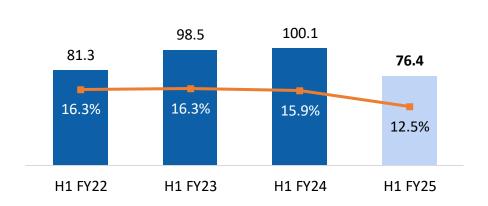
PBT and Margins



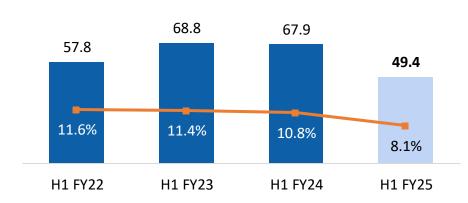
Notes:

- EBITDA includes other income
- 2. All Margins are calculated on Total Income

EBITDA Margins



PAT and Margins













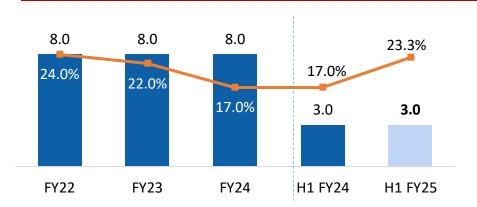
TCI Express | Key Ratios



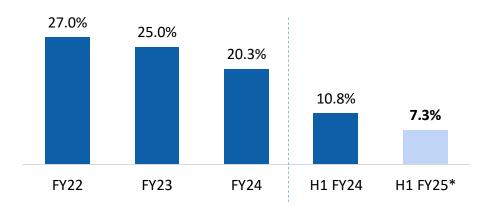


Delivering consistent growth and profitability for our shareholder

Dividend per Share (Rs) & Payout (%)

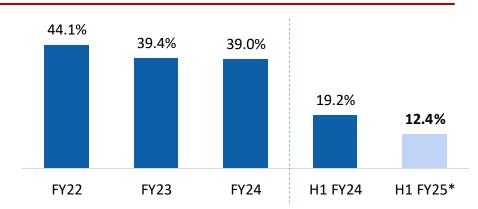


Return on Equity (%)

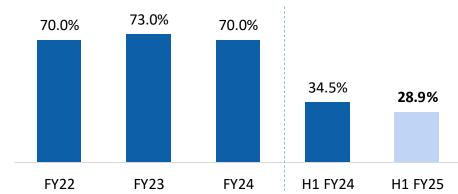


H1 FY25 ratios are not annualized

Return on Capital Employed (%)



Cash Conversion Ratio (%)













ROCE has been calculated on the basis of core assets only

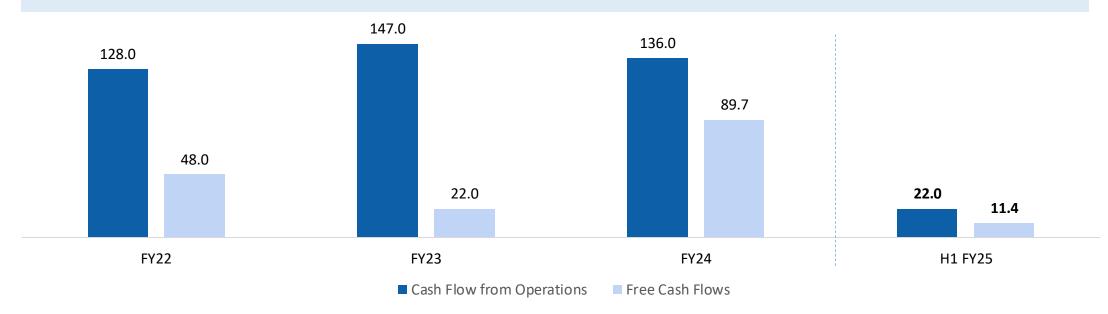
[•] Other Income has been excluded from EBIT for calculating ROCE

TCI Express | Cash Flow from Operations vs Free Cash Flows





Unmatched combination of scale, expertise and technology resulting sustainable cash flow from operations



- Cash flow from operations of Rs. 22 crore for H1 FY2025
- During H1 FY2025, the company incurred capital expenditure of Rs. 10.62 Crores for expansion of our branch network, construction of sorting centers and ramping up our IT infrastructure
- Efficient working capital management, along with debt free capital structure contributes to generating sustainable free cash flow and attractive returns to shareholders







TCI Express | Leverage Profile and Working Capital Cycle

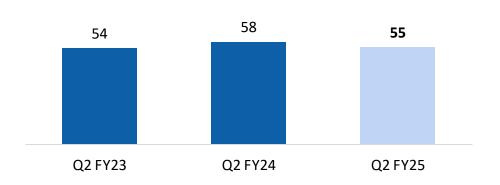




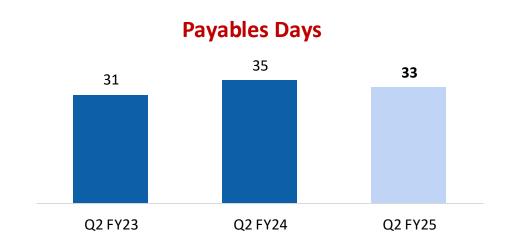
Credit rating of A1+ Short Term (ICRA) and AA- Long Term (CRISIL)

Particulars (in Cr)	Sept-23	Mar-24	Sept-24
Long Term Debt	0.0	0.0	0.0
Short Term Debt	0.13	2.73	0.93
Total Debt	0.13	2.73	0.93
Less: Liquid Assets	58.77	104.58	109.56
Net Debt	(58.64)	(101.85)	(108.63)
Total Equity	659.93	703.96	749.30
Net Debt/Equity	(0.09x)	(0.15x)	(0.15x)

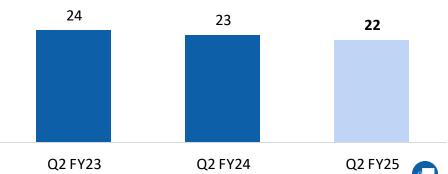
Receivables Days



Stable Working Capital Management



Net Working Capital Days











Note: Receivable Days has been calculated on Revenue from Operations inclusive of GST for the respective quarters

TCI Express | Balance Sheet





Particulars (Rs Crores)	H1 FY2024	H1 FY2025
Assets		
Non-Current Assets		
Property, Plant and Equipment	342.77	412.59
Right of Use Assets	30.97	28.96
Capital Work in Progress	70.25	26.43
Intangible Assets	2.96	4.47
Financial Assets		
Investments	2.95	15.61
Total Non-Current Assets	449.90	488.06
Current Assets		
Financial Assets		
Trade receivables	240.68	238.31
Cash & cash equivalents	11.54	14.11
Other Bank Balances	3.05	8.58
Other Financial Assets	18.33	11.83
Investments	44.18	86.87
Current Tax Assets (Net)	2.43	8.13
Other current assets	25.26	24.18
Total Current Assets	345.47	392.00
TOTAL ASSETS	795.37	880.06

Particulars (Rs Crores)	H1 FY2024	H1 FY2025
	H1 F12024	HI F12025
Equity and Liabilities		
EQUITY	7.67	7.00
Equity Share Capital	7.67	7.68
Other Equity	652.26	741.63
Total Equity	659.93	749.30
LIABILITIES		
Non-Current liabilities		
Lease liabilities	6.83	6.01
Long Term Borrowings	0.0	0.0
Deferred Tax liabilities (Net)	11.80	14.73
Total Non-Current Liabilities	18.63	20.73
Current liabilities		
Short Term Borrowings	0.13	0.93
Lease liability	3.64	1.98
Trade Payables		
MSME	1.65	1.17
Other	82.19	77.46
Others Financial liabilities	8.41	8.37
Provisions	7.90	7.72
Other Current liabilities	12.89	12.40
Total Current Liabilities	116.81	110.02
Total Liabilities	135.44	130.76
Total Equity And Liabilities	795.37	880.06







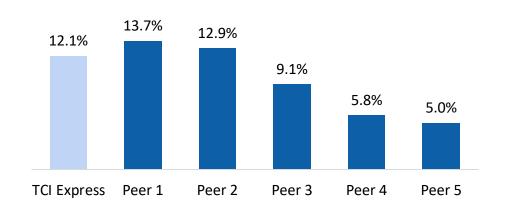


TCI Express | TCI Express – Leading Margins and Profitability in the Industry

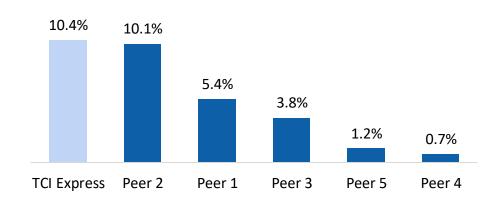




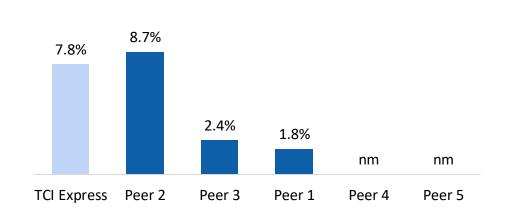
EBITDA Margins %



EBIT Margins %



PAT Margins %



Notes:

- 1. All financials are based on Q1 FY2025 reported numbers
- 2. EBITDA and EBIT including Other Income









TCI Express | Last 8 Year Key Takeaways





Inherent Business Strength

- Fastest B2B Express Delivery Company in India
- ✓ Asset light model allows the Company to maintain higher utilization and drive strong cash flows
- No franchise model. All branches are company owned which ensures the adoption of best standard operating procedures
- Diversified business model catering to all the major manufacturing industries

Expanding Business

- ✓ Locations servicing from 32,000 locations in FY 2017 to 60,000 locations in FY 2024
- Branch offices increased from 500 in FY 2017 to 970+ branches in FY 2024
- Sorting centers increased from 26 in FY 2017 to 28 in FY 2024
- Customers count increased from 1.6 Lakh in FY 2017 to 2.25 Lakh in FY 2024

Generating Returns for Stakeholders

- Strong track record of consistently delivering enhanced margins and profitability post demerger. EBITDA growing at a CAGR of 17% and net profit is at a CAGR of 20%
- Consistently paying dividends for the last 8 years and generating a high return on capital employed
- Debt-free company, maintaining a strong balance sheet and flexible capital structure









TCI Express | Strategy and Outlook







Highly diversified client base of corporate and SME customers. Well spread across industry verticals



Continuous expansion in metro and tier I cities through new branch offices



Contribution of new and value-added service offerings to drive growth



Automation at owned sorting centers to drive operational efficiency and enhance profitability



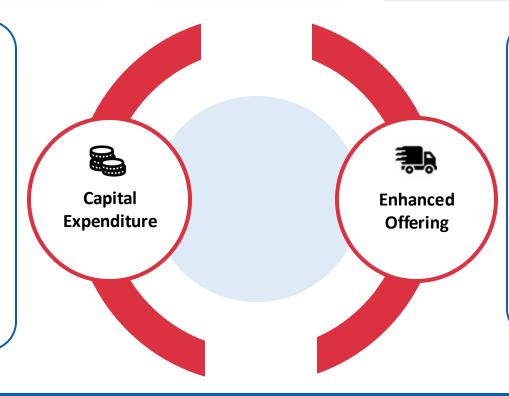
Government Initiatives to strengthen the logistics sector and focus on infrastructure to provide seamless connectivity to remote rural areas

✓ Planned CapEx of Rs. 500 crores in 5 years (FY23-FY27)

FY23 119.55 FY24 46.07 FY25 (H1) 10.62

H2 FY25, FY26 and FY27 323.76

- Future capex plans include similar construction and automation in Kolkata and Ahmedabad
- ✓ Capex from FY23 till H1 FY25 was allocated towards branch network expansion and automation



- ✓ Launch and expansion of Rail service offerings
- ✓ Emphasis on Extended and Value-Added services such as Pharma Cold Chain and C2C express
- ✓ Continuous focus on volume growth through B2B client acquisition
- ✓ Money Back Guarantee Scheme
- ✓ Investment in sorting centers
- ✓ Automation and enhancing technological capabilities











TCI Express | Strategic Priorities by 2030





Expansion into New Markets



 TCI Express aims to grow its network further by increasing the number of service locations, pickup points, and delivery centers. This includes extending its footprint in both domestic and international markets, enhancing connectivity across 200+ countries and territories

Sustainability Initiatives



A major focus is on reducing environmental impact by investing in renewable energy and sustainable practices. TCI Express has installed solar panels at its Pune and Gurugram sorting centers, generating over 1.7 million kWh of clean energy. This aligns with the company's goals of minimizing carbon emissions and promoting eco-friendly logistics

Technology Driven Operations



- Al-driven systems, like the automated cross-belt sorter, have reduced turnaround times by 40%. The company plans to implement similar technologies at key sorting centers, further enhancing operational efficiency and accuracy
- The company is enhancing its cybersecurity posture and investing in disaster recovery capabilities

New and Enhanced Services



- Tailoring services for specific industries like Pharma Cold Chain, Aerospace, and Engineering is a priority. TCI Express's ability to deliver customized, sectorspecific solutions positions it as a reliable partner for industries with complex logistics needs
- New services such as Rail Express, C2C Express, Pharma Cold Chain Express, Air Express are expected to contribute one-fourth of the top-line











TCI Express | Express Industry – An Outlook



Logistics as % of GDP

\$17,795 Bn

\$3,550 Bn

\$27,361 Bn






Total Logistics Spend \$448 Bn

Road Transportation \$210 Bn

Un-Organised Segment 90%

TCI Express Carries \$14 Bn

TCI Express Market Share 7%



Notes: Source:

Trading Economics

2. IBEF.org











TCI Express | Growth Drivers: Logistics' Industry







Government Initiatives and Policy Support

National Logistics Policy (NLP): Launched in 2022, this policy is central to India's logistics transformation. It targets a reduction in logistics costs from 13-14% of GDP to 8%, aiming to bring India closer to global benchmarks by 2030. The NLP also focuses on improving coordination among different modes of transport, reducing bottlenecks, and enhancing the overall efficiency of the supply chain

PM Gati Shakti National Master Plan: Introduced in 2021, this initiative aims to develop multimodal connectivity infrastructure. Over 1,400 data layers have been integrated into its portal, which helps in better planning and execution of infrastructure projects. This initiative supports coordinated development across highways, railways, ports, and airports, further boosting the efficiency of logistics



Growing Demand and Expansion

B2B Logistics Expansion: The growing demand for specialized B2B logistics solutions, particularly from industries like pharmaceuticals, automotive, and consumer durables, is driving the need for time-sensitive, reliable logistics services. TCI Express is wellpositioned to capitalize on this trend with its focus on surface and air express deliveries, enabling faster and more efficient supply chain operations.

Rising Demand for Cold Chain Logistics: As sectors like pharmaceuticals, healthcare, and agri-tech increasingly rely on temperature-sensitive logistics, the demand for cold chain solutions is expected to grow. Well-positioned to capitalize on this growing need, particularly as the healthcare and pharma sectors expand in India.



Infrastructure Development

Transport and Connectivity Investments: India has made substantial investments in its roadways, railways, and ports to lower logistics costs and enhance speed. The development of expressways and highways, particularly through the Bharatmala Project, has greatly improved road connectivity across the country, reducing travel times and increasing efficiency for freight movement.

Additionally, the **Dedicated Freight Corridors (DFC)** for railways are pivotal in enhancing freight efficiency, as they separate freight from passenger lines. This segregation minimizes delays, reduces congestion on regular railway networks, and ensures faster and more reliable movement of goods. These initiatives are key to streamlining logistics, improving operational efficiency, and supporting India's economic growth.



Sustainability and Technology Adoption

Sustainability as a Key Driver: As more companies adopt Environment, Social, and Governance (ESG) frameworks, sustainable logistics practices are gaining prominence. There's a rising demand for green logistics solutions, including the use of electric vehicles, biofuels, and energy-efficient warehousing. By 2024, sustainability will play an even greater role as businesses seek to minimize their carbon footprints while maintaining logistics efficiency

Technology Integration: Technologies like Artificial Intelligence (AI), blockchain, the Internet of Things (IoT), and Big Data are transforming supply chains, making logistics more predictive and responsive. These tools allow for real-time tracking, enhanced route optimization, and efficient inventory management, which are essential to supporting the growing demands of the sector

Collectively shaping a promising outlook for India's logistics industry



1. EY-Logistics Report 2. Dhristi IAS 3. Devdiscourse





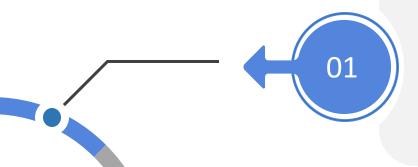




TCI Express | Growth Drivers







Growth

Drivers

Digital Transformation

- Digitalisation, through technologies like IoT devices, RFID tags, GPS/GSM trackers, and automated sorting systems, significantly reduces operational times and streamlines procedures, boosting overall efficiency in logistics
- New technologies using AI-based toll management and GPS enabled payments —Global Navigation Satellite System (GNSS) are being tested. These systems allow trucks to pass seamlessly through tolls without any human intervention or manual scanning, reducing delays even further.
- Pharma Cold Chain uses advanced refrigeration systems and real-time temperature monitoring to ensure that sensitive pharmaceutical products remain within required temperature ranges during transport.

Rising Export Opportunities

• As Indian manufacturers increasingly engage with global brands and markets, there is a growing need for efficient logistics to support both international exports and local consumption

02

Focus on Green Energy

• The Indian government's focus on green energy in logistics, including the National Hydrogen Mission, aims to advance hydrogen technology for transport, position India as a leader in green hydrogen and reduce the logistics sector's energy usage and carbon footprint



• The 'Gati Shakti Multi-Modal Cargo Terminal (GCT)' policy encourages private investment in cargo terminal infrastructure by allowing non-railway agencies to develop terminals. This initiative boosts private sector involvement in Indian Railways









TCI Express | Management Team







Mr. D P Agarwal, Chairman & Director

Mr. D P Agarwal has been associated with the transport industry for more than 51 years. He has been contributing to developing the unorganized logistics sector into an organized one.

Mr. Agarwal is also associated with various Chambers of Commerce including CII, FICCI & PHDCCI. He also takes active participation in many social and philanthropic activities for the common good.



Mr. Mukti Lal, Chief Financial Officer

Mr. Mukti Lal, a seasoned Chartered Accountant, has been associated with TCI Group for over 2 decades in various capacities. He has been serving as the company's CFO since TCIEXPRESS's demerger from TCI Group in 2016. Previously, he served as CFO-XPS, Division of Transport Corporation of India Limited. As an experienced finance professional, Mr. Mukti's finance acumen and strategic vision have taken TCIEXPRESS to new heights.



Mr. Chander Agarwal, Managing Director

Mr. Chander Agarwal is a Bachelor of Science in Business Administration from Bryant College, Smithfield, RI. He joined TCI Group as Summer Intern and worked in various departments including operations, logistics and marketing etc. thereby getting fair amount of exposure to the key functions in the Company. His hands-on experience with Transfreight USA, a 3PL specializing in 'lean logistics' for Toyota Motor vehicles, USA, has given him unmatched knowledge of the Supply Chain Management.



Mr. Hemant Srivastava, Chief Operating Officer Surface Express

Mr. Hemant Srivastava, the Chief Operating Officer (Surface) at TCI EXPRESS, has significantly contributed to the company's success over his 20-year tenure. His financial acumen has shaped strategies and operations, holding various key roles like Regional Express Manager (Ahmedabad & Chennai) and Zonal Manager. Prior to TCI Group, he amassed experience in industrial gas manufacturing and government projects, contributing to accounting and audit.



Mr. Pabitra Mohan Panda, Sr. Chief Sales & Marketing Officer

Mr. Pabitra Mohan Panda has joined the TCI Group in the year 1998 and has distinguished service record of 26 years to the company.

Over the years, he has worked across multiple functions and departments, ascending to the role of Sr. Chief Sales and Marketing Officer.

Before this, he served as the Regional Express Manager for the Delhi Region.



Mr. Ashok Pandey, Chief Operating Officer Multimodal Express

Mr. Ashok Pandey, serves as the Chief Operating Officer (Multimodal) at TCI EXPRESS. He leads strategic management for Air domestic/International, Rail, Cold Chain, and C2C verticals. With over two decades at TCI Group, he held key roles in operations, last-mile delivery, and project management, including Zonal and Regional Express Manager. Across his 28-year career, Mr. Pandey garnered vast experience working in prominent regions spanning East to West and North to South India.









TCI Express | Overview of Market Challenges Impacting Logistics Sector





Key Factors Contributing to the Logistics Sector's Challenges

Inflationary Pressures on Costs

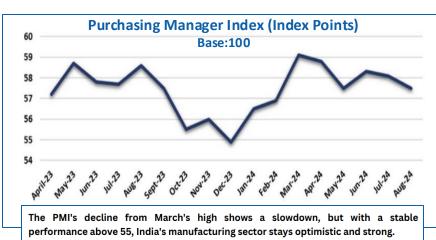
- Fuel and Transportation Cost Surge: Persistent inflation led to higher transportation costs, squeezing margins
- Impact on Profit Margins: Increased input costs in transportation and logistics operations reduced profitability

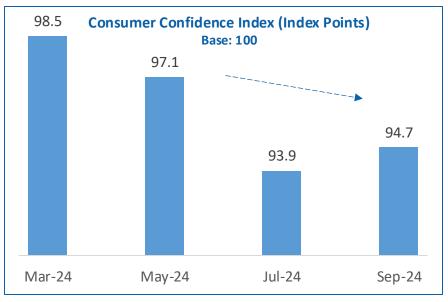
Lower **Manufacturing Activities**

- Decline in Manufacturing Output: PMI decline since March signals weaker manufacturing, reducing demand for transport and distribution
- Reduced Demand for Logistics Services: With slower production growth, logistics demand has softened, especially in key manufacturing-dependent industries

External Challenges

- Weather Setbacks: Prolonged monsoon rains led to waterlogging and flood, causing delivery delays and higher operational expenses
- Lower CCI: Index led to decreased demand for goods, which in turn slowed down growth in the logistics sector additionally driving higher operational costs and inefficiencies













1. Logistics Report-Aviral 2. Trading Economics 3. IBEF

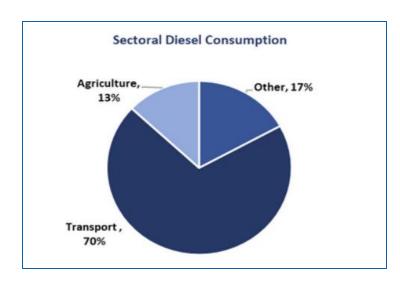
TCI Express | Sectoral and Economic Dynamics Influencing Logistics

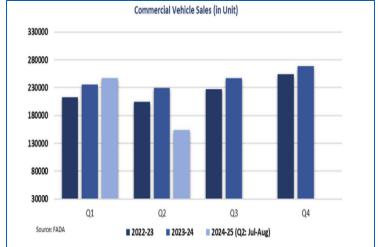




Broader Economic and Sector-Specific Headwinds

- **Vehicle Sales:** A cautious 3.9% growth in commercial vehicle sales in FY25, driven by rising costs, fluctuating demand, and regulatory changes. Limited adoption of LNG in heavy trucks and slow capacity expansion add to the challenges, despite growth in light vehicles from e-commerce.
- Rapid Expansion of Q-Commerce: Q-commerce will significantly impact last-mile logistics in urban areas. However, its growth is unlikely to drive an increase in transportation volumes for first- and mid-mile logistics.
- Cost Concerns and Used Vehicle Demand: Rising costs of new vehicles have shifted focus towards used trucks, showing caution in capital expenditure across the logistics sector
- Stagnant Diesel Consumption: With only a 1% increase in diesel consumption YTD, there are indications of slower material movement and logistics activity
- Efficiency Measures: While diesel consumption remains moderate, improvements in vehicle efficiency and alternate fuel adoption reflect ongoing industry shifts















TCI Express | ESG Initiatives



LEADER IN EXPRESS—





Environmental

Water Conservation

Implemented rainwater harvesting and various water-saving initiatives, including aerator taps, sensor-based taps, RO water reutilization, rain harvesting, water reuse, and STP for wastewater treatment and reuse

Renewable Energy Generation

Installed 600 Kwp and 280 Kwp solar panels at Gurgaon and Pune sorting centers respectively, which have collectively generated 9,27,771 kWh of renewable electricity in FY2024

Emission Reduction

Replaced heavy capacity trucks with ones compliant with BS-VI standards, reducing harmful emissions



Social

CSR continues to be a core focus at TCI Express, resulting in the formation of the CSR arm 'TCIEXPRESS Foundation'.

We recently inaugurated our first Jaipur Foot and Rehabilitation Centre in Lucknow, aimed at improving the lives of physically challenged individuals (Divyang) across the region. This initiative, in collaboration with TCI foundation, provides free artificial limbs, crutches, and calipers to those in need. The centre has already served 88 individuals.

Additionally, the foundation organized the Shri P.D. Agarwal Blood Donation Drive 2024, with 1,334 participants nationwide.



Governance

Board Composition and Diversity

4 out of 8 directors on the board are independent, and there is a balanced professional Board with the right mix of Executive, Non-Executive, and Independent Directors, bringing rich experience and expertise from diverse backgrounds relevant to the business

ESG Training and Commitment

We are enhancing ESG training participation with our suppliers and other stakeholders

Risk Management, Ethics, and Data Protection

Implementing regular risk assessment and maintaining a zero-tolerance policy against unethical conduct. Ensuring robust data protection with VPN software and cyber security audit to safeguard customer information and privacy

4.18 Metric Tonnes

Waste Recycled

412.62 Metric Tonnes

Reported Scope 1 Emissions of CO2 Equivalent

3,064 Metric Tonnes

Reported Scope 2 **Emissions of CO2** Equivalent











TCI Express | ESG Profile – Consolidating all ESG Disclosures



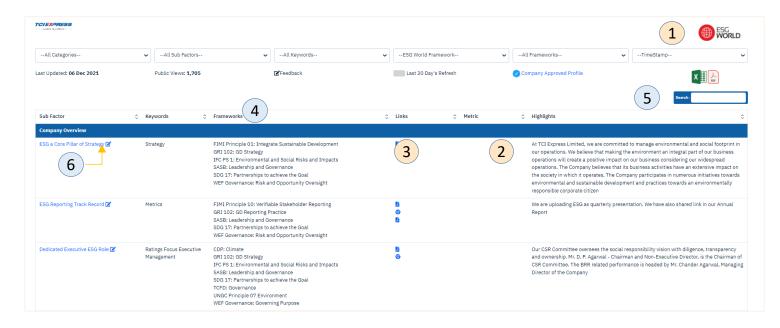








Visit ESG Profile on our Website in Investor Relation Section or click here - https://bit.ly/2LmB6fd FY2023 ESG Report Link click here: https://bit.ly/3MiMHbL



- Consolidates all ESG disclosures on a single platform, enabling stakeholders to conveniently conduct their due diligence
- Highlights Captures qualitative ESG content associated with the respective subfactor
- Links Provide easy access to the underlying source documentation by click of a button

- ESG disclosures mapped with International ESG **Reporting Frameworks**
- Search based on key words. Conveniently search for specific ESG information
- Feedback TCI Express solicits feedback from all the stakeholders on their ESG disclosures. Click and provide feedback









TCI Express | Awards and Recognition





Awards

Iconic Brand of India



TCIEXPRESS has been recognised as one of the 'Iconic Brands of India 2024' for its commitment to top-notch express delivery service, values, legacy, and sustainability.

It signifies TCIEXPRESS as a symbol of excellence in the Indian express delivery industry, shaping the nation's growth and realising the aspirations of countless Indians.



ET Business Leader Award 2024





Mr. Chander Agarwal, MD, TCIEXPRESS has been awarded the prestigious ET Business Leaders Award 2024 for 'Excellence in Express Logistics'. The recognition is a testament to visionary leadership and innovative acumen, which have been the driving force of TCIEXPRESS.

Rajasthan Business Award for 'Best in Logistics'

TCIEXPRESS has won the prestigious Rajasthan Business Award 2024 for 'Best in Logistics.' This recognition reinforces our position as a leader in express delivery services, showcasing our commitment to excellence, customer satisfaction, and efficient express logistics solutions.













TCI Express | Awards and Recognition





Corporate Governance









Ranked 713 based on Market Capitalization, as on March 31, 2024

Credit Instruments rated by two leading Credit Rating Agencies **CRISIL Rating: AA-**ICRA Rating: A1+

Industry Recognition



Business Superbrand of 2023-24



The Economic Times Iconic Brands of India -2024



Certified as Great Place to Work (2024-25)



International Air **Transport Association**

Sustainability Awards





The USGBC has awarded TCI Express's two Leadership in Energy Environmental Design (LEED) Gold certifications:

- GIGA Sorting Centre: Gurugram earned LEED Gold in June 2023, featuring solar power, LED lighting, and waste management for sustainability.
- Pune Sorting Centre: Achieved LEED Gold certification in March 2024.



Complementing India's Sustainability Movement TCI Express Ltd. GIGA Sorting Centre in Tajnagar has received the GEM 5 Certification

Pune Sorting Centre, has also been awarded **GEM 5 Certification** promoting environmentally sustainable green building design and construction







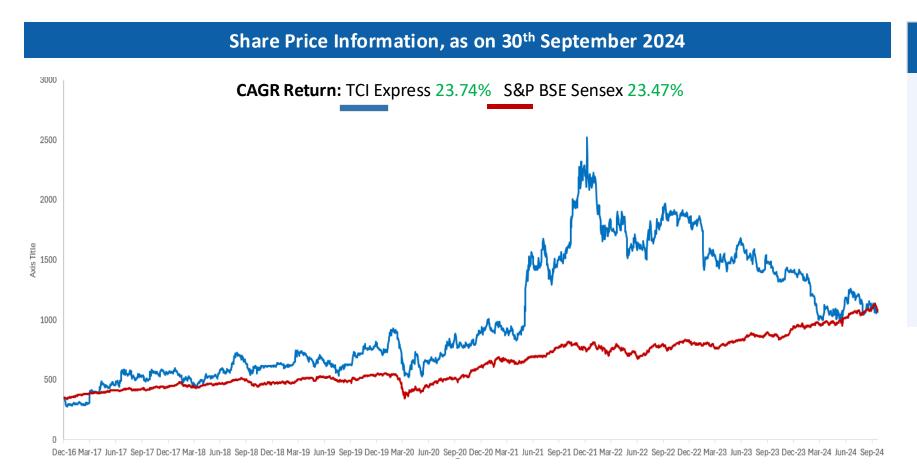




TCI Express | Capital Market Information







Key Facts 30th September 2024 BSE / NSE Ticker 540212/ TCIEXP CMP (Rs.) 1095.70 Shares O/S (Cr) 3.83 Market Cap (Rs. Cr) 4,196 52 Week H/L (Rs.) 1,446/997.5

Note:

Source: Factset

CAGR calculated from 15 Dec 2016









TCI Express | Contact Information





This presentation contains statements that are "forward looking statements" including, but without limitation, statements relating to the implementation of strategic initiatives, and other statements relating to TCI Express' future business developments and economic performance. While these forward looking statements indicate our assessment and future expectations concerning the development of our business, a number of risks, uncertainties and other unknown factors could cause actual developments and results to differ materially from our expectations.

These factors include, but are not limited to, general market, macro-economic, governmental and regulatory trends, movements in currency exchange and interest rates, competitive pressures, technological developments, changes in the financial conditions of third parties dealing with us, legislative developments, and other key factors that could affect our business and financial performance.

TCI Express undertakes no obligation to publicly revise any forward looking statements to reflect future / likely events or circumstances.

For further information, please contact:

Mukti Lal
Chief Financial Officer, TCI Express

+91 124 238 4090-4094 mukti.lal@tciexpress.in

Lavanya Shreedhar / Atul Modi Churchgate Partners

+91 22 6169 5988 tciexpress@churchgatepartners.com













TCI EXPRESS LIMITED

Flat Nos. 306 & 307, 1-8-271 to 273, 3rd Floor, Ashoka Bhoopal Chambers, S. P. Road, Secunderabad-500 003 P: +91 124 2384090-94 • E: info@tciexpress.in W: www.tciexpress.in • Toll free: 1800 2000 977

