Nectar Lifesciences Ltd.



Ref.: NLL/CS/2025- 450 January 08, 2025

To

1. National Stock Exchange of India Limited Listing Department, Exchange Plaza, Bandra Kurla Complex, Bandra (E), Mumbai 400 051

Symbol: NECLIFE

2. BSE Limited
Corporate Relationship Department,
P J Towers, Dalal Street,
Mumbai 400 001

Scrip Code: 532649

Sub: Voluntary Intimation of Schedule of Analyst / Institutional Investor Meetings (One to

One Meet)

Ref: Regulation 30 of the Securities and Exchange Board of India (Listing Obligations and

Disclosure Requirements), Regulations 2015.

Dear Sir/ Madam,

Pursuant to captioned regulations, we wou<mark>ld like to</mark> inform you that the officials of the Company will be meeting Investors (Participants) as per details below:

Date	Type of Interaction	Place of Meet	
Thursday/ Friday, January 09/ 10,	One to One Meet (In-person Mee <mark>tin</mark> gs)	<mark>Mu</mark> mbai	
2025		<i></i>	

The presentation proposed to be presented in the meet is attached herewith and is also available on the website of the Company.

The Company will be referring to publicly available documents for discussions during interaction in the One-to-One meet and no unpublished price sensitive information is proposed to be shared during the meeting.

Kindly note that changes may happen due to exigencies on the part of Participants/ Company.

Kindly take the same on record and oblige.

Thanking you,

Yours faithfully,
For Nectar Lifesciences Limited

(Neha Vaishnav)

Company Secretary & Compliance Officer



November 2024





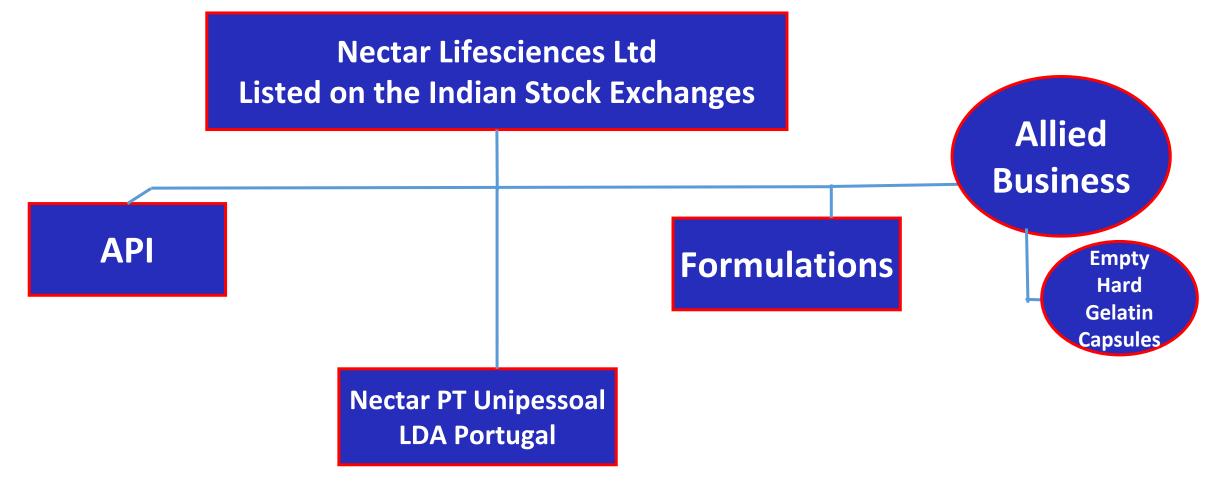
In this presentation, we have disclosed forward- looking information.. This presentation is based on certain forward looking statements that we periodically make to anticipate results based on the management's plans and assumptions. We have tried wherever possible to identify such statements by using words such as 'anticipates', 'estimates', 'projects', 'intends', 'plans', 'believes', and words of similar substance in connection with any discussion of future performance. We cannot guarantee that these forward looking statements will be realized, although we believe we have prudent in assumptions. This achievement of results is subject to risks, uncertainties, and even inaccurate assumptions. Should know or unknown risks or uncertainties materialize, or should underlying assumptions prove inaccurate, actual results could vary materially from those anticipated, or estimated projected. We undertake no obligation to publicity update any forward looking statements, whether as a results of new information, future events or otherwise.



ABOUT THE COMPANY-NECTAR LIFESCIENCES LTD





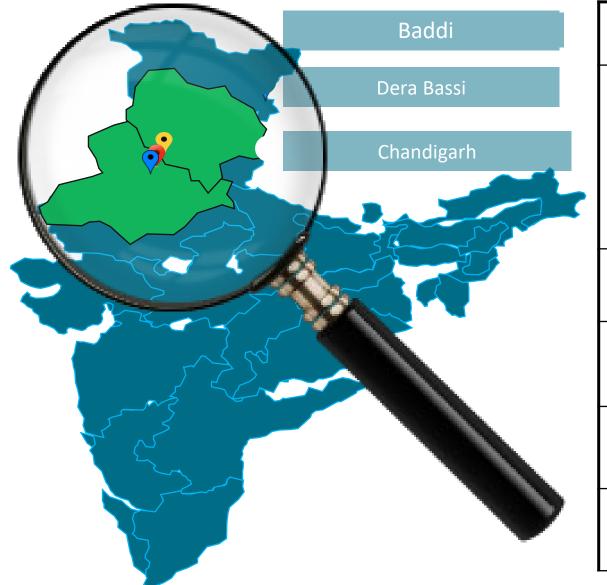


Holding Company

Subsidiary Company for IPR

Geography & Locations





Landmark	Location	Activity				
Corporate HQ	Chandigarh	Corporate Functions Global Marketing & BD Finance & Accounting Supply chain Secretarial & Legal				
API Manufacturing Unit I	Derabassi, Punjab	Oral & Sterile APIs				
API Manufacturing Derabassi, Unit II Punjab		Oral & Sterile APIs				
Formulation Barotiwala Manufacturing Himachal Pradesh Unit		FDFs - Oral & Injectables				
Capsule Barotiwala Manufacturing Himachal Pradesh Unit		Empty Hard Gelatin Capsule Manufacturing				





Nectar Lifesciences was Founded



2007

API Manufacturing Unit was inaugurated



2008

Formulation manufacturing Unit was inaugurated EHGC Manufacturing Unit was inaugurated



USFDA, EUGMP, PMDA, KFDA Approvals attained Collaboration with a top tier Global Supplier



2020-21

Ranked 119 among most emerging countries by Fortune India Next 500.



Bagged Outstanding export performance by Pharmexcil

National Energy conservation award (NECA)

2018

Ranked No 1 mid sized drugs & pharma company by "Fortune Next 500"

2015

DMFs across the globe

ANVISA approval to API Unit 2

2013

ANDA Filings Initiated

OUR STRENGTHS

Well equipped to scale and capture large market share

Leading manufacturers of Cephalosporin API Products

44 DMF's filed, 9 CEP's & 4 MAP's approved, 15 ANDA filings

Competitive
Advantages and
High Barriers to
entry

Established
Relationships
with Marquee
Customers

- 120 + Acre API campus.
- One of the leading manufacturers in the World.
- State of the art facilities .

Transformation: Evolved from a small domestic API player to a major global player in the Cephalosporins industry.

Global Reach: Strong presence in API and formulation business in nearly 45 countries.

Manufacturing Facilities: Operates state-of-the-art manufacturing plants in Punjab and Himachal Pradesh. One of the leading Indian manufacturers in the API sector.

Regulatory Compliance: Adheres to global standards of cGMP and Environment Health Safety (EHS).

Workforce: Employees thousands of highly skilled and qualified professionals across various levels.


Public Listing: Company is publicly listed with stocks traded on BSE and NSE.

R&D INFRASTRUCTURE





PROCESSES



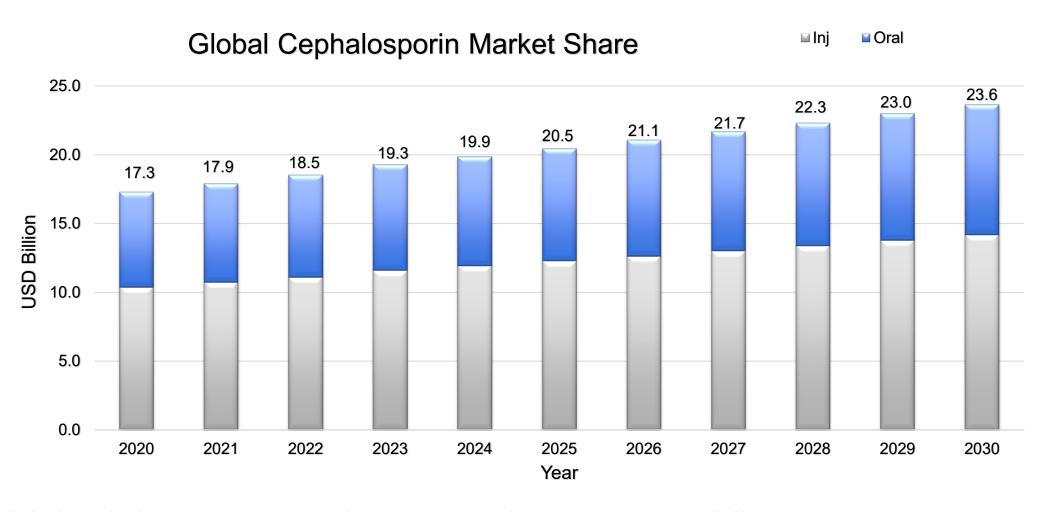
- LCMS/MS
- Ion ChromatographyPreparative HPLC
- Freeze Dryers
- HPLC
- Gas chromatography
- UV photometer
- Infrared spectroscopy

- Sterile Crystallization & Lyophilization
- Asymmetric Synthesis
- Chemical Resolution
- Enzymatic Catalysis
- Amino acids

ANALYTICAL R&D



Global Cephalosporins Drug Market 2020-30



The global **cephalosporin drugs market size was valued at USD 19.38 billion in 2023** and is growing at a rapid rate.

Cephalosporin Global Landscape

World Pharmaceutical Market: \$1.2tn

Antibiotics Market: \$100bn (Gen I-V)

Ceph Market: \$19bn (Gen I-V)

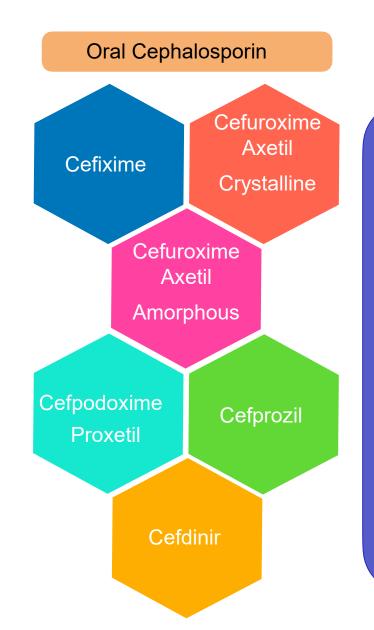
\$16bn

Addressable Market for the company





Nectar Lifesciences API Leadership



 NLL has leading global capacities in Cefixime,
 Cefuroxime Axetil
 Amorphous, Cefuroxime
 Axetil Crystalline,
 Cefotaxime Sodium, and
 Ceftriaxone Sodium



Nectar Lifescience's Global Reach



Africa & Middle-East

Morocco

Nigeria

Oman

Sudan

Algeria

Ethiopia

Saudi Arabia

Egypt

Israel

Syria

Tunisia

UAE

Yemen

Jordan

Europe

Belarus Russia
Bulgaria Slovakia
Hungary Spain
Kazakhstan Turkey
Romania Ukraine

New Markets Japan, Korea, China

Asia Pacific

Afghanistan Nepal
Bangladesh Pakistan
Cambodia Philippines
Myanmar





API's and STERILE FACILITY

- ☐This facility has:
 - Reactors of varied construction features.
 - Together with matching capacities of centrifuges, driers and various other production equipment.
- ☐ Spray drying facility for Cefuroxime Axetil Amorphous.





API Unit Accreditations











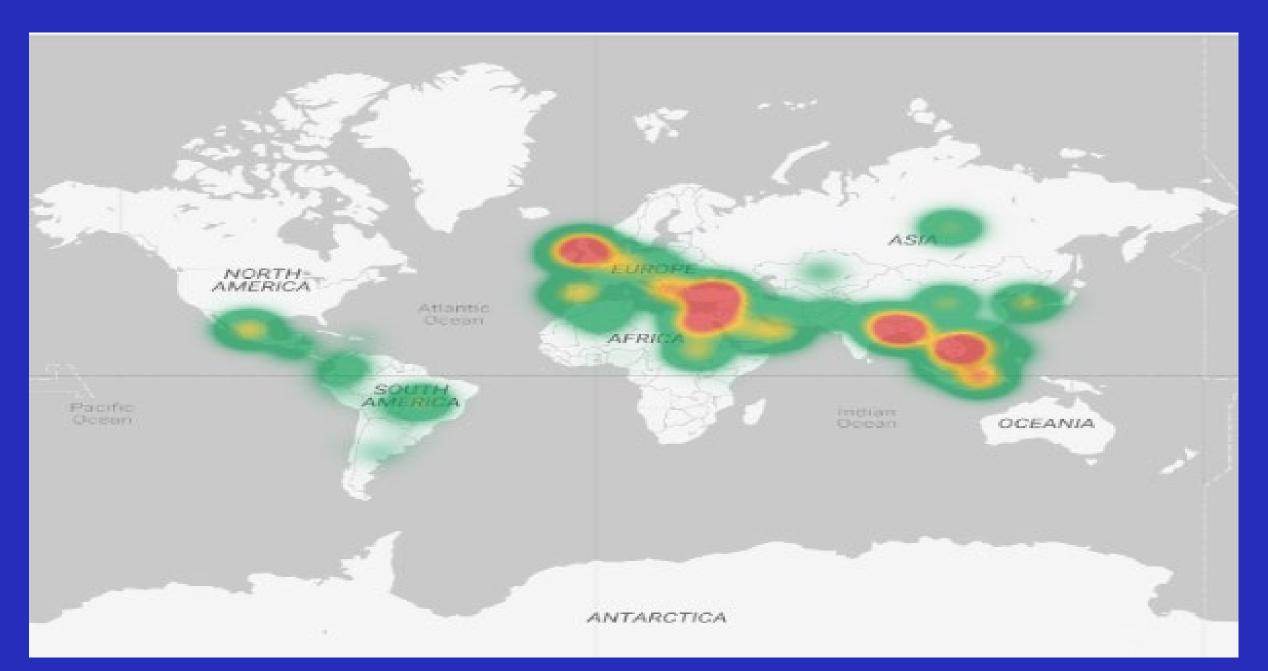




HUNGARY



Nectar API Global Business Presence



Formulation Unit Accreditations













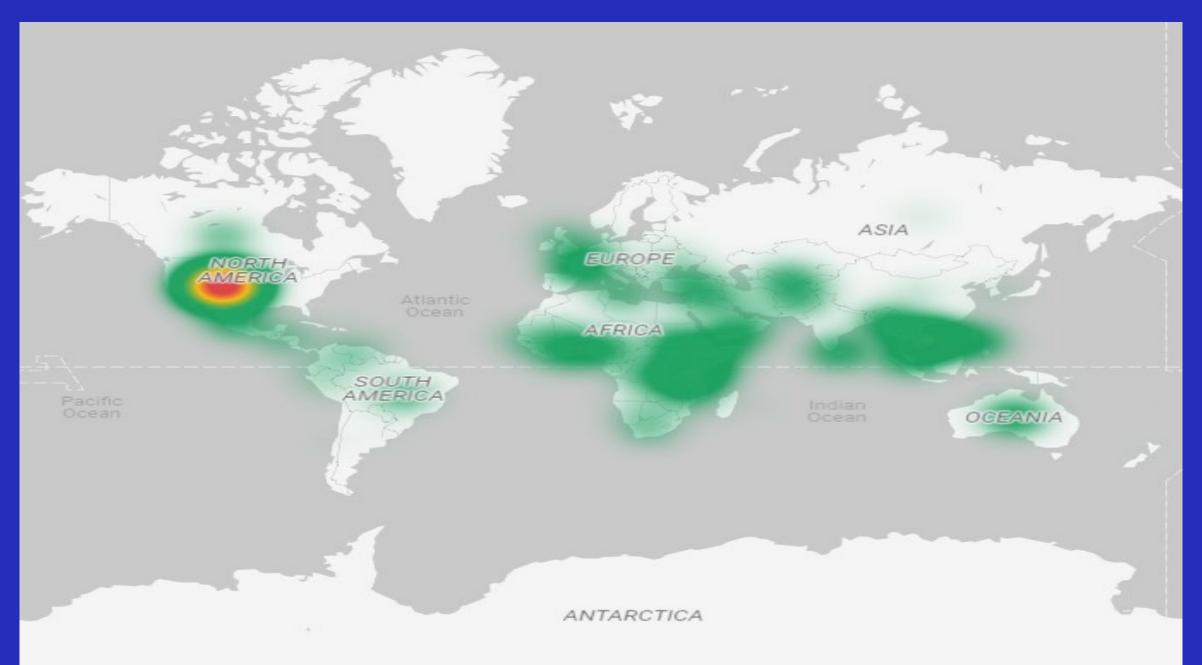




FORMULATION FACILITY



Nectar FDF Global Business Presence



Management Expertise and Bandwidth

Strong relationships with global innovators, leading customers and key suppliers as a part of vertically integrated supply chain management

Strong management team having immense expertise in Pharmaceutical Industry

Proven ability in running both complex volume driven dedicated plants and niche Multi purpose plants for low volume, high priced APIs

Deep seeded
management
bandwidth with 500+
years of top and
senior management
experience in the
pharmaceutical
industry in global and
leading domestic
companies

Intense experience in high technology and sensitive API processes, in depth R&D expertise, robust Quality Management Systems (QMS) and extensive global regulatory landscape

NLL - Self-Sufficient Organization



- 2*6 MW capacity plant in API Unit-II Derabassi, Pb.
- Solvent reduction is the sweet spot for greening any pharma process.



- We at NLL strongly believe in replacement of organic solvents with safer available aqueous solvents & similar other available options to protect the environment and health as well as industrial safety.
- NLL strongly believes in developing or improving existing chemical products and processes to make them less hazardous to human health and environment.
- After Years of efforts NLL now has an expertise in recovery as a whole.

Cephalosporins-Long Chain and Pipeline

Generation 1-

Cefalexin, Cefadroxil, Cefazolin, Cefapirin, Cefacetrile, Cefaloglycin, Cefalonium, Cefaloridine, Cefalotin, Cefatrizine, Cefazaflur, Cefazedone, Cefradine, Cefroxadine, Ceftezole.

Generation 2-

Cefuroxime, Cefprozil, Cefaclor, Cefonicid, Cefuzonam, Cefamandole, Cefoxitin, Cefotetan, Cefmetazole, Cefminox, Cefbuperazone, Cefotiam, Loracarbef

Generation 3-

Cefdinir, Ceftriaxone, Ceftazidime, Cefixime, Cefpodoxime, Ceftiofur, Cefotaxime, Ceftizoxime, Cefditoren, Ceftibuten, Cefovecin, Cefdaloxime, Cefcapene, Cefetamet, Cefmenoxime, Cefodizime, Cefpimizole, Cefteram, Ceftiolene, Cefoperazone

Generation 4

Cefepime, Cefiderocol, Cefquinome, Cefclidine, Cefluprenam, Cefoselis, Cefozopran, Cefpirome

Generation 5

Ceftaroline, Ceftolozane, Ceftobiprole, Cefaloram, Cefaparole, Cefcanel, Cefedrolor, Cefempidone, Cefetrizole, Cefivitril, Cefmatilen, Cefmepidium, Cefoxazole, Cefrotil, Cefsumide, Ceftioxide, Cefuracetime

Competitive Advantage of Nectar

1 Expertise and Experience

Nectar has over two decades of experience in the manufacturing and distribution of highquality, cost-effective Cephalosporin and other antibiotics.

2 Marketing and Distribution

Our extensive network of distribution channels, supply chain capabilities, and aggressive marketing strategy gives us a competitive edge in the Cephalosporin market.

3 Innovative Products and Services

Nectar maintains a strong focus on research and development, which has led to the production of many innovative and cost-effective dosage forms, including extended-release formulations and injectables.



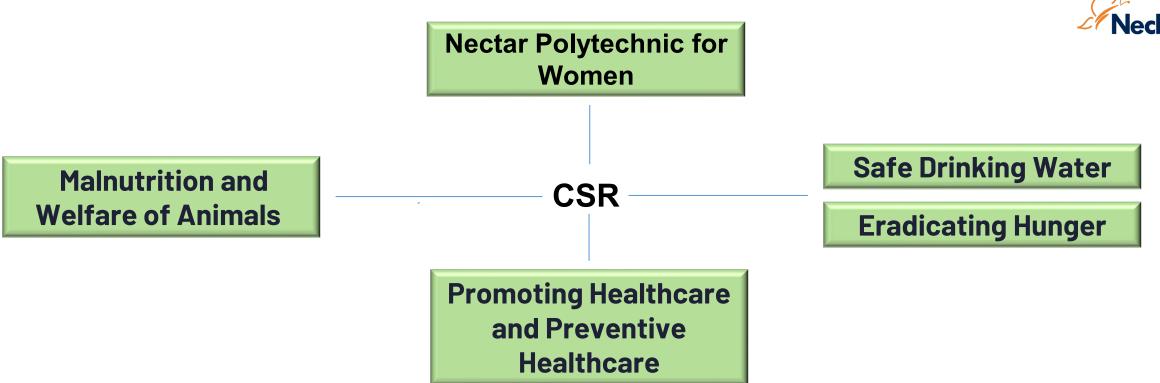
FINANCIALS



Income Statement & Financial Summary

S. No.	Particulars		Quarter Ended			Half Year	
		30-Sep-24	30-Jun-24	30-Sep-23	30-Sep-24	30-Sep-23	31-Mar-24
		Unaudited	Unaudited	Unaudited	Unaudited	Unaudited	Audited
ı	Income from Operations						
	Sales	49,744.73	41,750.91	44,962.85	91,495.64	90,063.12	192,583.19
	Less: GST Recovered	6,956.27	5,866.21	5,167.14	12,822.48	10,855.78	24,174.62
	Revenue from Operations	42,788.46	35,884.70	39,795.71	78,673.16	79,207.34	168,408.57
	Other operating Income	21.33	45.27	0.62	66.60	1.25	154.56
П	Other Income	68.94	55.08	1,060.83	124.02	1,108.14	1,303.00
Ш	Total Income (I + II)	42,878.73	35,985.05	40,857.16	78,863.78	80,316.73	169,866.13
IV	Expenses						
	(a) Cost of Materials consumed	25,388.87	29,698.35	25,615.94	55,087.22	53,981.21	124,244.99
	(b) Purchase of Stock in Trade	-	-	-	-	-	-
	(c) Changes in inventories of finished goods, work-in-progress and stock-in-trade	4,215.53	(5,964.12)	3,162.78	(1,748.59)	2,714.26	(4,020.82)
	(d) Employee benefits expense	2,417.97	2,398.66	2,030.93	4,816.63	3,910.55	8,467.08
	(e) Finance costs	1,980.79	1,997.68	2,051.92	3,978.47	3,814.17	8,714.17
	(f) Depreciation and amortisation expense	1,554.87	1,546.03	1,531.23	3,100.90	3,064.48	6,071.84
	(g) Other expenses	6,454.09	5,816.74	6,300.21	12,270.83	12,362.07	24,561.98
	Total Expenses (IV)	42,012.12	35,493.34	40,693.01	77,505.46	79,846.74	168,039.24
V	Profit before exceptional items and tax (III- IV)	866.61	491.71	164.15	1,358.32	469.99	1,826.89
VII	Profit from ordinary activities before tax (V - VI)	866.61	491.71	164.15	1,358.32	469.99	1,826.89
VIII	Tax Expense						
	(1) Current Tax	-	1	•	-	ı	-
	(2) Deferred Tax	306.72	194.80	62.62	501.52	186.42	1,327.43
IX	Profit for the period from continuing operations (VII-VIII)	559.89	296.91	101.53	856.80	283.57	499.46
	Total Comprehensive Income for the period	559.89	296.91	101.53	856.80	283.57	465.33
Χ	Earnings per Share (EPS) (Equity shares of Re. 1/- each fully paid up)	0.25	0.13	0.05	0.38	0.13	0.22





Established in 2010

Mission: To elevate its status to a center of excellence in Women's technical education by a conscious and consistent enhancement of its performance.

Major Contributions

- Providing free education to girls belonging to BPL families.
- •Impart basic Computer and English education free of cost to each and every girl irrespective of their course. Providing Education in the villages. Helping the students in placements. Helping the students in opening their Boutiques and Parlors. Diploma in Fashion Technology. Diploma in Textile Designing. B.Sc. Fashion Technology. B.Sc. Textile Design



AWARDS AND ACCOLADES



Ranked 412 in Fortune India 500 companies Year 2019



Outstanding Export Performance award in API by Pharmexcil Year 2019



Currently Ranked 419 Amongst Indian Companies by Economic Times Year 2019











National Energy Conservation Award (NECA) Year 2018



National Energy Conservation Award (NECA) Year 2015

