



Dated: 29 July 2024

Ref. No.:01/FA/ISD/Compliance/2024-25

Listing Department
National Stock Exchange of India Limited
'Exchange Plaza', C-1, Block G,
Bandra Kurla Complex, Bandra (E),
Mumbai - 400 051.
Scrip Code - NTPC

Corporate Relationship Department, BSE Limited, Rotunda Building, P J Towers, Dalal Street, Fort, Mumbai - 400 001. Scrip Code - 532555

Sub: Investor Presentation

In terms of Regulation 30 of SEBI (LODR) Regulations, 2015, we hereby submit the Investor Presentation made at the 20th Annual Analysts and Investors Meet of NTPC Limited, held on 29 July 2024.

Yours faithfully,

(Aditya Dar) Executive Director (Finance)



Ensuring Energy Security, Fuelling Nation's Growth

Investor Presentation













Outline of the Presentation



- 1 Company Overview & Sector Outlook
- 2 Key Growth Pointers
- 3 Energy Transition ensuring Energy Security
- 4 Operational Excellence
- 5 Robust Financials















NTPC - Vision, Mission and Core Values





Vision



Mission

To be the World's Leading Power Company, Energizing India's Growth Provide Reliable Power and Related
Solutions in an Economical, Efficient and
Environment friendly manner,
driven by Innovation and Agility

Core Values









M





Integrity

Customer Focus

Organisational Pride Mutual Trust & Respect

Innovation & Learning

Total Quality & Safety













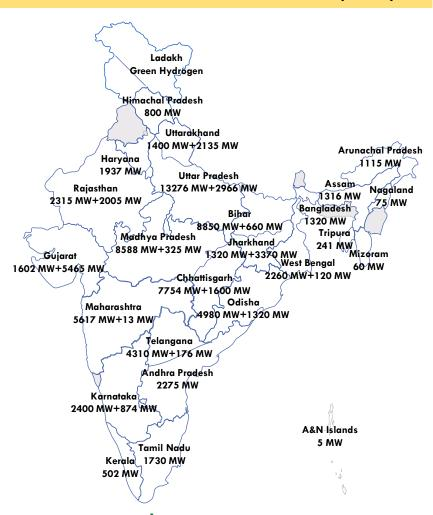




Unparalleled Presence across the Nation



Present + Under Construction Capacity



Maintaining Energy Leadership

Share of Installed Capacity (as on 31 March, 2024)



Share of Electricity Generated (during FY24)



Rest of India : 3,67,332 MW NTPC (Group) : 74,638 MW Rest of India: 1317 BUs NTPC (Group): 422 BUs

Installed Capacity as at 30.06.2024 : 76,048 MW

NTPC Owned	Stations	in MW	Mix %
Coal	27	53,850	70.81%
Gas/Liquid Fuel	7	4, 01 <i>7</i>	5.28%
Hydro	1	800	1.05%
Renewables	1 <i>7</i>	501	0.66%
Sub-total	52	59,168	77.80%
JVs and Subs			
Coal	9	8,344	10.97%
Gas/Liquid Fuel	4	2,494	3.28%
Hydro	8	2,925	3.85%
Renewables	21	3,11 <i>7</i>	4.10%
Sub-total	42	16,880	22.20%
Total	94	76,048	100.00%















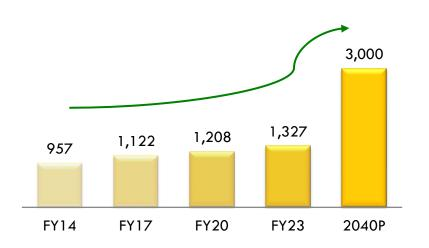
Strong Growth Drivers for Power Sector in India



Demand

- India's GDP is expected to grow significantly on the back of our demographic strength and India becoming a Manufacturing Hub
- India has low per capita consumption of electricity which is expected to rise to 3,000 kWh by 2040

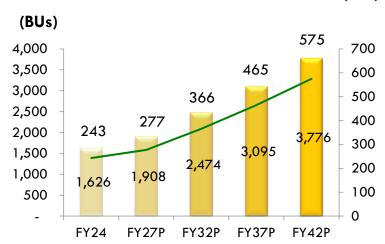
Increasing Per Capita Consumption (kWh/Year)



Supply

- Electricity requirement in India is expected to grow in tandem with GDP growth
- Both peak load demand and energy requirement are expected to rise at a healthy pace

Projected Energy requirement & Peak Load (GW)



















Ensuring Energy Security Fuelling Nation's Growth



Largest Power Generator in India

Installed capacity of 76 GW

Operational Excellence

Consistent lead over All India in PLF
High Availability coupled with Efficiency

130 GW+ Capacity by 2032

4 GW added in FY24, 21 GW under construction & 26 GW under planning



Setting New Records

Highest Profit & Generation in FY24 Highest Realization of ₹1.57 Lakh crore

Commitment on RE Front

Plan to have 60 GW+ RE Capacity by 2032 Visible RE pipeline of 24 GW Leapfrogging on ESG Front

ESG Strategy - Clearly defined KPIs & targets Consistently progressing on all defined KPIs



















Key Growth Pointers



Huge Capacity Addition Lined up



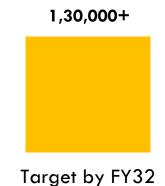
Ensuring
Availability

Water Fuel EC/FC **PPAs** Land

Investment Approval







Snapshot of Projects Under Construction

Fuel Mix	In MW
Coal	9,560
Hydro	2,255
RE	9,214
Total	21,029

Coal Technology	In MW
Ultra Super Critical	8,240
Super Critical	1,320
Total	9,560

Group Mix	In MW
NTPC	7,595
JV/Subs	13,434
Total	21,029



















Visible Growth with Projects under Execution



Conventional Capacity Addition

7 GW in next 3 years

RE Capacity Addition

16 GW in next 3 years

Ensuring Nation's Energy Security

Thermal Ordering of 4.5 GW Further 15.2 GW in next 2 fiscals



Coal Mining

34 MMT in FY24, growth of 48% Produce 25% of own requirement by FY30

FGD Commissioning

54 GW in next 3 years
Estimated Capitalisation - ₹27,000 crore

Expanding CAPEX of NEEPCO & THDC

Likely to execute Non-fossil capacity of 12 GW by FY30 (Estimated Capitalisation ₹75,000 crore)





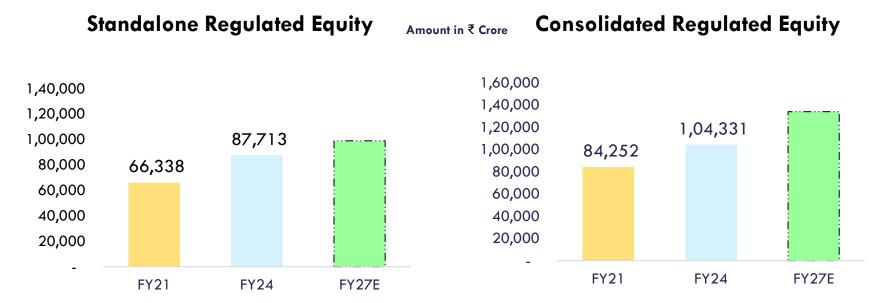







Multiple Revenue Streams





Cumulative RE Capitalisation

Cumulative Investment in Coal Mining



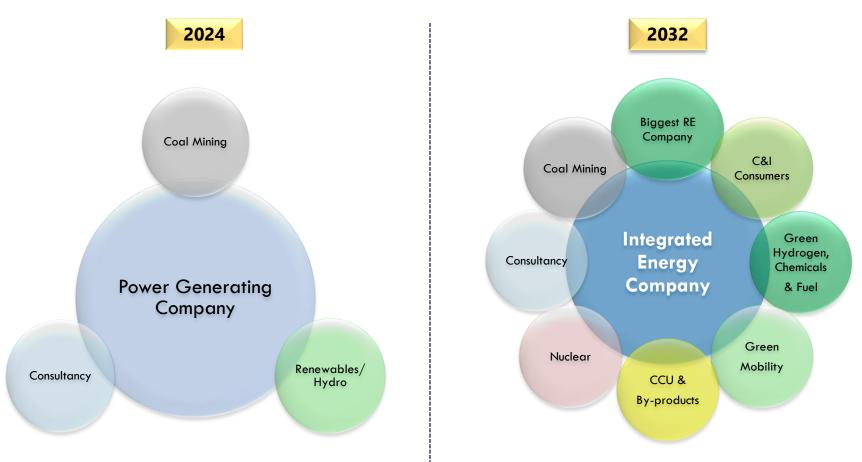


Leading Energy Transition ensuring Energy Security



Spearheading Energy Transition ensuring Energy Security

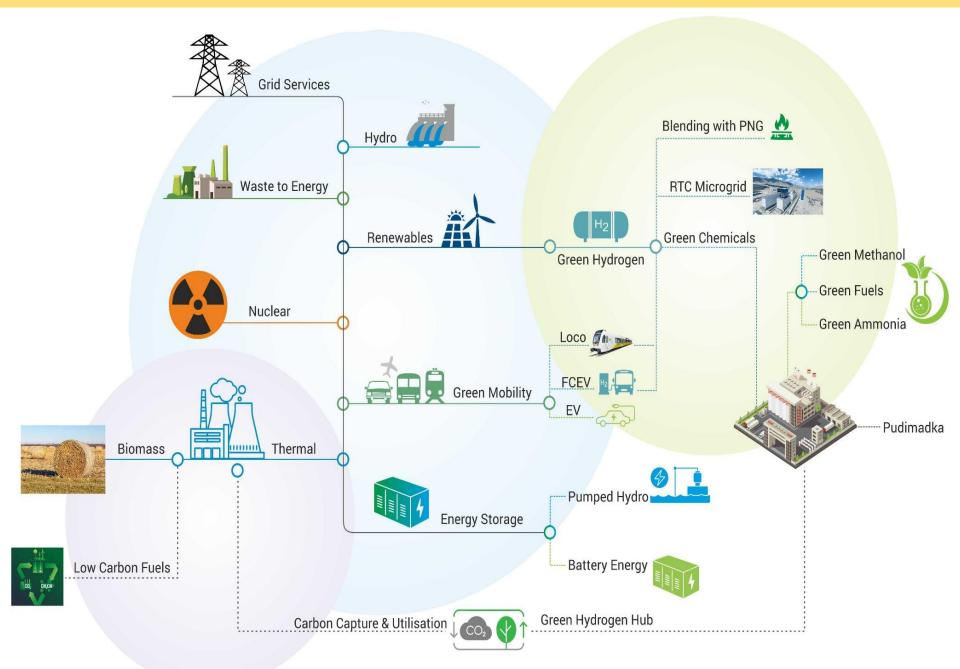




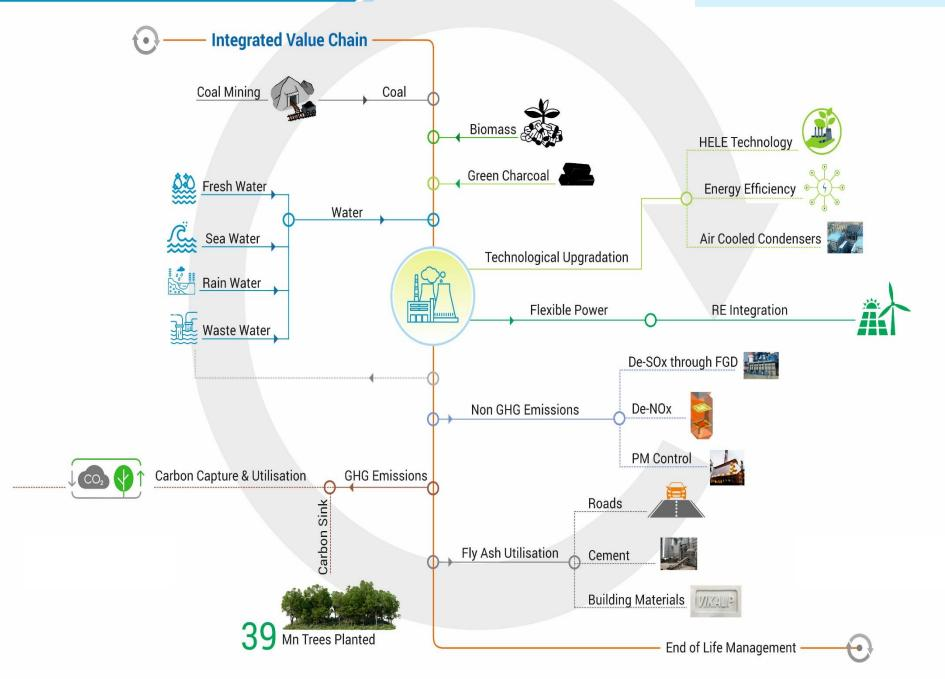
Supplier of Clean, Green and Affordable Power in India and Abroad



Integrated Energy Spectrum - Moving towards Net Zero



Circular Economy



Key Sustainability initiatives





NTPC Brighter Plan 2032

With well-defined KPIs and Targets



UN Energy Compact Goals 2030

8.5% reduction in net energy intensity



Net Zero

Net Zero Townships by next fiscal (Scope 2)



Carbon Sink (~39 Mn. trees planted)

Developing Mega Eco Park at Badarpur



Emission Control

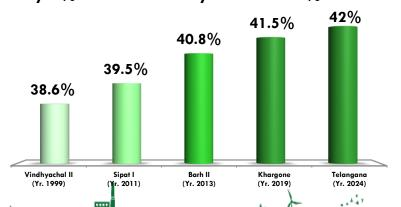
Leading adoption of De-SOx and De-NOx



Bio-Mass Co-firing

Usage of bio-mass pellets in power plants as fuel





CO₂ Emissions avoided (in Million Tn)



NTPC CSR Initiatives - Touching Lives of People



₹255 crore spent on CSR activities during FY24 at Group level Key CSR Activities



Focus areas of NTPC's CSR activities are Health, Sanitation, Safe Drinking Water and Education

NTPC hospitals provide quality care to more than 3,00,000 patients from the community every year

Supported GOI's Swachh Bharat Abhiyan by making available 24,000 toilets in 15,500 schools

Schools in NTPC Townships provide subsidized education to rural community children

GEM program has benefited 10,100 girls with the objective to make them self-reliant and confident

Developing Archery sport from grassroot level

CSR initiatives have touched lives of 16 lakh people in one or the other way, at remote locations



















Operational Excellence



Proven Operational Excellence



Maintaining Leadership

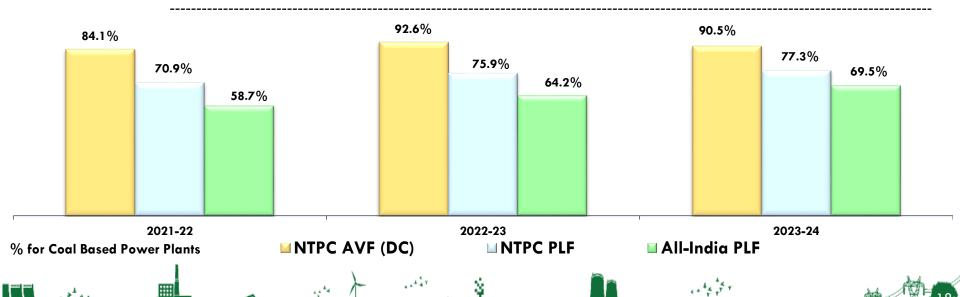
- NTPC Coal Stations achieved PLF of 77.3% in FY24 with a clear lead over All India PLF
- Highest ever Group generation of 422 BUs in FY24, with growth of 6% and further 10% growth in Q1FY25 to 114 BUs

In-depth Monitoring

- Sound maintenance practices & real-time monitoring ensure high availability and efficient operations
- Periodic structured technical audits for identifying and correction of gaps

Safety at Forefront

 Safety is integral to our working, and we have renewed and intensified our focus on safety



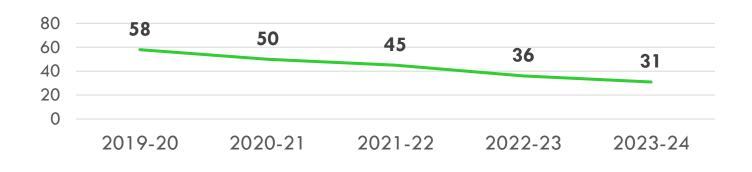
Sustaining Competitive Tariff & Realization



Payment Security

- Regulatory mechanism assures Returns balancing risks and rewards
- TPA agreements in addition to payment security through LC mechanism
- Highest ever realization of more than Rs.1.57 lakh crore during FY24

Trade Receivables (in days)





Long-term Fuel Security - Assured Coal Supply



Long-term FSAs/Other Sources

- Long term Fuel Supply Agreements (FSAs) have been signed with CIL and SCCL for supply of coal
- Coal is also available through bridge linkages, captive mines, e-auction etc.

Single ACQ

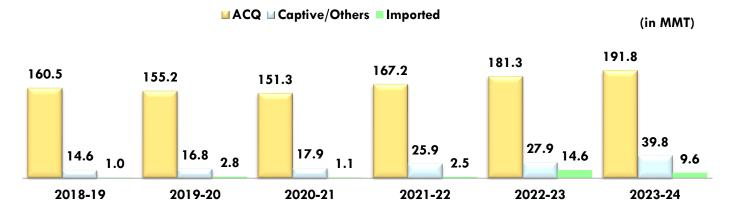
 Rationalized the ACQ for optimum utilization of coal and better stock management at our power plants

Ensuring Logistics/ Coal Import

- 60% of our coal-based capacity is linked by MGR/belt conveyor system to coal mines
- To augment coal stocks, 9.6 MMT of coal imported in FY24

Assured Coal Supply

92% ACQ materialization during FY24



















Coal Mining

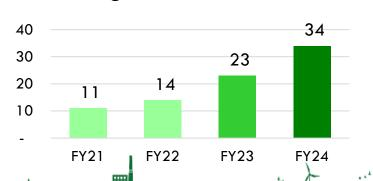


8

Coal Blocks

Coal Blocks	Capacity (MTPA)	Production FY24 (in MT)
Pakri-Barwadih	22	16.3
Dulanga	7	7.0
Talaipalli	25	7.5
Chatti-Bariatu	7	3.3

Remarkable growth in Coal Production



86 MTPA

Peak Mining Capacity

Coal Blocks	Capacity (MTPA)	Production FY24 (in MT)
Kerandari	6	0.2
Badam	3	
Banhardih (PVUNL)	12	Under Development
North Dhadu (NML)	4	20 volopinem

- Achieved annual production of 34 MT in FY24 registering growth of 48% over FY23 production of 23 MT
- Plan to fulfil a minimum of 25% of our coal requirement through captive mines by FY30



New Business Development



Foray into Nuclear Power Sector

- Signed a Supplementary JV Agreement with Nuclear Power Corporation of India for development of Nuclear Power Projects
- Project of 2.8 GW capacity (Approximate Cost 2017 level: ₹42,000 crore) is under active consideration for award
- Exploring Small Modular Reactor technology in collaboration with BARC

Global Footsteps

- 1320 MW thermal power plant commissioned in Bangladesh
- Developing a 50 MW (extendable to 120 MW) solar power project in Sri Lanka
- PMC for implementation of 6620 MW projects in 12 countries of Africa & Latin
 America
- PMC for setting up solar demonstration projects in 10 ISA member countries

Competent Manpower driven by Visionary Management



NTPC HR Vision

To enable our people to be a family of committed world class professionals, making NTPC a learning organization

Leading to Consistent Improvement in Productivity of Manpower

Per Employee	2023-24	2022-23	2021-22
Revenue (₹ in crore)	11.06	11.06	7.90
EBITDA (₹ in crore)	3.13	3.11	2.51
Value Added (₹ in crore)	4.05	3.91	3.07
Generation (in MUs)	24.14	22.71	19.66
MAN-MW Ratio	0.25	0.27	0.28

- NTPC takes pride in its work culture of High-Trust and High-Performance
- Bestowed with the prestigious ATD BEST Award
- Recognized as one of the "Most Preferred Workplaces"
- Certified as a "Top Employer 2024" in India by Brandon Hall Group





Robust Financials



Robust Financials



Particulars (Standalone)	FY24	FY23	Chg. (in %)	Q1FY25	Q1FY24	Chg. (in %)
Revenue from Operations	161985	163770	-1%	44419	39122	14%
Fuel & Energy Purchased	97919	100508	-3%	27352	23863	15%
Gross Profit	64066	63262	1%	17067	15259	12%
Other Income	3722	3955	-6%	634	558	14%
Operating Expenses	20884	20034	4%	4620	3890	19%
EBITDA	46904	47183	-1%	13081	11927	10%
Depreciation	13943	13137	6%	3655	3260	12%
Finance Cost	10251	9979	3%	2649	2515	5%
Exceptional Income	835	-	-	-	-	-
PBT	23545	24067	-2%	6777	6152	10%
Tax	6600	6279	5%	1663	1654	1%
Movement in Reg. Def. Bal.	1134	-591	-292%	-603	-432	40%
Profit for the period	18079	17197	5%	4511	4066	11%
EPS	18.64	17.73	5%	4.65	4.19	11%















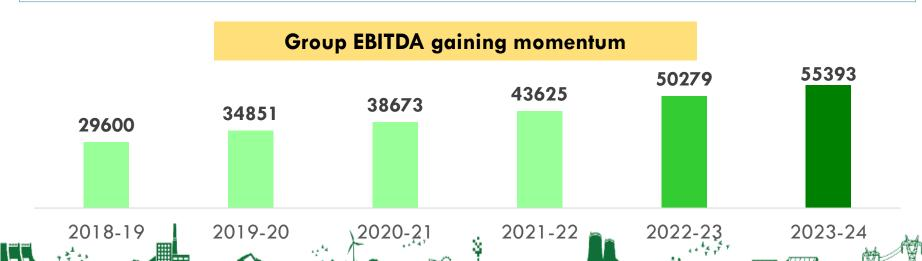


Broadening Group Financials



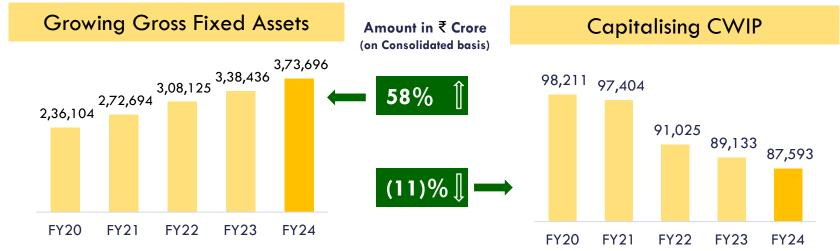
Amount in ₹ Crore

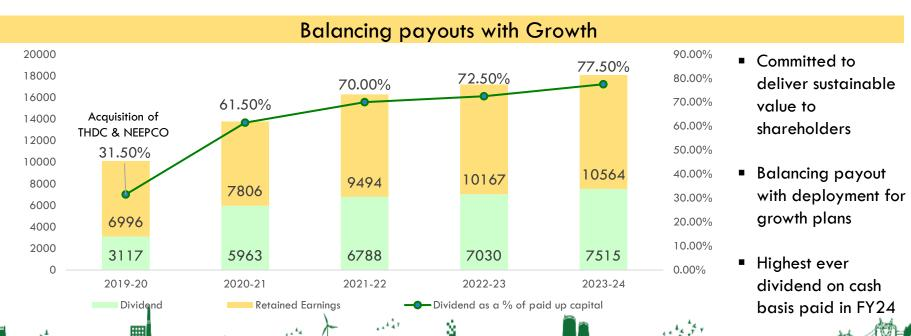
Particulars (Group)	31.03.2024	31.03.2023	Change	Change (in %)
Share of Profit from JVs	1,636	780	856	110%
Profit of subsidiaries	3,897	1,466	2,431	166%
Group Debt	2,35,040	2,21,092	13,948	6%
Group Net Worth	1,65,122	1,50,954	14,168	9%
Group Regulated Equity	1,04,331	94,180	10,151	11%
Group Profit	21,332	17,121	4,211	25%



Walking the Talk - ROE Expansion with Balanced Payouts







NTPC - Leading the Power Sector



Disclaimer

- This presentation is issued by NTPC Limited (the "Company") for general information purposes only and does not constitute any recommendation or form part of any offer or invitation or inducement to sell or issue, or any solicitation of any offer to purchase or subscribe for, any securities of the Company, nor shall it or any part of it or the fact of its distribution form the basis of, or be relied on in connection with, any contract or commitment thereof. This presentation does not solicit any action based on the material contained herein. Nothing in this presentation is intended by the Company to be construed as legal, accounting or tax advice
- This presentation has been prepared by the Company based upon information available in the public domain. This presentation has not been approved and will not be reviewed or approved by any statutory or regulatory authority in India or by any Stock Exchange in India.
- This presentation may include statements which may constitute forward-looking statements relating to the business, financial performance, strategy and results of the Company and/or the industry in which it operates. Forward-looking statements are statements concerning future circumstances and results, and any other statements that are not historical facts, sometimes identified by the words "believes", "expects", "predicts", "intends", "projects", "plans", "estimates", "aims", "foresees", "anticipates", "anticipates", and similar expressions. The forward-looking statements, including those cited from third party sources, contained in this presentation are based on numerous assumptions and are uncertain and subject to risks. A multitude of factors including, but not limited to, changes in demand, competition and technology, can cause actual events, performance or results to differ significantly from any anticipated development. Neither the Company nor its Directors, Promoter, affiliates or advisors or representatives nor any of its or their parent or subsidiary undertakings or any such person's officers or employees gives any assurance that the assumptions underlying such forward-looking statements are free from errors nor do any of them accept any responsibility for the future accuracy of the forecasted developments. Forward-looking statements speak only as of the date of this presentation. The Company expressly disclaims any obligation or undertaking to release any update or revisions to any forward-looking statements in this presentation as a result of any change in expectations or any change in events, conditions, assumptions or circumstances on which these forward-looking statements are based.
- The information contained in these materials has not been independently verified. None of the Company, its Directors, Promoter or affiliates, nor any of its or their respective employees, advisers or representatives or any other person accepts any responsibility or liability whatsoever, whether arising in tort, contract or otherwise, for any errors, omissions or inaccuracies in such information or opinions or for any loss, cost or damage suffered or incurred howsoever arising, directly or indirectly, from any use of this document or its contents or otherwise in connection with this document, and makes no representation or warranty, express or implied, for the contents of this document including its accuracy, fairness, completeness or verification or for any other statement made or purported to be made by or on behalf of any of them, and nothing in this document may be relied upon as a promise or representation in any respect. Past performance is not a guide for future performance. The information contained in this presentation is current and, if not stated otherwise, made as of the date of this presentation. The Company undertakes no obligation to update or revise any information in this presentation as a result of new information, future events or otherwise. Any person or party intending to provide finance or to invest in the securities or businesses of the Company should do so after seeking their own professional advice and after carrying out their own due diligence and conducting their own analysis of the Company and its market position.
- This presentation is strictly confidential and may not be copied or disseminated, in whole or in part, and in any manner or for any purpose. No person is authorized to give any information or to make any representation not contained in or inconsistent with this presentation and if given or made, such information or representation must not be relied upon as having been authorized by any person. Failure to comply with this restriction may constitute a violation of applicable securities laws. Neither this document nor any part or copy of it may be distributed, directly or indirectly, or published in the United States. The distribution of this document in other jurisdictions may be restricted by law and persons in to whose possession this presentation comes should inform themselves about and observe any such restrictions. By reviewing this presentation, you agree to be bound by the foregoing limitations. You further represent and agree that (i) you are located outside the United States and you are permitted under the laws of your jurisdiction to receive this presentation or (ii) you are located in the United States and are a "qualified institutional buyer" (as defined in Rule 1 44A under the Securities Act of 1933, as amended (the "Securities Act").
- This presentation is not an offer to sell or a solicitation of any offer to buy the securities of the Company in the United States or in any other jurisdiction where such offer or sale would be unlawful. Securities may not be offered, sold, resold, pledged, delivered, distributed or transferred, directly or indirectly, into or within the United States absent registration under the Securities Act, except pursuant to an exemption from, or in a transaction not subject to, the registration requirements of the Securities Act and in compliance with the applicable securities laws of any state or other jurisdiction of the United States.

Thank You

