www.nureca.com



Dated-15.05.2024

BSE LIMITED Corporate Relations Department Phiroze Jeejeebhoy Towers Dalal Street, Fort Mumbai-400001 Scrip code: 543264 NATIONAL STOCK EXCHANGE OF INDIA LIMITED Listing Department Exchange Plaza, 5th Floor, Plot no. C/1 G Block, Bandra Kuria Complex, Bandra (E) Mumbai-400051 Scrip Code: NURECA

<u>Subject: Outcome of Board Meeting under Regulation 30 and 33 of SEBI (Listing Obligations and Disclosure Requirements) Regulations, 2015</u>

Dear Sir/Ma'am,

We wish to inform you that the Board of Directors of the Company at the meeting held today i.e. May 15, 2024 (Wednesday) have:

- approved the Audited Financial Results (Standalone and Consolidated) for the quarter and year ended March 31, 2024. A copy of the Audited Financial Results along with Statutory Auditors' Report with unmodified opinion are enclosed herewith.
 A declaration pursuant to Regulation 33(3)(d) of SEBI (Listing Obligations and Disclosure Requirements) Regulations, 2015 regarding unmodified opinion of the Statutory Auditors on the audited financial results for the year ended March 31, 2024 is enclosed herewith.
- 2. approved the re-appointment of M/s Grant Thornton Bharat LLP ("the Firm")as Internal Auditor of the Company for Financial Year 2024-25. Brief profile of the Firm is enclosed as Annexure I.

Annual General Meeting and Book Closure

The 8th Annual General Meeting (AGM) of the Members of the Company will be held on **Thursday**, July 18, 2024 through video conferencing (VC) or other audio visual means (OAVM).

The Register of Members and Share Transfer Books of the Company will be closed from Friday, July 12, 2024 till Wednesday, July 17, 2024 (both days inclusive) for the purpose of Annual General Meeting. Accordingly, the cut-off date, to ascertain the eligibility of members for remote e-voting / e-voting at AGM, will be Thursday, July 11, 2024 i.e. the date prior to the commencement of book closure.



NURECA LIMITED

Correspondence Office : SCO 6-7-8, 1st Floor, Madhya Marg, Sector 9-D, Chandigarh 160009 Registered Office : 101 Office Number, Udyog Bhavan, 1st Floor, Sonawala Lane, Goregaon East, Mumbai City Maharashtra - 400063 The Board Meeting commenced at 9:30 A.M. and concluded 11:30 A.M.

This is for your kind information and records please.

Thanking You,

Yours Sincerely, For Nureca Limited

IN m 0 *

(Chetna Anand) Company Secretary & Compliance Officer

ſ

WWW.	nureca	com
------	--------	-----

٦

			ECA LIMITED			
_	Office Number 101, 1st Floor	Udyog Bhavan Sonawa	a Lane, Goregaon (Eas	t), Mumbai - 400063, N		
_	Chatter and all has the	d Standalana Einensial	Decile for the success			illion, unless otherwise stated)
	Statement of Audite	d Standalone Financial	Quarter ended	and year ended 51 Ma		ar ended
Sr. No.	Particulars	31 March 2024 (Audited) Refer note 3	31 December2023 (Unaudited)	31 March 2023 (Audited) Refer note 3	31 March 2024 (Audited)	31 March 2023 (Audited)
1	Revenue from operations	195.63	223.74	212.17	945.21	1,118.99
2 3	Other income Total income (1+2)	(12.49) 183.14	59.21 282.95	21.53 233.70	105.64 1,050.85	71.65 1,190.64
4	Expenses Purchase of stock-in-trade Changes in inventories of stock-in-trade Employee benefits expense Finance costs Depreciation and amortization expense Other expenses Total expenses	128.17 23.49 29.09 1.71 5.64 62.46 250.56	104.53 66.11 31.05 1.01 5.62 66.33 274.65	98.76 52.43 26.31 1.00 5.35 72.81 256.66	631.90 41.56 115.66 4.60 22.42 267.40 1,083.54	470.82 307.17 155.09 4.31 23.01 339.81 1,300.21
5 6	Profit/ (loss) before income tax (3-4) Tax expense - Current tax - Deferred tax (credit)/ charge	(67.42) (0.46) (22.82)	8.30 11.72 (4.20)	(22.96) 0.41 (5.38)	(32.69) 13.52 (21.79)	(109.57 0.41 (25.76
7	Profit/(loss) after income tax (5-6)	(44.14)	0.78	(17.99)	(24.42)	(84.22
8 A	Other comprehensive income/(loss) (i) Item that will not be reclassified to profit or loss (ii) Income tax relating to items that will not be reclassified to profit or loss	1.10 (0.28)	(0.19) 0.05	(2.21) 0.55	0.52 (0.13)	(0.77
В	 (i) Item that will be reclassified to profit or loss (ii) Income tax relating to items that will be reclassified to profit or loss 	- (?	-	-	2	् इ
	Total other comprehensive income/ (loss) for the period/ year (net of tax)	0.82	(0.14)	(1.66)	0.39	(0.58
9	Total comprehensive income/ (loss) for the period/ year (7+8)	(43.32)	0.64	(19.65)	(24.03)	(84.80
10	Earning/ (loss) per share of Rs. 10 each - Basic and diluted (in rupees) (not annualized)	(4.41)	0.08	(1.80)	(2.44)	(8.42
11	Paid-up equity share capital (Face value of share - Rs.10 each)	100.00	100.00	100.00	100.00	100.0
12	Other equity				1,828.59	1,852.62
	See accompanying notes to the audited standalone financial results					

С Π 0 *


NURECA LIMITED

Correspondence Office : SCO 6-7-8, 1st Floor, Madhya Marg, Sector 9-D, Chandigarh 160009 Registered Office : 101 Office Number, Udyog Bhavan, 1st Floor, Sonawala Lane, Goregaon East, Mumbai City Maharashtra - 400063

www.nureca.com

1

	NURECA LIMITED		
_	Office Number 101, 1st Floor Udyog Bhavan Sonawala Lane, Goregaon (East)		
_	Statement of Standalone Assets and Liabi	(Amount in INR million,	unless otherwise stated)
	Statement of Standalone Assets and Liabi	As at	
Sr. No.	Particulars	31 March 2024	31 March 2023
51.110.		(Audited)	(Audited
	Assets		
1)	Non-current assets		
	Property, plant and equipment	23.90	26.33
	Right-of-use assets	16.92	29.06
	Intangible assets Financial assets	22.51	25.39
	- Investments	30.56	30.56
	- Loans	6.27	2.23
	- Other financial assets	2.92	75.15
	Deferred tax assets (net)	48.78	26.96
			11.10
	Other tax assets (net) Total non-current assets	151.86	226.78
(2)	Current assets		
. /	Inventories	287.58	328.25
	Financial assets		
	- Investments	936.33	590.85
	- Trade receivables	18.10	42.68
	- Cash and cash equivalents	139.60	4.00
	- Bank balances other than cash and cash equivalents	312.42	704.61
	- Other financial assets Other current assets	83.28	40.98
	Other tax assets (net)	114.16	119.33
	Total current assets	1,891.47	<u>9.32</u> 1,840.02
	Total assets (1+2)	2.043.33	2,066,80
(1)	Equity		
	Equity share capital	100.00	100.00
	Other equity	1,828.59	1,852.62
	Total equity	1,928.59	1,952.62
(2)	Non- current liabilities Financial liabilities		
	- Borrowings	3.26	2
	- Lease liabilities	14.79	20.33
	Provisions	9.04	7.6
	Total non-current liabilities	27.09	28.01
(3)	Current liabilities		
	Financial liabilities		
	- Borrowings	0.75	5.
	- Lease liabilities	5.53	12.2
	- Trade payables - total outstanding dues of micro and small enterprises	1.49	1.8
	- total outstanding dues of creditors other than micro and small enterprises	47.63	47.9
	- Other financial liabilities	0.32	47.9
	Other current liabilities	22.33	22.0
	Provisions	1.61	1.9
	Current tax liabilities (net)	7.98	
	Total current liabilities	87,64	86.1
	Total liabilities (2+3)	114.73	114.1
	Total equity and liabilities (1+2+3)	2,043.33	2,066.8
	עינמו כקשוני מום וומטוונוכס (דיביס)	2,043.33	2,000.0



NURECA LIMITED

Correspondence Office : SCO 6-7-8, 1st Floor, Madhya Marg, Sector 9-D, Chandigarh 160009 Registered Office : 101 Office Number, Udyog Bhavan, 1st Floor, Sonawala Lane, Goregaon East, .Mumbai City Maharashtra - 400063

www.nureca.com

	NURECA LIMITED		
	Office Number 101, 1st Floor Udyog Bhavan Sonawala Lane, Goregaon	(East), Mumbai - 400063, Maharashtra, India	
		(Amount in INR million,	unless otherwise stated
	Statement of Standalone Cash	Flow For th	10
		Year ended	Year ende
Sr. No.	Particulars	31 March 2024 (Audited)	31 March 202 (Audited
	Cash flows from operating activities		
	Loss before tax for the period	(32.69)	(109.57
	Adjustments for:		
	Depreciation and amortization expense	22.42	23.0
	ncome on unwinding of security deposits	(0.13)	(0.0)
	Jnrealized foreign exchange (gain)	(0.01) 4.60	(0.03
	inance costs	1.27	4.3
	Provision for doubtful advance	1.27	3.24
	nterest income	(39.42)	(42.69
	Derivative measured at FVTPL	0.20	
F	air value changes and net gain/loss on investment	(58.68)	(24.44
C	Operating cash flows before working capital changes	(102.44)	(145.93
	Working capital adjustments		
	Decrease in inventories	40.67	303.41
	Decrease/(increase) in trade receivables	23.31	(13.79
	Decrease)/ increase in trade payables	(0.71)	2.80
	Increase)/ decrease in other assets	(7.50)	31.15
	ncrease/ (decrease) in other current liabilities	0.30	(18.88
	ncrease in provisions	1.51	3.00
	Cash (used in)/ generated from operating activities income tax refunded/ (paid) net	(44.86)	161.88
	Net cash (used in) generated from operating activities	14.89 (29.97)	(41.37
	ver cash (used in) generated from operating activities	(29,97)	120.51
	Cash flows from investing activities		
	Purchase of property, plant and equipment	(4.97)	(2.35
	nterest income received	97.47	12.74
	nvestment in subsidiaries	(2 040 20)	(17.50
	Purchase of investment	(2,040.20) 1,753.46	(424.8)
	Proceeds from sale of investment Loan given to subsidiary	(8.74)	190.28
	Repayment of loan by subsidiary	4.70	(2.2.
	Mark to market losses on derivative contract	0.20	
	Fixed deposits matured (Net)	376.44	60.80
	Net cash generated/ (used in) investing activities	178.36	(183.01
	Cash flows from financing activities		
	Payment of lease liabilities (Prinicipal)	(12.22)	(10.75
	Payment of lease liabilities (Interest)	(2.31)	(3.20
	nterest paid	(2.27)	(1.0
F	Proceed of non-current borrowings	4.30	- 1 b y
	Repayment) from non current borrowings	(0.29)	
(C) 1	Net cash used in financing activities	(12,79)	(15,00
	Net increase/ (decrease) in cash and cash equivalents	135,60	(77.57
	Cash and cash equivalents at the beginning of the year	4.00	81.5
C	Cash and cash equivalents at the end of the period	139.60	4.00
	Components of cash and cash equivalents		
	Cash on hand		÷.
	Balances with banks:		
	In current accounts	12.10	4.0
	Fixed deposits with original maturity up to three months	127.50 139.60	4.00
11	Fotal cash and cash equivalents	139.60	4.0






NURECA LIMITED

Correspondence Office : SCO 6-7-8, 1st Floor, Madhya Marg, Sector 9-D, Chandigarh 160009 Registered Office : 101 Office Number, Udyog Bhavan, 1st Floor, Sonawala Lane, Goregaon East, Mumbai City Maharashtra - 400063



www.nureca.com



NURECA LIMITED

Correspondence Office : SCO 6-7-8, 1st Floor, Madhya Marg, Sector 9-D, Chandigarh 160009 Registered Office : 101 Office Number, Udyog Bhavan, 1st Floor, Sonawala Lane, Goregaon East, Mumbai City Maharashtra - 400063

Chartered Accountants

Building No. 10, 12th Floor, Tower-C DLF Cyber City, Phase - II Gurugram - 122 002, India Tel: +91 124 719 1000 Fax: +91 124 235 8613

Independent Auditor's Report

To the Board of Directors of Nureca Limited

Report on the audit of the Standalone Annual Financial Results

Opinion

We have audited the accompanying standalone annual financial results of Nureca Limited (hereinafter referred to as the "Company") for the year ended 31 March 2024, attached herewith, being submitted by the Company pursuant to the requirement of Regulation 33 of the Securities and Exchange Board of India (Listing Obligations and Disclosure Requirements) Regulations, 2015, as amended ("Listing Regulations").

In our opinion and to the best of our information and according to the explanations given to us, the aforesaid standalone annual financial results:

- a. are presented in accordance with the requirements of Regulation 33 of the Listing Regulations in this regard; and
- b. give a true and fair view in conformity with the recognition and measurement principles laid down in the applicable Indian Accounting Standards, and other accounting principles generally accepted in India, of the net loss and other comprehensive income and other financial information for the year ended 31 March 2024.

Basis for Opinion

We conducted our audit in accordance with the Standards on Auditing ("SAs") specified under section 143(10) of the Companies Act, 2013 ("the Act"). Our responsibilities under those SAs are further described in the *Auditor's Responsibilities for the Audit of the Standalone Annual Financial Results* section of our report. We are independent of the Company, in accordance with the Code of Ethics issued by the Institute of Chartered Accountants of India together with the ethical requirements that are relevant to our audit of the financial statements under the provisions of the Act, and the Rules thereunder, and we have fulfilled our other ethical responsibilities in accordance with these requirements and the Code of Ethics. We believe that the audit evidence obtained by us, is sufficient and appropriate to provide a basis for our opinion on the standalone annual financial results.

Management's and Board of Directors' Responsibilities for the Standalone Annual Financial Results

These standalone annual financial results have been prepared on the basis of the standalone annual financial statements.

The Company's Management and the Board of Directors are responsible for the preparation and presentation of these standalone annual financial results that give a true and fair view of the net profit/ loss and other comprehensive income and other financial information in accordance with the recognition and measurement principles laid down in Indian Accounting Standards prescribed under Section 133 of the Act and other accounting principles generally accepted in India and in compliance with Regulation 33 of the Listing Regulations. This responsibility also includes maintenance of adequate accounting records in accordance with the provisions of the Act for safeguarding of the assets of the Company and for preventing and detecting frauds and other irregularities; selection and application of appropriate accounting policies; making judgments and estimates that are reasonable and prudent; and the design, implementation and maintenance of adequate internal financial controls, that were operating effectively for ensuring accuracy and completeness of the accounting records, relevant to the preparation and

Registered Office:

B S R & Co. (a partnership firm with Registration No. BA61223) converted into B S R & Co. LLP (a Limited Liability Partnership with LLP Registration No. AAB-8181) with effect from October 14, 2013 14th Floor, Central B Wing and North C Wing, Nesco IT Park 4, Nesco Center, Westem Express Highway, Goregaon (East), Mumbai - 400063 Page 1 of 3

B S R & Co. LLP

Independent Auditor's Report (Continued)

Nureca Limited

presentation of the standalone annual financial results that give a true and fair view and are free from material misstatement, whether due to fraud or error.

In preparing the standalone annual financial results, the Management and the Board of Directors are responsible for assessing the Company's ability to continue as a going concern, disclosing, as applicable, matters related to going concern and using the going concern basis of accounting unless the Board of Directors either intends to liquidate the Company or to cease operations, or has no realistic alternative but to do so.

The Board of Directors are responsible for overseeing the Company's financial reporting process.

Auditor's Responsibilities for the Audit of the Standalone Annual Financial Results

Our objectives are to obtain reasonable assurance about whether the standalone annual financial results as a whole are free from material misstatement, whether due to fraud or error, and to issue an auditor's report that includes our opinion. Reasonable assurance is a high level of assurance, but is not a guarantee that an audit conducted in accordance with SAs will always detect a material misstatement when it exists. Misstatements can arise from fraud or error and are considered material if, individually or in the aggregate, they could reasonably be expected to influence the economic decisions of users taken on the basis of these standalone annual financial results.

As part of an audit in accordance with SAs, we exercise professional judgment and maintain professional skepticism throughout the audit. We also:

- Identify and assess the risks of material misstatement of the standalone annual financial results, whether due to fraud or error, design and perform audit procedures responsive to those risks, and obtain audit evidence that is sufficient and appropriate to provide a basis for our opinion. The risk of not detecting a material misstatement resulting from fraud is higher than for one resulting from error, as fraud may involve collusion, forgery, intentional omissions, misrepresentations, or the override of internal control.
- Obtain an understanding of internal control relevant to the audit in order to design audit procedures that are appropriate in the circumstances. Under Section 143(3) (i) of the Act, we are also responsible for expressing our opinion through a separate report on the complete set of financial statements on whether the company has adequate internal financial controls with reference to financial statements in place and the operating effectiveness of such controls.
- Evaluate the appropriateness of accounting policies used and the reasonableness of accounting estimates and related disclosures in the standalone annual financial results made by the Management and Board of Directors.
- Conclude on the appropriateness of the Management and Board of Directors' use of the going concern basis of accounting and, based on the audit evidence obtained, whether a material uncertainty exists related to events or conditions that may cast significant doubt on the appropriateness of this assumption. If we conclude that a material uncertainty exists, we are required to draw attention in our auditor's report to the related disclosures in the standalone annual financial results or, if such disclosures are inadequate, to modify our opinion. Our conclusions are based on the audit evidence obtained up to the date of our auditor's report. However, future events or conditions may cause the Company to cease to continue as a going concern.
- Evaluate the overall presentation, structure and content of the standalone annual financial results, including the disclosures, and whether the standalone annual financial results represent the underlying transactions and events in a manner that achieves fair presentation.

We communicate with those charged with governance regarding, among other matters, the planned scope and timing of the audit and significant audit findings, including any significant deficiencies in internal control that we identify during our audit.

We also provide those charged with governance with a statement that we have complied with relevant ethical requirements regarding independence, and to communicate with them all relationships and other matters that may reasonably be thought to bear on our independence, and where applicable, related safeguards.

Independent Auditor's Report (Continued)

Nureca Limited

Other Matter

a. The standalone annual financial results include the results for the quarter ended 31 March 2024 being the balancing figure between the audited figures in respect of the full financial year and the published unaudited year to date figures up to the third quarter of the current financial year which were subject to limited review by us.

For BSR&Co.LLP

Chartered Accountants Firm's Registration No.:101248W/W-100022

Antrush lied

Ankush Goel Partner Membership No.: 505121 UDIN:24505121BKGXDE3233

Gurugram 15 May 2024



		NURECA LI	IMITED			
	Office Number 101, 1st Floor Udyog Bhav				tra, India	
			eca.com, Website: www : L24304MH2016PLC3			
	Corporate Ide	Inneation Number	. E24504MI120101 EC5	20000		
					nount in INR million, ur	less otherwise stated)
	Statement of Audited Consolidate	ed Financial Result		ear ended 31 March 2024		
		31 March 2024	Quarter ended 31 December 2023	31 March 2023	Year e 31 March 2024	nded 31 March 2023
	Particulars	(Audited)	(Unaudited)	(Audited) Refer	(Audited)	(Audited)
		Refer note 3	(enautrice)	note 3	(Tudited)	(1401100)
1	Revenue from operations	169.70	223.74	212.26	919.28	1,113.23
2	Other income	(12.59)	59.01	21.48	105.14	71.05
3	Total income (1+2)	157.11	282.75	233.74	1,024.42	1,184.28
4	Expenses					
4	Cost of material consumed	10.46	43.96	7.22	97.60	35.18
	Purchase of stock-in-trade	75.04	49.46	80.93	464.70	412.42
	Changes in inventories of stock-in-trade and finished goods	26.31	65.37	55.06	43.85	307.71
	Employee benefits expense	30.68	32.79	27.90	122.01	160.59
	Finance costs	1.79	1.10	1.04	4.89	4.50
	Depreciation and amortization expense	6.00	5.91	5.61	23.62	23.88
	Other expenses	71.55	74.71	75.71	293.19	347.42
	Total expenses	221.83	273.30	253.47	1,049.86	1,291.70
5	Profit/ (loss) before income tax (3-4)	(64.72)	9.45	(19.73)	(25.44)	(107.42)
6	Tax expense	(****)	,	(17776)	()	()
	- Current tax	0.08	12.32	0.96	15.60	1.16
	- Deferred tax (credit)/ charge	(23.34)	(4.52)	(5.39)	(23.10)	(26.08)
7	Profit/ (loss) after income tax (5-6)	(41.46)	1.65	(15.30)	(17.94)	(82.50)
8	Other comprehensive income/(loss)					
A	(i) Item that will not be reclassified to profit or loss	0.93	(0.19)		0.35	(0.77
	(ii) Income tax relating to items that will not be reclassified to profit or loss	(0.25)	0.05	0.55	(0.10)	0.19
В	(i) Item that will be reclassified to profit or loss	(0.00)	(0.00)	(0.03)	(0.03)	(0.09
	(ii) Income tax relating to items that will be reclassified to profit	-	-	- 1	-	-
	or loss					
	Total other comprehensive income/ (loss) for the period/ year	0.68	(0.14)	(1.69)	0.22	(0.67)
	(net of tax)					
		(10.50)		(1 < 00)	(48.80)	(02.15
9	Total comprehensive income/ (loss) for the period/ year (7+8)	(40.78)	1.51	(16.99)	(17.72)	(83.17
10	Fermine/(less) new shore of Dr. 10 t					
10	Earning/ (loss) per share of Rs. 10 each - Basic and diluted (in rupees) (not annualized)	(4.15)	0.16	(1.53)	(1.79)	(8.25
				100.00	100.00	100.00
11	Paid-up equity share capital (Face value of share - Rs.10 each)	100.00	100.00	100.00	100.00	100.00
12	Other equity				1,831.11	1,848.82
	See accompanying notes to the audited consolidated financial results					



NURECA LIMITED

Correspondence Office : SCO 6-7-8, 1st Floor, Madhya Marg, Sector 9-D, Chandigarh 160009 Registered Office : 101 Office Number, Udyog Bhavan, 1st Floor, Sonawala Lane, Goregaon East, Mumbai City Maharashtra - 400063

www.nureca.com

	Statement of Consolidated Assets and Liabilities		
		As at	
Sr. No.	Particulars	31 March 2024	31 March 2
		(Audited)	(Audit
	Assets		
(1)	Non-current assets		
	Property, plant and equipment	31.20	31
	Right-of-use assets	16.92	29
	Intangible assets	22.97	26
	Capital work in progress	2.70	
	Financial assets	1	
	- Other financial assets	2.92	75
	Deferred tax assets (net)	49.02	2'
	Other tax assets (net)		1
	Total non-current assets	125.73	20
(2)	Current assets		
(2)	Inventories	308.51	34
	Financial assets	500.51	54
	- Investments	936.33	59
	- Trade receivables	16.15	4
	- Cash and cash equivalents	140.62	-
	- Bank balances other than cash and cash equivalents	312.42	70
	- Other financial assets	83.28	4
	Other current assets	128.61	12
	Other tax assets (net)		
	Total current assets	1,925.92	1,86
	Total assets (1+2)	2,051.65	2,06
(1)	Equity		
	Equity share capital	100.00	10
	Other equity	1,831.11	1,84
	Total equity	1,931.11	1,94
(2)	Total equity Non- current liabilities	1,931.11	1,94
(2)		1,931.11	1,94
(2)	Non- current liabilities Financial liabilities	3.26	1,94
(2)	Non- current liabilities		
(2)	Non- current liabilities Financial liabilities - Borrowings - Lease liabilities	3.26	2
(2)	Non- current liabilities Financial liabilities - Borrowings	3.26 14.79	2
	Non- current liabilities Financial liabilities - Borrowings - Lease liabilities Provisions	3.26 14.79 9.76	2
(2)	Non- current liabilities Financial liabilities - Borrowings - Lease liabilities Provisions Total non-current liabilities Current liabilities	3.26 14.79 9.76	2
	Non- current liabilities Financial liabilities - Borrowings - Lease liabilities Provisions Total non-current liabilities Current liabilities Financial liabilities	3.26 14.79 9.76 27.81	2
	Non- current liabilities Financial liabilities - Borrowings - Lease liabilities Provisions Total non-current liabilities Current liabilities Financial liabilities - Borrowings	3.26 14.79 9.76 27.81 1.58	2
	Non- current liabilities Financial liabilities - Borrowings - Lease liabilities Provisions Total non-current liabilities Current liabilities Financial liabilities - Borrowings - Lease liabilities	3.26 14.79 9.76 27.81	2
	Non- current liabilities Financial liabilities - Borrowings - Lease liabilities Provisions Total non-current liabilities Current liabilities Financial liabilities - Borrowings - Lease liabilities - Trade payables	3.26 14.79 9.76 27.81 1.58 5.53	2 2 1
	Non- current liabilities Financial liabilities - Borrowings - Lease liabilities Provisions Total non-current liabilities Current liabilities - Financial liabilities - Borrowings - Lease liabilities - Trade payables - total outstanding dues of micro and small enterprises	3.26 14.79 9.76 27.81 1.58 5.53 5.02	2
	Non- current liabilities Financial liabilities - Borrowings - Lease liabilities Provisions Total non-current liabilities Current liabilities Financial liabilities - Borrowings - Lease liabilities - Trade payables - total outstanding dues of micro and small enterprises - total outstanding dues of creditors other than micro and small enterprises	3.26 14.79 9.76 27.81 1.58 5.53 5.02 46.72	2 2 1 4
	Non- current liabilities Financial liabilities - Borrowings - Lease liabilities Provisions Total non-current liabilities Financial liabilities Financial liabilities - Lease liabilities - total outstanding dues of micro and small enterprises - total outstanding dues of creditors other than micro and small enterprises - Other financial liabilities	3.26 14.79 9.76 27.81 1.58 5.53 5.02 46.72 0.62	2
	Non- current liabilities Financial liabilities - Borrowings - Lease liabilities Provisions Total non-current liabilities Financial liabilities Financial liabilities Financial liabilities - Lease liabilities - Lease liabilities - Itale payables - total outstanding dues of micro and small enterprises - total outstanding dues of creditors other than micro and small enterprises - Other financial liabilities Other current liabilities	3.26 14.79 9.76 27.81 1.58 5.53 5.02 46.72 0.62 23.22	2
	Non- current liabilities Financial liabilities - Borrowings - Lease liabilities Provisions Current liabilities Financial liabilities Forowings - Lease liabilities - Borrowings - Lease liabilities - Icase liabilities - Sorrowings - Lease liabilities - Trade payables - total outstanding dues of micro and small enterprises - total outstanding dues of creditors other than micro and small enterprises - Other financial liabilities Other current liabilities Provisions	3.26 14.79 9.76 27.81 1.58 5.53 5.02 46.72 0.62 23.22 1.68	2 2 1 4 2
	Non- current liabilities Financial liabilities - Borrowings - Lease liabilities Provisions Current liabilities Financial liabilities Provisions Current liabilities - Borrowings - Lease liabilities - Borrowings - Lease liabilities - Trade payables - total outstanding dues of micro and small enterprises - total outstanding dues of creditors other than micro and small enterprises - Other financial liabilities Other current liabilities Other current liabilities Other current liabilities Other financial liabilities Other current liabilities Current liabilities Current liabilities	3.26 14.79 9.76 27.81 1.58 5.53 5.02 46.72 0.62 23.22 1.68 8.36	2
	Non- current liabilities Financial liabilities - Borrowings - Lease liabilities Provisions Current liabilities Financial liabilities Forowings - Lease liabilities - Borrowings - Lease liabilities - Icase liabilities - Sorrowings - Lease liabilities - Trade payables - total outstanding dues of micro and small enterprises - total outstanding dues of creditors other than micro and small enterprises - Other financial liabilities Other current liabilities Provisions	3.26 14.79 9.76 27.81 1.58 5.53 5.02 46.72 0.62 23.22 1.68	2
	Non- current liabilities Financial liabilities - Borrowings - Lease liabilities Provisions Current liabilities Financial liabilities Provisions Current liabilities - Borrowings - Lease liabilities - Borrowings - Lease liabilities - Trade payables - total outstanding dues of micro and small enterprises - total outstanding dues of creditors other than micro and small enterprises - Other financial liabilities Other current liabilities Other current liabilities Other current liabilities Other financial liabilities Other current liabilities Current liabilities Current liabilities	3.26 14.79 9.76 27.81 1.58 5.53 5.02 46.72 0.62 23.22 1.68 8.36	2 2 2 1 4 2 2



NURECA LIMITED

Correspondence Office : SCO 6-7-8, 1st Floor, Madhya Marg, Sector 9-D, Chandigarh 160009 Registered Office : 101 Office Number, Udyog Bhavan, 1st Floor, Sonawala Lane, Goregaon East, Mumbai City Maharashtra - 400063

www.nureca.com

	Statement of Consolidated Cash Flow Statement		ess otherwise stat
r. No.	Particulars	Year ended 31 March 2024 (Audited)	Year en 31 March 2 (Audi
	Cash flows from operating activities		
	Loss before tax for the period	(25.44)	(107
	Adjustments for:		
	Depreciation and amortization expense	23.62	23
	Income on unwinding of security deposits	(0.13)	(
	Unrealized foreign exchange (gain)	(0.01)	(
	Finance costs	4.89	
	Expected credit loss on trade receivables	1.02	
	Provision for doubtful advance	0.10	
	Interest income	(38.41)	(4
	Fair value changes and net gain/loss on investment	(58.68)	(2
	Operating cash flows before working capital changes	(93.04)	(14
	Walter		
	Working capital adjustments Decrease in inventories	36.26	28
	Decrease/increase)in trade receivables	27.05	(1
	Increase in trade payables	1.85	()
	(Increase)/ decrease in other assets	(13.45)	2
	Increase/(decrease) in other financial liabilities	0.19	4
	Increase/(decrease) in other current liabilities	0.62	(1
	Increase in provisions	0.02	()
		(39.61)	14
	Cash (used in)/ generated from operating activities	12.49	(4
(A)	Income tax refunded/paid (net) Net cash (used in) generated from operating activities	(27.12)	10
(14)	The case (along in) Benefitter i on obstanting activities		
	Cash flows from investing activities		
	Purchase of property, plant and equipment	(10.86)	
	Interest income received	96.94	
	Purchase of investment	(2,015.52)	(42
	Proceeds from sale of investment	1,728.74	19
	Fixed deposits matured (Net)	376.45	
(B)	Net cash generated/ (used in) investing activities	175.76	(1
	Cash flows from financing activities		
	Payment of lease liabilities (Prinicipal)	(12.22)	(
	Payment of lease liabilities (Interest)	(2.31)	
	Interest paid	(2.51)	
	Proceed of non-current borrowings	4.30	
	Proceeds from current borrowings		
	(Repayment) from non current borrowings	(0.29)	
(C)	Net cash used in financing activities	(13.03)	(
+B+C)	Net increase/ (decrease) in cash and cash equivalents	135.61	(
	Effect of exchange rate fluctuations on cash & cash equivalents held in foreign currency	(0.03)	
	Cash and cash equivalents at the beginning of the year	5.04	
	Cash and cash equivalents at the end of the period	140.62	
	Components of cash and cash equivalents		
	Balances with banks:		
	- In current accounts	13.12	
	- Fixed deposits with original maturity upto three months	127.50	



NURECA LIMITED

Correspondence Office : SCO 6-7-8, 1st Floor, Madhya Marg, Sector 9-D, Chandigarh 160009 Registered Office : 101 Office Number, Udyog Bhavan, 1st Floor, Sonawala Lane, Goregaon East, Mumbai City Maharashtra - 400063



www.nureca.com

Notes to the audited consolidated financial results:

- The above audited consolidated financial results for the year ended 31 March 2024 as reviewed by the Audit Committee, have been approved at the meeting of the Board of Directors 1 held on 15 May 2024. The Audited report of the Statutory Auditors is being filed with the BSE Limited and National Stock Exchange of India Limited. For more details, visit the investor relation section of our website www.nureca.com and financials results at corporate section at www.bseindia.com and www.nseindia.com.
- 2 The business of the Group falls within single line of business i.e. business of home healthcare and wellness products.
- The figures for the last quarter ended March 31, 2024 and the corresponding quarter ended in the previous year, are the balancing figures between audited figures in respect of the full 3 financial year and the published, year to date, figures up to the end of the third quarter of the relevant financial year. Also, the figures up to the end of the third quarter had only been reviewed and not subject to audit.

Place: Chandigarh Date: 15 May 2024



DIN: 00136037

NURECA LIMITED

Correspondence Office : SCO 6-7-8, 1st Floor, Madhya Marg, Sector 9-D, Chandigarh 160009 Registered Office : 101 Office Number, Udyog Bhavan, 1st Floor, Sonawala Lane, Goregaon East, Mumbai City Maharashtra - 400063

Chartered Accountants

Building No. 10, 12th Floor, Tower-C DLF Cyber City, Phase - II Gurugram - 122 002, India Tel: +91 124 719 1000 Fax: +91 124 235 8613

Independent Auditor's Report

To the Board of Directors of Nureca Limited

Report on the audit of the Consolidated Annual Financial Results

Opinion

We have audited the accompanying consolidated annual financial results of Nureca Limited (hereinafter referred to as the "Holding Company") and its subsidiaries (Holding Company and its subsidiaries together referred to as "the Group"), for the year ended 31 March 2024, attached herewith, being submitted by the Holding Company pursuant to the requirement of Regulation 33 of the Securities and Exchange Board of India (Listing Obligations and Disclosure Requirements) Regulations, 2015, as amended ("Listing Regulations").

In our opinion and to the best of our information and according to the explanations given to us and based on the consideration of reports of other auditors on separate audited financial statements of the subsidiaries, the aforesaid consolidated annual financial results:

- a. include the annual financial results of the entities mentioned in Annexure I;
- b. are presented in accordance with the requirements of Regulation 33 of the Listing Regulations in this regard; and
- c. give a true and fair view in conformity with the recognition and measurement principles laid down in the applicable Indian Accounting Standards, and other accounting principles generally accepted in India, of consolidated net loss and other comprehensive income and other financial information of the Group for the year ended 31 March 2024.

Basis for Opinion

We conducted our audit in accordance with the Standards on Auditing ("SAs") specified under section 143(10) of the Companies Act, 2013 ("the Act"). Our responsibilities under those SAs are further described in the *Auditor's Responsibilities for the Audit of the Consolidated Annual Financial Results* section of our report. We are independent of the Group in accordance with the Code of Ethics issued by the Institute of Chartered Accountants of India together with the ethical requirements that are relevant to our audit of the financial statements under the provisions of the Act, and the Rules thereunder, and we have fulfilled our other ethical responsibilities in accordance with these requirements and the Code of Ethics. We believe that the audit evidence obtained by us, along with the consideration of reports of the other auditors referred to in sub paragraph no. a of the "Other Matters" paragraph below, is sufficient and appropriate to provide a basis for our opinion on the consolidated annual financial results.

Management's and Board of Directors' Responsibilities for the Consolidated Annual Financial Results

These consolidated annual financial results have been prepared on the basis of the consolidated annual financial statements.

The Holding Company's Management and the Board of Directors are responsible for the preparation and presentation of these consolidated annual financial results that give a true and fair view of the consolidated net profit/ loss and other comprehensive income and other financial information of the Group in accordance with the recognition and measurement principles laid down in Indian Accounting Standards prescribed under Section 133 of the Act and other accounting principles generally accepted in India and in compliance with Regulation 33 of the Listing Regulations. The respective Management and Board of



Registered Office:

B S R & Co. (a partnership firm with Registration No. BA61223) converted into B S R & Co. LLP (a Limited Liability Partnership with LLP Registration No. AAB-8181) with effect from October 14, 2013 14th Floor, Central B Wing and North C Wing, Nesco IT Park 4, Nesco Center, Western Express Highway, Goregaon (East), Mumbai - 400063 Page 1 of 5

Independent Auditor's Report (Continued)

Nureca Limited

Directors of the companies included in the Group are responsible for maintenance of adequate accounting records in accordance with the provisions of the Act for safeguarding of the assets of each company and for preventing and detecting frauds and other irregularities; selection and application of appropriate accounting policies; making judgments and estimates that are reasonable and prudent; and the design, implementation and maintenance of adequate internal financial controls, that were operating effectively for ensuring accuracy and completeness of the accounting records, relevant to the preparation and presentation of the consolidated annual financial results that give a true and fair view and are free from material misstatement, whether due to fraud or error, which have been used for the purpose of preparation of the consolidated annual financial results by the Management and the Board of Directors of the Holding Company, as aforesaid.

In preparing the consolidated annual financial results, the respective Management and the Board of Directors of the companies included in the Group are responsible for assessing the ability of each company to continue as a going concern, disclosing, as applicable, matters related to going concern and using the going concern basis of accounting unless the respective Board of Directors either intends to liquidate the company or to cease operations, or has no realistic alternative but to do so.

The respective Board of Directors of the companies included in the Group is responsible for overseeing the financial reporting process of each company.

Auditor's Responsibilities for the Audit of the Consolidated Annual Financial Results

Our objectives are to obtain reasonable assurance about whether the consolidated annual financial results as a whole are free from material misstatement, whether due to fraud or error, and to issue an auditor's report that includes our opinion. Reasonable assurance is a high level of assurance, but is not a guarantee that an audit conducted in accordance with SAs will always detect a material misstatement when it exists. Misstatements can arise from fraud or error and are considered material if, individually or in the aggregate, they could reasonably be expected to influence the economic decisions of users taken on the basis of these consolidated annual financial results.

As part of an audit in accordance with SAs, we exercise professional judgment and maintain professional skepticism throughout the audit. We also:

- Identify and assess the risks of material misstatement of the consolidated annual financial results, whether due to fraud or error, design and perform audit procedures responsive to those risks, and obtain audit evidence that is sufficient and appropriate to provide a basis for our opinion. The risk of not detecting a material misstatement resulting from fraud is higher than for one resulting from error, as fraud may involve collusion, forgery, intentional omissions, misrepresentations, or the override of internal control.
- Obtain an understanding of internal control relevant to the audit in order to design audit procedures that are appropriate in the circumstances. Under Section 143(3) (i) of the Act, we are also responsible for expressing our opinion through a separate report on the complete set of financial statements on whether the company has adequate internal financial controls with reference to financial statements in place and the operating effectiveness of such controls.
- Evaluate the appropriateness of accounting policies used and the reasonableness of accounting estimates and related disclosures in the consolidated annual financial results made by the Management and Board of Directors.
- Conclude on the appropriateness of the Management and Board of Directors' use of the going concern basis of accounting and, based on the audit evidence obtained, whether a material uncertainty exists related to events or conditions that may cast significant doubt on the appropriateness of this assumption. If we conclude that a material uncertainty exists, we are required to draw attention in our auditor's report to the related disclosures in the consolidated annual financial results or, if such disclosures are inadequate, to modify our opinion. Our conclusions are based on the audit evidence obtained up to the date of our auditor's report. However, future events or conditions may cause the Group to cease to continue as a going concern.
- Evaluate the overall presentation, structure and content of the consolidated annual financial results, including the disclosures, and whether the consolidated annual financial results represent the underlying transactions and events in a manner that achieves fair presentation.



Independent Auditor's Report (Continued)

Nureca Limited

Obtain sufficient appropriate audit evidence regarding the financial statements of the entities within the Group to express an opinion on the consolidated annual financial results. We are responsible for the direction, supervision and performance of the audit of financial statements of such entity included in the consolidated annual financial results of which we are the independent auditor. For the other entities included in the consolidated annual financial results, which have been audited by other auditors, such other auditors remain responsible for the direction, supervision and performance of the audits carried out by them. We remain solely responsible for our audit opinion. Our responsibilities in this regard are further described in sub paragraph no. a and b of the "Other Matters" paragraph in this audit report.

We communicate with those charged with governance of the Holding Companyannual financial results of which we are the independent auditors regarding, among other matters, the planned scope and timing of the audit and significant audit findings, including any significant deficiencies in internal control that we identify during our audit.

We also provide those charged with governance with a statement that we have complied with relevant ethical rements regarding independence, and to communicate with them all relationships and other matters that may reasonably be thought to bear on our independence, and where applicable, related safeguards.

We also performed procedures in accordance with the circular No CIR/CFD/CMD1/44/2019 issued by the Securities and Exchange Board of India under Regulation 33(8) of the Listing Regulations, to the extent applicable.

Other Matters

a. The consolidated annual financial results include the audited financial results of two subsidiaries, whose financials results reflecttotal assets (before consolidation adjustments) of Rs. 56.85 millions as at 31 March 2024, total revenue (before consolidation adjustments) of Rs. 167.97 millions and total net profit after tax (before consolidation adjustments) of Rs. 10.65 millions and net cash (before consolidation adjustments) of Rs. 10.65 millions and net cash (before consolidation adjustments) of Rs. 10.65 millions and net cash (before consolidation adjustments) of Rs. 10.65 millions and net cash (before consolidation adjustments) of Rs. 10.65 millions and net cash (before consolidated annual financial results, which have been audited by their respective independent auditors. The independent auditor's reports on financial statements of these entities have been furnished to us by the management.

Our opinion on the consolidated annual financial results, in so far as it relates to the amounts and disclosures included in respect of these entities, is based solely on the reports of such auditors and the procedures performed by us are as stated in paragraph above.

Our opinion on the consolidated annual financial results is not modified in respect of the above matter with respect to our reliance on the work done and the reports of the other auditors.

b. The consolidated annual financial results include the unaudited financial results of one subsidiary, whose financial statements reflecttotal assets (before consolidation adjustments) of Rs. 0.74 millions as at 31 March 2024, total revenue (before consolidation adjustments) of Rs. Nil, total net (loss) after tax (before consolidation adjustments) of Rs. (0.94) millions and net cash outflows (before consolidation adjustments) of Rs. (0.02) millions for the year ended on that date, as considered in the consolidated annual financial results. These unaudited financial statements have been furnished to us by the Board of Directors.

Our opinion on the consolidated annual financial results, in so far as it relates to the amounts and disclosures included in respect of this subsidiary, is based solely on such financial information. In our opinion and according to the information and explanations given to us by the Board of Directors, these financial information are not material to the Group.

Our opinion on the consolidated annual financial results is not modified in respect of the above matter with respect to the financial information certified by the Board of Directors.

c. The consolidated annual financial results include the results for the quarter ended 31 March 2024 being the balancing figure between the audited figures in respect of the full financial year and the published unaudited year to date figures up to the third quarter of the current financial year which

Nureca Limited

were subject to limited review by us.

For **B S R & Co. LLP** Chartered Accountants Firm's Registration No.:101248W/W-100022

10

Anbush here

Ankush Goel Partner Membership No.: 505121 UDIN:24505121BKGXDD5594

Gurugarm 15 May 2024

Page 4 of 5

Independent Auditor's Report (Continued) Nureca Limited

Annexure I

List of entities included in consolidated annual financial results.

Sr. No	Name of component	Relationship			
1	Nureca Limited	Holding Company (incorporated in India)			
2	Nureca Technologies Private Limited	Subsidiary Company (incorporated in India)			
3	Nureca Healthcare Private Limited	Subsidiary Company (incorporated in India)			
4	Nureca Inc	Subsidiary Company (incorporated in USA)			



Declaration pursuant to Regulation 33 (3) (d) of the Listing Regulations

I, Naresh Gupta, Chief Financial Officer, hereby declare that the Statutory Auditors of the Company, M/S B S R & Co. LLP, Chartered Accountants (Firm Registration No.101248W/W-100022) have issued unmodified opinion on annual audited Financial Results (Standalone and Consolidated) of the Company, for the Financial Year ended 31st March 2024, which have been approved by the Board of Directors of the Company at the meeting held today i.e May 15, 2024.

(NARESH GUPTA)

Chief Financial Officer Dated: 15/05/2024

CALIA 2 m *

NURECA LIMITED

Correspondence Office : SCO 6-7-8, 1st Floor, Madhya Marg, Sector 9-D, Chandigarh 160009 Registered Office : 101 Office Number, Udyog Bhavan, 1st Floor, Sonawala Lane, Goregaon East, Mumbai City Maharashtra - 400063



Helping shape a Vibrant Bharat

Grant Thornton Bharat







About Grant Thornton





2 ©2023 Grant Thornton Bharat LLP. All rights reserved.

We are a truly global organization

Local fee, global team

With 68,000 people in over 145 markets, we are a truly global organization. However big your organization or however international the challenges you face, we have the resources to match. We have member firms in over 145 markets worldwide. We are ranked one of the top six firms in 88 markets around the world and we're well established in all major business centers and emerging markets



6500+ people | 15 offices | 82% Net Promotor Score in FY22| Member firm within Grant Thornton International

Presence in 13 major cities of India Delhi, Bengaluru, Chandigarh, Chennai, Dehradun, Gurgaon, Hyderabad, Ahmedabad, Kochi, Kolkata, Mumbai, Noida and Pune







We are a Firm driven by Culture, for our people and our clients



NPS rating of 82% overall

Client Satisfaction Index 9.1

Client Experience Index 9.0

eNPS rating of 74% overall Our iconic people experience measure – true reflection of our firm's distinctive culture and 'People First' ideology

A strong reputation for excellence in leadership

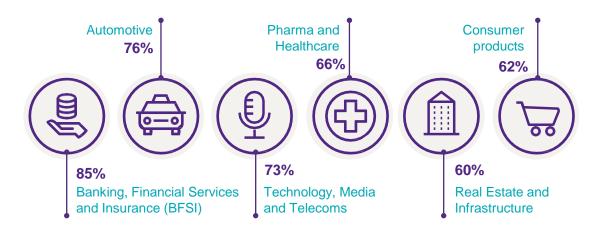
Our brand is recognised the world over Our reputation within the industry is your assurance of quality and integrity. Our position on global public policy groups means that we can see what's coming over the horizon so our people and our clients are right on top of key industry developments.





Our sector and corridor specialisation

Grant Thornton has a sector-focused approach to working with a diverse set of clients and focused programmes in 6 key sectors. We have a deep understanding of these sectors, including emerging trends, challenges, disruptions and issues faced by the companies we serve in these sectors.



Note: The percentage figures indicate our coverage of the sectors and are based on S&P sectoral indices of companies from the Bombay Stock Exchange (BSE). They reflect the percentage of total market capitalisation in the sector served by Grant Thornton and its member firms 2020 onwards. S&P sectoral indices composition and market capitalisation data as on 30 November 2022.



📀 Grant Thornton

7 ©2023 Grant Thornton Bharat LLP. All rights reserved.

Supporting your growth through our solutions

We constantly pursue new ideas and embrace a culture of curiosity, agility and innovation. We deliver the greatest value by collaborating across services to create innovative, tailored solutions to meet clients' complex challenges.



Assurance

We deliver tailor-made assurance services accentuated by impeccable quality:

Attest services

Risk Advisory

IT risk

Our Risk Advisory services focus on key areas of risk to organisations:

- Governance, Risk and Operations (GRO)
- Corporate intelligence Cvber security
- Forensic
 - Anti-money laundering

Tax

We develop bespoke tax compliance and planning strategies and help minimise taxation-related challenges:

- Direct tax services
- US tax
- Indirect tax services
- Transfer pricing

- Global mobility services
- Transaction tax



Growth

We offer a bouquet of fully integrated strategic advisory services:

Valuations

• Mergers and acquisitions

Due diligence



We specialise in delivering robust compliance services to government departments, local authorities and government agencies:

- Strategy
- Programme management
- Impact assessment
- Performance management

dGTL and Tech Advisory



We offer a fresh perspective to our clients by re-imagining their businesses and services in the digital era:

- Digital transformation
- IT advisorv
- Information management and analytics
- Blockchain advisorv

Sports, urban

development

Robotic Process Automation (RPA)

Infrastructure, agriculture, skills

ERP Implementation



Supporting your growth through our solutions

Recovery and Reorganisation (R&R)

We have significant experience in advising clients on all aspects of buying or investing in stressed businesses:

Debt advisory

- Insolvency services
- Independent Business Review (IBR)
- Asset tracing

CFO Services

We enable CFOs create value for their business by providing a comprehensive suite of customised services that help them manage their finance function efficiently and effectively. We leverage cutting-edge technology platforms to design a robust financial and compliance framework. Our services cover all aspects of finance function and include:

- Financial reporting advisory services
- services

services

services

Global people solutions

Corporate and labour law

Fund accounting and reporting

- Back office operations, shared services
- and process outsourcing
- Global compliance and reporting



<u>[</u>]

-AN

Private Client Services

The success of family-owned businesses is built on trust, transparency, and good governance. Grant Thornton Bharat helps private clients and family offices to preserve legacy while creating value and achieving growth.

- Family office establishment
- Portfolio structuring
- Preparation for IPO

- Investment charters and governance
- Risk mitigation
- Succession planning

- Overseas residency
- Estate planning
- Family office compliance technology



We provide consulting services to corporates, corporate foundations,

NGOs, and multi/ bi-lateral development organisations. Our services

- Project management and
- monitoring
- Sustainability reporting and assurance
- · Integrated reporting and non-
- financial assurance

Global D

include:

=

Global Delivery

investment

CSR advisory

We are engaged in global delivery projects and provide research and analytics support to Grant Thornton member firms across the world:

- Supporting global delivery platforms in India
- Developing the delivery model
 - Identifying and onboarding talent

Social and Sustainability Advisory

Environment, Social &

Governance (ESG) advisory

Research and assessments.

Grant audits and governance

including social return on

- Providing infrastructure support
- Liaising with member firms on legal formalities
- Providing oversight and escalation support



Thank you!

Contact us



Scan QR code to view list of our offices www.grantthornton.in

For more information or for any queries, write to us at GTBharat@in.gt.com

© 2023 Grant Thornton Bharat LLP. All rights reserved.

"Grant Thornton Bharat" means Grant Thornton Advisory Private Limited, the sole member firm of Grant Thornton International Limited (UK) in India, and those legal entities which are its related parties as defined by the Companies Act, 2013, including Grant Thornton Bharat LLP.

Grant Thornton Bharat LLP, formerly Grant Thornton India LLP, is registered with limited liability with identity number AAA-7677 and has its registered office at L-41 Connaught Circus, New Delhi, 110001. References to Grant Thornton are to Grant Thornton International Ltd. (Grant Thornton International) or its member firms. Grant Thornton International and the member firms are not a worldwide partnership. Services are delivered independently by the member firms.