



Date: 4th March, 2024

AX1/ISD/STEX/126/2023-24

The General Manager	The Vice President
Department of Corporate Services,	Listing Department,
BSE Ltd.,	National Stock Exchange of India Ltd.,
P.J Towers,	Exchange Plaza,
Dalal Street, Fort,	Bandra Kurla Complex,
Mumbai-400 001	Bandra (East), Mumbai-400 051
BSE Scrip Code: 532525	NSE Scrip Code: MAHABANK

Dear Sir / Madam,

Sub: Schedule of Analyst/ Institutional Investor Meet of Bank of Maharashtra

The Exchange is hereby informed that the Bank will be participating in meeting prospective investors from 07.03.2024 to 15.03.2024.

Please note that no unpublished price sensitive information is proposed to be shared during the meeting(s). A copy of the investor presentation is enclosed. The same is also available on the website of the Bank at www.bankofmaharashtra.in.

Note: The dates of the Analyst/ Institutional Investor Meet are subject to change. Changes may happen due to exigencies on the part of investors/ Bank.

The above is submitted in compliance of disclosure of material event / information under Regulation 30 and other applicable provisions of the Securities and Exchange Board of India (Listing Obligations and Disclosure Requirements) Regulations 2015, as amended read with corresponding circulars and notifications issued thereunder.

Thanking you.

Yours faithfully,

For Bank of Maharashtra

(Nehal Rawat)
Company Secretary & Compliance Officer

Encl: Investor Presentation



एक परिवार एक बैंक

*INVESTOR*PRESENTATION



⊗ € © ® ® Ø ® /mahabank

www.bankofmaharashtra.in

Disclaimer



This presentation has been prepared for general information purposes in respect of Bank of Maharashtra ("Bank") together with its subsidiary and associate, as applicable (together, with the Bank, the "Group") only, without regard to any specific objectives, suitability, financial situations and needs of any particular person and does not constitute any recommendation or form part of any offer or invitation, directly or indirectly, in any manner, or inducement to sell or issue, or any solicitation of any offer to purchase or subscribe for, any securities of the Bank in any jurisdiction, nor shall it or any part of it or the fact of its distribution form the basis of, or be relied on in connection with, any contract or commitment therefor. This presentation does not solicit any action based on the material contained herein. Nothing in this presentation is intended by the Group to be construed as legal, accounting or tax advice.

This presentation has not been approved and will not or may not be reviewed or approved by any statutory or regulatory authority in India or by any Stock Exchange in India.

This presentation contains certain forward-looking statements relating to the business, financial performance, strategy and results of the Group and/or the industry in which it operates. Forward-looking statements are statements concerning future circumstances and results, and any other statements that are not historical facts, sometimes identified by the words including, without limitation "believes", "expects", "predicts", "intends", "projects", "plans", "estimates", "aims", "foresees", "anticipates", "targets", and similar expressions. The forward-looking statements, including those cited from third party sources, contained in this presentation are based on numerous assumptions and are uncertain and subject to risks. A multitude of factors including, but not limited to, changes in demand, competition and technology, can cause actual events, performance or results to differ significantly from any anticipated development. Neither the Group nor its affiliates or advisors or representatives nor any of its or their parent or subsidiary undertakings or any such person's officers or employees guarantees that the assumptions underlying such forward-looking statements are free from errors nor does either accept any responsibility for the future accuracy of the forward-looking statements contained in this presentation or the actual occurrence of the forecasted developments. Forward-looking statements speak only as of the date of this presentation and are not guarantees of future performance. As a result, the Group expressly disclaims any obligation or undertaking to release any update or revisions to any forward-looking statements in this presentation as a result of any change in expectations or any change in events, conditions, assumptions or circumstances on which these forward-looking statements are based. Given these uncertainties and other factors, viewers of this presentation are cautioned not to place undue reliance on these forward-looking statements. Certain numbers in these presentations and materials have b

The information contained in these presentations and materials are only current as of the dates specified herein and have not been independently verified. None of the Group, its directors, promoter or affiliates, nor any of its or their respective employees, advisers or representatives or any other person accepts any responsibility or liability whatsoever, whether arising in tort, contract or otherwise, for any errors, omissions or inaccuracies in such information or opinions or for any loss, cost or damage suffered or incurred howsoever arising, directly or indirectly, from any use of this presentation or its contents or otherwise in connection with this presentation, and makes no representation or warranty, express or implied, for the contents of this presentation including its accuracy, fairness, completeness or verification or for any other statement made or purported to be made by any of them, or on behalf of them, and nothing in this presentation or at this presentation shall be relied upon as a promise or representation in this respect, whether as to the past or the future. Past performance is not a guide for future performance. The information contained in this presentation is current, and if not stated otherwise, made as of the date of this presentation. The Group undertakes no obligation to update or revise any information in this presentation as a result of new information, future events or otherwise. Any person/ party intending to provide finance/ invest in the shares/ businesses of the Group shall do so after seeking their own professional advice and after carrying out their own due diligence procedure to ensure that they are making an informed decision.

Disclaimer



This presentation includes certain industry data and projections that have been obtained from industry publications and surveys. Industry publications and surveys and forecasts generally state that the information contained therein has been obtained from sources believed to be reliable, but there is no assurance that the information is accurate or complete. Neither the Bank nor any of its advisors or representatives have independently verified any of the data from third-party sources or ascertained the underlying economic assumptions relied upon therein. All industry data and projections contained in this presentation are based on data obtained from the sources cited and involve significant elements of subjective judgment and analysis, which may or may not be correct. For the reasons mentioned above, you should not rely in any way on any of the projections contained in this presentation for any purpose

This presentation is not a prospectus, a statement in lieu of a prospectus, an offering circular, an advertisement or an offer document under the Companies Act, 2013, as amended, the Securities and Exchange Board of India (Issue of Capital and Disclosure Requirements) Regulations, 2018, as amended, or any other applicable law in India

This presentation is strictly confidential and may not be copied or disseminated, reproduced, re-circulated, re-distributed, published or advertised in any media, website or otherwise, in whole or in part, and in any manner or for any purpose. Any unauthorized use, disclosure or public dissemination of information contained herein is prohibited. No person is authorized to give any information or to make any representation not contained in or inconsistent with this presentation and if given or made, such information or representation must not be relied upon as having been authorized by any person. Failure to comply with this restriction may constitute a violation of the applicable securities laws. Neither this document nor any part or copy of it may be distributed, directly or indirectly, in the United States. The distribution of this document in certain jurisdictions may be restricted by law and persons into whose possession this presentation comes should inform themselves about and observe any such restrictions. Accordingly, any persons in possession of this document should inform themselves about and observe any such restrictions. By reviewing this presentation, you agree to be bound by the foregoing limitations. You further represent and agree that you are located outside the United States and you are permitted under the laws of your jurisdiction to receive this presentation. You may not repackage or sell the presentation. Information contained in a presentation hosted or promoted by the Group is provided "as is" without warranty of any kind, either expressed or implied, including any warranty of fitness for a particular purpose

This presentation has been prepared for publication in India and may not be released in the United States. This presentation is not an offer to sell or a solicitation of any offer to buy the securities of the Bank in the United States or in any other jurisdiction where such offer or sale would be unlawful. Securities may not be offered, sold, resold, pledged, delivered, distributed or transferred in to or within the United States absent registration under the United States Securities Act of 1933, as amended (the "Securities Act"), except pursuant to an exemption from, or in a transaction not subject to, the registration requirements of the Securities Act and in compliance with any applicable securities laws of any state or other jurisdiction of the United States. Any public offering of securities to be made in the United States will be made by means of a prospectus that may be obtained from the issuer and that will contain detailed information about the issuer and management, as well as financial statements. The Bank will not and does not intend to register any present or proposed offering in the United States.

The distribution of these materials in certain jurisdictions may be restricted by law and persons into whose possession these materials come should inform themselves about and observe any such restrictions.

This presentation is for general information purposes only, without regards to any specific objectives, financial situations or informational needs of any particular person. The Bank may alter, modify or otherwise change in any manner the content of this presentation, without obligation to notify any person of such change or changes.

By accessing this presentation, you accept this disclaimer and any claims arising out of or in connection with this presentation shall be governed by the laws of India and only the courts in the concerned state in India and no other courts shall have jurisdiction over the same

Table of Contents



1	Bank of Maharashtra Overview	6
2	Key Financial Highlights	9
3	Key Growth Strategies	34
4	Annexures	36

Abbreviations



Abbreviation	Meaning Meaning
AFS	Available for Sale
CASA	Current Account & Savings Account
CRAR	Capital to Risk Weighted Asset Ratio
GNPA	Gross Non-Performing Asset
HFT	Held for Trading
LCR	Liquidity Coverage Ratio
LAD	Loan against Deposit
LAP	Loan against Property
NII	Net Interest Income
NNPA	Net Non-Performing Asset
NSFR	Net Stable Funding Ratio
PCR	Provision Coverage Ratio
PPOP	Pre Provision Operating Profit
RAM	Retail, Agri & MSME
ROA	Return on Asset
ROE	Return on Equity
RWA	Risk Weighted Asset
SLR	Statutory Liquidity Ratio
TWO	Technically Written Off

Bank of Maharashtra – An Overview



Brief Snapshot

- Founded in 1935, Bank of Maharashtra ("BoM") has a legacy of more than 88 years
- ❖ BoM has a customer base of approximately 3 Crore as of Dec`23
- Offers diversified products & services to Retail, Wholesale, Small and Medium enterprises, and agriculture customers
- Wide distribution network comprising 2,466 full-service domestic outlets including 65 fixed customer service points, with 47% in Maharashtra. It also has 2,325 ATMs& 3,494 Business Correspondents as of Dec`23
- ❖ BoM has 13,474 employees across verticals as on Dec`23

Credit Rating

Long Term Ratings (Tier II Bonds)

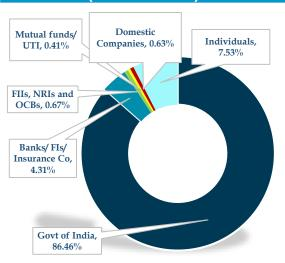
Rating Agency: CARE/ INFOMERICS / ACUITE Rating: AA+ (Stable)

> Rating Agency: ICRA Rating: AA (Positive)

Short Term Ratings

Rating Agency: CRISIL Rating: A1+

Shareholding Pattern (As of Dec`23)



Bank of Maharashtra statistics (As of Dec`23)

Gross
Advances:
₹ 1,88,670 Cr

Deposits: ₹ 2,45,734 Cr

NII¹: ₹ 7,237 Cr

Net Interest Margin¹: 3.90% Operating Profit¹: ₹ 5,796Cr

Net Profit¹: ₹ 2,837 Cr

CASA: 50.19%

GNPA | NNPA: 2.04% | 0.22%

PCR incl. TWO: 98.40%

PCR excl. TWO: 90.05%

Book Value per share: ₹ 23.87*

ROA¹| **ROE**¹: 1.42% | 22.70%

Tier 1 | CRAR: 12.92% | 16.85%

Robust Banking Franchise



01 02 Consistent improvement in financial performance A relatively stable and granular RAM portfolio BoM has achieved financial turnaround over the past 3 more than half of the asset base (61% of gross advances)1 results in a diversified asset base with a focus years. Growth in Gross Advances (20% Y-o-Y)² and Deposits on the retail and mid-corporate segment. The bank's RAM loan portfolio grew by (27% Y-o-Y)2. (18% Y-o-Y)2. 03 04 One of the Highest CASA ratio (50.19%)¹ in the Steadily improving asset quality Reduction in GNPA, NNPA aided by lower addition of banking industry CASA deposits grew faster than term deposits resulting in fresh slippages. one of the lowest cost of deposits (4.26%)1 among BoM's NNPA ratio is one of the lowest in the public PSBs and healthy NIMs (3.90%)3. sector. 05 06 Strong network across Pan India Healthy adoption of digital channels 2,401 banking outlets across all States and UTs with Emphasis on leveraging & improving digital technological dominance in industrially developed states of capabilities. Western India i.e. Maharashtra & Gujarat. 07 08 Highly qualified management team with demonstrated Well capitalized with CRAR¹ at 16.85% for future growth track record and experience.

[.] As of 31st Dec, 2023

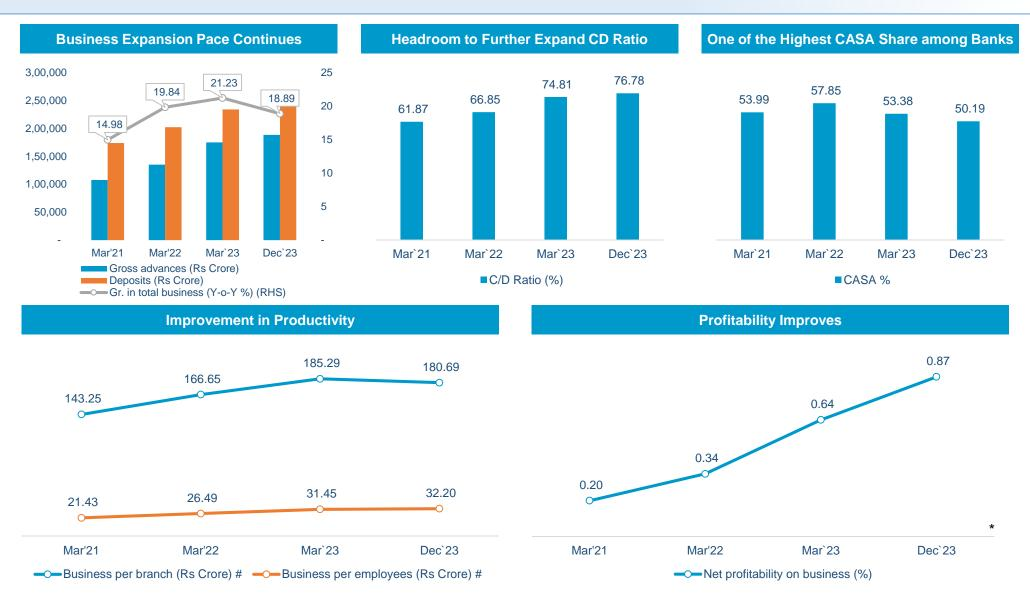
^{2.} Y-o-Y Growth for 31st Dec, 2023 over 31st Dec, 2022

^{3.} FY 23-24 Data for 9 Months ending Dec 23

Key Financial Highlights

Business Performance



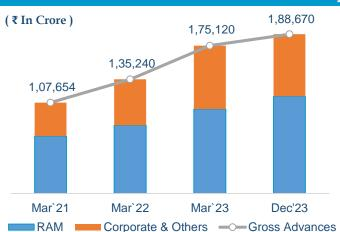


^{*} Represents 9M numbers (Annualized) # Excluding Interbank Deposits

Diversified Credit Portfolio



Domestic Gross Advances – Growth driven by Corporate & MSME



Particulars	YoY Growth ¹ %
Retail	22%
Agriculture	35%
MSME	29%
Corporate	11%
Gross Advances	20%



Retail Credit Growth

Particulars	Dec` 22 (₹ Cr)	Dec` 23 (₹ Cr)	YoY Growth	Other Retail Loan (Break-up)	Dec` 23
Housing	23,871	27,898	17%	Gold	27%
Education Loan	1,728	2,162	25%	LAP, Top-Up & Others	27%
Vehicle Loan	2,367	2,641	12%	Staff Loans	18%
Other Retail Loans	12,346	16,443	33%	Personal	15%
Total Datail				LAD	8%
Total Retail Loans	40,312	49,144	22%	Aadhar	5%

Housing advance contributes 57% of Retail advances

Agriculture Credit Growth

Particulars	Dec` 22 (₹ Cr)	Dec` 23 (₹ Cr)	YoY Growth
Farm Credit	11,587	14,532	25%
Agri Infra	529	692	31%
Agri Ancillary activities	7,546	11,371	51%
Total Agri Loans	19,662	26,595	35%

Growth in agriculture advances driven by Agri. ancillary activities

MSME Credit Growth

Particulars	Dec` 22 (₹ Cr)	Dec` 23 (₹ Cr)	YoY Growth
Micro	20,012	26,047	30%
Small	7,910	9,873	25%
Medium	2,595	3,490	33%
Total MSME Loans	30,517	39,410	29%

BoM's emphasis is on increasing Mid - Corporate advance book

^{1.} Dec'23 vs Dec'22

^{*} Represents 9M numbers (Annualized)

Stable Ratings Profile despite Challenging Environment



External Rating-wise Advances – Above ₹ 25Cr

(₹ In Crore)

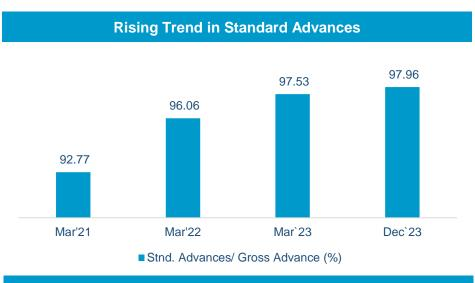
		Dec`22		Dec`23		
Particulars	No. of Borrowers	O/s Amount	% of O/s Amount	No. of Borrowers	O/s Amount	% of O/s Amount
Total Eligible Exposure for External Rating	416	74,223	100	435	82,483	100
AAA	25	6,154	8	11	5,909	7
AA	63	17,895	24	67	24,337	30
A	113	20,479	28	107	21,178	26
BBB	98	10,538	14	94	9,179	11
BB & Below	61	4,383	6	35	2,337	3
Total Rated	360	59,449	80	314	62,490	76
Govt. Guaranteed exposure (Unrated)	20	13,233	18	22	16,418	20
Total Rated plus Govt Guarantee	380	72,682	98	336	79,358	96
Other Unrated	36	1,541	2	99	3,125	4

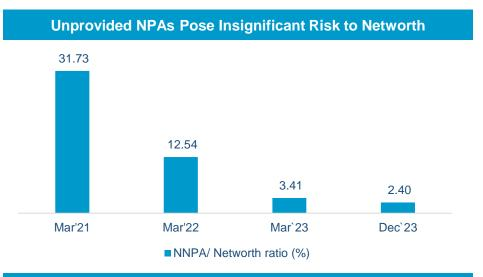
The Govt. Guaranteed exposures constitute ~20% of total corporate advances (above ₹ 25Cr loan ticket size) as on Dec'23

Asset Quality

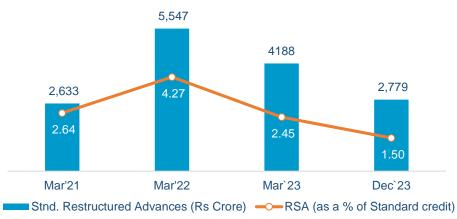
Asset Quality – One of the lowest impaired/stressed assets in the industry







Standard Restructured Advances Proportion Falls



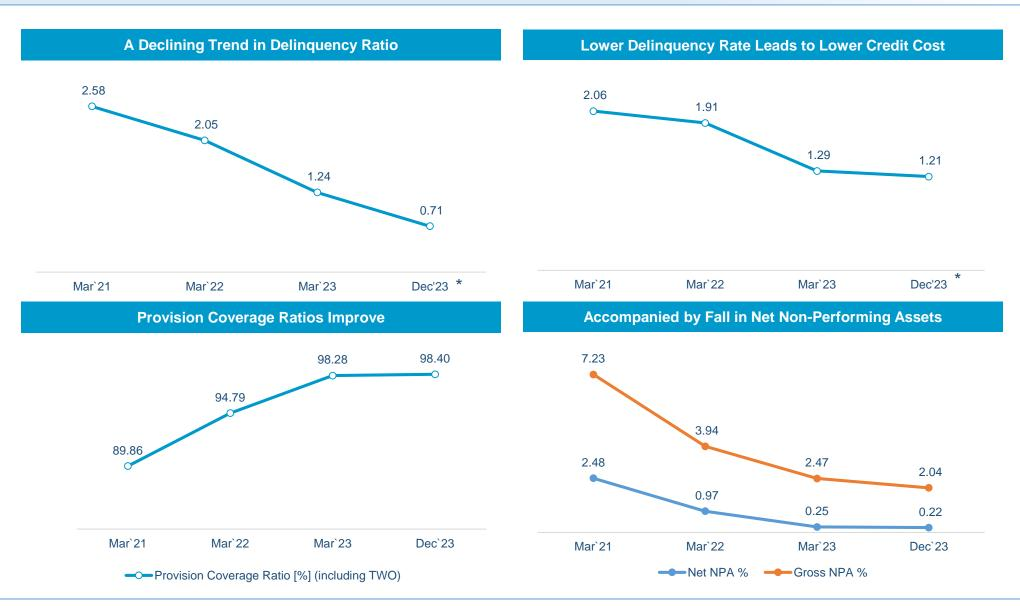
Special Mention Accounts (SMA) Proportion Falls Substantially *



Unprovided NPAs and standard stressed advance proportions shrunk substantially

Asset Quality – Delinquency Rate and Credit Cost





Asset Quality – Sectoral & Segmental NPA Position



Retail Sector - NPA	(₹In Crore)
---------------------	-------------

Particulars	Dec`23				
Faiticulais	Advances	Sector NPA	Sector NPA %		
Total Retail Credit	49,144	216	0.44		
of which					
Housing	27,898	111	0.40		
Education	2,162	11	0.52		
Vehicle	2,641	10	0.39		
Others	16,443	84	0.51		

MSME Sector - NPA (₹ In Crore)

Particulars	Dec`23			
Farticulars	Advances	Sector NPA	Sector NPA %	
Total MSME Credit	39,410	1,073	2.72	
of which				
Micro	26,047	911	3.50	
Small	9,873	134	1.36	
Medium	3,490	28	0.81	

Sector wise Credit Deployment and NPA

(₹ In Crore)

	Dec`23				
Particulars Particulars Particulars	Advances	Sector NPA	Sector NPA %		
Retail Sector	49,144	216	0.44		
Agriculture Sector	26,595	2,427	9.13		
MSME Sector	39,410	1,073	2.72		
Total of RAM	1,15,149	3,717	3.23		
RAM to Gross Advances (%)	61.03	-	-		
Corporate & Others	73,521	141	0.19		
Corporate to Gross Advances (%)	38.97	-	-		
Total Advances	1,88,670	3,858	2.04		

Movement of Gross NPA (Quarterly)

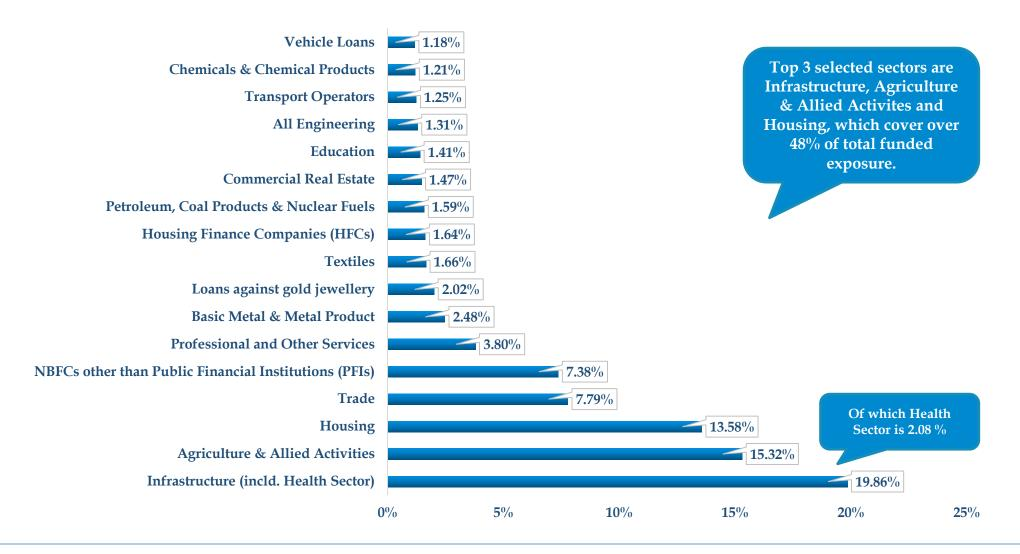
(₹In Crore)

Particulars	Dec`22	Dec`23
Opening Level of Gross NPAs	5,039	4,017
Total Reductions	1,006	731
of which: Recovery + Upgradation	419	209
Gross Addition	579	573
of which : Variable	7	3
: Fresh Slippages	572	570
Net Increase/ Decrease	(427)	(159)
Closing Level of Gross NPAs	4,612	3,858

Asset Quality – Industrial Exposures Above 1.0%



Funded Exposure to select industries (More than 1.0%)- Dec`23



Restructuring Advances Well Monitored



(₹ In Crore)

Sector-wise COVID Restructuring under RP 1.0 as on 31.12.2023									
RP I1	RP Invoked RP Implemented Balance (as on 31.12.22)					RP Implemented Balance (as on 31.12.23)			
Sector	Std Advance as on 31.12.23	Amount	% to respective sector STD advance	% to Total STD advances	Amount	% to respective sector STD advance	% to Total STD advances		
Retail	48,927	503	1.03	0.27	360	0.74	0.19		
Agriculture	24,168	55	0.23	0.03	48	0.20	0.03		
MSME	38,336	25	0.07	0.01	-	-	-		
Corporate	73,380	502	0.68	0.27	394	0.54	0.21		
Total	1,84,812	1,086		0.59	802		0.43		

Sector-wise COVID Restructuring under RP 2.0 as on 31.12.2023									
	RP Invoked and Implemented								
Sector	Restructured upto 31.12.2023	% to Total STD advances 31.12.2023							
Retail	1,237	2.53	48,927	0.67					
Agriculture	114	0.47	24,168	0.06					
MSME	306	0.80	38,336	0.17					
Corporate	-	-	73,380	-					
Total	1,657		1,84,812	0.90					

Restructuring of Standard Advances	Dec`22	Dec`23
Retail- As on Date	2,071	1,597
Agriculture- As on date	310	155
MSME- As on date	1,285	378
Corporate- As on Date	1,024	648
Total	4,691	2,779

A Balanced Approach to Treasury Operations



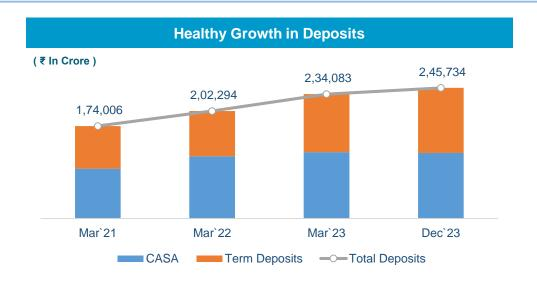
Particulars (₹ In Crore)	Mar`21	Mar`22	Mar`23	Dec`22 (9M)	Dec`23 (9M)
Interest on Investments	4,153	4,385	4,267	3,170	3,362
Yield on investments	6.72 %	6.24 %	6.11 %	6.04 %	6.43%
Gross Investments	68,647	69,093	69,215	68,116	67,006
M-Duration (AFS+HFT/ Total Portfolio)	2.03 / 4.08	1.63 / 3.55	1.22 / 3.20	1.34 / 3.24	3.37 / 3.74



Majority of investments are in SLR portfolio with low duration to contain MTM losses (in investment trading portfolios)

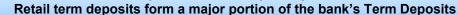
Diversified and Growing Liability Profile

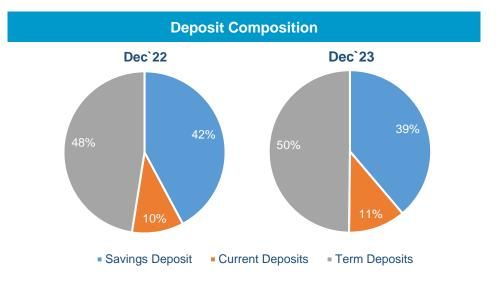


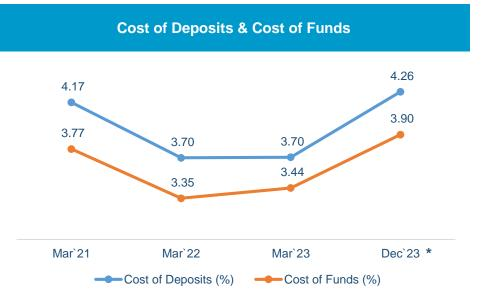


Particulars	Dec`22	Dec`23	YoY Growth %
CASA deposits	1,09,430	1,23,322	13
Current deposits	21,515	27,971	30
Savings deposits	87,914	95,351	8
Term Deposits	99,006	1,22,412	24
Retail Term Deposits ¹	78,607	81,327	3
Total Deposits	2,08,436	2,45,734	18





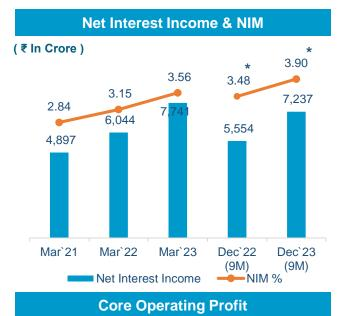




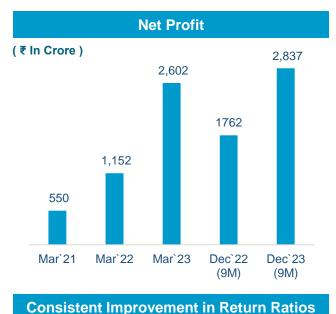
^{1.} Below Rs.2 crore

Consistent improvement in Profitability metrics











Core PPOP/ Avr. Assets (%)

Mar²³



1.42 1.10 0.55 0.30 Mar²¹ Mar²² Mar²³ Dec`23* -CReturn on Assets (%) 22.70 20.38 11.45 7.17 Dec`23 * Mar²¹ Mar²² Mar²³

Dec`23

Mar'22

Mar'21

Return on Equity (%)

Core PPOP excluding PWO recovery and treasury gains (as a percentage to Avg. assets)

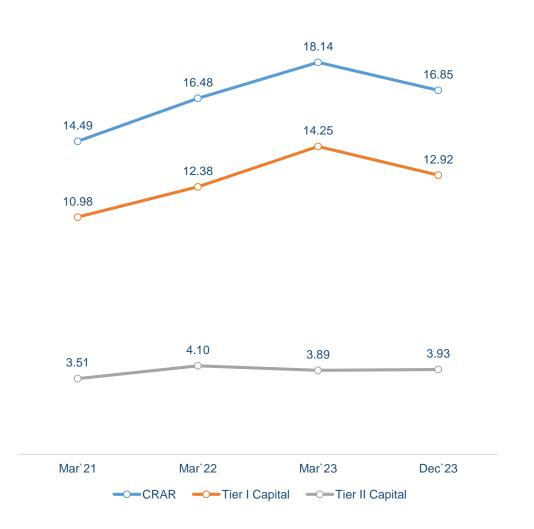
Capital Adequacy

Capital position



BoM has Stable Capital Ratios %

Particulars	Dec`22	Mar`23	Dec`23
RWA for Credit Risk	88,745	96,823	1,11,491
RWA for Market Risk	4,318	3,495	6,110
RWA for Operational Risk	12,299	12,299	14,537
Total RWA	1,05,361	1,12,618	1,32,139
CET I %	11.77	12.66	11.56
AT I %	1.70	1.59	1.36
TIER I %	13.47	14.25	12.92
CRAR %	17.53	18.14	16.85





Liquidity – A fine balancing act on liquidity management





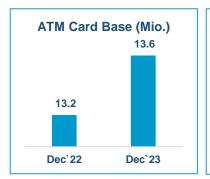
Technology & Digital Initiatives

Leveraging IT & Technology to build a Digital Bank

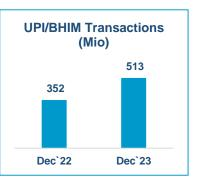


Digital initiatives of Bank of Maharashtra




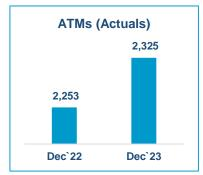


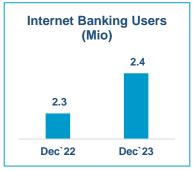


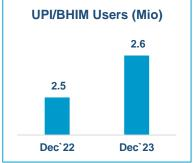
















New Initiatives in Digital Banking





Internet Banking

- Payment of Credit Card dues
- CIF based consolidated statement
- Open PPF Account
- Get timely update for Re-KYC



Digital Sanction

 PM SVANidhi Scheme – Completely Paperless Process





Mobile Banking

- e-FD and e-RD
- Reduced Beneficiary addition period
- Enrolment of Insurance
- Nomination Facility
- Online Bill Payment
- Download Balance/Loan Certificate
- Enrolment of Social Security Scheme
- Clearance of Payment of Cheques above Rs. 50,000



Credit Card

- Launch of Secured Credit Card against deposits
- Launch of Merchant Credit Card
- Payment of Credit Card dues through Internet Banking & UPI



WhatsApp Banking

- Download forms
- Instant Access to Interest Rate Charts
- Know Your IFSC, Bank Holidays & Cyber Security Tips
- Hot-listing of Credit Card
- Modify Credit Card limit for POS, e-commerce, cashless & POS
- Dedicated customer support for NRIs



Nomination Channels

- Internet Banking
- Mobile Banking
- Bank's Official Website
- · Home Branch Visit

New Initiatives in Information Technology





To enhance the Delivery Channels

- To enhance digital adoption and delivery channels Bank has provided Tablets to all Branch Managers & ZO/ HO Executives in the field.
- 1500 new ATMs & Recyclers are being procured to serve the customers 24x7 with ease of access.



To enhance Core Technology Infra

- Bank has established its own private cloud 'NAKSHATRA' enabling real-time allocation of infra resources for deployment of Digital Solutions.
- Bank has rolled out SD-WAN (Softwaredefined Wide Area Network) in all its branches to manage and optimize the performance of networks and bandwidth to support seamless service delivery.
- Bank has migrated all 3 Data Centers (Near DR, Data Center & Disaster Recovery Centre) to State of the Art facility/ies during 9 months.





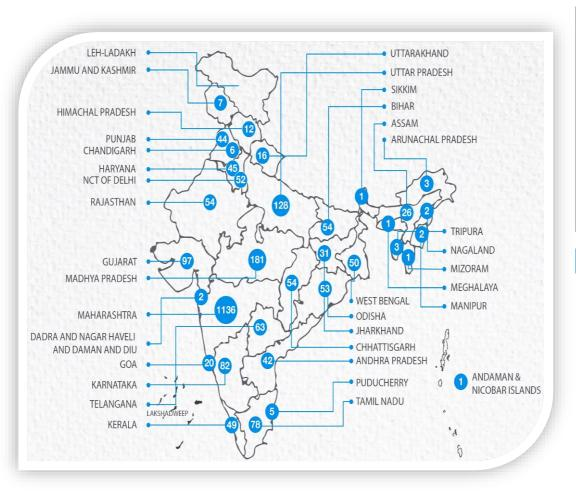


To enhance Digital Process & Automation

- More than **25 processes are automated** through Robotic Process Automation (RPA) for seamless services and compliance.
- Bank has embarked upon 'MAHA-PARIVARTAN' Project for Digital Transformation & appointed consultant for digitization of Process, Journey & Compliance.

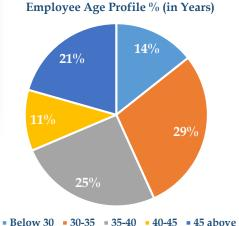
Expanding Footprints across India





BoM's Population- wise branches	Mar`21	Mar'`22	Mar'23	Dec`23
Metro	24%	24%	24%	24%
Urban	19%	20%	22%	22%
Semi Urban	23%	25%	27%	29%
Rural	34%	30%	27%	25%
Total Branches	1,964	2,022	2,203	2,401

Human Resource Strength*



Staff Qualification	Nos.
B.E./ B.Tech / M.Tech	2530
BCA / MCA	499
MBA Finance	795
CA/ CS/ CFA	100
Other Post Graduates	1228
Others	8322

Well recognized and trusted brand with presence across 34 states and union territories; 46% of branches in Metro & Urban zones

BoM offers leadership training to its Senior Management Staff from IIMs & ISB on a regular basis.

Management Team

Our Experienced Board Members





Asheesh Pandey Executive Director

Mechanical Engineer (Hons) & MBA in Finance & Marketing. He joined as Executive Director of Bank of Maharashtra on 31.12.2021. He is an alumni of Indian Institute of Management – Bangalore. He started his career in Corporation Bank in 1998. Prior to assuming the current position, he worked as Chief General Manager & Chief Operations Officer at Union Bank of India, Mumbai. He has more than 25 years of experience in diverse portfolio ranging from Credit, Credit Monitoring, Treasury & Merchant Banking, Foreign Transactions & Joint Ventures, Marketing & Customer Relationships and Banking Operations



Rohit Rishi
Executive Director

B.Tech(Textiles), MBA(Finance) and CAIIB. Shri Rohit Rishi started his banking career as Industrial Development Officer in Indian Bank in July 1995 and has over 28 years of experience working in diversified areas of banking. During his tenure, he worked in all key banking functions in various capacities mainly in credit management. As General Manager he took active part in amalgamation of Allahabad Bank into Indian Bank. He is reputed in the industry for his Credit Management, Leadership skills and cultivating performance-oriented and high delivery teams.



Abhijit Phukon Government Nominee Director

HRD & Marketing. Dr. Abhijit Phukon is an officer of Indian Economic Service (IES 2004 batch), presently serving as Economic Adviser and Chief Information Security Officer (CISO) in the Department of Financial Services (DFS), Ministry of Finance, Government of India. Prior to DFS, he served Department of Commerce, Department of Economic Affairs, Ministry of Power, Ministry of Corporate Affairs at various capacities including as Secretary, National Financial Reporting Authority (NFRA). While being in service in the Government, he instituted large scale reforms and policy frameworks in the economic and social sectors.

PhD in Finance, Master in Economics, and Post Graduate Diploma in



Sanjeev Prakash
RBI Nominee Director

B.Sc. (Engineering), CAIIB, FRM (GARP). He is presently working as a Chief General Manager at RBI in the Department of Currency Management. Over the past 25 years in Reserve Bank, he has worked at various Regional Offices and the Bank's Central Office in Mumbai. His main areas of work in the Bank include supervision of banks, non-banks & financial conglomerates; Human Resources Management etc. He has also served as Executive Assistant to Deputy Governors. He was appointed on the Board of the Bank w.e.f 14.07.2023.



Rakesh Kumar Shareholder Director

M.Sc. Shri Rakesh Kumar was nominated as Director on the Board of Bank w.e.f. June 30, 2021. He worked as Executive Director (Bank & Assurance Channel), LIC of India. He retired as Chief Executive and Director of LIC Cards Services Limited. He is having 36 years of experience in various areas such as Insurance & Banking, Marketing, Strategy, Administration and Human Resources etc.

Fellow Chartered Accountant (FCA). He has vast experience of

more than 30 years in field of Accounts, Audit, Taxation,

Corporate consultancy and related area. He is Practicing CA by

profession. He joined as Director of Bank of Maharashtra on



Shashank Shrivastava
Part-time Non-official Director

21.12.2021.



S. Baljit Singh
Part-time Non-official Director

B.Com, FCA, Post qualification course in Information System Audit, Diploma in Insurance & Risk Management. He has experience of more than 15 years in filed of Accounts, GST Audit, Branch Audit, Statutory Audit, Revenue Audit of Public Sector Banks & Regional Rural Banks, Income Tax, Corporate Consultancy etc. He is Practicing CA by profession. He joined as Director of Bank of Maharashtra on 21 12 2021

Recent Awards





Best Public Sector Bank Award -FE India's Best Banks Awards'23



National MSME Awards 2022 at the hands of Hon'ble Prime Minister, Shri Narendra Modi.



CA CFO - Large Corporate - BFSI awarded by ICAI for FY 2022-23.



Technology Winner Award in the BFSI Technology Awards 2023 by Indian Express



Retail Bank of the Year 2023



Best Innovation in User Experience of the Year at India Banking Summit & Awards 2023



Best Nationalized Bank in Agriculture Finance



क्रेता-विक्रेता गौरव सम्मान समारोह 2023" in the 'GeM Star Buyers category'



IBA Technology Award under seven different categories



Our Growth Strategies



Improvement in credit quality through business and technological integration **Emphasis on Retail, Agriculture, and MSME segments through collaboration (Co-lending partnership) Growth of core retail business** Increase in share of wallet / No. of products per customer Strategize and innovate to increase non-interest income Containing delinquency and improving NPA & Written-off loan recovery Focus on increasing profitability Open new branches, Digital Banking Units & Customer Service Points to broad base the bank's network Adopting Digital Platform for onboarding of customers, operations & compliance

Annexures

P & L Highlights



(₹In Crore)

PARTICULARS	NINE MONTHS ENDED (REVIEWED)			YEAR ENDED (AUDITED)		
	Dec`22	Dec`23	Y-O-Y (%)	Mar`22	Mar`23	Y-O-Y (%)
Total Income	12,861	17,004	32	15,672	18,179	16
Interest Income	11,403	15,028	32	13,019	15,898	22
Non-Interest Income	1,458	1,976	36	2,652	2,280	(14)
Total Expenses	8,618	11,209	30	10,824	12,080	12
Interest Expenses	5,849	7,791	33	6,975	8,158	17
Operating Expenses	2,768	3,418	23	3,849	3,922	2
Operating Profit	4,244	5,796	37	4,848	6,099	26
Provision & Contingencies other than taxes	1,710	2,704	58	2,892	2,654	(8)
Profit Before Taxes	2,534	3,092	22	1,956	3,445	76
Provision for Taxes [Net of DTA]	772	255	(67)	804	843	5
Net Profit	1,762	2,837	61	1,152	2,602	126

Interest and Non-Interest Income



(₹ In Crore)

Dantiarriana	NINE MON	ITHS ENDED (R	EVIEWED)	YEAR ENDED (AUDITED)			
Particulars Particulars Particulars	Dec`22	Dec`23	Y-O-Y (%)	Mar`22	Mar`23	Y-O-Y (%)	
Interest on Advances	8,117	11,562	42	8,232	11,486	40	
Interest on Investment	3,170	3,362	6	4,385	4,267	(3)	
Other Interest Income	116	104	(10)	403	146	(64)	
Total Interest Income	11,403	15,028	32	13,019	15,898	22	
Fee Based Income	927	1,048	13	1,233	1,309	6	
Treasury Income	44	213	388	556	(25)	-	
Recovery in written off accounts	455	685	51	642	943	47	
Other Miscellaneous Income	33	30	(8)	221	53	(76)	
Total Non-Interest Income	1,458	1,976	36	2,652	2,280	(14)	

Provisions – Credit cost provision trending down



(₹In Crore)

	NINE MONTHS EN	IDED (REVIEWED)	YEAR ENDED (AUDITED)		
PARTICULARS	Dec`22	Dec`23	Mar`22	Mar`23	
Prov for Non-Performing Assets	1,708	1,717	2,578	2,253	
Prov for Standard/Restructured Assets	(394)	828	302	(114)	
Prov for Non-performing Investment	310	3	103	477	
Other provisions (net of write back)	86	156	(92)	38	
Provision & Contingencies other than taxes	1,710	2,704	2,892	2,654	
Income Tax (net of DTA & write back)	772	255	804	843	
Total Provisions	2,482	2,958	3,696	3,497	

Balance Sheet Highlights



(₹ In Crore)

ASSETS	YEAR ENDED (AUDITED)			QUARTER ENDED (REVIEWED)
	Mar`21	Mar`22	Mar`23	Dec`23
Cash & Balance with RBI	12,882	19,722	18,508	13,512
Balances with Bank & Call Money	59	194	21	5,224
Total Investments (Net of Depreciation & Provision)	68,112	68,590	68,867	66,743
Total Advances (Net of Provision)	1,02,405	1,31,170	1,71,221	1,85,217
Total Fixed Assets (Net of Depreciation)	1,674	2,242	2,157	2,144
Other Assets	11,532	8,693	6,878	6,576
Total	1,96,665	2,30,611	2,67,651	2,79,417

LIABILITIES	Y	YEAR ENDED (AUDITED)			
	Mar`21	Mar`22	Mar`23	Dec`23	
Capital	6,560	6,731	6,731	7,081	
Reserves & Surplus	5,573	7,154	8,880	12,366	
Deposits	1,74,006	202,294	2,34,083	2,45,734	
Borrowings	4,239	7,747	10,766	7,321	
Other Liabilities & Provisions	6,287	6,685	7,193	6,913	
Total	1,96,665	2,30,611	2,67,651	2,79,417	



Thank You









