APEX CAPITAL AND FINANCE LIMITED

(Formerly Apex Home Finance Limited)



15th November, 2024

То

BSE Limited, The Listing Department, Phiroze Jeejeebhoy Towers, Dalal Street, Mumbai-400001

Name of Scrip: Apex Capital and Finance Limited Scrip Code: 541133

<u>Subject: Newspaper Publication of Extract of Un-audited Financial Results of Apex</u> <u>Capital and Finance Limited ("Company") for quarter & half year ended on 30th</u> <u>September, 2024 pursuant to Regulation 47 of SEBI (Listing Obligations and Disclosure</u> <u>Requirements) Regulations, 2015.</u>

Dear Sir/Madam,

With reference to the captioned subject, please find attached herewith copy of newspaper publications of the Un-audited Financial Results of the Company for the quarter &half year ended on 30th September, 2024, made in the following newspapers:

1. Financial Express (English) and

2. Jansatta (Hindi)

You are requested to please take the same on record.

Thanking you.

Yours faithfully,

For Apex Capital and Finance Limited

Shekha Digitally signed by Shekhar Singh r Singh Date: 2024.11.15 12:03:59 +05'30'

(Shekhar Singh) Managing Director DIN:00039567

Encl: As above

FINANCIAL EXPRESS

GNRC LTD.

42



E-mail: biswajitdascs@gnrchospitals.com Phone: 99576-54939

STATEMENT OF QUARTERLY STANDALONE UNAUDITED FINANCIAL RESULTS FOR THE QUARTER ENDED SEPTEMBER 30, 2024 [REGULATION 52 (8), READ WITH REGULATION 52 (4), OF THE SEBI (LODR) REGULATIONS, 2015] (Amount in Lakhs)

NRC

Total Profit Profit

Place : Mumbai

Date : 14 November, 2024

SI No.	Particulars	Quarter ended September 30, 2024 (Unaudited)	Quarter ended September 30, 2023 (Unaudited)	Year Ended March 31, 2024 (Audited)
1	Total Income from Operations	8,870.92	9,004.54	32,902.36
2	Net Profit / (Loss) for the period (before Tax, Exceptional and/or Extraordinary items)	1,306.47	2,577.60	6,931.34
3	Net Profit / (Loss) for the period before tax (after Exceptional and/or Extraordinary items)	1,069.97	2,223.43	5,652.44
4	Net Profit / (Loss) for the period after tax (after Exceptional and/or Extraordinary items)	798.66	1,573.47	4,206.14
5	Total Comprehensive Income for the period [Comprising Profit / (Loss) for the period (after tax) and Other Comprehensive Income (after tax)]	804.04	1,579.30	4,227.65
6	Paid up Equity Share Capital	1,034.34	1,034.34	1,034.34
7	Reserves (excluding Revaluation Reserve)	661.71	(3,517.39)	(1,181.98)
8	Securities Premium Account	1,143.10	1,143.10	1,143.10
9	Net worth [Basis Section 2(57) of the Companies Act, 2013]	2,839.15	(1339.95)	995.46
10	Paid up Debt Capital/ Outstanding Debt	1,800	2,900	2,400
11	Outstanding Redeemable Preference Shares	4 <u>· · _ 3</u>		-
12	Debt Equity Ratio	0.45	0.66	0.54
13	Earnings Per Share (of Rs. 10/- each) (for continuing and discontinued operations) 1. Basic: 2. Diluted:	7.72 7.72	15.21 15.21	40.66 40.66
14	Capital Redemption Reserve	V		-
15	Debenture Redemption Reserve	120	110	120
16	Debt Service Coverage Ratio	2.55	2.28	2.53
17	Interest Service Coverage Ratio	6.21	8.43	5.73
18	Current Ratio	0.66	0.44	0.55
19	Long Term Debt to Working Capital	(2.21)	(1.88)	(2.11)
20	Bad Debts To Account Receivable Ratio		2 - 3	· ·
21	Current Liability Ratio	0.54	0.45	0.48
22	Total Debts To Total Assets	0.24	0.30	0.27
23	Debtors Turnover	1.59	3.50	13.26
24	Inventory Turnover	4.36	4.74	16.95
25	Operating Margin	19.86%	33.93%	28.19%
26	Net Profit Margin	9.12%	17.62%	12.89%
27	Asset Coverage Ratio	8.25	4.12	5.43
28	Sector Specific Equivalent Ratios (As Applicable)	-	- 1	_

nt	es	*	

a) The above is an extract of the detailed format of quarterly standalone unaudited financial results filed with the Stock Exchanges (BSE) under Regulation 52 of the Listing Regulations. The full format of the quarterly financial results are available on the website of the Stock Exchange, BSE (www.bseindia.com) and the listed entity: https://gnrchospitals.com/investors/listing-compliance

b) For the items referred in Regulation 52 (4) of the SEBI (Listing and Other Disclosure Requirements) Regulations, 2015, the pertinent disclosures have been made to the Stock Exchange, BSE (www.bseindia.com)

For GNRC Ltd.		
Sd/-		
(Dr. Nomal Chandra Borah)	Dated: 15 November, 2024	Place: Guwahati-6
Chairman cum Managing Director		
DIN: 00965988		

	S	H	KELKAR	AND	COMPANY	LIMITED
Keva	2	Read.			H955PLC009593 /angaldas Road, Mumbai -	400002 India
	Website : www.k	eva.co.	in, E-mail : investo	s@keva.co.	in , Tel No. +91 22 2164916	3, Fax No : +91 22 21649766
Extract o	f Consolidated	Finan	cial Results for t	he Quarter	and Six months ended	September 30, 2024
			\$2	18	N	₹ in Crores

Particulars	Quarter ended 30 September 2024	Quarter ended 30 June 2024	Quarter ended 30 September 2023	Six months ended 30 September 2024	Six months ended 30 September 2023	Year ended 31 March 2024
	Unaudited	Unaudited	Unaudited	Unaudited	Unaudited	Audited
Total Income from Operations	542.50	470.31	433.25	1,012.81	855.82	1,840.83
Net Profit / (Loss) for the period (before Tax,				242		10
Exceptional and/or Extraordinary items)	64.43	46.53	40.60	110.96	78.40	183.28
Net Profit / (Loss) for the period before tax	111030310916	16000000	10000000	STATE COLD	PD20542-040307	Displanation of
(after Exceptional and/or Extraordinary items)	63.77	-73.34	40.60	-9.57	78.40	183.28
Net Profit / (Loss) for the period after tax			100		2264	110004
(after Exceptional and/or Extraordinary items)	39,81	-86.82	30.16	-47.01	57.99	123.55
Total Comprehensive Income for the period			Sector Sector			20100100101
[Comprising Profit / (Loss) for the period (after tax)			0.000102	21.207.00		310003.01
and Other Comprehensive Income (after tax)]	52.08	-90.67	26.12	-38.59	56.32	129.56
Equity Share Capital	138.42	138.42	138.42	138.42	138.42	138.42
Reserve excluding Revaluation Reserves as						
per balance sheet of previous accounting year						1,074.39
Earnings Per Share (of ₹ 10/- each)						7.0881.083234
(for continuing and discontinued operations) -						
Basic :	2.87	-6.25	2.14	-3.38	4.11	8.93
Diluted:	2.87	-6.25	2.14	-3.38	4.11	8.93

₹ in Crores

(₹ in Lacs)

1 Key numbers of standalone financial results:

Particulars	Quarter ended 30 September 2024	Quarter ended 30 June 2024	Quarter ended 30 September 2023	Six months ended 30 September 2024	Six months ended 30 September 2023	Year ended 31 March 2024
	Unaudited	Unaudited	Unaudited	Unaudited	Unaudited	Audited
income from operations	323.94	236.75	237.57	560.69	461.76	940.67
before Tax	21.35	-90.98	29.18	-69.63	71.08	122.64
t after Tax	11.06	-91.79	21.83	-80.73	56.55	94.33

2 The above consolidated financials results of S H Kelkar and Company Limited, its subsidiaries (collectively referred to as 'the Group') were reviewed by the Audit Committee at its meeting held on November 14, 2024 and subsequently approved by the Board of Directors of S H Kelkar and Company Limited ('the Company') at its meeting held on November 14, 2024. The statutory auditors of the Company have audited the above results for the quarter and six months ended September 30, 2024 pursuant to Regulation 33 of the Securities and Exchange Board of India (Listing Obligations and Disclosure Requirements) Regulations, 2015 (hereinafter referred to as "the Listing Regulations, 2015"). The above results are filed with the Stock Exchanges and available on Group website-www.keva.co.in.

3 The above is an extract of the detailed format of the Standalone and Consolidated Financial Results for the guarter and six months ended September 30, 2024 filed with the Stock Exchanges under Regulation 33 of the Listing Regulations, 2015. The full format of the Standalone and Consolidated Financial Results for the guarter and six months ended September 30, 2024 are available on the Stock Exchange websites (www.nseindia.com and www.bseindia.com) and Company's website - www.keva.co.in

Basic and Diluted earning per share are adjusted for the effect of treasury shares held by the Company for the relevant periods.

	For S H Kelkar and Company Limited
	Sd/-
	Rohit Saraogi
	Company Secretary





JFC FINANCE (INDIA) LIMITED

Reg. Office: P-32, Lower Ground Floor, South Extension, Part-II, New Delhi-110049 CIN: U74899DL1995PLC072767, Email: contact@jfcindia.com

Regulation 52(1) and (2) of the Listing Regulations Unaudited Financial Results for the Period Ended 30th September 2024 [Regulation 52 (8), read with Regulation 52 (4), of the SEBI (Listing and Other Disclosure Requirements) Regulations, 2015 SEBI (LODR Regulations)]

				, (Ăr	nounts are in IN	R thousands except	per share data)
SI No.	Particulars	Quarter ended on 30-09-2024 Un-Audited	Previous Quarter ended on 30-06-2024 Un-Audited	Corresponding Previous Quarter ended on 30-09-2023 Un-Audited	Year to Date 30-09-2024 Un-Audited	Corresponding Previous year to date 30-09-2023 Un-Audited	Year ended on 31-03-2024 Audited
1	Total Income	7,954	56,019	9,879	63,973	18,498	99,910
2	Net Profit / (Loss) for the period (before Tax, Exceptional and/or Extraordinary items#)	3,893	48,650	6,403	52,543	10,325	47,418
3	Net Profit / (Loss) for the period before tax (after Exceptional and/or Extraordinary items#)	3,893	48,650	6,403	52,543	10,325	47,418
4	Net Profit / (Loss) for the period after tax (after Exceptional and/or Extraordinary items#)	2,920	40,864	4,774	43,783	7,695	45,835
5	Total Comprehensive Income for the period [Comprising Profit / (Loss) for the period (after tax) and Other Comprehensive Income (after tax)]	2,920	27,407	10,685	30,326	21,849	(35,070)
6	Paid-up equity share capital of Face Value of Rs.10 each	1,65,417	1,65,417	1,65,417	1,65,417	1,65,417	1,65,417
7	Other Equity (as per audited balance as on 31 March)	-	-	-	-	-	8,46,879
8	Net worth	-	-		-	-	7,53,935
9	Paid up Debt Capital / Outstanding Debt	2,50,000	2,50,000	2,50,000	2,50,000	2,50,000	2,50,000
10	Outstanding Redeemable Preference Shares	1,31,500	1,31,500	1,31,500	1,31,500	1,31,500	1,31,500
11	Debt Equity Ratio	N.A	N.A	N.A	N.A	N.A	N.A
12	Earnings/(Loss) Per Share (not annualised)						
	-Basic	0.86	12.05	1.41	12.91	2.27	13.51
	-Diluted	0.67	9.30	1.07	9.97	1.72	10.25
13	Capital Redemption Reserve	N.A	N.A	N.A	N.A	N.A	N.A
14	Debenture Redemption Reserve	N.A	N.A	N.A	N.A	N.A	N.A
15	Debt Service Coverage Ratio	N.A	N.A	N.A	N.A	N.A	N.A
16	Interest Service Coverage Ratio	N.A	N.A	N.A	N.A	N.A	N.A

Note :

1. The above is an extract of the detailed format of quarterly Un-Audited Financial Results filed with the Stock Exchanges under Regulation 52 of the SEBI (Listing and Other Disclosure Requirements) Regulations, 2015. The full format of the quarterly Un-Audited Financial Results are available on the websites of the Stock Exchange(s) and the listed entity. (www.ifcindia.com)

There has been no change in accounting policies followed during the quarter ended 30th September, 2024, as compared to the preceding financial year ended March 31, 2024 and has been prepared in accodance with Regulation 52 of SEBI (Listing and Obligations and Disclosure Requirements) Regulations, 2015.

. The above Un-Audited Financial Results have been reviewed and recommneded by the Audit Committee and further considered & approved by the Board of Directors in their meetings held on 13.11.2024.

The Statutory Auditors of the Company has done the Limited Review Report of financial statements of the company for the period ended on 30.09.2024.

. The Company is Non-Banking Financial Company and primarily carrying on the business of lending and making investments. All the activities of the Company revolve around the primary business, as such there are no separate reportable segment as per AS 17 on 'Segment Reporting'.

Figures for the previous periods/Years have been regrouped/reclassified, wherever necessary to correspond with the current period/Years classification/disclosure. By Order of the Board Finance (India) Limited

	Tor of of thance (mula) Elinited
	Sd/-
	(Sunil Kumar)
Date : 13-November-2024	Director
Place : New Delhi	DIN: 03247767

AMIN TANNERY LIMITED

CIN No.U19115UP2013PLC055834 Regd. Office: 15/288 C, Civil Lines, Kanpur - 208 001 (U.P); Ph. No.: +91 512 2304077, Email: share@amintannery.in, Web: www.amintannery.in

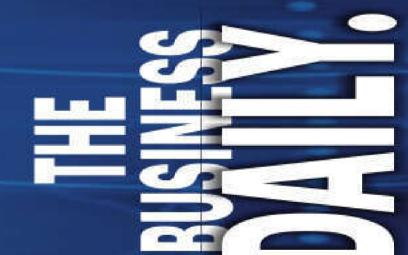
EXTRACT OF UNAUDITED FINANCIAL RESULTS FOR THE QUARTER AND HALF YEAR ENDED 30TH SEPTEMBER, 2024


					((111 2400
		Three Months	Three Months	Three Months	Half
SI.	Particulara				Year
No	Particulars	ended 30.09.2024	ended 30.06.2024	ended 30.09.2023	ended 30.09.2024
		(Unaudited)	(Unaudited)	(Unaudited)	(Unaudited)
1.	Total Income	1,027.52	976.00	1,011.56	2,003.52
		·		· ·	
2.	Net Profit before Interest, depreciation, exceptional items and tax	71.64	58.43	73.12	130.07
З.	Net Profit for the period before tax (before	8.93	8.58	9.96	17.51
	Exceptional and Extraordinary items)				
4.	Net Profit for the period before tax (after	8.93	8.58	9.96	17.51
	Exceptional and Extraordinary items)				
5.	Net Profit for the period after tax (after	5.71	6.67	7.55	12.38
	Exceptional and Extraordinary items)				
6.	Total Comprehensive Income for the period	6.29	4.87	10.52	11.16
7.	Equity Share Capital	1,079.73	1,079.73	1,079.73	1,079.73
	(Face value of ₹ 1/- per share)				
8	Basic and Diluted Earnings Per Share				
	(of ₹1/-each) (Not Annualized *)				
i	Before Extraordinary Items (in ₹)	0.01	0.01	0.01	0.01
ii	After Extraordinary Items ((in ₹)	0.01	0.01	0.01	0.01
_					

Notes: 1. The above is an extract of the detailed format of Unaudited Financial Results filed with the Stock Exchanges under Regulation 33 of the SEBI (Listing and Other Disclosure Requirements) Regulations, 2015. The full format of the quarter and half year ended financial results are available on the Stock Exchange websites: www.bseindia.com and on the Company's website www.amintannery.in.

2. These financial results have been prepared in accordance with Indian Accounting Standards (Ind-AS) as prescribed under section 133 of Companies Act 2013 read with Rule 3 of the Companies (Indian Accounting Standards) Rules 2015 and relevant amendment thereafter.

	VEQARUL AMIN
Place: KANPUR	Managing Director
Date: 13.11.2024	DIN: 00037469









APEX

For and on Behalf of Board of Directors

Regd. Office: L-3, Green Park Extension, New Delhi – 110016 Email: contact@apexfinancials.in; Website: www.apexfinancials.in; Tele-Fax: +91 11 40348775

EXTRACTS OF STANDALONE UNAUDITED FINANCIAL RESULTS FOR THE QUARTER AND HALF YEAR ENDED ON SEPTEMBER 30, 2024 **NIDAN LABORATORIES AND HEALTHCARE LIMITED** CIN - L33111MH2000PLC129883

Regd Office: SY No. 294/A H. No. 18, Swapnshilpa, Behind Aarti Apartment, Vartak Road Virar (w) 401303 Tel No +91 8975610000

Corporate Office: 60, Khatau Building, Gr. Floor, Alkesh Dinesh Modi Marg, Opp. P.J. Tower (BSE Bldg.), Fort, Mumbai - 400 001 Tel.: 022 - 6216 6999 | Fax: 22630434 | Website: www.afsl.co.in | Email: info@afsl.co.in

Extract of the Unaudited Financial Results (Standalone and Consolidated) for the Quarter and Half Year ended 30th September 2024

	Particulara	Quarter Ended					
Sr.		Stand	alone	Consolidated			
No.	Particulars	30.09.2024	30.09.2023	30.09.2024	30.09.2023		
		Unaudited	Unaudited	Unaudited	Unaudited		
1	Total income from operations incudes other income	420.20	613.92	2614.48	3250.02		
2	Net Profit / (Loss) for the period (before Tax, Exceptional and/or Extraordinary items)	121.77	149.68	902.08	2122.06		
3	Net Profit / (Loss) for the period before tax (after Exceptional and /or Extraordinary items)	121.77	149.68	902.08	2122.06		
4	Net Profit/(Loss) for the period after tax (after Exceptional and/or Extraordinary items)	91.00	112.36	688.93	1846.29		
5	Total Comprehensive Income for the period (Comprising Profit/Loss for the period after tax) and Other Comprehensive Income (after tax)	91.00	112.36	1128.03	493.33		
6	Equity Share Capital	1168.20	1168.20	1168.20	1168.20		
7	Earnings Per Share (of ₹10/- each) (for continuing and discontinued operations) - Basic Diluted	0.78 0.78	0.96 0.96	5.90 5.90	15.80 15.80		

 The figures for the corresponding previous period have been regrouped/reclassified wherever necessary, to make them comparable

b) The Company has only one business one segment in which it operates viz. Financial Services and related activities (including NBFCs)

c) These results have been subjected to limited review by the Statutory Auditors.

d) The above result for the guarter & half year ended 30th Sep 2024 have been reviewed by the Audit Committee meeting held on 14th November, 2024 and approved by the Board of Directors in their meeting held on 14th November, 2024

e) The aforesaid Quarterly Financial Results are also being disseminated on the website of the Company i.e. (http://afsi.co.in/investor-relation.html).

For Aryaman Financial Services Limited Sd/-

ou,-
Shripal Shah
Executive Director
DIN : 01628855

	30/09/2024	30/09/2024	30/09/2023	31/03/202
	/ I have a shift of the			
	(Unaudited)	(Unaudited)	(Unaudited)	(Audited
Total Income from operations	54.95	106.02	118.45	1029.0
Net Profit/(Loss) for the period (before Tax, Exceptional and/or Extraordinary items)	0.21	5.29	17.23	599.9
Net Profit/(Loss) for the period before tax (after Exceptional and/or Extraordinary items)	0.21	5.29	17.23	599.9
Net Profit/(Loss) for the period after tax (after Exceptional and/or Extraordinary items)	0.16	3.95	12.89	448.8
Total Comprehensive Income for the period [Comprising Profit/(Loss) for the period (after tax) and Other Comprehensive Income (after tax)]	0.16	3.95	12.89	448.8
Paid-up Equity Share Capital (Face Value of Rs. 10/- each)	592.00	592.00	592.00	592.0
Reserves (excluding Revaluation Reserve) as shown in the Audited Balance Sheet of the previous year	_	_	_	2483.7
Earnings Per Share (of Rs. 10/- each) (for continuing and discontinuing operations)	_	_	_	
Basic (Rs.)		0.07	0.22	7.5
Diluted (Rs.)		0.07	0.22	7.5
	Exceptional and/or Extraordinary items) Net Profit/(Loss) for the period before tax (after Exceptional and/or Extraordinary items) Net Profit/(Loss) for the period after tax (after Exceptional and/or Extraordinary items) Total Comprehensive Income for the period (Comprising Profit/(Loss) for the period (after tax) and Other Comprehensive Income (after tax)] Paid-up Equity Share Capital (Face Value of Rs. 10/- each) Reserves (excluding Revaluation Reserve) as shown n the Audited Balance Sheet of the previous year Earnings Per Share (of Rs. 10/- each) (for continuing and discontinuing operations) Basic (Rs.)	Exceptional and/or Extraordinary items)0.21Net Profit/(Loss) for the period before tax (after Exceptional and/or Extraordinary items)0.21Net Profit/(Loss) for the period after tax (after Exceptional and/or Extraordinary items)0.16Total Comprehensive Income for the period (Comprising Profit/(Loss) for the period (after tax))0.16Total Comprehensive Income for the period (after Exceptional and/or Extraordinary items)0.16Total Comprehensive Income for the period (after tax)0.16Comprising Profit/(Loss) for the period (after tax)0.16Paid-up Equity Share Capital (Face Value of Rs. 10/- each)592.00Reserves (excluding Revaluation Reserve) as shown n the Audited Balance Sheet of the previous year-Earnings Per Share (of Rs. 10/- each) (for continuing and discontinuing operations)-Basic (Rs.)Diluted (Rs.)-	Exceptional and/or Extraordinary items)Image: constraint of the period before tax (after Exceptional and/or Extraordinary items)0.215.29Net Profit/(Loss) for the period after tax (after Exceptional and/or Extraordinary items)0.163.95Net Profit/(Loss) for the period after tax (after Exceptional and/or Extraordinary items)0.163.95Total Comprehensive Income for the period (after tax) and Other Comprehensive Income (after tax)]0.163.95Paid-up Equity Share Capital (Face Value of Rs. 10/- each)592.00592.00Reserves (excluding Revaluation Reserve) as shown n the Audited Balance Sheet of the previous yearEarnings Per Share (of Rs. 10/- each) (for continuing and discontinuing operations)Basic (Rs.)-0.070.07Diluted (Rs.)-0.07	Exceptional and/or Extraordinary items)Image: constraint of the second seco

The above is an extract of the detailed format of quarterly financial results filed with BSE Limited unde Regulation 33 of the SEBI (Listing Obligations and Disclosure Requirements) Regulations, 2015. The full format of the Unaudited financial results for the quarter and half year ended September 30, 2024 are available on the Stock Exchange Website at www.bseindia.com and on the Company's Website at www.apexfinancials.in

> By the Order of the Board For Apex Capital and Finance Limited Sd/

> > (Shekhar Singh

Managing Director

DIN: 00039567

	Statement of Unaudited Financ Ended on 30th Se			year	₹ln
Sr. No.	Particulars	Half Year Ended 30-09-2024	Half Year Ended 30-09-2023	Half Year Ended 31-03-2024	Yea ende 31-03-2
_	-	(Unaudited)	(Unaudited)	(Audited)	(Audit
1	Total Income from Operations	1,053.27	1,182.44	1,235.30	2,41
2	Net Profit for the period / year (before tax, exceptional and/or extraordinary items)	141.37	260.18	154.23	41
3	Net Profit for the period / year before tax (after exceptional and/or extraordinary items)	141.37	260.18	-497.04	-23
4	Net Profit for the period / year after tax (after exceptional and/or extraordinary items)	110.13	192.24	-515.47	-323
5	Total Comprehensive income for the period /year [comprising Profit for the period / year (after tax)			Ĩ	
	and other comprehensive Income (after tax)	110.13	192.24	-515.47	-32
6	Paid up Equity Share Capital	1,390.00	1,390.00	1,390.00	1,39
7	Reserves (exluding revaluation reserve)	5,340.73	5,746.09	-515.48	5,23
8	Earnings Per Share (of Rs 10/-each) (not annualized) Basic	0.79	1.38	-3.71	-;
	Diluted	0.79	1.38	-3.71	-;

1) The above is an extract of the detailed format of half year ended 30th September 2024 Financial Results filed with National Stock Exchange Limited under Regulation 33 of the SEBI (Listing and Other Disclosure Requirements) Regulations, 2015. The full format of the Financial Results are available on the Stock Exchange websites (www.nseindia.com/) and Company's website : www.nidanhealthcare.co.in The Company does not have different segments and hence segment wise reporting is not applicable to the Company. 3) Figures of the previous period have been regrouped wherever necessary, to correspond with the figures of the current period. For and on behalf of Board of Directors NIDAN LABORATORIES AND HEALTHCARE LIMITED

Tejal Anil Jayakar Director & CFO DIN:07984686

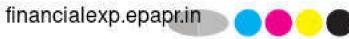






Date : 14th November 2024

Place : Virar







Date: 14.11.2024

Place: New Delhi

Kohínoor Foods Ltd.

Regd./Corporate Office: Pinnacle Business Tower, 10" Floor, Shooting Range Road, Surajkund, Faridabad, Haryana-121001, Ph. No. 0129-4242222, Fax No. 0129-4242233 E-Mail: info@kohinoorfoods.in, Visit us at: www.kohinoorfoods.in

CIN - L52110HR1989PLC070351 EXTRACT OF UN-AUDITED STANDALONE AND CONSOLIDATED FINANCIAL RESULT FOR THE QUARTER/HALF YEAR ENDED ON 30" SEPTEMBER, 2024

					रु. लाख में
Б. Я.	विवरण	समाप्त 3 माह (30/09/2024)	वर्षाद्यतन ऑंकड़े	समाप्त पूर्ववर्त्ती 3 माह (30/06/2024)	समाप्त पूर्ववर्त्ती लेखॉकन वर्ष (31/03/2024)
1	परिचालनों से कुल आय (निवल)	34.62	48.19	13.57	183.67
2	कर पूर्व साधारण गतिविधियों से निवल लाभ / (हानि)	2.33	2,64	0.31	78.55
3	कर पूर्व साधारण गतिविधियों से निवल लाभ / (हानि) (असाधारण मदों के उपरान्त)	2.33	2.64	0.31	78.55
4	कर उपरांत साधारण गतिविधियों से निवल लाभ / (हानि) (असाधारण मदों के उपरान्त)	1.45	1.61	0.16	59.64
5	अवधि हेतु कुल व्यापक आय (कर एवं असाधारण मदों के उपरान्त)	1.45	1.61	0.16	59.64
3	समता अंश पूंजी	380.00	380.00	380.00	380.00
7	आरक्षितियाँ (पुनर्मूल्याँकन आरक्षितियाँ छोड़कर)	638.14	638.14	NA	636.52
3	निवल मूल्य	NA	NA	NA	NA
9	आय प्रति अंश (ईपीएस) (रु. में)				
	(क) ईपीएस – असाधारण मदों से पूर्व मूलभूत तथा तरलीकृत	0.04	0.04	0.00	1.57
	(ख) ईपीएस – असाधारण मदों के उपरांत मूलभूत तथा तरलीकृत	0.04	0.04	0.00	1.57

अन्ना इंफ्रास्ट्रक्चर्स लिमिटेड

सीआईएन : L65910UP1993PLC070612

पंजीकृत कार्यालय : दुकान सं. 1 एवं 3, ई-14/6, प्रथम तल, शॉंता टॉवर,

संजय प्लेस, आगरा - 282002

उपरोक्त परिणाम, सेबी (सूचीबद्धता और अन्य प्रकटीकरण आवश्यकताएं) विनियमन, 2015 के विनियमन 33 के तहत स्टॉक एक्सचेंजों के पास फाइलबद्ध 30 सितंबर 2024 को समाप्त तिमाही तथा अर्द्धवार्षिक एकल वित्तीय परिणामों के विस्तृत प्रारूप का एक साराँश है। दिनांक 30 सितंबर 2024 को समाप्त तिमाही तथा अर्द्धवार्षिक एकल वित्तीय

Ш	ा पारणामा का पूरा प्रारूप,	स्टाक एक्सचज का वबसाइट	www.bsemula.com	୳୯ ଓ୳ଡ଼ାବ୍ୟ ହୋ
				अन्ना इंफ्रास्ट्रक्चर्स लिमिटेड
				हेतु तथा उसकी ओर से
				हस्ता./-
	स्थान : आगरा			(अनिल कुमार अग्रवाल)
	दिनॉंक : 14 नवंबर 2024			पूर्णकालिक निदेशक
- 1	£			

STL Global STL ST STL GLOBAL STL ST STL GLOBAL STL ST STL ST STL ST ST ST ST ST ST ST ST ST ST ST ST ST S								
EXTRACT OF UN-AUDITED FINANCIAL RESULTS FOR THE QUARTER & HALF YEAR ENDED 30 [™] SEPTEMBER, 2024								
Particulars	Quarter Ended (30.09.2024) Unaudited	Half Year Ended (30.09.2024) Unaudited	(Rs. in Lakhs) Corresponding Quarter ended in the previous year (30.09.2023					
Total Income from Operations (net)	2,284.67	4,770.13	2,131.16					
Net Profit / (Loss) for the period (before Tax, Exceptional Items)	(25.96)	(37.98)	(29.79)					
Net Profit / (Loss) for the period	(25.96)	(37.98)	(29.79)					

28			Stan	dalone		Consolidated				
S. No.	Particulars	Quarte	r ended	ended Half Year ended		Quarte	r ended	Half Year ended	Year ended	
		30.09.2024	30.09.2023	30.09.2024	31.03.2024	30.09.2024	30.09.2023	30.09.2024	31.03.2024	
		(Un-audited)	(Un-audited)	(Un-audited)	(Audited)	(Un-audited)	(Un-audited)	(Un-audited)	(Audited)	
1	Total Income from Operations (net)	2353	2203	4753	9573	2353	2203	4753	9573	
2	Net Profit / (Loss) for the period (before Tax, Exceptional and/or Extraordinary items)	-133	-359	-381	-886	-134	-360	-382	-888	
3	Net Profit / (Loss) for the period before tax (after Exceptional and/or Extraordinary items)	-8	-359	-258	-894	i -9	-360	-259	-897	
4	Net Profit / (Loss) for the period after tax (after Exceptional and/or Extraordinary items)	-8	-359	-258	-453	-9	-360	-259	-455	
5	Total Comprehensive Income for the period [Comprising Profit / (Loss) for the period (after tax) and Other Comprehensive Income (after tax)]	-8	-359	-258	-468	-9	-360	-259	-471	
6	Equity Share Capital (face value of Rs. 10/-each)	3707	3707	3707	3707	3707	3707	3707	3707	
7	Earnings Per Share (of Rs. 10/- each) 1. Basic: 2. Diluted:	-0.02 -0.02	-0.97 -0.97	-0.70 -0.70	-1.26 -1.26	-0.02 -0.02	-0.97 -0.97	-0.70 -0.70	-1.27 -1.27	

Regulation 33 of the SEBI (Listing Obligations and Disclosure Requirements) Regulations, 2015. The full format of the Quarter ended on 30" September, 2024 are available on the BSE Limited (BSE) website (www.bseindia.com). National Stock Exchange of India Limited (NSE) website (www.nseindia.com) and on the Company's website (www.kohinoorfoods.in). For Kohinoor Foods Ltd.

Place:	Faridabad	
Date:	: 14" November, 2024	

2

SI.

Date: 14.11.2024

Place: New Delhi

स्थानः नई दिल्ली

दिनांकः 14 नवंबर 2024

स्पा कैपिटल सर्विसेज लिमिटेड

पंजीकृत कार्यालय : 25, सी-ब्लॉक, सामुदायिक केंद्र, जनकपुरी, नई दिल्ली - 110058 वेबसाइट : https://ww.spacapital.com/CapitalServices/ सीआईएन : L65910DL1984PLC018749 दूरभाष सं.: 011 - 45586600, 45675500, ई-मेल आईडी : listing@spacapital.com

30 सितंबर 2024 को समाप्त अर्द्भवर्ष तथा तिमाही के अलेखापरीक्षित वित्तीय परिणामों का विवरण

(रू. करोड़	में,	अंशों	को	एवं	ईपीएस	छोड़कर)
------------	------	-------	----	-----	-------	---------

क्र. सं.	विवरण		समाप्त तिमाई	समाप्त अर्द्धवर्ष	समाप्त वर्ष	
ษ.		sector and the sector provides and	30.06.2024	30.09.2023	30.09.2024	31.03.2024
		अलेखापरीक्षित	अलेखापरीक्षित	अलेखापरीक्षित	अलेखापरीक्षित	लेखापरीक्षित
1	परिचालनों से कुल आय (निवल)	8.824	4.058	4.582	12.882	21.079
2	अवधि हेतु निवल लाभ/(हानि) (कर, आपवादिक एवं/अथवा असाधारण मदों से पूर्व)	0.189	0.136	0,135	0.325	0.191
3	कर पूर्व अवधि हेतु निवल लाभ∕(हानि)					
~	(आपवादिक एवं / अथवा असाधारण मदों के पश्चात्)	0.189	0.136	0.135	0.325	0.191
4	कर पश्चात् अवधि हेतु निवल लाभ/(हानि) (आपवादिक एवं/अथवा असाधारण मदों के पश्चात्)	0.144	0.101	0.095	0.245	0.38
5	अवधि हेतु कुल व्यापक आय [अवधि हेतु लाभ/(हानि) (कर पश्चात्) तथा अन्य व्यापक आय (कर पश्चात्) से समाविष्ट]	0.144	0.101	0.095	0.245	0.38
6	आरक्षितियाँ (पुनर्मूल्याँकन आरक्षित छोड़कर) पूर्ववर्त्ती वर्ष के लेखापरीक्षित तुलन–पत्र में निदर्षितानुसार					13,432
7	समता अंष पूंजी (रु. 10/– प्रत्येक का अंकित मूल्य)	30,74,225	30,74,225	30,74,225	30,74,225	30,74,225
8	आय प्रति अंष	(
1	मूलभूत ः	0.469	0.329	0.309	0.798	1.240
	तरलीकृतः	0.469	0.329	0.309	0.798	1.240
1.	गियाँ : उपरोक्त विवरण, सेबी सूचीकरण विनियमावली 2015 के विनियम 33 के अंतर्गत स्टॉक एक्सचेंजों के पास फाइ वित्तीय परिणामों के विस्तृत प्रारूप का एक साराँश हैं। उक्त अवधि के स वित्तीय परिणामों का पूर्ण प्रारूप, स्टं कंपनी की वेबसाइट (http://www.spacapital.com/CapitalServices/) पर उपलब्ध है। दिनांक 30 सितंबर 2024 को समाप्त अर्द्धवर्ष तथा तिमाही के कंपनी के वित्तीय परिणामों की समीक्षा, लेखापरी आयोजित अपनी बैठक में इनका अनुमोदन किया गया है तथा वित्तीय परिणामों की साँविधिक लेखापरीक्षकों द्वाप् के विनियम 33 के निबंधनों के अंतर्गत समीक्षा की गई है।	ॉक एक्सचेंज व क्षण समिति द्वा	ठी वेबसाइट (w रा की गई है त	ww.bseindia. था निदेषक मण् प्रकटीकरण आग	<u>com</u>) पर और डल द्वारा 13 नः वष्यकतायें) विनि ाण्डल हेतु तथा उ	साथ ही साथ वंबर 2024 को यमावली 2015 उसकी ओर से हस्ता./- संदीप परवाल
	नः नई दिल्ली					प्रबंध निदेशक : 00025803
12-1	ॉक : 14 नवंबर, 2024				ही आहे एस	· · · · · · · · · · · · · · · · · · ·

-	FOR THE QUARTER AND HALF YEAR ENDED SEPTEMBER 30, 2024 (Rs. In Lakhs Standalone Consolidated									
	Particulars	Quarter Ended 30.09.2024 (Unaudited)	Quarter Ended 30.06.2024	Quarter Ended 30.09.2024 (Unaudited)	Year Ended 30.06.2024 (Unaudited)	Year Ended 31.03.2024 (Audited)				
1	Total Income from operations	3		5		-				
2	Net Profit from ordinary activities after tax	(2.73)	(12.08)	(2.73)	(12.08)	(56.04)				
3	Net Profit for the period after tax (after Extraordinary items)	(2.73)	(12.08)	(2.73)	(12.08)	(56.04)				
4	Total Comprehensive Income for the period [Comprising Profit/(Loss) for the period (after tax) and Other Comprehensive Income (after tax)]	(2.73)	(12.08)	(2.73)	(12.08)	(56.04)				
5	Equity paid up share capital	462.56	462.56	462.56	462.56	462.56				
6	Earnings per share (per share in ₹) (Quarterly not annualised) :									
	Basic (₹)	(0.06)	(0.26)	(0.06)	(0.26)	(1.21)				
	Diluted (₹)	(0.06)	(0.26)	(0.06)	(0.26)	(1.21)				

JAUSS POLYMERS LIMITED

CIN: L74899HR1987PLC066065

Registered Office: Plot No. 51, Roz Ka Meo Industrial Area, Sohna, Distt. Gurugram 122103

Notes:

Sd/

(Satnam Arora) Jt. Managing Directo

(DIN: 00010667)

The above unaudited standalone and consolidated results were reviewed and recommended by the Audit Committee & approved by the Board of Directors at their respective meetings held on 14th November, 2024:

The above is an extract of the detailed format of Standalone and Consolidated Financial Results for the Quarter and half Year ended September 30, 2024 filed with the Stock Exchanges under Regulation 33 of the SEBI (Listing and Other Disclosure Requirements) Regulations, 2015. The full format of the audited Financial Results are available on the Stock Exchange websites, www.bseindia.com and on the company website www.jausspolymers.com.

Fo	r Ja	USS	Poly	/mer:	s L	imite	H
						SD	Ņ

Place: Noida	K satish Ra		
Place: Noida Date: 14.11.2024	Managing Director		

बिक्री/ नीलामी सुचना

मैपल लॉजिस्टिक्स प्राइवेट लिमिटेड (परिसमापन में)

परिसमापक : श्री परवीन कुमार अदलखा

परिसमापक कार्यालय : सी−3 / 54 एफएफ जनकपूरी, नई दिल्ली−110058 ई मे ल : Mapleliquidation24@gmail.com, praveenadlakha@gmail.com मोबाई ल : +919899048896

ई—नीलामी

दिवालियापन और दिवालियापन संहिता, 2016 के तहत परिसंपत्तियों की बिक्री पात्रता दस्तावेज जमा करने की अंतिम तिथि : 28 नवंबर 2024 संयंत्र और मशीनरी / दस्तावेजों आदि का निरीक्षण : 04 दिसंबर 2024 से 11 दिसंबर 2024

before Tax (after Exceptional Items)				
Net Profit / (Loss) for the period after	(22.27)	(34.29)	(32.46)	8
tax (after Exceptional items)				
Total Comprehensive Income for the	(22.27)	(34.29)	(32.46)	
period (Comprising Profit/(Loss) for				fa
the period (after tax) and Other				1
Comprehensive Income (after tax)				
Equity Share Capital	2,722.43	2,722.43	2,722.18	2.
(Face Value: Rs. 10/- each)				
Reserves (excluding Revaluation				
Reserve) as shown in the Balance				
Sheet of previous year				रू जी
Earnings Per Share				
(for continuing and discontinued				
operations)				
Basic:	(0.08)	(0.13)	(0.12)	
Diluted:	(0.08)	(0.13)	(0.12)	
Note				

Note:

oforo Toy (offor Eyes

- 1. The above is an extract of the detailed format of Unaudited Financial Results for the quarter and half year ended 30th September, 2024 filed with the Stock Exchanges i.e. NSE & BSE under Regulation 33 of the SEBI (Listing Obligations and Disclosure Requirements) Regulations, 2015 as amended from time to time. The full formats of the Unaudited Financial Results for the quarter and half year ended 30th September, 2024 are available on the Company's Website at www.stl-global.com and on the Stock Exchanges websites at BSE at www.bseindia.com and at NSE at www.nseindia.com respectively.
- 2. The Company business falls within a single business segment in terms of the Indian Accounting Standard- Operating segment during the relevant period, hence no additional disclosures have been furnished.

I		extraordinary items during the quarter and half year
I	ended 30 th September, 2024.	For and on behalf of the Board of Directors of
I		STL Global Limited
I		Sd/-
I		Sh. Sanjiv Kumar Agarwal
	Place: Faridabad	Whole Time Director
I	Date: 14-11-2024	DIN: 00227251

	ट्रिनिटी लीग इंडि सीआईएनः L93000DL19 पंजीकृत कार्यालयः ए-23, मंदाकिनी एन्क्ले निवेशकों के लिए ईमेल आईडीः trinityl 30 सितंबर, 2024 को समाप्त तिमाही के लिए असंव	988PLCO319 वि, अलकनंदा, eague@trini	953 नई दिल्ली-110 tygroup.ind.	in	
क्र. सं.	विवरण	तिमाही समाप्त 30.09.2024 अलेखापरीक्षित	तिमाही समाप्त 30.06.2024 अलेखापरीक्षित		भारतीय रूपये वर्श समाप्त 31.03.2024 लेखापरीक्षित
1	कूल आय	6.10	5.95	5.80	30.90
2	अवधि के लिए शुद्ध लाभ∕(हानि) (कर से पहले, असाधारण और∕या असाधारण मदें)	(4.69)	(39.33)	(3.69)	(321.62)
3	अवधि के लिए शुद्ध लाभ/(हानि) (कर से पहले, असाधारण और/या असाधारण मदें)	(4.69)	(39.33)	(3.69)	(321.62)
4	कर के बाद अवधि के लिए शुद्ध लाभ / (हानि) (असाधारण और / या असाधारण मदों के बाद)	(4.69)	(39.33)	(2.76)	(321.16)
5	अवधि के लिए कुल व्यापक आय [कर के बाद अवधि के लिए लाभ /(हानि) और अन्य व्यापक आय (कर के बाद) शामिल]	(4.69)	(39.33)	(2.76)	(321.16)
6	इक्विटी शेयर पूंजी	791.69	791.69	791.69	791.69
7	प्रति शेयर आयं (10/– रुपये प्रत्येक) (जारी और बंद परिचालन के लिए)	10.000			110,000
	(ए) बेसिक	(0.06)	(0.50)	(0.03)	(4.06)
	(बी) तरल	(0.06)	(0.50)	(0.03)	(4.06)

(लाखों में भारतीय रूपये)

कंसोलिडेटेड फिनवेस्ट एंड होल्डिंग्स लिमिटेड पंजीकृत कार्यालयः 19वां के.एम., हापुड-बुलंदशहर रोड, पी.क्षे. गुलावठी, जिला बुलन्दशहर (उ.प्र.) – 203408 प्रधान कार्यालयः प्लॉट नं. 12, सेक्टर बी–1, स्थानीय शॉपिंग कॉम्प्लेक्स, वसंत कुंज, नई दिल्ली – 110070 कोन नंबरः 011–40322100, सीआईएन: L33200UP1993PLC015474 ई–मेल: cs_cfhl@jindalgroup.com, वेबसाइट: www.consofinvest.com 30 सितंबर 2024 को समाप्त तिमाही और छमाही के लिए स्टैंडअलोन अलेखापरीक्षित वित्तीय परिणामों के विवरण (ईपीएस लोडकर तरल रूपये में							
विवरण	समाप्त तिमाही 30.09.2024	समाप्त तिमाही 30.09.2023	समाप्त छमाही 30.09.2024	समाप्त वर्ष 31.03.2024			
	जलेखापरीक्षित	अलेखापरीवित	<u>कले खापरीक्षित</u>				
परिचालन से कुल आय	1722	1388	3,181	5,169			
अवधि के लिए शुद्ध लाभ (असाधारण मदौ और कर पूर्व)	1,367	1,361	3,126	5,090			
अवधि के लिए कर पूर्व शुद्ध लाम (असाधारण और/या असामान्य मदों के बाद)	1,367	1,361	3,126	5,090			
अवधि के लिए कर के बाद शुद्ध लाभ (असाधारण और/या असामान्य मदों के बाद)	4,716	994	7,012	4,646			
अवधि के लिए कुल व्यापक आय (जिसमें अवधि के लिए लाम/(हानि) (कर के बाद) और अन्य व्यापक आय (कर के बाद) शमिल हैं)	5,454	1,246	11,545	6,480			
प्रवत्त इक्विटी शेयर पूंजी (प्रत्येक का अंकित मुल्य रूपये 10/- है)	3233	3233	3233	3,233			
शुद्ध लाम (वार्षिक नहीं) पर प्रति शेयर आय (ईपीएस) (प्रति रूपये 10/-) - मूल और परिसमाप्त	14.59	3.07	21.69	14.37			

ावत्ताय परिणाम कंपनी आधीनयम 2013 की धारा 133 के तहत निदिष्ट भारतीय लेखा मानको ("इंड एएस") के सहपठित जारी किए गए प्रासंगिक नियमों के अनुरूप निर्मित किए गए हैं।

उपरोक्त परिणामों की समीक्षा लेखा परीक्षा समिति द्वारा की गई है और 14 नवंबर को आयोजित निवेशक मंडल की संबंधित बैठकों के समझ रिकॉर्ड पर प्रस्तुत की गई है और इन परिणामों की समीक्षा कंपनी के वैधानिक लेखा परीक्षकों द्वारा की गई है।

3 उपरोक्त सेवी (सूचीबद्धता दायित्व और प्रकटीकरण आवश्यकताएँ) विनियम, 2015 के विनियमन 33 के तहत स्टॉक एक्सचेंजों के समझ दायर किए गए गैर-लेखापरीक्षित वित्तीय परिणामों के विस्तृत प्रारूप का विवरण है। वित्तीय परिणामों का पूर्ण प्रारूप स्टॉक एक्सचेंज वेवसाइट (www.nseindia.com) और कंपनी की वेवसाइट www.consofinvest.com पर भी उपलब्ध है।

बोर्ड के आदेश द्वारा

कृते कंसोलिडेटेड फिनवेस्ट एंड होल्डिंग्स लिमिटेड

हस्ता/-संजीव कुमार अग्रवाल प्रबंध निदेशक

डीआईएनः 01623575

APEX CAPITAL AND FINANCE LIMITED
CIN: L65910DL1985PLC021241
Regd. Office: L-3, Green Park Extension, New Delhi – 110016
Email: contact@apexfinancials.in; Website: www.apexfinancials.in; Tele-Fax: +91 11 40348775
EXTRACTS OF STANDALONE UNAUDITED FINANCIAL RESULTS FOR THE QUARTER AND HALF YEAR ENDED ON SEPTEMBER 30, 2024
(Rs. in Lacs)

			(NS. 11 Lacs)		
	Quarter	Half Year	Quarter	Year	
PARTICIJI ARS	Ended	Ended	Ended	Ended	

ईएमडी जमा करने की अंतिम तिथि : 13 दिसंबर 2024 (शाम 4.00 बजे तक) नीलामी की तिथि और समय : 15 दिसंबर 2024 को शाम 3.00 बजे से शाम 05.00 बजे तक ई—नीलामी वेबसाइट : https://www.eauctions.co.in/

मैपल लॉजिस्टिक्स प्राइवेट लिमिटेड (परिसमापन में) के स्वामित्व वाले प्लांट और मशीनरी, फर्नीचर और फिक्सचर और प्लॉट की बिक्री, जो माननीय राष्ट्रीय कंपनी कानून न्यायाधिकरण, नई दिल्ली पीठ कोर्ट 🛛 द्वारा नियुक्त परिसमापक द्वारा गठित परिसमापन एस्टेट का हिस्सा है, दिनांक 07 नवंबर, 2023 का आदेश । बिक्री ई—नीलामी मंच यानी मेसर्स लिंकस्टार इंफोसिस प्राइवेट लिमिटेड की वेबसाइट https://www.eauctions.co.in/ के माध्यम से नीचे हस्ताक्षरकर्ता द्वारा की जाएगी ।

आरक्षित मूल्य (रू)	ईएमती संशि (रू)	वृद्धिशील मूल्य (रू)
₹3694032 / – (रुपये छत्तीस लाख चौरानबे हजार बत्तीस मात्र)	₹369400 / — (रुपये तीन लाख उनसठ हजार चार सौ मात्र)	₹36000 / – (रुपये छत्तीस हजार मात्र)
१४७७२८ / – (रुपये सैतालीस हजार सात सौअट्टाईस मात्र)	र 4770 ∕ – (रुपये चार हजार सात सौ सत्तर मात्र)	₹ 1000 / (केवल एक हजार रुपये)
₹ 10006639 / – (रूपये एक करोड छह हजार छह सौ उनतालीस मात्र)	र 1000000 / – (केवल दस लाख रूपये)	₹50000 / — (पचास हजार रूपयेमात्र)
₹1577000 /— (पन्द्रह लाख सत्तर हजार रूपये माञ)	र 157700 /— (रुपये एक लाख सत्तावन हजार सात सौ मात्र)	₹15000 /— (रुपये तीस हजारमात्र)
	₹ 3894032 / (रुपये छत्तीस लाख चौरानबे ठजार बत्तीस मात्र) ₹ 47728 / (रुपये सैतालीस हजार सात सौ अद्वाईस मात्र) ₹ 10006639 / (रुपये एक करोड छह हजार छह सौ उनतालीस मात्र) ₹ 1577000 / (पन्द्र ह लाख सत्तर	(स) (स) ₹3694032 / (रुपये छत्तीस लाख चौरानबे इजार बत्तीस मात्र) ₹369400 / (रुपये छत्तीस लाख जनसठ हजार चार सौ मात्र) ₹47728 / - (रुपये सँतालीस हजार सात सौ अट्ठाईस मात्र) ₹4770 / - (रुपये चार हजार सात सौ अट्ठाईस मात्र) ₹10006639 / - (रुपये एक करोड छह हजार छह सौ जनतालीस मात्र) ₹1000000 / - (कंवल दस लाख रुपये) ₹157700 / - (पन्द्रह लाख सत्तर हजार रुपये मात्र) ₹157700 / - (रुपये एक लाख सत्तावन हजार सात

महत्वपूर्ण नोटः

दिनांक: 14.11.2024

रथानः नई दिल्ली

. ई—नीलामी "जैसा है, जैसा है" और "जो भी है" के आधार पर अनुमोदित सेवा प्रदाता मैसर्स लिंकस्टार इंफोसिस प्राइवेट लिमिटेड के माध्यम से आयोजित की जाएगी ।

2. संपत्तियों के विवरण, ऑनलाइन ई--नीलामी बोली फॉर्म, घोषणा और वचन पत्र, ऑनलाइन नीलामी बिक्री के सामान्य नियम

और शर्तों वाले पूर्ण ई--नीलामी प्रक्रिया दस्तावेज वेवसाइट www.eauctions.co.in पर उपलब्ध हैं ।

3. बिक्री दिवाला और दिवालियापन संहिता; 2016 और उसके तहत बनाए गए विनियमों के प्रावधानों के अधीन होगी |

4. किसी भी प्रश्न के लिए कृपया mapleliquidation24@gmail.com पर मेल भेजें या परिसमापक को कॉल करें । इस्ता 🗸 –

परवीन कुमार अदलखा

पंजीकरण संख्याः IBBI/IPA-002/IP-N01034/2020-2021/13336 ईमेलः mapleliquidation24@gmail.com | Mob.: 9899048896

"IMPORTANT"
Whilst care is taken prior to acceptance of advertising copy, it is not possible to verify its contents. The Indian Express (P) Limited cannot be held responsible for such contents, nor for any loss or damage incurred as a result of transactions with companies, advertising in its newspapers or Publications. We therefore recommend that readers before sending any monies or entering into any agreements with advertisers or otherwise acting on an
manner whatsoever.

A	RITCO LOG 508, Jyoti Shikhar Tower, Dist Corporate Identity Nu	rict Centre, Jana	kpuri, New Delhi	-110058	
	STATEMENT OF UN-AUDITED CON THE QUARTER AND HALF YE				
				(Rs. Ir	n Lakh except EPS
Sr.		Quarte	er Ended	Half Year Ended	Year Ended
No.	Particulars	30th Sept, 2024 (Unaudited)	30th June, 2024 (Unaudited)	30th Sept, 2024 (Unaudited	31st March, 2024 (Audited)
1.	Total income from Operations	27,909.15	25,222.75	53,131.90	93,330.27
2.	Net Profit/(Loss) for the Period (Before Tax, Exceptional and/or Extraordinary items#)	1,432.30	1,184.25	2,616.56	4,480.41
3.	Net Profit/(Loss) for the Period Before Tax (After Exceptional and/or Extraordinary items#)	1,432.30	1,184.25	2,616.56	4,480.41
4.	Total Comprehensive Income for the period [Comprising Profit/(Loss) for the period (After tax) and other comprehensive Income (After Tax)]	1,036.31	875.62	1,911.94	3,263.48
5.	Reserve (excluding Revaluation reserve) as shown in the Audited balance sheet of the previous year	-	-	-	15,704.57
6.	Earning per Share (of 10/- each) (1) Basic (2) Diluted	3.99 3.98	3.53 3.50	7.33 7.31	13.34 13.22
Notes 1.Add	: itional information on standalone financial results is as follows:	-			
Sr.		Quarter Ended		Half Year Ended	Year Ended
No.	Particulars	30th Sept, 2024 (Unaudited)	30th June, 2024 (Unaudited)	30th Sept, 2024 (Unaudited	31st March, 2024 (Audited)
1.	Total Income from Operations	27,909.15	25,222.71	53,131.86	93,330.25
2.	Profit before Tax	1,544.53	1,246.07	2,790.61	4,624.45
3.	Profit after Tax	1,145.43	926.16	2,071.60	3,408.77
4.	Earning per Share (of 10/- each) (1) Basic (2) Dilluted	4.42 4.41	3.78 3.46	8.00 7.98	13.93 13.80

क्र. सं.	विवरण	तिमाही समाप्त	तिमाही समाप्त	तिमाही समाप्त	वर्श समाप्त	140.		
		30.09.2024	30.06.2024	30.09.2023	31.03.2024			
- 144 10		अलेखापरीक्षित	अलेखापरीक्षित	अलेखापरीक्षित	लेखापरीक्षित	1	Total Incon	
1	कुल आय	6.10	5.95	.5.80	30.90	1	Total Incon	
2	अवधि के लिए शुद्ध लाभ/(हानि) (कर से पहले, असाधारण और/या असाधारण मदें)	(4.69)	(2.41)	(3.69)	(6:16)	2	Net Profit/(Exceptiona	
3	एसोसिएट में लाभ / (हानि) में हिस्सा	<u> </u>	(38.08)	(71.13)	(264.55)	3	Net Profit/(
4	अवधि के लिए शुद्ध लाभ / (हानि) (कर से पहले, असाधारण और / या						(after Exce	
_	असाधारण मदें)	(4.69)	(40.49)	(74.82)	(270.71)	4	4 Net Profit/	
5	कर के बाद अवधि के लिए शुद्ध लाभ / (हानि) (असाधारण और / या	110000000	1002503030	9559855754	P-025-25-252		(after Exce	
82	असाधारण मदों के बाद)	(4.69)	(40.49)	(73.89)	(270.25)	5	Total Com	
6	अवधि के लिए कुल व्यापक आय [कर के बाद अवधि के लिए लाभ / (हानि) और अन्य व्यापक आय (कर के बाद) शामिल]	10/11/21/2		100000000000000	10.000 CC + 1		[Comprisin and Other	
		(4.69)	(40.49)	(73.89)	(270.25)	6	Paid-up Ec	
7	इक्विटी शेयर पूंजी	791.69	791.69	791.69	791.69		Rs. 10/- ea	
8	प्रति शेयर आय (10 / – रुपये प्रत्येक)					7	Reserves (
	(जारी और बंद परिचालन के लिए)			1.222036	10000		in the Audi	
	(ए) बेसिक	(0.06)	(0.51)	(0.93)	(3.41)	8	Earnings P	
	(बी) तरल	(0.06)	(0.51)	(0.93)	(3,41)	0	(for continu	
	परीक्षित एकल और समेकित वित्तीय परिणामों के लिए नोट्स						Basic (Rs.)	
4	जारोक गरिणामें की लेखारीक्षा समिति टारा समीक्षा की गई है	भौर 14 सतंबर	२०२४ को आगो	जिन जनकी रौट	कमें चिटेशक		```	

1	उपरोक्त परिणामों की लेखापरीक्षा समिति द्वारा समीक्षा की गई है और 14 नवंबर, 2024 को आयोजित उनकी बैठक में निदेशक	l
	मंडल द्वारा अनुमोदित किया गया है।	

- 2 कंपनी के वैधानिक लेखा परीक्षकों ने 30 सितंबर, 2024 को समाप्त तिमाही के लिए असंपरीक्षित एकल और समेकित वित्तीय परिणामों की सीमित समीक्षा की है, जैसा कि संशोधित भारतीय प्रतिभूति और विनिमय बोर्ड (सूचीबद्धता दायित्व और प्रकटीकरण आवश्यकताएँ) विनियम, 2015 के विनियम 33 के तहत आवश्यक है।
- 3 कंपनी और उसके सहयोगी एक खंड में काम करते हैं, इसलिए कोई खंड रिपोर्टिंग प्रदान नहीं की जाती है।

दिनांकः १४ नवंबर, २०२४

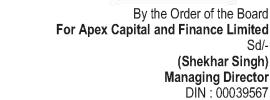
स्थानः नोएडा

- 4 30 जून, 2024 को समाप्त तिमाही के दौरान, कंपनी ने खातों में सहयोगियों में किए गए निवेश के मूल्य में 30 जून, 2024 तक सहयोगी कंपनी द्वारा उठाए गए कुल घाटे की राशि पर विचार करते हुए 36.92 लाख रुपये और इसे अन्य खर्चों में शामिल किया गया है।
- 5 30 सितंबर, 2024 को समाप्त तिमाही और छमाही में, सहयोगी कंपनी में घाटे के हिस्से का लेखा सहयोगी कंपनी में इकाई हित की सीमा तक सीमित है।
- 6 विवेक के मामले पर विचार करते हुए, 30 सितंबर, 2024 को समाप्त तिमाही और छमाही के लिए घाटे और अन्य कटौती योग्य व्यय पर आस्थगित कर परिसंपत्तियां नहीं बनाई गई हैं।
- 7 पिछली अवधि के आंकड़ों को वर्तमान अवधि के वर्गीकरण के अनुरूप, जहाँ भी आवश्यक हो, पुनर्समूहित/पुनर्वर्गीकृत किया गया है।

ट्रिनिटी लीग इंडिया लिमिटेड के लिए हस्ता/- देविंदर कुमार जैन प्रबंध निदेशक डीनः 00437646

INO.	FARTICULARS	Ended	Ended	Ended	Ended
		30/09/2024	30/09/2024	30/09/2023	31/03/2024
		(Unaudited)	(Unaudited)	(Unaudited)	(Audited)
1	Total Income from operations	54.95	106.02	118.45	1029.02
2	Net Profit/(Loss) for the period (before Tax, Exceptional and/or Extraordinary items)	0.21	5.29	17.23	599.90
3	Net Profit/(Loss) for the period before tax (after Exceptional and/or Extraordinary items)	0.21	5.29	17.23	599.90
4	Net Profit/(Loss) for the period after tax (after Exceptional and/or Extraordinary items)	0.16	3.95	12.89	448.87
5	Total Comprehensive Income for the period [Comprising Profit/(Loss) for the period (after tax) and Other Comprehensive Income (after tax)]	0.16	3.95	12.89	448.87
6	Paid-up Equity Share Capital (Face Value of Rs. 10/- each)	592.00	592.00	592.00	592.00
7	Reserves (excluding Revaluation Reserve) as shown in the Audited Balance Sheet of the previous year	-	-	-	2483.73
8	Earnings Per Share (of Rs. 10/- each) (for continuing and discontinuing operations)	_	_	_	_
	Basic (Rs.)	_	0.07	0.22	7.58
	Diluted (Rs.)	-	0.07	0.22	7.58
NOT	ES:		···	57	7
1.	The above unaudited financial results of the Company for the quarter and half year ended September 30, 2024 have been reviewed and recommended by the Audit Committee in its meeting held on 14.11.2024 and thereafter approved and taken on record by the Board of Directors in its meeting held on 14.11.2024. The Statutory Auditors of the Company have carried out a Limited Review of the aforesaid financial results.				
2.	The above is an extract of the detailed format of quarterly financial results filed with BSE Limited under				

Regulation 33 of the SEBI (Listing Obligations and Disclosure Requirements) Regulations, 2015. The full format of the Unaudited financial results for the quarter and half year ended September 30, 2024 are available on the Stock Exchange Website at www.bseindia.com and on the Company's Website at www.apexfinancials.in



2. The above un-audited finanancial results have been reviewed by the Audit Committee and approved by the Board of Directors at their respective meetings held on 13th November, 2024

3. The above is an extract of the detailed format of financial result filed with the stock exchange under regulation 33 of the SEBI (Listing obligations and disclosure requirement) regulations, 2015 for the quarter and half year ended 30th September 2024. The financial results are available on the websites of the stock exchanges at www.nseindia.com and www.bseindia.com

Exchange and/or extra ordinary items adjusted in the statement of Profit and Loss in accordance with IND-AS rules, whichever is applicable

On behalf of Board of Directors Place :- Gurugram Man Mohan Pal Singh Chadha Date:- 13.11.2024 **Chairman & Whole Time Director**

www.readwhere.com





