



Bansal Wire Industries Limited

Manufacturers of Steel Wires

Date: August 1, 2024

To BSE LIMITED Phiroze Jeejeebhoy Towers Dalal Street, Mumbai – 400 001

National Stock Exchange of India Limited Exchange Plaza, C-1, Block G Bandra Kurla Complex Bandra (E), Mumbai – 400 051

Scrip Code:544209

Trading Symbol: BANSALWIRE

Dear Sir/Madam,

Subject: Disclosure under Regulation 30 of the SEBI (Listing Obligations and Disclosure Requirements) Regulations, 2015

Pursuant to the Regulation 30 of the SEBI (Listing Obligations and Disclosure Requirements) Regulations, 2015, we are enclosing herewith a copy of the investor presentation on Un-Audited Financial results of the Company for the quarter ended June, 30 2024.

This is for information and Records of the Exchanges and the Members.

For Bansal Wire Industries Limited

Sumit Gupta Company Secretary and Compliance Officer Encl. As above




WE WIRE THE WORLD

Bansal Wire Industries Limited

Q1 FY25 Investor Presentation August 2024

Agenda





MD & CEO's Message





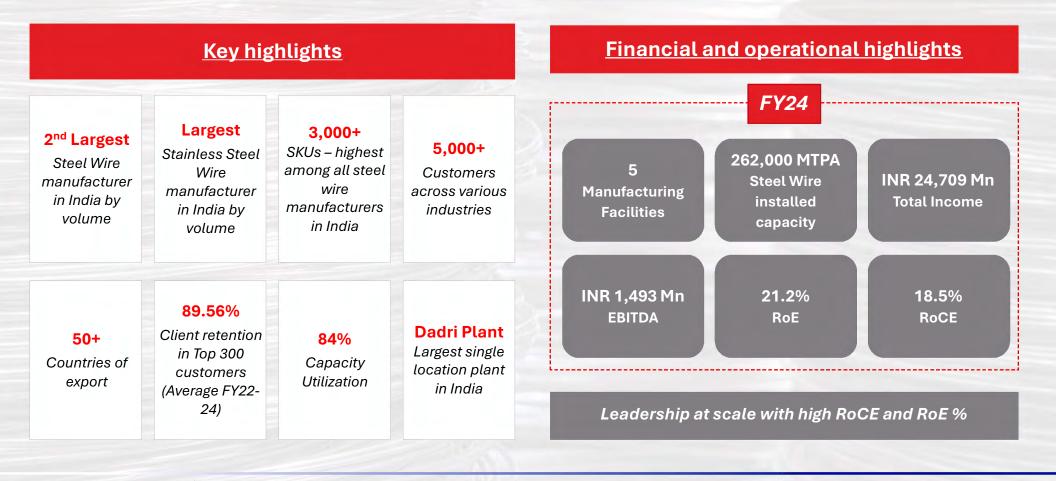
Following the tremendous success of our recent Initial Public Offering (IPO), we are thrilled to announce another outstanding quarterly performance, showcasing our operational efficiencies and capabilities. We anticipate sustained growth momentum throughout FY25 as the Government's ongoing focus on infrastructure development, automotive industry and an expected increase in capital expenditure, presents a highly favourable environment for our industry. Bansal Wire is strategically positioned to capitalize on these opportunities and drive continued success in the coming years.

Company Overview

BANS

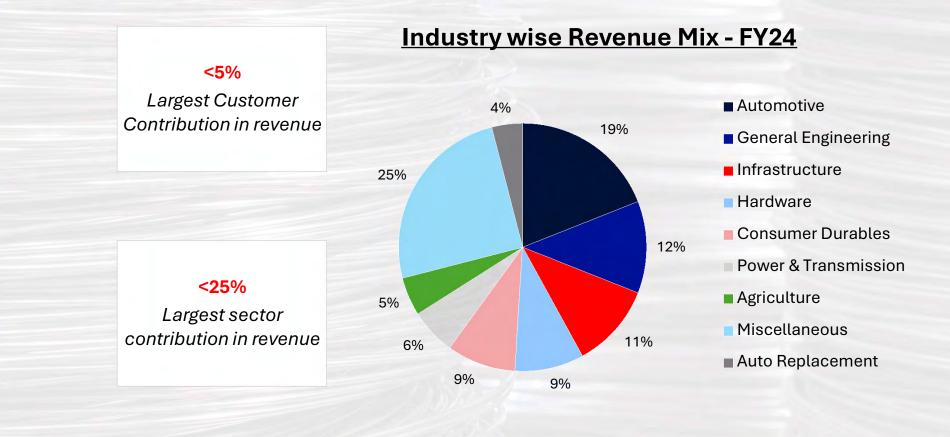
Highly reputed brand in existence for more than 85 years...





...with diversified customer base and industries served






Quarterly Snapshot

BANS

7





Revenue, EBITDA and Profitability surges on sustained cost-control measures and higher volume

₹ million unless otherwise stated



Consolidated Quarterly P&L

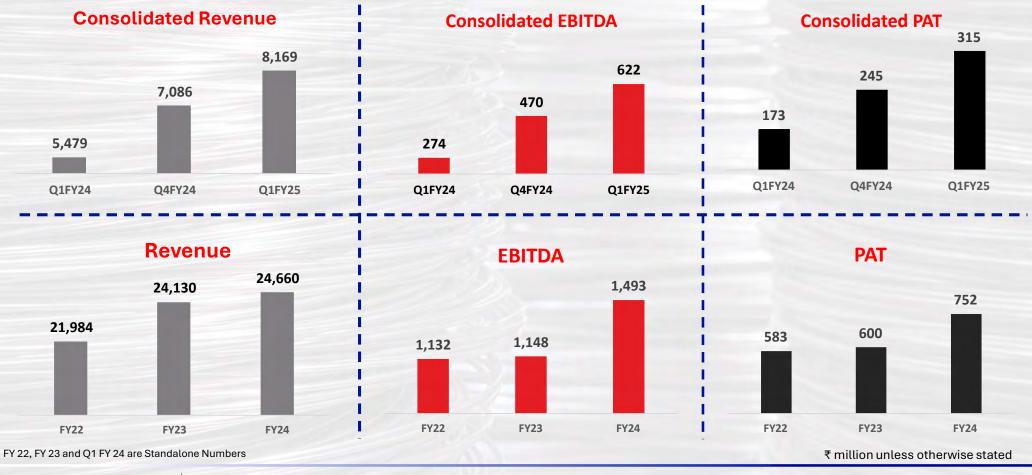
Particulars	Q1 FY25	Q4 FY24	QoQ (%)	Q1 FY 2024 *	ΥοΥ%
Revenue from Operations	8,169.2	7,086.2	15.3%	5,479.1	49.1%
Other Income	13.2	13.0	1.2%	10.5	26.0%
Total Income	8,182.3	7,099.2	15.3%	5,489.6	49.1%
		``			
EBITDA	622.4	470.0	32.4%	273.8	127.4%
PBT before Exceptional Items	445.6	317.9	40.2%	190.5	133.9%
Exceptional Items Profit/(Loss)	(0.8)	0.3	(372.2%)	0.0	(100.0%)
PBT after Exceptional Items	444.8	318.2	39.8%	190.5	133.5%
Profit After Tax (PAT)	315.1	244.7	28.8%	173.0	82.2%
Basic and diluted EPS (in ₹)	2.4	1.9	23.4%	1.4	74.5%

* Q1 FY 24 are standalone numbers

₹ million unless otherwise stated

Financial Highlights





Bansal Wire Industries Limited | Q1 FY25 Investor Presentation

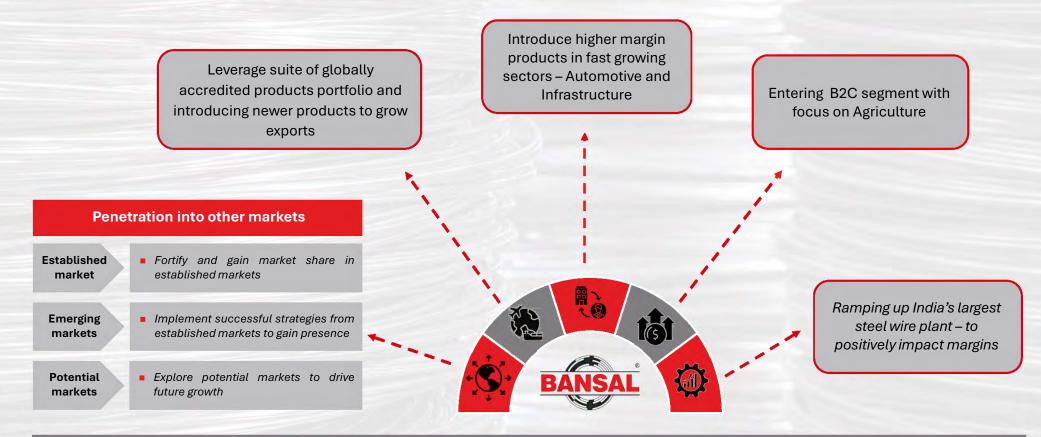
10

Way Forward

11

Five-pronged strategy for robust growth trajectory





Strategic focus on increasing geographical presence and increasing margins



Bansal Wire Industries Limited | Q1 FY25 Investor Presentation

R

Bansal Wire - P&L



Deutieuleue	Standalone			Consolidated
Particulars	FY24	FY23	FY22	FY24
Revenue from Operations	22,843.8	24,130.1	21,983.6	24,660.3
Other Income	43.1	95.6	67.1	48.5
Total Income	22,886.9	24,225.7	22,050.7	24,708.9
Total Expenses	21,951.1	23,409.6	21,269.4	23,638.9
PBT before Exceptional items	935.8	816.1	781.3	1,070.0
Exceptional Items Profit/(Loss)	31.5	-	0.0	31.6
PBT after Exceptional Items	967.3	816.1	781.3	1,101.6
Tax expense	283.0	216.2	198.8	349.2
Profit After Tax (PAT)	684.2	599.9	582.5	752.4
Basic and diluted Earnings per share (in ₹)	5.4	4.7	4.7	5.8



Bansal Wire – Standalone Balance sheet

Assets	FY24	FY23	FY22
Fixed Assets	4,474.7	2,263.9	1,440.0
Property. plant and equipment	1,416.4	1,155.1	1,155.8
Capital Work in Progress	2,018.0	378.7	4.3
Other non-current assets	1,040.3	730.1	279.9
Current assets	6,049.4	5,262.2	5,539.3
Inventories	2,550.1	2,438.8	2,646.7
Trade receivables	2,731.0	2,523.8	2,488.2
Other current assets	768.3	299.6	404.4
Total Assets	10,524.1	7,526.1	6,979.3

Liabilities	FY24	FY23	FY22
Equity share capital	637.3	91.0	91.0
Other equity	2,903.4	2,769.7	2,174.1
Total Equity	3,540.7	2,860.7	2,265.1
Non-current liabilities	2,983.3	2,060.0	1,319.8
Borrowings	2,889.2	1,970.7	1,227.2
Provisions	31.7	26.9	24.0
Deferred tax Liabilities (net)	62.4	62.4	68.6
Current liabilities	4,000.2	2,605.4	3,404.9
Borrowings	3,144.1	2,251.2	2,904.3
Trade payables	477.4	28.5	46.1
Other current liabilities	378.7	325.8	444.1
Total Equity and Liabilities	10,524.1	7,526.1	6,979.3



This Presentation has been prepared by the Company based on information and data which the Company considers reliable, but the Company makes no representation or warranty, express or implied, whatsoever, and no reliance shall be placed on, the truth, accuracy, completeness, fairness and reasonableness of the contents of this Presentation . This Presentation may not be all inclusive and may not contain all the information that you may consider material . Any liability in respect of the contents of, or any omission from, this Presentation is expressly excluded.

This presentation may contain, words or phrases like "will", "aim" "believe", "expect", "projects", "plans", "will continue", "anticipate", "intend", "estimate" and similar expressions or variations of these expressions, that are "forward-looking statements that involve risks and uncertainties and are based on certain beliefs, plans and expectations of the Company. Such forward-looking statements are subject to certain risks and uncertainties like regulatory changes, local political or economic developments, technological risks, and many other factors that could cause our actual results to differ materially from those contemplated by the relevant forward-looking statements.

Bansal Wire Industries Limited will not be in any way responsible for any action taken based on such statements and undertakes no obligation to publicly update these forward-looking statements to reflect subsequent events or circumstances.



Thank You

We express our heartfelt gratitude to all our stakeholders for their trust and solicit their continued patronage to make Bansal Wire grow exponentially in the coming years.