CIN: L51109WB1992PLC055082

Registered Office: 8A & 8B, Satyam Towers, 3, Alipore Road, Kolkata – 700 027.

Phone No.: (033) 2479-1951, Fax: (033) 2479-1952

Email: adarshmercantile@gmail.com,Website:www.adarshmercantile.in

#### 24.08.2024

The Secretary,

BSE Limited, Phiroze Jeejeebhoy Towers Dalal Street, **Mumbai – 400 001.** 

Dear Sir.

#### Code No.- 538563

REG: COMPLIANCE UNDER REGULATION 34(1) OF THE SEBI (LISTING OBLIGATIONS AND DISCLOSURE REQUIREMENTS) REGULATIONS, 2015 - ANNUAL REPORT FOR THE FINANCIAL YEAR ENDED 31<sup>ST</sup> MARCH, 2024.

Pursuant to Regulation 34(1) of SEBI (Listing Obligations and Disclosure Requirements) Regulations, 2015, we are enclosing herewith the Annual Report of the Company for the financial year 2023-24 along with the Notice of Annual General Meeting of the Company scheduled to be held on Monday, **16<sup>th</sup> September**, **2024** as send to the members of the Company on 24<sup>th</sup> August, 2024 through electronic mode.

The Annual Report for the Financial Year 2023-24 is also available on the website of the Company at www.adarshmercantile.in.

Yours faithfully,

For Adarsh Mercantile Limited

RADHIKA

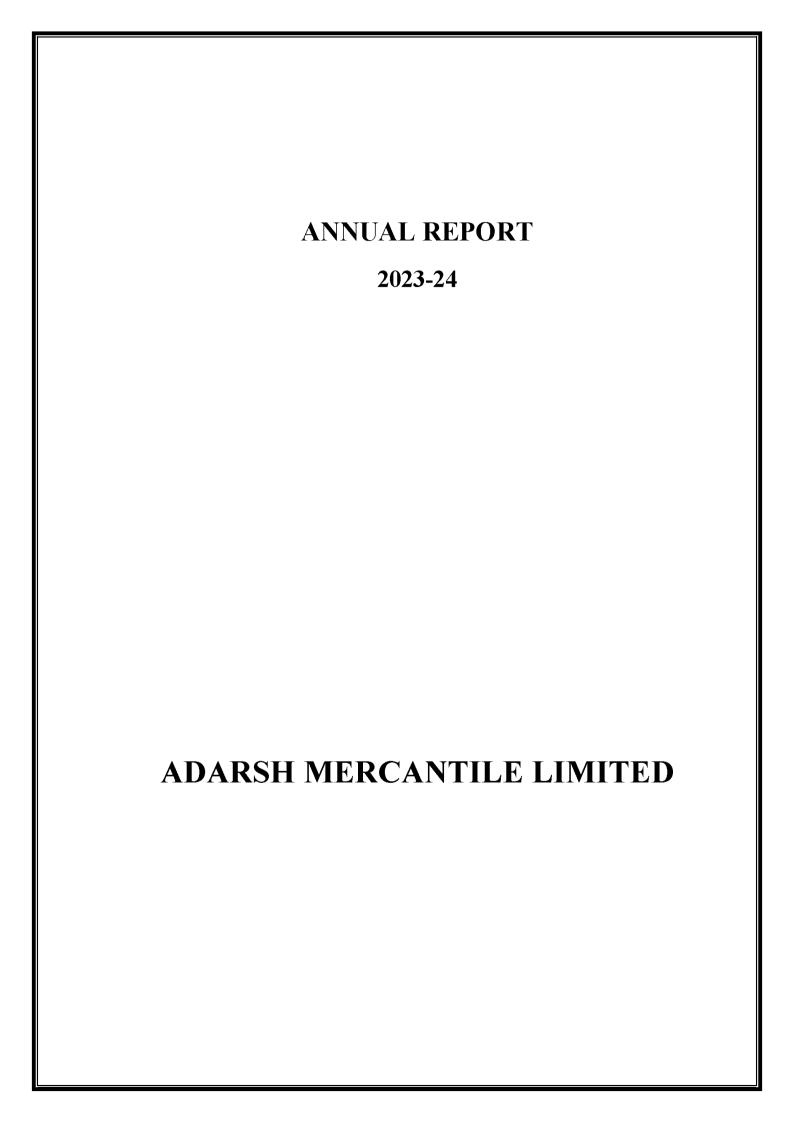
Digitally signed by RADHIKA MAYARAMKA

MAYARAMKA

Date: 2024.08.24
13:37:40 +05'30'

Radhika Mayaramka Company Secretary

Encl: As above



CIN: L51109WB1992PLC055082

#### **CORPORATE INFORMATION**

#### **BOARD OF DIRECTORS**

SUCHITA CHHAWCHHARIA – EXECUTIVE DIRECTOR

ARITRA BASU - NON-EXECUTIVE DIRECTOR

SUNDAR LAL MOHTA - INDEPENDENT DIRECTOR

MANISH KHAITAN - INDEPENDENT DIRECTOR

#### CHIEF FINANCIAL OFFICER

MR. SHIV SHANKAR SHARMA

#### COMPANY SECRETARY AND COMPLIANCE OFFICER

MS. RADHIKA MAYARAMKA (Appointed w.e.f 08.02.2024)

#### **STATUTORY AUDITORS**

M/S. NKSJ & ASSOCIATES CHARTERED ACCOUTANTS EMBASSY BUILDING, FLAT 1B,1<sup>ST</sup> FLOOR, 4, SHAKESPEARE SARANI, KOLKATA - 700071

#### **REGISTERED OFFICE**

8A & 8B, SATYAM TOWERS, 3, ALIPORE ROAD, KOLKATA – 700027

#### REGISTRAR

M/S. NICHE TECHNOLOGIES PRIVATE LIMITED 3 A, AUCKLAND PLACE, ROOM NO. 7A & 7B, 7<sup>TH</sup>FLOOR, KOLKATA-700017

#### **CONTENTS**

Corporate Information
Notice
Director's Report
Standalone Independent Auditor's Report
Standalone Balance Sheet
Standalone Statement of Changes in Equity
Standalone Statement of Profit & Loss Account
Standalone Cash Flow Statement
Notes on Standalone Financial Statements
Consolidated Independent Auditor's Report
Consolidated Balance Sheet
Consolidated Statement of Changes in Equity
Consolidated Statement of Profit & Loss Account
Consolidated Cash Flow Statement
Notes on Consolidated Financial Statements
Email-id Registration Form
Attendance Slip
Proxy Form
ECS Form
Nomination Form

CIN: L51109WB1992PLC055082

Registered Office: 8A & 8B, Satyam Towers, 3, Alipore Road, Kolkata – 700 027. Phone No: (033) 2479-1951, Fax: (033) 2479-1952

Email:adarshmercantile@gmail.com, Website:www.adarshmercantile.in

#### **NOTICE**

**NOTICE** is hereby given that the Annual General Meeting of the Members of **M/s. ADARSH MERCANTILE LIMITED** will be held at the Registered Office of the Company at 8A & 8B, Satyam Towers, 3, Alipore Road, Kolkata – 700027 on **Monday, the 16<sup>th</sup> day of September, 2024** at **12:30 P.M.** to transact the following business:

#### **ORDINARY BUSINESS:**

- To receive, consider and adopt the Audited Standalone and Consolidated Financial Statements of the Company which comprises of Balance Sheet as on 31<sup>st</sup>March, 2024, Profit & Loss Account, Statement of Changes in Equity and the Cash Flow Statement for the year ended as on that date together with Report of Directors' and Auditors' thereon.
- 2. To appoint a Director in place of Mr. Aritra Basu (DIN:06779222), who retires by rotation and being eligible offers himself for re-appointment.

#### **SPECIAL BUSINESS:**

#### 3. <u>RE-APPOINTMENT OF MRS. SUCHITA CHHAWCHHARIA (DIN: 00044063)</u> AS AN EXECUTIVE DIRECTOR

To consider and if thought fit, to pass, with or without modification(s) the following resolution as a Special Resolution:

"RESOLVED THAT in accordance with the provisions of Sections 196, 197, 198 and 203 read with Schedule V and all other applicable provisions of the Companies Act, 2013 and the Companies (Appointment and Remuneration of Managerial Personnel) Rules, 2014 (including any statutory modification(s) or re-enactment thereof, for the time being in force), approval of the Company be and is hereby accorded to the appointment of Mrs. Suchita Chhawchharia (holding DIN: 00044063), as an Executive Director of the Company and also designated as Key Managerial Personnel (KMP), for a period of 3 (three) years with effect from 1st April, 2024 on the terms and conditions including remuneration as set out in the Statement annexed to the Notice convening this Meeting and as recommended by the Nomination and Remuneration Committee and approved by the Board of Directors hereinafter referred to as "the Board" which term shall be deemed to include the Nomination and Remuneration Committee of the Board), with liberty to the Board to alter and vary the terms and conditions of the said reappointment and / or remuneration as it may deem fit and as may be acceptable to Mrs.

Suchita Chhawchharia, subject to the same not exceeding the limits specified under Schedule V of the Companies Act, 2013.

**FURTHER RESOLVED THAT** the Board of Directors of the Company be and is hereby authorised to do all acts, deeds and things and take all such steps as may be necessary, proper or expedient to give effect to this resolution."

By Order of the Board of Directors
For Adarsh Mercantile Limited

Sd/-Radhika Mayaramka Company Secretary and Compliance Officer

Place: *Kolkata*Date: *09.08.2024* 

#### **NOTES:**

- 1. The Statement pursuant to Section 102 (1) of the Companies Act, 2013("the Act"), with respect to the Special Business to be transacted at the Annual General Meeting is annexed hereto.
- 2. The profile of the Directors seeking appointment/ re-appointment, as required in terms of applicable regulations of Securities & Exchange Board of India (Listing Obligations and Disclosure Requirements) Regulations, 2015 entered with the Stock Exchange and Secretarial Standard 2 as issued by the Institute of Company Secretaries of India is annexed hereto and forms part of this Notice.
- 3. A MEMBER ENTITLED TO ATTEND AND VOTE AT THE AGM IS ENTITLED TO APPOINT A PROXY TO ATTEND AND VOTE IN THE MEETING INSTEAD OF HIMSELF / HERSELF AND THE PROXY NEED NOT BE A MEMBER OF THE COMPANY.
- 4. A PERSON CAN ACT AS PROXY FOR ONLY 50 MEMBERS AND HOLDING IN AGGREGATE NOT MORE THAN 10 PERCENT OF THE TOTAL SHARE CAPITAL OF THE COMPANY CARRYING VOTING RIGHTS. MEMBERS HOLDING MORE THAN 10 PERCENT OF THE TOTAL SHARE CAPITAL OF THE COMPANY CARRYING VOTING RIGHTS MAY APPOINT A SINGLE PERSON AS PROXY AND SUCH PERSON SHALL NOT ACT AS PROXY FOR ANY OTHER MEMBER.
- 5. The instrument appointing proxy must be duly stamped, completed, dated, signed and deposited at the Company's registered office not less than 48 hours before the commencement of the meeting. The instrument of proxy is valid only for the Annual General Meeting and any adjournment thereof. A proxy form is enclosed.
- 6. Corporate members intending to send their authorized representatives to attend the Meeting are requested to send to the Company a certified true copy of the Board Resolution authorizing their representative to attend and vote on their behalf at the Meeting.
- 7. Members / proxies should bring the duly filled Attendance Slip enclosed herewith to attend the meeting. The proxy shall carry his / her / their Identity proof for attending the meeting to proof his/her/their credentials in terms of the Secretarial Standards.
- 8. In case of joint holders attending the Meeting, only such joint holder who is higher in the order of names will be entitled to vote.
- 9. The notice of Annual General Meeting will be sent to the members, whose names appear in the register of members / depositories as at closing hours of business on 16.08.2024.
- 10. Investors who became members of the Company subsequent to the dispatch of the Notice / Email and holds the shares as on the cut-off date i.e. 09.09.2024 are requested to send the duly signed written / email communication to the Company at <a href="mailto:adarshmercantile@gmail.com">adarshmercantile@gmail.com</a> and to the RTA at nichetechpl@nichetechpl.com by mentioning their Folio No. / DP ID and Client ID to obtain the Login-ID and Password for e-voting.
- 11. The voting rights of shareholders shall be in proportion to their shares of the paid up equity share capital of the Company as on the cut-off date i.e. 09.09.2024. A person who is not a member as on cut-off date should treat this notice for information purpose only.

- 12. The shareholders shall have one vote per equity share held by them as on the cut-off date i.e. 09.09.2024. The facility of e-voting would be provided once for every folio / client id, irrespective of the number of joint holders.
- 13. Members holding shares in physical form are advised to file nominations in respect of their shareholding in the Company, if not already registered and to submit the same to the Registrar and Share Transfer Agent. The nomination form may also be downloaded from the Company's website: www.adarshmercantile.in
- 14. The Register of Members and Share Transfer Books of the Company will remain closed from Tuesday, the 10<sup>th</sup> day of September, 2024 to Monday, the 16<sup>th</sup> day of September, 2024 (both days inclusive) for the purpose of this AGM.
- 15. There is no un-paid or un-claimed dividend for any of the dividend in the earlier years.
- 16. Relevant documents referred to in this Notice are open for inspection by the members at the Registered Office of the Company on all working days, except Saturdays, during business hours and also at the AGM in physical mode.
- 17. Members whose shareholding is in the electronic mode are requested to update address & bank account details to their respective Depository Participant(s) and the Members whose shareholding is in the physical mode are requested to provide the same to RTA.
- 18. The Company is concerned about the environment and utilizes natural resources in a sustainable way. We request you to update your email address with your Depository Participant to enable us to send you the Quarterly Reports, Notices, Annual Reports including financial statements, Board Reports, etc. and any other communications via email. All the shareholders holding shares in physical mode, who have not registered their e-mail addresses so far, are requested to register their e-mail address to the RTA/ Company for receiving all aforesaid communication from the Company, electronically.
- 19. The Notice of the AGM, along with the Annual Report, Attendance Slip and Proxy Form along with the process, instructions and the manner of conducting e-voting are being sent by electronic mode only to all those members whose email addresses are registered with the Company/ Depository Participant(s) for communication purposes unless any member has requested for a hard copy of the same. For members who have not registered their email addresses, physical copies of the Annual Report 2024 are being sent in the permitted mode. The documents referred to above are also available on the Company's website: <a href="https://www.adarshmercantile.in">www.adarshmercantile.in</a>
- 20. As an austerity measure copy of the Annual Report will not be distributed at the meeting. Members are requested to bring their copy of Annual report to the Meeting.
- 21. The Securities and Exchange Board of India (SEBI) has mandated the submission of the Permanent Account Number (PAN) by every participant in the securities market. Members holding shares in electronic form are, therefore, requested to submit their PAN to their respective Depository
- 22. Participant(s) and Members holding shares in physical form are requested to submit their PAN details to the Company/ RTA.

#### 23. Voting Through Electronic Means

- I. As per Section 108 of the Companies Act, 2013 read with Rule 20 of the Companies (Management and Administration) Rules, 2014, as amended and Regulation 44 of the SEBI (Listing Obligations and Disclosures Requirements) Regulations, 2015, the items of business set out in the attached Notice may be transacted also through electronic voting system as an alternative mode of voting. The Company is providing the facility of casting vote through the electronic voting system("remote-voting") under an arrangement with The Central Depository Services (India) Limited ("CDSL") as specified more particularly in the instruction hereunder provided that once the vote on a Resolution is casted through e-voting, a Member shall not be allowed to change it subsequently.
- II. Similarly, Members opting to vote physically can do the same by remaining present at the meeting and should not exercise the option for e-voting. However, in case Members cast their vote exercising both the options, i.e. physically and e-voting, then votes casted through e-voting shall only be taken into consideration and treated valid whereas votes casted physically at the meeting shall be treated as invalid.

#### III. The instructions for shareholders voting electronically are as under:

- (i) The voting through electronic means will commence on Friday, the 13<sup>th</sup> day of September, 2024 at 10.00 A.M. (IST) and will end on Sunday, the 16<sup>th</sup> day of September, 2024 at 5.00 P.M. (IST). The Members will not be able to cast their vote electronically beyond the date and time mentioned above and the e-Voting module shall be disabled by CDSL for voting thereafter. The Shareholders as on the cut-off date 09.09.2024 may cast their vote.
- (ii) Shareholders who have already voted prior to the meeting date (by remote e-voting) shall not be entitled to vote at the meeting venue.
- (iii) Log on to the e-voting website www.evotingindia.com during the voting period.
- (iv) Click on "Shareholders" tab.
- (v) After that enter your user ID;
  - a. For CDSL: 16 digits beneficiary ID;
  - b. For NSDL: 8 Character DP ID followed by 8 Digits Client ID; and
  - c. Members holding shares in Physical Form should enter Folio Number registered with the Company excluding the special characters.
- (vi) Next enter the image verification as displayed and click Login.
- (vii) If you are holding shares in demat form and had logged on to www.evotingindia.com and voted on an earlier voting of any Company, then your existing password is to be used.
- (viii) If you are a first-time user follow the steps given below:

	For Members holding shares in Demat Form and Physical Form
PAN	<ul> <li>Enter your 10 digit alpha-numeric *PAN issued by Income Tax Department (Applicable for both demat shareholders as well as Physical Shareholders)</li> <li>Members who have not updated their PAN with the Company/Depository Participant are requested to use the first two letters of their name and the 8 digits of the sequence number in the PAN Field.</li> </ul>
	In case the sequence number is less than 8 digits enter the applicable number of 0's before the number after the first two characters of the name in CAPITAL letters.  Eg. If your name is Ramesh Kumar with sequence number 1 then enter RA00000001 in the PAN Field.
Date of Birth (DOB)	Enter the Date of Birth as recorded in your demat account with the depository or in the Company records for your folio in dd/mm/yyyy format.
Dividend Bank Details	<ul> <li>Enter the Bank Account Number as recorded in your demat account with the depository or in the Company records for your folio.</li> <li>Please Enter the DOB or Bank Account Number in order to Login.</li> <li>If both the details are not recorded with the depository or Company then please enter the member-ID / Folio Number in the Bank Account Number details field as mentioned in above instruction (v).</li> </ul>

- (ix) After entering these details appropriately, click on "SUBMIT" tab.
- (x) The Members holding shares in physical form will then directly reach the Company selection screen. However, members holding shares in demat form will then reach 'Password Creation' menu wherein they are required to mandatorily enter their login password in the new password field. Kindly note that this password is to be also used by the demat holders for voting for resolutions of any other Company on which they are eligible to vote, provided that Company opts for e-voting through CDSL platform. It is strongly recommended not to share your password with any other person and take utmost care to keep your password confidential.
- (xi) For Members holding shares in physical form, the details can be used only for e-voting on the resolutions contained in this Notice.
- (xii) Click on the EVSN for the relevant **<ADARSH MERCANTILE LIMITED>** on which you choose to vote.
- (xiii) On the voting page, you will see "RESOLUTION DESCRIPTION" and against the same the option "YES/NO" for voting. Select the option "YES" or "NO" as desired. The option "YES" implies that you assent to the Resolution and option "NO" implies that you dissent to the Resolution.
- (xiv) Click on the "RESOLUTIONS FILE LINK" if you wish to view the entire Resolution details.
- (xv) After selecting the resolution you have decided to vote on, click on "SUBMIT". A confirmation box will be displayed. If you wish to confirm your vote, click on "OK", else to change your vote, click on "CANCEL" and accordingly modify your vote.
- (xvi) Once you "CONFIRM" your vote on the Resolution, you will not be allowed to modify your vote.
- (xvii) You can also take out print of the voting done by you by clicking on "Click here to print" option on the voting page.
- (xviii) If demat account holder has forgotten the login password then enter the User ID and the image verification code and click on Forgot Password & enter the details as prompted by the system

#### (xix) Note for Institutional Shareholders and Custodians.

- Non-Individual shareholders(i.e. other than individuals, HUF, NRI, etc.) and Custodian are required to log on to <a href="https://www.evotingindia.com">https://www.evotingindia.com</a> and register themselves as Corporates.
- A scanned copy of the Registration Form bearing the stamp and sign of the entity should be emailed to <a href="mailto:helpdesk.evoting@cdslindia.com">helpdesk.evoting@cdslindia.com</a>.
- After receiving the login details they have to create a compliance user using the admin login and password. The Compliance user would be able to link the account(s) for which they wish to vote on.
- The list of accounts linked in the login should be mailed to helpdesk.evoting@cdslindia.com and on approval of the accounts they would be able to cast their vote.
- A scanned copy of the Board Resolution and Power of Attorney (POA) which they have issued in favour of the Custodian, if any, should be uploaded in PDF format in the system for the scrutinizer to verify the same.
- (xx) In case you have any queries or issues regarding e-voting, you may refer the Frequently Asked Questions ("FAQs") and e-voting manual available at <a href="www.evotingindia.com">www.evotingindia.com</a> under help section or write an email to <a href="helpdesk.evoting@cdslindia.com">helpdesk.evoting@cdslindia.com</a> or contact them at 1800 200 5533.
- (xxi) Shareholders can also cast their vote using CDSL's mobile app m-Voting available for android based mobiles. The m-Voting app can be downloaded from Google Play Store, iPhone and Windows phone users can download the app from the App Store and the Windows Phone Store respectively. Please follow the instructions as prompted by the mobile app while voting on your mobile.
- 1. Institutional Members / Bodies Corporate (i.e. other than individuals, HUF, NRI etc.) are required to send scanned copy (PDF/JPG Format) of the relevant Board Resolution / Authority letter etc. together with attested specimen signature of the duly authorized signatory(ies) who are authorized to vote through e-mail at santibrewalla@gmail.com with a copy mark to helpdesk.evoting@cdslindia.com and the same may also be send to the Scrutinizer in physical mode also on or before 09.09.2024 upto 5.00 p.m. without which the vote shall not be treated as valid.
- 2. The facility for voting either through ballot or polling paper shall also be made available at the meeting and members attending the meeting who have not casted their vote by remote e-voting shall be able to exercise their right at the meeting.
- 3. However, in case the members who have casted their votes by e-voting prior to the meeting may also attend the meeting but shall not be entitled to cast their votes again.
- 4. Mr. Santosh Kumar Tibrewalla, Practising Company Secretary has been appointed as the Scrutinizer, to scrutinize the e-voting process in a fair and transparent manner. The Scrutinizer shall not later than two working days of conclusion of the meeting make a consolidated Scrutinizer's Report (which includes remote e-voting and voting as may be permitted at the venue of the AGM by means of ballot paper/poll) of the total votes cast in favour or against, if any, to the Chairman or a person authorised by him in writing who shall countersign the same and declare the results of the voting forthwith.
- 5. Subject to casting of requisite number of votes in favour of the resolution(s), the resolution(s) shall be deemed to be passed on the date of Annual General Meeting of the Company.
- 6. The results declared along with the Scrutinizer's Report shall be placed on the Company's website <a href="www.adarshmercantile.in">www.adarshmercantile.in</a> and on the website of CDSL immediately after declaration of results of passing of the resolution at the Annual General Meeting of the Company and the same shall also be communicated to BSE Limited, where the shares of the Company are listed.

- 7. Shareholders are requested to give their valuable suggestions for improvement of our investor services.
- 8. Route-map to the venue of the AGM is annexed for the convenience of the members.

By Order of the Board of Directors
For Adarsh Mercantile Limited
Sd/Radhika Mayaramka
Company Secretary and Compliance Officer

Place: *Kolkata*Date: 09.08.2024

#### **ANNEXURE TO NOTICE OF AGM**

A. Details of the Directors seeking appointment/ re-appointment in forthcoming Annual General Meeting

[ In pursuance to Regulation 36(3) of SEBI (Listing Obligations and Disclosure Requirements)
Regulations, 2015 and Secretarial Standard 2 issued by the Institute of Company Secretaries of India ]

Sl. No.	Name of the Director	Mrs. Suchita Chhawchharia	Mr. Aritra Basu
1.	DIN	00044063	06779222
2.	Date of Birth and Age	19.01.1979, 45 years	30.05.1986, 38 years
3.	Nationality	Indian	Indian
4.	Date of appointment on Board	06.03.2006	31.03.2016
5.	Terms & Conditions of appointment/ reappointment	N.A.	N.A.
6.	Remuneration proposed	N.A.	N.A.
7.	Remuneration last drawn	N.A.	N.A.
8.	No. of shares held in the Company	-	-
9.	Qualification & Expertise in specific functional area	MBA Vast experience in the Financial Sector	B.Com. Expertise in Accounts & Finance
10.	No. of Board Meetings Attended during the F.Y. 2023-24	10	10
11.	List of other listed Companies in which Directorships held as on 31st March, 2024	NIL	NIL
12.	List of other Companies in which Directorships held as on 31st March, 2024	Avon Credit Pvt. Ltd	<ol> <li>Downhill Distributors Pvt. Ltd.</li> <li>Edition Sales Pvt. Ltd.</li> <li>Mapps IT Services Pvt. Ltd.</li> </ol>
13.	Chairman/ Member of the Committee of the Board of other Companies in which he/she is a Director as on 31st March, 2024	NIL	NIL
14.	Disclosure of relationship between Directors, Managers and Key Managerial Personnel inter se	NIL	NIL

#### ITEM NO. 3

The present term of appointment of Mrs. Suchita Chhawchharia as an Executive Director would expire on 31<sup>st</sup> March, 2024. Due to extensive involvement in the business affairs of the Company, the Board of Directors at its meeting held on 8<sup>th</sup> February, 2024 has re-appointed Mrs. Suchita Chhawchharia as an Executive Director, subject to the approval of members by a special resolution in the ensuing Annual General Meeting of the Company, for a further period of 3 (three) years commencing from 1<sup>st</sup> April, 2024 on such terms and conditions as recommended by the Nomination and Remuneration Committee in its meeting held on 8<sup>th</sup> February, 2024 and as approved by the Board are as follows –

A. Salary: Rs. 15,000/- per month.

#### **B. Other Terms:**

- (i) The Executive Director, as long as she functions as such, shall not be paid any sitting fee for attending meeting of the Board of Directors of any Committee thereof.
- (ii) Either party may terminate the agreement by giving 3 (Three) months' notice to other party in writing or remuneration in lieu thereof without showing any reason.

Mrs. Suchita Chhawchharia shall not be liable to retire by rotation unless any of the provisions of the Act requires her retirement by rotation during her tenure as an Executive Director.

Mrs. Suchita Chhawchharia is Promoter- Executive Director of the Company and aged about 45 years, has completed her MBA in marketing from Pune and has vast experience in the financial sector. Presently she is associated with the Company as an Executive Director and looking after all the overall business operation of the Company. The Board felt that her association with the Company for managing whole of the affairs of the Company would further contribute in the performance of the Company and accordingly proposed for her appointment.

Mrs. Suchita Chhawchharia does not hold any equity shares of the Company.

In view of the provision of Section 197(3) and Part II of Schedule V of the Companies Act, 2013 where in any financial year during the currency of tenure of managerial personnel, a Company has no profit or its profit are inadequate the appointment of a person as managerial personnel is to be approved by the members by passing a special resolution.

A Statement as per Schedule V (third proviso of Section II of Part II) in respect of appointment of Mrs. Suchita Chhawchharia as an Executive Director is annexed hereto which forms part of this explanatory statement.

Except Mrs. Suchita Chhawchharia, none of the Directors or any Key Managerial Personnel or their relatives is in any way, financially or otherwise, directly or indirectly concerned or interested in the aforesaid resolution.

The Board recommends the special resolution as set forth in Item no. 3 for the approval of the members of the Company

The letter of appointment issued to Mrs. Suchita Chhawchharia setting out the terms of her appointment is open for inspection by the members at the Registered office of the Company during business hours on all working days except Saturday and also at the venue of the Annual General Meeting in physical mode.

#### ROUTE MAP FOR AGM ON 16.09.2024 AT THE REGISTERED OFFICE OF THE COMPANY



#### **DIRECTORS' REPORT**

Dear Shareholders,

Your directors take pleasure in presenting the Annual Report together with the Audited Annual Accounts of your Company for the year ended March 31, 2024.

(Amount in Rs. hundreds)

	Standalone		Consol	idated
Financial Results	FY 2023-24 FY 2022-23		FY 2023-24	FY 2022-23
Particulars	Amount	Amount	Amount	Amount
i. Total Revenue	3,17,302	54,337	3,17,302	54,337
ii. Earnings Before Interest, Depreciation, Taxation and	(1,59,702)	6,137	(1,59,702)	6,137
Amortization (EBIDTA)				
iii. Finance Cost	23,505	23,730	23,505	23,730
iv. Profit before Taxation (PBT)	(185,569)	(22,292)	(1,85,569)	(22,292)
v. Tax	-	-		-
vi. Income Tax for earlier years	226	(343)	226	(343)
vii. Profit after Taxation (PAT)	(1,73,689)	(34,055)	(1,73,689)	(34,055)
viii. Share of Profit/ (Loss) of Associate	-	-	5,804	6,513
ix. Profit / Loss for the period	(1,73,689)	(34,055)	(1,67,885)	(27,542)
x. Other Comprehensive Income (net of tax)	2,18,565	23,504	2,18,565	26,319
xi. Total Comprehensive Income	1964	(10,550)	50,680	(1,222)
xii. Profit brought forward from previous year	130,604	1,56,300	1,83,545	2,02,731
xiii. Surplus/ (Deficit) in the Statement of Profit & Loss Account	(1,73,689)	(34,055)	(1,67,885)	(27,542)
xiv. Transfer to General Reserve	Nil	Nil	Nil	Nil
xv. Transfer from OCI Reserve	2,30,086	8,357	2,30,090	8,357
xvi. Balance Carried to Balance Sheet	1,87,001	1,30,602	2,31,117	1,83,545

#### **STATE OF COMPANY'S AFFAIRS AND OPERATIONS**

The Company is engaged in the business of Trading of goods, shares and securities and investments in Mutual Funds, Shares & Securities and has earned revenue of Rs. 317.30 lakhs compared to Rs. 54.38 lakhs than last year

Your Company has incurred a net loss of Rs. 173.69 lakhs during the year compared to the net loss of Rs. 34.06 lakhs in the previous year. A detailed review of the operations, performance of the Company and its business is given in the Management Discussion & Analysis, which forms part of the Annual Report.

There is no change in the business of the Company during the financial year 2023-24.

#### PERFORMANCE & FINANCIAL POSITION OF ASSOCIATE

#### **ASSOCIATE - AVON CREDIT PVTLTD**

The Company has reported total revenue of Rs. 108.54 lakhs during the year as compared to Rs. 90.94 lakhs in the previous year and has earned a Net Profit of Rs. 86.76 lakhs as compared to a net profit of Rs. 31.79 lakhs in the previous year.

The Associate Company has not directly contributed to the Revenue and the profit earned since they have not passed on any profit to the Company earned by them.

#### **OUTLOOK**

Your Company is making all efforts to accelerate the growth of its business. In spite of the market risk faced by your Company, your Directors are optimistic about the future prospects of the Company.

#### **DIVIDEND**

In view of the loss incurred by Company, the Board is unable to declare any dividend on equity shares of the Company for the financial year ended 31<sup>st</sup> March, 2024.

#### **ISSUE OF SHARES**

The Company has not issued any shares during the financial year under review.

#### **TRANSFER TO RESERVES**

Since there is no profit during the year, the Board is unable to transfer any amount to the Reserves.

#### **DEPOSITS**

The Company has not accepted any deposit during the year under review.

#### **DIRECTORS' RESPONSIBILITY STATEMENT**

Pursuant to the Directors Responsibility Statement as referred to in section 134(3) (c) and 134(5) of the Companies Act, 2013, your Directors hereby confirm that:

- i) In the preparation of the annual accounts, the applicable accounting standards have been followed along with proper explanation relating to material departures;
- ii) The Directors have selected such accounting policies and applied them consistently and made judgments and estimates that are reasonable and prudent so as to give a true and fair view of the state of affairs of the Company at the end of the financial year and of the loss of the Company for that period;
- iii) The Directors have taken proper and sufficient care for the maintenance of adequate accounting records in accordance with the provisions of this Act for safeguarding the assets of the Company and for preventing and detecting fraud and other irregularities;

- iv) The Directors have prepared the annual accounts on a going concern basis;
- v) The Directors, have laid down internal financial controls to be followed by the Company and that such internal financial controls are adequate and were operating effectively; and
- vi) The Directors have devised proper systems to ensure compliance with the provisions of all applicable laws and that such systems were adequate and operating effectively.

## CONSERVATION OF ENERGY, RESEARCH & DEVELOPMENT, TECHNOLOGY ABSORPTION, FOREIGN EXCHANGE EARNINGS AND OUTGO

Information related to conservation of energy, Research & Development, technology absorption, foreign exchange earnings and outgo as required under section 134(3)(m) of the Companies Act, 2013 and Rule 8(3) of Companies (Accounts) Rules, 2014 are given in the **Annexure** – 'A' as attached hereto and forming part of this Report.

#### **CORPORATE GOVERNANCE**

Your Company has practiced sound Corporate Governance and taken necessary actions at appropriate times for enhancing and meeting stakeholders' expectations while continuing to comply with the mandatory provisions of Corporate Governance. Your Company has complied with the requirements of applicable Regulations of Securities & Exchange Board of India (Listing Obligations and Disclosure Requirements) Regulations, 2015 as issued by Securities and Exchange Board of India and as amended from time to time. Your Company has given its deliberations to provide all the information in the Directors Report and the Corporate Governance Report as per the requirements of Companies Act, 2013 and the Listing Agreement entered by the Company with the Stock Exchange, as a matter of prudence and good governance.

A Report on Corporate Governance along with a certificate from M/s N K S J & Associates, Chartered Accountants, Statutory Auditors of the Company regarding compliance of conditions of Corporate Governance and certification by CEO & CFO are given in **Annexure – 'B', 'C' & 'D' respectively.** 

#### **CODE OF CONDUCT**

The Code of Conduct for Directors, KMPs and Senior Executive of the Company is already in force and the same has been placed on the Company's website: <a href="www.adarshmercantile.in">www.adarshmercantile.in</a> and the declaration to this effect is given in **Annexure - 'E'**.

#### **CODE OF CONDUCT FOR PREVENTION OF INSIDER TRADING**

In terms of the SEBI (Prohibition of Insider Trading) Regulations, 2015, your Company has already adopted the Code of Conduct for prevention of Insider Trading and the same is also placed on the Company's website: <a href="www.adarshmercantile.in">www.adarshmercantile.in</a> Further, in accordance with the provisions of Regulation 8 of SEBI (Prohibition of Insider Trading) Regulations, 2015, the Board of Directors of the Company have adopted the code of practices and procedures for fair disclosure of Unpublished Price Sensitive Information and formulated the code of conduct of the Company.

#### **MANAGEMENT DISCUSSIONS & ANALYSIS REPORT**

A report on Management Discussion & Analysis is given in the **Annexure – 'F'** to this report.

#### **PERSONNEL**

The ratio of the remuneration of each Executive Director and Key Managerial Personnel (KMP) to the median employee's remuneration's as per Section 197(12) of the Companies Act, 2013 read with Rule 5 of the Companies (Appointment and Remuneration of Managerial Personnel) Rules, 2014 has been set out as **Annexure – 'G'** to this Report, attached hereto.

#### **COMPANY'S WEBSITE**

The website of your Company, <u>www.adarshmercantile.in</u> has been designed to present the Company's businesses up-front on the home page. The site carries a comprehensive database of information including the Financial Results of your Company, Shareholding pattern, Director's & Corporate Profile, details of Board Committees, Corporate Policies and business activities of your Company. All the mandatory information and disclosures as per the requirements of the Companies Act, 2013 and Companies Rules 2014 and as per the SEBI (Listing Obligations & Disclosure Requirements) Regulations, 2015 has been uploaded.

#### **LISTING OF SECURITIES IN STOCK EXCHANGE**

The shares of the Company are presently listed at BSE Limited. The Company is registered with both NSDL and CDSL for holding the shares in dematerialized form and open for trading. The Company has paid fees to the Depositories.

#### **DIRECTORS AND KEY MANAGERIAL PERSONNEL**

#### a) Retirement by Rotation

Mr. Aritra Basu (DIN :06779222), Director of the Company, pursuant to the provisions of Section 152(6) and other applicable provisions, of the Companies Act, 2013, retires by rotation at the ensuing Annual General Meeting and being eligible, offered himself for re-appointment.

## b) Appointment / Re-appointment of Whole time Director & Key Managerial Personnel (KMP):

The present Whole-time Key Managerial Personnel of the Company as on 31<sup>st</sup> March, 2024 are as follows: -

- i. Mrs. Suchita Chhawchharia Executive Director
- ii. Mr. Shiv Shankar Sharma Chief Financial Officer
- iii. Ms. Radhika Mayaramka Company Secretary and Compliance Officer

During the year under review, there was no change in the composition of the Board of Directors.

During the year under review:

- Ms. Salu Agarwal appointed as Company Secretary and Compliance Officer on 21.04.2024 and resigned on 05.07.2023.
- Ms. Kajol Modi appointed as Company Secretary and Compliance Officer on 18.09.2023 and resigned on 04.12.2023.

 Ms. Radhika Mayaramka was appointed as Company Secretary and Compliance Officer w.e.f. 08.02.2024

None of the Directors of the Company are disqualified as per section 164(2) of the Companies Act, 2013 and rules made thereunder or any other provisions of the Companies Act, 2013. The Directors have also made necessary disclosures to the extent as required under provisions of section 184(1) as applicable. In accordance with Section 149(7) of the Act, each Independent Director has given a written declaration to the Company confirming that he/she meets the criteria of independence as mentioned under Section 149(6) of the Act and Regulation 16(1) (b) of SEBI (Listing Obligations and Disclosure Requirements) Regulations, 2015.

All members of the Board of Directors and senior management personnel affirmed compliance with the code of conduct of Board of Directors and Senior Management on an annual basis.

#### **CORPORATE SOCIAL RESPONSIBILITY (CSR)**

Your Company is not falling under the purview of section 135 of the Companies Act, 2013 and the relevant Rules made there under. Thus the Board is not required to constitute the CSR Committee and nor has to comply with any of the provisions thereof.

#### **AUDITORS AND THEIR REPORTS**

#### (i) Statutory Auditors:

The present Statutory Auditor, M/s NKSJ & Associates, (Firm Registration No. 329563E), Chartered Accountants, holds office upto the conclusion of the Annual General Meeting (AGM) to be held for the Financial Year 2024-25.

The observations made by the Statutory Auditors in their Auditors Report together with the notes to accounts, as append thereto areself-explanatory and hence does not call for any further explanation.

#### (ii) Internal Auditors:

The Company had appointed M/s NST & Associates, Chartered Accountants, as the Internal Auditors of the Company for the Financial Year 2023-24 and they have furnished their report. The Board has re-appointed them as Internal Auditors for the FY 2024-25.

#### (iii) Secretarial Auditor:

The Board had appointed Mr. Santosh Kumar Tibrewalla, Practicing Company Secretary, as the Secretarial Auditor of the Company to carry out the Secretarial Audit for the year 2023-24 under the provisions of Section 204 of the Companies Act, 2013. The report of the Secretarial Auditor in Form MR 3 is enclosed as **Annexure - 'H'** to this Board's Report, which is self-explanatory and hence do not call for any further explanation.

#### **Secretarial Compliance Report**

Pursuant to Regulation 24A of the SEBI Listing Regulation and recent amendment on the same thereto, Every Listed entity and its material unlisted subsidiaries incorporated in India shall undertake secretarial audit and shall annex a Secretarial Compliance Report given by a company secretary in practice, in such form as specified, with the annual report of the listed entity.

The Company during the year under review does not have any material unlisted subsidiary and herewith attached as **Annexure –'1'**. The Secretarial Compliance Report issued by Mr. Santosh Kumar Tibrewalla, Practicing Company Secretary (CP No. 3982) for the year ended on 31<sup>st</sup> March, 2024.

#### **DISCLOSURES AS PER APPLICABLE ACT AND LISTING AGREEMENT**

#### i) Related Party Transactions:

All transaction entered with related parties during the FY 2023-24 were on arm's length basis and were in the ordinary course of business and provisions of Section 188(1) are not attracted.

There have been no materially significant related party transactions with the Company's Promoters, Directors and others as defined in section 2(76) of the Companies Act, 2013 and Regulation 23 of SEBI (Listing Obligations & Disclosure Requirements) Regulations, 2015 which may have potential conflict of interest with the Company at large.

The necessary disclosures regarding the related party transactions in accordance to the IND AS required in Form-AOC-2 are given in the notes to accounts. The Company has also formulated a policy on dealing with the Related Party Transactions and necessary approval of the Audit Committee and Board of Directors were taken wherever required in accordance with the Policy. The Company has not entered into any specific contract with related parties.

Since the Company has entered into transaction with its Associates, firms/ Companies in which Directors are interested disclosure as per Para A of Schedule V is provided in Notes to the Accounts under 'Related Party Disclosures'.

#### ii) Number of Board Meetings:

The Board of Directors met 10 (Ten) times in the year 2023-24. The Details of the Board meeting and attendance of the Directors are provided in the Corporate Governance Report, attached as Annexure to this Board's Report.

#### iii) Committees of the Board:

4 (Four) Committees of Directors are in force as on March 31, 2024 viz.the Audit Committee, the Nomination and Remuneration Committee, the Stakeholder's Relationship Committee and the Share Transfer Committee. A detail note on the Committee is provided in the Corporate Governance Report section of this Annual Report.

#### iv) Composition of Audit Committee:

The Audit Committee comprises of three Non-Executive Directors including two Independent Directors as on March 31, 2024.

- Manish Khaitan Non Executive Independent Director
- Sundar Lal Mohta Non-Executive Independent Director
- AritraBasu Non-Executive Director

#### v) Extracts of Annual Return:

Pursuant to Section 134(3)(a) of the Companies Act, 2013 and amendments thereof, the Annual Return of the Company is placed on the website of the company at www.adarshmercantile.in.

This Annual Return is subject to such changes / alterations / modifications as may be required to carry out subsequent to the adoption of the Directors' Report by the Shareholders at the Annual general Meeting and receipt of Certificate from Practicing Company Secretary (PCS) which the Shareholders agree and empower the Board / Company and a copy of the final Annual Return as may be filed with the Ministry of Corporate Affairs would be furnished on the website of the Company.

#### vi) Risk Analysis:

The Board has developed and implemented a risk management policy identifying therein the elements of risk that may threaten the existence of the Company. The Company has a mechanism that helps the Board to keep an overall watch on the business risks and informs the Board members about the evaluation, and estimation of the levels of risks involved in a situation, their comparison against benchmarks or standards, and determination of an acceptable level of risk and mitigation plans and periodical reviews are undertaken to ensure that the critical risks are controlled by the executive management.

#### vii) Internal Financial Control:

The Company has in place adequate internal financial control to ensure the orderly and efficient conduct of its business, including adherence to the Company's policy, safeguarding of its assets, the prevention and detection of fraud, error reporting mechanism, the accuracy and completeness of the accounting records, and the timely preparation of reliable financial disclosures.

The Company has in place adequate internal financial control as required under section 134(5) (e) of the Act and the same was evaluated by the Audit Committee. During the year such controls were tested with reference to financial statements and no material weakness in the formulation or operations were observed. The Statutory Auditors of the Company conducted audit on the Company's internal financial control over financial reporting and the report of the same is annexed with Auditor's Report.

#### viii) Loans, Guarantees and Investments:

During the year under review, your Company has invested and deployed its surplus funds in Securities and given loan which is within the overall limit and within the powers of the Board as applicable to the Company in terms of section 179 and 186 of the Companies Act, 2013. The particulars of all such loans, guarantees and investments are entered in the register maintained by the Company for the purpose.

#### ix) Post Balance Sheet events:

There is no material changes in commitments affecting the financial position of the Company occurred since the end of the Financial Year 2023-24.

#### x) Subsidiaries, Associates or Joint Ventures:

As on 31<sup>st</sup> March, 2024, Company has only one associate i.e. M/s. Avon Credit Pvt. Ltd. and there is no Company which has become or ceased to be the Company's subsidiary, joint venture or associate Company during the year under review.

As per the provision of Section 129(3) and rule 5 of the Companies (Accounts) Rules, 2014 the statement in **AOC-1** containing the salient features of the financial statement of the associate Company is given in **Annexure -'J'**.

The consolidated financial statement in this Annual Report is as per the Indian Accounting Standards specified under section 133 of the Companies Act, 2013 ("the Act"). In accordance with Section 136 of the Act, the audited financial statements, including the consolidated financial statements and related information will be available on our website.

These documents will also be available for inspection during business hours on all working days except Saturday at the Registered Office of the Company and also on the date of the AGM. The Company will also make available copy on specific request by any member of the Company, interested in obtaining the same.

In accordance to regulation 33 of Securities & Exchange Board of India (Listing Obligations and Disclosure Requirements) Regulations, 2015, the Company opts to submit consolidated financial results only on Annual basis and the same has been intimated to the Stock exchange.

#### xi) Evaluation of the Board's Performance:

The Board has in place a formal mechanism for evaluating its performance and as well as that of its Committees and individual Directors, including the Chairman of the Board in compliance with the Companies Act, 2013 and applicable Regulations of Securities & Exchange Board of India (Listing Obligations and Disclosure Requirements) Regulations, 2015. The evaluation was carried out through a structured evaluation process covering various aspects of the Boards functioning such as composition of the Board & Committees, experience & competencies, performance of specific duties & obligations, governance issues etc. Separate exercise was carried out to evaluate the performance of individual Directors including the Board, as a whole and the Chairman, who were evaluated on parameters such as their participation, contribution at the meetings and otherwise, independent judgments, safeguarding of minority shareholders interest etc.

The evaluation of the Independent Directors was carried out by the entire Board and that of the Chairman and the Non-Independent Directors were carried out by the Independent Directors in their separate meeting. The Directors were satisfied with the evaluation results, which reflected the overall engagement of the Board and its Committees with the Company.

The evaluation of the Independent Directors was carried out by the entire Board and that of the Chairman and the Non-Independent Directors were carried out by the Independent Directors in their separate meeting.

The Directors were satisfied with the evaluation results, which reflected the overall engagement of the Board and its Committees with the Company.

#### xii) Nomination, Remuneration and Evaluation Policy:

The Company on recommendation of its Nomination & Remuneration Committee has laid down a Nomination, Remuneration and Evaluation Policy, in compliance with the provisions of the Companies Act, 2013 read with the Rules made therein and SEBI (LODR) Regulations, 2015 (as amended from time to time). This Policy is formulated to provide a framework and set standards in relation to the followings and details on the same are given in the website of your Company, www.adarshmercantile.in:

- a. Criteria for appointment and removal of Directors, Key Managerial Personnel (KMP), Senior Management Executives of the Company.
- b. Remuneration payable to the Directors, KMPs and Senior Management Executives.
- c. Evaluation of the performance of the Directors.
- d. Criteria for determining qualifications, positive attributes and independence of a Director.

#### xiii) Vigil Mechanism (Whistle Blower Policy):

The Company has adopted a whistle-blower mechanism for Directors, employees and other person to report concerns about unethical behaviour, actual or suspected fraud or violation of the Company's code of conduct and ethics. The Audit Committee oversees the vigil mechanism and the persons who avail the mechanism are encouraged to escalate to the level of the Audit Committee for any issue of concerns impacting and compromising with the interest of the Company and its stakeholders in any way. This policy also allows the direct access to the Chairperson of the Audit Committee.

The Company is committed to adhere to highest possible standards of ethical, moral and legal business conduct and to open communication and to provide necessary safeguards for protection of Directors and employees from reprisals or victimization, for whistle blowing in good faith.

Details of establishment of the Vigil Mechanism have been uploaded on the Company's website: <a href="https://www.adarshmercantile.in">www.adarshmercantile.in</a> and also set out in the Corporate Governance Report attached as Annexure to this Board's Report.

#### xiv) Internal Complaint Committee:

The Company has complied with provisions relating to the constitution of Internal Complaints Committee under the Sexual Harassment of Women at Workplace (Prevention, Prohibition and Redressal) Act, 2013.

#### xv) Secretarial Standards:

Secretarial Standards, i.e., SS-1, SS-2 and SS-3 relating to 'Meetings of the Board of Directors' 'General Meetings' and 'Dividend', respectively, to the extent as applicable have been duly followed by the Company.

## THE SEXUAL HARASSMENT OF WOMEN AT WORKPLACE (PREVENTION, PROHIBITION AND REDRESSAL) ACT, 2013

The Company has in place an Anti-Sexual Harassment Policy in line with the requirements of the Sexual Harassment of Women at Workplace (Prevention, Prohibition and Redressal) Act, 2013. Internal Complaints Committee (ICC) has been set up to redress complaints received regarding sexual harassment. All employees (permanent, contractual, temporary, trainees) are covered under this Policy. The Policy is gender neutral. During the year under review, no complaints with allegations of sexual harassment were filed.

#### **INDUSTRIAL RELATIONS**

The industrial relation during the year 2023-24 had been cordial. The Directors take on record the dedicated services and significant efforts made by the Officers, Staff and Workers towards the progress of the Company.

# SIGNIFICANT & MATERIAL ORDERS PASSED BY THE REGULATORS OR COURTS OR TRIBUNALS IMPACTING THE GOING CONCERN STATUS AND COMPANY'S OPERATIONS IN FUTURE

There have been no significant & material orders passed by regulators / courts / tribunals impacting going concern status and Company's operations in future.

#### **APPRECIATION**

Your Directors take this opportunity to place on record their gratitude to the Central and State Governments, Bankers and Investors for their continuous support, cooperation and their valuable guidance to the Company and for their trust reposed in the Company's management. The Directors also commend the continuing commitment and dedication of the employees at all levels and the Directors look forward to their continued support in future.

Place: Kolkata Date: 09.08.2024 On behalf of the Board of Directors For Adarsh Mercantile Limited

Sd/Suchita Chhawchharia
Executive Director
(DIN: 00044063)

Sd/Aritra Basu
Director
(DIN: 06779222)

#### ANNEXURE - A TO THE DIRECTORS' REPORT

Particulars pursuant to the provisions of Section 134 (3) (m) of the Companies Act, 2013 and rule 8(3) of the Companies (Accounts) Rules, 2014:

#### A) **CONSERVATION OF ENERGY-**

#### (i) Steps taken or impact on conservation of energy

Your Company not being a Manufacturing Company, the provisions relating to measures for conservation of energy and reduction of energy consumption are not applicable.

- (ii) Steps taken by the Company for utilizing alternate sources of energy Not Applicable.
- (iii) Capital investment on energy conservation equipments Not Applicable.

#### B) TECHNOLOGY ABSORPTION -

- (i) Efforts made towards technology absorption : N.A
- (ii) Benefits derived like product improvement, cost reduction: N.A. product development or import substitution.
- (iii) In case of imported technology (imported during the last three years reckoned from the beginning of the financial year) }
  a) Details of technology imported }
  b) Year of import }
  c) Whether the technology been fully absorbed }
  d) If not fully absorbed, areas where absorption has not taken }
  place, reasons thereof: and }
- (iv) The expenditure incurred on Research and Development: N.A.

#### C) FOREIGN EXCHANGE EARNINGS AND OUTGO

There have been no foreign exchange earnings in terms of actual inflows and foreign exchange outgo during the year in terms of actual outflows.

Registered Office: 8A & 8B, Satyam Towers, 3, Alipore Road, Kolkata – 700 027.

On behalf of the Board of Directors For Adarsh Mercantile Limited

Date: 09.08.2024

Sd/Suchita Chhawchharia
Executive Director
(DIN: 00044063)

Sd/Aritra Basu
Director
(DIN: 06779222)

#### ANNEXURE B TO THE DIRECTOR'S REPORT

#### **CORPORATE GOVERNANCE REPORT FOR THE YEAR 2023-24**

(As required under Schedule V of the Securities & Exchange Board of India (Listing Obligations and Disclosure Requirements) Regulations, 2015, herein referred as "Listing Regulations")

In accordance with the applicable regulations of Securities & Exchange Board of India (Listing Obligations and Disclosure Requirements) Regulations, 2015, the Corporate Governance at Adarsh Mercantile Limited is set out herein below: -

#### 1. COMPANY'S PHILOSOPHY ON CORPORATE GOVERNANCE

Corporate Governance encompasses a set of systems and practices to ensure that the Company's affairs are being managed in a manner which ensures transparency, integrity, accountability and checks at the different levels of the management of the Company. The objective is to meet stakeholders 'aspiration and societal expectations. It is demonstrated in governance process, healthy returns to shareholders and an entrepreneurial performance, focused work environment. We are delivering high quality products of international standards at extremely competitive prices to our customers. Our employee satisfaction is reflected in the stability of our senior management, low attrition across at various levels and substantially higher productivity.

Corporate Governance is not just a destination, but a path to constantly improve sustainable value creation. It is just not limited to comply the prescribed corporate governance applicable to the Company rather it is committed to achieve higher standards and adopt best principles and practices in the given environment.

#### 2. BOARD OF DIRECTORS

a) The Company's policy is to maintain optimum combination of Executive Directors and Non-Executive Directors. The composition and category of Board of Directors are as follows:

Sl. No.	Name of the Directors	Category and their designation	
1.	Mrs. Suchita Chhawchharia	Executive Director – Promoter - Woman Director	
2.	Mr. Sundar Lal Mohta	Non-Executive – Independent Director	
3.	Mr. Manish Khaitan	Non-Executive – Independent Director	
4.	Mr. Aritra Basu	Non-Executive Director	

The Nomination and Remuneration Committee has identified persons who are eminent and has an independent standing in their respective field/ profession and who can effectively contribute to the Company's business and policy decision as Independent Directors of the Company. Every Independent Directors of the Company at the first meeting of the Board in every financial year gives a declaration that they meet the criteria of independence as provided under law.

The Independent Directors have taken active part at the Board and Committee Meetings by providing valuable guidance to the Management on various aspects of business, policy direction, governance, compliance etc. and play critical role on strategic issues, which enhances the transparency and add value in the decision making process of the Board of Directors.

The Board has carried out performance evaluation of Independent Directors and recommended to continue the term of their appointment.

#### FAMILIARISATION PROGRAMME IMPARTED TO INDEPENDENT DIRECTORS

The Company in accordance with applicable Regulations of Securities & Exchange Board of India (Listing Obligations and Disclosure Requirements) Regulations, 2015 (hereinafter referred to as 'SEBI LODR') with the Stock Exchanges, has taken initiatives to familiarize its Independent Directors (IDs) with the Company, their roles, rights, responsibilities in the Company, nature of the industry in which the Company operates, business model of the Company, etc., through various programmes.

The Board members are provided with necessary documents, reports and internal policies, periodic presentations are made on business and performance updates of the Company, business strategy and risks involved to enable them to familiarise with the Company's procedures and practices.

An ongoing familiarisation with respect to the business/ working of the Company for all Directors is a major contributor for meaningful Board level deliberations and sound business decisions.

By way of the familiarisation programme undertaken by the Company, the Directors are shared with the nature of the industry in which the Company is presently functioning, the functioning of various business units, the Company's market share, the CSR activities which will be pursued by the Company and other relevant information pertaining to the Company's business.

As required under Regulation 25 of the SEBI LODR Regulations, the Company held various familiarisation programmes for the Independent Directors throughout the year on an ongoing and continuous basis with a view to familiarising the independent Directors with the Company's operations. The familiarisation programmes carried out during the year include:-

- 1. Presentations made by business and functional heads of the Company from time to time on different functions and areas.
- 2. Presentations made and deliberations held from time to time on major changes and developments in the Act and SEBI LODR Regulations.

The familiarization programme of the Company for its Independent Directors has been disclosed on the Company's website: <a href="https://www.adarshmercantile.in">www.adarshmercantile.in</a>

b) ATTENDANCE OF EACH DIRECTOR AT THE BOARD MEETINGS AND THE LAST ANNUAL GENERAL MEETING (AGM) AND ALSO NUMBER OF OTHER DIRECTORSHIPS/MEMBERSHIP OF COMMITTEE OF EACH DIRECTOR IN VARIOUS COMPANIES.

	Attendance Particulars		No. of other Directorships and Committee memberships/ chairmanships held *		
Name of the Directors	Board Meetings	Last AGM	Other Directorship**	Committee Memberships	Committee Chairmanship s
Mrs. Suchita Chhawchharia	10	Present	NIL	1	NIL
Mr. Sundar Lal Mohta	10	Present	NIL	1	NIL
Mr. Manish Khaitan	10	Present	NIL	2	1
Mr. Aritra Basu	10	Present	NIL	2	1

<sup>\*</sup>Membership & Chairmanship of the Audit Committees & Stakeholders Relationship Committees are only considered.

#### c) NUMBER OF BOARD MEETINGS HELD AND DATES ON WHICH HELD

During the financial year 2023-24, 10 (Ten) Board meetings were held on 21.04.2023, 29.05.2023, 04.07.2023, 05.07.2023, 10.08.2023, 18.09.2023, 08.11.2023, 04.12.2023, 08.02.2024 and 28.03.2024. The gap between any two consecutive meetings did not exceed one hundred and twenty days in terms of the Regulation 17 (2) of Securities & Exchange Board of India (Listing Obligations and Disclosure Requirements) Regulations, 2015, Secretarial Standards and the provision of Companies Act, 2013.

The meetings of the Board are held at the Registered Office of the Company.

The Board is given presentations covering finance, sales, profit, opportunities, strategy and risk management practices before taking on record the Company's quarterly/ annual financial results. The agenda and notes on agenda are circulated to all the Directors in advance.

#### SEPARATE MEETING OF THE INDEPENDENT DIRECTORS

The Company's Independent Directors of the Company met once during the financial year 2023-24 on 08.02.2024 in compliance with Schedule IV, Code of Independent Directors under the Companies Act, 2013 and Securities & Exchange Board of India (Listing Obligations and Disclosure Requirements) Regulations, 2015 and the same was attended by all the Independent Directors. Such meeting was conducted to enable the Independent Directors to discuss matters pertaining to the Company's affairs and also reviewed:

<sup>\*\*</sup> excluding Private Companies, foreign companies and companies under Section 8 of the Companies Act, 2013.

- i. the performance of non-independent Directors and the Board as a whole;
- ii. the performance of the Chairperson of the Company, taking into account the views of Executive Directors and Non-Executive Directors; and
- iii. assessed the quality, quantity and timeliness of flow of information between the Company's management and the Board and its Committees that is necessary for the Board to effectively and reasonably perform their duties.

#### d) DETAILS OF DIRECTORS SEEKING APPOINTMENT / RE-APPOINTMENT

The details of Director seeking appointment/re-appointment as required under Regulation 36 of Securities & Exchange Board of India (Listing Obligations and Disclosure Requirements) Regulations, 2015 is given in annexure to the notice.

#### e) <u>DISCLOSURE OF RELATIONSHIP BETWEEN THE DIRECTORS INTER SE</u>

None of the Directors in the Board have inter se relation with each other thus the disclosure of relationships between Directors inter se as required under applicable Regulations of Securities & Exchange Board of India (Listing Obligations and Disclosure Requirements) Regulations, 2015 is not required to be given.

## f) <u>SHARES AND CONVERTIBLE INSTRUMENTS HELD BY NON-EXECUTIVE DIRECTORS</u>

Sl. No.	Name of the Directors	No. of Shares
1.	Mr. Sundar Lal Mohta	NIL
2.	Mr. Manish Khaitan	NIL
3.	Mr. AritraBasu	NIL

#### 3. AUDIT COMMITTEE

The Audit Committee was entrusted with review of quarterly and annual financial statements before submission to the Board, management discussion and analysis of financial condition and results of operations, review of observations of Auditors and to ensure compliance of internal control systems, authority for investigation and access for full information and external professional advice for discharge of the functions delegated to the Committee by the Board. All the members of the Committee are financially literate.

All the members of the Audit Committee are Independent Directors and possess the requisite qualification for appointment on the Committee and have sound knowledge of finance, accounting practices and internal controls. The terms of reference of the Audit Committee are extensive and as stated below, go beyond what is mandated in Regulation 18 of SEBI (LODR) Regulations, 2015 and section 177 of Companies Act, 2013.

The present terms of reference / scope and function of the Audit Committee are as follows:

- 1. Oversight the Company's financial reporting process and the disclosure of its financial information to ensure that the financial statement is correct, sufficient and credible;
- 2. Recommendation for appointment, remuneration and terms of appointment of auditors of the Company;

- 3. Approval of payment to Statutory Auditors for any other services rendered by the statutory auditors:
- 4. Review of the adequacy of the internal control systems and finance of the internal audit team;
- 5. Discussions with the management and the external auditors, the audit plan for the financial year and joint post-audit and review of the same;
- 6. Reviewing, with the management, the annual financial statements and auditor's report thereon before submission to the Board for approval, with particular reference to:
  - **a.** Matters required to be included in the Director's Responsibility Statement to be included in the Board's report in terms of clause (c) of sub-section 3 of section 134 of the Companies Act, 2013;
  - **b.** Changes, if any, in accounting policies and practices and reasons for the same;
  - **c.** Major accounting entries involving estimates based on the exercise of judgment by management;
  - **d.** Significant adjustments made in the financial statements arising out of audit findings;
  - e. Compliance with listing and other legal requirements relating to financial statements;
  - **f.** Disclosure of any related party transactions;
  - g. Qualifications in the draft audit report.
- 7. Reviewing, with the management, the quarterly financial statements before submission to the Board for approval;
- 8. Reviewing, with the management, the statement of uses / application of funds raised through an issue (public issue, rights issue, preferential issue, etc.), the statement of funds utilized for purposes other than those stated in the offer document / prospectus / notice and the report submitted by the monitoring agency monitoring the utilization of proceeds of a public or rights issue, and making appropriate recommendations to the Board to take up steps in this matter;
- 9. Reviewing and monitoring the auditor's independence and performance, and effectiveness of audit process;
- 10. Approval or any subsequent modification of transactions of the Company with related parties:
- 11. Scrutiny of inter-corporate loans and investments;
- 12. Valuation of undertakings or assets of the Company, wherever it is necessary;
- 13. Evaluation of internal financial controls and risk management systems;
- 14. Reviewing, with the management, performance of statutory and internal auditors, adequacy of the internal control systems;
- 15. Reviewing the adequacy of internal audit function, if any, including the structure of the internal audit department, staffing and seniority of the official heading the department, reporting structure coverage and frequency of internal audit;
- 16. Discussion with internal auditors of any significant findings and follow up there on;
- 17. Reviewing the findings of any internal investigations by the internal auditors into matters where there is suspected fraud or irregularity or a failure of internal control systems of a material nature and reporting the matter to the Board;
- 18. Discussion with statutory auditors before the audit commences, about the nature and scope of audit as well as post-audit discussion to ascertain any area of concern;
- 19. To look into the reasons for substantial defaults in the payment to the depositors, debenture holders, shareholders (in case of non-payment of declared dividends) and creditors;
- 20. To review the functioning of the Whistle Blower mechanism;

- 21. Approval of appointment of CFO after assessing the qualifications, experience and background, etc. of the candidate;
- 22. Examining the financial statement and the auditor's report thereon;
- 23. Monitoring the end use of funds raised through public offers and related matters;
- 24. Carrying out any other function as is mentioned in the terms of reference of the Audit Committee.

#### 25. To review -

- Management discussion and analysis of financial condition and results of operations:
- o Statement of significant related party transactions, submitted by management;
- Management letters/letters of internal control weaknesses issued by the Statutory Auditors;
- o Internal audit reports relating to internal control weaknesses, etc.
- o The appointment, removal and terms of remuneration of the Chief Internal Auditor.
- Secretarial audit report relating to suspected fraud or irregularity or a failure of compliance of any legislation.

The Audit Committee is empowered to investigate any activities within its terms of reference, seek information from employees, obtain outside legal or other professional advice or secure attendance of outside experts of relevant field as and when necessitated. The Audit Committee also reviews such matters as referred to it by the Board.

During the period 4 (Four) meetings of the Audit Committee were held during the year ended 29.05.2023, 10.08.2023, 08.11.2023 and 08.02.2024.

The Audit Committee comprised of following three members—

Name of Directors	Category	No. of Meetings Held	Attended
Mr. Manish Khaitan	Non-Executive – Independent Director-Chairman	4	4
Mr. Aritra Basu	Non-Executive Director- Member	4	4
Mr. Sundar Lal Mohta	Non-Executive – Independent Director-Member	4	4

#### 4. NOMINATION & REMUNERATION COMMITTEE

The Nomination & Remuneration Committee presently comprises of three members – Mr. Sundar Lal Mohta, Mr. Aritra Basu and Mr. Manish Khaitan. Mr. Sundar Lal Mohta is the Chairman of the Committee.

- **a.** The Terms of reference of the Committee are as under:
- i. To identify persons who are qualified to become Directors and who may be appointed in the Senior management in accordance with the criteria laid down and to recommend to the Board their appointment, terms of appointment and/or removal;

- ii. To formulate a criteria for determining the qualification, positive attitudes, independence of a Director and evaluation of performance of Independent Directors and the Board;
- iii. To evaluate every Directors performance;
- iv. To recommend to the Board a policy, relating to the remuneration for the Directors, key managerial persons and other employees;
- v. To ensure that the level of composition of remuneration is reasonable and sufficient to attract, retain and motivate Directors of the quality required to run the Company successfully;
- vi. To ensure that the relationship of remuneration to performance is clear and meets the appropriate performance benchmarks;
- vii. To ensure that the remuneration to Directors, Key Managerial Personnel and Senior Management involves a balance between fixed and incentive pay reflecting short and long term performance objectives appropriate to the working of the Company and its goals;
- viii. To devise a policy on Board diversity.
  - ix. To carry out any other function as is mandated by the Board of Directors of the Company or prescribed by the SEBI (LODR) Regulations, 2015, as amended, from time to time.
  - x. To invite any employee or such document as it may deem fit for exercising of its functions.
  - xi. To obtain such outside or professional advice as it may consider necessary to carry out its duties.

During the period, 3 (Three) meeting of the Nomination & Remuneration Committee was held on 21.04.2023, 18.09.2023 and 08.02.2024.

#### **b.** The attendance of its meeting are given below:

Name of Directors	Category	No. of Meeting Held	Attended
Mr. Sundar Lal Mohta	Non-Executive – Independent Director-Chairman	3	3
Mr. Aritra Basu	Non-Executive Director-Member	3	3
Mr. Manish Khaitan	Non-Executive – Independent Director-Member	3	3

#### c. PERFORMANCE EVALUATION CRITERIA FOR INDEPENDENT DIRECTORS

The following criteria may assist in determining how effective the performances of the Independent Directors have been:

- ➤ Leadership & Managerial abilities.
- ➤ Contribution to the corporate objectives & plans.
- > Communication of expectations & concerns clearly with subordinates.
- ➤ Obtaining adequate, relevant & timely information from external sources.
- ➤ Review & approval of strategic & operational plans of the Company, its objectives and budgets.
- > Regular monitoring of corporate results against projection.
- ➤ Identification, monitoring & mitigation of significant corporate risks.

- ➤ Assessment of policies, structures & procedures followed in the Company and their significant contribution to the same.
- Direct, monitor & evaluate KMPs, senior officials.
- ➤ Regularity in attending meetings of the Company and inputs therein.
- > Review & Maintenance of corporation's ethical conduct.
- Ability to work effectively with rest of the Board of Directors.
- ➤ Commitment to the promotion of equal opportunities, health and safety in the workplace.

#### 5. REMUNERATION OF DIRECTORS

#### (a) Remuneration Policy / Criteria

- i. <u>Executive Directors</u>: The Company follows the policy to fix remuneration of Executive Director by taking into account the financial position of the Company, trend in the industry, qualification, experience, past performance and past remuneration of the respective Directors in the manner to strike a balance between the interest of the Company and the Shareholders.
- ii. **Non-Executive Directors**: Sitting fees for attending Board Meetings or Committees thereof.
- iii. <u>KMPs & Senior Management Personnel</u>: The motto of determining policy for payment of remuneration to the KMPs and Senior Management Personnel are to motivate and retain them for longer term for the better perspective and growth of the Company. The criteria also oversee the industry trend, quality and experience of the personnel. These factors not only contribute to the Company but make their job satisfaction.

#### (b) Sitting Fees:

Sitting fees for attending Board Meetings or Committees thereof is as mentioned in clause (a) above.

#### (c) Remuneration to Directors:

The statement of the remuneration paid /payable to the Managing /Whole-time /Executive Directors and Sitting Fees paid/ payable to Non-Executive Directors is given below:-

#### (Amount in Lakhs)

Nama of the	Remuneration paid / payable for F.Y. 2023-24			Service Contract		
Name of the Directors	Salary (Rs.)	Benefits (Rs.)	Sitting Fees (Rs.)	Pay per month (Rs.)	Period	Effective from
Mrs. Suchita Chhawchharia	1.80	-	-	-	3 years	01.04.2024

#### **Notes:**

- 1. The Company has not entered into any other pecuniary relationship or transactions with the Non-Executive Directors.
- 2. The Notice period and severance fees are not applicable to the Executive Directors of the Company.
- 3. The Non-Executive Directors have waived their sitting fees for the F.Y. 2023-24.

#### 6. STAKEHOLDERS RELATIONSHIP COMMITTEE

The Stakeholders Relationship Committee presently comprises of three members – Mr. Manish Khaitan, Mr. Aritra Basu and Mrs. Suchita Chhawchharia.

During the period 4 (Four) meeting of the Stakeholders Relationship Committee was held on 29.05.2023, 10.08.2023, 08.11.2023 and 08.02.2024.

Name of Directors Category		No. of Meetings Held	Attended
Mr. Aritra Basu	Non-Executive Director - Chairman	4	4
Mrs. Suchita Chhawchharia	Executive Director – Member	4	4
Mr. Manish Khaitan	Non-Executive – Independent Director– Member	4	4

The Committee oversees the disposal of all complains / grievances of shareholders like non-transfer and transmissions of shares, non-receipt of Annual Report, non-receipt of declared Dividend, dematerialization & re-materialization of Shares, etc.

No request for Share transfer/ transmission remains pending for registration for more than 15 days. No complaint / query is received by the Company during the financial year and no complaint and no request for share transfer/ transmission is pending as on 31<sup>st</sup> March, 2024.

#### **Shareholders' Complaints**

The numbers of shareholders'/ investors' complaints received, resolved/ replied and pending during the year under review are as under:

Nature of complaints	Received	Resolved/ Replied	Pending
Non-receipt of share certificates	Nil	Nil	Nil
Non-receipt of dividend	Nil	Nil	Nil
Non-receipt of annual reports	Nil	Nil	Nil
Others	Nil	Nil	Nil
Total	Nil	Nil	Nil

# SECURITIES AND EXCHANGE BOARD OF INDIA ('SEBI') COMPLAINTS REDRESS SYSTEM ("SCORES")

As per the SEBI directive, the investors desirous of making complaints pertaining to the listed Companies has to be made electronically and sent through SCORES and the Companies or their appointed Registrar & Share Transfer Agent (R&TA/ STA) are required to view the pending complaints and submit 'Action Taken Report' ('ATRs') along with necessary documents electronically in SCORES. Further, there is no need to file any physical ATRs with SEBI. The Company is already registered under SCORES to efficiently and effectively redress the investors/shareholders complaints in time.

#### 7. TRANSFER COMMITTEE

The Committee presently comprises of Mrs. Suchita Chhawchharia, Mr. Aritra Basu and Mr. Manish Khaitan. Mrs. Suchita Chhawchharia is the Chairman of the Committee.

Ms. Radhika Mayaramka is acting as Secretary of the Committee

The Share Transfer Committee meets as and when required and is entrusted with transfer/ transmission of shares, issue of duplicate share certificates, changes of name / status, transposition of names, sub-division / consolidation of share certificates, dematerialization/ rematerialization of shares, etc.

#### 8. GENERAL BODY MEETINGS

(a) Date, Time and Venue where last three Annual General Meeting held:

Year	Date & Time	Venue	If Special Resolution(s)
			Passed
2022-23	14 <sup>th</sup> September, 2023	8A & 8B, Satyam Towers 3,	No
	02:30 P.M	Alipore Road Kolkata-700027	
2021-22	14 <sup>th</sup> September, 2022	8A & 8B, Satyam Towers 3,	No
	12:30 P.M	Alipore Road Kolkata-700027	
2020.21	14 <sup>th</sup> September, 2021	8A & 8B, Satyam Towers 3,	
2020-21	12:30 P.M.	Alipore Road Kolkata-700027	Yes

(b) No special resolution proposed to be transacted at the ensuing Annual General Meeting is required to be passed by Postal Ballot in terms of Section 110 of the Companies Act, 2013 and Rules made thereunder in view of the amendment made in Section 110 by Companies (Amendment) Act, 2017 which inter-alia provides that 'any item proposed to be transacted by Postal Ballot may be transacted at the general meeting by a Company provided that the Company is providing facility of e-voting to its members under section 108 of the Companies Act, 2013'.

#### 9. MEANS OF COMMUNICATION

The un-audited / audited quarterly/ annual financial results along with limited review report/audit report by the Auditors in the prescribed format are taken on record by the Board of Director at its meeting within the prescribed time of the close of every quarter and the same are furnished to the Stock Exchange where the Company's shares are listed. The results are also published within 48hours of conclusion of Board Meeting in the "Morning India" newspapers in English and "Sukhabar" in Bengali. The financial results are also displayed on the Company's website: <a href="https://www.adarshmercantile.in">www.adarshmercantile.in</a>

The Company's website display official news releases as and when occurred.

No presentation has been made to Institutional Investors or Analysts.

#### 10. GENERAL INFORMATION FOR SHAREHOLDERS

a. Annual General Meeting : **Date** : 16<sup>th</sup> day of September, 2024.

(Date, Time & Venue) Time: 12:30 P.M.

**Venue:** 8A & 8B, Satyam Towers, 3, Alipore Road, Kolkata-700027.

b. Financial year : 1st April 2023 to 31st March 2024

c. Dividend payment : The Board has not recommended any Dividend on

Equity Shares for the financial year ended on 31<sup>st</sup>

March, 2024.

d. Date of Book closure : 10.09.2024 to 16.09.2024 (both days inclusive)

e. Listing Details : Equity Shares of the Company are listed on

BSE Ltd. (Scrip Code: 538563)

25, Phiroze Jeejeebhoy, Towers, Dalal Street

Mumbai – 400 001.

No listing fees to BSE are due as on date.

f. Stock Market Price Data: Monthly High/Low price during the last Financial

Year at the BSE depicting liquidity of the Equity

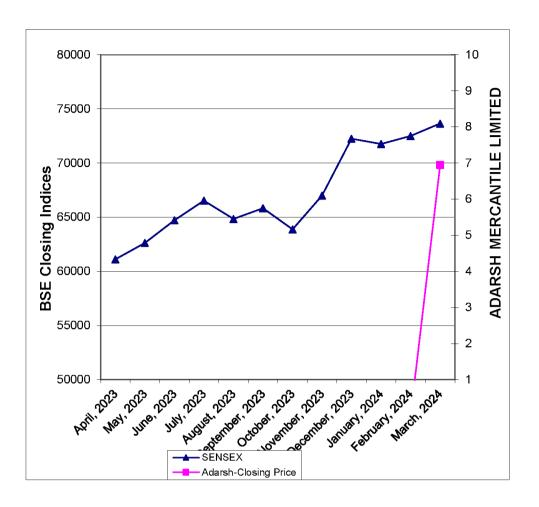
Shares is given hereunder

	BSE					
Month	Month's High Price	Month's Low Price	Volume			
April, 2023	NT	NT	NA			
May, 2023	NT	NT	NA			
June, 2023	NT	NT	NA			
July, 2023	NT	NT	NA			
August, 2023	NT	NT	NA			
September, 2023	NT	NT	NA			
October, 2023	NT	NT	NA			
November, 2023	NT	NT	NA			
December,2023	NT	NT	NA			
January, 2024	NT	NT	NA			
February, 2024	NT	NT	NA			
March, 2024	9.29	3.50	••••			

N.T denotes 'No Trading' in the Stock Exchange.

**h.** Share price performance in comparison to BSE Sensex for the Financial Year 2023-24.

	BSE SENSEX	
Month	(Closing)	Monthly Closing Price at BSE
April, 2023	61,112.44	NT
May, 2023	62,622.24	NT
June, 2023	64,718.56	NT
July, 2023	66,527.67	NT
August, 2023	64,831.41	NT
September, 2023	65,828.41	NT
October, 2023	63,874.93	NT
November, 2023	66,988.44	NT
December, 2023	72,240.26	NT
January, 2024	71,752.11	NT
February, 2024	72,500.30	NT
March, 2024	73,651.35	6.95



h. Registrar and Share Transfer Agent :

M/s. Niche Technologies Pvt. Ltd.

(SEBI Registration No: INR000003290)

3A Auckland Place, 7th Floor, Room No. 7A & 7B,

Kolkata - 700 017

Phone No. - 033 2280 6616/17

Fax - 033 - 22806619

E-mail:nichetechpl@nichetechpl.com Website: www. nichetechpl.com

i. Share Transfer System

: Share Transfer System is entrusted to the Registrar and Share Transfer Agents. The Share Transfer Committee is empowered to approve the Share Transfers. Transfer Committee Meeting is held as and when required. The Share Transfer, transmission of shares, Issue of duplicate certificate etc. is endorsed by Directors/Executives/Officers as may be authorised by the Committee. Requests for transfers received members and miscellaneous correspondence are processed/resolved by the Registrars within stipulated time.

#### j. Distribution of Shareholding as on 31st March, 2024:

No. of Ordinary Shares held	No. of Shares	% of Shares	No. of Share- Holders /folios	% of Shareholders
Up to 500	1,083	0.0295	45	68.8525
501 to 1,000	960	0.0261	1	1.6393
1,001 to 5,000	5,130	0.1396	4	6.5574
5,001 to 10,000	0	0.0000	0	0.0000
10,001 to 50,000	78,999	2.1496	3	3.2787
50,001 to 1,00,000	1,76,800	4.8109	3	4.9180
1,00,001 and above	34,12,028	92.8443	9	14.7541
Total	36,75,000	100.0000	61	100.0000

#### k. Shareholding Pattern as on 31st March, 2024:

Category of Shareholders	No. of Shares	%
Promoters	27,51,153	74.86
Mutual Fund/UTI	_	-
Banks/Financial Institutions	-	-
/Insurance Companies/Govt.		
Company		
Indian Companies	3,15,000	8.57
NRIs/Foreign Shareholders	-	-
(including bodies corporate)		
<b>Public/Others</b>	6,08,847	16.57
Total	36,75,000	100.00

1.Dematerialisation of Shares: ISIN: INE673E01018

36,74,900 shares of the Company are held in Dematerialized form representing 99.99% of the paid-up share Capital of the Company as

on 31st March, 2024.

m. Outstanding Instruments: The Company has not issued any GDRs/ADRs/

Warrants or any convertible instruments. As such there is no impact on Equity Shares of the Company.

n. Commodity Price Risk: Not applicable to the Company as Company is not

Foreign Exchange Risk and associated with

hedging activities.

o. Address for correspondence : Adarsh Mercantile Limited

8A & 8B, Satyam Towers

3, Alipore Road, Kolkata-700027

Phone No.-033-2479-1951

Fax - 033-2479-1952

Email id: adarshmercantile@gmail.com

p. Contact Person : Ms. Radhika Mayaramka, Company Secretary

#### 11. OTHER DISCLOSURES:

a. Disclosures on materially significant related party transactions i. e. transactions of the Company of material nature, with its promoters, the Directors or the management, their subsidiaries or relatives, etc. that may have potential conflict with the interests of the Company at large.

None of the transactions with any of the related parties were in conflict with the interest of the Company.

b. Details of non-compliance by the Company, penalties and strictures imposed on the Company by Stock Exchange or Securities and Exchange Board of India or any Statutory Authority, on any matter related to the capital markets, during the last three years.

The Company has complied with various rules and regulations prescribed by the Stock Exchange, Securities and Exchange Board of India or any other Statutory Authority related to the capital markets during last three years.

No penalty or strictures have been imposed on the Company by any of the aforesaid authorities during the last three years.

#### c. Vigil Mechanism / Whistle Blower Policy:

As per the requirements of the Companies Act, 2013 and applicable Regulations of Securities & Exchange Board of India (Listing Obligations and Disclosure Requirements) Regulations, 2015, the Company had established a mechanism for employees to report concerns for unethical behaviour, actual or suspected fraud, or violation of the code of conduct or ethics. It also provides for adequate safeguards against the victimization of employees who avail the said mechanism. This policy also allows the direct access to the Chairperson of the Audit Committee. The Audit Committee is committed to ensure the flawless work environment by providing a platform to report any suspected or confirmed incident of fraud/ misconduct.

d. Details of compliance with mandatory requirements and adoption of non-mandatory requirements of the Corporate Governance:

The Company has complied with all the applicable mandatory Regulations of SEBI (LODR) Regulations, 2015 and has adopted the following non-mandatory requirements of the aforesaid clause: -

**Reporting of Internal Auditor:** The Internal Auditors report directly to the Audit Committee.

The Company has taken cognizance of other non-mandatory requirements as set out in applicable Regulations of SEBI (LODR) Regulations, 2015 and shall consider adopting the same at an appropriate time.

#### e. Accounting Treatment in preparation of financial statement:

The Company has followed the guidelines of accounting standards as prescribed by the Institute of Chartered Accountants of India in preparation of financial statement.

#### f. Policy for determining 'material' subsidiaries:

The Company does not have any material non-listed Indian subsidiary as defined in Regulation 16 and 24 of Securities & Exchange Board of India (Listing Obligations and Disclosure Requirements) Regulations, 2015.

#### g. Web link where policy on dealing with related party transactions:

Policy on dealing with related party transaction is displayed at the website of the Companywww.adarshmercantile.in

#### h. Disclosures of commodity price risks and commodity hedging activities:

The Company is not associated with hedging activities.

#### i. Risk Management:

The Company has identified risk involved in respect to its products, quality, cost, location and finance. It has also adopted the procedures / policies to minimize the risk and the same are reviewed and revised as per the needs to minimize and control the risk.

# j. Certificate from Practicing Company Secretary that none of the Directors on the Board of the Company have been debarred or disqualified from being appointed or continuing as Directors of Companies by the Board/Ministry of Corporate Affairs or any such Statutory Authority

As required under the provisions of Schedule V of Securities & Exchange Board of India (Listing Obligations and Disclosure Requirements) Regulations, 2015, a certificate from a Company Secretary in Practice, Mr. Santosh Kumar Tibrewalla, have been received stating that none of the Directors on the Board of the Company have been debarred or disqualified from being appointed or continuing as Directors of companies by the Board/Ministry of Corporate Affairs or any such statutory authority.

#### k. Total Fees paid to Statutory Auditors of the Company

Total fees for all services paid by the Company to the statutory auditor and all entities in the network firm/network entity of which the statutory auditor is a part-Rs. 35,000/-

## I. Disclosures in relation to the sexual Harassment of Women at Workplace (Prevention, Prohibition and Redressal) Act, 2013:

- a) number of complaints filed during the financial year: Nil
- b) number of complaints disposed of during the financial year: Nil
- c) number of complaints pending as on end of the financial year: Nil

## m. Disclosure in relation to 'Loans and advances in the nature of loans to firms/companies in which directors are interested by name and amount':

The Company has not granted any loans or advances during the year to the firms/ companies in which directors are interested.

#### n. Details of material subsidiaries:

The Company doesn't have any material subsidiary.

#### o. CEO / CFO certification:

The CEO/CFO certification as required under Regulation 17(8) of Securities & Exchange Board of India (Listing Obligations and Disclosure Requirements) Regulations, 2015 is annexed as 'Annexure D'.

#### p. Management Discussion and Analysis Report:

The Management Discussion and Analysis Report as required under Regulation 34(2) (e) of Securities & Exchange Board of India (Listing Obligations and Disclosure Requirements) Regulations, 2015 is annexed as **Annexure F**.

## (12) <u>DISCLOSURE OF NON-COMPLIANCE OF ANY REQUIREMENT OF CORPORATE</u> <u>GOVERNANCE REPORT OF SUB-PARAS AS DETAILED ABOVE, WITH REASONS THEREOF</u>

There is no non-compliance of any requirement of Corporate Governance Report of sub-paras detailed above, thus no explanations need to be given.

## (13) <u>DISCLOSURE OF THE EXTENT TO WHICH THE DISCRETIONARY</u> REQUIREMENTS AS SPECIFIED IN PART E OF SCHEDULE II HAVE BEEN ADOPTED

- a. Office to Non-executive Chairperson: The Company has not appointed any permanent Chairman as such maintenance of separate office is not required.
- b. Your Company is under process of updating its system for sending a half-yearly declaration of financial performance including summary of the significant events in last six months to each household of shareholders.
- c. The financial statement of your Company is continued to be with unmodified audit opinion.
- d. Separate posts of Chairperson& CEO. The Company has not appointed any Chairperson in the Company.
- e. The Internal Auditors reports directly to the Audit Committee.

## (14) <u>DISCLOSURE WITH RESPECT TO DEMAT SUSPENSE ACCOUNT/ UNCLAIMED SUSPENSE ACCOUNT</u>

As on 31st March, 2024, there are no outstanding shares of the Company lying in the demat suspense/ unclaimed suspense account.

#### (15) CODE OF CONDUCT:

The Company has framed Code of Conduct for all the Board Members, Key Managerial Personnel and other Senior Executives of the Company who have affirmed compliance with the same as on 31<sup>st</sup> March, 2024. Duties of the Independent Directors have suitably been incorporated in the code. The Code is displayed on the Company's website: <a href="www.adarshmercantile.in">www.adarshmercantile.in</a>. A declaration signed by the Executive Director & CEO is annexed as Annexure 'E'.

In pursuance of the Securities and Exchange Board of India (Prohibition of Insider Trading) Regulations 2015 (as amended), the Board has approved the 'Code of Conduct for prevention of Insider Trading' and entrusted the Audit Committee to monitor the compliance of the code. The Board has adopted the SEBI (Prohibition of Insider Trading) Regulations, 2015 relating to the code of practices and procedure for fair disclosure of Unpublished Price Sensitive Information and formulated the code of conduct of the Company.

## (16) <u>DISCLOSURES</u> OF THE <u>COMPLIANCE</u> WITH <u>CORPORATE</u> GOVERNANCE <u>REQUIREMENTS SPECIFIED IN REGULATION 17 to 27 AND CLAUSES (b) TO (i)</u> OF SUB – REGULATION (2) OF REGULATION (46)

The Company has complied with the requirements of aforesaid Regulations.

ANNEXURE - C TO THE DIRECTORS' REPORT

CERTIFICATE OF COMPLIANCE OF CORPORATE GOVERNANCE AS REQUIRED WITH SCHEDULE V OF SEBI (LISTING UNDER REGULATION 34(3) READ

**OBLIGATIONS & DISCLOSURE REQUIREMEMNTS) REGULATIONS, 2015** 

To,

The Members of M/s. Adarsh Mercantile Limited

I have examined the Compliance of Corporate Governance by M/s. Adarsh Mercantile Limited

for the Financial Year 2023-24, as stipulated in applicable Regulations of Securities & Exchange

Board of India (Listing Obligations and Disclosure Requirements) Regulations, 2015 and Listing

Agreement entered into by the said Company with Stock Exchange.

The Compliance of conditions of Corporate Governance is responsibility of the Management. My

examination was limited to a review of the procedures and implementation thereof, adopted by the

Company for ensuring compliance with conditions of the Corporate Governance. It is neither an

audit nor an expression of opinion on the financial statements of the Company.

In my opinion and to the best of our information and according to the explanation given to us, I

certify that the Company has generally complied with the condition of Corporate Governance as

stipulated in applicable Regulations of Securities & Exchange Board of India (Listing Obligations

and Disclosure Requirements) Regulations, 2015.

I further state that such compliance is neither an assurance as to the future viability of the

Company nor the efficiency or effectiveness with which the management has conducted the

affairs of the Company.

Place: Kolkata

Date: 09.08.2024

Sd/-

(SANTOSH KUMAR TIBREWALLA)

Practicing Company Secretary

Membership No.: 3811

Certificate of Practice No.: 3982

PRC No.: 1346/2021

UDIN: F003811F000941871

#### ANNEXURE - D TO THE DIRECTORS' REPORT

<u>Certification by Executive Director - Chief Executive Officer (CEO) and Chief Financial Officer (CFO) of the Company</u>

The Board of Directors, M/s. Adarsh Mercantile Limited 8A & 8B, Satyam Towers, 3, Alipore Road Kolkata - 700 027

Dear Sir(s),

In terms of Regulation17(8) read with the Schedule II of Securities & Exchange Board of India (Listing Obligations and Disclosure Requirements) Regulations, 2015, we, Suchita Chhawchharia, Executive Director - CEO and Shiv Shankar Sharma, CFO, certify that:

- 1. We have reviewed financial statements and the cash flow statement for the financial year 2023-24 and to our best of knowledge, belief and information
  - i. these statements do not contain any materially untrue statement or omit any material fact or contain statements that might be misleading;
  - ii. these statements together present a true and fair view of the Company's affairs and are in compliance with existing accounting standards, applicable laws and regulations.
- 2. To our best of knowledge and belief, no transactions entered into by the Company during the financial year 2023-24 are fraudulent, illegal or violate Company's Code of Conduct.
- 3. We accept responsibility for establishing and maintaining internal controls for financial reporting and that we have evaluated the effectiveness of the internal control systems of the Company pertaining to financial reporting and we have disclosed to the Auditors and the Audit Committee, deficiencies in the design or operation of internal controls which we are aware and we have taken or propose to take requisite steps to rectify the deficiencies, if any.
- 4. We have indicated to the Auditors and the Audit Committee:
  - i) significant changes in internal control over financial reporting during the year,
  - ii) significant changes in accounting policies during the year and that the same have been disclosed in the notes to the financial statements; and
  - iii) that we have not come across any instances of significant fraud and the involvement therein of the management or an employee having significant role in the Company's internal control system over financial reporting.

For Adarsh Mercantile Limited

Place: Kolkata

Date: 09.08.2024 Sd/Suchita Chhawchharia Shiv Shankar Sharma
Executive Director Chief Financial Officer

DIN: 00044063

#### **ANNEXURE - E TO THE DIRECTORS' REPORT**

<u>Declaration for Compliance with the Code of Conduct of the Company as per Regulations</u> <u>26(3) read with the Schedule V of Securities & Exchange Board of India (Listing Obligations and Disclosure Requirements) Regulations</u>, 2015

I, Suchita Chhawchharia, Executive Director-CEO of M/s. **Adarsh Mercantile Limited** declare that as of 31<sup>st</sup> March, 2024 all the Board Members and Senior Management Personnel have affirmed compliance with the Code of Conduct of the Company.

For Adarsh Mercantile Limited

Place: Kolkata

Date: 09.08.2024

Sd/-Suchita Chhawchharia Executive Director (DIN: 00044063)

#### ANNEXURE - F TO THE DIRECTORS' REPORT

#### MANAGEMENT DISCUSSION AND ANALYSIS REPORT

This Management Discussion and Analysis report has been prepared in compliance with the requirements of Securities & Exchange Board of India (Listing Obligations and Disclosure Requirements) Regulations 2015 and contains expectations and projections about the strategy for growth, product development, market position, expenditures and financial results. The Company's actual results, performance or achievements could differ from those projected in such forward looking statements on the basis of any subsequent development, information or events for which the Company do not bear any responsibility.

#### a) Opportunities and threats/Risk and concerns:

Your Company's growth and profitability are dependent on the functioning of Commodity & Capital Markets. Your Company expects a favourable market in the years to come. Your Company on its part is also well poised to seize new opportunities as they come.

#### b) Segment wise or product wise performance:

The Company is engaged primarily in the business of trading activities. Accordingly, there are no separate reportable segments. In view of the slackened economy there has been a substantial decline in the commodity trading. In its endeavor to look for better opportunities, the company has now entered into trading of securities.

#### c) Outlook:

Your Company is making all efforts to accelerate the growth of its business. In spite of the market risk faced by your Company, your Directors are optimistic about the future prospects of the Company. The company is taking appropriate steps to keep the costs under control. The outlook for the current year remains positive.

#### d) Internal control systems and their adequacy:

Your company has an adequate system of internal control, which provides reasonable assurance with regard to safeguarding the company's assets, promoting operational efficiency and ensuring compliance with various statutory provisions. The Audit Committee of the Board plays a significant role in the internal control system and reviews the scope of internal audit work and internal audit reports, financial performance of the company and suggests improvements in the internal control systems wherever required.

#### e) Discussion on financial performance with respect to operational performance:

The discussions in this section relate to the consolidated financial results pertaining to the year that ended March 31, 2024. The financial statements of Adarsh Mercantile Limited and its associate (collectively referred to as 'the Company') are prepared in accordance with the Indian Accounting Standards (referred to as 'Ind AS') prescribed under section 133 of the Companies Act, 2013, read with the Companies (Indian Accounting Standards) Rules, as amended from time to time. Significant accounting policies used in the preparation of the financial statements are disclosed in the notes to the consolidated financial statements.

The following table gives an overview of the consolidated financial results of the company:

(Rs. in '00)

Particulars	FY 2023-24		FY	2022-23
	Amount	% of Revenue	Amount	% of Revenue
Revenue from operations	2,56,249	100.00	26,407	100.00
Earnings before interest, tax,	159,702	62.32	6,137	23.24
depreciation and amortization				
(EBITDA)				
Profit Before Tax (PBT)	(1,85,569)	72.42	(22,292)	(84.42)
Profit after tax attributable to	50,680	19.78	(1,222)	(4.63)
shareholders of the company				
Earnings per share	(4.57)	-	(0.75)	-

#### f) Developments in Human Resources

The Company believes that its human resources as core strength. While the technology and product is fairly standardized in the present scenario, the results achieved by the Company are related primarily to the talent, spirit, commitment and contribution of its employees at all levels.

The Company consistently nurtures a transparent and empowered work environment, which fosters meritocracy and incentivizes employees for high levels of delivery.

#### g) Cautionary statement:

Statement made in this section of the report is based on the prevailing position in the market conditions. Actual results could however differ materially from those expressed or implied with regard to Company's Outlook and Performance.

#### **ANNEXURE - G TO THE DIRECTORS' REPORT**

DETAILS PERTAINING TO REMUNERATION AS REQUIRED UNDER SECTION 197(12) OF THE COMPANIES ACT, 2013 READ WITH RULE 5(1) OF THE COMPANIES (APPOINTMENT AND REMUNERATION OF MANAGERIAL PERSONNEL) RULES, 2014

i) The percentage increase in remuneration of each Director, Chief Financial Officer and Company Secretary during the financial year 2023-24 and the ratio of the remuneration of each Director to the median remuneration of the employees of the Company for the financial year 2023-24 are as under:

SI. No.	Name of Director/ KMP and Designation	Remuneration of Director / KMP for financial year 2023-24 (Rs. in lakhs)	% increase in Remuneration in the financial year 2023-24	Ratio of remuneration of each Director/ to median remuneration of employees
1	Mrs. Suchita Chhawchharia Executive Director	1.80	NIL	1.87
2	Mr. Shiv Shankar Sharma Chief Financial Officer	5.42	-1.81%	N.A.
3	Ms. Salu Agarwal Company Secretary & Compliance Officer (ceased to be Company Secretary & Compliance Officer w.e.f. 01.07.2023)	0.35	N.A.	N.A.
4	Ms. Kajol Modi (ceased to be Company Secretary & Compliance Officer w.e.f. 24.11.2023)	0.92	N.A.	N.A.
5	Ms. Radhika Mayaramka (appointed as Company Secretary & Compliance Officer w.e.f. 08.02.2024)	0.30	N.A.	N.A.

#### Note:

- 1. No other Director other than the Executive Director received any remuneration during the financial year 2023-24.
- 2. The median remuneration of employees of the Company during the financial year was Rs. 0.96 lakhs compared to the previous year was Rs. 0.96 lakhs;
- 3. In the financial year, there was no change in the median remuneration of employees;
- ii) There were 5 permanent employees on the rolls of Company as on March 31, 2024;
- iii) Average percentage increase made in the salaries of the employees other than the managerial personnel in the financial year 2023-24 was NIL whereas the increase in the managerial remuneration for the same financial year was NIL.
- iv) It is hereby affirmed that the remuneration paid during the year ended 31<sup>st</sup> March, 2024 is as per the Remuneration Policy of the Company.

## STATEMENT PURSUANT TO RULE 5(2) & 5(3) OF THE COMPANIES (APPOINTMENT AND REMUNERATION OF MANAGERIAL PERSONNEL) RULES, 2014:

#### A. <u>LIST OF TOP TEN EMPLOYEES IN TERMS OF REMUNERATION DRAWN:</u>

SI. No.	Name of the Employees	Design ation of the emplo yee	Rem uner atio n dra wn duri ng the fina ncial year 2023 - 24(R s. in lakh s)	Nature of employ ment, whethe r contrac tual or otherw ise	Qualifi cations and experie nce	Date of com menc emen t of empl oyme nt	Age	Last emplo yment held before joinin g the Comp any	% of equity shares held in the Company	Whethe r relative of any Directo r or Manage r of the Compa ny and if so, name of such Directo r or Manage r
1	Suchita Chhawchha ria	Execut ive Direct or	1.80	Otherw ise	MBA	01.04	46	Shaw Public School	N.A	N.A
2	Shiv Shankar Sharma	CFO	5.42	Otherw ise	Graduat e	01.07 .16	60	B.Chh awchh aria & Co	0.68	N.A
3	Salu Agarwal (ceased to be Company Secretary & Compliance Officer w.e.f. 01.07.2023)	Compa ny Secret ary	0.35	Otherwise	CS	21.04 .2023	29	_	N.A.	N.A.

Sl. No.	Name of the Employees	Design ation of the emplo yee	Rem uner atio n dra wn duri ng the fina ncial year 2023 - 24(R s. in lakh s)	Nature of employ ment, whethe r contrac tual or otherw ise	Qualifi cations and experie nce	Date of com menc emen t of empl oyme nt	Age	Last emplo yment held before joinin g the Comp any	% of equity shar es held in the Company	Whethe r relative of any Directo r or Man ager of the Compa ny and if so, name of such Directo r or Manage r
4	Kajol Modi (ceased to be Company Secretary & Compliance Officer w.e.f. 24.11.2023)	Compa ny Secret ary	0.92	Otherwise	CS	18.09 .2023	31	Anjan Kumar Roy & Co.	N.A.	N.A.
5	Radhika Mayaramka (appointed as Company Secretary & Compliance Officer w.e.f. 08.02.2024)	Compa ny Secret ary	0.30	Otherw	CS	08.02 .2024	33	Corpor ate Syste ms Consul tants Private Limite d	N.A.	N.A.
4	Anirban Das	Jr.Exe cutive	0.96	Otherw	H.S	01.04 .16	42	N.A	N.A	N.A
5	Ramesh Barik	Jr.Exe cutive	0.96	Otherw ise	H.S	01.04 .16	35	N.A	N.A	N.A

- B. <u>List of employees drawing a remuneration not less than Rs. 102.00 lakhs per annum or Rs.</u>

  8.50 lakhs per month, if employed for part of the year: No employee in the Company has drawn remuneration falling under this category.
- C. There is no employee in employment throughout the financial year or part thereof, was in receipt of remuneration in that year which, in the aggregate, or as the case may be, at a rate which, in the aggregate, is in excess of that drawn by the Managing Director or Executive Chairman or Manager and holds by himself or along with his spouse and dependent children, not less than two per cent of the equity shares of the Company.
- **D.** There is no employee posted and working outside India not being directors or their relatives, drawing more than sixty lakhs rupees per financial year or five lakhs rupees per month.
- **E.** There were no employees who were in receipt of remuneration as required to be disclosed under the provisions of Section 197(12) of the Companies Act, 2013 read with Rules 5(2) and 5(3) of the Companies (Appointment and Remuneration of Managerial Personnel) Rules, 2014.

#### ANNEXURE - H TO THE DIRECTORS' REPORT

#### **SECRETARIAL AUDIT REPORT**

[Pursuant to section 204(1) of the Companies Act, 2013 and rule No. 9 of the Companies (Appointment and Remuneration Personnel) Rules, 2014]
FOR THE FINANCIAL YEAR ENDED ON 31<sup>ST</sup> MARCH, 2024

To, The Members, M/s. Adarsh Mercantile Limited 8A & 8B, Satyam Towers 3, Alipore Road Kolkata - 700 027.

I have conducted the secretarial audit of the compliance of applicable statutory provisions and the adherence to good corporate practices by M/s. Adarsh Mercantile Limited (hereinafter called 'the Company') bearing CIN: L51109WB1992PLC055082. Secretarial Audit was conducted in a manner that provided me a reasonable basis for evaluating the corporate conducts/ statutory compliances and expressing my opinion thereon.

Based on my verification of the M/s. Adarsh Mercantile Limited books, papers, minute books, forms and returns filed and other records maintained by the Company and also the information provided by the Company, its officers, agents and authorized representatives during the conduct of secretarial audit, I hereby report that in my opinion, the Company has, during the audit period covering the financial year ended on 31<sup>st</sup> March, 2024, has complied with the statutory provisions listed hereunder and also that the Company has proper Board-processes and compliance-mechanism in place to the extent, in the manner and subject to the reporting made hereinafter:

I have examined the books, papers, minute books, forms and returns filed and other records maintained by M/s. Adarsh Mercantile Limited ('the Company') for the financial year ended on 31<sup>st</sup> March, 2024, **to the extent Acts / provisions of the Acts applicable**, according to the provisions of:

- i. The Companies Act, 2013 (the Act) and the rules made thereunder,
- ii. The Securities Contracts (Regulation) Act, 1956 ('SCRA') and the rules made thereunder;
- iii. The Depositories Act, 1996 and the Regulations and Bye-laws framed thereunder;
- iv. Foreign Exchange Management Act, 1999 and the rules and regulations made thereunder to the extent of Foreign Direct Investment, Overseas Direct Investment and External Commercial Borrowings;

- v. The following Regulations and Guidelines prescribed under the Securities and Exchange Board of India Act, 1992 ('SEBI Act'), to the extent applicable:
  - a. The Securities and Exchange Board of India (Substantial Acquisition of Shares and Takeovers) Regulations, 2011;
  - b. The Securities and Exchange Board of India (Prohibition of Insider Trading) Regulations, 2015;
  - c. The Securities and Exchange Board of India (Issue of Capital and Disclosure Requirements) Regulations, 2018;
  - d. The Securities and Exchange Board of India (Share Based Employee Benefits and Sweat Equity) Regulations, 2021;
  - e. The Securities and Exchange Board of India (Issue and Listing of Non-Convertible Securities) Regulations, 2021;
  - f. The Securities and Exchange Board of India (Registrars to an Issue and Share Transfer Agents) Regulations, 1993 regarding the Companies Act and dealing with client;
  - g. The Securities and Exchange Board of India (Delisting of Equity Shares) Regulations, 2021:
  - h. The Securities and Exchange Board of India (Buyback of Securities) Regulations, 2018; and
  - i. The Securities and Exchange Board of India (Listing Obligations and Disclosure Requirements) Regulations, 2015.
- (vi) I further report that, having regards to compliance system prevailing in the Company and on examination of the relevant documents and records in pursuance thereof, on test check basis and on representation made by the Company and its officers for compliances under other applicable Acts, laws and Regulations to the Company, the Company has complied with the laws applicable to the Company.

I have also examined compliance with the applicable clauses of the following:

- (i) Secretarial Standards issued by The Institute of Company Secretaries of India
- (ii) The Listing Agreements entered into by the Company with BSE Limited.

During the period under review, the Company has complied with the provisions of the Act, Rules, Regulations, Guidelines, Standards, etc. mentioned above.

#### I further report that -

The Board of Directors of the Company is duly constituted with proper balance of Executive Directors, Non-Executive Directors and Independent Directors. There is no change in the composition of the Board of Directors during the period under review and the composition of Board of Directors of the Company is in conformity with the provisions of the Act.

Adequate notice is given to all Directors to schedule the Board Meetings, agenda and detailed notes on agenda were sent at least seven days in advance, and a system exists for seeking and obtaining further information and clarifications on the agenda items before the meeting and for meaningful participation at the meeting.

Majority decision is carried through while the dissenting members' views, if any, are captured and recorded as part of the minutes.

**I further report that** there are adequate systems and processes in the Company commensurate with the size and operations of the Company to monitor and ensure compliance with applicable laws, rules, regulations and guidelines except certain delays in compliance in other applicable laws to the Company.

**I further report** that during the audit period the Company has no other reportable specific events, actions having a major bearing on the Company's affairs in pursuance of the laws, regulations, guidelines, standards, etc. referred to above.

None of the Directors in any meeting dissented on any resolution and hence there was no instance of recording any dissenting member's view in the minutes.

**I further report that** subject to our observation above there are adequate systems and processes in the Company commensurate with the size and operations of the Company to monitor and ensure compliance with applicable laws, rules, regulations and guidelines.

Place: Kolkata Date: 09.08.2024 Sd/-(SANTOSH KUMAR TIBREWALLA)

Practicing Company Secretary Membership No.: 3811

Certificate of Practice No.: 3982

PRC No.: 1346/2021

UDIN: F003811F000934785

#### ANNEXURE - I TO THE DIRECTORS' REPORT

## <u>Secretarial Compliance Report of M/s. Adarsh Mercantile Ltd for the financial year ended</u> 31<sup>st</sup> March, 2024

[Under regulation 244 of SEBI (Listing Obligations and Disclosure Requirements), Regulations, 2015]

- I, Santosh Kumar Tibrewalla, Practising Company Secretary have examined:
  - a. all the documents and records made available to me and explanation provided by M/s. Adarsh Mercantile Ltd, having its Registered Office at 8A & 8B, Satyam Towers, 3 Alipore Road, Kolkata- 700027. ("the Company")
  - b. the filings/ submissions made by the Company to the Stock Exchange
  - c. website of the Company,
  - d. any other document/ filing, as may be relevant, which has been relied upon to make this certification.

for the financial year ended 31st March, 2024 in respect of compliance with the provisions of:

- i. the Securities and Exchange Board of India Act, 1992 ("SEBI Act") and the Regulations, circulars, guidelines issued thereunder; and
- ii. the Securities Contracts (Regulation) Act, 1956 ("SCRATM), rules made thereunder and the Regulations, circulars, guidelines issued thereunder by the Securities and Exchange Board of India ("SEBI");
- iii. The Depositories Act, 1996 and the Regulations and Bye-laws framed thereunder;
- iv. Foreign Exchange Management Act, 1999 and the rules and regulations made thereunder to the extent of Foreign Direct Investment, Overseas Direct Investment and External Commercial Borrowings.

The specific Regulations, whose provisions and the circulars/ guidelines issued thereunder, have been examined, include:

- i. Securities and Exchange Board of India (Listing Obligations and Disclosure Requirements) Regulations, 2015;
- ii. Securities and Exchange Board of India (Issue of Capital and Disclosure Requirements) Regulations, 2018;
- iii. Securities and Exchange Board of India (Substantial Acquisition of Shares and Takeovers) Regulations, 2011
- iv. Securities and Exchange Board of India (Buyback of Securities) Regulations, 2018;
- v. The Securities and Exchange Board of India (Delisting of Equity Shares) Regulations, 2009:
- vi. The Securities and Exchange Board of India (Employee Stock Option Scheme and Employee Stock Purchase Scheme) Guidelines, 1999 and the Securities and Exchange Board of India (Share Based Employee Benefits) Regulations, 2014;

- vii. Securities and Exchange Board of India (Issue and Listing of Debt Securities) Regulations, 2018;
- viii. Securities and Exchange Board of India (Prohibition of Insider Trading) Regulations, 2015;
- ix. The Securities and Exchange Board of India (Registrars to an Issue and Share Transfer Agents) Regulations, 1993 regarding the Companies Act and dealing with client; and circulars/ guidelines issued thereunder.

I hereby report that, during the Review Period the compliance status of the listed entity is appended as below:

Sr. No.	Particulars	Compliance Status (Yes/No/NA)	Observations /Remarks by PCS*
1.	Secretarial Standards:  The compliances of the listed entity are in accordance with the applicable Secretarial Standards (SS) issued by the Institute of Company Secretaries of India (ICSI). as notified by the Central Government under section 118(10) of the Companies Act, 2013 and mandatorily applicable.	YES	NA
2.	<ul> <li>Adoption and timely updation of the Policies:</li> <li>All applicable policies under SEBI Regulations are adopted with the approval of board of directors of the listed entities</li> </ul>	YES	NA
	All the policies are in conformity with SEBI Regulations and have been reviewed & updated on time, as per the regulations/circulars/guidelines issued by SEBI	YES	NA
3.	Maintenance and disclosures on Website:     The Listed entity is maintaining a functional website	YES	
	Timely dissemination of the documents/ information under a separate section on the website	YES	
	Web-links provided in annual corporate governance reports under Regulation 27(2) are accurate and specific which re-directs to the relevant document(s)/section of the website	YES	

Sr. No.	Particulars	Compliance Status (Yes/No/NA)	Observations /Remarks by PCS*
4.	Disqualification of Director:  None of the Director(s) of the Company are disqualifiedunder Section 164 of Companies Act, 2013 as confirmed by the listed entity.	NA	NA
5.	Details related to Subsidiaries of listed entities havebeen examined w.r.t.:  (a) Identification of material subsidiary companies  (b) Disclosure requirement of material as well as other subsidiaries	NA	NA
6.	Preservation of Documents:  The listed entity is preserving and maintaining records as prescribed under SEBI Regulations and disposal of records as per Policy of Preservation of Documents and Archival policy prescribed under SEBI LODR Regulations, 2015.	YES	NA
7.	Performance Evaluation: The listed entity has conducted performance evaluation of the Board, Independent Directors and the Committees at the start of every financial year/during the financial year as prescribed in SEBI Regulations.	YES	NA
8.	Related Party Transactions:  (a) The listed entity has obtained prior approval of Audit Committee for all related party transactions; or  (b) The listed entity has provided detailed reasons along with confirmation whether the transactions were subsequently approved/ratified/rejected by the Audit Committee, in case no prior approval has been obtained.	YES NA	NA NA

Sr. No.	Particulars	Compliance Status (Yes/No/NA)	Observations /Remarks by PCS*
9.	Disclosure of events or information:  The listed entity has provided all the required disclosure(s) under Regulation 30 along with Schedule III of SEBI LODR Regulations, 2015 within the time limits prescribed the reunder.	YES	NA
10.	Prohibition of Insider Trading: The listed entity is in compliance with Regulation 3(5) &3(6)SEBI (Prohibition of Insider Trading) Regulations, 2015.	YES	NA
11.	Actions taken by SEBI or Stock Exchange(s), if any:  No action(s) has been taken against the listed entity/ its promoters/ directors/ subsidiaries either by SEBI or by Stock Exchanges (including under the Standard Operating Procedures issued by SEBI through various circulars) under SEBI Regulations and circulars/ guidelines issued thereunder except as provided under separate paragraph herein (**).	NA	NA
12.	Additional Non-compliances, if any:  No additional non-compliance observed for any SEBI regulation/circular/guidance note etc.	NA	NA

Compliances related to resignation of statutory auditors from listed entities and their material subsidiaries as per SEBI Circular CIR/CFD/CMD 1/114/2019 dated 18<sup>th</sup> October, 2019:

Sr. No.	Particulars	Compliance Status (Yes/No/NA)	Observations /Remarks by PCS*
1.	Compliances with the following conditions while a	ppointing/re-appoint	ing an auditor
	i. If the auditor has resigned within 45 days from the end of a quarter of a financial year, the auditor before such resignation, has issued the limited review/ audit report for such quarter; or	NA	NA
	ii. If the auditor has resigned after 45 days from the end of a quarter of a financial year, the auditor before such resignation, has issued the limited review/ audit report for such quarter as well as the next quarter; or		NA
	iii. If the auditor has signed the limited review/ audit report for the first three quarters of a financial year, the auditor before such resignation, has issued the limited review/ audit report for the last quarter of such financial year as well as the audit report for such financial year.		NA
2.	Other conditions relating to resignation of statutory a	uditor	
	i. Reporting of concerns by Auditor with respect to the listed entity/its material subsidiary to the Audit Committee:		
	a. In case of any concern with the management of the listed entity/material subsidiary such as non-availability of information / non-cooperation by the management which has hampered the audit process, the auditor has approached the Chairman of the Audit Committee of the listed entity and the Audit Committee shall receive such concern directly and immediately without specifically waiting for the guarteely. Audit Committee meetings	NA	NA
	b. In case the auditor proposes to resign, all concerns with respect to the proposed resignation, along with relevant documents has been brought to the notice of the Audit Committee. In cases where the proposed resignation is due to non-receipt of information / explanation from the company, the auditor has informed the Audit Committee the details of information/ explanation sought and not provided by the management, as	NA	NA
	applicable. c. The Audit Committee / Board of Directors, as the case may be, deliberated on the matter on receipt of such information from the auditor relating to the proposal to resign as mentioned above and communicate its views to the management and the auditor.	NA	NA

Sr. No.	Particulars	Compliance Status (Yes/No/NA)	Observations /Remarks by PCS*
	ii. Disclaimer in case of non-receipt of information:	NA	NA
	The auditor has provided an appropriate disclaimer in its audit report, which is in accordance with the Standards of Auditing as specified by ICAT / NFRA, in case where the listed entity/ its material subsidiary has not provided information as required by the auditor.		
3.	The listed entity / its material subsidiary has obtained information from the Auditor upon resignation, in the format as specified in Annexure- A in SEBI Circular CIR/CFD/CMD1/114/2019 dated 18 <sup>th</sup> October, 2019.		

(a) (\*\*) The listed entity has complied with the provisions of the above Regulations and circulars/guidelines issued thereunder, except in respect of matters specified below:

Sr.	Complianc	Regul	Deviatio	Actio	Туре	Detai	Fine	Observ	Manage	Remar
No.	e	ation/	ns	n	of	lsof	Amou	ations/	ment	ks
	Requireme	Circul		Take	Actio	Viola	nt	Re-	Respons	
	nt	arNo.		nby	n	tion		marks	e	
	(Regulation							of the		
	s/ circulars/							Practic		
	guide- lines							ing		
	including							Compa		
	specific							ny		
	clause)							Secreta		
								ry		
Not Applicable										

Not Applicable

(b) The listed entity has taken the following actions to comply with the observations made in Previous reports:

Sr.	Complianc	Regul	Deviatio	Actio	Type	Detai	Fine	Observ	Manage	Remar
No.	e	ation/	ns	n	of	lsof	Amou	ations/	ment	ks
	Requireme	Circul		Take	Action	Viola	nt	Re-	Respons	
	nt	arNo.		nby		tion		marks	e	
	(Regulation							of the		
	s/ circulars/							Practic		
	guide- lines							ing		
	including							Compa		
	specific							ny		
	clause)							Secreta		
								ry		
	Not Applicable									

Place: Kolkata Date: 18.05.2024

Signature:

Name and Address: SANTOSH KUMAR TIBREWALLA

of the Company

Secretary issuing :5A, N. C. Dutta Sarani the Certificate 3<sup>rd</sup> floor, Kolkata-700001

FCS No. 3811 CP No. 13982 PR No. : 1346/2021

UDIN: F003811F000395686

#### ANNEXURE - J TO THE DIRECTORS' REPORT

#### Form AOC-1

(Pursuant to first proviso to sub-section (3) of section 129 read with rule 5 of Companies (Accounts) Rules, 2014)

Statement containing salient features of the financial statement of subsidiaries or associate companies or joint ventures

#### Part A: Subsidiaries

The Company has no subsidiary as on 31.03.2024.

#### Other information:

- 1. Names of subsidiaries which are yet to commence operations Not Applicable
- 2. Names of subsidiaries which have been liquidated or sold during the year Not Applicable

#### Part B: Associates and Joint Ventures:

Statement pursuant to Section 129 (3) of the Companies Act, 2013 related to Associate Companies and Joint Ventures

Associate Company: AVON CREDIT PVT. LTD.
30.05.2024
08.05.2010
Equity – 12,000 of Rs. 10/- each
Rs. 1,50,000/-
24.82% - Equity
Holding more than 20% of total share capital pursuant to Section 2(6) of Companies Act, 2013
N.A.
Rs. 1,01,77,755
Rs. 135,15,663
Rs. 48,71,600
N.A.

#### Other information:

- 1. Names of associates or joint ventures which are yet to commence operations Not Applicable
- 2. Names of associates or joint ventures which have been liquidated or sold during the year –Not Applicable

For and on behalf of the Board of Directors For Adarsh Mercantile Limited

Sd/-

Suchita Chhawchharia Executive Director DIN: 00044063

Sd/-Aritra Basu Director DIN: 06779222

Sd/-Shiv Shankar Sharma Chief Financial Officer

Sd/-Radhika Mayaramka Company Secretary

Place: Kolkata Date: 09.08.2024

#### **ANNEXURE - K TO THE DIRECTORS' REPORT**

#### CERTIFICATE OF NON-DISQUALIFICATION OF DIRECTORS

(Pursuant to Regulation 34(3) and Schedule V Para C clause (10)(i) of the SEBI (Listing Obligations and Disclosure Requirements) Regulations, 2015)

To,

M/s. Adarsh Mercantile Limited 8A & 8B, Satyam Towers, 3, Alipore Road, Kolkata-700027

I have examined the relevant registers, records, forms, returns and disclosures received from the Directors of M/s. Adarsh Mercantile Limited having CIN L51109WB1992PLC055082 having registered office at 8A & 8B, Satyam Towers, 3, Alipore Road, Kolkata- 700027. (hereinafter referred to as 'the Company'), produced before me by the Company for the purpose of issuing this Certificate, in accordance with Regulation 34(3) read with Schedule V Para-C Sub clause 10(i) of the Securities Exchange Board of India (Listing Obligations and Disclosure Requirements) Regulations, 2015.

In my opinion and to the best of my information and according to the verifications (including Directors Identification Number (DIN) status at the portal www.mca.gov.in) as considered necessary and explanations furnished to me by the Company & its officers, I, hereby certify that **none** of the Directors on the Board of the Company as stated below for the Financial Year ending on 31st March, 2024 have been debarred or disqualified from being appointed or continuing as Directors of Companies by the Securities and Exchange Board of India (SEBI), Ministry of Corporate Affairs (MCA),or any such other Statutory Authorities.

Sl. No.	Name of Director(s)	DIN	Date of appointment in Company
1.	Mrs. Suchita Chhawchharia	00044063	24/06/2013
2.	Mr. Sundar Lal Mohta	05122250	31/03/2015
3.	Mr. Manish Khaitan	07136784	31/03/2016
4.	Mr. Aritra Basu	06779222	31/03/2016

Ensuring the eligibility of for the appointment / continuity of every Director on the Board is the responsibility of the management of the Company. Our responsibility is to express an opinion on these based on our verification. This certificate is neither an assurance as to the future viability of the Company nor of the efficiency or effectiveness with which the management has conducted the affairs of the Company

Place: Kolkata Date: 09.08.2024 Sd/-

(SANTOSH KUMAR TIBREWALLA)

Practicing Company Secretary Membership No.: 3811

Certificate of Practice No.: 3982

PRC No.: 1346/2021

UDIN: F003811F000934708

#### **NKSJ & ASSOCIATES**

#### CHARTERED ACCOUNTANTS

#### AUDITORS REPORT ON THE STANDALONE FINANCIAL STATEMENTS

#### TO THE MEMBERS OF ADARSH MERCANTILE LIMITED

#### **OPINION**

We have audited the accompanying standalone financial statements of ADARSH MERCANTILE LIMITED ("the Company") which comprises the Balance Sheet as at 31<sup>st</sup> March, 2024, the Statement of Profit and Loss (including Other Comprehensive Income), the Cash Flow Statement and the Statement of Changes in Equity for the year then ended, and notes to the financial statements, including a summary of significant accounting policies and other explanatory information.

In our opinion and to the best of our information and according to the explanations given to us, the aforesaid standalone financial statements give the information required by the Companies Act, 2013 ("the Act"), as amended in the manner so required and give a true and fair view in conformity with the accounting principles generally accepted in India, of the state of affairs of the Company as at 31st March, 2024 and its loss including other comprehensive income, its cash flows and the changes in equity for the year ended on that date.

#### **BASIS FOR OPINION**

We conducted our audit in accordance with the Standards on Auditing (SAs) specified under section 143(10) of the Act. Our responsibilities under those Standards are further described in the Auditor's Responsibilities for the Audit of the Standalone Financial Statements section of our report. We are independent of the Company in accordance with the Code of Ethics issued by the Institute of Chartered Accountants of India ('ICAI') together with the ethical requirements that are relevant to our audit of the Standalone Financial Statements under the provisions of the Companies Act, 2013 and the Rules thereunder, and we have fulfilled our other ethical responsibilities in accordance with these requirements and the Code of Ethics. We believe that the audit evidence we have obtained is sufficient and appropriate to provide a basis for our opinion.

#### **KEY AUDIT MATTERS**

Key audit matters are those matters that, in our professional judgment, were of most significance in our audit of the Standalone Financial Statements of the current period. These matters were addressed in the context of our audit of the Standalone Financial Statements as a whole, and in forming our opinion thereon, and we do not provide a separate opinion on these matters.

We have determined that there are no key audit matter to be communicated in our report.

### INFORMATION OTHER THAN THE STANDALONE FINANCIAL STATEMENTS AND AUDITOR'S REPORT THEREON

The Company's Board of Directors is responsible for the other information. The other information comprises the information included in the Annual Report, but does not include the Standalone Financial Statements and our auditor's report thereon.

Our opinion on the Standalone Financial Statements does not cover the other information and we do not express any form of assurance conclusion thereon.

In connection with our audit of the Standalone Financial Statements, our responsibility is to read the other information and, in doing so, consider whether the other information is materially inconsistent with the Standalone Financial Statements or our knowledge obtained in the audit or otherwise appears to be materially misstated. If, based on the work we have performed, we conclude that there is a material misstatement of this other information; we are required to report that fact. We have nothing to report in this regard.

### RESPONSIBILITY OF MANAGEMENT AND THOSE CHARGED WITH GOVERNANCE FOR THE STANDALONE FINANCIAL STATEMENTS

The accompanying standalone financial statements have been approved by the Company's Board of Directors. The Company's Board of Directors are responsible for the matters stated in section 134(5) of the Companies Act, 2013 ("the Act") with respect to the preparation of these standalone financial statements that give a true and fair view of the state of affairs (financial position), profit (financial performance including other comprehensive income), changes in equity and cash flows and changes in equity of the Company in accordance with the accounting principles generally accepted in India, including the Indian Accounting Standards (Ind AS) specified under section 133 of the Act read with the Companies (Indian Accounting Standards) Rules, 2015, as amended. This responsibility also includes maintenance of adequate accounting records in accordance with the provisions of the Act for safeguarding of the assets of the Company and for preventing and detecting frauds and other irregularities; selection and application of appropriate implementation and maintenance of accounting policies; making judgments and estimates that are reasonable and prudent; and design, implementation and maintenance of adequate internal financial controls, that were operating effectively for ensuring the accuracy and completeness of the accounting records, relevant to the preparation and presentation of the Standalone Financial Statements that give a true and fair view and are free from material misstatement, whether due to fraud or error.

In preparing the Standalone Financial Statements, management is responsible for assessing the Company's ability to continue as a going concern, disclosing, as applicable, matters related to going concern and using the going concern basis of accounting unless management either intends to liquidate the Company or to cease operations, or has no realistic alternative but to do so.

The Board of Directors are also responsible for overseeing the Company's financial reporting process.

### AUDITOR'S RESPONSIBILITY FOR THE AUDIT OF THE STANDALONE FINANCIAL STATEMENTS

Our objectives are to obtain reasonable assurance about whether the Standalone Financial Statements as a whole are free from material misstatement, whether due to fraud or error, and to issue an auditor's report that includes our opinion. Reasonable assurance is a high level of assurance, but is not a guarantee that an audit conducted in accordance with SAs will always detect a material misstatement when it exists. Misstatements can arise from fraud or error and are considered material if, individually or in the aggregate, they could reasonably be expected to influence the economic decisions of users taken on the basis of these Standalone Financial Statements.

As part of an audit in accordance with Standards on Auditing, we exercise professional judgment and maintain professional skepticism throughout the audit. We also:

- Identify and assess the risks of material misstatement of the Standalone Financial Statements, whether due to fraud or error, design and perform audit procedures responsive to those risks, and obtain audit evidence that is sufficient and appropriate to provide a basis for our opinion. The risk of not detecting a material misstatement resulting from fraud is higher than for one resulting from error, as fraud may involve collusion, forgery, intentional omissions, misrepresentations, or the override of internal control.
- Obtain an understanding of internal control relevant to the audit in order to design audit procedures that are appropriate in the circumstances. Under section 143(3)(i) of the Act, we are also responsible for expressing our opinion on whether the company has adequate internal financial controls system in place and the operating effectiveness of such controls.
- Evaluate the appropriateness of accounting policies used and the reasonableness of accounting estimates and related disclosures made by management.
- Conclude on the appropriateness of management's use of the going concern basis of accounting and, based on the audit evidence obtained, whether a material uncertainty exists related to events or conditions that may cast significant doubt on the Company's ability to continue as a going concern. If we conclude that a material uncertainty exists, we are required to draw attention in our auditor's report to the related disclosures in the Standalone Financial Statements or, if such disclosures are inadequate, to modify our opinion. Our conclusions are based on the audit evidence obtained up to the date of our auditor's report. However, future events or conditions may cause the Company to cease to continue as a going concern.
- Evaluate the overall presentation, structure and content of the Standalone Financial Statements, including the disclosures, and whether the Standalone Financial Statements represent the underlying transactions and events in a manner that achieves fair presentation.
- Obtain sufficient appropriate audit evidence regarding the financial information / financial statements of Company to express an opinion on the financial statements. We are responsible for the direction, supervision and performance of the audit of financial statements of the Company.

We communicate with those charged with governance regarding, among other matters, the planned scope and timing of the audit and significant audit findings, including any significant deficiencies in internal control that we identify during our audit.

We also provide those charged with governance with a statement that we have complied with relevant ethical requirements regarding independence, and to communicate with them all relationships and other matters that may reasonably be thought to bear on our independence, and where applicable, related safeguards.

#### REPORT ON OTHER LEGAL AND REGULATORY REQUIREMENTS

- 1. As required by the section 197(16) of the Act based on our audit, we report that the Company has paid remuneration to its directors during the year in accordance with the provisions of and limits laid down under section 197 read with Schedule V of the Act.
- 2. As required by the Companies (Auditor's Report) Order, 2020 ("the Order") issued by the Central Government of India, in terms of section 143(11) of the Act, we give in the Annexure "A", a statement on the matters specified in paragraphs 3 and 4 of the Order, to the extent applicable.
- 3. As required by Section 143(3) of the Act based on our audit, we report, to the extent applicable, that:
  - a) We have sought and obtained all the information and explanations which to the best of our knowledge and belief were necessary for the purpose of our audit of the accompanying standalone financial statements;
  - b) In our opinion, proper books of account as required by law have been kept by the Company so far as it appears from our examination of those books;
  - c) The standalone financial statements dealt with by this report are in agreement with the books of account;
  - d) In our opinion, the aforesaid Standalone Financial Statements comply with Ind AS specified under section 133 of the Act.
  - e) On the basis of written representations received from the directors and taken on record by the Board of Directors, none of the directors is disqualified as on 31 March, 2024 from being appointed as a director in terms of Section 164(2) of the Act.
  - f) With respect to the adequacy of internal financial controls with reference to financial statements of the Company as on 31 March 2024 and the operating effectiveness of such controls, refer to our separate report in Annexure "B" wherein we have expressed an unmodified opinion; and
  - g) With respect to other matters to be included in the Auditor's Report in accordance with Rule 11 of the Companies (Audit and Auditors) Rules, 2014 (as amended), in our opinion and to the best of our information and according to the explanations given to us:
    - (i) The Company does not have any pending litigations which would impact its financial position as at 31 March 2024.
    - (ii) The Company did not have any long-term contracts including derivative contracts for which there were any material foreseeable losses as at 31 March 2024.
    - (iii) There were no amounts which were required to be transferred to the Investor Education and Protection Fund by the Company during the year ended 31 March 2024.
    - (iv) a. The management has represented that, to the best of its knowledge and belief. no funds have been advanced or loaned or invested (either from borrowed funds or securities premium or any other sources or kind of funds) by the Company to or in any person(s) or entity(ies), including foreign entities (the intermediaries'). with the understanding, whether recorded in writing or otherwise, that the intermediary shall, whether, directly or indirectly lend or invest in other persons or entities identified in any manner whatsoever by or on behalf of the Company (the Ultimate Beneficiaries) or provide any guarantee, security or the like on behalf the Ultimate Beneficiaries.

- b. The management has represented that, to the best of its knowledge and belief, no funds have been received by the Company from any person(s) or entity(ies). including foreign entities (the Funding Parties'), with the understanding, whether recorded in writing or otherwise. That the Company shall whether directly or indirectly lend or invest in other persons or entities identified in any manner whatsoever by or on behalf of the Funding Party (Ultimate Beneficiaries') or provide any guarantee, security or the like on behalf of the Ultimate Beneficiaries: and
- c. Based on such audit procedures performed as considered reasonable and appropriate in the circumstances, nothing has come to our attention that causes us to believe that the management representations under sub-clauses (a) and (b) above contain any material misstatement.
- v The Company has not declared or paid any dividend during the year ended 31 March 2024.

#### vi Reporting on Audit Trails

Based on our examination which included test checks, the company has used an accounting software for maintaining its books of account which has a feature of recording audit trail (edit log) facility and the same has operated throughout the year for all relevant transactions recorded in the software. Further, during the course of our audit we did not come across any instance of audit trail feature being tampered with.

For NKSJ & Associates Chartered Accountants (Registration No. 329563E) UDIN: 24234454BKCISV2426

Embassy Building, Flat No. 1B, 1st Floor, 4, Shakespeare Sarani, Kolkata – 700 071

Dated the 30th day of May, 2024

Sd/-(CA Sneha Jain) Partner (Membership No. 234454)

#### ANNEXURE "A "TO THE INDEPENDENT AUDITORS' REPORT

### REFERRED TO IN PARAGRAPH 1 UNDER THE HEADING "REPORT ON OTHER LEGAL AND REGULATORY REQUIREMENTS" OF OUR REPORT OF EVEN DATE.

On the basis of such checks as we considered appropriate and according to the information and explanation given to us during the course of our audit, we report that:

- 1. (a) (A) The Company has maintained proper records showing fall particulars, including quantitative details and situation of investment property but does not have any property, plant and equipment or intangible assets or right of use assets.
  - (B) The Company does not have any intangible assets and accordingly, reporting under clause 3(1)(a)(B) of the Order is not applicable to the Company,
  - b) The investment property have been physically verified by the management during the year and no material discrepancies were noticed on such verification. In our opinion, the frequency of physical verification program adopted by the Company, is reasonable having regard to the size of the Company and the nature of its assets.
  - c) The title deeds of all the immovable properties (including investment properties) held by the Company are held in the name of the Company.
  - d) The Company has not revalued its Property. Plant and Equipment (and Right of Use assets) or intangible assets during the year as it does not hold any of them.
  - e) No proceedings have been initiated or are pending against the Company for holding any benami property under the Benami Transactions (Prohibition) Act, 1988 (45 of 1988) and rules made thereunder. Accordingly, reporting under clause 3(1)(e) of the Order is not applicable to the Company.
- 2. (a) The Company maintains inventory of shares and securities. Accordingly, reporting under clause 3(ii)(a) of the Order is not applicable to the Company.
  - (b) The Company has not been sanctioned working capital limits by banks or financial institutions on the basis of security of current assets during any point of time of the year. Accordingly, reporting under clause 3(ii)(b) of the Order is not applicable to the Company.
- 3. (a) During the year, the Company has not provided any loans or provided any advances in the nature of loans, or guarantee, or security to any other entity. Accordingly, reporting under clauses 3(iii)(a) and 3(iii)(e) of the Order is not applicable to the Company.
  - b) The investments made, guarantees provided, security given and terms and conditions of the grant of all loans and advances in the nature of loans and guarantees provided are not, prima facie, prejudicial to the Company's interest.
  - c) In respect of loans and advances in the nature of loans granted by the Company, the schedule of repayment of principal and payment of interest has been stipulated and the repayments/receipts of principal and interest are regular.

- d) There is no overdue amount in respect of loans granted to such company.
- e) The Company has granted loan which are repayable on demand, as per details below:

(Rs. in lakhs)

Particulars	All	Promoters	Related Parties
	Parties		
Aggregate of loans/advances in nature of loan			
-Repayable on demand (A)			
-Agreement does not specify any terms or	71.96		13.08
period of repayment (B)	_		
Total (A+B)	71.96		13.08
Percentage of loans/advances in nature of loan	100.00%		18.18%
to the total loans			

- 4. In our opinion and according to the information and explanations given to us, the Company has complied with the provisions of Section 185 and 186 of the Act, with respect to loans and investments made.
- 5. In our opinion, and according to the information and explanations given to us, the Company has not accepted any deposits or there is no amount which has been considered as deemed deposit within the meaning of sections 73 to 76 of the Act and the Companies (Acceptance of Deposits) Rules, 2014 (as amended). Accordingly, reporting under clause 3(v) of the Order is not applicable to the Company.
- 6. The Central Government has not specified maintenance of cost records under sub-section (1) of Section 148 of the Act, in respect of Company's products/business activity. Accordingly, reporting under clause 3(vi) of the Order is not applicable.
- 7.(a) In our opinion, and according to the information and explanations given to us, the Company is regular in depositing undisputed statutory dues including goods and services tax. provident fund, employees' state insurance, income-tax, sales-tax, service tax.. duty of customs, duty of excise, value added tax, cess and other material statutory dues, as applicable. with the appropriate authorities. Further, no undisputed amounts payable in respect thereof were to at the year-end for a period of more than six months from the date they became payable.

b) According to the information and explanations given to us, there are no statutory dues referred in sub-clause (a) which have not been deposited with the appropriate authorities on account of any dispute except for the following:

Name of the Statute	Nature of dues	Amount (Rs.)	Period to which the amount relates	Forum where dispute is pending
Income Tax Act, 1961	Income Tax	44601	A.Y 2008-09	Assessing Officer, Income Tax Department
Income Tax Act, 1961	Income Tax	6014	A.Y 2007-08	Assessing Officer, Income Tax Department

- 8. Based on the audit procedures performed and the information and explanations given to us, no transactions were surrendered or disclosed as income during the year in the tax assessments under the Income Tax Act, 1961 (43 of 1961) which have not been recorded in the books of accounts
- 9. (a) According to the information and explanations given to us, the Company has not defaulted in repayment of its loans or borrowings or in the payment of interest thereon to any lender.
  - b) According to the information and explanations given to us including representation received from the management of the Company, and on the basis of our audit procedures, we report that the Company has not been declared a willful defaulter by any bank or financial institution or other lender.
  - c) In our opinion and according to the information and explanations given to us, the Company has not raised any money by way of term loans during the year and there has been no utilisation during the current year of the term loans obtained by the Company during any previous years. Accordingly, reporting under clause 3(ix)(c) of the Order is not applicable to the Company
  - d) In our opinion and according to the information and explanations given to us. The Company has not raised any funds on short term basis during the year or in any previous year. Accordingly, reporting under clause 3(ix) (d) of the Order is not applicable to the Company.
  - e) According to the information and explanations given to us and on an overall examination of the financial statements of the Company, the Company has not taken any funds from any entity or person on account of or to meet the obligations of its associates.
  - f) According to the information and explanations given to us, the Company has not raised any loans during the year on the pledge of securities held in its associate company.
- 10. (a) The Company has not raised any money by way of initial public offer or further public offer (including debt instruments) and term loans during the year. Accordingly, reporting under clause 3(x)(a) of the Order is not applicable to the Company

# ADARSH MERCANTILE LIMITED CIN: L51109WB1992PLC055082

STANDALONE BALANCE SHEET AS AT 31ST MARCH, 2024

					(Rs in hundreds)
Partic	ulars		Note No.	As at	As a
				Mar 31, 2024	Mar 31, 2023
ASSET	ΓS				
(1)	Non-0	Current Assets			
	(a)	Investment Property	2	-	246,594
	(b)	Financial Assets:	3		
		(i) Investments	3(i)	2,043	610,173
		(iii) Loans	3(ii)	28,000	28,050
		(iv) Others Financial Assets		-	2,693
(2)	Curre	ent assets			
	(a)	Financial Assets:	4		
		(i) Inventories	4(i)	709	35,989
		(ii) Investments	4(ii)	-	32,219
		(iii) Trade Receivables	4(iii)	230,383	26,308
		(iv) Cash and cash equivalents	4(iv)	101,179	2,032
		(v) Loans	4(v)	71,975	91,774
		(vi) Other Financial Assets		237,855	3,200
	(b)	Current Tax Assets (net)	5	11,636	3,524
	(c)	Other current assets	6	-	2,131
	TOTA	L ASSETS	_	683,780	1,084,686
EOUI"	TY AND	LIABILITIES			
	Equit				
	(a)	Equity Share Capital	7	367,500	367,500
	(b)	Other Equity	8	287,642	285,678
	Liabil			,	•
(1)	Non-c	current liabilities			
	(a)	Deferred tax liabilities (net)	9	-	18,695
(2)	Curre	ent liabilities			
	(a)	Financial Liabilities:	10		
		(i) Borrowings	10(i)	-	365,250
		(ii) Trade Payables	10(ii)	7,107	25,125
		(iii) Other financial liabilities	10(iii)	19,404	21,215
	(b)	Other Current liabilities	11	2,127	1,223
		L EQUITY AND LIABILITIES		683,780	1,084,686

Significant accounting policies and notes to financial statements

As per our report of even date

The accompanying notes are an integral part of the financial statements.

For NKSJ & Associates **Chartered Accountants** Suchita Chhawchharia Firm Registration No. 329563E (DIN-00044063) Directors Aritra Basu (DIN-06779222) **CA Sneha Jain** Partner Shiv Shankar Sharma M. No. 234454 CFO UDIN: 24234454BKCISV2426 Kolkata Dated the 30th May,2024. Radhika Mayaramka **Company Secretary** 

1

For and on behalf of the Board

CIN: L51109WB1992PLC055082

STATEMENT OF STANDALONE PROFIT AND LOSS FOR THE YEAR ENDED MARCH 31, 2024

				(in Rs. hundreds)
Partic	ulars	Note No.	Year ended	Year ended
			March 31, 2024	March 31, 2023
I.	Revenue from operations	12	256,249	26,407
II.	Other income	13	61,053	27,931
III.	Total Income (I+II)	ŀ	317,302	54,338
IV.	Expenses			
	Cost of materials consumed		-	-
	Purchases of stock-in-trade	14	729	25,125
	Changes in inventories of finished goods, stock-in-trade and work-in-		35,281	5,359
	progress	15		
	Employee benefits expense	16	12,275	10,366
	Finance costs	17	23,505	23,730
	Depreciation and amortisation expense	2	2,362	4,699
	Other expenses	18	428,720	7,350
	Total Expenses (IV)	ļ.	502,871	76,629
V.	Profit before exceptional items and tax (III-IV)		(185,569)	(22,291)
VI.	Exceptional Items		-	-
VII.	Profit/ (loss) before tax (V-VI)		(185,569)	(22,291)
VIII.	Tax expense:			
	(1) Current tax		-	-
	(2) Deferred tax		(12,106)	12,106
	(3) Income Tax for earlier years		226	(343)
IX.	Profit/ (loss) for the period from continuing operations (VII-VIII)		(173,689)	(34,054)
Χ.	Profit/ (loss) for the period from discontinued operations		-	-
XI.	Tax expense of discontinued operations		-	-
XII.	Profit/ (loss) from discontinued operations (after tax) (VIII-IX)		-	-
XIII.	Profit/ (loss) for the period (IX+XII)		(173,689)	(34,054)
XIV.	Other Comprehensive Income:			
Α	(i) Items that will not be reclassified to profit or loss		169,064	25,507
	(ii) Income tax relating to items that will not be reclassified to profit or		(6,589)	2,003
_	loss			
В	(i) Items that will be reclassified to profit or loss		-	-
	(ii) Income tax relating to items that will be reclassified to profit or loss		-	-
XV.	Total Comprehensive Income for the period (XI+XII)		1,964	(10,550)
	(Comprising Profit (Loss) and Other Comprehensive Income for the period)			
XVI.	Earning per equity share (for continuing operation): (in Rs.)	19		
	(1) Basic		(4.73)	(0.93)
	(2) Diluted		(4.73)	(0.93)
XVII.	Earning per equity share (for discontinud operation):			
	(1) Basic		-	-
	(2) Diluted		_	_
XVIII.	Earning per equity share (for discontinued and continuing operation):			
	(in Rs.)			
	(1) Basic		(4.73)	(0.93)
				· · · · · · · · · · · · · · · · · · ·

The accompanying notes are an integral part of the financial statements.

As per our report of even date For and on behalf of the Board

### For NKSJ & Associates **Chartered Accountants** Suchita Chhawchharia Firm Registration No. 329563E (DIN-00044063) Directors Aritra Basu (DIN-06779222) CA Sneha Jain Partner Shiv Shankar Sharma M. No. 234454 CFO UDIN: 24234454BKCISV2426 Kolkata Dated the 30th May, 2024. Radhika Mayaramka Company Secretary

### CIN: L51109WB1992PLC055082

Standalone Statement of Changes in Equity for the year ended March, 31, 2024

(All Amounts are in Rs. Hundreds, unless otherwise stated)

# A. Equity Share Capital

Current reporting period	Amount
Balance at the beginning of the current reporting period	367,500
Changes in Equity Share Capital due to prior period errors	-
Restated balance at the beginning of the current reporting period	-
Changes in equity share capital during the current year	-
Balance at the end of the current reporting period	367,500

Previous reporting period	Amount
Balance at the beginning of the previous reporting period	367,500
Changes in Equity Share Capital due to prior period errors	-
Restated balance at the beginning of the previous reporting period	-
Changes in equity share capital during the previous year	-
Balance at the end of the previous reporting period	367,500

# B. Other Equity

Current reporting period (in Rs. '00)

		Reserves ar	nd Surplus						
Particulars	Capital Reserve	Securities Premium	Other Reserves - General Reserves	Retained Earnings	Debt instruments through Other Comprehensive Income	Equity Instruments through Other Comprehensive Income	Total		
Balance at the beginning of the current reporting period	-	1	105,214	130,604	=	49,860	285,678		
Profit for the year	-	1	-	(173,689)	-	175,653	1,964		
Changes in accounting policy or prior period errors	-	1	-	-	-	-	-		
Restated balance at the beginning of the current reporting period	-	-	-	-	-	-	-		
Total Comprehensive Income for the current year	-	ı	-	(173,689)	-	175,653	1,964		
Dividends	-	-	-	-	-	-	-		
Transfer to retained earnings	-	-	-	230,086	-	(230,086)	-		
Any other change (to be specified)	-	-	-	-	-	-	-		
Balance at the end of the current reporting period	-	-	105,214	187,001	=	(4,573)	287,642		

CIN: L51109WB1992PLC055082

Standalone Statement of Changes in Equity for the year ended March, 31, 2024

(All Amounts are in Rs. Hundreds, unless otherwise stated)

### Previous reporting period

		Reserves ar	nd Surplus				
Particulars	Capital Reserve	Securities Premium	Other Reserves - General Reserves	Retained Earnings	Debt instruments through Other Comprehensive Income	Equity Instruments through Other Comprehensive Income	Total
Balance at the beginning of the previous reporting period	-	1	105,214	156,301	-	34,714	296,229
Profit for the year	-	-	-	(34,054)	•	23,504	(10,550)
Changes in accounting policy or prior period errors	-	-	-	-	-	-	-
Restated balance at the beginning of the previous reporting period	-	-	-	-	•	-	-
Total Comprehensive Income for the previous year	-	-	=	(34,054)	•	23,504	(10,550)
Dividends	-	1	=	-	-	-	-
Transfer to retained earnings	-	-	-	8,357	•	(8,357)	-
Any other change (to be specified)	-	ı	-	ı	ı	-	-
Balance at the end of the previous reporting period	-	-	105,214	130,604	-	49,860	285,678

As per our report of even date

For NKSJ & Associates

**Chartered Accountants** 

Firm Registration No. 329563E

CA Sneha Jain

Partner

M. No. 234454

UDIN: 24234454BKCISV2426

Kolkata

Dated the 30th May,2024.

For and on behalf of the Board

Suchita Chhawchharia
(DIN- 00044063)

Directors

Aritra Basu
(DIN- 06779222)

Shiv Shankar Sharma CFO

Radhika Mayaramka Company Secretary

# CIN: L51109WB1992PLC055082

STANDALONE CASH FLOW STATEMENT FOR THE YEAR ENDED 31ST MARCH, 2024

31st March, 2024 (185,569)	31st March, 2023
(185.569)	
(200,000)	(22,291)
2,362	4,699
(241,951)	(224)
(2,298)	(3,090)
-	(6,484)
(2,351)	(1,967)
(8,272)	(7,131)
23,505	23,730
(414,575)	(12,758)
35,281	5,359
(204,075)	(26,308)
19,848	(1,202)
(234,655)	(1,700)
2,693	(48)
2,131	(1,671)
(18,018)	25,125
	8,916
904	106
(812,277)	(4,181)
	(1,131)
(820,614)	(5,312)
2 251	1.067
*	1,967 224
•	
	3,090
8,272	7,100
-	6,484
	11,720
244,232	-
4 200 547	
1,308,517	30,585
(365,250)	(2,000)
(23,505)	(23,730)
(388,755)	(25,730)
00.147	(457
•	(457)
	2,489
101,179	2,032
101,082	1,715
97	317
101,179	2,032
For and on behalf of the Boar	r <b>d</b>
	)
Suchita Chhausahharia	
(DIN-00044063)	Directors
	(2,351) (8,272) 23,505 (414,575)  35,281 (204,075) 19,848 (234,655) 2,693 2,131 (18,018) (1,812) 904 (812,277) (8,337) (820,614)  2,351 241,951 2,298 8,272 809,412 244,232 1,308,517  (365,250) (23,505) (388,755)  99,147 2,032 101,179



### 1. Significant Accounting Policies

### 1.1 Overview of the Company

Adarsh Mercantile Limited ("The Company") is engaged in the business of trading of goods and shares and investments in mutual funds, shares and securities.

The Company is a Public Limited company incorporated and domiciled in India and has its registered office at 8A & 8B, Satyam Towers, 3, Alipore Road, Kolkata 700027. The Company has its primary listing on Bombay Stock Exchange.

In accordance with the notification dated 16th February, 2015, issued by the Ministry of Corporate Affairs, the Company has adopted Indian Accounting Standards (referred to as "Ind AS") notified under the Companies (Indian Accounting Standards) Rules, 2015 (as amended) with effect from April 1, 2016.

### 1.2 Basis of preparation of Financial Statements

These financial statements have been prepared in accordance with Indian Accounting Standard (Ind AS), under the historical cost convention on the accrual basis except for certain financial instruments which are measured at fair values; the provisions of the Companies Act, 2013 ('the Act') (to the extent notified) and guidelines issued by the Securities and Exchange Board of India (SEBI). The Ind AS are prescribed under Section 133 of the Act read with Rule 3 of the Companies (Indian Accounting Standards) Rules, 2015 and relevant amendment rules issued there after.

Accounting policies have been consistently applied except where a newly issued accounting standard is initially adopted or a revision to an existing accounting standard requires a change in the accounting policy hitherto in use.

As the operating cycle cannot be identified in normal course due to the special nature of industry, the same has been assumed to have duration of 12 months. Accordingly, all assets and liabilities have been classified as current or non-current as per the operating cycle and other criteria set out in IND AS-1 'Presentation of Financial Statements' and Schedule III to the Companies Act, 2013.

The Financial Statements are presented in Indian Rupees and all values are rounded off to the nearest two decimal except otherwise stated. The presentation and grouping of individual items in the balance sheet, the profit & loss statement and the cash flow statement, as well as the statement of changes in equity, are based on the principle of materiality.

# 1.3 Use of estimates and judgments

The preparation of the financial statements in conformity with IND AS requires management to make estimates, judgments and assumptions. These estimates, judgments and assumptions affect the application of accounting policies and the reported amounts of assets and liabilities, the disclosures of contingent assets and liabilities at the date of the financial statements and reported amounts of revenues and expenses during the period. Accounting estimates could change from period to period. Actual results could differ from those estimates. Appropriate changes in estimates are made as management becomes aware of changes in circumstances surrounding the estimates. Changes in estimates are reflected in the financial statements in the period in which changes are made and, if material, their effects are disclosed in the notes to the financial statements.

### 1.4 Property, Plant and Equipment

On date of transition, the company has adopted the optional exception in accordance with IND AS 101 to measure Property, Plant and Equipment (PPE) at fair value and assumption of the same as deemed cost. Property, plant and equipment are stated at cost of acquisition or deemed cost on the date of transition or construction and subsequent improvements thereto less accumulated depreciation and impairment losses, if any. Cost of acquisition includes inward freight, duties and taxes (net of Cenvat availed), dismantling cost and installation expenses etc incurred upto the installation of the assets. An item of PPE is derecognised upon disposal or when no future economic benefits are expected to arise from use. Gain or loss arising on disposal or retirement of an item of PPE is determined as the difference between the sale proceeds and the carrying amount of the asset and is recognised in the statement of Profit & Loss.

Depreciation is recognised on straight line method basis over the estimated useful lives (or lease term, if shorter) in accordance with Schedule II of the Companies Act, 2013.

### 1.5 Intangible Assets

Intangible assets are stated at cost comprising of purchase price inclusive of duties and taxes (net of recoverable taxes) less accumulated amount of amortization and impairment losses.

### 1.6 Impairment of Non-financial Assets

Assets are tested for impairment whenever events or changes in circumstances indicate that the carrying amount may not be recoverable. An impairment loss is recognised for the amount by which the asset's carrying amount exceeds its recoverable amount. The recoverable amount is the higher on an asset's fair value less costs of disposal and value in use. For the purpose of assessing impairment, assets are grouped at the lowest levels for which there are separately identifiable cash flows which are largely independent of the cash flows from other assets or group of assets (cash-generating units). Non-financial assets that suffered an impairment are reviewed for possible reversal of the impairment at the end of each reporting period.

### 1.7 Financial Instruments

A financial instrument is any contract that gives rise to a financial asset of one entity and a financial liability or equity instrument of another entity.

### (i) Financial assets

### **Recognition and Initial Measurement:**

All financial assets are initially recognized when the company becomes a party to the contractual provisions of the instruments. A financial asset is initially measured at fair value plus, in the case of financial assets not recorded at fair value through profit or loss, transaction costs that are attributable to the acquisition of the financial asset.

### **Classification and Subsequent Measurement:**

For purposes of subsequent measurement, financial assets are classified in four categories:

- Measured at Amortized Cost;
- Measured at Fair Value Through Other Comprehensive Income (FVTOCI);
- Measured at Fair Value Through Profit or Loss (FVTPL);
- Equity Instruments measured at Fair Value Through Other Comprehensive Income (FVTOCI). Financial assets are not reclassified subsequent to their initial recognition, except if and in the period the Company changes its business model for managing financial assets.
- Measured at Amortized Cost: A debt instrument is measured at the amortized cost if both the following conditions are met:
- The asset is held within a business model whose objective is achieved by both collecting contractual cash flows; and
- The contractual terms of the financial asset give rise on specified dates to cash flows that are solely payments of principal and interest (SPPI) on the principal amount outstanding.

After initial measurement, such financial assets are subsequently measured at amortized cost using the effective interest rate (EIR) method.

- Measured at FVTOCI: A debt instrument is measured at the FVTOCI if both the following conditions are met:
- The objective of the business model is achieved by both collecting contractual cash flows and selling the financial assets; and
- The asset's contractual cash flows represent SPPI.

Debt instruments meeting these criteria are measured initially at fair value plus transaction costs. They are subsequently measured at fair value with any gains or losses arising on re-measurement recognized in other comprehensive income, except for impairment gains or losses and foreign exchange gains or losses. Interest calculated using the effective interest method is recognized in the statement of profit and loss in investment income.

Measured at FVTPL: FVTPL is a residual category for debt instruments. Any debt instrument, which does not meet the criteria
for categorization as at amortized cost or as FVTOCI, is classified as FVTPL. In addition, the company may elect to designate a debt
instrument, which otherwise meets amortized cost or FVTOCI criteria, as at FVTPL. Debt instruments included within the FVTPL
category are measured at fair value with all changes recognized in the statement of profit and loss.

## Notes to the Standalone Financial Statements for the year ended 31st March 2024

• Equity Instruments measured at FVTOCI: All equity investments in scope of Ind AS – 109 are measured at fair value. Equity instruments which are, held for trading are classified as at FVTPL. For all other equity instruments, the company may make an irrevocable election to present in other comprehensive income subsequent changes in the fair value. The company makes such election on an instrument by instrument basis. The classification is made on initial recognition and is irrevocable. In case the company decides to classify an equity instrument as at FVTOCI, then all fair value changes on the instrument, excluding dividends, are recognized in the OCI. There is no recycling of the amounts from OCI to P&L, even on sale of investment.

### Derecognition

The Company derecognizes a financial asset on trade date only when the contractual rights to the cash flows from the asset expire, or when it transfers the financial asset and substantially all the risks and rewards of ownership of the asset to another entity.

### **Impairment of Financial Assets**

The Company assesses on a forward looking basis the expected credit losses (ECL) in associates with its debt instruments carried at amortised cost and with the exposure arising from loan commitments and other financial assets. The company recognises a loss allowance for such losses at each reporting date.

### The measurement of ECL reflects:

- An unbiased and probability-weighted amount that is determined by evaluating a range of possible outcomes;
- The time value of money; and
- Reasonable and supportable information that is available without undue cost or effort at the reporting date about past events, current conditions and forecast of future economic conditions.

The measurement of the ECL allowance is an area that requires the use of complex models and significant assumptions about future economic conditions and credit behaviour (e.g. the likelihood of customer defaulting and the resulting losses).

### Write-off policy

The Company writes off financial assets, in whole or part, when it has exhausted all practical recovery efforts and has conducted there is no reasonable expectation of recovery.

# (ii) Financial Liabilities

### **Recognition and Initial Measurement:**

Financial liabilities are classified, at initial recognition, as at fair value through profit or loss, loans and borrowings or payables, as appropriate. All financial liabilities are recognized initially at fair value and, in the case of loans and borrowings and payables, net of directly attributable transaction costs.

## **Subsequent Measurement:**

Financial liabilities are measured subsequently at amortized cost or FVTPL. A financial liability is classified as FVTPL if it is classified as held-for-trading, or it is a derivative or it is designated as such on initial recognition. Financial liabilities at FVTPL are measured at fair value and net gains and losses, including any interest expense, are recognized in statement of profit or loss. Other financial liabilities are subsequently measured at amortized cost using the effective interest rate method. Interest expense and foreign exchange gains and losses are recognized in statement of profit or loss. Any gain or loss on derecognition is also recognized in statement of profit or loss.

### Derecognition

A financial liability is derecognized when the obligation under the liability is discharged or cancelled or expires.

### Offsetting financial instruments

Financial assets and liabilities are offset and the net amount reported in the balance sheet when there is a legally enforceable right to offset the recognized amounts and there is an intention to settle on a net basis or realize the asset and settle the liability simultaneously. The legally enforceable right must not be contingent on future events and must be enforceable in the normal course of business and in the event of default, insolvency or bankruptcy of the counterparty.

### 1.8 Inventories

Stock in trade is measured at Fair Value as per IND AS.

### 1.9 Revenue Recognition

Revenue is measured at fair value of the consideration received or receivable. Revenue is recognised when (or as) the Companies satisfy a performance obligation by transferring a promised goods or service to a customer.

### (i) Interest Income

Interest income is recognised using the effective interest rate

### (ii) Dividend Income

Dividend income is recognised when the right to receive payment is established.

### (iii) Income from investment

Profit / (loss) earned from sale of securities is recognised on trade date basis. The cost of securities is computed based on FIFO basis.

(iv) All other income are accounted for on accrual basis unless otherwise specified

### 1.10 Provisions, Contingent Liabilities and Contingent Assets, legal or constructive

- (i) Provisions are recognised when there is a present obligation as a result of a past event and it is probable that an outflow of resources embodying economic benefits will be required to settle the obligation and there is a reliable estimate of the amount of the obligation. Provisions are measured at the present value of management's best estimate of the expenditure required to settle the present obligation at the end of the reporting period. The discount rate used to determine the present value is a pre-tax rate that reflects current market assessments of the time value of money and the risk specific to the liability. The increase in the provision due to the passage of time is recognised as interest expense.
- (ii) A disclosure for contingent liabilities is made when there is a possible obligation arising from past events, the existence of which will be confirmed only by the occurrence or non-occurrence of one or more uncertain future events not wholly within the control of the Company or a present obligation that arises from past events where it is either not probable that an outflow of resources will be required to settle or a reliable estimate of the amount cannot be made. When there is a possible obligation or a present obligation and the likelihood of outflow of resources is remote, no provision or disclosure for contingent liability is made. (iii) Contingent Assets are not recognised but are disclosed when an inflow of economic benefits is probable.

# 1.11 Employee Benefits

- (i) Short term Employee benefits are accrued in the year services are rendered by the employees.
- (ii) Contribution to defined contribution plans such as Provident Fund etc. is being made in accordance with the statute and are recognized as and when incurred. Contribution to defined benefit plans consisting of contribution to gratuity are determined at close of the year at present value of the amount payable using actuarial valuation techniques. Actuarial gain and losses arising from experience adjustments and changes in actuarial assumptions are recognized in other comprehensive income. Other costs recognised in the Statement of Profit or Loss.
- (iii) Other long term employee benefits consisting of Leave encashment are determined at close of the year at present value of the amount payable using actuarial valuation techniques. The changes in the amount payable including actuarial gain or loss are recognised in the Statement of Profit or Loss.

### 1.12 Taxes on Income

Income Tax expenses comprise current tax and deferred tax charge or credit.

### (i) Current Tax

Current tax is measured on the basis of estimated taxable income for the current accounting period in accordance with the applicable tax rates and the provisions of the Income Tax Act, 1961 and other applicable tax laws.

### (ii) Deferred Tax

Deferred Tax assets and liabilities is measured at the tax rates that are expected to apply to the period when the asset is realized or the liability is settled based on tax rates (and tax laws) that have been enacted or substantively enacted by the end of the reporting period.

Deferred tax is recognized in respect of temporary differences between the carrying amounts of assets and liabilities for financial reporting purposes and the corresponding amounts used for taxation purposes (i.e., tax base). Deferred tax is also recognized for carry forward of unused tax losses and unused tax credits.

Deferred tax assets are recognized to the extent that it is probable that taxable profit will be available against which the deductible temporary differences, and the carry forward of unused tax credits and unused tax losses can be utilized.

The carrying amount of deferred tax assets is reviewed at the end of each reporting period. The Company reduces the carrying amount of a deferred tax asset to the extent that it is no longer probable that sufficient taxable profit will be available to allow the benefit of part or that entire deferred tax asset to be utilized. Any such reduction is reversed to the extent that it becomes probable that sufficient taxable profit will be available.

Deferred tax relating to items recognized outside the Statement of Profit and Loss is recognized either in other comprehensive income or in equity.

Deferred tax assets and liabilities are offset when there is a legally enforceable right to set off current tax assets against current tax liabilities and when they relate to income taxes levied by the same taxation authority and the Company intends to settle its current tax assets and liabilities on a net basis.

### 1.13 Investment Property

### Recognition

Investment property shall be recognised as an asset when, and only when: (a) it is probable that the future economic benefits that are associated with the investment property will flow to the entity; and (b) the cost of the investment property can be measured reliably.

Depreciation on Investment Property is provided under the straight line method on the rates as per the useful life prescribed as per Schedule II of the Companies Act, 2013.

### Measurement at recognition

An investment property shall be measured initially at its cost. Transaction costs shall be included in the initial measurement. The cost of a purchased investment property comprises its purchase price and any directly attributable expenditure. Directly attributable expenditure includes, for example, professional fees for legal services, property transfer taxes and other transaction costs

### Measurement after recognition

After initial recognition, an entity shall measure all of its investment properties in accordance with Ind AS 16's requirements for cost model, other than those that meet the criteria to be classified as held for sale (or are included in a disposal group that is classified as held for sale) in accordance with Ind AS 105, Non-current Assets Held for Sale and Discontinued Operations.

### Transfers

An entity shall transfer a property to, or from, investment property when, and only when, there is a change in use. A change in use occurs when the property meets, or ceases to meet, the definition of investment property and there is evidence of the change in use. In isolation, a change in management's intentions for the use of a property does not provide evidence of a change in use.

### Disposals

An investment property shall be derecognised (eliminated from the balance sheet) on disposal or when the investment property is permanently withdrawn from use and no future economic benefits are expected from its disposal. Gains or losses arising from the retirement or disposal of investment property shall be determined as the difference between the net disposal proceeds and the carrying amount of the asset and shall be recognised in profit or loss in the period of the retirement or disposal.

### 1.14 Statement of Cash Flows

Cash flows are reported using the indirect method, whereby profit for the year is adjusted for the effects of transactions of a non-cash nature, any deferrals or accruals of past or future operating cash receipts or payments and item of income or expenses associated with investing or financing cash flows. The cash flows from operating, investing and financing activities of the Company are segregated. The Company considers all highly liquid investments that are readily convertible to known amounts of cash to be cash equivalents.

### 1.15 Earnings per Share

Basic Earnings per share (EPS) amounts are calculated by dividing the profit for the year attributable to equity holders by the weighted average number of equity shares outstanding during the year. Diluted EPS amounts are calculated by dividing the profit attributable to equity holders adjusted for the effects of potential equity shares by the weighted average number of equity shares outstanding during the year plus the weighted average number of equity shares that would be issued on conversion of all the dilutive potential equity shares into equity shares.

### 1.16 Critical estimates and judgements

The Company makes estimates and assumptions that affect the amounts recognised in the Standalone Ind AS financial statements, and the carrying amounts of assets and liabilities within the next financial year. Estimates and judgements are continually evaluated and are based on management's experience and other factors, including expectations of future events that are believed to be reasonable under the circumstances. Management also makes certain judgements, apart from those involving estimations, in the process of applying the accounting policies. Judgements that have most significant effect on the amount recognised in the Standalone Ind AS financial statements and estimates that can cause a significant adjustment to the carrying amount of assets and liabilities within the next financial year include the following:

### Estimation of fair value of unlisted investment

The fair value of financial instrument that are not traded in an active market is determined using valuation techniques. The Company uses its judgement to select a variety of methods and make assumptions that are mainly based on market conditions existing at the end of each reporting period and also for, details of key assumptions used and the impact of changes to these assumptions.

### **Current Tax**

Current tax is measured on the basis of estimated taxable income for the current accounting period in accordance with the applicable tax rates and the provisions of the Income Tax Act, 1961.

### **Deferred Tax**

The recognition of deferred tax assets is based upon whether it is more likely than not that sufficient and suitable taxable profits will be available in the future against which the reversal of temporary differences can be deducted. To determine the future taxable profits, reference is made to the latest available profit forecasts. Where the temporary differences are related to losses, relevant tax law is considered to determine the availability of the losses to offset against the future taxable profits. Recognition therefore involves judgement regarding the future financial performance of the Company.

## **Provisions and Contingencies**

Provisions and contingencies are based on Management's best estimate of the liabilities based on the facts known at the balance sheet date.

	As a 31 March		As: 31 Mard	
<u>Investment Property</u>	Commercial Shop	Residential Flat	Commercial Shop	Residential Flat
Gross Carrying amount  Deemed Cost	147,521	110 201	147 521	110 201
Additions	147,321	119,301 -	147,521	119,301
Disposal and Transfer	147,521	119,301	-	-
Closing Gross Carrying amount	-	-	147,521	119,301
Accumulated Depreciation	6,659	13,569	3,975	11,554
Depreciation during the year	864	1,498	2,684	2,015
Impairment during the year Disposal and Transfer	- (7 F33)	- (15.067)	-	-
Closing accumulated depreciation / Impairment	(7,523)	(15,067)	6,659	13,569
Net carrying amount			140,861	105,732
Notes:-				
The amounts recognised in profit or loss for:				
(i) rental income from investment property	-	2,298	-	3,090
(ii) direct operating expenses (including repairs and maintenance) arising from	-	466	-	25,650
investment property that generated rental income during the period				
(iii) direct operating expenses (including repairs and maintenance) arising from investment property that did not generate rental income during the period	810	-	1,946	-
	31 Marci	h 2024	31 Marc	h 2023
	Qty. (nos.)	Amount	Qty. (nos.)	Amount
Non- Current Financial Assets				
(i) Investments Investments fair value through Other Comprehensive Income				
a. Equity Shares (Quoted)				
Ashiana Housing Ltd.	-	=	34,000	57,613
Asian Paints Ltd	-	-	400	11,047 976
Bharat Electronics Ltd Jupiter Wagons Limited (formerly known as Commercial Engg & Body Builders Co Ltd)		-	1,000 31,500	29,012
HDFC Bank Ltd.	_	_	750	12,068
HEG Ltd	-	-	140	1,289
Hindusthan Unilever Ltd	-	-	5	128
AGI Greenpac Ltd (formerly known as HSIL Ltd)	-	-	500	1,619
Infosys Ltd	-	-	10	143
Intrasoft Technologies Ltd.	-	-	5,947	5,852
ITC Ltd. (FV Rs 1)	-	-	5,185	19,882
Jaiprakash Associates Ltd	-	-	7,500	521
Jubiliant Pharmova Ltd Kotak Mahindra Bank Ltd	-	-	100 250	386 4,334
LTIMindtree Limited (formerly known as L & T Infotech Ltd)	_	_	100	4,758
Max Financial Service Ltd	-	_	5	32
Dalmia Bharat Ltd (formerly known as Odisha Cement Ltd)	_	-	100	1,964
Padmini Technologies Ltd. RPSG Ventures Ltd	-	-	13,000	-
Sancia Global Infraprojects Ltd.	=	=	500	-
Solara Active Pharma Sciences Ltd	-	-	83	273
State Bank of India	-	-	300	1,571
Talwalkars Healthclubs Ltd	-	-	1,000	10
Talwarkars Better Value Fitness Ltd	-	=	2,000	29
TATA Chemicals Ltd TATA Communication Ltd	-	-	200 50	1,944 622
TATA Steel Ltd	-	-	200	209
United Breweries Ltd. (FV Rs 1)	-		1,450	20,661
Investments fair value as Deemed Cost b. Equity Shares (Unquoted)				176,939
Associates Avon Credit Pvt. Ltd.	12,000	1,500	15,290	3,145
Others				
BCCO Holdings Pvt. Ltd.	-	-	20,000	9,508
Bliss Tie-up Pvt. Ltd.	-	-	7,250	1,936
Electrosteel Steels Ltd.	1,750	543	1,750	543
Tulip Telecom Ltd. (FV Rs 2)^	-	2,043	300	15,137
^Company is under liquidation process		<u> </u>		<u> </u>
	31 Marci		31 Marc	
	Qty.	Amount	Qty.	Amount
c. Preference Shares (Unquoted) Ambicon Ventures Pvt Ltd	_	_	3,100	310,000
Annalogi ventures i ve tru	-		3,100	310,000
				510,000

unts are in Rs. Hundreds, unless otherwise stated)				
nvestments Fair Value through Profit & loss				
I. Mutual Funds (Unquoted)				22.724
ABSL Corporate Bond Fund -Growth- Regular Plan	-	-	25,198	23,784 1,165
Axis Bluechip Fund-Reg-Gr Vippon MF CPSE ETF (RGESS) Growth	-	-	2,811 6,500	2,578
NBSL Crisil IBX AAA Jun 2023 Index Fund- Reg- Gr	-	_	48,021	5,046
ABSL Short Term Fund-Reg-Gr	-	-	14,256	5,717
HDFC Short Term Debt Fund-Reg-Gr	-	-	16,965	4,550
CICI Prudential Equity Savings Fund-Reg-Gr	-	-	24,509	4,453
CICI Prudential Short Term Fund (Growth)	-	-	75,277	38,037
lippon India Banking & PSU Debt Fund (Growth)	-	-	66,239	11,592
lippon India Short Term Fund (Growth)	-		25,183	11,173
Total (i)		2,043		108,096 <b>610,173</b>
10:01(1)		2,043		010,173
aggregate Amount of				
Quoted Investments		-		176,939
Unquoted Investments		2,043		433,233
		2,043		610,173
nvestments measured through FVTPL		_		108,096
nvestments measured through FVTOCI		-		176,939
nvestments measured as deemed cost		2,043		325,137
			As at	As at
<u>} Loans</u>			31 March, 2024	31 March, 2023
Jnsecured, Considered good)				
oans & Advances - related parties			28,000	28,000
Capital Replacement Fund			-	50
			28,000	28,050
	31 March		31 Marc	
urrent Financial Assets	Qty. (nos.)	Amount	Qty. (nos.)	Amount
Inventory (fair value through profit & loss)				
<u>Equity Shares (Quoted)</u> ESC Ltd.			8,500	5,655
PSG Ventures Ltd (earlier known as CESC Ventures Ltd)	114	709	100	3,633
terworld Digital Ltd	-	-	5,000	13
ntrack Systems Ltd	_	_	2,416	36
atinum Corporation Ltd	-	-	1,000	1
eliance Industries Ltd*	-	-	1,235	28,788
pencer's Retail Ltd	-	-	2,085	1,079
. Equity Shares (Unquoted)				
eekay Wires Pvt Ltd	-	-	6,000	50
M Dyechem Ltd	-		60	4
		709		35,989
1225 shares are Pledged/Unconfirmed Pledge				
ii) Investments in Mutual Funds				
vestments (fair value through profit & loss)				
ICI Prudential Ultra Short Term Fund-Growth	-		136,449.531	32,219
				32,219
I managed a ferround of				
ggregate Amount of Quoted Investments		709		35,935
Unquoted Investments		-		32,273
		709		68,208
nvestments measured through FVTPL		709		68,208
			As at	As at
			31 March, 2024	31 March, 2023
iii) Trade Receivables				
nsecured, considered good				
Due for less than six months			230,383 230,383	26,308 26,308
			230,383	20,300
or reporting period ended 31st March 2024				
articulars	Outstanding for follo	wing periods from du	e date of payments #	
	Less than 6 months	6 months -1 year	1-2 years	More than 3 years
Undisputed trade receivables- considered good	222,921	-	7,462	-
Indisputed trade receivables- considered doubtful	-	-	-	-
Disputed trade receivables- considered good	-	-	-	-
Disputed trade receivables- considered doubtful	-	-	-	-
where no due of payment is specified- date of transaction is to be considered				
or reporting period ended 31st March 2023	Outstandin	ng for following perio	ds from due date of pa	vments#
articulars				green true m
articulars	Less than 6 months	6 months -1 year	1-2 years	More than 3 years
Particulars  Undisputed trade receivables- considered good  Undisputed trade receivables- considered doubtful				

Undisputed trade receivables- considered doubtful Disputed trade receivables-considered good Disputed trade receivables- considered doubtful

Type of Borrower nature Promoters Directors KMPs Related Parties  For reporting period ended 31st March 2023  Type of Borrower Amount	of loan or advance in the of loan outstanding	Advances in the - - - - 080	18.17  e total Loans and nature of loans  50.02  As at  31 March, 2023  3,524  3,524  2,131
Balances with banks in Current Accounts Cash on hand  (V) Loans (Unsecured, Considered good) Loans & Advances - other parties Loans & Advances - related parties  For reporting period ended 31st March 2024  Type of Borrower Promoters Directors KMPs Related Parties  For reporting period ended 31st March 2023  Type of Borrower Amount nature Promoters Directors KMPs Related Parties  5 Current Tax Assets (net) Advances tax and TDS (Net of provisions)  6 Other Current Assets Other Receivables  7 Equity Share Capital a) Capital Structure Authorised 40,00,000 Equity Shares of Rs. 10/- each	of loan outstanding 13, of loan or advance in the of loan outstanding	101,082 97 101,179 58,895 13,080 71,975 Percentage to th Advances in the	1,716 316 2,032  45,871 45,903 91,774  e total Loans and nature of loans 18.17  te total Loans and nature of loans 31 March, 2023 3,524 3,524 2,131
Balances with banks in Current Accounts Cash on hand  (v) Loans (Unsecured, Considered good) Loans & Advances - other parties Loans & Advances - related parties  For reporting period ended 31st March 2024  Type of Borrower Promoters Directors KMPs Related Parties  For reporting period ended 31st March 2023  Type of Borrower Amount nature Promoters Directors KMPs Related Parties  For Reporting period ended 31st March 2023  Type of Borrower  Amount nature Promoters Directors KMPs Related Parties  Current Tax Assets (net) Advances tax and TDS (Net of provisions)  Current Tax Assets (net) Advances tax and TDS (Net of provisions)  Current Tax Assets Other Receivables  Tequity Share Capital  Capital Structure  Authorised 40,00,000 Equity Shares of Rs. 10/- each	of loan outstanding 13, of loan or advance in the of loan outstanding	97 101,179 58,895 13,080 71,975 Per Percentage to th Advances in the Advances	316 2,032  45,871 45,903 91,774  e total Loans and nature of loans  18.17  e total Loans and nature of loans  31.17  at 17  at 18.17  at
Cash on hand  (v) Loans (Unsecured, Considered good) Loans & Advances - other parties Loans & Advances - related parties  For reporting period ended 31st March 2024  Type of Borrower Promoters Directors KMPs Related Parties  For reporting period ended 31st March 2023  Type of Borrower Amount nature Promoters Directors KMPs Related Parties  For Related Parties  5 Current Tax Assets (net) Advances tax and TDS (Net of provisions)  6 Other Current Assets Other Receivables  7 Equity Share Capital a) Capital Structure Authorised 40,00,000 Equity Shares of Rs. 10/- each	of loan outstanding 13, of loan or advance in the of loan outstanding	97 101,179 58,895 13,080 71,975 Per Percentage to th Advances in the Advances	316 2,032  45,871 45,903 91,774  e total Loans and nature of loans  18.17  e total Loans and nature of loans  31.17  at 17  at 18.17  at
Current Tax Assets (net)   Advances tax and TDS (Net of provisions)	of loan outstanding 13, of loan or advance in the of loan outstanding	58,895 13,080 71,975  Percentage to th Advances in the  Percentage to th Advances in the  Advances in the  Advances in the  11,636	45,871 45,903 91,774  e total Loans and nature of loans 18.17  e total Loans and nature of loans 50.02  As at 31 March, 2023 3,524 3,524
Unsecured, Considered good)   Loans & Advances - other parties   Loans & Advances - related parties   For reporting period ended 31st March 2024   Type of Borrower nature   Promoters     Directors     KMPS     Related Parties     For reporting period ended 31st March 2023     Type of Borrower nature     Promoters     Directors     KMPS     Related Parties     Related Parties     For reporting period ended 31st March 2023     Type of Borrower nature     Promoters     Directors     KMPS     Related Parties     Selated Parties     Current Tax Assets (net)     Advances tax and TDS (Net of provisions)     Current Tax Assets (net)     Advances tax and TDS (Net of provisions)     Current Tax Assets (net)     Current Tax Assets (net)     Advances tax and TDS (Net of provisions)     Current Tax Assets (net)     Advances tax and TDS (Net of provisions)     Current Tax Assets (net)     Advances tax and TDS (Net of provisions)     Current Tax Assets (net)     Advances tax and TDS (Net of provisions)     Current Tax Assets (net)     Advances tax and TDS (Net of provisions)     Current Tax Assets (net)     Advances tax and TDS (Net of provisions)     Current Tax Assets (net)     Advances tax and TDS (Net of provisions)     Current Tax Assets (net)     Advances tax and TDS (Net of provisions)     Current Tax Assets (net)     Advances tax and TDS (Net of provisions)     Current Tax Assets (net)     Advances tax and TDS (Net of provisions)     Current Tax Assets (net)     Advances tax and TDS (Net of provisions)     Current Tax Assets (net)     Advances tax and TDS (Net of provisions)     Current Tax Assets (net)     Advances tax and TDS (Net of provisions)     Current Tax Assets (net)     Advances tax and TDS (Net of provisions)     Current Tax Assets (net)     Advances tax and TDS (Net of provisions)     Current Tax Assets (net)     Advances tax and TDS (Net of provisions)     Current Tax Assets (net)     Advances tax and TDS (Net of provisions)     Current Tax Assets (net)     Advances tax and TDS (Net of provisions)     C	of loan outstanding 13, of loan or advance in the of loan outstanding	13,080 71,975  Percentage to th Advances in the  Percentage to th Advances in the  Advances in the  Advances in the  13,080  Percentage to th Advances in the  14,080	45,903 91,774  e total Loans and nature of loans  18.17  e total Loans and nature of loans  50.02  As at 31 March, 2023  3,524 3,524 2,131
Loans & Advances - other parties Loans & Advances - related parties  For reporting period ended 31st March 2024  Type of Borrower  Promoters Directors KMPs Related Parties  For reporting period ended 31st March 2023  Type of Borrower  Amount nature  Promoters Directors KMPs Related Parties  SMPs Related Parties  Current Tax Assets (net) Advances tax and TDS (Net of provisions)  Other Current Assets Other Receivables  Fequity Share Capital Capital Structure  Authorised 40,00,000 Equity Shares of Rs. 10/- each	of loan outstanding 13, of loan or advance in the of loan outstanding	13,080 71,975  Percentage to th Advances in the  Percentage to th Advances in the  Advances in the  Advances in the  13,080  Percentage to th Advances in the  14,080	45,903 91,774  e total Loans and nature of loans  18.17  e total Loans and nature of loans  50.02  As at 31 March, 2023  3,524 3,524 2,131
Loans & Advances - related parties  For reporting period ended 31st March 2024  Type of Borrower  Promoters Directors KMPS Related Parties  For reporting period ended 31st March 2023  Type of Borrower  Amount nature Promoters Directors KMPS Related Parties  Current Tax Assets (net) Advances tax and TDS (Net of provisions)  Cther Current Assets Other Receivables  Fequity Share Capital Capital Structure  Authorised 40,00,000 Equity Shares of Rs. 10/- each	of loan outstanding 13, of loan or advance in the of loan outstanding	13,080 71,975  Percentage to th Advances in the  Percentage to th Advances in the  Advances in the  Advances in the  13,080  Percentage to th Advances in the  14,080	45,903 91,774  e total Loans and nature of loans  18.17  e total Loans and nature of loans  50.02  As at 31 March, 2023  3,524 3,524 2,131
For reporting period ended 31st March 2024  Type of Borrower  Promoters Directors KMPs Related Parties  For reporting period ended 31st March 2023  Type of Borrower  Amount Promoters Directors KMPs Related Parties  5 Current Tax Assets (net) Advances tax and TDS (Net of provisions)  6 Other Current Assets Other Receivables  7 Equity Share Capital 40,00,000 Equity Shares of Rs. 10/- each	of loan outstanding 13, of loan or advance in the of loan outstanding	Percentage to the Advances in the 2080 Percentage to the Advances in the 3080 Percentage to the Advances in the 3090 As at 31 March, 2024	91,774 e total Loans and nature of loans 18.17 e total Loans and nature of loans 50.02 As at 31 March, 2023 3,524 3,524
Type of Borrower  Promoters Directors KMPs Related Parties  For reporting period ended 31st March 2023  Type of Borrower  Amount nature  Promoters Directors KMPs Related Parties  Current Tax Assets (net) Advances tax and TDS (Net of provisions)  Other Current Assets Other Receivables  Equity Share Capital  Capital Structure  Authorised 40,00,000 Equity Shares of Rs. 10/- each	of loan outstanding 13, of loan or advance in the of loan outstanding	Percentage to th Advances in the	e total Loans and nature of loans  18.17  e total Loans and nature of loans  50.02  As at  31 March, 2023  3,524  3,524  2,131
Type of Borrower  Promoters Directors KMPs Related Parties  For reporting period ended 31st March 2023  Type of Borrower  Amount nature  Promoters Directors KMPs Related Parties  Current Tax Assets (net) Advances tax and TDS (Net of provisions)  Other Current Assets Other Receivables  Equity Share Capital  Capital Structure  Authorised 40,00,000 Equity Shares of Rs. 10/- each	of loan outstanding 13, of loan or advance in the of loan outstanding	Advances in the  Percentage to th Advances in the  Advances in the  Advances in the  Advances in the  11,636	18.17  e total Loans and nature of loans  50.02  As at 31 March, 2023  3,524  2,131
Promoters Directors KMPs Related Parties  For reporting period ended 31st March 2023  Type of Borrower Amount Promoters Directors KMPs Related Parties  Current Tax Assets (net) Advances tax and TDS (Net of provisions)  Current Assets Other Receivables  Equity Share Capital Authorised 40,00,000 Equity Shares of Rs. 10/- each	of loan outstanding 13, of loan or advance in the of loan outstanding	Advances in the  Percentage to th Advances in the  Advances in the  Advances in the  Advances in the  11,636	18.17  e total Loans and nature of loans  50.02  As at 31 March, 2023  3,524  2,131
Promoters Directors KMPs Related Parties  For reporting period ended 31st March 2023  Type of Borrower Amount Promoters Directors KMPs Related Parties  5 Current Tax Assets (net) Advances tax and TDS (Net of provisions)  6 Other Current Assets Other Receivables  7 Equity Share Capital Authorised 40,00,000 Equity Shares of Rs. 10/- each	13, of Ioan or advance in the of Ioan outstanding	Percentage to th Advances in the  903  As at 31 March, 2024	18.17  e total Loans and nature of loans  50.02  As at  31 March, 2023  3,524  3,524  2,131
Directors KMPs Related Parties  For reporting period ended 31st March 2023  Type of Borrower Amount nature Promoters Directors KMPs Related Parties  Current Tax Assets (net) Advances tax and TDS (Net of provisions)  Other Current Assets Other Receivables  Equity Share Capital  Capital Structure Authorised 40,00,000 Equity Shares of Rs. 10/- each	of loan or advance in the of loan outstanding	Percentage to th Advances in the - - - 903 As at 31 March, 2024	e total Loans and nature of loans
KMPs Related Parties  For reporting period ended 31st March 2023  Type of Borrower Amount Promoters Directors KMPs Related Parties  Current Tax Assets (net) Advances tax and TDS (Net of provisions)  Other Current Assets Other Receivables  Equity Share Capital Other Capital Structure Authorised 40,00,000 Equity Shares of Rs. 10/- each	of loan or advance in the of loan outstanding	Percentage to th Advances in the - - - 903 As at 31 March, 2024	e total Loans and nature of loans  50.02  As at  31 March, 2023  3,524  2,131
Related Parties  For reporting period ended 31st March 2023  Type of Borrower Amount nature Promoters Directors KMPs Related Parties  Current Tax Assets (net) Advances tax and TDS (Net of provisions)  Other Current Assets Other Receivables  Equity Share Capital Capital Structure Authorised 40,00,000 Equity Shares of Rs. 10/- each	of loan or advance in the of loan outstanding	Percentage to th Advances in the - - - 903 As at 31 March, 2024	e total Loans and nature of loans  50.02  As at  31 March, 2023  3,524  2,131
Promoters Directors KMPs Related Parties  Current Tax Assets (net) Advances tax and TDS (Net of provisions)  Other Current Assets Other Receivables  Equity Share Capital Authorised 40,00,000 Equity Shares of Rs. 10/- each	e of loan outstanding	Advances in the 903  As at 31 March, 2024  11,636	50.02  As at 31 March, 2023  3,524  2,131
Promoters Directors KMPs Related Parties  Current Tax Assets (net) Advances tax and TDS (Net of provisions)  Other Current Assets Other Receivables  Equity Share Capital  Authorised 40,00,000 Equity Shares of Rs. 10/- each	e of loan outstanding	Advances in the 903  As at 31 March, 2024  11,636	As at 31 March, 2023 3,524 2,131
Promoters Directors KMPs Related Parties  Current Tax Assets (net) Advances tax and TDS (Net of provisions)  Other Current Assets Other Receivables  Equity Share Capital Capital Structure Authorised 40,00,000 Equity Shares of Rs. 10/- each	e of loan outstanding	Advances in the 903  As at 31 March, 2024  11,636	As at 31 March, 2023 3,524 2,131
Promoters Directors KMPs Related Parties  Current Tax Assets (net) Advances tax and TDS (Net of provisions)  Other Current Assets Other Receivables  Equity Share Capital Capital Structure Authorised 40,00,000 Equity Shares of Rs. 10/- each	_		50.02  As at  31 March, 2023  3,524  3,524
Directors KMPs Related Parties  Current Tax Assets (net) Advances tax and TDS (Net of provisions)  Other Current Assets Other Receivables  Equity Share Capital Capital Structure Authorised 40,00,000 Equity Shares of Rs. 10/- each	45,	As at 31 March, 2024 11,636	As at 31 March, 2023 3,524 2,131
KMPs Related Parties  Current Tax Assets (net) Advances tax and TDS (Net of provisions)  Other Current Assets Other Receivables  Equity Share Capital Capital Structure Authorised 40,00,000 Equity Shares of Rs. 10/- each	45,	As at 31 March, 2024 11,636	As at 31 March, 2023 3,524 2,131
Related Parties  Current Tax Assets (net) Advances tax and TDS (Net of provisions)  Other Current Assets Other Receivables  Equity Share Capital Capital Structure Authorised 40,00,000 Equity Shares of Rs. 10/- each	45,	As at 31 March, 2024 11,636	As at 31 March, 2023 3,524 2,131
Advances tax and TDS (Net of provisions)  Other Current Assets Other Receivables  Equity Share Capital Capital Structure Authorised 40,00,000 Equity Shares of Rs. 10/- each		31 March, 2024 11,636	31 March, 2023 3,524 3,524 2,131
Advances tax and TDS (Net of provisions)  Other Current Assets Other Receivables  Equity Share Capital Capital Structure Authorised 40,00,000 Equity Shares of Rs. 10/- each		31 March, 2024 11,636	31 March, 2023 3,524 3,524 2,131
Advances tax and TDS (Net of provisions)  Other Current Assets Other Receivables  Equity Share Capital Capital Structure Authorised 40,00,000 Equity Shares of Rs. 10/- each		11,636	3,524 <b>3,524</b> 2,131
Advances tax and TDS (Net of provisions)  Other Current Assets Other Receivables  Equity Share Capital Capital Structure Authorised 40,00,000 Equity Shares of Rs. 10/- each			<b>3,524</b> 2,131
Other Current Assets Other Receivables  Equity Share Capital Capital Structure Authorised 40,00,000 Equity Shares of Rs. 10/- each			<b>3,524</b> 2,131
Other Receivables  7			
Other Receivables  / Equity Share Capital  Capital Structure  Authorised 40,00,000 Equity Shares of Rs. 10/- each			
7 Equity Share Capital  1) Capital Structure  Authorised 40,00,000 Equity Shares of Rs. 10/- each		-	
Authorised 40,00,000 Equity Shares of Rs. 10/- each			
Authorised 40,00,000 Equity Shares of Rs. 10/- each			2,131
Authorised 40,00,000 Equity Shares of Rs. 10/- each		As at	As at
Authorised 40,00,000 Equity Shares of Rs. 10/- each		31 March, 2024	31 March, 2023
Authorised 40,00,000 Equity Shares of Rs. 10/- each			
Authorised 40,00,000 Equity Shares of Rs. 10/- each			
40,00,000 Equity Shares of Rs. 10/- each			
40,00,000 Equity Shares of Rs. 10/- each			
		400,000	400,000
		400,000	400,000
		400,000	400,000
Issued, Subscribed and Fully Paid Up			
36,75,000 Equity Shares of Rs. 10/- each		367,500	367,500
(Previous year - 36,75,000 Equity Shares of Rs. 10/- each)		267.500	267.500
		367,500	367,500
) Share Capital Reconciliation			
, Share edition recontinued.			
Equity Shares	31 March 2024	31 Mar	ch 2023
Nos.	Amo		Amount
	75,000 367,	500 3,675,000	367,500
Additions during the year  Balance at the end of the current reporting period  3,6	75,000 367,	500 3,675,000	367,500
Balance at the end of the current reporting period	367,	3,675,000	367,500
Particulars of Equity Shareholders holding more than 5% Shares at Balance Sheet date			
	31 March 2024		ch 2023
	Nos. % holding	Nos.	% holding
Avon Credit Private Limited 1,4:	93,130 40.	63% 1,493,130	40.63%
		57% 1,493,130 57% 315,000	40.63% 8.57%
·		65% 354,650	9.65%
	54,650 9.	57% 351,643	9.57%
Sushil Kumar Chhawchharia as the karta of Sushil Kumar Chhawchharia HUF 2		44% 273,355	7.44%
The above shareholding represents both legal and beneficial ownership of shares.	51,643 9.		

# d) Terms of issue of equity shares

The Company has only one class of shares referred to as equity shares having a par value of Rs 10. Each holder of equity share is entitled to one vote per share. In the event of liquidation, the equity shareholders are eligible to receive the remaining assets of the Company, after distribution of all preferential amount, in proportion to their shareholding.

- e) No shares have been reserved for issue under options and contracts / commitments for the sale of shares/disinvestment as at the Balance Sheet date.
- The Company has not allotted any shares as fully paid up pursuant to contract(s) without payment being received in cash or by way of fully paid bonus shares nor has bought back any  $shares\ during\ the\ period\ of\ five\ years\ immediately\ preceeding\ the\ date\ at\ which\ the\ Balance\ Sheet\ is\ prepared.$
- g) No convertible securities have been issued by the Company during the year.
- $\textbf{h)} \quad \text{No calls are unpaid by any Director and Officer of the Company during the year.}$
- i) The Company has not forfeited any shares.

8

i)	Shareholding of Promoters	

Promoter's name	No. of Shares as on 31.03.2024	% of total shares	No. of Shares as on 31.03.2023	% of total shares	% change during the year
Sushil Kumar Chhawchharia HUF	273355	7.44%	273355	7.44%	-
Ashish Chhawchharia	138375	3.77%	138375	3.77%	-
Ashish Chhawchharia HUF	351643	9.57%	351643	9.57%	=
Kshitiz Chhawchharia	140000	3.81%	140000	3.81%	-
Kshitiz Chhawchharia HUF	354650	9.65%	354650	9.65%	=
Avon Credit Private Limited	1493130	40.63%	1493130	40.63%	-

	As at 31 March, 2024	As at 31 March, 2023
Other Equity		
(i) General Reserve		
Balance b/f	2,450	2,450
	<b>-,</b>	_,
(ii) General Reserve on Amalgamation		
Balance b/f	102,764	102,764
(iii) Retained Earnings		
Balance at the beginning of the year	130,604	156,301
Add: Profit for the year	(173,689)	(34,054)
Add: Transfer from OCI	230,086	8,357
Balance at the end of the year	187,001	130,604
(iv) Other Comprehensive Income		
Balance at the beginning of the year	49,860	34,714
Add: Investments carried at FVTOCI	175,653	23,504
Less: Transfer to retained earnings	230,086	8,357
Equity instrument through other comprehensive income	(4,573)	49,860
Total	287,642	285,678

### Description of nature and purpose of each reserve

### General Reserve and General Reserve on Amalgamation

General Reserve is created from time to time by way of transfer of profits from retained earnings for appropriation purposes. On amalgamation, earlier done, the amalgamating company reserve was tranferred as it is.

### Retained Earning

9

Total

Created out of accretion of profits.

# Other Comprehensive Income

The Company has elected to recognise changes in the fair value of certain investment in equity securities in other comprehensive income. These changes are accumulated within the FVTOCI equity investments reserve within equity. The Company transfers amounts from this reserve to retained earning when the securities are derecognised.

Deferred taxes			As at 31 March, 2024	As at 31 March, 2023	
Deferred tax liability: Fair valuation on investments carried at fair value through OCI Fair valuation on investments carried at fair value through PL Others			- - -	6,589 12,106	
Total deferred tax liabilities				18,695	•
Deferred tax assets: Others Total deferred tax assets			<u>-</u>	<u>-</u>	
Deferred tax liabilities (net)				18,695	
Movement in deferred tax liabilities for year ended 31 March 2023:					
Particulars	As at 31 March 2022	Recognised in Statement of Profit or Loss	Recognised in Other comprehensive Income	Reclassified to Statement of Profir or Loss	As at 31 March 2023
Deferred tax liabilities for taxable temporary differences on: Fair valuation on investments carried at fair value through OCI	4.505		2.002		C F00
Fair valuation on investments carried at fair value through OCI Fair valuation on investments carried at fair value through PL	4,585 -	12,106	2,003	-	6,589 12,106
Others				-	-
Total	4,585	12,106	2,003	-	18,695
Deferred tax assets for deductible temporary differences on:					
Provision for impairment allowance  Total			<u>-</u>		-
Total					
Deferred tax liabilities (net)	4,585	12,106	2,003	-	18,695
Movement in deferred tax liabilities for year ended 31 March 2024:					
Particulars	As at 31 March 2023	Recognised in Statement of Profit or Loss	Recognised in Other comprehensive Income	Reclassified to Statement of Profir or Loss	As at 31 March 2024
Deferred tax liabilities for taxable temporary differences on: Fair valuation on investments carried at fair value through OCI Fair valuation on investments carried at fair value through PL Others	6,589 12,106	(12,106)	(6,589) - -	-	-

18,695

(12,106)

(6,589)

ADARSH MERCANTILE LIMITED
CIN: L51109WB1992PLC055082
Notes to the Standalone Financial Statements for the year ended 31st March 2024

(ΔΙΙ	Amounts a	are in Rs.	Hundreds.	unless otherwise	stated)

Deferred tax assets for deductible temporary differences on:					
Others			-	-	-
Total			-		-
Deferred tax liabilities (net)	18,695	(12,106)	(6,589)	-	-

### Note:

Deferred tax assets and deferred tax liabilities have been offset wherever the assets and deferred tax liabilities relate to income taxes levied by the same		o set off current tax as	sets agaînst current ta	x lîabîlities and where th	ne deferred tax
			As at 31 March, 2024	As at 31 March, 2023	
10 CURRENT FINANCIAL LIABILTIES		•			
(i) Borrowings					
Loans repayable on demand - from other parties (unsecured)					
Amortised cost			-	-	
At Fair Vaue Through Other Comprehensive Income			=	=	
At Fair Value Through profit or loss			-	365,250	
At Fair Value Designated at fair value through profit or loss			-		
Total			-	365,250	
(ii) Trade Payables					
(A) Total outstanding dues of micro enterprise and small enterprises			-	-	
(B) Total outstanding dues of creditors other than micro enterprises and sm enterprises	all		7,107	25,125	
		-	7,107	25,125	
For the reporting period ended 31st March 2024					
Particulars	Outstandi	ng for following period	s from due date of pay	yments#	Total
	Less than 6 months		1-2 years	More than 3 years	
MSME	=	-	-	-	-
Others	-	-	7,107	-	7,107
Dîsputed- MSME	-	-	-	-	-
Disputed- others	-	-	-	-	-
# where no due of payment is specified-date of transaction is to be consider	red				
For the reporting period ended 31st March 2023					
Particulars		ng for following period	s from due date of pay	yments #	Total
	Less than 6 months	6 months -1 year	1-2 years	More than 3 years	
MSME	-	-	-	-	-
Others	25,125	-	-	-	25,125
Dîsputed- MSME	-	-	-	-	-
Disputed- others	-	-	-	-	-
# where no due of payment is specified- date of transaction is to be consider	red				
			As at	As at	
		_	31 March, 2024	31 March, 2023	
(îii) Other Financial Lîabîlîtîes				<u></u>	
Interest accrued and due on borrowings			18,323	19,493	

	As at	As at
	31 March, 2024	31 March, 2023
(iii) Other Financial Liabilities		
Interest accrued and due on borrowings	18,323	19,493
Security Deposit (Rent)	-	360
Others Payables (Year end accruals for expenses)	1,081	1,362
	19,404	21,215
11 OTHER CURRENT LIABILTIES		
Other payables		
Statutory Dues Payables	2,127	1,223
	2,127	1,223

		(Rs. in hundreds)
	31 March, 2024	31 March, 2023
12 REVENUE FROM OPERATIONS		
Sale of Products		
Shares & Securities	52,755	-
Green Tea Leaf Profit on sale of Investment measured at FVTPL	203,383	26,308
Front on sale of investment measured at 1 v II E	203,303	
	256,138	26,308
Other Operating Income Dividend Income - Measured as FVTPL	111	99
Dividend income - Measured as FVTFL	<u> 111</u>	99
Total	256,249	26,407
13 OTHER INCOME		
Profit on sale of Investment measured at FVTPL	-	224
Profit on sale of Investment Property	38,568	-
Rental Income	2,298	3,090
Commission Income	9,675	9,133
Net Gain/ (Loss) on restatement of Investments (Mark to Market) measured at FVTPL	-	6,484
Dividend Income from Investment		
- Measured as FVTOCI	2,240	1,869
Interest income	8,272	7,131
	61,053	27,931
14 PURCHASES OF STOCK-IN-TRADE		
Shares & Securities	729	_
Green Tea Leaf	-	25,125
	729	25,125
15 CHANGES IN INVENTORIES OF STOCK-IN-TRADE		
Inventories at the beginning of the year		
Shares & Securities	35,989	41,348
Inventories at the end of the year		
Shares & Securities	709	35,989
	35,281	5,359
16 EMPLOYEE BENEFITS EXPENSE		
Salaries, Bonus & Allowances	12,272	10,366
Staff welfare expenses	3	
	12,275	10,366
47 FINANCE COSTS		
17 FINANCE COSTS Interest expense	23,505	23,730
interest expense	23,505	23,730
18 OTHER EXPENSES	170	161
Advertisement expenses Auditors' Remuneration	170	161
-Audit Fees	350	350
-Out of pocket expenses	6	-
Legal & Professional fees	353	160
Listing expenses	4,426	4,119
Repair & Maintenance Charges	1,133	2,203
Miscellaneous expenses Brokerage & Commission	768 880	285
Rates & Taxes	689	72
Sundry Balances written off	419,945	-
	428,720	7,350
19 EARNING PER SHARE (EPS)		
The following reflects the profit and share data used in the basic and	31 March, 2024	31 March, 2023
diluted EPS computations:	· ·	-
Net Profit / (Loss) attributable to equity shareholders	(173,689)	(34,054)
Weighted average number of equity shares in calculating EPS	3,675,000	3,675,000
Nominal value of Equity Shares	10	10
Basic & Diluted EPS (in Rs.)	(4.73)	(0.93)

	As at	As at
	31 March, 2024	31 March, 2023
20 CONTINGENT LIABILITIES	(in Rs.)	(in Rs.)
Contingent Liability in respect of contested demand of AY 2007-08	6,014	6,014
Contingent Liability in respect of contested demand of AY 2008-09	44,601	44,601

### 21 SEGMENT REPORTING

The Company's activities during the year were limited to Trading Activities and accordingly no separate disclosure is required in terms of Indian Accounting Standard 108, 'Operating Segments'.

### 22 RELATED PARTY DISCLOSURES

As required by IND AS 24 'Related Party Disclosures', the disclosure of transactions with related parties are given below:

# (i) Names of the related parties and description of relationship

### List of related parties where control exists:

### 1. Associates

Avon Credit Private Limited

### 2. Key Management Personnel (KMP) and their relatives

Mrs. Suchita Chhawchharia - Executive Director
Mr. Sundar Lal Mohta - Independent Director

Mr. Aritra Basu - Director

Mr. Manish Khaitan - Independent Director
Mr. Shiv Shankar Sharma - Chief Financial Officer

Ms. Ankita Banerjee - Company Secretary (resigned w.e.f. 15.11.2022)

Ms. Salu Agarwal - Company Secretary (appointed w.e.f. 21.04.2023 and resigned w.e.f 05.07.2023)

Ms. Kajol Modi - Company Secretary (appointed w.e.f. 18.09.2023 and resigned w.e.f 04.12.2023)

Ms. Radhika Mayaramka - Company Secretary (appointed w.e.f. 08.02.2024)

### 3. Enterprises where KMP/ relatives of KMP have significant influence or control

BCCO Commodities Private Limited BCCO Holdings Private Limited Aster Dealcom Pvt. Ltd. Ambicon Ventures Private Limited

# (ii) Transactions with related parties during the period and year end balances with them

SI.	Name of the Related Party	31 March, 2024	(Rs. In hundrerds) <b>31 March, 2023</b>
1	Avon Credit Private Limited		
	Closing Balance:		
	Year end Investments	1,500	3,145
2	BCCO Commodities Private Limited		
	<u>Transactions</u>		
	Advance Refunded	-	2,000
	Closing Balance:		
	Year end receivables	28,000	28,000
3	BCCO Holdings Private Limited		
	<u>Transactions</u>		
	Interest received	1,200	1,200
	Closing Balance:		
	Year end Investments	-	10,000
	Year end loan receivable	13,080	13,080
4	Aster Dealcom Pvt. Ltd.		
	<u>Transactions</u>		
	Advance Refund	73,250	2,000
	Closing Balance:		
	Year end payables	-	75,250

			(Rs. In hundrerds)
		31 March, 2024	31 March, 2023
5			
	<u>Transactions</u>		
	Loan given during the period	-	-
	Loan received back	32,823	
	Interest received	-	2,400
	Closing Balance:		
	Year end receivables	-	32,823
	Year end Investments	-	310,000
6			
	<u>Transactions</u>		
	Advance against salary Given	-	3,000
	Advance against salary received back	1,500	1,300
	Closing Balance:		
	Year end advance receivable	1,700	3,200
	Year end payables	-	367
7	Mrs. Suchita Chhawchharia		
•	Closing Balance:		
	Year end payables	_	150
	real cita payables		130
8	Mrs. Ankita Banerjee		
	Closing Balance:		
	Year end payables	-	-
	Daniel Carlot Market Market Carlot Ca		
	Remuneration to Key Management Personnel		
	Short Term Employee Benefits  Mrs. Suchita Chhawchharia	1.000	1000
		1,800	1800
	Mr. Shiv Shankar Sharma	6,503	5521
	Mrs. Ankita Banerjee	-	1125
	Ms. Salu Agarwal	350	-
	Ms. Kajol Modi	917	-
	Ms. Radhika Mayaramka	300	-

### 23 ACCOUNTING FOR TAXES ON INCOME

Provision for Tax is made for current and deferred taxes.

Income tax expense is recognised in the income statement except to the extent that it relates to items recognised directly in equity or other comprehensive income, in which case it is recognised directly in equity or other comprehensive income.

Current income tax for current period is provided on the taxable income and recognized at the amount expected to be paid to or recovered from the tax authorities, using the tax rates and tax laws that have been enacted or substantively enacted by the balance sheet date. Taxable Income differs from 'profit before tax' as reported in the statement of profit and loss because of items of income or expense that are taxable or deductible in other years and items that are never taxable or deductible. Current tax assets and liabilities are set off and presented as net.

Deferred tax is recognised using the balance sheet method, providing for temporary differences between the carrying amounts of assets and liabilities for financial reporting purposes and the corresponding amounts used for taxation purposes. Deferred tax is measured at the tax rates that have been enacted or substantively enacted.

Significant judgment is required in determination of taxability of certain income and deductibility of certain expenses during the estimation of the provision for income taxes.

The Company has significant amount of unused tax credits, since availability of future taxable income is not certain, no provision for deferred tax assets has been made under IND AS 12' Income Taxes'.

# 24 DETAILS OF DUES TO MICRO AND SMALL ENTERPRISES AS PER MSMED ACT 2006

The Company has circulated confirmation for the identification of suppliers registered under the Micro, Small and Medium Enterprises Development Act, 2006. On the basis of information available with the Company under the aforesaid Act, there are no Enterprises to whom the Company owes dues which are outstanding at year end. This has been relied upon by the Auditors.

## 25 VALUATION OF CURRENT ASSETS, LOANS & ADVANCES

In the opinion of the management, current assets, loans and advances have the value at which these are stated in the Balance Sheet, unless otherwise stated, and adequate provisions for all known liabilities have made and are not in excess of the amount reasonably required.

# 26 Financial Instrument and Related Disclosure

# A. Fair Value of Financial Assets and Financial Liabilities with Fair Value Hierarchy

Financial assets and financial liabilities at fair value	Level 1	Level 2	Level 3	Amortised Cost	Total
Financial assets	reacti	LEVEI Z	Level 3	Amortised Cost	IOtal
Financial assets Financial assets at FVTPL					
- Investments	-	-	-	-	-
- Inventories	709	-	-	-	709
Financial assets at FVTOCI					
- Investments	-	-	-	-	-
Financial assets at Amortised cost					
- Cash & Cash Equivalents	-	-	-	101,179	101,179
- Bank Balances other than above	-	-	-	-	=
- Loans	_	_	_	99,975	99,975
- Trade Receivables	-	_	_	230,383	230,383
- Investments	-	_	_	2,043	2,043
- Other Financial Assets	-	-	-	237,855	237,855
	700			674.425	672.444
Total Financial assets	709	-	-	671,435	672,144
Financial Liabilities					
Financial Liabilities at Amortised Cost					
- Borrowings	-	-	-	-	-
- Trade payables	-	-	-	7,107	7,107
- Other Financial Liabilities	-	-	-	19,404	19,404
Total Financial Liabilities	-	-	-	26,511	26,511
As at 21st March 2022					
					in Re hundredet
As at 31st March, 2023 Financial assets and financial liabilities at fair value	Level 1	Level 2	Level 3	Amortised Cost	(in Rs. hundreds) Total
	Level 1	Level 2	Level 3	Amortised Cost	
Financial assets and financial liabilities at fair value	Level 1	Level 2	Level 3	Amortised Cost	
Financial assets and financial liabilities at fair value Financial assets	Level 1	Level 2	Level 3	Amortised Cost	
Financial assets and financial liabilities at fair value Financial assets Financial assets at FVTPL - Investments	-	Level 2 - -	-	Amortised Cost	Total
Financial assets and financial liabilities at fair value Financial assets Financial assets at FVTPL		Level 2 - -		Amortised Cost	Total _
Financial assets and financial liabilities at fair value Financial assets Financial assets at FVTPL - Investments	- 68,154	Level 2 - - -	- 54	Amortised Cost	
Financial assets and financial liabilities at fair value Financial assets Financial assets at FVTPL - Investments - Inventories	- 68,154	Level 2	- 54	Amortised Cost	Total - 68,208 - -
Financial assets and financial liabilities at fair value Financial assets Financial assets at FVTPL - Investments - Inventories Financial assets at FVTOCI - Investments	- 68,154 -	Level 2	- 5 <b>4</b> -	Amortised Cost	Total - 68,208 - -
Financial assets and financial liabilities at fair value Financial assets Financial assets at FVTPL - Investments - Inventories Financial assets at FVTOCI - Investments Financial assets at Amortised cost	- 68,154 -	Level 2	- 5 <b>4</b> -	- - -	Total - 68,208 - 595,036
Financial assets and financial liabilities at fair value Financial assets Financial assets at FVTPL - Investments - Inventories Financial assets at FVTOCI - Investments Financial assets at Amortised cost - Cash & Cash Equivalents	- 68,154 -	Level 2	- 5 <b>4</b> -	Amortised Cost	Total - 68,208 - 595,036
Financial assets and financial liabilities at fair value Financial assets Financial assets at FVTPL - Investments - Inventories  Financial assets at FVTOCI - Investments  Financial assets at Amortised cost - Cash & Cash Equivalents - Bank and others balances	- 68,154 -	Level 2	- 5 <b>4</b> -	- - - 2,032	Total
Financial assets and financial liabilities at fair value Financial assets Financial assets at FVTPL - Investments - Inventories  Financial assets at FVTOCI - Investments  Financial assets at Amortised cost - Cash & Cash Equivalents - Bank and others balances - Loans	- 68,154 -	Level 2	- 5 <b>4</b> -	- - - 2,032 - 119,823	Total
Financial assets and financial liabilities at fair value Financial assets Financial assets at FVTPL - Investments - Inventories  Financial assets at FVTOCI - Investments  Financial assets at Amortised cost - Cash & Cash Equivalents - Bank and others balances - Loans - Trade Receivables	- 68,154 -	Level 2	- 5 <b>4</b> -	2,032 - 119,823 26,308	Total
Financial assets and financial liabilities at fair value Financial assets Financial assets at FVTPL - Investments - Inventories  Financial assets at FVTOCI - Investments  Financial assets at Amortised cost - Cash & Cash Equivalents - Bank and others balances - Loans	- 68,154 -	Level 2	- 5 <b>4</b> -	- - - 2,032 - 119,823	Total

Financial Liabilities					
Financial Liabilities at Amortised Cost					
- Borrowings	-	-	-	365,250	365,250
- Trade payables	-	-	-	25,125	25,125
Other Financial Liabilities		-	-	21,215	21,215
Total Financial Liabilities	•	-	-	411.590	411.590

### B. Financial Risk Management

The Company's activities expose it to a variety of financial risks, including market risk, credit risk and liquidity risk. The Company continues to focus on a system-based approach to business risk management. The Company's financial risk management process seeks to enable the early identification, evaluation and effective management of key risks facing the business. Backed by strong internal control systems, the current Risk Management System rests on policies and procedures issued by appropriate authorities; process of regular reviews / audits to set appropriate risk limits and controls; monitoring of such risks and compliance confirmation for the same.

### (i) Market Risk

Market risk is the risk of any loss in future earnings, in realisable fair values or in future cash flows that may result from a change in the price of a financial instrument. The value of a financial instrument may change as a result of changes in interest rates, foreign currency exchange rates, equity price fluctuations, liquidity and other market changes. Future specific market movements cannot be normally predicted with reasonable accuracy.

### Foreign currency risk

Foreign currency risk is the risk that the fair value of future cash flows of an exposure will fluctuate due to changes in foreign exchange rates. Currently the Company does not have any foreign currency exposure.

### Interest rate risk

The main business of the Company is trading in goods and shares and investment in mutual funds, shares and securitires. These activities expose us to interest rate risk.

### **Equity Price Risk**

Equity price risk is related to change in market reference price of investments and stocks in equity securities held by the Company.

The fair value of quoted investments held by the Company exposes the Company to equity price risks. In general, few of these investments are not held for trading purposes. The fair value of quoted investments in equity, classified as fair value through other comprehensive income as at March 31, 2024 and March 31, 2023 was Rs. Nil and Rs. 153.44 Lakhs, respectively and classified as fair value through profit & Loss as at March 31, 2024 and March 31, 2023 was Rs. 0.08 Lakhs and Rs. 35.99 Lakhs, respectively.

A 10% change in equity prices of such securities held as at March 31, 2024 and March 31, 2023 would result in an impact of Rs. Nil and Rs. 18.94 Lakhs respectively on equity before considering tax impact (cumulatively).

## (ii) Liquidity Risk

Liquidity risk is the risk than an entity will encounter difficulty in meeting obligation associated with financial liabilities that are settled by deliverying cash or other financial assets. The Company mitigates its liquidity risks by ensuring timely collections of its receivables and close monitoring of its credit cycle.

The table below provides details regarding the remaining contractual maturities of significant financial liabilities at the reporting date:

Particulars	Carrying value	On Demand	Less than 1	Total
			year	
As at 31st March, 2024				
- Borrowings	-	-	-	-
- Trade payables	7,107	-	7,107	7,107
- Other Financial Liabilities	19,404	-	19,404	19,404
As at 31st March, 2023				
- Borrowings	365,250	365,250	-	365,250
- Trade payables	25,125	-	25,125	25,125
- Other Financial Liabilities	21,215	=	21,215	21,215

### CIN: L51109WB1992PLC055082

### Notes to the Standalone Financial Statements for the year ended 31st March 2024

### (iii) Credit Risk

Credit risk is the risk of financial loss arising from counter-party failure to repay or service debt according to the contractual terms or obligations. Credit risk encompasses both the direct risk of default and the risk of deterioration of credit worthiness as well as concentration risks.

Financial instruments that are subject to credit risk and concentration thereof principally consist of rent receivables, loans receivables, investments in equity and preference share and mutual funds and other financial assets. None of the financial instruments of the Company result in material concentration of credit risk except some loans made by the company and against which sufficient provision for expected credit loss has been provided.

The carrying value of financial assets represents the credit risk. The exposure to credit risk was Rs. 5.68 crores and Rs. 10.59 crores as at March 31, 2024 and March 31, 2023 respectively, being the total carrying value of rent receivables, loans receivables, investments in equity and preference share and mutual funds and other financial assets.

### (iv) Expected Credit Loss

Ind AS 109 outlines a 'three stages' model for impairment based on changes in credit quality since initial recognition as summarized below. The objective of the impairment requirements is to recognize life time expected credit loss (ECLs) on all financial instrument for which there have been significant increases in credit risk since initial recognition – whether assessed on an individual or collective basis.

At the reporting date, an allowance (or provision for loan and advances) is required on stage 1 assets at 12 month ECLs. If the credit risk has significantly increased since initial recognition (Stage 1), an allowance (or provision) should be recognised for the lifetime ECLs for financial instruments for which the credit risk has increased significantly since initial recognition (Stage 2) or which are credit impaired (Stage 3).

The measurement of ECL is calculated using three main components:

- (i) Probability of Default (PD)
- (ii) Loss Given Default (LGD) and
- (iii) the Exposure At Default (EAD).

The 12 month ECL is calculated by multiplying the 12 month PD, LGD and the EAD.

The 12 month and lifetime PDs represent the PD occurring over the next 12 months and the remaining maturity of the instrument respectively.

The EAD represents the expected balance at default, taking into account the repayment of principal and interest from the balance sheet date to the default event together with any expected drawdowns of committed facilities.

The LGD represents expected losses on the EAD given the event of default, taking into account, among other attributes, the mitigating effect of collateral value at the time it is expected to be realised and the time value of money.

**Probalility of default** represents the likelihood of a borrower defaulting on its financial obligation either over the next 12 months (12M PD) or over the remaining lifetime (Lifetime PD) of the obligation.

**Exposure at Default (EAD)** is the total amount of an asset the entity is exposed to at the time of default. EAD is define based on the characteristics of the assets. EAD is dependent on the outstanding exposure of an assets sanctioned amount of loan and credit conversion factor for non-funded exposure.

Loan Given Default (LGD) it is part of an assets which is lost provided the assets default. The recovery rate is derive as a ratio of discounted value of recovery cash flow (incorporating the recovery time) to total exposure of amount at the time of default.

The Company assesses when a significant increase in credit risk has occurred based on quantitative and qualitative assessments. Exposures are considered to have resulted in a significant increase in credit risk and are moved to Stage 2 when:

- i. Quantitative test: Accounts that are 30 calendar days or more past due move to Stage 2 automatically. Accounts that are 90 calendar days or more past due move to Stage 3 automatically.
- ii. Qualitative test: Accounts that meet the portfolio's 'high risk' criteria and are subject to closer credit monitoring. High risk customers may not be in arrears but either through an event or an observed behaviour exhibit credit distress.
- iii. Reversal in Stages: Exposures will move back to Stage 2 or Stage 1 respectively, once they no longer meet the quantitative criteria set out above. For exposures classified using the qualitative test, when they no longer meet the criteria for a significant increase in credit risk and when any cure criteria used for credit risk management are met.

The definition of default for the purpose of determining ECLs has been aligned to the RBI definition of default, which considers indicators that the debtor is unlikely to pay and is no later than when the exposure is more than 90 days past due.

# 27 Accounting Ratios : The followings are the analytical ratios:

Parti	culars	Year Ended	Year Ended
		Mar 31, 2024	Mar 31, 2023
(i)	Current Ratio:		
	(Current Assets / Current Liabilities)	652 726	407.477
	Current Assets	653,736	197,177
	Current Liabilities	28,638	412,813
	Current Ratio (times)	22.83	0.48
	% of changes as compare to the preceeding year	4679.22%	.l
	Reason for Variance	Increase in current assets during t	ne year
(ii)	Debt-Equity Ratio:		
	(Total Debt/ Shareholder's equity)		
	Total debt	-	384,743
	Shareholder's equity	655,142	653,177
	Debt-Equity Ratio (times)	-	0.59
	% of changes as compare to the preceeding year	-	
(iii)	Debt Service Coverage Ratio:		
	(EBIDTA/ Interest + Current maturities of debt)		
	EBIDTA	(159,702)	6,137
	Interest + Current maturities of debt	23,505	23,730
	Debt Service Coverage Ratio (times)	(6.79)	0.26
	% of changes as compare to the preceeding year	-2727.19%	
	Reason for Variance	Increase in losses during the year	
iv)	Return on Equity Ratio:		
,	(Profit after tax / Average shareholder's equity)		
	Profit after tax	(173,689)	(34,055
	Average shareholder's equity	654,160	658,453
	Return on Equity Ratio (%)	-26.55%	-5.17%
	% of changes as compare to the preceeding year	413.37%	3.177
	Reason for Variance	Increase in losses during the year	
(v)	Inventory turnover ratio:		
. • /	(Sales/ Average Inventory)		
	Sales	256,138	26,308
	Average Inventory	18,349	38,669
	Inventory turnover ratio (times)	13.96	0.68
	% of changes as compare to the preceeding year	1951.82%	0.08
	Reason for Variance	Sales have increase during the yea	r
(vi)	Trade Receivables turnover ratio:		
	(Sales / Average Trade Receivables)		
	Sales	256,138	26,308
	Average trade receivables	128,346	13,154
	Trade Receivables turnover ratio (times)	2.00	2.00
	% of changes as compare to the preceeding year	-0.22%	
(vii)	Trade payables turnover ratio:		
	(Purchase of raw material and stock in trade / Average	trade payables)	
	Purchase of raw material and stock in trade	729	25,125
	Average trade payables	16,116	12,563
	Trade payables turnover ratio (times)	0.05	2.00
	% of changes as compare to the preceeding year	-97.74%	
	Reason for Variance	Decrease in purchase during the y	vear

# 27 Accounting Ratios : The followings are the analytical ratios:

	unting katios : The followings are the analytical ratios:	Year Ended	Year Ended
Parti	culars	Mar 31, 2024	Mar 31, 2023
(viii)	Net capital turnover ratio:		
	(Sales / Average Working capital)		
	Sales	256,138	26,308
	Average Working capital	204,731	(206,321)
	Net capital turnover ratio (times)	1.25	(0.13)
	% of changes as compare to the preceeding year	-1081.18%	
	Reason for Variance	Increase in current assets during	the year
(ix)	Net profit ratio:		
	(Profit after tax/Sales)		
	Profit after tax	(173,689)	(34,055)
	Sales	256,138	26,308
	Net profit ratio (%)	-67.81%	-129.45%
	% of changes as compare to the preceeding year	-47.62%	
	Reason for Variance	Decrease in profit during the year	ır
(x)	Return on Capital employed:		
` '	(EBIT / Capital employed)		
	Earning before interest and tax (EBIT)	(162,064)	1,439
	Capital Employed	655,142	653,177
	Return on Capital employed (%)	-24.74%	0.22%
	% of changes as compare to the preceeding year	-11325.86%	
	Reason for Variance	Company has incurred losses for	the year
(xi)	Return on investment:		
	(Finance Income / Average Investments)		
	Finance Income	468,419	37,174
	Average Investments	463,863	884,441
	Return on investment (%)	100.98%	4.20%
	% of changes as compare to the preceeding year	2302.56%	
	Reason for Variance	Sale of investmnet during the ye	ar

### Notes to the Standalone Financial Statements for the year ended 31st March 2024

### 28 Additional Disclosures

- (a) During the year, the company has granted loans to related parties (as defined under Companies Act, 2013) which are repayable on demand. The Company has not granted any Loans or Advances in the nature of loans which are either repayable on demand or without specifying any terms or period of repayment to promoters, directors and KMPs either severally or jointly with any other person.
- (b) No proceedings have been initiated or pending against the company for holding any benami property under the Benami Transactions (Prohibition) Act, 1988 (45 of 1988) and the rules made thereunder, the company for the financial year 2023-24.
- (c) The Company has not taken any borrowings from banks or financial institutions on the basis of security of current assets during the financial year ended 31.03.2024.
- (d) The Company is not declared as wilful defaulter by any Bank or Financial Institution or other lender.
- (e) The Company has not entered into any transactions with companies which are struck off under section 248 of the Companies Act, 2013 or section 560 of Companies Act, 1956 during the financial year ended on 31.03.2024.
- (f) During the year Company has not advanced or loaned or invested funds (either borrowed funds or share premium or any other sources or kind of funds) to any other person(s) or entity(ies), including foreign entities (Intermediaries) with the understanding (whether recorded in writing or otherwise) that the Intermediary shall
- (i) directly or indirectly lend or invest in other persons or entities identified in any manner whatsoever by or on behalf of the company (Ultimate Beneficiaries) or
  - (ii) provide any guarantee, security or the like to or on behalf of the Ultimate Beneficiaries.
- (g) During the year, the Company has not received any fund from any person(s) or entity(ies), including foreign entities (Funding Party) with the understanding (whether recorded in writing or otherwise) that the company shall
- (i) directly or indirectly lend or invest in other persons or entities identified in any manner whatsoever by or on behalf of the Funding Party (Ultimate Beneficiaries) or
  - (ii) provide any guarantee, security or the like on behalf of the Ultimate Beneficiaries.
- (h) The Company does not have any transaction relating to earlier years that has been surrendered or disclosed as income during the year in the tax assessments under the Income tax Act, 1961 and also there are no such previously unrecorded income and related assets relating to earlier years which have been recorded in the books of account during the year.
- $\hbox{(i) The Company has not traded or invested in Crypto currency or Virtual Currency during the financial year.}\\$
- (j) Section 135 of the Companies Act, 2013 read with respective rules in relation to Corporate Social Responsibility is not applicable to the Company under the said Section/Rule.
- 29 On the basis of physical verification of assets and cash generation capacity of those assets, in the management perception, there is no impairment of assets as on 31st March, 2024.
- **30** Previous year figures have been reclassified wherever appropriate to confirm to current year's presentation.

For and on behalf of the Board As per our report of even date For NKSJ & Associates **Chartered Accountants** Suchita Chhawchharia Firm Registration No. 329563E (DIN-00044063) Directors Aritra Basu (DIN-06779222) CA Sneha Jain Partner M. No. 234454 Shiy Shankar Sharma CFO UDIN: 24234454BKCISV2426 Kolkata Radhika Mayaramka Dated the 30th May, 2024. Company Secretary

# NKSJ & ASSOCIATES

# **CHARTERED ACCOUNTANTS**

# INDEPENDENT AUDITOR'S REPORT

TO THE MEMBERS OF ADARSH MERCANTILE LIMITED

# REPORT ON THE AUDIT OF THE CONSOLIDATED FINANCIAL STATEMENTS

# **OPINION**

We have audited the accompanying CONSOLIDATED financial statements of ADARSH MERCANTILE LIMITED ('the Holding Company') and its associate (M/s. Avon Credit Private Limited) (the Holding Company and its associate together referred to as 'the Group'), which comprise the Consolidated Balance Sheet as at 31<sup>st</sup> March 2024, the Consolidated Statement of Profit and Loss (including Other Comprehensive Income), the Consolidated Cash Flow Statement and the Consolidated Statement of Changes in Equity for the year then ended, and notes to the financial statements, including a summary of the significant accounting policies and other explanatory information.

In our opinion and to the best of our information and according to the explanations given to us and based on the consideration of the report of the other auditor on separate financial statements and on the other financial information of the associate the aforesaid consolidated financial statements give the information required by the Companies Act, 2013 ('Act') in the manner so required and give a true and fair view in conformity with the accounting principles generally accepted in India, of the consolidated state of affairs of the Group as at 31 March 2024, and its consolidated profit performance including other comprehensive profit, its consolidated cash flows and the consolidated changes in equity for the year ended on that date.

# **BASIS FOR OPINION**

We conducted our audit in accordance with the Standards on Auditing specified under section 143(10) of the Act. Our responsibilities under those standards are further described in the Auditor's Responsibilities for the Audit of the Consolidated Financial Statements section of our report. We are independent of the Group in accordance with the Code of Ethics issued by the Institute of Chartered Accountants of India ('ICAI') together with the ethical requirements that are relevant to our audit of the consolidated financial statements under the provisions of the Act and the rules thereunder, and we have fulfilled our other ethical responsibilities in accordance with these requirements and the Code of Ethics. We believe that the audit evidence we have obtained and the audit evidence obtained by the other auditors in terms of their reports referred to in paragraph of the Other Matter section below, is sufficient and appropriate to provide a basis for our opinion.

# KEY AUDIT MATTER

Key audit matters are those matters that, in our professional judgment and based on the consideration of the report of the other auditor on separate financial statements and on the other financial information of the associate, were of most significance in our audit of the consolidated financial statements of the current period. These matters were addressed in the context of our audit of the consolidated financial statements as a whole, and in forming our opinion thereon, and we do not provide a separate opinion on these matters.

We have determined that there are no key audit matters to communicate in our report.

# INFORMATION OTHER THAN THE CONSOLIDATED FINANCIAL STATEMENTS AND AUDITOR'S REPORT THEREON

The Holding Company's Board of Directors is responsible for the other information. The other information comprises the information included in the Annual Report, but does not include the consolidated financial statements and our auditor's report thereon.

Our opinion on the consolidated financial statements does not cover the other information and we do not express any form of assurance conclusion thereon.

In connection with our audit of the consolidated financial statements, our responsibility is to read the other information and, in doing so, consider whether the other information is materially inconsistent with the consolidated financial statements or our knowledge obtained in the audit or otherwise appears to be materially misstated. If, based on the work we have performed, we conclude that there is a material misstatement of this other information; we are required to report that fact. We have nothing to report in this regard.

# RESPONSIBILITIES OF MANAGEMENT AND THOSE CHARGED WITH GOVERNANCE FOR THE CONSOLIDATED FINANCIAL STATEMENTS

The accompanying consolidated financial statements have been approved by the Holding Company's Board of Directors. The Holding Company's Board of Directors are responsible for the matters stated in section 134(5) of the Act with respect to the preparation of these consolidated financial statements that give a true and fair view of the consolidated financial position, consolidated financial performance including other comprehensive income, consolidated changes in equity and consolidated cash flows of the Group in accordance with Ind AS specified under section 133 of the Act read with the Companies (Indian Accounting Standards) Rules, 2015, and other accounting principles generally accepted in India. The respective Board of Directors of the companies included in the Group are responsible for maintenance of adequate accounting records in accordance with the provisions of the Act for safeguarding of the assets of the Company and for preventing and detecting frauds and other irregularities; selection and application of appropriate implementation and maintenance of accounting policies; making judgments and estimates that are reasonable and prudent; and design, implementation and maintenance of adequate internal financial controls, that were operating effectively for ensuring the accuracy and completeness of the accounting records, relevant to the preparation and presentation of the Financial Statements that give a true and fair view and are free from material misstatement, whether due to fraud or error, which have been used for the purpose of preparation of the consolidated financial statements by the Board of Directors of the Holding Company, as aforesaid.

In preparing the consolidated financial statements, the respective Board of Directors of the companies included in the Group are responsible for assessing the ability of the Group to continue as a going concern, disclosing, as applicable, matters related to going concern and using the going concern basis of accounting unless the Board of Directors either intends to liquidate the Group or to cease operations, or has no realistic alternative but to do so.

Those Board of Directors are also responsible for overseeing the financial reporting process of the companies included in the Group...

# AUDITOR'S RESPONSIBILITIES FOR THE AUDIT OF THE CONSOLIDATED FINANCIAL STATEMENTS

Our objectives are to obtain reasonable assurance about whether the consolidated financial statements as a whole are free from material misstatement, whether due to fraud or error, and to issue an auditor's report that includes our opinion. Reasonable assurance is a high level of assurance, but is not a guarantee that an audit conducted in accordance with Standards on Auditing will always detect a material misstatement when it exists. Misstatements can arise from fraud or error and are considered material if, individually or in the aggregate, they could reasonably be expected to influence the economic decisions of users taken on the basis of these consolidated financial statements.

As part of an audit in accordance with Standards specified under section 143(10) of the Act, we exercise professional judgment and maintain professional skepticism throughout the audit. We also:

- Identify and assess the risks of material misstatement of the consolidated financial statements, whether due to fraud or error, design and perform audit procedures responsive to those risks, and obtain audit evidence that is sufficient and appropriate to provide a basis for our opinion. The risk of not detecting a material misstatement resulting from fraud is higher than for one resulting from error, as fraud may involve collusion, forgery, intentional omissions, misrepresentations, or the override of internal control.
- Obtain an understanding of internal control relevant to the audit in order to design audit procedures that are appropriate in the circumstances. Under section 143(3)(i) of the Act, we are also responsible for expressing our opinion on whether the Holding Company has adequate internal financial controls system in place and the operating effectiveness of such controls.
- Evaluate the appropriateness of accounting policies used and the reasonableness of accounting estimates and related disclosures made by management.
- Conclude on the appropriateness of management's use of the going concern basis of accounting and, based on the audit evidence obtained, whether a material uncertainty exists related to events or conditions that may cast significant doubt on the Group's ability to continue as a going concern. If we conclude that a material uncertainty exists, we are required to draw attention in our auditor's report to the related disclosures in the consolidated financial statements or, if such disclosures are inadequate, to modify our opinion. Our conclusions are based on the audit evidence obtained up to the date of our auditor's report. However, future events or conditions may cause the Group to cease to continue as a going concern.
- Evaluate the overall presentation, structure and content of the consolidated financial statements, including the disclosures, and whether the consolidated financial statements represent the underlying transactions and events in a manner that achieves fair presentation.
- Obtain sufficient appropriate audit evidence regarding the financial information / financial statements of the entities or business activities within the Group to express an opinion on the consolidated financial statements. We are responsible for the direction, supervision and performance of the audit of financial statements of such entities included in the financial statements, of which we are the independent auditors. For the other entities included in the financial statements, which have been audited by the other auditors, such other audits on responsible for the direction, supervision and performance of the audits carried out by them. We remain solely responsible for our audit opinion.

We communicate with those charged with governance regarding, among other matters, the planned scope and timing of the audit and significant audit findings, including any significant deficiencies in internal control that we identify during our audit.

We also provide those charged with governance with a statement that we have complied with relevant ethical requirements regarding independence, and to communicate with them all relationships and other matters that may reasonably be thought to bear on our independence, and where applicable, related safeguards.

# **OTHER MATTER**

The consolidated financial statements includes the Group's share of net loss (including other comprehensive income) of Rs. 5.80 lakhs for the year ended 31 March 2024, as considered in the consolidated financial statements, in respect of one associate whose financial statements has not been audited by us. These financial statements have been audited by other auditor whose report has been furnished to us by the management and our opinion on the consolidated financial statements, in so far as it relates to the amounts and disclosures included in respect of the associate, and our report in terms of subsection (3) of Section 143 of the Act, in so far as it relates to the aforesaid associate, is based solely on the reports of the other auditor.

Our opinion above on the consolidated financial statements, and our report on other legal and regulatory requirements below, are not modified in respect of the above matters with respect to our reliance on the work done by and the reports of the other auditor.

# REPORT ON OTHER LEGAL AND REGULATORY REQUIREMENTS

- 1. As required by section 197(16) of the Act, based on our audit and on the consideration of the report of the other auditor, referred to in paragraph Other Matter section, on separate financial statements of the associate, we report that the Holding Company paid remuneration to its respective directors during the year in accordance with the provisions of and limits laid down under section 197 read with Schedule V to the Act. Further, we report that the provisions of section 197 read with Schedule V to the Act are not applicable to one associate company covered under the Act, since that company is not a public company as defined under section 2(71) of the Act.
- 2. As required by clause (xxi) of paragraph 3 of Companies (Auditor's Report) Order, 2020 ('the Order') issued by the Central Government of India in terms of section 143(11) of the Act based on the consideration of the Order reports issued by us and by the respective other auditor as mentioned in paragraph of the Other Matter section above, of companies included in the consolidated financial statements and covered under the Act we report that there are no qualifications or adverse remarks reported in the respective Order reports of such companies.
- 3. As required by Section 143(3) of the Act based on our audit and on the consideration of the report of the other auditor on separate financial statements and other financial information of the associate, we report, to the extent applicable, that:
  - a) We have sought and obtained all the information and explanations which to the best of our knowledge and belief were necessary for the purpose of our audit of the aforesaid consolidated financial statements;
  - b) In our opinion, proper books of account as required by law relating to preparation of the aforesaid consolidated financial statements have been kept by the Company so far as appears from our examination of those books and the reports of the other auditor;
  - the consolidated financial statements dealt with by this report are in agreement with the relevant books of account maintained for the purpose of preparation of the consolidated financial statements;
  - In our opinion, the aforesaid consolidated financial statements comply with Ind AS specified under section 133 of the Act read with the Companies (Indian Accounting Standards) Rules, 2015;;
  - e) On the basis of written representations received from the directors of the Holding Company and its associate and taken on record by the Board of Directors of the Holding Company and its associate respectively and the reports of the statutory auditors of its associate company covered under the Act, none of the directors of the Group companies covered under the Act, are disqualified as on 31 March, 2024 from being appointed as a director in terms of Section 164(2) of the Act
  - f) With respect to the adequacy of the internal financial controls with reference to financial statements of the Holding Company, and its associate company covered under the Act and the operating effectiveness of such controls, refer to our separate report in "Annexure-A' wherein we have expressed an unmodified opinion; and
  - g) With respect to the other matters to be included in the Auditor's Report in accordance with rule 11 of the Companies (Audit and Auditors) Rules, 2014 (as amended), in our opinion and to the best of our information and according to the explanations given to us and based on the consideration of the report of the other auditors on separate financial statements as also the other financial information of the associates:

- (i) There were no pending litigations as at 31 March, 2024 which would impact its consolidated financial position of the Group:
- (ii) The Holding Company and its associate company did not have any long term contracts including derivative contracts for which there were any material foreseeable losses as at 31 March 2024.
- (iii) There were no amounts which were required to be transferred to the Investor Education and Protection Fund by the Holding Company and its associate company covered under the Act, during the year ended 31 March 2024.
- (iv) a) The management has represented that, to the best of its knowledge and belief, no funds have been advanced or loaned or invested (either from borrowed funds or securities premium or any other sources or kind of funds) by the Group to or in any person(s) or entity(ies), including foreign entities (the intermediaries), with the understanding, whether recorded in writing or otherwise, that the intermediary shall, whether, directly or indirectly lend or invest in other persons or entities identified in any manner whatsoever by or on behalf of the Group (the Ultimate Beneficiaries') or provide any guarantee, security or the like on behalf the Ultimate Beneficiaries;
  - b. The management has represented that, to the best of its knowledge and belief, no funds have been received by the Group from any person(s) or entity(ies), including foreign entities ("the Funding Parties"), with the understanding, whether recorded in writing or otherwise, that the Group shall, whether directly or indirectly, lend or invest in other persons or entities identified in any manner whatsoever by or on behalf of the Funding Party ("Ultimate Beneficiaries") or provide any guarantee, security or the like on behalf of the Ultimate Beneficiaries; and
  - c. Based on such audit procedures performed as considered reasonable and appropriate in the circumstances, nothing has come to our attention that causes us to believe that the management representations under sub-clauses (a) and (b) above contain any material misstatement.
- (v) The Holding Company and its associate company has not declared or paid any dividend during the year ended 31 March 2024.

# (vi) Reporting on Audit Trails

Based on our examination which included test checks, the company has used an accounting software for maintaining its books of account which has a feature of recording audit trail (edit log) facility and the same has operated throughout the year for all relevant transactions recorded in the software. Further, during the course of our audit we did not come across any instance of audit trail feature being tampered with.

For NKSJ & Associates Chartered Accountants (Registration No. 329563E) UDIN: 24234454BKCISW2357

Embassy Building, Flat No. 1B, 1st Floor, 4, Shakespeare Sarani, Kolkata – 700 071

Dated the 30th day of May, 2024

Sd/-(CA Sneha Jain) Partner (Membership No. 234454)

# ADARSH MERCANTILE LIMITED CIN: L51109WB1992PLC055082

CONSOLIDATED BALANCE SHEET AS AT 31ST MARCH, 2024

					(Rs in hundreds)
Partic	culars		Note No.	As at	As a
				Mar 31, 2024	Mar 31, 2023
ASSET	TS				
(1)	Non-0	Current Assets			
	(a)	Investment Property	2	-	246,594
	(b)	Financial Assets:	3		
		(i) Investments	3(i)	104,134	678,181
		(ii) Loans	3(ii)	28,000	28,050
		(iii) Others Financial Assets		-	2,693
(2)	Curre	ent assets			
	(a)	Financial Assets:	4		
		(i) Inventories	4(i)	709	35,989
		(ii) Investments	4(ii)	-	32,219
		(iii) Trade Receivables	4(iii)	230,383	26,308
		(iv) Cash and cash equivalents	4(iv)	101,179	2,032
		(v) Loans	4(v)	71,975	91,774
		(vi) Other Financial Assets		237,855	3,200
	(b)	Current Tax Assets (net)	5	11,636	3,524
	(c)	Other current assets	6	-	2,131
	TOTA	L ASSETS	_	785,870	1,152,694
EQUI	TY AND	LIABILITIES			
	Equit	у			
	(a)	Equity Share Capital	7	367,500	367,500
	(b)	Other Equity	8	389,732	353,685
	Liabil				
(1)	Non-c	current liabilities			
	(a)	Deferred tax liabilities (net)	9	-	18,695
(2)	Curre	ent liabilities			
	(a)	Financial Liabilities:	10		
		(i) Borrowings	10(i)	-	365,250
		(ii) Trade Payables	10(ii)	7,107	25,125
		(iii) Other financial liabiities	10(iii)	19,404	21,216
	(b)	Other Current liabilities	11	2,127	1,223
		L EQUITY AND LIABILITIES		785,870	1,152,694

Significant accounting policies and notes to financial statements

As per our report of even date

The accompanying notes are an integral part of the financial statements.

For NKSJ & Associates **Chartered Accountants** Suchita Chhawchharia Firm Registration No. 329563E (DIN-00044063) Directors Aritra Basu (DIN-06779222) **CA Sneha Jain** Partner Shiv Shankar Sharma M. No. 234454 CFO UDIN: 24234454BKCISW2357 Kolkata Dated the 30th May,2024. Radhika Mayaramka **Company Secretary** 

1

For and on behalf of the Board

CIN: L51109WB1992PLC055082

STATEMENT OF CONSOLIDATED PROFIT AND LOSS FOR THE YEAR ENDED MARCH 31, 2024

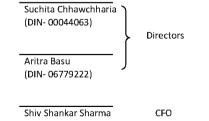
				(in Rs. hundreds)
Partic	ulars	Note No.	Year ended	Year ended
			March 31, 2024	March 31, 2023
l.	Revenue from operations	12	256,249	26,407
II.	Other income	13	61,053	27,931
III.	Total Income (I+II	)	317,302	54,338
IV.	Expenses			
	Cost of materials consumed		-	-
	Purchases of stock-in-trade	14	729	25,125
	Changes in inventories of finished goods, stock-in-trade and work-in-		35,281	5,359
	progress	15		
	Employee benefits expense	16	12,275	10,366
	Finance costs	17	23,505	23,730
	Depreciation and amortisation expense	2	2,362	4,699
	Other expenses	18	428,720	7,350
	Total Expenses (IV	)	502,871	76,629
٧.	Profit before exceptional items and tax (III-IV)		(185,569)	(22,291)
VI.	Exceptional Items		· · · ·	
VII.	Profit/ (loss) before tax (V-VI)		(185,569)	(22,291)
VIII.	Tax expense:		, , ,	, , ,
	(1) Current tax		-	-
	(2) Deferred tax		(12,106)	12,106
	(3) Income Tax for earlier years		226	(343)
IX.	Profit/ (loss) for the period from continuing operations (VII-VIII)		(173,689)	(34,054)
Х.	Profit/ (loss) for the period from discontinued operations		(1,3,003)	(34,034)
XI.	Tax expense of discontinued operations		_	_
XII.	Profit/ (loss) from discontinued operations (after tax) (VIII-IX)		_	_
Λп.	Share of Profit/(Loss) of Associates		5,804	6,513
XIII.	Profit/ (loss) for the period (IX+XII)		(167,885)	(27,542)
XIV.	Other Comprehensive Income:			
A	(i) Items that will not be reclassified to profit or loss		211,976	28,323
	(ii) Income tax relating to items that will not be reclassified to profit or			,
	loss		(6,589)	2,003
В	(i) Items that will be reclassified to profit or loss			-,
-	(ii) Income tax relating to items that will be reclassified to profit or loss			
			-	-
XV.	Total Comprehensive Income for the period (XI+XII)		50,680	(1,222)
	(Comprising Profit (Loss) and Other Comprehensive Income for the			
	period)	40		
XVI.	Earning per equity share (for continuing operation): (in Rs.)	19	(4.57)	(0.75)
	(1) Basic		(4.57)	(0.75)
	(2) Diluted		(4.57)	(0.75)
XVII.	Earning per equity share (for discontinud operation):			
	(1) Basic		-	-
	(2) Diluted		-	-
XVIII.	Earning per equity share (for discontinued and continuing operation):			
	(in Rs.)			/a ==-
	(1) Basic		(4.57)	(0.75)
	(2) Diluted		(4.57)	(0.75)

The accompanying notes are an integral part of the financial statements.

As per our report of even date For and on behalf of the Board

# For NKSJ & Associates

**Chartered Accountants** Firm Registration No. 329563E



CA Sneha Jain Partner M. No. 234454

UDIN: 24234454BKCISW2357

Kolkata

Dated the 30th May,2024.

Radhika Mayaramka Company Secretary

### CIN: L51109WB1992PLC055082

Consolidated Statement of Changes in Equity for the year ended March, 31, 2024

(All Amounts are in Rs. Hundreds, unless otherwise stated)

# A. Equity Share Capital

Current reporting period	Amount
Balance at the beginning of the current reporting period	367,500
Changes in Equity Share Capital due to prior period errors	-
Restated balance at the beginning of the current reporting period	-
Changes in equity share capital during the current year	-
Balance at the end of the current reporting period	367,500

Previous reporting period	Amount
Balance at the beginning of the previous reporting period	367,500
Changes in Equity Share Capital due to prior period errors	-
Restated balance at the beginning of the previous reporting period	-
Changes in equity share capital during the previous year	-
Balance at the end of the previous reporting period	367,500

# **B.** Other Equity

Current reporting period (in Rs. '00)

		Reserves ar	nd Surplus				
Particulars	Capital Reserve	Securities Premium	Other Reserves - General Reserves	Retained Earnings	Debt instruments through Other Comprehensive Income	Equity Instruments through Other Comprehensive Income	Total
Balance at the beginning of the current reporting period	-	-	105,214	183,545	-	64,926	353,685
Profit for the year	-	-	-	(167,885)	1	218,565	50,680
Changes in accounting policy or prior period errors	-	-	-	-	i	-	-
Less: Adjustmnet on account of sale of associates	-	-	-	(14,633)	=	-	-
Restated balance at the beginning of the current reporting period	-	-	-	-	-	-	-
Total Comprehensive Income for the current year	-	-	-	(182,518)	-	218,565	36,047
Dividends	-	-	-	-	-	-	-
Transfer to retained earnings	-	-	-	230,090	-	(230,090)	-
Any other change (to be specified)	-	-	-	-	-	-	-
Balance at the end of the current reporting period	-	-	105,214	231,117	-	53,401	389,732

CIN: L51109WB1992PLC055082

Consolidated Statement of Changes in Equity for the year ended March, 31, 2024

(All Amounts are in Rs. Hundreds, unless otherwise stated)

Previous reporting period

		Reserves a	nd Surplus				
Particulars	Capital Reserve	Securities Premium	Other Reserves - General Reserves	Retained Earnings	Debt instruments through Other Comprehensive Income	Equity Instruments through Other Comprehensive Income	Total
Balance at the beginning of the previous reporting period	1	1	105,214	202,731	-	46,963	354,908
Profit for the year	-	-	-	(27,542)	-	26,319	(1,223)
Changes in accounting policy or prior period errors	-	-	-	-	-	-	-
Restated balance at the beginning of the previous reporting period	-	-	-	-	-	-	-
Total Comprehensive Income for the previous year	-	-	-	(27,542)	-	26,319	(1,223)
Dividends	I	-	-	-	-	-	-
Transfer to retained earnings	-	-	-	8,357	-	(8,357)	-
Any other change (to be specified)		ı	-	-	-	-	-
Balance at the end of the previous reporting period		-	105,214	183,546	-	64,925	353,685

As per our report of even date

For NKSJ & Associates

**Chartered Accountants** 

Firm Registration No. 329563E

CA Sneha Jain

Partner

M. No. 234454

UDIN: 24234454BKCISW2357

Kolkata

Dated the 30th May,2024.

For and on behalf of the Board

Suchita Chhawchharia
(DIN- 00044063)

Directors

Aritra Basu
(DIN- 06779222)

Shiv Shankar Sharma CFO

Radhika Mayaramka Company Secretary

# ADARSH MERCANTILE LIMITED

CIN: L51109WB1992PLC055082

Dated the 30th May, 2024.

CONSOLIDATED CASH FLOW STATEMENT FOR THE YEAR ENDED 31ST MARCH, 2024

	31st March, 2024	(in Rs. hundreds) 31st March, 2023
Cash flow from operating activities		
Profit before tax	(185,569)	(22,291)
Depreciation (Coix) (Incompany to the contract of the contract	2,362	4,699
(Gain)/loss on sale of Investments	(241,951)	(224
Rental Income	(2,298)	(3,090
Unrealised Profit/(Loss) on fair valuation of Investments	- (2.254)	(6,484
Dividend Income from Investments	(2,351)	(1,967
Interest Income on Deposits	(8,272) 23,505	(7,131
Interest Expenses Operating profit before working capital changes	(414,575)	23,730 (12,758
lovements in working capital :	(414,373)	(12,738
ecrease/(increase) in Inventories	35,281	5,359
ecrease/(increase) in Trade Receivables	(204,075)	(26,308
ecrease/(increase) in Loans & Advances	19,848	(1,202
ecrease/(increase) in Other Financial Assets	(234,655)	(1,700
ecrease/(increase) in Other Non Current Assets	2,693	(48
ecrease/(increase) in Other Current Assets	2,131	(1,671
crease/(decrease) in Trade Payables	(18,018)	25,125
ncrease/(decrease) in Other Financial Liabilities	(1,813)	8,916
crease/(decrease) in Other Current Liabilities	904	106
ash generated from / (used in) operations	(812,278)	(4,181
irect taxes paid (net of refunds)	(8,337)	(1,131
et Cash flow from / (used in) operating activities (A)	(820,615)	(5,312
et cash now from / (used in) operating activities (A)	(820,013)	(5,512
ash flow from investing activities		
iividend Income	2,351	1,967
ain/(loss) on sale of Investments	241,951	224
ental Income	2,298	3,090
iterest Income	8,272	7,100
nrealised Profit/(Loss) on fair valuation of Investments	-	6,484
ale/(Purchase) of Investments	818,241	11,720
ale/(Purchase) of Property	244,232	-
nvestment in Fixed Deposit with Banks		
let Cash flow from / (used in) investing activities (B)	1,317,346	30,585
Cash flow from financing activities		
roceeds/(Repayment) of Short term Borrowings	(365,250)	(2,000
nterest paid	(23,505)	(23,730
let Cash flow from / (used in) financing activities (C)	(388,755)	(25,730
ter cash now from y (used my maneing activities (c)	(333,733)	(23),30
let increase/(decrease) in cash and cash equivalents (A+B+C)	107,975	(457
ash and cash equivalents at the beginning of the year	2,032	2,489
ash and cash equivalents at the end of the year	110,007	2,032
omponents of cash and cash equivalents		
alances with Banks		
In Current Accounts	101,082	1,715
ash on hand	97_	317
otal cash and cash equivalents	101,179	2,032
us per our report of even date	For and on behalf of the Boar	rd
	. C. S.I.S. C.I Melian of the Dour	
or NKSJ & Associates		
hartered Accountants		]
rm Registration No. 329563E	Suchita Chhawchharia (DIN- 00044063)	}
		Directors
	Aritra Basu	J
	(DIN- 06779222)	
A Sneha Jain		
artner	Chin Chambar Char	CEO
1. No. 234454	Shiv Shankar Sharma	CFO
IDIN: 24234454BKCISW2357		
Colkata		

Radhika Mayaramka

Company Secretary

## 1. Significant Accounting Policies

### 1.1 Group Information

Adarsh Mercantile Limited ("the Company") is a Public Limited company incorporated and domiciled in India. It's shares are listed on Bombay Stock Exchange (BSE) of India. The Registered Office of the Company is located at 8A & 8B, Satyam Towers, 3, Alipore Road, Kolkata 700027, West Bengal. The Company is engaged in the business of trading of goods, trading and investment in shares and securities.

The Consolidated Financial Statements relate to Adarsh Mercantile Limited (the Company) and its associate. The details are as given below:

Name of Companies	Company of Incorporation/ Formation	% of Voting Power/Profit sharing as on 31.03.23	% of Voting Power/Profit sharing as on 31.03.22
<u>Associates</u>			
Avon Credit Pvt. Ltd.	India	24.82%	31.62%

# 1.2 Basis of preparation of Financial Statements

These Consolidated Financial Statements have been prepared in accordance with Ind AS notified under the Companies (Indian Accounting Standards) Rules, 2015 (as amended) read with Section 133 of the Companies Act, 2013 ("the Act").

The effect of amendments to the Ind AS 115 'Revenue from Contracts with Customers' and certain amendments to existing Ind AS as notified by Ministry of Corporate Affairs are applicable w.e.f. 1st April, 2018; wherever applicable have been given effect to, there being no effect of amendments to IND AS 115.

All the Indian Accounting Standards issued and notified by the Ministry of Corporate Affairs under the Companies (Indian Accounting Standards) Rules, 2015 (as amended) till the financial statements are authorized have been considered in preparing these financial statements.

The Consolidated financial statements have been prepared on accrual basis under the historical cost convention.

# **Principles of Consolidation**

The Consolidated financial statements comprise the financial statements of the Company and its associate. The Parent Company prepares and report its Consolidated financial statements in INR (Rs).

# Investments in Associate

(i)Associates are those enterprises in which the group has significant influence, but does not have control. Investment in associates are accounted for using the equity method and are initially recognised at cost, from the date significant influence commences until the date that significant influence ceases. Subsequent changes in the carrying value reflect the post-acquisition changes in the Group's share of net assets of the associate and impairment charges, if any.

(ii)On acquisition of the investment in an associate, any excess of the cost of the investment over the Group's share of the net fair value of the identifiable assets and liabilities of the investee is recognised as goodwill, which is included within the carrying amount of the investment. Any excess of the Group's share of the net fair value of the identifiable assets and liabilities over the cost of the investment, after reassessment, is recognised directly in equity as capital reserve in the period in which the investment is acquired.

(iii)Distributions received from an associate reduce the carrying amount of the investment. Unrealised gains on transactions between the group and its associate are eliminated to the extent of the group's interest in the associate. Unrealised losses are also eliminated unless the transactions provides evidence of an impairment of the assets transferred.

(iv)When the Group's share of losses exceeds the carrying value of the associate, the carrying value is reduced to nil and recognition of further losses is discontinued, except to the extent that the Group has incurred obiligations in respect of the associate.

# 1.3 Use of estimates and judgments

The preparation of the financial statements in conformity with IND AS requires management to make estimates, judgments and assumptions. These estimates, judgments and assumptions affect the application of accounting policies and the reported amounts of assets and liabilities, the disclosures of contingent assets and liabilities at the date of the financial statements and reported amounts of revenues and expenses during the period. Accounting estimates could change from period to period. Actual results could differ from those estimates. Appropriate changes in estimates are made as management becomes aware of changes in circumstances surrounding the estimates. Changes in estimates are reflected in the financial statements in the period in which changes are made and, if material, their effects are disclosed in the notes to the financial statements.

# ADARSH MERCANTILE LIMITED CIN: L51109WB1992PLC055082

Notes to the Consolidated Financial Statements for the year ended 31st March 2024

# 1.4 Property, Plant and Equipment

On date of transition, the company has adopted the optional exception in accordance with IND AS 101 to measure Property, Plant and Equipment (PPE) at fair value and assumption of the same as deemed cost. Property, plant and equipment are stated at cost of acquisition or deemed cost on the date of transition or construction and subsequent improvements thereto less accumulated depreciation and impairment losses, if any. Cost of acquisition includes inward freight, duties and taxes (net of Cenvat availed), dismantling cost and installation expenses etc incurred upto the installation of the assets. An item of PPE is derecognised upon disposal or when no future economic benefits are expected to arise from use. Gain or loss arising on disposal or retirement of an item of PPE is determined as the difference between the sale proceeds and the carrying amount of the asset and is recognised in the statement of Profit & Loss.

Depreciation is recognised on written down value basis over the estimated useful lives (or lease term, if shorter) in accordance with Schedule || of the Companies Act, 2013.

## 1.5 Intangible Assets

Intangible assets are stated at cost comprising of purchase price inclusive of duties and taxes (net of recoverable taxes) less accumulated amount of amortization and impairment losses.

# 1.6 Impairment of Non-financial Assets

Assets are tested for impairment whenever events or changes in circumstances indicate that the carrying amount may not be recoverable. An impairment loss is recognised for the amount by which the asset's carrying amount exceeds its recoverable amount. The recoverable amount is the higher on an asset's fair value less costs of disposal and value in use. For the purpose of assessing impairment, assets are grouped at the lowest levels for which there are separately identifiable cash flows which are largely independent of the cash flows from other assets or group of assets (cash-generating units). Non-financial assets that suffered an impairment are reviewed for possible reversal of the impairment at the end of each reporting period.

# 1.7 Financial Instruments

A financial instrument is any contract that gives rise to a financial asset of one entity and a financial liability or equity instrument of another entity.

### (i) Financial assets

### **Recognition and Initial Measurement:**

All financial assets are initially recognized when the company becomes a party to the contractual provisions of the instruments. A financial asset is initially measured at fair value plus, in the case of financial assets not recorded at fair value through profit or loss, transaction costs that are attributable to the acquisition of the financial asset.

### Classification and Subsequent Measurement:

For purposes of subsequent measurement, financial assets are classified in four categories:

- Measured at Amortized Cost:
- Measured at Fair Value Through Other Comprehensive Income (FVTOCI);
- Measured at Fair Value Through Profit or Loss (FVTPL);
- Equity Instruments measured at Fair Value Through Other Comprehensive Income (FVTOCI). Financial assets are not reclassified subsequent to their initial recognition, except if and in the period the Company changes its business model for managing financial assets.
- Measured at Amortized Cost: A debt instrument is measured at the amortized cost if both the following conditions are met:
- The asset is held within a business model whose objective is achieved by both collecting contractual cash flows; and
- The contractual terms of the financial asset give rise on specified dates to cash flows that are solely payments of principal and interest (SPPI) on the principal amount outstanding.

After initial measurement, such financial assets are subsequently measured at amortized cost using the effective interest rate (EIR) method.

- Measured at FVTOCI: A debt instrument is measured at the FVTOCI if both the following conditions are met:
- The objective of the business model is achieved by both collecting contractual cash flows and selling the financial assets; and
- The asset's contractual cash flows represent SPPI.

Debt instruments meeting these criteria are measured initially at fair value plus transaction costs. They are subsequently measured at fair value with any gains or losses arising on re-measurement recognized in other comprehensive income, except for impairment gains or losses and foreign exchange gains or losses. Interest calculated using the effective interest method is recognized in the statement of profit and loss in investment income.

• Measured at FVTPL: FVTPL is a residual category for debt instruments. Any debt instrument, which does not meet the criteria for categorization as at amortized cost or as FVTOCI, is classified as FVTPL. In addition, the company may elect to

designate a debt instrument, which otherwise meets amortized cost or FVTOCI criteria, as at FVTPL. Debt instruments included within the FVTPL category are measured at fair value with all changes recognized in the statement of profit and loss.

• Equity Instruments measured at FVTOCI: All equity investments in scope of Ind AS – 109 are measured at fair value. Equity instruments which are, held for trading are classified as at FVTPL. For all other equity instruments, the company may make an irrevocable election to present in other comprehensive income subsequent changes in the fair value. The company makes such election on an instrument by instrument basis. The classification is made on initial recognition and is irrevocable. In case the company decides to classify an equity instrument as at FVTOCI, then all fair value changes on the instrument, excluding dividends, are recognized in the OCI. There is no recycling of the amounts from OCI to P&L, even on sale of investment.

# Derecognition

The Company derecognizes a financial asset on trade date only when the contractual rights to the cash flows from the asset expire, or when it transfers the financial asset and substantially all the risks and rewards of ownership of the asset to another entity.

### **Impairment of Financial Assets**

The Company assesses on a forward looking basis the expected credit losses (ECL) in associates with its debt instruments carried at amortised cost and with the exposure arising from loan commitments and other financial assets. The company recognises a loss allowance for such losses at each reporting date.

The measurement of ECL reflects:

- An unbiased and probability-weighted amount that is determined by evaluating a range of possible outcomes;
- The time value of money; and
- Reasonable and supportable information that is available without undue cost or effort at the reporting date about past events, current conditions and forecast of future economic conditions.

The measurement of the ECL allowance is an area that requires the use of complex models and significant assumptions about future economic conditions and credit behaviour (e.g. the likelihood of customer defaulting and the resulting losses).

# Write-off policy

The Company writes off financial assets, in whole or part, when it has exhausted all practical recovery efforts and has conducted there is no reasonable expectation of recovery.

# (ii) Financial Liabilities

# **Recognition and Initial Measurement:**

Financial liabilities are classified, at initial recognition, as at fair value through profit or loss, loans and borrowings or payables, as appropriate. All financial liabilities are recognized initially at fair value and, in the case of loans and borrowings and payables, net of directly attributable transaction costs.

# **Subsequent Measurement:**

Financial liabilities are measured subsequently at amortized cost or FVTPL. A financial liability is classified as FVTPL if it is classified as held-for-trading, or it is a derivative or it is designated as such on initial recognition. Financial liabilities at FVTPL are measured at fair value and net gains and losses, including any interest expense, are recognized in statement of profit or loss. Other financial liabilities are subsequently measured at amortized cost using the effective interest rate method. Interest expense and foreign exchange gains and losses are recognized in statement of profit or loss. Any gain or loss on derecognition is also recognized in statement of profit or loss.

# Derecognition

A financial liability is derecognized when the obligation under the liability is discharged or cancelled or expires.

# Offsetting financial instruments

Financial assets and liabilities are offset and the net amount reported in the balance sheet when there is a legally enforceable right to offset the recognized amounts and there is an intention to settle on a net basis or realize the asset and settle the liability simultaneously. The legally enforceable right must not be contingent on future events and must be enforceable in the normal course of business and in the event of default, insolvency or bankruptcy of the counterparty.

### 1.8 Inventories

Stock in trade is measured at Fair Value as per IND AS.

# 1.9 Revenue Recognition

Revenue is measured at fair value of the consideration received or receivable. Revenue is recognised when (or as) the Companies satisfy a performance obligation by transferring a promised goods or service to a customer.

### (i) Interest Income

Interest income is recognised using the effective interest rate

## (ii) Dividend Income

Dividend income is recognised when the right to receive payment is established.

### (iii) Income from investment

Profit / (loss) earned from sale of securities is recognised on trade date basis. The cost of securities is computed based on FIFO basis.

(iv) All other income are accounted for on accrual basis unless otherwise specified

# 1.10 Provisions, Contingent Liabilities and Contingent Assets, legal or constructive

- (i) Provisions are recognised when there is a present obligation as a result of a past event and it is probable that an outflow of resources embodying economic benefits will be required to settle the obligation and there is a reliable estimate of the amount of the obligation. Provisions are measured at the present value of management's best estimate of the expenditure required to settle the present obligation at the end of the reporting period. The discount rate used to determine the present value is a pretax rate that reflects current market assessments of the time value of money and the risk specific to the liability. The increase in the provision due to the passage of time is recognised as interest expense.
- (ii) A disclosure for contingent liabilities is made when there is a possible obligation arising from past events, the existence of which will be confirmed only by the occurrence or non-occurrence of one or more uncertain future events not wholly within the control of the Company or a present obligation that arises from past events where it is either not probable that an outflow of resources will be required to settle or a reliable estimate of the amount cannot be made. When there is a possible obligation or a present obligation and the likelihood of outflow of resources is remote, no provision or disclosure for contingent liability is made.
- (iii) Contingent Assets are not recognised but are disclosed when an inflow of economic benefits is probable.

# 1.11 Employee Benefits

- (i) Short term Employee benefits are accrued in the year services are rendered by the employees.
- (ii) Contribution to defined contribution plans such as Provident Fund etc. is being made in accordance with the statute and are recognized as and when incurred. Contribution to defined benefit plans consisting of contribution to gratuity are determined at close of the year at present value of the amount payable using actuarial valuation techniques. Actuarial gain and losses arising from experience adjustments and changes in actuarial assumptions are recognized in other comprehensive income. Other costs recognised in the Statement of Profit or Loss.
- (iii) Other long term employee benefits consisting of Leave encashment are determined at close of the year at present value of the amount payable using actuarial valuation techniques. The changes in the amount payable including actuarial gain or loss are recognised in the Statement of Profit or Loss.

# 1.12 Taxes on Income

Income Tax expenses comprise current tax and deferred tax charge or credit.

# (i) Current Tax

Current tax is measured on the basis of estimated taxable income for the current accounting period in accordance with the applicable tax rates and the provisions of the Income Tax Act, 1961 and other applicable tax laws.

# (ii) Deferred Tax

Deferred Tax assets and liabilities is measured at the tax rates that are expected to apply to the period when the asset is

# ADARSH MERCANTILE LIMITED CIN: 151109WB1992PI C055082

# Notes to the Consolidated Financial Statements for the year ended 31st March 2024

realized or the liability is settled based on tax rates (and tax laws) that have been enacted or substantively enacted by the end of the reporting period.

Deferred tax is recognized in respect of temporary differences between the carrying amounts of assets and liabilities for financial reporting purposes and the corresponding amounts used for taxation purposes (i.e., tax base). Deferred tax is also recognized for carry forward of unused tax losses and unused tax credits.

Deferred tax assets are recognized to the extent that it is probable that taxable profit will be available against which the deductible temporary differences, and the carry forward of unused tax credits and unused tax losses can be utilized.

The carrying amount of deferred tax assets is reviewed at the end of each reporting period. The Company reduces the carrying amount of a deferred tax asset to the extent that it is no longer probable that sufficient taxable profit will be available to allow the benefit of part or that entire deferred tax asset to be utilized. Any such reduction is reversed to the extent that it becomes probable that sufficient taxable profit will be available.

Deferred tax relating to items recognized outside the Statement of Profit and Loss is recognized either in other comprehensive income or in equity.

Deferred tax assets and liabilities are offset when there is a legally enforceable right to set off current tax assets against current tax liabilities and when they relate to income taxes levied by the same taxation authority and the Company intends to settle its current tax assets and liabilities on a net basis.

## 1.13 Investment Property

### Recognition

Investment property shall be recognised as an asset when, and only when: (a) it is probable that the future economic benefits that are associated with the investment property will flow to the entity; and (b) the cost of the investment property can be measured reliably.

Depreciation on Investment Property is provided under the straight line method on the rates as per the useful life prescribed as per Schedule II of the Companies Act, 2013.

# Measurement at recognition

An investment property shall be measured initially at its cost. Transaction costs shall be included in the initial measurement. The cost of a purchased investment property comprises its purchase price and any directly attributable expenditure. Directly attributable expenditure includes, for example, professional fees for legal services, property transfer taxes and other transaction costs.

# Measurement after recognition

After initial recognition, an entity shall measure all of its investment properties in accordance with Ind AS 16's requirements for cost model, other than those that meet the criteria to be classified as held for sale (or are included in a disposal group that is classified as held for sale) in accordance with Ind AS 105, Non-current Assets Held for Sale and Discontinued Operations.

# Transfers

An entity shall transfer a property to, or from, investment property when, and only when, there is a change in use. A change in use occurs when the property meets, or ceases to meet, the definition of investment property and there is evidence of the

change in use. In isolation, a change in management's intentions for the use of a property does not provide evidence of a change in use.

### Disposals

An investment property shall be derecognised (eliminated from the balance sheet) on disposal or when the investment property is permanently withdrawn from use and no future economic benefits are expected from its disposal. Gains or losses arising from the retirement or disposal of investment property shall be determined as the difference between the net disposal proceeds and the carrying amount of the asset and shall be recognised in profit or loss in the period of the retirement or disposal.

# 1.14 Statement of Cash Flows

Cash flows are reported using the indirect method, whereby profit for the year is adjusted for the effects of transactions of a non-cash nature, any deferrals or accruals of past or future operating cash receipts or payments and item of income or expenses associated with investing or financing cash flows. The cash flows from operating, investing and financing activities of the Company are segregated. The Company considers all highly liquid investments that are readily convertible to known amounts of cash to be cash equivalents.

# 1.15 Earnings per Share

Basic Earnings per share (EPS) amounts are calculated by dividing the profit for the year attributable to equity holders by the weighted average number of equity shares outstanding during the year. Diluted EPS amounts are calculated by dividing the profit attributable to equity holders adjusted for the effects of potential equity shares by the weighted average number of equity shares outstanding during the year plus the weighted average number of equity shares that would be issued on conversion of all the dilutive potential equity shares into equity shares.

# 1.16 Critical estimates and judgements

The Company makes estimates and assumptions that affect the amounts recognised in the Standalone Ind AS financial statements, and the carrying amounts of assets and liabilities within the next financial year. Estimates and judgements are continually evaluated and are based on management's experience and other factors, including expectations of future events that are believed to be reasonable under the circumstances. Management also makes certain judgements, apart from those involving estimations, in the process of applying the accounting policies. Judgements that have most significant effect on the amount recognised in the Standalone Ind AS financial statements and estimates that can cause a significant adjustment to the carrying amount of assets and liabilities within the next financial year include the following:

# Estimation of fair value of unlisted investment

The fair value of financial instrument that are not traded in an active market is determined using valuation techniques. The Company uses its judgement to select a variety of methods and make assumptions that are mainly based on market conditions existing at the end of each reporting period and also for, details of key assumptions used and the impact of changes to these assumptions.

# **Current Tax**

Current tax is measured on the basis of estimated taxable income for the current accounting period in accordance with the applicable tax rates and the provisions of the Income Tax Act, 1961.

# **Deferred Tax**

The recognition of deferred tax assets is based upon whether it is more likely than not that sufficient and suitable taxable profits will be available in the future against which the reversal of temporary differences can be deducted. To determine the future taxable profits, reference is made to the latest available profit forecasts. Where the temporary differences are related to losses, relevant tax law is considered to determine the availability of the losses to offset against the future taxable profits. Recognition therefore involves judgement regarding the future financial performance of the Company.

# **Provisions and Contingencies**

Provisions and contingencies are based on Management's best estimate of the liabilities based on the facts known at the balance sheet date.

	As a		As 31 Marci	
nvestment Property	Commercial Shop	Residential Flat	Commercial Shop	Residential Fla
Gross Carrying amount  Deemed Cost	147 521	110 201	147 531	119,30
Additions	147,521	119,301	147,521	119,30
Disposal and Transfer	147,521	119,301		
Closing Gross Carrying amount Accumulated Depreciation	6,659	13,569	147,521 <b>3,975</b>	119,30 <b>11,5</b> 5
Depreciation during the year	864	1,498	2,684	2,01
Impairment during the year Disposal and Transfer	(7,523)	(15,067)		
Closing accumulated depreciation / Impairment	(7,323)	(15,667)	6,659	13,56
Net carrying amount	-	-	140,861	105,73
Notes:-				
he amounts recognised in profit or loss for: i) rental income from investment property	_	2,298	_	3,09
ii) direct operating expenses (including repairs and maintenance) arising from nvestment property that generated rental income during the period	-	466	-	25,65
ii) direct operating expenses (including repairs and maintenance) arising from westment property that did not generate rental income during the period	810	-	1,946	-
	31 Mard	h 2024	31 Marc	h 2022
Non- Current Financial Assets	Qty. (nos.)	Amount	Qty. (nos.)	Amount
i) Investments nvestments fair value through Other Comprehensive Income				
a. Equity Shares (Quoted) Ashiana Housing Ltd.	_	_	34,000	57,61
Asian Paints Ltd	-	-	400	11,04
Bharat Electronics Ltd	-	-	1,000 31,500	97 29,01
Jupiter Wagons Limited (formerly known as Commercial Engg & Body Builders Co Ltd) HDFC Bank Ltd.	-	-	31,500 750	29,01 12,06
HEG Ltd	-	-	140	1,28
Hindusthan Unilever Ltd AGI Greenpac Ltd (formerly known as HSIL Ltd)	-	-	5 500	12 1,61
Infosys Ltd	-	-	10	1,01
Intrasoft Technologies Ltd.	-	-	5,947	5,85
ITC Ltd. (FV Rs 1) Jaiprakash Associates Ltd	-	-	5,185 7,500	19,88 52
Jubiliant Pharmova Ltd	-	-	100	38
Kotak Mahindra Bank Ltd	=	=	250	4,33
LTIMindtree Limited (formerly known as L & T Infotech Ltd) Max Financial Service Ltd	-	-	100 5	4,75
Dalmia Bharat Ltd (formerly known as Odisha Cement Ltd)	-	-	100	1,96
Padmini Technologies Ltd. RPSG Ventures Ltd	-	-	13,000	-
Sancia Global Infraprojects Ltd.	-	_	500	
Solara Active Pharma Sciences Ltd	-	-	83	27
State Bank of India Talwalkars Healthclubs Ltd	-	-	300 1,000	1,57 1
Talwarkars Better Value Fitness Ltd	-	-	2,000	2
TATA Chemicals Ltd	-	-	200	1,94
TATA Communication Ltd TATA Steel Ltd	-	-	50 200	62 20
United Breweries Ltd. (FV Rs 1)	-		1,450	20,66
<u>nvestments fair value as Deemed Cost</u> b. Equity Shares (Unquoted)				176,93
Associates Avon Credit Pvt. Ltd.				
(i) Cost of Investment (excluding Rs 3,88,432 (PY Rs 8,14,413) of Capital Reserve on	12,000	1,500	15,290	3,14
onsolidation) ii)Share of Post Acquisition Profit (Net of Losses) upto 31.03.2024		102,091		68,00
njonale of Post Acquisition Front (rect of cosses) upto 51.05.2024		103,591		71,15
Others BCCO Holdings Pvt. Ltd.			20,000	9,50
Bliss Tie-up Pvt. Ltd.	-	-	7,250	1,93
Electrosteel Steels Ltd.	1,750	543	1,750	54
Tulip Telecom Ltd. (FV Rs 2)^  Company is under liquidation process	-	104,134	300	83,14
Company is under inquidation process	31 Marc	h 2024	31 Marc	h 2023
	Qty.	Amount	Qty.	Amount
c. Preference Shares (Unquoted) Ambicon Ventures Pvt Ltd	-		3,100	310,00
nvestments Fair Value through Profit & loss				310,00
<b>d. Mutual Funds (Unquoted)</b> ABSL Corporate Bond Fund -Growth- Regular Plan	-	_	25,198	23,78
Axis Bluechip Fund-Reg-Gr	-	-	2,811	1,16
Nippon MF CPSE ETF (RGESS) Growth  ABSL Crisil IBY AAA Jun 2023 Index Funds Reg. Gr	-	-	6,500 48,021	2,57 5,04
ABSL Crisil IBX AAA Jun 2023 Index Fund- Reg- Gr ABSL Short Term Fund-Reg-Gr	-	-	48,021 14,256	5,0 <sup>2</sup> 5,71
HDFC Short Term Debt Fund-Reg-Gr	-	-	16,965	4,55
ICICI Prudential Equity Savings Fund-Reg-Gr	-	-	24,509	4,45
ICICI Prudential Short Term Fund (Growth) Nippon India Banking & PSU Debt Fund (Growth)	-	-	75,277 66,239	38,03 11,59
Nippon India Short Term Fund (Growth)	-		25,183	11,17
		104,134		108,09 678,18
Total (i)				
Total (i) Aggregate Amount of				
Aggregate Amount of Quoted investments		-		176,93
Aggregate Amount of		104,134 104,134		176,9 501,2 <b>678,1</b>

Investments measured through FVTPL Investments measured through FVTOCI Investments measured as deemed cost		- - 104,134		108,096 176,939 393,145
			As at 31 March, 2024	As at 31 March, 2023
ii) <u>Loans</u> Unsecured, Considered good)				
Loans & Advances - related parties Capital Replacement Fund			28,000	28,000 50
capital Replacement Fund			28,000	28,050
	31 Marc	ch 2024	31 March	
urrent Financial Assets	Qty. (nos.)	Amount	Qty. (nos.)	Amount
i) Inventory (fair value through profit & loss)				
. Equity Shares (Quoted) EESC Ltd.			8,500	5,655
PSG Ventures Ltd (earlier known as CESC Ventures Ltd)	114	709	100	364
nterworld Digital Ltd Ontrack Systems Ltd	-	-	5,000 2,416	13 36
latinum Corporation Ltd Leliance Industries Ltd*		-	1,000 1,235	1 28,788
pencer's Retail Ltd			2,085	1,079
. Equity Shares (Unquoted)				
Geekay Wires Pvt Ltd M Dyechem Ltd	-	-	6,000 60	50 4
		709	00	35,989
1225 shares are Pledged/Unconfirmed Pledge				
(ii) Investments in Mutual Funds nvestments (fair value through profit & loss)				
CICI Prudential Ultra Short Term Fund-Growth	-		136,449.531	32,219
				32,219
Aggregate Amount of Quoted Investments		709		35,935
Unquoted Investments				32,273
		709		68,208
Investments measured through FVTPL		709		68,208
			As at	As at
(iii) Trade Receivables			31 March, 2024	31 March, 2023
Insecured, considered good  Due for less than six months			230,383	26,308
			230,383	26,308
or reporting period ended 31st March 2024				
Particulars	Outstanding for follo Less than 6 months		ue date of payments # 1-2 years	More than 3 years
Undisputed trade receivables - considered good	222,921	-	7,462	
Undisputed trade receivables- considered doubtful Disputed trade receivables- considered good	-	-	-	-
isputed trade receivables- considered doubtful	-	-	-	-
where no due of payment is specified- date of transaction is to be considered				
or reporting period ended 31st March 2023 Particulars	Clubeton &	ne for following posi-	nds from dua data of	ments#
	Less than 6 months	6 months -1 year	ods from due date of pay 1-2 years	ments # More than 3 years
Undisputed trade receivables- considered good  Undisputed trade receivables- considered doubtful	26,308	-	-	-
Disputed trade receivables- considered good	-	-	-	-
Disputed trade receivables- considered doubtful where no due of payment is specified- date of transaction is to be considered	-	-		-
			As at31 March, 2024	As at 31 March, 2023
(iv) Cash and Cash Equivalents lalances with banks in Current Accounts			101,082	1,716
ash on hand			101,179	2,032
v) Loans			101,173	2,032
<u>Unsecured, Considered good)</u> oans & Advances - other parties			58,895	45,871
oans & Advances - related parties			13,080	45,903 91,774
			,2,5,3	
or reporting period ended 31st March 2024		or advance in the	Percentage to the	
Type of Borrower	nature of loan		Advances in the n	
Directors		-		-
MPs elated Parties		13,080		18.17
		or advance in the	Percentage to the	
	Amount of loan of		Advances in the n	arure of loans
or reporting period ended 31st March 2023 Type of Borrower	Amount of loan on nature of loan			-
or reporting period ended 31st March 2023  Type of Borrower  Promoters  Directors				-
or reporting period ended 31st March 2023  Type of Borrower  romoters  irrectors  MPs		outstanding -		-
or reporting period ended 31st March 2023 Type of Borrower Promoters Directors (MPs		n outstanding - - -	As at	-
or reporting period ended 31st March 2023  Type of Borrower  Promoters  Directors  (MPS  Related Parties		n outstanding - - -		- - - 50.02
or reporting period ended 31st March 2023  Type of Borrower  Fromoters  Directors  IMPS		n outstanding - - -	As at	50.02  As at 31 March, 2023
r reporting period ended 31st March 2023  Type of Borrower romoters rectors MPs elated Parties		n outstanding - - -	As at 31 March, 2024	50.02 As at 31 March, 2023
Type of Borrower  Type of Borrower  promoters rectors APs lated Parties  rrent Tax Assets (net) vances tax and TDS (Net of provisions)		n outstanding - - -	As at	50.02 As at 31 March, 2023 3,524 3,524
Type of Borrower  Type of Borrower  omoters rectors APs lated Parties  rrent Tax Assets (net) vances tax and TDS (Net of provisions)		n outstanding - - -	As at	50.02  As at 31 March, 2023

### As at As at 31 March, 2024 31 March, 2023 7 Equity Share Capital Capital Structure Authorised 40,00,000 Equity Shares of Rs. 10/- each 400,000 400,000 (Previous year - 40,00,000 Equity Shares of Rs. 10/- each) 400,000 400,000 Issued, Subscribed and Fully Paid Up 36,75,000 Equity Shares of Rs. 10/- each 367,500 367,500 (Previous year - 36,75,000 Equity Shares of Rs. 10/- each) 367,500 367,500 Share Capital Reconciliation Equity Shares 31 March 2024 31 March 2023 Amount 367,500 Amount Nos Balance at the beginning of the current reporting period 3,675,000 3,675,000 Additions during the year Balance at the end of the current reporting period 3,675,000 367,500 3,675,000 367,500 c) Particulars of Equity Shareholders holding more than 5% Shares at Balance Sheet date

	31 March 2024		31 March	2023
	Nos.	% holding	Nos.	% holding
Avon Credit Private Limited	1,493,130	40.63%	1,493,130	40.63%
Winy Commercial & Fiscal Services Limited	315,000	8.57%	315,000	8.57%
Kshitiz Chhawchharia as the karta of Kshitiz Chhawchharia HUF	354,650	9.65%	354,650	9.65%
Ashish Chhawchharia as the karta of Ashish Chhawchharia HUF	351,643	9.57%	351,643	9.57%
Sushil Kumar Chhawchharia as the karta of Sushil Kumar Chhawchharia HUF	273,355	7.44%	273,355	7.44%

The above shareholding represents both legal and beneficial ownership of shares.

Terms of issue of equity shares
The Company has only one class of shares referred to as equity shares having a par value of Rs 10. Each holder of equity share is entitled to one vote per share. In the event of liquidation, the equity shareholders are eligible to receive the remaining assets of the Company, after distribution of all preferential amount, in proportion to their shareholding.

- e) No shares have been reserved for issue under options and contracts / commitments for the sale of shares/disinvestment as at the Balance Sheet date.
- f) The Company has not allotted any shares as fully paid up pursuant to contract(s) without payment being received in cash or by way of fully paid bonus shares nor has bought back any shares during the period of five years immediately preceding the date at which the Balance Sheet is prepared.
- g) No convertible securities have been issued by the Company during the year.
- h) No calls are unpaid by any Director and Officer of the Company during the year.
- i) The Company has not forfeited any shares.

### Shareholding of Promoters

Promoter's name	No. of Shares as on 31.03.2024	% of total shares	No. of Shares as on 31.03.2023	% of total shares	% change during the year
Sushil Kumar Chhawchharia HUF	273355	7.44%	273355	7.44%	-
Ashish Chhawchharia	138375	3.77%	138375	3.77%	-
Ashish Chhawchharia HUF	35 1643	9.57%	351643	9.57%	-
Kshitiz Chhawchharia	140000	3.81%	140000	3.81%	
Kshitiz Chhawchharia HUF	354650	9.65%	354650	9.65%	-
Avon Credit Private Limited	1493130	40.63%	1493130	40.63%	

8 Other Equity	As at <u>31 March, 2024</u>	As at 31 March, 2023
(i) General Reserve Balance b/f	2,450	2,450
(ii) General Reserve on Amalgamation Balance b/f	102,764	102,764
(iii) Retained Earnings Balance at the beginning of the year Add: Profit for the year Add: Transfer from OCI Less: Adjustmnet on account of sale of associates	183,545 (167,885) 230,090 14,633	202,731 (27,542) 8,357
Balance at the end of the year	231,117	183,545
(iv) Other Comprehensive Income Balance at the beginning of the year Add: Investments carried at FVTOCI Less: Transfer to retained earnings Equity instrument through other comprehensive income	64,926 218,565 230,090 53,401	46,963 26,319 8,357 64,926
Total	389,732	353,685

# Description of nature and purpose of each reserve

General Reserve and General Reserve on Amalgamation

General Reserve is created from time to time by way of transfer of profits from retained earnings for appropriation purposes. On amalgamation, earlier done, the amalgamating company reserve was tranferred as it is.

# **Retained Earning**

Created out of accretion of profits.

# Other Comprehensive Income

The Company has elected to recognise changes in the fair value of certain investment in equity securities in other comprehensive income. These changes are accumulated within the FVTOCI equity investments reserve within equity. The Company transfers amounts from this reserve to retained earning when the securities are derecognised.

Deferred taxes			As at 31 March, 2024	As at 31 March, 2023	•
Deferred tax liability:					
Fair valuation on investments carried at fair value through OCI			-	6,589	
Fair valuation on investments carried at fair value through PL Others		,		12,106	·
Total deferred tax liabilities				18,695	
Deferred tax assets: Others					
Total deferred tax assets			<u>.</u>	-	•
Deferred tax liabilities (net)				18,695	
Movement in deferred tax liabilities for year ended 31 March 2023:					
Particulars	As at 31 March 2022	Recognised in Statement of Profit or Loss	Recognised in Other comprehensive Income	Reclassified to Statement of Profir or Loss	As at 31 March 202
Deferred tax liabilities for taxable temporary differences on: Fair valuation on investments carried at fair value through OCI Fair valuation on investments carried at fair value through PL	4,585 12,106	-	2,003	-	6,5 12,1
Others					-
Total	16,691		2,003		18,6
Deferred tax assets for deductible temporary differences on:  Provision for impairment allowance	-	-	-	=	-
Total		-	-	-	-
Deferred tax liabilities (net)	16,691		2,003	-	18,6
Movement in deferred tax liabilities for year ended 31 March 2024:					
Particulars	As at 31 March 2023	Recognised in Statement of Profit or Loss	Recognised in Other comprehensive Income	Reclassified to Statement of Profir or Loss	As at 31 March 202
Deferred tax liabilities for taxable temporary differences on: Fair valuation on investments carried at fair value through OCI	6,589	-	(6,589)	-	-
Fair valuation on investments carried at fair value through PL Others	12,106	(12,106)	-	-	-
Total	18,695	(12,106)	(6,589)	-	
Deferred tax assets for deductible temporary differences on:					
		_		_	
Others Total				-	
		(12,106)		tax liabilities and w	- - rhere the deferr
Total  Deferred tax liabilities (net)  Note:  Deferred tax assets and deferred tax liabilities have been offset wherever the Company	has a legally enforceable righ			-	- where the defer
Total  Deferred tax liabilities (net)  Note:  Deferred tax assets and deferred tax liabilities have been offset wherever the Company tax assets and deferred tax liabilities relate to income taxes levied by the same taxation.	has a legally enforceable righ		assets against current	tax liabilities and w	there the defer
Deferred tax liabilities (net)  Note: Deferred tax assets and deferred tax liabilities have been offset wherever the Company tax assets and deferred tax liabilities relate to income taxes levied by the same taxation:  CURRENT FINANCIAL LIABILITIES (i) Borrowings Loans repayable on demand - from other parties (unsecured) Amortised cost	has a legally enforceable righ		assets against current	tax liabilities and w	there the defer
Total  Deferred tax liabilities (net)  Note: Deferred tax assets and deferred tax liabilities have been offset wherever the Company tax assets and deferred tax liabilities relate to income taxes levied by the same taxation:  CURRENT FINANCIAL LIABILTIES (i) Borrowings Loans repayable on demand - from other parties (unsecured) Amortised cost At Fair Vaue Through Other Comprehensive Income At Fair Value Through profit or loss	has a legally enforceable righ		assets against current	tax liabilities and w	where the defer
Total  Deferred tax liabilities (net)  Note:  Deferred tax assets and deferred tax liabilities have been offset wherever the Company tax assets and deferred tax liabilities relate to income taxes levied by the same taxation:  CURRENT FINANCIAL LIABILITIES  (i) Borrowings  Loans repayable on demand - from other parties (unsecured)  Amortised cost  At Fair Vaue Through Other Comprehensive Income	has a legally enforceable righ		assets against current	tax liabilities and w As at 31 March, 2023	rhere the defer
Deferred tax liabilities (net)  Note: Deferred tax assets and deferred tax liabilities have been offset wherever the Company tax assets and deferred tax liabilities relate to income taxes levied by the same taxation:  CURRENT FINANCIAL LIABILITIES (i) Borrowings Loans repayable on demand - from other parties (unsecured) Amortised cost At Fair Value Through Other Comprehensive Income At Fair Value Through profit or loss At Fair Value Designated at fair value through profit or loss Total	has a legally enforceable righ		As at  31 March, 2024	As at 31 March, 2023	where the defer
Total  Deferred tax liabilities (net)  Note: Deferred tax assets and deferred tax liabilities have been offset wherever the Company tax assets and deferred tax liabilities relate to income taxes levied by the same taxation:  CURRENT FINANCIAL LIABILITIES (i) Borrowings Loans repayable on demand - from other parties (unsecured) Amortised cost At Fair Vaue Through Other Comprehensive income At Fair Value Through profit or loss At Fair Value Designated at fair value through profit or loss Total  (ii) Trade Payables (A) Total outstanding dues of micro enterprise and small enterprises	has a legally enforceable righ		As at  31 March, 2024	As at 31 March, 2023	there the defer
Deferred tax liabilities (net)  Note: Deferred tax sasets and deferred tax liabilities have been offset wherever the Company tax assets and deferred tax liabilities relate to income taxes levied by the same taxation:  CURRENT FINANCIAL LIABILITIES (i) Borrowings Loans repayable on demand - from other parties (unsecured) Amortised cost At Fair Vaue Through Other Comprehensive Income At Fair Value Through profit or loss At Fair Value Designated at fair value through profit or loss Total  (ii) Trade Payables	has a legally enforceable righ		As at 31 March, 2024  7,107	As at 31 March, 2023 - 365,250 - 25,125	where the defer
Total  Deferred tax liabilities (net)  Note: Deferred tax assets and deferred tax liabilities have been offset wherever the Company tax assets and deferred tax liabilities relate to income taxes levied by the same taxation:  Deferred tax assets and deferred tax liabilities relate to income taxes levied by the same taxation:  Deferred tax assets and deferred tax liabilities relate to income taxes levied by the same taxation:  Deferred tax assets and deferred tax liabilities relate to income taxes levied by the same taxation:  Deferred tax assets and taxes levied by the same taxation:  Deferred tax liabilities relate to income taxes levied by the same taxation:  Deferred tax liabilities not taxes levied by the same taxation:  Deferred tax liabilities (net)  Deferred tax liabilities not levied by the same taxation:  Deferred tax liabilities not levied by the same taxation:  Deferred tax liabilities not levied by the same taxation:  Deferred tax liabilities not levied by the same taxation:  Deferred tax liabilities not levied by the same taxation:  Deferred tax liabilities not levied by the same taxation:  Deferred tax liabilities not levied by the same taxation:  Deferred tax liabilities not levied by the same taxation:  Deferred tax liabilities not levied by the same taxation:  Deferred tax assets and deferred tax liabilities not levied by the same taxation:  Deferred tax assets and levied by the same taxation:  Deferred tax assets and levied by the same taxation:  Deferred tax assets and levied by the same taxation:  Deferred tax assets and levied by the same taxation:  Deferred tax assets and levied by the same taxation:  Deferred tax assets and levied by the same taxation:  Deferred tax assets and levied by the same taxation:  Deferred tax assets and levied by the same taxation:  Deferred tax assets and levied by the same taxation:  Deferred tax assets and levied by the same taxation:  Deferred tax assets and levied by the same taxation:  Deferred tax assets and levied by the same taxation:  Deferred tax asset	has a legally enforceable righ		As at 31 March, 2024	As at 31 March, 2023	where the defer
Deferred tax liabilities (net)  Note: Deferred tax sasets and deferred tax liabilities have been offset wherever the Company tax assets and deferred tax liabilities relate to income taxes levied by the same taxation:  Deferred tax assets and deferred tax liabilities relate to income taxes levied by the same taxation:  Deferred tax assets and deferred tax liabilities relate to income taxes levied by the same taxation:  Deferred tax assets and deferred tax liabilities relate to income taxes levied by the same taxation:  Deferred tax assets and textures  Deferred tax liabilities relate to income taxes levied by the same taxation:  At Fair Value Through Other Comprehensive income  At Fair Value Through profit or loss  Total  Deferred tax liabilities (net)  Def	y has a legally enforceable righ authority.	t to set off current tax	As at 31 March, 2024  7,107	As at 31 March, 2023 - 365,250 - 25,125 - 25,125	
Deferred tax liabilities (net)  Note: Deferred tax assets and deferred tax liabilities have been offset wherever the Company tax assets and deferred tax liabilities relate to income taxes levied by the same taxation:  O CURRENT FINANCIAL LIABILITIES (i) Borrowings Loans repayable on demand - from other parties (unsecured) Amortised cost At Fair Value Through Other Comprehensive Income At Fair Value Through profit or loss At Fair Value Designated at fair value through profit or loss Total  (ii) Trade Payables (A) Total outstanding dues of micro enterprise and small enterprises (3) Total outstanding dues of creditors other than micro enterprises and small enterprises	y has a legally enforceable righ authority.	t to set off current tax	As at 31 March, 2024	As at 31 March, 2023 - 365,250 - 25,125 - 25,125	
Deferred tax liabilities (net)  Note: Deferred tax assets and deferred tax liabilities have been offset wherever the Company tax assets and deferred tax liabilities relate to income taxes levied by the same taxation:  CURRENT FINANCIAL LIABILITIES (i) Borrowings Loans repayable on demand - from other parties (unsecured) Amortised cost At Fair Vaue Through Other Comprehensive income At Fair Value Through profit or loss At Fair Value Designated at fair value through profit or loss Total  (ii) Trade Payables (A) Total outstanding dues of micro enterprise and small enterprises (B) Total outstanding dues of creditors other than micro enterprises and small enterprises  For the reporting period ended 31st March 2024 Particulars	y has a legally enforceable righ authority. Outstandir Less than 6 months	t to set off current tax ing for following period 6 months -1 year	As at 31 March, 2024	As at 31 March, 2023 - 365,250 - 25,125 25,125	то
Deferred tax liabilities (net)  Note: Deferred tax assets and deferred tax liabilities have been offset wherever the Company tax assets and deferred tax liabilities relate to income taxes levied by the same taxation of the company tax assets and deferred tax liabilities relate to income taxes levied by the same taxation of the company tax assets and deferred tax liabilities relate to income taxes levied by the same taxation of the company tax assets and deferred tax liabilities relate to income taxes levied by the same taxation of the company tax repayable on demand - from other parties (unsecured)  Amortised cost At Fair Value Through Other Comprehensive income At Fair Value Drough profit or loss At Fair Value Designated at fair value through profit or loss Total  (ii) Trade Payables (A) Total outstanding dues of micro enterprise and small enterprises (B) Total outstanding dues of creditors other than micro enterprises and small enterprises	y has a legally enforceable righ authority. Outstandir Less than 6 months	t to set off current tax	As at 31 March, 2024  7,107 7,107  Is from due date of par 1-2 years	As at 31 March, 2023 - 365,250 - 25,125 25,125	то
Deferred tax liabilities (net)  Note: Deferred tax assets and deferred tax liabilities have been offset wherever the Company tax assets and deferred tax liabilities relate to income taxes levied by the same taxation:  O CURRENT FINANCIAL LIABILITIES (i) Borrowings Loans repayable on demand - from other parties (unsecured) Amortised cost At Fair Value Through Other Comprehensive Income At Fair Value Through profit or loss At Fair Value Designated at fair value through profit or loss Total  (iii) Trade Payables (A) Total outstanding dues of micro enterprise and small enterprises (3) Total outstanding dues of creditors other than micro enterprises and small enterprises  For the reporting period ended 31st March 2024 Particulars  MSME Others Disputed- MSME	y has a legally enforceable righ authority. Outstandir Less than 6 months	t to set off current tax ing for following period 6 months -1 year	As at 31 March, 2024	As at 31 March, 2023 - 365,250 - 25,125 25,125	то
Total  Deferred tax liabilities (net)  Note: Deferred tax assets and deferred tax liabilities have been offset wherever the Company tax assets and deferred tax liabilities relate to income taxes levied by the same taxation:  CURRENT FINANCIAL LIABILITES (i) Borrowings Loans repayable on demand - from other parties (unsecured)  Amortised cost At Fair Vaue Through Other Comprehensive income At Fair Value Through profit or loss At Fair Value Designated at fair value through profit or loss Total  (ii) Trade Payables (A) Total outstanding dues of micro enterprise and small enterprises (B) Total outstanding dues of creditors other than micro enterprises and small enterprises  For the reporting period ended 31st March 2024 Particulars  MSME Others Disputed- MSME Disputed- others	y has a legally enforceable righ authority. Outstandir Less than 6 months	t to set off current tax ing for following period 6 months -1 year	As at 31 March, 2024	As at 31 March, 2023 - 365,250 - 25,125 25,125	
Deferred tax liabilities (net)  Note: Deferred tax assets and deferred tax liabilities have been offset wherever the Company tax assets and deferred tax liabilities relate to income taxes levied by the same taxation of the company tax assets and deferred tax liabilities relate to income taxes levied by the same taxation of the company tax assets and deferred tax liabilities relate to income taxes levied by the same taxation of the company tax assets and deferred tax liabilities relate to income taxes levied by the same taxation of the company tax services.  (ii) Borrowings Loans repayable on demand - from other parties (unsecured) Amortised cost At Fair Value Through Other Comprehensive Income At Fair Value Through profit or loss At Fair Value Designated at fair value through profit or loss Total  (iii) Trade Payables (A) Total outstanding dues of micro enterprise and small enterprises (B) Total outstanding dues of creditors other than micro enterprises and small enterprises  For the reporting period ended 31st March 2024 Particulars  MSME Others Disputed- MSME Disputed- others  # where no due of payment is specified- date of transaction is to be considered	y has a legally enforceable righ authority.  Outstandir Less than 6 months Outstandir	ng for following period 6 months -1 year	As at 31 March, 2024  As at 31 March, 2024  7,107 7,107 7,107 7,107 1-2 years 7,107	As at 31 March, 2023 365,250 365,250 25,125 25,125 yments # More than 3 years	
Total  Deferred tax liabilities (net)  Note: Deferred tax assets and deferred tax liabilities have been offset wherever the Company tax assets and deferred tax liabilities relate to income taxes levied by the same taxation:  CURRENT FINANCIAL LIABILITES (i) Borrowings  Loans repayable on demand - from other parties (unsecured)  Amortised cost At Fair Value Through Other Comprehensive Income At Fair Value Through profit or loss At Fair Value Designated at fair value through profit or loss Total  (ii) Trade Payables (A) Total outstanding dues of micro enterprise and small enterprises (B) Total outstanding dues of creditors other than micro enterprises and small enterprises  For the reporting period ended 31st March 2024 Particulars  MSME  Others Disputed- others  # where no due of payment is specified- date of transaction is to be considered  For the reporting period ended 31st March 2023 Particulars	Outstandir Less than 6 months	ng for following period 6 months -1 year	As at 31 March, 2024  7,107 7,107 7,107 7,107 1-2 years 7,107	As at 31 March, 2023  As at 31 March, 2023  As at 365,250  25,125  25,125  whents # More than 3 years	7,1
Total  Deferred tax liabilities (net)  Note:  Deferred tax assets and deferred tax liabilities have been offset wherever the Company tax assets and deferred tax liabilities relate to income taxes levied by the same taxation:  CURRENT FINANCIAL LIABILITES  (i) Borrowings  Loans repayable on demand - from other parties (unsecured)  Amortised cost  At Fair Value Through Other Comprehensive Income  At Fair Value Designated at fair value through profit or loss  Total  (ii) Trade Payables  (A) Total outstanding dues of micro enterprise and small enterprises  (B) Total outstanding dues of creditors other than micro enterprises and small enterprises  For the reporting period ended 31st March 2024  Particulars  MSME  Others  Disputed- MSME  Disputed- others  # where no due of payment is specified- date of transaction is to be considered  For the reporting period ended 31st March 2023  Particulars  MSME  Others  Disputed- MSME  Others  Disputed- MSME  Others  Disputed- MSME	Outstandir Less than 6 months	ig for following period 6 months -1 year	As at 31 March, 2024  As at 31 March, 2024  7,107 7,107 7,107 7,107 1-2 years 7,107	As at 31 March, 2023 365,250 365,250 25,125 25,125 yments # More than 3 years	7,1 7,1
Deferred tax liabilities (net)  Note: Deferred tax assets and deferred tax liabilities have been offset wherever the Company tax assets and deferred tax liabilities relate to income taxes levied by the same taxation:  O CURRENT FINANCIAL LIABILITIES (i) Borrowings Loans repayable on demand - from other parties (unsecured) Amortised cost At Fair Value Through Other Comprehensive Income At Fair Value Designated at fair value through profit or loss Total  (ii) Trade Payables (A) Total outstanding dues of micro enterprise and small enterprises (3) Total outstanding dues of creditors other than micro enterprises and small enterprises  For the reporting period ended 31st March 2024 Particulars  MSME Others Disputed- MSME Disputed- others  # where no due of payment is specified- date of transaction is to be considered For the reporting period ended 31st March 2023 Particulars  MSME Others Disputed- MSME Disputed- others	Outstandir Less than 6 months	ng for following period 6 months -1 year	As at 31 March, 2024  7,107 7,107 7,107 7,107 1-2 years 7,107	As at 31 March, 2023  As at 31 March, 2023  As at 365,250  25,125  25,125  whents # More than 3 years	7,1
Deferred tax liabilities (net)  Note: Deferred tax assets and deferred tax liabilities have been offset wherever the Company tax assets and deferred tax liabilities relate to income taxes levied by the same taxation tax assets and deferred tax liabilities relate to income taxes levied by the same taxation tax assets and deferred tax liabilities relate to income taxes levied by the same taxation tax assets and deferred tax liabilities relate to income taxes levied by the same taxation tax assets and deferred tax liabilities relate to income taxes levied by the same taxation tax assets and tax assets levied by the same taxation tax asse	Outstandir Less than 6 months	ig for following period 6 months -1 year	As at 31 March, 2024  7,107 7,107 7,107 1-2 years 7,107 2 years	As at 31 March, 2023	7,1
Deferred tax liabilities (net)  Note: Deferred tax assets and deferred tax liabilities have been offset wherever the Company tax assets and deferred tax liabilities relate to income taxes levied by the same taxation:  Deferred tax assets and deferred tax liabilities relate to income taxes levied by the same taxation:  Deferred tax assets and deferred tax liabilities relate to income taxes levied by the same taxation:  Deferred tax assets and deferred tax liabilities relate to income taxes levied by the same taxation:  Deferred tax assets and deferred tax liabilities relate to income taxes levied by the same taxation:  Deferred tax liabilities relate to income taxes levied by the same taxation:  Deferred tax liabilities relate to income taxes levied by the same taxation:  At air value Through Other Comprehensive Income  At Fair Value T	Outstandir Less than 6 months	ig for following period 6 months -1 year	As at 31 March, 2024  7,107 7,107 7,107 7,107 1-2 years 7,107	As at 31 March, 2023  As at 31 March, 2023  As at 365,250  25,125  25,125  whents # More than 3 years	7,1
Deferred tax liabilities (net)  Note: Deferred tax assets and deferred tax liabilities have been offset wherever the Company tax assets and deferred tax liabilities relate to income taxes levied by the same taxation:  CURRENT FINANCIAL LIABILITES (i) Borrowings Loans repayable on demand - from other parties (unsecured) Amortised cost At Fair Value Through Other Comprehensive Income At Fair Value Designated at fair value through profit or loss Total  (ii) Trade Payables (A) Total outstanding dues of micro enterprise and small enterprises and small enterprises (B) Total outstanding dues of creditors other than micro enterprises and small enterprises  For the reporting period ended 31st March 2024 Particulars  MSME Others Disputed- MSME Disputed- others  # where no due of payment is specified- date of transaction is to be considered  For the reporting period ended 31st March 2023 Particulars  MSME Others Disputed- MSME Disputed- others  # where no due of payment is specified- date of transaction is to be considered	Outstandir Less than 6 months	ig for following period 6 months -1 year	As at 31 March, 2024  As at 31 March, 2024  7,107 7,107 7,107 7,107  7,107  7,107  7,107  As from due date of particle of part	As at 31 March, 2023  As at 31 March, 2023  365,250  25,125  25,125  whents # More than 3 years  whents # More than 3 years  As at 31 March, 2023	7,1
Deferred tax liabilities (net)  Note: Deferred tax assets and deferred tax liabilities have been offset wherever the Company tax assets and deferred tax liabilities relate to income taxes levied by the same taxation:  Deferred tax assets and deferred tax liabilities relate to income taxes levied by the same taxation:  Deferred tax assets and deferred tax liabilities relate to income taxes levied by the same taxation:  Deferred tax assets and deferred tax liabilities (unsecured) and tax assets assets and tax assets and tax assets as	Outstandir Less than 6 months	ig for following period 6 months -1 year	7,107 7,107 7,107 7,107 7,107 7,107 As from due date of part 1-2 years 1-2 years As at 31 March, 2024	As at 31 March, 2023 365,250 365,250 25,125 25,125 25,125 4 More than 3 years 4 More than 3 years 4 More than 3 years 5 As at 31 March, 2023 19,493 360	To:
Total  Deferred tax liabilities (net)  Note: Deferred tax assets and deferred tax liabilities have been offset wherever the Company tax assets and deferred tax liabilities relate to income taxes levied by the same taxation:  Deferred tax assets and deferred tax liabilities relate to income taxes levied by the same taxation:  Deferred tax assets and deferred tax liabilities relate to income taxes levied by the same taxation:  Deferred tax assets and deferred tax liabilities relate to income taxes levied by the same taxation:  Deferred tax liabilities relate to income taxes levied by the same taxation:  Deferred tax liabilities (I) Borrowings  Loans repayable on demand - from other parties (unsecured)  Amortised cost At fair value Through Other Comprehensive Income At Fair Value Through Other Comprehensive Income At Fair Value Through Other Comprehensive Income At Fair Value Designated at fair value through profit or loss Total  (ii) Trade Payables (A) Total outstanding dues of micro enterprise and small enterprises (B) Total outstanding dues of reditors other than micro enterprises and small enterprises  For the reporting period ended 31st March 2024 Particulars  MSME Others Disputed- MSME Disputed- others  # where no due of payment is specified- date of transaction is to be considered  Disputed- others  # where no due of payment is specified- date of transaction is to be considered  (iii) Other Financial Liabilities Interest accrued and due on borrowings	Outstandir Less than 6 months	ig for following period 6 months -1 year	As at 31 March, 2024  As at 31 March, 2024  7,107 7,107 7,107 7,107  7,107  7,107  7,107  As from due date of particle of part	As at 31 March, 2023  365,250  365,250  25,125  25,125  25,125  whents # More than 3 years  As at 31 March, 2023  19,493	To:
Deferred tax liabilities (net)  Note: Deferred tax assets and deferred tax liabilities have been offset wherever the Company tax assets and deferred tax liabilities relate to income taxes levied by the same taxation:  Deferred tax assets and deferred tax liabilities relate to income taxes levied by the same taxation:  Deferred tax assets and deferred tax liabilities relate to income taxes levied by the same taxation:  Deferred tax assets and deferred tax liabilities (unsecured) by the same taxation:  Deferred tax liabilities (unsecured)  Amortised cost At Fair Vaue Through Other Comprehensive income At Fair Vaue Through profit or loss At Fair Vaue Designated at fair value through profit or loss Total  (ii) Trade Payables (A) Total outstanding dues of micro enterprise and small enterprises (B) Total outstanding dues of creditors other than micro enterprises and small enterprises  For the reporting period ended 31st March 2024 Particulars  MSME Others Disputed- MSME Disputed- Others  # where no due of payment is specified- date of transaction is to be considered  (iii) Other Financial Liabilities Interest accrued and due on borrowings Security Deposit ( Rent ) Others Payables (Year end accruals for expenses)	Outstandir Less than 6 months	ig for following period 6 months -1 year	As at 31 March, 2024  As at 7,107 7,107 7,107 7,107 As from due date of part 1-2 years	As at 31 March, 2023 365,250 25,125 2	To:
Deferred tax liabilities (net)  Note: Deferred tax assets and deferred tax liabilities have been offset wherever the Company tax assets and deferred tax liabilities relate to income taxes levied by the same taxation:  Deferred tax assets and deferred tax liabilities relate to income taxes levied by the same taxation:  Deferred tax assets and deferred tax liabilities relate to income taxes levied by the same taxation:  Deferred tax assets and deferred tax liabilities (unsecured) and tax assets assets and tax assets and tax assets as	Outstandir Less than 6 months	ig for following period 6 months -1 year	As at 31 March, 2024  As at 7,107 7,107 7,107 7,107 As from due date of part 1-2 years	As at 31 March, 2023 365,250 25,125 2	Tot

		31 March, 2024	(Rs. in hundreds 31 March, 2023
L2 REVENUE FROM OPERATIONS Sale of Products			
Shares & Securities		52,755	-
Green Tea Leaf		-	26,30
Profit on sale of Investment measured at FVTPL		203,383	-
		256,138	26,30
Other Operating Income		444	
Dividend Income - Measured as FVTPL		111	9
	Total :	256,249	26,40
3 OTHER INCOME			
Profit on sale of Investment measured at FVTPL		-	22
Profit on sale of Investment Property		38,568	-
Rental Income		2,298	3,09
Commission Income  Net Gain/ (Loss) on restatement of Investments (Mark to Market)		9,675	9,13
measured at FVTPL		-	6,48
Dividend Income from Investment - Measured as FVTOCI		2,240	1,86
Interest income		8,272	7,13
		61,053	27,93
4 PURCHASES OF STOCK-IN-TRADE			
Shares & Securities		729	-
Green Tea Leaf			25,12
.5 CHANGES IN INVENTORIES OF STOCK-IN-TRADE		729	25,12
Inventories at the beginning of the year			
Shares & Securities		35,989	41,34
Inventories at the end of the year			
Shares & Securities		709 <b>35,281</b>	35,98 <b>5,35</b>
	•	33,232	
.6 EMPLOYEE BENEFITS EXPENSE			
Salaries, Bonus & Allowances		12,272	10,36
Staff welfare expenses	•	12,275	10,36
	•	· · ·	
7. FINANCE COSTS Interest expense		23,505	23,73
interest expense		23,505	23,73
a cturn everyces		_	
8 OTHER EXPENSES Advertisement expenses		170	16
Auditors' Remuneration			
-Audit Fees		350	35
-Out of pocket expenses Legal & Professional fees		6 353	16
Listing expenses		4,426	4,11
Repair & Maintenance Charges		1,133	2,20
Miscellaneous expenses		768	28
Brokerage & Commission		880	-
Rates & Taxes		689	7
Sundry Balances written off	-	419,945 428,720	7,35
9 EARNING PER SHARE (EPS)	•	428,720	7,33
The following reflects the profit and share data used in the basic and diluted EPS computations:		31 March, 2024	31 March, 202
Net Profit / (Loss) attributable to equity shareholders		(167,885)	(27,54
Weighted average number of equity shares in calculating EPS		3,675,000	3,675,00
Nominal value of Equity Shares		10	1
Basic & Diluted EPS (in Rs.)		(4.57)	(0.7

		As at	As at
		31 March, 2024	31 March, 2023
20	CONTINGENT LIABILITIES	(in Rs.)	(in Rs.)
	Contingent Liability in respect of contested demand of AY 2007-08	6,014	6,014
	Contingent Liability in respect of contested demand of AY 2008-09	44,601	44,601

# 21 SEGMENT REPORTING

The Company's activities during the year were limited to Trading Activities and accordingly no separate disclosure is required in terms of Indian Accounting Standard 108, 'Operating Segments'.

# 22 RELATED PARTY DISCLOSURES

As required by IND AS 24 'Related Party Disclosures', the disclosure of transactions with related parties are given below:

# (i) Names of the related parties and description of relationship

# List of related parties where control exists:

### 1. Associates

Avon Credit Private Limited

# 2. Key Management Personnel (KMP) and their relatives

Mrs. Suchita Chhawchharia - Executive Director
Mr. Sundar Lal Mohta - Independent Director

Mr. Aritra Basu - Director

Mr. Manish Khaitan - Independent Director
Mr. Shiv Shankar Sharma - Chief Financial Officer

Ms. Ankita Banerjee - Company Secretary (resigned w.e.f. 15.11.2022)

Ms. Salu Agarwal - Company Secretary (appointed w.e.f. 21.04.2023 and resigned w.e.f 05.07.2023)
Ms. Kajol Modi - Company Secretary (appointed w.e.f. 18.09.2023 and resigned w.e.f 04.12.2023)

Ms. Radhika Mayaramka - Company Secretary (appointed w.e.f. 08.02.2024)

# 3. Enterprises where KMP/ relatives of KMP have significant influence or control

BCCO Commodities Private Limited BCCO Holdings Private Limited Aster Dealcom Pvt. Ltd. Ambicon Ventures Private Limited

# (ii) Transactions with related parties during the period and year end balances with them

SI.	Name of the Related Party	31 March, 2024	(Rs. In hundrerds) <b>31 March, 2023</b>
1	Avon Credit Private Limited		
	Closing Balance:		
	Year end Investments	103,591	71,153
2	BCCO Commodities Private Limited		
	<u>Transactions</u>		
	Advance Refunded	-	2,000
	Closing Balance:		
	Year end receivables	28,000	28,000
3	BCCO Holdings Private Limited		
	<u>Transactions</u>	1 700	1 700
	Interest received	1,200	1,200
	Closing Balance: Year end Investments	_	10,000
	Year end loan receivable	13,080	13,080
	Test chaisen reservable	10,000	15,000
4	Aster Dealcom Pvt. Ltd.		
	<u>Transactions</u>		
	Advance Refund	73,250	2,000
	Closing Balance:		
	Year end payables	-	75,250

			(Rs. In hundrerds)
		31 March, 2024	31 March, 2023
5	Ambicon Ventures Pvt. Ltd.		
	<u>Transactions</u>		
	Loan given during the period	-	-
	Loan received back	32,823	
	Interest received	-	2,400
	Closing Balance:		
	Year end receivables	-	32,823
	Year end Investments	-	310,000
6			
	Transactions		
	Advance against salary Given	-	3,000
	Advance against salary received back	1,500	1,300
	Closing Balance:		
	Year end advance receivable	1,700	3,200
	Year end payables	-	367
7	Mrs. Suchita Chhawchharia		
	Closing Balance:		
	Year end payables	-	150
8	Mrs. Ankita Banerjee		
	Closing Balance:		
	Year end payables	-	-
	Remuneration to Key Management Personnel		
	Short Term Employee Benefits		
	Mrs. Suchita Chhawchharia	1,800	1800
	Mr. Shiv Shankar Sharma	6,503	5521
	Mrs. Ankita Banerjee		1125
	Ms. Salu Agarwal	350	-
	Ms. Kajol Modi	917	_
	Ms. Radhika Mayaramka	300	_
	mornal mayarama	500	

# 23 ACCOUNTING FOR TAXES ON INCOME

Provision for Tax is made for current and deferred taxes.

Income tax expense is recognised in the income statement except to the extent that it relates to items recognised directly in equity or other comprehensive income, in which case it is recognised directly in equity or other comprehensive income.

Current income tax for current period is provided on the taxable income and recognized at the amount expected to be paid to or recovered from the tax authorities, using the tax rates and tax laws that have been enacted or substantively enacted by the balance sheet date. Taxable Income differs from 'profit before tax' as reported in the statement of profit and loss because of items of income or expense that are taxable or deductible in other years and items that are never taxable or deductible. Current tax assets and liabilities are set off and presented as net.

Deferred tax is recognised using the balance sheet method, providing for temporary differences between the carrying amounts of assets and liabilities for financial reporting purposes and the corresponding amounts used for taxation purposes. Deferred tax is measured at the tax rates that have been enacted or substantively enacted.

Significant judgment is required in determination of taxability of certain income and deductibility of certain expenses during the estimation of the provision for income taxes.

The Company has significant amount of unused tax credits, since availability of future taxable income is not certain, no provision for deferred tax assets has been made under IND AS 12' Income Taxes'.

# 24 DETAILS OF DUES TO MICRO AND SMALL ENTERPRISES AS PER MSMED ACT 2006

The Company has circulated confirmation for the identification of suppliers registered under the Micro, Small and Medium Enterprises Development Act, 2006. On the basis of information available with the Company under the aforesaid Act, there are no Enterprises to whom the Company owes dues which are outstanding at year end. This has been relied upon by the Auditors.

# 25 VALUATION OF CURRENT ASSETS, LOANS & ADVANCES

In the opinion of the management, current assets, loans and advances have the value at which these are stated in the Balance Sheet, unless otherwise stated, and adequate provisions for all known liabilities have made and are not in excess of the amount reasonably required.

# 26 Financial Instrument and Related Disclosure

# A. Fair Value of Financial Assets and Financial Liabilities with Fair Value Hierarchy

As at 31st March, 2024					in Rs. hundreds)
Financial assets and financial liabilities at fair value	Level 1	Level 2	Level 3	Amortised Cost	Total
Financial assets					
Financial assets at FVTPL					
- Investments	-	-	-	-	-
- Inventories	709	-	-	-	709
Financial assets at FVTOCI					
- Investments	-	-	-	-	-
Financial assets at Amortised cost					
- Cash & Cash Equivalents	-	-	-	101,179	101,179
- Bank Balances other than above	-	-	-	-	-
- Loans	-	-	-	99,975	99,975
- Trade Receivables	-	-	-	230,383	230,383
- Investments	-	-	-	104,134	104,134
- Other Financial Assets	-	-	-	237,855	237,855
Total Financial assets	709	-	-	773,526	774,235
Financial Liabilities					
Financial Liabilities at Amortised Cost					
- Borrowings	-	-	-	7 107	- 7.107
- Trade payables	-	-	-	7,107	7,107
- Other Financial Liabilities	-	-	-	19,404	19,404
Total Financial Liabilities	-	-	•	26,511	26,511
As at 31st March, 2023				(i	in Rs. hundreds)
Financial assets and financial liabilities at fair value	Level 1	Level 2	Level 3	Amortised Cost	Total
Financial assets					
Financial assets at FVTPL					
- Investments	-	-	_	=	_
- Inventories	68,154	-	54	=	68,208
	, -	-	_	_	-
Financial assets at FVTOCI					_
- Investments	285,036	-	310,000	-	595,036
Financial assets at Amortised cost					_
- Cash & Cash Equivalents	_	_	_	2,032	2,032
- Bank and others balances	_	_	_	-	-
	-	-	-	- 119,823	119,823
- Loans - Trade Receivables	-	-	-		
	-	-	-	26,308	26,308
- Investments	-	-	-	83,145	83,145
- Other Financial Assets  Total Financial assets	353.190	<del></del>	310,054	3,200 <b>234,508</b>	5,893 <b>900,446</b>

Total Financial Liabilities		-	-	411,591	411,591
Other Financial Liabilities	-	-	-	21,216	21,216
- Trade payables	-	-	-	25,125	25,125
- Borrowings	-	-	-	365,250	365,250
Financial Liabilities at Amortised Cost					
Financial Liabilities					

### B. Financial Risk Management

The Company's activities expose it to a variety of financial risks, including market risk, credit risk and liquidity risk. The Company continues to focus on a system-based approach to business risk management. The Company's financial risk management process seeks to enable the early identification, evaluation and effective management of key risks facing the business. Backed by strong internal control systems, the current Risk Management System rests on policies and procedures issued by appropriate authorities; process of regular reviews / audits to set appropriate risk limits and controls; monitoring of such risks and compliance confirmation for the same.

# (i) Market Risk

Market risk is the risk of any loss in future earnings, in realisable fair values or in future cash flows that may result from a change in the price of a financial instrument. The value of a financial instrument may change as a result of changes in interest rates, foreign currency exchange rates, equity price fluctuations, liquidity and other market changes. Future specific market movements cannot be normally predicted with reasonable accuracy.

### Foreign currency risk

Foreign currency risk is the risk that the fair value of future cash flows of an exposure will fluctuate due to changes in foreign exchange rates. Currently the Company does not have any foreign currency exposure.

### Interest rate risk

The main business of the Company is trading in goods and shares and investment in mutual funds, shares and securitires. These activities expose us to interest rate risk.

### **Equity Price Risk**

Equity price risk is related to change in market reference price of investments and stocks in equity securities held by the Company.

The fair value of quoted investments held by the Company exposes the Company to equity price risks. In general, few of these investments are not held for trading purposes. The fair value of quoted investments in equity, classified as fair value through other comprehensive income as at March 31, 2024 and March 31, 2023 was Rs. Nil and Rs. 153.44 Lakhs, respectively and classified as fair value through profit & Loss as at March 31, 2024 and March 31, 2023 was Rs. 0.08 Lakhs and Rs. 35.99 Lakhs, respectively.

A 10% change in equity prices of such securities held as at March 31, 2024 and March 31, 2023 would result in an impact of Rs. Nil and Rs. 18.94 Lakhs respectively on equity before considering tax impact (cumulatively).

# (ii) Liquidity Risk

Liquidity risk is the risk than an entity will encounter difficulty in meeting obligation associated with financial liabilities that are settled by deliverying cash or other financial assets. The Company mitigates its liquidity risks by ensuring timely collections of its receivables and close monitoring of its credit cycle.

The table below provides details regarding the remaining contractual maturities of significant financial liabilities at the reporting date:

Particulars	Carrying value	On Demand	Less than 1 year	Total
As at 31st March, 2024				
- Borrowings	-	-	-	-
- Trade payables	7,107	-	7,107	7,107
- Other Financial Liabilities	19,404	-	19,404	19,404
As at 31st March, 2023				
- Borrowings	365,250	365,250	-	365,250
- Trade payables	25,125	-	25,125	25,125
- Other Financial Liabilities	21,216	-	21,216	21,216

# ADARSH MERCANTILE LIMITED

### CIN: L51109WB1992PLC055082

# Notes to the Consolidated Financial Statements for the year ended 31st March 2024

### (iii) Credit Risk

Credit risk is the risk of financial loss arising from counter-party failure to repay or service debt according to the contractual terms or obligations. Credit risk encompasses both the direct risk of default and the risk of deterioration of credit worthiness as well as concentration risks.

Financial instruments that are subject to credit risk and concentration thereof principally consist of rent receivables, loans receivables, investments in equity and preference share and mutual funds and other financial assets. None of the financial instruments of the Company result in material concentration of credit risk except some loans made by the company and against which sufficient provision for expected credit loss has been provided.

The carrying value of financial assets represents the credit risk. The exposure to credit risk was Rs. 5.68 crores and Rs. 10.59 crores as at March 31, 2024 and March 31, 2023 respectively, being the total carrying value of rent receivables, loans receivables, investments in equity and preference share and mutual funds and other financial assets.

# (iv) Expected Credit Loss

Ind AS 109 outlines a 'three stages' model for impairment based on changes in credit quality since initial recognition as summarized below. The objective of the impairment requirements is to recognize life time expected credit loss (ECLs) on all financial instrument for which there have been significant increases in credit risk since initial recognition – whether assessed on an individual or collective basis.

At the reporting date, an allowance (or provision for loan and advances) is required on stage 1 assets at 12 month ECLs. If the credit risk has significantly increased since initial recognition (Stage 1), an allowance (or provision) should be recognised for the lifetime ECLs for financial instruments for which the credit risk has increased significantly since initial recognition (Stage 2) or which are credit impaired (Stage 3).

The measurement of ECL is calculated using three main components:

- (i) Probability of Default (PD)
- (ii) Loss Given Default (LGD) and
- (iii) the Exposure At Default (EAD).

The 12 month ECL is calculated by multiplying the 12 month PD, LGD and the EAD.

The 12 month and lifetime PDs represent the PD occurring over the next 12 months and the remaining maturity of the instrument respectively.

The EAD represents the expected balance at default, taking into account the repayment of principal and interest from the balance sheet date to the default event together with any expected drawdowns of committed facilities.

The LGD represents expected losses on the EAD given the event of default, taking into account, among other attributes, the mitigating effect of collateral value at the time it is expected to be realised and the time value of money.

Probalility of default represents the likelihood of a borrower defaulting on its financial obligation either over the next 12 months (12M PD) or over the remaining lifetime (Lifetime PD) of the obligation.

**Exposure at Default (EAD)** is the total amount of an asset the entity is exposed to at the time of default. EAD is define based on the characteristics of the assets. EAD is dependent on the outstanding exposure of an assets sanctioned amount of loan and credit conversion factor for non-funded exposure.

Loan Given Default (LGD) it is part of an assets which is lost provided the assets default. The recovery rate is derive as a ratio of discounted value of recovery cash flow (incorporating the recovery time) to total exposure of amount at the time of default.

The Company assesses when a significant increase in credit risk has occurred based on quantitative and qualitative assessments. Exposures are considered to have resulted in a significant increase in credit risk and are moved to Stage 2 when:

- i. Quantitative test: Accounts that are 30 calendar days or more past due move to Stage 2 automatically. Accounts that are 90 calendar days or more past due move to Stage 3 automatically.
- ii. Qualitative test: Accounts that meet the portfolio's 'high risk' criteria and are subject to closer credit monitoring. High risk customers may not be in arrears but either through an event or an observed behaviour exhibit credit distress.
- iii. Reversal in Stages: Exposures will move back to Stage 2 or Stage 1 respectively, once they no longer meet the quantitative criteria set out above. For exposures classified using the qualitative test, when they no longer meet the criteria for a significant increase in credit risk and when any cure criteria used for credit risk management are met.

The definition of default for the purpose of determining ECLs has been aligned to the RBI definition of default, which considers indicators that the debtor is unlikely to pay and is no later than when the exposure is more than 90 days past due.

# ADARSH MERCANTILE LIMITED

# CIN: L51109WB1992PLC055082

Notes to the Consolidated Financial Statements for the year ended 31st March 2024 (All Amounts are in Rs. Hundreds, unless otherwise stated)

27 Additional information, as required under Schedule III to the Companies Act 2013, of enterprises consolidated as Associate.

Name of Entity		otal Assets minus abilities	Share of Pro	ofit/(Loss)	Share of Other Comprehensive income		Share of Profit/(Loss) in Total Comprehensive income	
As on 31.03.2024	As a % of Consolidated Net Assets	Amount	As a % of Consolidated Profit & Loss	Amount	As a % of Consolidated Other Amount Comprehensive Income		As a % of Consolidated Total Comprehensive Income	Amount
<u>Associates</u>								
Avon Credit Private Limited	13.68%	103,591	-3.46%	5,804	19.63%	42,913	96.13%	48,717
<u>Parent</u>								
Adarsh Mercantile Limited	86.32%	653,641	103.46%	(173,689)	80.37%	175,652	3.87%	1,963
Total	100.00%	757,232	100.00%	(167,885)	100.00%	218,565	100.00%	50,680

Name of Entity	1	otal Assets minus abilities	Share of Pro	ofit/(Loss)	Share of Other Comprehensive income		Share of Profit/(Loss) in Total Comprehensive income	
As on 31.03.2023	As a % of Consolidated Net Assets	Amount	As a % of Consolidated Profit & Loss	Amount	As a % of Consolidated Other Comprehensive Income	Amount	As a % of Consolidated Total Comprehensive Income	Amount
<u>Associates</u>								
Avon Credit Private Limited	6.17%	71,153	-23.65%	6,513	10.70%	2,815	-763.14%	9,329
<u>Parent</u>								
Adarsh Mercantile Limited	93.83%	650,032	123.65%	(34,055)	89.30%	23,504	863.14%	(10,551)
Total	100.00%	721,185	100.00%	(27,542)	100.00%	26,319	100.00%	(1,222)

### 28 Additional Disclosures

- (a) During the year, the company has granted loans to related parties (as defined under Companies Act, 2013) which are repayable on demand. The Company has not granted any Loans or Advances in the nature of loans which are either repayable on demand or without specifying any terms or period of repayment to promoters, directors and KMPs either severally or jointly with any other person.
- (b) No proceedings have been initiated or pending against the company for holding any benami property under the Benami Transactions (Prohibition) Act, 1988 (45 of 1988) and the rules made thereunder, the company for the financial year 2023-24.
- (c) The Company has not taken any borrowings from banks or financial institutions on the basis of security of current assets during the financial year ended 31.03.2024.
- (d) The Company is not declared as wilful defaulter by any Bank or Financial Institution or other lender.
- (e) The Company has not entered into any transactions with companies which are struck off under section 248 of the Companies Act, 2013 or section 560 of Companies Act, 1956 during the financial year ended on 31.03.2024.
- (f) During the year Company has not advanced or loaned or invested funds (either borrowed funds or share premium or any other sources or kind of funds) to any other person(s) or entity(ies), including foreign entities (Intermediaries) with the understanding (whether recorded in writing or otherwise) that the Intermediary shall
- (i) directly or indirectly lend or invest in other persons or entities identified in any manner whatsoever by or on behalf of the company (Ultimate Beneficiaries) or
  - (ii) provide any guarantee, security or the like to or on behalf of the Ultimate Beneficiaries.
- (g) During the year, the Company has not received any fund from any person(s) or entity(ies), including foreign entities (Funding Party) with the understanding (whether recorded in writing or otherwise) that the company shall
- (i) directly or indirectly lend or invest in other persons or entities identified in any manner whatsoever by or on behalf of the Funding Party (Ultimate Beneficiaries) or
  - (ii) provide any guarantee, security or the like on behalf of the Ultimate Beneficiaries.
- (h) The Company does not have any transaction relating to earlier years that has been surrendered or disclosed as income during the year in the tax assessments under the Income tax Act, 1961 and also there are no such previously unrecorded income and related assets relating to earlier years which have been recorded in the books of account during the year.
- $\hbox{(i) The Company has not traded or invested in Crypto currency or Virtual Currency during the financial year.}\\$
- (j) Section 135 of the Companies Act, 2013 read with respective rules in relation to Corporate Social Responsibility is not applicable to the Company under the said Section/Rule.
- 29 On the basis of physical verification of assets and cash generation capacity of those assets, in the management perception, there is no impairment of assets as on 31st March, 2024.
- 30 Previous year figures have been reclassified wherever appropriate to confirm to current year's presentation.

For and on behalf of the Board As per our report of even date For NKSJ & Associates **Chartered Accountants** Suchita Chhawchharia Firm Registration No. 329563E (DIN-00044063) Directors Aritra Basu (DIN-06779222) CA Sneha Jain Partner M. No. 234454 Shiy Shankar Sharma CFO UDIN: 24234454BKCISW2357 Kolkata Radhika Mayaramka Dated the 30th May, 2024. Company Secretary

# **E – MAIL ID REGISTRATION FORM**

To Adarsh Mercantile 1 8A & 8B, Satyam To 3, Alipore Road, Kolkata – 700 027					
Dear Sir(s),					
I hereby give my con my below email id an				n Mercantile Limited	at
DP ID	CLIENT ID _		FOLIO NO		
E – Mail Id		Alternative Id			
Thanking You, Yours faithfully,					
Signature of Sole / 1 <sup>st</sup>					
Name					
Date					
					_

Note: You are requested to register your email address with your depositories or by signing and returning this slip to the Company or to the Registrar & Transfer Agent M/s. Niche Technologies Pvt. Ltd. or by way of an email to adarshmercantile@gmail.com at the earliest.

# ATTENDANCE SLIP

Name & Address of the	
Shareholder	
Joint-holder(s) ( if any)	
(3) (12 1113)	
D1 E.E./DD ID @ CE4	
Regd. Folio/DP ID & Client	
ID	
_	
No. of Shares Held	
<ol> <li>I hereby record my presence at the</li> </ol>	e Annual General Meeting of the Company, to be
held on Monday, the 16 <sup>th</sup> day of	September, 2024 at the Registered Office of the
Company at 8A & 8B Satvam	Towers, 3, Alipore Road, Kolkata – 700027 at
company at off & ob, batyam	10 Wells, 3, 1 inpore from, fromata 100021 at

- 12:30 P.M.
- 2. Signature of the shareholder/proxy present

- 3. Shareholder/Proxy holder wishing to attend the meeting must bring the Attendance Slip to the meeting and handover at the entrance duly signed.
- 4. Shareholder/Proxy holder desiring to attend the meeting may bring his/her copy of Annual Report for reference at the meeting.
- 5. Please read the instructions carefully before exercising your vote.

# FORM NO: MGT-11 PROXY FORM

[Pursuant to section 105(6) of the Companies Act, 2013 and rule 19(3) of the Companies (Managementand Administration) Rules, 2014]

CIN		: L51109WB1992PLC055082
Name of the Co		: Adarsh Mercantile Limited
Registered Office	ce	: 8A & 8B, Satyam Towers, 3, Alipore Road, Kolkata - 700027.
Name of the me Registered Adda		
E-mail Id Folio No/ Client DP ID	t Id	: : : :
I/We, being the herebyappoint;	member (s	ofshares of Adarsh Mercantile Limited,
1. Name Address E-mail Id Signature:_	:	, or failing him
2. Name Address E-mail Id Signature:	: :	, or failing him
3. Name Address E-mail Id Signature:_	: : :	
Company, to be	held on N m Towers,	and vote (on a poll) for me/us and on my/our behalf at the Annual General Meeting of the Monday, the 16 <sup>th</sup> day of September, 2024 at the Registered Office of the Company a 3, Alipore Road Kolkata – 700027 at P.M. and at any adjournment thereof in respect ndicated below:
ResolutionNo.		Resolution Proposed
1.	Audited E Flow State	of Audited Standalone and Consolidated Financial Statements which comprises of Balance Sheet as at 31st March, 2024, Audited Profit & Loss Account and the Cash ement for the year ended on that date, together with the Report of Board of Directors' ors' thereon.
2	Approval rotation.	for the re-appointment of Mr. Aritra Basu (DIN:06779222), Director retiring by
3	Re-Appoi	ntment of Mrs. Suchita Chhawchharia (Din: 00044063) as an Executive Director
Signed thisSignature of sha		day of 2024  Affix a Revenue
Signature of Pro		Stamp of Re.1/-

- Note:
- 1. This form of proxy in order to be effective should be duly completed and deposited at the Registered Office of the Company, not less than 48 hours before the commencement of the Meeting.
- 2. For the full text of the aforesaid resolutions, statements and notes, please refer to the Notice including the explanatory statement, convening this Annual General Meeting of the Company.

# **ECS FORM**

To,
The Company Secretary
Adarsh Mercantile Limited 8A & 8B, Satyam Towers, 3, Alipore Road, **Kolkata** – **700 027.** 

	Re: Payments o	<u>of Dividend Th</u>	<u>rough NEC</u>	<u> </u>			
# I wish to participate in the Nation	nal Electronics Cle	earing Service (	NECS) intr	oduced by	the Resea	rve Bank of	India.
I do not wish to Participle in th	e NECS. However	r, kindly print	the bank pa	rticulars g	given belo	w on the Di	ividend
Warrant being issued to me.							
1. Name of the Shareholder(s)	:						
2. Reg. Folio No.	:						
3. Particulars of Bank Accounts							
a. Name of the Bank	:						
b. Name of the Branch	:						
Address	:						
Telephone No.	:						
c. 9 digit code Number of the	e Bank and Branc	h as appearing	on the MIC	R Cheque	issued by	the bank:	
d. Type of the account (Plea	se tick):	l .	<u> </u>				
Savings:()	ŕ						
Current:()							
Cash credit: ( )							
e. Ledger and Ledger folio							
f. Account number (as appe	aring on the Chequ	ue Book) :					
In lieu of the bank certificate to be or front page of your saving/current hereby declared that the Particular changes in the above particulars be all for any reason(s), beyond the contraction of the con	nt bank passbook in the lars given above a sefore the relevant	issued by your of are correct and book closure d	complete.  ate(s). if the	<i>ification</i> of I underta e payment	of the above ke to info	ve particular rm any subs d or not effe	rs).
Date:							
<b>Date</b>				Sionatu	e of the fi	rst holder	
Certified that the particulars furnis	thed above are corr	rect as per our i	ecords	Digitata	or the H	ist noidei	
Bank's Stamp	)	per em :					
Date& Signature of the	)						
authorized official of the Bank	)						
	,						
# Delete whichever is not applica * The nine digit code number of yo * In case the amount of Dividend i Bankers, the Company shall issue	our bank and brand is failed to be trans	smitted in the a	foresaid pro	ocess and	on confirm	nation by ou	

# Form SH-13 **NOMINATION FORM**

[Pursuant to section 72 of the Companies Act, 2013 and rule 19(1) of the Companies (Share Capital and Debentures) Rules 2014]

8A 3, A <b>Kol</b>		ers, (name o	of the joint shareholder, if	any) the holder(s) of the	<i>shareholder)</i> and ne securities particulars of ing persons in whom shall
	_		ties in the event of my/ou		
1.	PARTICULARS Nature of Securities Equity Shares	OF THE SECURIT	No. of Securities	nomination is being me Certificate No.	Distinctive No. From To
2.	<ul> <li>a. Name</li> <li>b. Date of Birth</li> <li>c. Father's/Moth</li> <li>d. Occupation</li> <li>e. Nationality</li> <li>f. Address</li> <li>g. E-mail id</li> </ul>	OF NOMINEE/S — : : ner's/Spouse's name : : : : : : vith the security hole	o:		
3.	IN CASE NOMING.  a. Date of birth b. Date of attain c. Name of guard d. Address of gu	dian :	-		
1. S Nar	nature of Shareholdignature (1st holder) ne : dress:		<b>2.Signature</b> (2 Name Address Date	*	
	nature of two with me, Address and Sig				
1.		,			
2.					

Instructions:
To be filled in by physical shareholders holding shares of the Company, either singly or jointly. If held jointly by more than two, then to be filled only by 1<sup>st</sup> and 2<sup>nd</sup> joint holders.