

#### भारतीय कंटेनर निगम लिमिटेड

बहुविध संभारतंत्र कंपनी (भारत सरकार का नवरत्न उपकम)

#### Container Corporation of India Ltd.

A Multi-modal Logistics Company (A Navratna CPSE of Govt. of India)

No.CON/F&CS/IRC/STOCK EX/

दिनांक: 04.06.2024

1. The Bombay Stock Exchange Ltd., Mumbai Phiroze Jeejeebhoy Towers, Dalal Street Mumbai-400001

(Through BSE Listing Centre)

2. National Stock Exchange of India Ltd. Exchange Plaza, 5th Floor, Plot No. C/1,G Block Bandra-Kurla Complex, Bandra (E) Mumbai-400 051 (Through NEAPS)

Dear Sir/Madam,

विषय : Disclosure under SEBI (Listing Obligation & Disclosure Requirements) Regulations, 2015.

Pursuant to applicable provisions of SEBI (LODR) Regulations, 2015, please find enclosed copy of the updated presentation of the Company, which has also been placed on the Company's website.

This is for your information and record.

धन्यवाद।

भवदीय, कते भारतीय कंटेनर निगम लिमिटेड

(हरीश चन्द्रा)

कार्यकारी निदेशक (वित) एवं क. स.

CC: . ED/P&S for placing on website of CONCOR.

पंजीकृत कार्यालयः कॉनकॉर भवन, सी-3, मथुरा रोड, नई दिल्ली-110076 Regd. Office: CONCOR Bhawan, C-3, Mathura Road, New Delhi-110076

दूरमाष/Tel.: 011-41673093, 49512150, 60 ई–मेल/E-mail: co.pro@concorindia.com CIN: L63011DL1988GO1030915 Visit us at http://www.concorindia.co.in



#### CONTAINER CORPORATION OF INDIA LTD. (CONCOR)

THINK LOGISTICS, THINK CONCOR



**Corporate Presentation** 

















#### THE COMPANY



Incorporated

March 1988

#### **Operational**

November 1989

#### Authorised Capital

Original Rs.100cr; Now Rs.400cr

#### Paid-up Capital

Original Rs.64.99cr; Now Rs.304.65cr (Due to Bonus Issues)

Holding Pattern

Govt.: 54.80%; Public (incl. FIIs): 45.20% Listed

Price Rs 882.10 per share on NSE as on 31.03.2024 **Status** 

Upgraded as "NAVRATNA" on 23<sup>rd</sup> July, 2014

#### **Market Cap**

Rs 53,746 Cr. NSE 31.03.2024 closing Dividend

Rs.7,120.99 Cr. including Final Dividend during FY 2023-24



#### PERFORMANCE HIGHLIGHTS: 2023 - 2024



#### Highest ever Turnover ₹9010.76cr

#### Highest ever PAT ₹1230.79 cr

#### **Ever highest Throughput:**

**4.72mn TEUs , 8.25% growth over 2022-23** (Last Year 4.36 mn TEUs)

#### **CONCOR Ranked 248th**

Among the top 500 companies in the coveted list of Fortune 500 companies of India.

#### Containerized Cargo Movement: Ever Highest (51.67 MT) Loaded & Moved

Time Tabled Freight Express Train

Commenced Double Stack train operations from MMLP Dadri to Mundra Port

#### 5540 Double stack Trains Moved

32.78% growth over Last Yr (Last year - 4097)

#### **Deployed 90 LNG Trucks**

Going for 200 more trucks in near Future

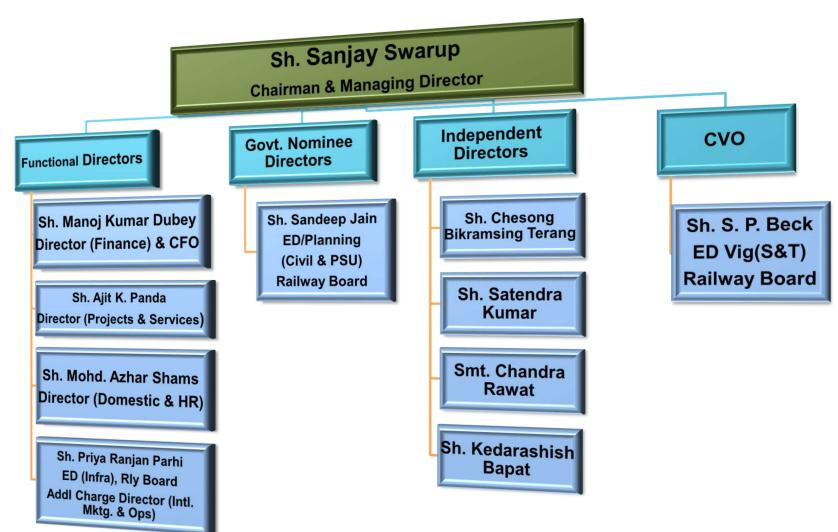
#### Infrastructure Additions

- Commissioned 14 New High Speed heavy capacity rakes (Total 377 Rakes)
- Procured 7,653 New Indigenously manufactured Containers Boost for 'Atma-Nirbhar Bharat' Mission (Total fleet of 44,378 Containers)
- New Terminals Jajpur, Kadakola and Paradeep



#### **ORGANIZATION STRUCTURE**



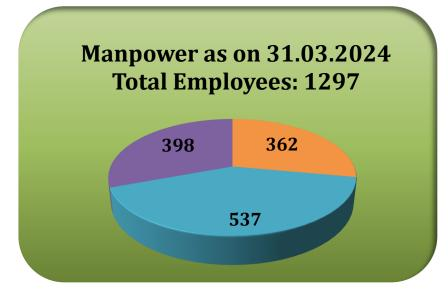




#### THE ORGANIZATION



| Financial<br>Year | No. of<br>Employees | Total Income                 | Employee Cost                    | PBT                 |  |
|-------------------|---------------------|------------------------------|----------------------------------|---------------------|--|
| 2023-24           | 1297                | Rs.9010.76 Crores            | Rs.462.82 Crores                 | Rs.1634.48 Crores   |  |
|                   |                     | Total Income Per<br>Employee | Employee Cost to<br>Total Income | PBT Per<br>Employee |  |
|                   |                     | Rs.6.95 Crores               | 5.14%                            | Rs.1.26 Crores      |  |







#### **TERMINAL NETWORK**



#### **State wise breakup:**

| STATE          | Nos. | STATE          | Nos. |
|----------------|------|----------------|------|
| Andhra Pradesh | 4    | Maharashtra    | 5    |
| Assam          | 1    | Madhya Pradesh | 4    |
| Bihar          | 1    | Odisha         | 4    |
| Chhattisgarh   | 1    | Punjab         | 6    |
| Delhi          | 1    | Rajasthan      | 6    |
| Gujarat        | 8    | Tamil Nadu     | 5    |
| Goa            | 1    | Telangana      | 2    |
| Haryana        | 1    | Uttar Pradesh  | 5    |
| Himachal       | 1    | Uttarakhand    | 1    |
| Pradesh        |      | West Bengal    | 4    |
| Karnataka      | 3    | Tripura        | 1    |
| Kerala         | 1    | Total          | 66   |





Strong Network of 66 Terminals

At Strategic Locations in the

Country

- > PURE EXIM: 4
- > PURE DOMESTIC: 24
- > STRATEGIC TIE-UPS: 3
- > COMBINED TERMINALS: 35



#### **CONTAINER TERMINALS**



| ADMINISTRATIVE OFFICE   | EXIM TERMINALS (4)  | MIXED EXIM+DOMESTIC<br>TERMINALS (35)   | DOMESTIC TERMINALS (24)   | STRATEGIC TIE-UP (3)            | TOTAL |
|---|---|---|---|---------------------------------|-------|
| , ,   | L. Dhandharikalan (Ludhiana)<br>2. Baddi                    | 1. Tughlakabad(Delhi) 2. Ahmedgarh - JVC -PLIL*** (MMLP) 3. MMLP, Barhi*** 4. Moradabad 5. Kanakpura(Jaipur) 6. Bhagat ki Kothi (Jodhpur) 7. Kathuwas (Neemrana)***(MMLP) 8. Dadri (Greater Noida)***(MMLP) 9. Pantnagar - JVC- SCICL***(MMLP) 10. Malanpur (Gwalior) 11. Agra East Bank (Agra) 12. Kanpur 13. Ravtha Road (Kota) | 1. Phillaur (Ludhiana) 2. Khemli (Udaipur) 3. Suranassi 4. Dhappar 5. Nautanwa  | 1. PSWC Dhappar                 | 21    |
| AREA-II (WEST) Serves Maharashtra, Gujrat, MP & Goa)                                    |   | 14. MMLP Balli 15. Mihan - Nagpur***(MMLP) 16. Daulatabad (Aurangabad) 17. Mandideep (Bhopal) 18. Dronagiri Node (Mumbai) 19. Tihi***(MMLP) 20. GCT Varnama 21. Khodiyar (Ahmedabad) 22. Ankleshwar 23. MMLP Mundra 24. Swarupganj (RTH)  | 6. Pithampur (Indore) 7. Turbhe (Mumbai) 8. Chhanni (Vadodara) 9. Gandhidham 10. GCT Jalna  | 2. Sukhpur(PFT)<br>3. GCT Dahej | 18    |
| (Serves Andhra Pradesh, Tamil 4<br>Nadu, Karnataka, Chattisgarh,<br>Kerala & Telangana) | 3. Milavattan (Tuticorin)<br>3. Harbour of Madras (Chennai) | 25. Whitefield (Bangalore) 26. Irugur (Coimbatore)***(MMLP) 27. Tondiarpet (Chennai) 28. Vallarpadam 29. Naya Raipur***(MMLP) 30. Guntur 31. Sanathnagar (Hyderabad) 32. Vishakhapatnam (MMLP)***   | 11. New Mangalore Port (NMPT) 12. Nagulapally (Hyderabad)***(MMLP) 13. Krishnapatnam MMLP 14. Kakinada 15. Sriperumbadur 16. GCT Kadakola |                                 | 16    |
| AREA-IV (EAST) (Serves West Bengal, Odisha, Bihar, Assam & Tripura)                     |   | 33. Majerhat (Kolkata)<br>34. Amingaon (Guwahati)<br>35. Jharsuguda***(MMLP)  | 17. Fatuha (Patna) 18. Shalimar (Kolkata) 19. Durgapur***(MMLP) 20. Haldia 21. Balasore 22. GCT Paradip 23. Bodhjungnagar 24. GCT Jajpur  |                                 | 11    |

<sup>\*</sup> In additions to above, CONCOR is also providing services to trade from CRT's on pan India basis.

<sup>\*\*</sup> CONCOR also has offices for service facilitation at the Ports - JNPT, Mundra, Pipavav, Cochin , Kolkata etc.

<sup>\*\*\*</sup> All are MMLPs & having Private Freight Terminals (PFTs) as per IR policy

#### MAP OF CONCOR'S TERMINALS







#### **COLLABORATIONS & DIVERSIFICATION:**

(SUBSIDIARIES, JVs & JWGs)



#### **SUBSIDIARIES**

| Sr No | Name of Company                            | Partner  | % Share | Category            |
|-------|--|--|---------|---------------------|
| 01    | Punjab Logistics<br>Infrastructure Limited | Punjab State Container and<br>Warehousing Corporation Limited<br>(CONWARE)         | 51      | MMLP                |
| 02    | SIDCUL CONCOR Infra<br>Company Limited     | State Infrastructure &<br>Industrial Development<br>Corporation of Uttarakhand Ltd | 74      | MMLP                |
| 03    | FRESH & HEALTHY<br>ENTERPRISES LTD.        | WHOLLY OWNED   | 100     | COLD CHAIN          |
| 04    | CONCOR AIR LTD.                            | WHOLLY OWNED   | 100     | AIR CARGO OPERATION |

#### **JWGs**

| Sr No | Name of Company   | Associate                    | % Share | Category               |  |  |  |
|-------|---|------------------------------|---------|------------------------|--|--|--|
| 01    | HALCON  | Hindustan Aeronautics<br>Ltd | 50      | AIR CARGO<br>OPERATION |  |  |  |
| 02    | ANOTHER JWG (GICON) HAS BEEN FORMED WITH M/s GUJARAT INDUSTRIAL CORPORATION FOR OPERATION OF MMLP AT DAHEJ. |                              |         |                        |  |  |  |



#### **COLLABORATIONS & DIVERSIFICATION:**

(SUBSIDIARIES, JVs & JWGs)



#### JVs

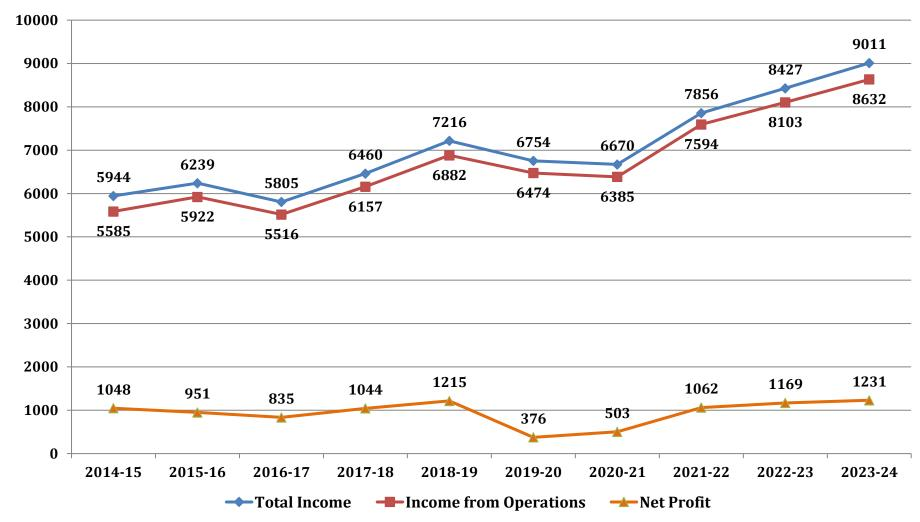
| Sr No | Name of Company                             | Partner  | % Share | Category                |
|-------|---|--|---------|-------------------------|
| 01    | Star Track Terminals Pvt Ltd                | M/s APM Terminals India Pvt<br>Limited.  | 49      | CFS Operation           |
| 02    | Transworld Terminals Dadri Pvt              | M/s Transworld Terminals Pvt. Ltd.   | 49      | CFS Operation           |
| 03    | CMA CGM Logistics Park Pvt Ltd:             | M/s CMA CGM Agencies India Pvt Ltd.  | 49      | CFS Operation           |
| 04    | All Cargo Logistics Park Pvt Ltd:           | M/s AllCargo Logistics Ltd.  | 49      | CFS Operation           |
| 05    | Gateway Terminals India Pvt Ltd             | M/s APMT terminals (AP Moller –<br>Maersk)   | 26      | Port Operation          |
| 06    | India Gateway Terminals Pvt Ltd             | M/s Hindustan Ports Pvt Ltd, M/s<br>Chakiat Infrastructure & Investment Pvt Ltd &<br>M/s Transworld Shipping Services Pvt Ltd                                      | 11.87   | Port Operation          |
| 07    | TCI- CONCOR Multimodal<br>Solutions Pvt Ltd | M/s Transport Corporation of India<br>Ltd.   | 49      | End to End<br>Logistics |
| 08    | Angul Sukinda Railway Ltd:                  | M/s Rail Vikas Nigam Ltd, M/s Jindal Steel & Power Ltd., Odisha Industrial Infrastructure Development Corporation, Govt of Odisha & Odisha Mining Corporation Ltd. | 26      | Rail<br>connectivity    |
| 09    | Himalayan Terminals Pvt. Ltd. (HTPL)        | Interstate Multimodal Transport Pvt Ltd<br>Nepal & Nepal Transit & Warehouse Co. Ltd.  | 40      | ICD Operation at Nepal  |
| 10    | Container Gateway Ltd                       | M/s Gateway Distriparks Ltd.   | 49      | ICD Operation           |



#### YEARLY PERFORMANCE (Rs. In Crore)



#### **FINANCIAL**





#### **DIVIDEND**



| YEAR                                     | 14-15  | 15-16  | 16-17      | 17-18  | 18-19     | 19-20  | 20-21  | 21-22  | 22-23  | 23-24  |
|--|--------|--------|------------|--------|-----------|--------|--------|--------|--------|--------|
| DIVIDEND<br>PAID # (Rs.<br>In Crore)     | 261.27 | 263.21 | 369.97     | 416.76 | 520.95    | 219.35 | 304.65 | 548.36 | 670.22 | 700.69 |
| DIVIDEND<br>AS A % OF<br>EQUITY          | 134%   | 135%   | 152%<br>\$ | 171%   | 171%<br>@ | 72%    | 100%   | 180%   | 220%   | 230%   |
| DIVIDEND #<br>AS A % OF<br>NET<br>PROFIT | 25%    | 33%    | 43%        | 39%    | 43%       | 58.37% | 60.53% | 51.62% | 57.33% | 56.93% |

# Excluding Dividend Distribution Tax.

\$ POST ISSUE OF BONUS SHARES IN THE RATIO OF 1:4

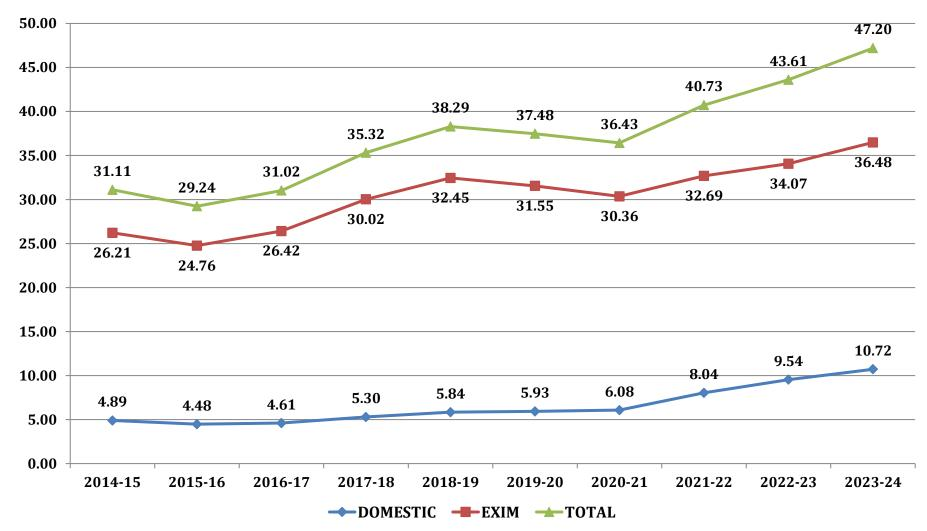
@ POST ISSUE OF BONUS SHARES IN THE RATIO OF 1:4



#### **PERFORMANCE (TEUs in Lakh)**



#### **PHYSICAL**





#### **KEY PERFORMANCE PARAMETERS**



| Hood  | FY'  | FY'                        | FY'                        |  |
|---|--|----------------------------|----------------------------|--|
| Head  | 2021-22  | 2022-23                    | 2023-24                    |  |
| EXIM HDLG (TEUs)                                      | 32,69,026  | 34,06,864                  | 36,48,076                  |  |
| Domestic Hdlg (TEUs)                                  | 8,03,899   | 9,54,267                   | 10,71,908                  |  |
| Total Hdlg (TEUs)                                     | 40,72,925  | 43,61,131                  | 47,19,984                  |  |
| Optg Income (Rs. Cr.)                                 | 7594.45  | 8103.4                     | 8632.49                    |  |
| Total Income (Rs. Cr.)                                | 7857.58  | 8427.42                    | 9010.76                    |  |
| Profit After Tax (Rs. Cr.)                            | 1062.34  | 1169.08                    | 1230.79                    |  |
| NSE Market Cap as on 31 <sup>st</sup> March (Rs. Cr.) | 40,954<br>as on 31-03-2022                           | 35,354<br>as on 31-03-2023 | 53,746<br>as on 31-03-2024 |  |
| Tonnage Mn MT(tfc. by Rail)                           | 47.69  | 48.99                      | 49.11                      |  |
| Net Worth (Rs. Cr.)                                   | 10,777.30  | 11,244.98                  | 11,812.34                  |  |
| Capital employed (Rs. Cr.)                            | 9,251.18   | 9,722.52                   | 10,406.46                  |  |
| Dividend (Rs. Cr.)                                    | 548.36   | 670.22                     | 700.69                     |  |
| Bonus Shares Issued                                   | Apr '08- 1:1, Sep '13-1:2, Apr '17- 1:4, Feb'19 -1:4 |                            |                            |  |



#### **CONCOR INFRASTRUCTURE IN THE SERVICE OF NATION:**

A QUICK SNAPSHOT OF MOVABLE ASSETS (as on 27/05/2024)





17,967 Container Wagons



10 Gantry Cranes



44,492 Containers



20 Fork Lifts



108 Reach Stackers (RST)



24 Shunting Engines




100 LNG Trucks



#### **CUSTOMER-CENTRIC FOCUS AREAS**







#### **Total Logistics solutions**



Green & Sustainable Logistics: LNG/Solar/ Rail/ Paper Less Working











**Collaboration with Market Leaders** 

#### **TOTAL LOGISTICS SOLUTION**



#### A BOUQUET OF SERVICES UNDER A SINGLE WINDOW



Rail Transportation



1<sup>st</sup>/Last
Mile Service



Warehousing



Stevedoring



Customs
Facilitation/
Documentation



Palletization
/Lashing/Choking/
Fumigation



95%
Movement by
Rail , 4 MMLPs
connected on
DFC



Providing end to end logistics service through Mobile App



4 mn sqft warehouse space across the country





Other Value added services



#### FIRST MILE LAST MILE(FMLM) SERVICES



- At present CONCOR's share in total 1<sup>st</sup>/Last mile transportation at our terminals is 25%.
- Our target is to increase this share to 50% by the end of 2024 -25

#### **Achievements**





#### WAREHOUSING



Total warehouse space: 4 mn sqft

Types of warehouses: Transit, Bonded, Cold Chain, Domestic Value added services being provided in the warehouses















#### **OTHER VALUE ADDED SERVICES**



• CONCOR provides several Value Added Services such as Customs facilitation, Fumigation, Palletization, Lashing, Stevedoring, Metal scanning etc to the customers under single window



Customs Clearance/ Border
Clearance / TP Processing

14005



Fumigation services 4815











Volume in 2023-24 in

TUEs

Volume in 2023-24

#### **GREEN & SUSTAINABLE LOGISTICS**











Deployed 100 LNG fueled trucks for road transportation services for customers. 7865 TEUs moved in FY 23-24. Another 200 such trucks likely to be inducted soon.

Signed MoU with M/s IGL & M/s IOCL for setting up of LNG infrastructure at CONCOR's terminals. Solar Panels already installed at ICD Dadri as a pilot project.

Signed MoU with M/s NVVN for creation of infrastructure to generate solar power at CONCOR's terminals.



95 % Cargo moved by Train (less emission of CO2)

100% paper less work

(e-office solutions)





#### **COLLABORATION WITH MARKET LEADERS**









Aims to leverage the strengths of both organizations respective infrastructure and experience to enhance the "ease of doing Business"





- Signed MoUs with leading freight forwarders M/s DB Schenker and M/s PSA MESA for bringing greater supply chain efficiency & bringing down the Logistics cost.
- In order to leverage infrastructure strength of both PSUs, CONCOR and CWC have signed MoU to collaborate in areas of mutual interest.




## USE OF CUTTING-EDGE INFORMATION TECHNOLOGY







AI BASED TERMINAL MANAGEMENT SYSTEM



KNOW YOUR CONTAINER LOCATION (KYCL)



eOFFICE: DIGITAL WORKPLACE SOLUTION



AUTOMATATION OF CONTRACT MANAGEMENT/BILLING



e FORWARDING NOTE



e FILING FACILITIES FOR CUSTOMERS



EMPLOYEE SELF SERVICE PORTAL



#### e-LOGISTICS MOBILE APP



- Mobile app for First Mile & Last Mile Services that offers a unified digital platform for both service providers and customers, enhancing 'Customer Value Creation' across various transportation services.
- ★ Fully automated and paperless operations save valuable time and reduce costs.
- Container Movement throughMobile App 1426 TEUs in FY 23-24







#### AI BASED TERMINAL MANAGEMENT SYSTEM





Automated gate solutions



Al-powered rail and wagon mapping



Real-time container location and job tracking



Al-driven warehouse operations management

#### GATE

- Container number, ISO code
- · Hazard classification
- Damage and deformities
- Seal count
- Truck license plate number

#### RAIL

- Wagon number & position
- Container number, ISO code
- · Hazard classification
- Damage and deformities
- · Seal count

#### YARD

- Accurate container location tracking
- Accurate event capture
- CHE & ITV identity and tracking
- Yard job assignment

#### **WAREHOUSE**

- Cargo loading /unloading count
- Inbound/outbound cargo tracking
- Space allocation
- Equipment utilization

25

#### **AUTOMATED**

Data collection to Decision making

#### **INTEGRATED**

Operational task to Business process

INSIGHTS

Management insights to Operational analytics

#### TERMINAL AUTOMATION BY AI/ML



Increased Data Accuracy Increased Traceability

60%
Reduction in emissions

Enabling swift informed decisions

Improved customer service level

Ease of doing business

Better Safety for Cargo

Higher security and safety

Improved transparency

Ease of data analysis



#### **KNOW YOUR CONTAINER LOCATION (KYCL)**

कॉनकॉर CONCOR

- ➤ Know Your Container Location system provides location of a container lying at any of the CONCOR terminals to the customer.
- ➤ To capture container locations online in the yard, Wireless Hand held RDT's (Radio Data Terminals) have been provided at all major terminals.
- ➤ Locations are captured as and when a container is moved from one location to other within the terminal right from arrival to departure.
- ➤ Facilitates customer round the clock to track their containers through CONCOR's website.







#### **DIGITAL WORKSPACE SOLUTION: eOffice**

- CONCOR is among the pioneer PSU's for implementation of e-Office System.
- This has facilitated paperless office replacing physical file by movement/approval in electronic mode.
- Enhanced/Increased transparency, efficiency productivity and decision making.
- ★ Effective utilization of resources, space, efforts, cost and also environment friendly.







#### **AUTOMATION OF CONTRACT MANAGEMENT BILLING**



 Online Submission of Invoices by Contractors through Digital Signatures round the clock through CONCOR's integrated digital platform (<a href="https://ebillingconcorindia.com/emb">https://ebillingconcorindia.com/emb</a>)





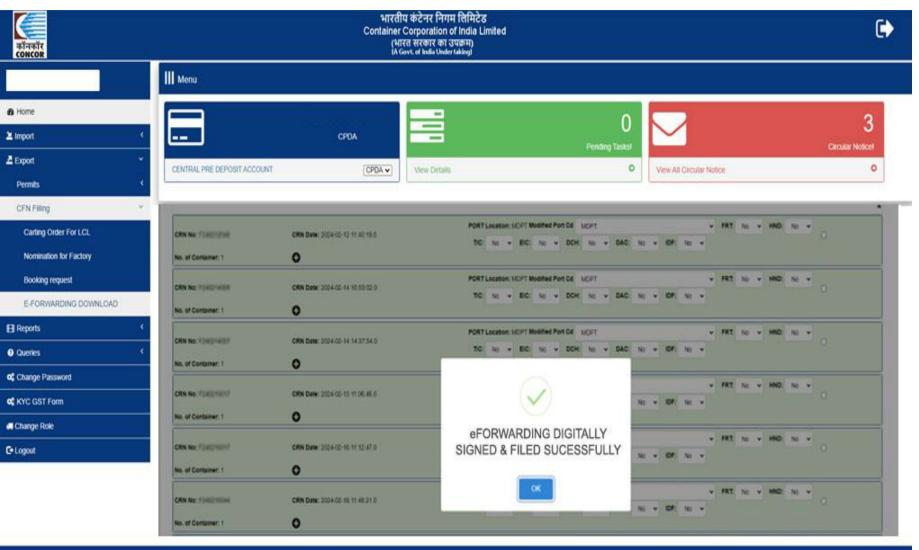
- Integrated with Financial Accounting System(ERP).
- Integrated with GeM Portal
- Online Payments are being processed/ paid to Contractors.





#### e-FORWARDING NOTE FOR STAKEHOLDERS





© 2024 Copyright: Container Corporation of India Limited



Current Browser: Chrome 121

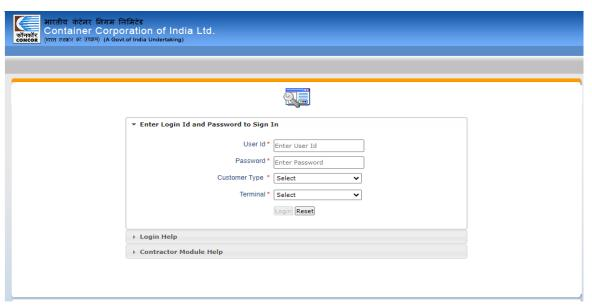
Version 126773

#### e-FILING SYSTEM FOR EXIM OPERATIONS



 e-Filing System for EXIM Operations is available round the clock and can be accessed through <a href="www.ccilweb.com">www.ccilweb.com</a> through digital Signatures

Portal is integrated with Icegate, Railways etc.



- Stakeholders such as Shipping Lines, Exporters, Importers, CHAs, Freight Forwarders, and Joint Ventures (JVs) are provided with an e-filing option enabled by digital signatures for conducting online transactions.
- Integrated e-filing platform saves time and cost & increase transparency and efficiency



#### **EMPLOYEE SELF-SERVICE PORTAL (HRMS)**



- User-friendly Employee Self-Service Portal
- System based on workflow and prevalidation
- Online application and approval features
- ★ Integrated with centralized facial recognition biometric attendance system at all locations, validated for salary and leave (compensatory off)
- ★ Linked with online vigilance clearance system
- Accessible via web and mobile platforms





#### **NEW INITIATIVES**



#### **BULK CEMENT MOVEMENT IN TANK CONTAINER**

INTERNATIONAL NORTH-SOUTH TRANSPORT CORRIDOR (INSTC)

PASSIVE COOLING TECHNOLOGY THROUGH ICE BATTERY

WAREHOUSING THROUGH PPP MODEL

**COASTAL MOVEMENT/INLAND WATERWAYS** 



#### **BULK CEMENT MOVEMENT IN TANK CONTAINER**





✓ Cement companies can plan loading/unloading of cement either at their production/ consumption point or in/out Silos.

✓ Pneumatic Loading/ Unloading. No pit required

✓ Tank can be handled at container siding

✓It will reduce multiple handling and wastage of cement.

✓Entire mode is costeffective and environment friendly.



#### INTERNATIONAL NORTH-SOUTH TRANSPORT CORRIDOR (INSTC)



#### **Introduction to INSTC (International North-South Transport Corridor)**

- > INSTC is a 7200km long multi-modal network of sea, rail, and road routes for carrying cargo from India to Russia via Iran, and CIS countries
- The INSTC agreement was signed in the year 2002 by India, Russia and Iran.

#### Benefits of INSTC (Subject to lifting of all sanctions)

- Shorter Distance and Faster Deliveries: In Comparison to the existing sea route via the Suez Canal, the INSTC route is shorter and less timeconsuming.
- Green Mode of Transportation: The INSTC route consists of Sea cum Rail mode which is greener mode compared to Sea cum Road mode.
- Increased trade volume between member nations: Through the INSTC route, the connectivity with the landlocked Central Asian republics can be improved, thereby increasing the volume of trade.
- Possible synchronization with Baltic, and Nordic corridors: This route can be further extended to the Scandinavian countries like Norway, Finland, Denmark, Sweden etc in future.

#### Role of CONCOR

- Signed a Service Agreement with RZD Logistics (Joint Stock Company of Russian Railways) for the movement of containers via INSTC.
- As per the above agreement, CONCOR will deploy its Container in the INSTC route for the movement from Indian Gateway Ports to Russia.
- The mode of transport will be via Sea up to the Iranian Gateway port and move via rail mode from the Iranian port to Moscow





#### PASSIVE COOLING TECHNOLOGY THROUGH ICE BATTERY



#### Concept/Benefits of ICE BATTERY (IB) **Technology**


- Developed by M/s INNOVATION THRU ENERGY COMPANY LIMITED (ITE), Japan, IB Technology is an environmentally conscious substitute for Dry Ice and Diesel driven Refrigerated Truck.
- Multi-Temperature controlled system for preservation of Pharma/Agri products and other temperature-sensitive products.
- Technology is compatible with 20ft /40ft containers thus facilitating multi-modal movement through land/sea mode.

#### CONCOR'S tie up with M/s ITE, Japan

- MoU signed and 13 containers taken on lease
- Movements carried out in various parts of the country and product being marketed aggressively jointly with team of M/s ITE







Reduce Co2 emission by 70-80 %

By Managing Humidity, the system helps to prevent dehydration and preserve the freshness of perishables for a longer duration

Ice Battery Plates are designed to be reusable, offering significant advantage in terms of cost saving













#### WAREHOUSING THROUGH PPP MODEL



- Development of modern warehousing infrastructure to meet the growing demand for storage & distribution space of various industries including ecommerce, FMCG, etc
- Facilitating public private partnerships for the development, operation & management of state-of-the-art warehouses through JVs/Concession Agreements on BoT/other suitable models to leverage expertise & investment of private sector
- ➤ Eol floated in March 2024 for inviting proposals from the stakeholders. More than 30 prominent companies have shown interest.





#### COASTAL MOVEMENT/INLAND WATERWAYS



#### **COASTAL SHIPPING**

- CONCOR's entry in Coastal Shipping eco-system is expected to widen the outreach & help in providing single-window seamless service to customers utilising multiple modes of transport.
- > Discussions initiated with major stakeholders for connecting cargo originating in Northern India with Southern parts of the country.

#### **INLAND WATERWAYS**

- As per Maritime Vision 2030 Target of Modal Share of Inland Water Transport (IWT) is 5% for 2030 and 7% for 2047.
- ▶ Increase in traffic handled on National waterways: 30.41 MMT in FY 2014-15 to 126.15 MMT in FY 2022-23.
- > 13.22 Lakhs Tonnes of Foodgrains have been transported in last three years.
- > CONCOR is exploring the feasibility of movement of Foodgrain from Varanasi to Tripura through National Waterway 1 & 2.





#### **LEADING SOCIETAL CHANGE**







Health Camps at different locations of CONCOR for stakeholders.



Procurement of medical equipments for PHCs/CHCs etc. at Chandauli, Uttar Pradesh



Development of infrastructure facilities at Ara, Bhojpur Bihar.

#### **LEADING SOCIETAL CHANGE**







Skill training at Tuticorin, TamilNadu and Tughlakabad, New Delhi





Open outdoor GYM machine in Motihari, East Champaran district of Bihar





# CONCOR RANKED 248 AMONGST

# FORTUNE 5

INDIAN COMPANIES





"A customer is the most important visitor on our premises. He is not dependent on us. We are dependent on him. He is not an interruption of our work. He is the purpose of it. He is not an outsider of our business. He is part of it. We are not doing him a favour by serving him. He is doing us a favour by giving us the opportunity to do so."

- Mahatma Gandhi



### THANK YOU





# E Customer Value Creation

