

TML: CS: 2019-20

Listing Department, **BSE Limited**, P. J. Towers, Dalal Street, Mumbai-400001 1st August, 2019

Listing Department, National Stock Exchange of India Ltd. "Exchange Plaza", Bandra – Kurla Complex, Bandra – East, Mumbai- 400 051

Dear Sir/Madam,

SUB: <u>SUBMISSION OF ANNUAL REPORT OF THE COMPANY FOR THE FINANCIAL YEAR</u> ENDED 31st MARCH, 2019

Ref: 1. Regulation 34 of the SEBI (Listing Obligations & Disclosure Requirements)

Regulations, 2015

- 2. BSE Scrip Code: 530199
- 3. NSE Scrip Code: THEMISMED

Pursuant to Regulation 34 of the SEBI (Listing Obligations and Disclosure Requirements) Regulations, 2015, we enclose herewith a copy of the Annual Report of the Company for the financial year ended 31st March, 2019.

We request you to kindly take the same on record.

Thanking you,

Yours faithfully, For **Themis Medicare Ltd.**

MUMBAI

Sangameshwar lyer Company Secretary& Compliance Officer

Themis Medicare Limited

Corporate Office : 11/12, Udyog Nagar, S. V. Road, Goregaon (West), Mumbai - 400 104. India Tel. : 91-22-6760 7080 • Fax : 91-22-6760 7070 / 2874 6621 Regd. Office : Plot No. 69-A, G.I.D.C. Industrial Estate, Vapi - 396 195, Gujarat. CIN No.: L24110GJ1969PLC001590 • Tel / Fax No.: Regd. Off. : 0260 2431447 / 2430219 • E-mail : themis@themismedicare.com • Website : www.themismedicare.com



QUALITY YOU CAN TRUST

Annual Report 2018 - 2019




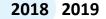
To become the most admired research based pharmaceutical company with leadership in market share, research and profit by:

Including a high performance culture

Manufacturing the highest quality products

Being preferred in - sourcing partner for global pharmaceutical companies for research based unique products







Board of Directors

Shri. Hoshang N. Sinor Chairman

Shri. Vijay G. Agarwal Director

Shri. Hariharan Subramaniam Director

Shri. Humayun Dhanrajgir Director Shri. Rajneesh K. Anand Director

Mr. Lajos Kovacs Representative of Foreign Collaborator

Dr. Gabor Gulacsi Representative of Foreign Collaborator (w. e. f. 29th Mar, 2019) Smt. Jayshree D. Patel Whole-Time Director

Smt. Reena S. Patel Alternate Director to Dr. Gabor Gulacsi

Dr. Sachin D. Patel Managing Director & CEO

Dr. Dinesh S. Patel Executive Vice Chairman

Shri. Sangameshwar Iyer M.Com., ACS & LLB Company Secretary **Shri. Tushar J. Dalal** ACA Chief Financial officer

REGISTERED OFFICE

Plot No. 69A, G.I.D.C. Industrial Estate, Vapi, Dist. Valsad, Gujarat - 396 195. CIN: L24110GJ1969PLC001590

CORPORATE OFFICE

11/12 Udyog Nagar Industrial Estate, S. V. Road, Goregaon (W), Mumbai - 400 104.

STATUTORY AUDITORS M/s. R. P. Sardar & Co. (Chartered Accountants)

COST AUDITORS M/s. B. J. D. Nanabhoy & Co. (Cost Accountants)

SECRETARIAL AUDITORS

M/s. Shirish Shetye & Associates (Company Secretaries)

REGISTRARS & SHARE TRANSFER AGENTS

Link Intime India Pvt. Ltd C 101, 247 Park, L B S Marg, Vikhroli West, Mumbai 400 083. Email: rnt.helpdesk@linkintime.co.in Website: www.linkintime.co.in

BANKERS

Union Bank of India Bank of Baroda

Contents

Message from The Managing Director & CEO02
Notice to Members03
Directors' Report21
Report on Corporate Governance42
Auditors' Report on Consolidated Accounts
Consolidated Financial Statements64
Auditors' Report on
Standalone Accounts122
Standalone Financial Statements130

E-mail: themis@themismedicare.com | visit us at: www.themismedicare.com



Message from

Managing Director & CEO

Dear Stakeholders,

I am happy to address you again as Managing Director & CEO of your Company. At the outset, the Management conveys its gratitude to you for continuing to repose your trust in Themis Medicare Limited as it faces and meets various challenges on its path of growth.

As an Indian pharma company with over 50 years of expertise, we have progressed on the path to providing high-quality products to patients. As a company with a rich legacy of serving the pharma market, we remain focussed on complete compliance to regulatory norms and have integrated our human resources management processes to drive a culture of integrity. We also have a more structured approach to engaging our trade channel partners, with a dedicated team to engage stockists and retailers. This approach has helped us serve our patients and you, our shareholders, better in 2018-19.

The last fiscal, has been a difficult and challenging year for your Company. In 2018, the global economy witnessed slowdown owing to the US-China trade dispute and deceleration across some developed economies. As also reported to you last year, the Company had to fight a prolonged litigation relating to our product Diclofenac Sodium Injection 1ml. Your Company has filed a Writ Petition at the Hon'ble Delhi High Court. The Hon'ble Delhi High Court is seized of this matter, wherein The Drugs Controller General (India) has also been arrayed as respondent. Hence, the matter is subjudice.

However, undeterred by the same, we continued our efforts on strengthening the compliance and quality aspects of our business. We are sure that our dedicated efforts and integrity will continue to enable us to create sustainable value for all stakeholders.

In May, 2019 we marked the completion of 50 years of your Company - another landmark in our history.

As we ended the year under review, your Company takes pride in completing 50 years of serving patients in India and hopes to grow and prosper in the years to come..

Your Company is aware of the need to provide quality affordable products for our customers and towards its intent, it is striving very hard.Rapid and disruptive changes are happening both domestically and globally which will have a bearing on our growth and profitability. However, such changes also throw up many opportunities for growth and profitability which your Company will explore fully.

Coming to the financial performance of your Company in the last fiscal, your Company has achieved turnover of Rs. 18,410.82 Lakhs as compared to Rs. 21,170.67 Lakhs during last financial year. Your Company has incurred net loss after tax of Rs. 1,274.80 Lakhs for the year as compared to net profit after tax of Rs. 914.54 Lakhs during the previous financial year.

Dear shareholders, while the results of the year under review are disappointing, we wish to inform you that we remain committed to deliver good results. We thank you for the trust reposed in us and we will reciprocate the trust placed in us by creating long-term value for your investment.

On behalf of the entire Board, I thank all our valued partners – our bankers, doctors, pharmacists and vendors who have always been very supportive and important contributors to our success.

I am also thankful to all members of the Themis family - our customers, employees and above all, our shareholders who have continued to place faith in the Management of the Company.

Yours sincerely, SD/-**Dr. Sachin D. Patel** Managing Director & CEO



Notice to Members

NOTICE is hereby given that the 49th Annual General Meeting of the Members of **THEMIS MEDICARE LIMITED** will be held at the Registered Office of the Company at Plot No. 69-A, GIDC Industrial Estate, Vapi, Dist. Valsad, Gujarat-396 195 on Tuesday, 27th August, 2019 at 10.30 a.m. to transact the following business:

ORDINARY BUSINESS:

- To receive, consider and adopt the Audited Standalone and Consolidated Financial Statements of the Company for the financial year ended 31st March 2019, together with the Auditors' Report and Directors' Report thereon.
- 2. To appoint a Director in place of Mr. Lajos Kovacs (DIN 01297326) who retires by rotation and being eligible, offers himself for re-appointment.

SPECIAL BUSINESS:

3. Ratification of Remuneration to Cost Auditor

To consider & if thought fit, to pass the following resolution as an **Ordinary Resolution**:

"RESOLVED THAT pursuant to Section 148 and all other applicable provisions of the Companies Act, 2013 read with the Companies (Audit and Auditors) Rules, 2014 (including any statutory modification(s) or re-enactment hereof, for the time being in force), remuneration of Rs. 2,68,000/plus applicable taxes and reimbursement of out of pocket expenses (at actuals), as approved by the Board of Directors of the Company, payable to M/s. B.J.D. Nanabhoy & Co., Cost Accountants (Firm Registration No. 0011) Mumbai, conducting the cost audit of the cost accounts maintained by the Company in respect of bulk drugs and formulations for the financial year ended 31st March, 2020, be and is hereby ratified."

RESOLVED FURTHER THAT the Board of Directors be and is hereby authorised to do all such acts, deeds and things as may be necessary to give effect to this Resolution."

4. Appointment of Dr. Gabor Gulacsi (DIN: 06975242) as a Non Executive Director, liable to retire by rotation.

To consider & if thought fit, to pass, the following resolution as an **Ordinary Resolution**:

"RESOLVED THAT pursuant to the provisions of

Section 152 and other applicable provisions of the Companies Act, 2013 ("the Act") read with the Companies (Appointment and Qualifications of Directors) Rules, 2014 ("the Rules"), including any statutory modification(s) or re-enactment(s) thereof for the time being in force, Dr. Gabor Gulacsi (DIN: 06975242) who was appointed by the Board of Directors as an Additional Director of the Company with effect from March 29, 2019, pursuant to Section 161 of the Act and the Articles of Association of the Company and who holds office upto the date of this Annual General Meeting, be and is hereby appointed as a Director of the Company liable to retire by rotation."

5. Re-appointment of Mr. Hoshang Sinor (DIN: 00074905) as an Independent Director for a second term of three consecutive years, in terms of Section 149 of the Companies Act, 2013.

To consider & if thought fit, to pass the following resolution as a **Special Resolution**:

"RESOLVED THAT pursuant to the provisions of Section 149 and 152 read with Schedule IV and other applicable provisions, if any, of the Companies Act, 2013 and Companies (Appointment and Qualifications of Directors) Rules, 2014 (including any statutory modification(s) or re-enactment thereof, for the time being in force) and SEBI (Listing Obligations and Disclosure Requirements) Regulations, 2015, as amended from time to time, Mr. Hoshang Sinor (DIN: 00074905), whose term of office expires at this 49th Annual General Meeting, be and is hereby re-appointed as an Independent Director, for a further term of three (3) consecutive years commencing from the conclusion of this 49th Annual General Meeting till the conclusion of the 52nd Annual General Meeting of the Company."

6. Re-appointment of Mr. Humayun Dhanrajgir (DIN: 00004006) as an Independent Director for a second term of two consecutive years, in terms of Section 149 of the Companies Act, 2013.

To consider & if thought fit, to pass the following resolution as a **Special Resolution**:

"RESOLVED THAT pursuant to the provisions of Section 149 and 152 read with Schedule IV and otherapplicable provisions, if any, of the Companies



Act, 2013 and Companies (Appointment and Qualifications of Directors) Rules, 2014 (including any statutory modification(s) or re-enactment thereof, for the time being in force) and SEBI (Listing Obligations and Disclosure Requirements) Regulations, 2015, as amended from time to time, Mr. Humayun Dhanrajgir (DIN: 00004006), whose term of office expires at this 49th Annual General Meeting, be and is hereby re-appointed as an Independent Director, for a further term of two (2) consecutive years commencing from the conclusion of this 49th Annual General Meeting till the conclusion of the 51st Annual General Meeting till the Company."

7. Re-appointment of Mr. Vijay Agarwal (DIN: 00058548) as an Independent Director for a second term of four consecutive years, in terms of Section 149 of the Companies Act, 2013.

To consider & if thought fit, to pass the following resolution as a **Special Resolution**:

"RESOLVED THAT pursuant to the provisions of Section 149 and 152 read with Schedule IV and other applicable provisions, if any, of the Companies Act, 2013 and Companies (Appointment and Qualifications of Directors) Rules, 2014 (including any statutory modification(s) or re-enactment thereof, for the time being in force) and SEBI (Listing Obligations and Disclosure Requirements) Regulations, 2015, as amended from time to time, Mr. Vijay Agarwal (DIN: 00058548), whose term of office expires at this 49th Annual General Meeting, be and is hereby re-appointed as an Independent Director, for a further term of four (4) consecutive years commencing from the conclusion of this 49th Annual General Meeting till the conclusion of the 53rd Annual General Meeting of the Company."

8. Re-appointment of Mr. Hariharan Subramaniam (DIN: 00162200) as an Independent Director for a second term of five consecutive years, in terms of Section 149 of the Companies Act, 2013.

To consider & if thought fit, to pass the following resolution as a **Special Resolution**:

"RESOLVED THAT pursuant to the provisions of Section 149 and 152 read with Schedule IV and otherapplicable provisions, if any, of the Companies Act, 2013 and Companies (Appointment and Qualifications of Directors) Rules, 2014 (including any statutory modification(s) or re-enactment thereof, for the time being in force) and SEBI (Listing Obligations and Disclosure Requirements) Regulations, 2015, as amended from time to time, Mr. Hariharan Subramaniam (DIN: 00162200), whose term of office expires at this 49th Annual General Meeting, be and is hereby re-appointed as an Independent Director, for a further term of five (5) consecutive years commencing from the conclusion of this 49th Annual General Meeting till the conclusion of the 54th Annual General Meeting of the Company."

9. Continuation of Mr. Hoshang Sinor (DIN: 00074905) as an Independent Director of the Company who will be attaining the age of Seventy-five years during second terms.

To consider & if thought fit, to pass the following resolution as a **Special Resolution**:

"RESOLVED THAT pursuant to the provisions of Regulation 17(1A) of SEBI (Listing Obligations and Disclosure Requirements) Regulations, 2015 as amended and other applicable provisions if any, consent of the members be and is hereby accorded for continuation of Directorship beyond the age of 75 years of Mr. Hoshang Sinor (DIN: 00074905), who is proposed to be re-appointed as Independent Director of the Company at this AGM for a second term of three (3) consecutive years commencing from this Annual General Meeting and who will be attaining the age of 75 years during the second term of his Directorship as Independent Director of the Company."

10. Restructuring of existing Remuneration payable to Dr. Dinesh S. Patel (DIN: 00033273) as a Whole-Time Director designated as "Executive Vice Chairman".

To consider & if thought fit, to pass the following resolution as a **Special Resolution**:

"RESOLVED THAT pursuant to the provisions of Sections 196, 197, 203 and any other applicable provisions of the Companies Act, 2013 and the rules made thereunder (including any statutory modification(s) or re-enactment thereof), read with Schedule V to the Companies Act, 2013 and in partial modification of the relevant resolutions passed at the 47th Annual General Meeting of the Company held on 27.09.2017, consent of the Company be and is hereby accorded to restructure the existing remuneration payable to Dr. Dinesh



S. Patel, Whole-Time Director (Designated as "Executive Vice Chairman") of the Company, w.e.f. 14th February, 2018 on the remuneration, terms and conditions as approved by the Nomination and Remuneration Committee and as set out in the explanatory statement annexed to the notice, for the remaining period of his remuneration tenure i.e. upto 13.02.2020.

RESOLVED FURTHER THAT consent of the Company be and is hereby accorded to pay the remuneration, as set out in the Explanatory Statement annexed to this Notice convening the Annual General Meeting, to Dr. Dinesh S. Patel (DIN: 00033273), as Executive Vice Chairman of the Company for a further period of two years i.e. upto February 13, 2022 i.e. till the date of end of his current appointment tenure.

RESOLVED FURTHER THAT except for the aforesaid restructure in salary/perquisites, all other terms and conditions of his appointment as the Whole-Time Director of the Company, as approved by the resolution passed at the 47th Annual General Meeting of the Company held on 27.09.2017, shall remain unchanged.

RESOLVED FURTHER THAT the Board of Directors be and is hereby authorized to alter or vary the scope of remuneration of Dr. Dinesh S. Patel (DIN: 00033273), Whole-Time Director, including the monetary value thereof, to the extent approved by the Nomination and Remuneration Committee from time to time as may be considered appropriate, subject to the overall limits specified by this resolution and the Companies Act, 2013.

RESOLVED FURTHER THAT the Board and / or its Committee be and is hereby authorised in its absolute discretion to decide/determine, fix and/ or vary/alter/modify within the limit stated above, the remuneration (including Remuneration in the event of absence or inadequacy of profits in any financial year) payable to Dr. Dinesh S. Patel (DIN: 00033273), from time to time and to comply with all legal provisions and to do all such acts, deeds, things and matters etc., as may be considered necessary, desirable, expedient or proper to give effect to this resolution."

11. Restructuring of existing Remuneration payable to Mrs. Jayshree D. Patel (DIN: 00033316) as a Whole-Time Director.

To consider & if thought fit, to pass the following resolution as a **Special Resolution**:

"RESOLVED THAT pursuant to the provisions of Sections 196, 197, 203 and any other applicable provisions of the Companies Act, 2013 and the rules made thereunder (including any statutory modification(s) or re-enactment thereof), read with Schedule V to the Companies Act, 2013 and in partial modification of the relevant resolutions passed at the 47th and 48th Annual General Meeting of the Company held on 27.09.2017 and 07.09.2018, respectively, consent of the Company be and is hereby accorded to restructure the existing remuneration payable to Mrs. Jayshree D. Patel (DIN: 00033316), Whole-Time Director of the Company, w.e.f. 28th March, 2018 on the remuneration, terms and conditions as approved by the Nomination and Remuneration Committee and as set out in the explanatory statement annexed to the notice, for the remaining period of her remuneration tenure i.e. upto 27.03.2020.

RESOLVED FURTHER THAT consent of the Company be and is hereby accorded to pay the remuneration, as set out in the Explanatory Statement annexed to this Notice convening the Annual General Meeting, to Mrs. Jayshree D. Patel (DIN: 00033316), as Whole-Time Director of the Company for a further period of two years i.e. upto March 27, 2022 i.e. till the date of end of her current appointment tenure.

RESOLVED FURTHER THAT except for the aforesaid restructure in salary/perquisites, all other terms and conditions of her appointment as the Whole-Time Director of the Company, as approved by the resolution passed at the 47th and 48th Annual General Meeting of the Company held on 27.09.2017 and 07.09.2018 respectively, shall remain unchanged.

RESOLVED FURTHER THAT the Board of Directors be and is hereby authorized to alter or vary the scope of remuneration of Mrs. Jayshree D. Patel (DIN: 00033316), Whole-Time Director, including



the monetary value thereof, to the extent approved by the Nomination and Remuneration Committee from time to time as may be considered appropriate, subject to the overall limits specified by this resolution and the Companies Act, 2013.

RESOLVED FURTHER THAT the Board and / or its Committee be and is hereby authorised in its absolute discretion to decide/determine, fix and/ or vary/alter/modify within the limit stated above, the remuneration (including Remuneration in the event of absence or inadequacy of profits in any financial year) payable to Mrs. Jayshree D. Patel (DIN: 00033316), from time to time and to comply with all legal provisions and to do all such acts, deeds, things and matters etc., as may be considered necessary, desirable, expedient or proper to give effect to this resolution."

12. Restructuring of existing Remuneration payable to Dr. Sachin D. Patel (DIN: 00033353) as Managing Director & CEO.

To consider & if thought fit, to pass the following resolution as a **Special Resolution:**

"RESOLVED THAT pursuant to the provisions of Sections 196, 197, 203 and any other applicable provisions of the Companies Act, 2013 and the rules made thereunder (including any statutory modification(s) or re-enactment thereof), read with Schedule V to the Companies Act, 2013 and in partial modification of the relevant resolution passed at the 47th Annual General Meeting of the Company held on 27.09.2017, consent of the Company be and is hereby accorded to restructure the existing remuneration payable to Dr. Sachin D. Patel (DIN: 00033353), Managing Director & CEO of the Company, w.e.f. 14th February, 2018 on the remuneration, terms and conditions as approved by the Nomination and Remuneration Committee and as set out in the explanatory statement annexed to the notice, for the remaining period of his remuneration tenure i.e. upto 13.02.2020.

RESOLVED FURTHER THAT consent of the Company be and is hereby accorded to pay the remuneration, as set out in the Explanatory Statement annexed to this Notice convening the Annual General Meeting, to Dr. Sachin D. Patel (DIN: 00033353), Managing Director & CEO of the Company for a further period of two years i.e. upto February 13, 2022 i.e. till the date of end of his current appointment tenure.

RESOLVED FURTHER THAT except for the aforesaid restructure in salary/perquisites, all other terms and conditions of his appointment as the Whole-Time Director of the Company, as approved by the resolution passed at the 47th Annual General Meeting of the Company held on 27.09.2017, shall remain unchanged.

RESOLVED FURTHER THAT the Board of Directors be and is hereby authorized to alter or vary the scope of remuneration of Dr. Sachin D. Patel (DIN: 00033353), Managing Director & CEO, including the monetary value thereof, to the extent approved by the Nomination and Remuneration Committee from time to time as may be considered appropriate, subject to the overall limits specified by this resolution and the Companies Act, 2013.

RESOLVED FURTHER THAT the Board and / or its Committee be and is hereby authorised in its absolute discretion to decide/determine, fix and/ or vary/alter/modify within the limit stated above, the remuneration (including Remuneration in the event of absence or inadequacy of profits in any financial year) payable to Dr. Sachin D. Patel (DIN: 00033353), Managing Director & CEO from time to time and to comply with all legal provisions and to do all such acts, deeds, things and matters etc., as may be considered necessary, desirable, expedient or proper to give effect to this resolution."

By order of the Board of Directors

SD/-

Sangameshwar Iyer

Company Secretary & Compliance Officer Membership No. A6818 Place : MUMBAI Date : 28th May, 2019 Regd. Office : Plot no. 69-A, GIDC Industrial Estate, Vapi-396 195, Dist. Valsad, (Gujarat).

CIN : L24110GJ1969PLC001590.



NOTES:

A MEMBER OF THE COMPANY ENTITLED TO ATTEND AND VOTE AT THE ANNUAL GENERAL MEE TING IS ENTITLED TO APPOINT A PROXY TO ATTEND AND VOTE ON A POLL INSTEAD OF HIMSELF AND A PROXY NEED NOT BE A MEMBER OF THE COMPANY.

- At the 47th AGM, M/s. R. P. Sardar & Co., Chartered Accountants (Firm Registration No. 109273W) were appointed as Statutory Auditors of the Company for a period of 5 years untill the conclusion of the 52nd AGM of the Company. The ratification of their appointment pursuant to Section 139 of the Companies Act, 2013 is not required in terms of notification no. SO 1833(E) dated 7th May, 2018 issued by the Ministry of Corporate Affairs and accordingly, the item has not been included in the Ordinary Business of this AGM Notice.
- 2. The Instrument appointing the Proxy, duly completed, stamped and signed, should reach the Registered Office of the Company not less than forty-eight hours before the time of the Annual General Meeting. Members are requested to note that a person can act as a proxy on behalf of members not exceeding fifty and holding in the aggregate not more than ten percent of the total share capital of the Company carrying voting rights. In case a proxy is proposed to be appointed by a member holding more than ten percent of the total share capital of the Company carrying voting rights, then such proxy shall not act as a proxy for any other person or shareholder.
- 3. The business set out in the Notice will be transacted through electronic voting system and the Company is providing facility for voting by electronic means. Instructions and other information relating to e-voting are given in this Notice.
- 4. Corporate members intending to send their authorised representatives to attend the Meeting are requested to send to the Company a certified true copy of the Board Resolution authorising their representative to attend and vote on their behalf at the Meeting.
- 5. In terms of Section 152 of the Companies Act, 2013, Mr. Lajos Kovacs (DIN 01297326), Director, retires by rotation at the ensuing Annual General Meeting and being eligible, offers himself for re-appointment. The Board of Directors of the Company recommends his re-appointment.
- 6. The details of the Directors seeking appointment/reappointment under item nos. 2 and 4 to 9 of this Notice, is annexed hereto in terms of Regulation 36(3) of the SEBI (Listing Obligation and Disclosure Requirement) Regulations, 2015 and Secretarial Standard 2 on General Meetings.
- 7. A Statement pursuant to Section 102(1) of the Companies Act, 2013, relating to the Special Business to be transacted at the Meeting is annexed hereto.
- 8. Members are requested to bring their attendance slip along with their copy of Annual Report to the Meeting.
- 9. In case of joint holders attending the Meeting, only such joint holder who is higher in the order of names will be entitled to vote.
- 10. Relevant documents referred to in the accompanying Notice and the Statements are open for inspection by the members at the Registered Office of the Company on all working days, except Saturdays, during business hours up to the date of the Meeting.
- 11. The Company has notified closure of Register of Members and Share Transfer Books from Wednesday, 21st August, 2019 to Tuesday, 27th August, 2019 (both days inclusive).
- 12. Members are informed that there is no dividend amount remaining unclaimed and due for transfer on to the Investor Education and Protection Fund [IEPF] established by the Central Government in terms of the Companies Act, 2013.





The Company has transferred the unpaid or unclaimed dividends declared up to financial year 2010-11, from time to time, to the Investor Education and Protection Fund (the IEPF) established by the Central Government.

Pursuant to the provisions of IEPF Authority (Accounting, Audit, Transfer and Refund) Rules, 2016, the Company has already transferred all shares (in respect of which dividend has not been paid or claimed for seven consecutive years or more) to designated Demat Account of the IEPF Authority maintained with NSDL. Members who have so far not claimed or collected their dividends for the said period may claim their dividend and shares from the Investor Education and Protection Fund, by submitting an application in the prescribed form.

13. The Securities and Exchange Board of India (SEBI) has mandated the submission of Permanent Account Number (PAN) by every participant in securities market. Members holding shares in electronic form are, therefore, requested to submit their PAN to their Depository Participants with whom they are maintaining their demat accounts. Members holding shares in physical form can submit their PAN to the Company/ Link Intime India Pvt Ltd (Company's Registrar & Share Transfer Agents) and complete their KYC formalities as mandated by law. Members, who have not registered their e-mail addresses so far, are requested to register their e-mail address for receiving all communication including Annual Report, Notices, Circulars, etc. from the Company electronically.

14. The instructions for shareholders voting electronically are as under:

The instructions for shareholders voting electronically are as under:

(i) The voting period begins on August 24, 2019 at 9:00 am and ends on August 26, 2019 at 5:00 pm. During this period shareholders' of the Company, holding shares either in physical form or in dematerialized form, as on the cut-off date (record date) of 16th August, 2019 may cast their vote electronically. The e-voting module shall be disabled by CDSL for voting thereafter.

The shareholders should log on to the e-voting website <u>www.evotingindia.com</u>.

- (ii) Click on Shareholders / Members
- (iii) Now Enter your User ID
 - a. For CDSL: 16 digits beneficiary ID,
 - b. For NSDL: 8 Character DP ID followed by 8 Digits Client ID,
 - c. Members holding shares in Physical Form should enter Folio Number registered with the Company.
- (iv) Next enter the Image Verification as displayed and Click on Login.

If you are holding shares in demat form and had logged on to <u>www.evotingindia.com</u> and voted on an earlier voting of any company, then your existing password is to be used.

(v) If you are a first time user follow the steps given below:

	For Members holding shares in Demat Form and Physical Form
PAN	 Enter your 10 digit alpha-numeric PAN issued by Income Tax Department (Applicable for both demat shareholders as well as physical shareholders) Members who have not updated their PAN with the Company/Depository Participant are requested to use 10 digit sequence number printed in BOLD at TOP RIGHT SIDE of the address sticker affixed on this Annual Report.
Dividend Bank Details OR Date of Birth (DOB)	 Enter the Dividend Bank Details or Date of Birth (in dd/mm/yyyy format) as recorded in your demat account or in the company records in order to login. If both the details are not recorded with the depository or company please enter the member id / folio number in the Dividend Bank details field as mentioned in instruction (iv).



- (vi) After entering these details appropriately, click on "SUBMIT" tab.
- (vii) Members holding shares in physical form will then directly reach the Company selection screen. However, members holding shares in demat form will now reach 'Password Creation' menu wherein they are required to mandatorily enter their login password in the new password field. Kindly note that this password is to be also used by the demat holders for voting for resolutions of any other company on which they are eligible to vote, provided that company opts for e-voting through CDSL platform. It is strongly recommended not to share your password with any other person and take utmost care to keep your password confidential.
- (viii) For Members holding shares in physical form, the details can be used only for e-voting on the resolutions contained in this Notice.
- (ix) Click on the EVSN for the relevant <Company Name> on which you choose to vote.
- (x) On the voting page, you will see "RESOLUTION DESCRIPTION" and against the same the option "YES/NO" for voting. Select the option YES or NO as desired. The option YES implies that you assent to the Resolution and option NO implies that you dissent to the Resolution.
- (xi) Click on the "RESOLUTIONS FILE LINK" if you wish to view the entire Resolution details.
- (xii) After selecting the resolution you have decided to vote on, click on "SUBMIT". A confirmation box will be displayed. If you wish to confirm your vote, click on "OK", else to change your vote, click on "CANCEL" and accordingly modify your vote.
- (xiii) Once you "CONFIRM" your vote on the resolution, you will not be allowed to modify your vote.
- (xiv) You can also take a print of the votes cast by clicking on "Click here to print" option on the Voting page.
- (xv) If a demat account holder has forgotten the changed password then Enter the User ID and the image verification code and click on Forgot Password & enter the details as prompted by the system.
- (xvi) Shareholders can also cast their vote using CDSL's mobile app m-Voting available for android based mobiles. The m-Voting app can be downloaded from Google Play Store. Apple and Windows phone users can download the app from the App Store and the Windows Phone Store respectively. Please follow the instructions as prompted by the mobile app while voting on your mobile.

(xvii) Note for Non – Individual Shareholders and Custodians

- a. Non-Individual shareholders (i.e. other than Individuals, HUF, NRI etc.) and Custodian are required to log on to <u>www.evotingindia.com</u> and register themselves as Corporates.
- b. A scanned copy of the Registration Form bearing the stamp and sign of the entity should be emailed to <u>helpdesk.evoting@cdslindia.com</u>.
- c. After receiving the login details a Compliance User should be created using the admin login and password. The Compliance User would be able to link the account(s) for which they wish to vote on.
- d The list of accounts linked in the login should be mailed to helpdesk.evoting@cdslindia.com and on approval of the accounts they would be able to cast their vote.
- e A scanned copy of the Board Resolution and Power of Attorney (POA) which they have issued in favour of the Custodian, if any, should be uploaded in PDF format in the system for the scrutinizer to verify the same.
- (xviii) In case you have any queries or issues regarding e-voting, you may refer the Frequently Asked Questions ("FAQs") and e-voting manual available at <u>www.evotingindia.com</u>, under help section or write an email to <u>helpdesk.evoting@cdslindia.com</u>.



Annexure to Notice

EXPLANATORY STATEMENT PURSUANT TO SECTION 102(1) OF THE COMPANIES ACT, 2013 ("the Act")

The following Statement sets out all material facts relating to the Special Business mentioned in the accompanying Notice:

Item No. 3:

In pursuance of Section 148 of the Companies Act, 2013 and Rule 14 of the Companies (Audit and Auditors) Rules, 2014, the Company is required to appoint a Cost Auditor to audit the cost records of the applicable products of the Company.

On the recommendation of the Audit & Risk Management Committee at its meeting held on 28th May, 2019, the Board has, considered and approved the appointment of M/s. B. J. D. Nanabhoy & Co., Cost Accountants, Mumbai as the cost auditor for the financial year 2019-20 at a remuneration of Rs. 2,68,000/- per annum (plus applicable taxes) and reimbursement of out of pocket expenses, if any, in connection with the Cost Audit.

None of the Directors or Key Managerial Personnel of the Company or their relatives are concerned or interested, financially or otherwise in this Resolution.

The Directors recommend the above resolution for passing by the shareholders.

Item No. 4:

Pursuant to the provisions of Sections 152, 161(1) and other applicable provisions of the Act read with applicable Rules framed there under and the Articles of Association of the Company, the Board of Directors had, on the recommendation of the Nomination and Remuneration Committee, appointed Dr. Gabor Gulacsi as an Additional Director of the Company with effect from March 29, 2019. The term of office of Dr. Gabor Gulacsi expires at the ensuing Annual General Meeting

Dr. Gabor Gulacsi is an Economist and holds Doctorate in Economic Sciences and well experienced in the field of finance and management and general business administration.

Dr. Gabor Gulacsi is on the Board of Richter Themis Medicare (India) Private Limited. The Board recommends passing of the Ordinary Resolution as set out in the Item no. 4 of the Notice for the appointment of Dr. Gabor Gulacsi as a Director, liable to retire by rotation.

Except Dr. Gabor Gulacsi being an appointee, none of the Directors and Key Managerial Personnel of the Company and their relatives are concerned or interested, financially or otherwise, in the resolution set out at Item No.5.

Item No. 5 to 8:

As per the provisions of Section 149, Section 152 and Schedule IV of the Companies Act, 2013 read with rules thereunder, the Company had appointed Mr. Hoshang Sinor (DIN: 00074905), Mr. Vijay Agarwal (DIN: 00058548), Mr. Humayun Dhanrajgir (00004006) and Mr. Hariharan Subramaniam (DIN: 00162200) as Independent Directors as per the requirement of the Companies Act, 2013 at the 44th Annual General Meeting of the Company held on September 29, 2014 for a term of 5 years upto ensuing 49th Annual General Meeting of the Company.

Since, Mr. Hoshang Sinor (DIN: 00074905), Mr. Vijay Agarwal (DIN: 00058548), Mr. Humayun Dhanrajgir (00004006) and Mr. Hariharan Subramaniam (DIN: 00162200), Independent Directors of the Company have completed one term, they are further eligible for re-appointment for one more term of upto 5 years.

Based on the performance evaluation of the Directors and keeping in view their experience and expertise, their re-appointment as an Independent Directors of the Company is recommended by the Nomination & Remuneration Committee and Board of Directors of the Company at their respective meeting held on May 28, 2019 for a second term as provided in the resolution, and they shall not be liable to retire by rotation at the Annual General Meeting as provided under Section 152(6) of the Companies Act, 2013.

The Company has received declarations from Independent Directors confirming that they meet with the criteria of Independence as prescribed under subsection (6) of Section 149 of the Companies Act, 2013 and as per SEBI (Listing Obligations and Disclosure Requirements) Regulations, 2015. In the opinion of the Board, they fulfill the conditions specified in the said Act for reappointment as Independent Directors.



The brief profile of all Directors seeking appointment/ re-appointment is mentioned in the Annexure to the notice under "**Details of Directors seeking appointment/re-appointment**" forming part of this Notice and details of remunerations paid/payable are as provided in the Corporate Governance Report forming part of the Annual Report for 2018-19.

The Board recommends the Resolution as set out in item no. 5 to 8 of the Notice for approval of the Members.

None of the Directors or Key Managerial Personnel of the Company and their relatives, other than the appointee directors, is in any way concerned or interested in the Resolutions, as set out in item no. 5 to 8 of the Notice.

Item No. 9:

Regulation 17(1A) of SEBI (Listing Obligations and Disclosure Requirements) Regulations, 2015 notified on June 7, 2018 prescribes that no listed entity shall appoint a person or continue the Directorship of any person as a Non-Executive Director who has attained the age of seventy five years unless a Special Resolution is passed to that effect.

Mr. Hoshang Sinor (DIN: 00004006) who is proposed to be reappointed as an Independent Director of the Company for a second term under Item No. 5 of this Notice by way of special resolution, will be attaining the age of 75 years on 5th December, 2019 i.e. during his second term.

Mr. Hoshang Sinor is Ph. D in Economics Science and has wide experience in Banking & Finance at Senior Management Level. The brief profile of Mr. Hoshang Sinor is mentioned in the Annexure to the notice under "**Details of directors seeking appointment/reappointment**" forming part of this Notice and details of remuneration paid/payable are as provided in the Corporate Governance Report forming part of the Annual Report for 2018-19.

The Board recommends the continuation of Mr. Hoshang Sinor as a Director to the members.

None of the Directors or Key Managerial Personnel of the Company and their relatives, other than Mr. Hoshang Sinor, is in any way concerned or interested in the Resolution, as set out in item no. 9 of the Notice.

Item No.10 to 12:

The shareholders will recall the resolution passed at the 47th Annual General Meeting (AGM) of the Company held on 27th September, 2017, wherein the members of the Company approved appointment of Dr. Dinesh S. Patel, Whole-Time Director (Designated as "Executive Vice Chairman", Dr. Sachin D. Patel as Managing Director & CEO and Mrs. Jayshree D. Patel as Whole-Time Director for a period of 5 years with effect from 14th February, 2017, 14th February, 2017 and 28th March, 2017, respectively.

In line with the benefits of Leave Travel Concession and other perquisites extended to the all senior level officers/employees, the Board of Directors at its meeting held on 14th November, 2018, on the recommendations made by the Nomination and Remuneration Committee, has approved the proposal for restructure in the remuneration of Dr. Dinesh S. Patel, Whole-Time Director (Designated as "Executive Vice Chairman", Dr. Sachin D. Patel as Managing Director & CEO and Mrs. Jayshree D. Patel as Whole-Time Director (Collectively referred to as "Executive Directors") by restructuring the existing remuneration of Dr. Dinesh S. Patel, Executive Vice Chairman, Dr. Sachin D. Patel, Managing Director & CEO and Mrs. Jayshree D. Patel, Whole-Time Director with effect from 14th February, 2018, 14th February, 2018 and 28th March, 2018, respectively to provide them with the benefits of Leave Travel Concession and other perquisites for the remaining period left in their 3 years remuneration tenure as approved by shareholders and to pay the remuneration for a further period of two years i.e. upto February 13, 2022, February 13, 2022 and March 27, 2022, respectively i.e. till the date of end of their current appointment tenure.

The revised Remuneration payable to Dr. Dinesh S. Patel, Whole-Time Director (Designated as "Executive Vice Chairman", Dr. Sachin D. Patel as Managing Director & CEO and Mrs. Jayshree D. Patel as Whole-Time Director with effect from with effect from 14th February, 2018, 14th February, 2018 and 28th March, 2018, respectively is as under:

- 1. Revised remuneration of Dr. Dinesh S. Patel, Executive Vice Chairman.
 - 1. Salary of Rs. <u>5.25</u> Lakhs per month.
 - 2. Any increase in the salary will be decided on a yearly basis, as approved by the



Nomination and Remuneration Committee and the Board of Directors in accordance with provisions of Schedule V and other applicable provisions of the Companies Act, 2013.

In addition to above, he shall be entitled to the following perquisites:

- 1. Contribution to Provident Fund, Superannuation Fund or Annuity Fund, if any, to the extent these either singly or put together are not taxable under the Income Tax Act, 1961.
- Contribution, if any, to Gratuity Trust not exceeding half a month's salary for each completed year of service.
- 3. Provision of Car for use on Company's business.
- 4. Leave Travel Concession : Reimbursements of actual travelling expenses for proceeding on leave with family to anywhere in India or abroad as per rules of the Company.
- 5. Reimbursement of Club Fees: Subject to maximum of two clubs.
- Personal Accident Insurance :
 "Family means spouse, dependent children and dependant parents
- 7. Reimbursement of Telephone expenses.
- 8. Encashment of leave at the end of the tenure.

Reimbursement of following:

- 1. Electricity, gas, water bill & other utilities
- 2. Maintenance and other major repairs at residential premises
- Reimbursement of actual medical expenses including hospitalization for self and family members
- 4. Family members includes self, spouse and dependent children.

Commission, if any, payable as per the provisions of the Companies Act, 2013 and as determined by the Nomination and Remuneration Committee of the Company from time to time"

- 2. Revised remuneration of Dr. Sachin D. Patel, Managing Director & CEO
 - 1. Salary of Rs. <u>4.99</u> Lakhs per month.
 - 2. Any increase in the salary will be decided on a yearly basis, as approved by the Nomination and Remuneration Committee and the Board of Directors in accordance with provisions of Schedule V and other applicable provisions of the Companies Act, 2013.

In addition to above, he shall be entitled to the following perquisites:

- 1. Contribution to Provident Fund, Superannuation Fund or Annuity Fund, if any, to the extent these either singly or put together are not taxable under the Income Tax Act, 1961.
- Contribution, if any, to Gratuity Trust not exceeding half a month's salary for each completed year of service.
- 3. Provision of Car for use on Company's business.
- 4. Leave Travel Concession: Reimbursements of actual travelling expenses for proceeding on leave with family to anywhere in India or abroad as per rules of the Company.
- 5. Reimbursement of Club Fees: Subject to maximum of two clubs.
- 6. Personal Accident Insurance :

Family means spouse, dependent children and dependant parents

- 7. Reimbursement of Telephone expenses.
- 8. Encashment of leave at the end of the tenure.

Reimbursement of following:

- 1. Electricity, gas, water bill & other utilities
- 2. Maintenance and other major repairs at residential premises
- 3. Reimbursement of actual medical expenses including hospitalization for self and family members
- 4. Family members includes self, spouse and dependent children.



Commission, if any, payable as per the provisions of the Companies Act, 2013 and as determined by the Nomination and Remuneration Committee of the Company from time to time"

3. Revised remuneration of Mrs. Jayshree D. Patel, Whole-Time Director

- 1. Salary of Rs. **<u>3.68</u>** Lakhs per month.
- 2. Any increase in the salary will be decided on a yearly basis, as approved by the Nomination and Remuneration Committee and the Board of Directors in accordance with provisions of Schedule V and other applicable provisions of the Companies Act, 2013.

In addition to above, he shall be entitled to the following perquisites:

- 1. Contribution to Provident Fund, Superannuation Fund or Annuity Fund, if any, to the extent these either singly or put together are not taxable under the Income Tax Act, 1961.
- 2. Contribution, if any, to Gratuity Trust not exceeding half a month's salary for each completed year of service.
- 3. Provision of Car for use on Company's business.
- Leave Travel Concession: Reimbursements of actual travelling expenses for proceeding on leave with family to anywhere in India or abroad as per rules of the Company.
- 5. Personal Accident Insurance :

Family means spouse, dependent children and dependant parents

- 6. Reimbursement of Telephone expenses.
- 7. Encashment of leave at the end of the tenure.

Reimbursement of following:

- 1. Electricity, gas, water bill & other utilities
- 2. Maintenance and other major repairs at residential premises
- Reimbursement of actual medical expenses including hospitalization for self and family members
- 4. Family members includes self, spouse and dependent children.

Commission, if any, payable as per the provisions of the Companies Act, 2013 and as determined by the Nomination and Remuneration Committee of the Company from time to time"

Except for the aforesaid revision in salary/ perquisites, all other terms and conditions of their appointment as approved earlier, shall remain unchanged.

None of the Directors or Key Managerial Personnel of the Company and their relatives, except Dr. Dinesh S. Patel, Whole-Time Director (Designated as "Executive Vice Chairman", Dr. Sachin D. Patel as Managing Director & CEO and Mrs. Jayshree D. Patel as Whole-Time Director and their relative, is in any way concerned or interested in the Resolutions, as set out in item no. 10 to 12 of the Notice.

By order of the Board of Directors

SD/-

Sangameshwar Iyer

	Company Secretary & Compliance Officer
	Membership No. A6818
Place	: MUMBAI
Date	: 28 th May, 2019
Regd. Offic	e : Plot no. 69-A, GIDC Industrial Estate,
	Vapi-396 195, Dist. Valsad, (Gujarat).
CIN	: L24110GJ1969PLC001590.



Annexure to Items 2, 4, 5, 6, 7 and 8 of the Notice

Details of Directors seeking appointment and re-appointment at the forthcoming Annual General Meeting

[Pursuant to Regulation 36(3) of the SEBI (Listing Obligation and Disclosure Requirement) Regulations, 2015 and Secretarial Standard 2 on General Meetings]

Name of the Director	Mr. Lajos Kovacs	Dr. Gabor Gulacsi
Date of Birth	30/08/1960	08/05/1958
Nationality	Hungary	Hungary
Date of Appointment on the Board	26/03/1997	29/03/2019
Qualifications	Chemical Engineer	Economist, Doctorate in Economic Sciences.
Expertise in specific functional Area	R & D Management & over 35 years of industrial Manufacturing	Financial and Economic decision making
Number of shares held in the Company	Nil	Nil
List of the directorships held in other companies*	Nil	Nil
Number of Board Meetings attended during the year	Nil	Nil
Chairman/ Member in the Committees of the Boards of companies in which he is Director*	<u>Chairman:</u> NIL <u>Member</u> Nil	NIL
Relationships between Directors inter- se	None	None
Remuneration details	Nil	Nil

* Directorship includes Directorship of other Indian Public Companies and Committee memberships includes only Audit Committee and Stakeholders' Relationship Committee of Public Limited Company (Whether Listed or not).

Name of the Director	Mr. Hoshang Sinor	Mr. Humayun Dhanrajgir
Date of Birth	05/12/1944	02/12/1936
Nationality	Indian	Indian
Date of Appointment on	29/09/2003	27/08/2004
the Board		
Qualifications	B.Com, LLB	B. Tech (Chem Eng.)
		Loughborough University,
		U.K.M.I Chem Eng. (London),
		A.M.P (Harvard)
Expertise in specific		${\sf A}$ respected personality in the Pharmaceutical
functional Area		Industry with over 40 years. He has held
		several senior positions including that of
		the Managing Director and Vice Chairman
		of Glaxo India Ltd. in the early 90's. He
		was the president of OPPI- Organization of
		Pharmaceutical Producers of India ('90-'92).
	,	He also served on the General Committee
		of the Bombay Chamber of Commerce and
		Industry and was the Chairman of its Indo-
		British Business Committee for 2 years. He
		was also the MD of Lupin Laboratories for
	policy level during his long career. Mr. Sinor	1 year from October 1994 to assist in the
	holds Board position as an Independent	company's globalization plans. He was
		thereafter appointed by Eastman Kodak
	also associated with various charitable and	Company as Managing Director of Kodak
	other trusts engaged in social activities.	India Ltd. for a 5 year term and retired in
		October 2000.





Number of shares held in the Company667664NilList of the directorships held in other companies*1. Tata Investment Corporation Limited1. Cadila Healthcare Limited2. Cosmo Films Limited2. Neuland Laboratories Ltd3. Tata Motors Finance Limited3. Emcure Pharmaceuticals Limited4. TMF Holdings Limited4. Sami Labs Limited5. Tata Capital Markets Limited4. Sami Labs Limited6. Incred Financial Services Limited7. Cams Insurance Repository Services Limited8. Universal Trustees Private Limited47. Cams Insurance Repository Services Limited47. Cams Insurance Repository Services Limited48. Universal Trustees Private Limited4Chairman/ Member in the CommitteeChairman: Committee2. Cosmo Films Ltd.–Stakeholders Relationships between Directors inter-seNoneRelationships between Directors inter-seNoneNoneNone	Name of the Director	Mr. Hoshang Sinor	Mr. Humayun Dhanrajgir
held in other companies* 2. Cosmo Films Limited 2. Neuland Laboratories Ltd 3. Tata Motors Finance Limited 3. Encure Pharmaceuticals Limited 4. TMF Holdings Limited 4. Sami Labs Limited 5. Tata Capital Markets Limited 4. Sami Labs Limited 6. Incred Financial Services Limited 4. Sami Labs Limited 7. Cams Insurance Repository Services 4. Tote Holdings Limited 8. Universal Trustees Private Limited 8. Universal Trustees Private Limited 4. Chairman/ Member in the Chairman: Committees of the Boards 1. Tata Investment Corporation Ltd. – Audit Number of Board Meetings 2. Cosmo Films Ltd.–Stakeholders Relationship Setween Member None 2. Neuland Laboratories Ltd - Audit Committee None 2. Neuland Laboratories Ltd - Audit Committee		667664	Nil
attended during the yearChairmanChairman:Chairman/ Member in the Committees of the Boards of companies in which he is Director*Chairman: 1. Tata Investment Corporation Ltd. – Audit CommitteeChairman: None2. Cosmo Films Ltd.–Stakeholders Relationship CommitteeMember 1. Cadila Healthcare Ltd - Audit Committee2. Neuland Laboratories Ltd - Audit NoneMember 2. Neuland Laboratories Ltd - Audit CommitteeRelationships between Directors inter-seNoneNone		 Cosmo Films Limited Tata Motors Finance Limited TMF Holdings Limited Tata Capital Markets Limited Incred Financial Services Limited Cams Insurance Repository Services Limited 	 Neuland Laboratories Ltd Emcure Pharmaceuticals Limited
Committees of the Boards of companies in which he is Director* 1. Tata Investment Corporation Ltd. – Audit Committee None 2. Cosmo Films Ltd.–Stakeholders Relationship Committee Member 1. Cadila Healthcare Ltd - Audit Committee Member None None None None Relationships between Directors inter-se None None		5	4
	Committees of the Boards of companies in which he is Director*	 Tata Investment Corporation Ltd. – Audit Committee Cosmo Films Ltd.–Stakeholders Relationship Committee <u>Member</u> None 	None <u>Member</u> 1. Cadila Healthcare Ltd - Audit Committee 2. Neuland Laboratories Ltd - Audit Committee
		Nil	Nil

* Directorship includes Directorship of other Indian Public Companies and Committee memberships includes only Audit Committee and Stakeholders' Relationship Committee of Public Limited Company (Whether Listed or not).

Name of the Director	Mr. Vijay Agarwal	Mr. Hariharan Subramaniam
Date of Birth	29/06/1957	02/02/1959
Nationality	Indian	Indian
Date of Appointment on the Board	27/08/2004	10/02/2014
Qualifications	B. Com. (Hons) F.C. A	B.SC, LLB
Expertise in specific functional Area	He has several years of experience in Tax	An Indian Patent Attorney with over 35 years experience and have been involved in all aspects of IP law including filing, prosecution and enforcement. Have filed patent applications in every country in the world. He was voted No. 1 Patent Attorney by several leading law magazines and was featured in the cover story 'Top 50 IP lawyers you must know in Asia and Pacific' in the March Issue of Asia Law magazine.
Number of shares held in the Company	Nil	Nil



Name of the Director	Mr. Vijay Agarwal	Mr. Hariharan Subramaniam
List of the directorships	1. Gujarat Themis Biosyn Ltd.	Nil
held in other companies*	2. MEP Infrastructure Developers Limited	
	3. Birla Machining & Toolings Limited	
	4. Compuage Infocom Limited	
	5. Madura Garments Lifestyle Retail Company Limited	
	6. Aditya Birla Money Mart Limited	
	 Aditya Birla Sun Life Pension Management Limited 	
	8. ABNL IT & ITES Limited	
	9. Aditya Birla Insurance Brokers Limited	
Number of Board Meetings attended during the year	3	1
Chairman/ Member in the	Chairperson:	Chairman:
Committees of the Boards of companies in which he is	1. Gujarat Themmis Biosyn Ltd. – Audit	None Member
Director*	Committee	None
	Member	
	 Gujarat Themis Biosyn Ltd. -Stakeholders Relationship Committee 	
	2. Compuage Infocom LtdStakeholders Relationship Committee	
	 MEP Infrastructure Developers Ltd. – Audit Committee 	
	 Compuage Infocom Ltd Audit Committee 	
	5. Aditya Birla Money Mart Limited – Audit Committee	
	 Aditya Birla Sun Life Pension Management Ltd Audit Committee 	
	 ABNL Investment Limited – Audit Committee 	
	 Aditya Birla Insurance Brokers Limited – Audit Committee 	
Relationships between Directors inter-se	None	None
Remuneration details	Nil torship of other Indian Public Companies and	Nil

* Directorship includes Directorship of other Indian Public Companies and Committee memberships includes only Audit Committee and Stakeholders' Relationship Committee of Public Limited Company (Whether Listed or not).



Annexure to the Explanatory Statement

Information as required under Section II of Part II of Schedule V of the Companies Act, 2013 and forming part of the explanatory statement to the Notice convening the Annual General Meeting.

(For Item No. 10 to 12).

I. GENERAL INFORMATION

Nature of Industry:- Pharmaceuticals

Date or expected date of commencement of commercial production:-

The Company was incorporated on May 31, 1969 and commenced its business on August 16, 1969.

In case of new companies, expected date of commencement of activities as per project approved by financial institutions appearing in the prospectus:- - Not applicable.

Financial performance:-

(Based on Audited published financial statement)

(Rs. In Lakhs)

Particulars	31.03.2019	31.03.2018
Total Revenue	18,680.04	21,474.20
Less: Expenses	20,133.38	20,534.53
Profit/ (Loss) before tax	(1,453.34)	939.67
Less – Tax Expense	(183.74)	10.18
Profit/ (Loss) after tax	(1,269.60)	929.49
Total Comprehensive Income	(1,274.80)	914.54

Foreign Investments or Collaborators, if any:-

Gedeon Richter Investment Management Ltd., Hungary are the Foreign Collaborators of the Company.

II. INFORMATION ABOUT THE EXECUTIVE DIRECTORS WHOSE REMUNERATION IS PROPOSED TO BE RE-STRUCTURED.

a) Dr. Dinesh S. Patel, Executive Vice Chairman (Item No. 10 of the Notice)

1. Background details:-

Dr. Dinesh S. Patel holds Doctorate in Medicinal Chemistry, and has more than 40 years experience in Medicinal and pharmaceutical research, Fermentation Technology & exploitation of new molecules and was in immediate past associated with the Company as Managing Director & CEO. He was re-designated by the Board as Executive Vice Chairman with effect from 14th February, 2017. It is proposed to take approval of members for Restructuring the remuneration payable to Dr. Dinesh S. Patel, Executive Vice Chairman.

2. Past Remuneration:

Details of remuneration paid to Dr. Dinesh S. Patel in previous three financial years is as follows:

Period of payment		Total Remuneration
From DD/MM/YYYY	To DD/MM/YYYY	(in Rs.)
01/04/2016	31/03/2017	82,43,200
01/04/2017	31/03/2018	67,20,000
01/04/2018	31/03/2019	70,99,000

3. Recognition and Awards:-

Past President of Indian Drug Manufacturers Association (IDMA), Past Executive Committee Member of Indian Merchant Chamber and Advisor to Central Drug Research Institute.





4. Job Profile and his suitability:-

At present Dr. Dinesh S. Patel is the Whole-Time Director (Designated as "Executive Vice Chairman") of the Company. He has also held the position of Managing Director & CEO of the Company in immediate past and prior to that he has also held the position of Chief Executive / Executive Director in the Company since 1983.

5. Remuneration proposed:-

The terms of remuneration are detailed in the Explanatory Statement to Item No. 10 of this Notice.

6. Comparative remuneration profile with respect to industry, size of the company profile of the position and person:-

Taking into consideration the size of the company, profile of Dr. Dinesh S. Patel, Executive Vice Chairman, responsibility shouldered on him and the industry standard, the remuneration paid is commensurate with the remuneration packages paid to Managerial Personnel in similar other companies.

7. Pecuniary relationship directly or indirectly with the company, or relationship with the managerial personnel, if any:-

Dr. Dinesh S. Patel does not have any other pecuniary relationship with the Company directly or indirectly. Dr. Dinesh S. Patel is a relative of Mrs. Jayshree D. Patel (Spouse), Whole-Time Director, Dr. Sachin D. Patel (Son), Managing Director & CEO and Mrs. Reena S. Patel, Alternate Director (Son's wife).

- b) Mrs. Jayshree D. Patel, Whole-Time Director (Item No. 11 of the Notice)
 - 1. Background details:-

B. A. (Hons.) with Psychology. Actively associated with the day to day affairs of the Group for past 35 years. Managing Director of erstwhile Artemis Biotech Ltd. for 7 years which was merged with the Company. Prior to that more than 15 years as Managing Director of two group private limited companies.

2. Remuneration:-

Details of remuneration paid to Mrs. Jayshree D. Patel in previous two financial years as a Whole-Time Director of the Company is as follows:

Period of payment		Total Remuneration
From DD/MM/YYYY	From To	
01/04/2017	31/03/2018	45,39,161
01/04/2018	31/03/2019	49,41,728

- 3. Recognition and Awards:- Nil
- 4. Job Profile and her suitability:-

Being Managing Director of erstwhile Artemis Biotech Ltd., she has experience of overall Pharma Industry operations. As a Whole Time Director, she is actively involved in day to day affairs of the Company such as financial and administrative operations.

5. Remuneration proposed:-

The terms of remuneration are detailed in the Explanatory Statement to Item No. 11 of this Notice.



6. Comparative remuneration profile with respect to industry, size of the company profile of the position and person:-

Taking into consideration the size of the Company, profile of Mrs. Jayshree D. Patel, Whole-Time Director, and responsibility shouldered on her and the industry standard, the remuneration paid is commensurate with the remuneration packages paid to Managerial Personnel in other similar companies.

7. Pecuniary relationship directly or indirectly with the Company, or relationship with the managerial personnel, if any:-

Mrs. Jayshree D. Patel does not have any other pecuniary relationship with the Company directly or indirectly. Mrs. Jayshree D. Patel is a relative of Dr. Dinesh S. Patel (Husband), Executive Vice Chairman, Dr. Sachin D. Patel (Son), Managing Director & CEO and Mrs. Reena S. Patel (Son's wife), Alternate Director.

- c) Dr. Sachin D. Patel, Managing Director & CEO (Item No. 12 of the Notice)
 - 1. Background details:-

Conferred with Ph.D. degree in Chemistry by the Board of Graduate Studies, University of Cambridge, U. K. in the year 2000. He was previously associated with the Company as a Whole-Time Director designated as "Deputy Managing Director" and prior to that held the position Director– Business Development.

2. Past Remuneration:-

Details of remuneration paid to Dr. Sachin D. Patel, Managing Director & CEO in previous three financial years is as follows:

Period of payment		Total Remuneration
From DD/MM/YYYY	From To DD/MM/YYYY DD/MM/YYYY	
01/04/2016	31/03/2017	75,81,333
01/04/2017	31/03/2018	63,12,000
01/04/2018	31/03/2019	67,01,100

3. Recognition and Awards:-

The Royal Society of Chemistry Price in Analytical Chemistry in the year 1995. Glaxo Wellcome Price in Organic Chemistry in the year 1995 and Nehru Hinduja Fellowship in the year 2000.

4. Job Profile and her suitability:-

Responsible for overall management of the Company and to oversee the Company's affairs in the area of Research activities, co-marketing arrangements for research based products, strengthening Company's marketing activities of formulation products in India as well as new business developments in India and abroad for Active Pharmaceutical Ingredients and formulations.

5. Remuneration proposed:-

The terms of remuneration are detailed in the Explanatory Statement to Item No. 12 of this Notice.

6. Comparative remuneration profile with respect to industry, size of the company profile of the position and person:-

Taking into consideration the size of the Company, profile of Dr. Sachin D. Patel, Managing Director & CEO, responsibility shouldered on him and the industry standard, the remuneration proposed is commensurate with the remuneration packages paid to Managerial Personnel in similar other companies.



7. Pecuniary relationship directly or indirectly with the Company, or relationship with the managerial personnel, if any:-

Dr. Sachin D. Patel, Managing Director & CEO does not have any other pecuniary relationship with the Company directly or indirectly. Dr. Sachin D. Patel is a relative of Dr. Dinesh S. Patel (Father), Executive Vice Chairman, Mrs. Jayshree D. Patel (Mother), Whole-Time Director and Mrs. Reena S. Patel (Spouse), Alternate Director.

III. OTHER INFORMATION

Reasons of loss or inadequate profits: -

The loss during the year under review is mainly on account of stoppage of supplies of a key product of the Company since July, 2018 arising out of a regulatory order followed by a related ongoing litigation and increase in the litigation expenses due to the said litigation.

Steps taken or proposed to be taken for improvement:-

The Company has taken steps for improvement of sales/profitability for the FY 2019-20 and subsequent years. As a part of improvement, the following are the major steps taken by the Company:

- Efforts are made for achieving sales target by trade and other divisions of the Company.
- The Company has now acquired pan India presence and registered with agencies such as ESIC for supply of researched products.
- The Company has also registered itself with many countries for marketing its products and has received positive response from new markets.

Expected increase in productivity and profits in measurable terms:-

The Company has realigned its field force for its Pharma division with a view to achieving greater efficiency. As regards the Critical care Division of the Company, the Company has introduced many more anesthetic injections and pain relieving injections. The Company has received good response from various doctors and hospitals.

Also in pharma division of the Company, the anti malarial and other tablets and injections are getting good responses from various doctors. So the Company is expecting healthy growth during the FY 2019-20 in Company's trade activity.

Further, the Company is very conscious about improvement in productivity and undertakes constant measures to improve it. With the above mentioned steps and measures taken from time to time in respect of product development, new product introduction in the market, capacity improvement, new market taping in India and overseas countries as well as measures of cost reduction being undertaken on a continuous basis. The management feels that the productivity and the profitability of the Company will improve significantly over a period of time in the years to come.

DISCLOSURES

All the relevant information required to be disclosed in the Board of Directors' Report under the heading "Report on Corporate Governance" attached to the Annual Report will be disclosed as and when required.



Directors' Report

The Members,

Themis Medicare Limited

Your Directors take pleasure in presenting the 49th Annual Report along with the Audited Financial Statements for the financial year ended 31st March, 2019. The Company operates only in one business segment viz., "Pharmaceuticals" and this report covers its Pharmaceutical business performance.

1. FINANCIAL STATEMENTS & RESULTS:

a. FINANCIAL RESULTS:

The Company's performance during the year ended 31st March, 2019 as compared to the previous financial year, is summarized below:

(Rs. in lakhs)

	,	,
Particular	2018-19	2017-18
Income	18,680.04	21,474.20
Less: Expenses	20,133.38	20,534.53
Profit/(Loss) before tax	(1,453.34)	939.67
Deferred tax	(183.74)	10.18
Profit after Tax	(1,269.60)	929.49

APPROPRIATION

Final Dividend	-	-
Tax on distribution of	-	-
dividend		
Transfer to General	-	-
Reserve		
Balance carried to	(1,269.60)	929.49
Balance sheet		

b. OPERATIONS:

The Company continues to be engaged in the activities pertaining to manufacturing of pharmaceutical products, especially in Formulation and API activity.

There was no change in nature of the business of the Company, during the year under review.

c. REPORT ON PERFORMANCE OF SUBSIDIARIES, ASSOCIATES AND JOINT VENTURE COMPANIES:

As on the last day of the financial year, the Company had two non material subsidiaries namely, Artemis Biotech Limited and Themis Lifestyle Private Limited and one Joint Venture Company in UK namely, Carpo Medical Limited.

The performance and financial position of each of the subsidiaries, associates and joint venture companies for the year ended 31st March 2019 in

Form AOC-1 is attached and marked as Annexure I and forms part of this Report.

d. DIVIDEND:

In view of the loss incurred by the Company, your Directors have not recommended dividend for the financial year under review.

e. TRANSFER TO RESERVES:

In view of the loss incurred during the year, your Board has not recommended transfer of any amount during the year under review. The Company has not transferred any amount to reserves and not withdrawn any amount from the reserves.

f. REVISION OF FINANCIAL STATEMENT:

There was no revision of the financial statements for the year under review.

g. DEPOSITS:

Except for unclaimed deposits of Rs. 1.65 lakhs, the Company does not have outstanding deposits from public. The Company has repaid outstanding deposits from Directors and Promoter Members for which the Hon'ble Company Law Board, Regional Bench, Mumbai, had allowed repayment on or before 31.03.2018 on the original terms & conditions of deposits.

Your Company has not accepted any deposits falling within the purview of provisions of Section 73 of the Companies Act 2013 ("the Act") read with the Companies (Acceptance of Deposit) Rules, 2014 during the year under review. Hence, the requirement for furnishing of details of deposits which are not in compliance with Chapter V of the Act is not applicable.

h. DISCLOSURES UNDER SECTION 134(3)(I) OF THE COMPANIES ACT, 2013:

Except as disclosed elsewhere in this report, no material changes and commitments which could affect the Company's financial position have occurred between the end of the financial year of the Company and date of this report.

i. STATEMENT ON DECLARATION UNDER SECTION 149(6) OF THE COMPANIES ACT , 2013:

The Independent Directors of the Company have given the declaration and confirmation to the Company as required under Section 149(7) of the Companies Act, 2013 and Regulation 25(8) of the SEBI (Listing Obligations and Disclosure



Requirements) Regulations, 2015 confirming that they meet the criteria of independence and that they are not aware of any circumstance or situation, which exists or may be reasonably anticipated, that could impair or impact their ability to discharge their duties with an objective independent judgement and without any external influence.

j. STATEMENT UNDER SECTION 178:

Your Company has constituted Nomination and Remuneration Committee as well as Stakeholders Relationship Committee as provided under section 178(1) of the Companies Act, 2013. The Nomination and Remuneration Committee considers that the qualifications, experience and positive attributes of the Directors on the Board of the Company are sufficient enough to discharge their duties as such. In view of inadequacy of profits, remuneration is being paid to Managing and Whole time Directors in line with Schedule V of the Companies Act, 2013 as also only sitting fees are paid to other Directors for attending Board and Audit and Risk Management Committee meetings at present.

Policy on Nomination and Appointment of Directors/Criteria for appointment of Senior Management and Remuneration Policy as formulated under Section 178(3) of the Companies Act, 2013 is annexed as Annexure II and forms part of this Report.

k. COMMENTS OF THE BOARD ON AUDITORS' REPORT:

- i. Observations of Statutory Auditors on Accounts for the year ended 31st March, 2019: There are no qualifications, reservations or adverse remarks or disclaimer made by the Statutory Auditors in respect of financial statements as on and for the year ended 31st March, 2019.
- ii. Secretarial Audit Report for the year ended 31st March, 2019: Provisions of Section 204 read with Section 134(3) of the Companies Act, 2013, mandates to obtain Secretarial Audit Report from a Practicing Company Secretary. M/s. Shirish Shetye and Associates, Practicing Company Secretaries were appointed to conduct Secretarial Audit and issue Report for the financial year 2018-19.

Secretarial Audit Report issued by M/s. Shirish

Shetye & Associates, Practicing Company Secretaries in Form MR-3 for the financial year 2018-19 forms part of this report. The Secretarial Audit Report is annexed herewith as Annexure - III.

In respect of the observations made in the Secretarial Audit report, following are the explanations and comments offered by the Board.

- The Company was required to spend Rs.24.56 lakhs as CSR contribution for the financialyear 2018-19, which was not spent.
 - → Every year the Company tries to identify the deserving set of people who can take benefit of Company's CSR activities. During the year 2019-20, the Company tried to identify such group of people. However, it took more than considerable time to identify the people for CSR activity. Therefore, the Company could not spend on the CSR activities during the year under review. However, the Company is committed to spend during the current financial year the amount which may be required to be spent for CSR activities during the current year.
- The Company has not made payment of minimum wages to Plant Workman category employees, at Hyderabad Unit, as required to be paid in Telangana State.
 - → The Company normally engages some workers in the plant through a contractor. The workmen are the employees of the contractor and as per the agreement between the Company and the contractor(s) it is his basic responsibility to ensure the wages are paid. Minimum Wages Act The Company has already instructed to ensure that differential wages are paid to those workmen to comply with the provisions of the Minimum Wages Act.

I. PARTICULARS OF LOANS, GUARANTEES, INVESTMENTS AND SECURITIES:

Details of Loans granted, Guarantees given or Investments made during the year under review, covered under the provisions of Section 186 of the Companies Act, 2013 are given in the notes to the Financial Statements.



m. PARTICULAR OF CONTRACTS OR ARRANGEMENT WITH RELATED PARTIES:

Contracts/arrangements/transactions entered by the Company during the financial year with related parties were on an arm's length basis and in the ordinary course of business.

All related party transactions are placed for the approval before the Audit and Risk Management Committee and also before the Board and Shareholders wherever necessary in compliance with the provisions of the Act and Listing Regulations. The Audit Committee had granted omnibus approval for Related Party Transactions as per the provisions contained in the SEBI (Listing Obligations and Disclosure Requirements) Regulations, 2015. During the year, the Company has not entered into any contracts / arrangements / transactions with related parties which could be considered material in accordance with policy of the Company on material related party transactions or under section 188(1) of the Act. Accordingly, there are no particulars to report in Form AOC-2.

The policy on materiality of related party transactions and dealing with related party transactions as approved by the Board has been adopted by the Company and uploaded on the Company's website at the link: http://www.themismedicare.com/wp-content/uploads/2015/08/Related-Party-Policy.pdf

n. DISCLOSURE OF INTERNAL FINANCIAL CONTROLS:

The Internal Financial Controls with reference to financial statements as designed and implemented by your Company are adequate. During the year under review, no material or serious observations were received from the Internal Auditors of the Company for inefficiency or inadequacy of such controls.

The Internal Financial Controls followed by the Company are adequate and commensurate with the size and nature of the business and were operating effectively during the year under review.

Internal Audit function of the Company is carried out through Independent Chartered Accountants Firms to test and verify the Company's Internal Control System. The Company's assets are adequately safeguarded against significant misuse or loss. The Company has in place, adequate Internal Financial Controls with respect to maintenance of accounting records and financial transactions. Proper systems have been devised to ensure compliance with the provisions of all applicable laws and that such systems were adequate and operating effectively.

o. DISCLOSURE OF ORDERS PASSED BY REGULATORS OR COURTS OR TRIBUNAL:

There are no orders passed by the regulators or courts or Tribunals for/or against the Company during the year under review.

p. DISCLOSURE UNDER SECTION 43(a)(ii) OF THE COMPANIES ACT, 2013:

The Company has not issued any shares with differential rights and hence no information as per provisions of Section 43(a) (ii) of the Act read with Rule 4(4) of the Companies (Share Capital and Debenture) Rules, 2014 is furnished.

q. DISCLOSURE UNDER SECTION 54(1)(d) OF THE COMPANIES ACT, 2013:

The Company has not issued any sweat equity shares during the year under review and hence no information as per provisions of Section 54(1)(d) of the Act read with Rule 8(13) of the Companies (Share Capital and Debenture) Rules, 2014 is furnished.

r. DISCLOSURE UNDER SECTION 62(1)(b) OF THE COMPANIES ACT, 2013:

As per provisions of Section 62(1)(b) of the Act read with Rule 12(9) of the Companies (Share Capital and Debenture) Rules, 2014 and other applicable Regulations, details of equity shares issued, if any, under Employees Stock Option Scheme during the financial year under review is furnished in **Annexure IV** attached herewith which forms part of this Report.

s. DISCLOSURE UNDER SECTION 67(3) OF THE COMPANIES ACT, 2013:

The provisions of Section 67(3) as well as disclosure under rule 16(4) of Companies (Share Capital and Debentures) Rules 2014 are not applicable in respect of Equity shares allotted against ESOPs granted to employees.

2. MATTERS RELATED TO DIRECTORS AND KEY MANAGERIAL PERSONNEL

During the year under review, following changes took place in the Board Composition and Key Managerial Personnel:



Dr. Gabor Gulacsi, ceased to be a Director of the Company on account of vacation of his office as Director of the Company pursuant to Section 167(1) (b) of the Companies Act, 2013 with effect from 26th March, 2019.

Mrs. Reena S. Patel, an Alternate Director to Mr. Lajos Kovacs resigned as an Alternate Director to Mr. Lajos Kovacs with effect from 26th March, 2019 in accordance with the provisions of second proviso to section 167 of the Companies Act, 2013.

Dr. Gabor Gulacsi was appointed as an Additional Director by the Board with effect from 29th March, 2019, as a representative of Gedeon Richter Plc, Hungary, Joint Venture Partners of the Company. Dr. Gabor Gulacsi holds office upto the ensuing Annual General Meeting of the Company and is eligible for appointment as Director in compliance provisions of the Companies Act, 2013. A brief profile of Dr. Gabor Gulacsi is given in the Notice convening the Annual General Meeting. The Board recommends to the members the appointment of Dr. Gabor Gulacsi as a Director in the ensuing Annual General Meeting of the Company.

Mrs. Reena Patel was appointed as an Alternate Director to Dr. Gabor Gulacsi to attend Board meetings of the Company during his absence from India with effect from 29th March, 2019.

In accordance with the provisions of the Act and the Articles of Association of the Company, Mr. Lajos Kovacs (DIN 01297326), Non – Executive Director of the Company, retires by rotation at the ensuing Annual General Meeting and being eligible offers himself for re-appointment. The Board recommends to the members the appointment of Mr. Lajos Kovacs as a Director in the ensuing Annual General Meeting (AGM) of the Company.

Necessary resolutions for the appointment/reappointment of the aforesaid Directors are included in the Notice convening the ensuing AGM and details of the proposal for re-appointment are mentioned in the Explanatory Statement to the Notice.

3. DISCLOSURES RELATED TO BOARD, COMMITTEES AND POLICIES

a. BOARD MEETINGS:

A calendar of regular meetings was prepared and circulated in advance to the Directors. Pursuant to the provisions of the Companies Act, 2013 and rules made thereunder, the Board met five (5) times during the year, the details of which are given in the Corporate Governance Report that forms part of this Annual Report. The intervening gap between the meetings was within the period prescribed under the Companies Act, 2013 and SEBI (Listing Obligations and Disclosure Requirements) Regulations, 2015.

b. DIRECTORS' RESPONSIBILITY STATEMENT:

In terms of Section 134(5) of the Companies Act, 2013, in relation to the audited financial statements of the Company for the year ended 31st March, 2019, the Board of Directors hereby confirms that:

- i. in the preparation of the annual accounts, the applicable accounting standards had been followed and there is no material departure according to the accounting standards;
- such accounting policies have been selected and applied consistently and the Directors made judgments and estimates that are reasonable and prudent so as to give a true and fair view of the state of affairs of the Company as at 31st March, 2019 and of the profit of the Company for that year;
- iii. proper and sufficient care was taken for the maintenance of adequate accounting records in accordance with the provisions of this Act for safeguarding the assets of the Company and for preventing and detecting fraud and other irregularities;
- iv. the annual accounts of the Company have been prepared on a going concern basis;
- v. internal financial controls have been laid down to be followed by the Company and that such internal financial controls are adequate and were operating effectively;
- vi. Proper systems have been devised to ensure compliance with the provisions of all applicable laws and that such systems were adequate and operating effectively.

c. COMMITTEES OF THE BOARD OF DIRECTORS

In compliance with the requirement of applicable laws and as part of best governance practices, the Company has following Committees of the Board as on 31st March, 2019:

- i. Audit and Risk Management Committee
- ii. Stakeholders Relationship Committee
- iii. Nomination and Remuneration Committee



iv. Corporate Social Responsibility Committee

The details with respect to the aforesaid Committees forms part of the Corporate Governance Report.

d. VIGIL MECHANISM POLICY/ WHISTLE BLOWER POLICY FOR THE DIRECTORS AND EMPLOYEES:

The Board of Directors of the Company has, pursuant to the provisions of Section 177(9) of the Companies Act, 2013 read with Rule 7 of the Companies (Meetings of Board and its Powers) Rules, 2014, framed "Vigil Mechanism Policy" for Directors and employees of the Company to inter alia provide a mechanism which ensures adequate safeguards to employees and Directors from any victimization on raising of concerns of any violations of legal or regulatory requirements, incorrect or misrepresentation of any financial statements and reports, etc.

As per SEBI (Prohibition of Insider Trading) (Amendment) Regulation, 2018 which amends SEBI (Prohibition of Insider Trading) Regulation, 2015, a listed company shall have a whistle blower policy and make employees aware of such policy to enable employees to report instances of leak of unpublished price sensitive information.

Considering the above amendment in SEBI (PIT) Regulations, 2015, the Vigil Mechanism Policy of the Company was amended with effect from 1st April, 2019 to enable employees to report instances of leak of unpublished price sensitive information.

The employees of the Company have the right/ option to report their concern/grievance to the Chairman of the Audit and Risk Management Committee.

The said Policy is available on the website of the Company at http://www.themismedicare.com/ wp-content/uploads/2016/12/Vigil-Mechanism-Whistle-Blower-Policy.pdf

The Company is committed to adhere to the highest standards of ethical, moral and legal conduct of business operations.

e. RISK MANAGEMENT:

We have an integrated approach to managing risks inherent in various aspect of our business.

The Audit and Risk Management Committee and the Board discuss various aspects involved in Business risks to the Company and the manner to mitigate the same.

f. CORPORATE SOCIAL RESPONSIBILITY POLICY:

As per the provisions of Section 135 of the Act read with Companies (Corporate Social Responsibility Policy) Rules, 2014, the Board of Directors has constituted a Corporate Social Responsibility (CSR) Committee.

The composition of the CSR Committee of the Company is as under:

- i. Mr. Humayun Dhanrajgir, Chairman of the Committee,
- ii. Mr. H. Subramaniam, Member and
- iii. Dr. Sachin D. Patel, Member

The Company has formulated policy for CSR activities and is placed on the website of the Company at http://www.themismedicare.com/wp-content/uploads/2016/12/CSR-Policy.pdf

Annual report on CSR activities as required under the Companies (Corporate Social Responsibility Policy) Rules, 2014 has been appended as Annexure - V and forms an integral part of this Report.

In terms of Section 135 of the Companies Act, 2013 read with Companies (Corporate Social Responsibility) Rules, 2014 as amended ("CSR Rules") and in accordance with the CSR Policy, during the financial year 2018-19, the Company could not spend two percent of the average net profits of the Company during the three immediately preceding financial years.

g. ANNUAL EVALUATION OF DIRECTORS, COMMITTEE AND BOARD:

The Board of Directors at its meeting held on 8th Feb, 2019 has carried out an annual evaluation of its own performance, Board Committees and Individual Directors pursuant to the provisions of the Act and the corporate governance requirements as prescribed by Securities and Exchange Board of India (Listing Obligations and Disclosure Requirements), Regulations 2015 ("SEBI Listing Regulations").

The performance of the Board was evaluated by the Board with the help of inputs received from all the Directors on the basis of the criteria such as the Board Composition and structure, effectiveness of Board processes, information and functioning, etc.



The performance of the Committees was evaluated by the Board with the help of inputs received from the Committee members on the basis of the criteria such as the composition of Committees, effectiveness of Committee meetings, etc. The Board concluded that all Board Committees were discharging its functions effectively.

The Board and the Nomination and Remuneration Committee reviewed the performance of the Individual Directors on the basis of the criteria such as the contribution of the Individual Director to the Board and Committee meetings like ability to contribute and monitor our corporate governance practices, meaningful and constructive contribution in the issues discussed in meetings, etc. In addition, the Chairman was also evaluated on the key aspects of his role.

In a separate meeting of Independent Directors, performance of Non-Independent Directors, performance of the Board as a whole and performance of the Chairman was evaluated, taking into account the views of Executive Directors and Non-Executive Directors. The same was discussed in the Board meeting that followed the meeting of the Independent Directors, at which the performance of the Board, its committees and individual directors was also discussed. Performance evaluation of Independent Directors was done by the entire Board, excluding the Independent Director being evaluated.

The Board was overall of the opinion that the Independent Directors have contributed through the process of Board and Committee meeting of which they are members in effective manner as per as their expertise in their field and needs of the organization. The suggestions and contributions of the Independent Directors in the working of the Board\Committee were satisfactory and the value addition made by such Independent Directors individually and as a team is commendable.

Also the Company had provided facility of performance evaluation to Directors through online platform for convenience of the Board members.

h. DISCLOSURE UNDER SECTION 197(12) OF THE COMPANIES ACT, 2013 AND OTHER DISCLOSURES AS PER RULE 5 OF COMPANIES (APPOINTMENT & REMUNERATION) RULES, 2014:

The ratio of the remuneration of each Director to the median remuneration of the employees of the Company for the financial year under review has been mentioned in the Annexure to this Report marked as **Annexure VI**.

i. PAYMENT OF REMUNERATION / COMMISSION TO DIRECTORS FROM HOLDING OR SUBSIDIARY COMPANIES:

None of the managerial personnel i.e. Managing Director and Whole time Directors of the Company is in receipt of remuneration/ commission from the Holding or Subsidiary Company of the Company.

4. AUDITORS' REPORTS:

a. APPOINTMENT OF AUDITORS:

M/s. R. P. Sardar & Co., Chartered Accountants (FRN - 109273W), the Statutory Auditors of the Company, were appointed by the members at the 47th Annual General Meeting (AGM) to hold such office till conclusion of the 52nd AGM subject to ratification of their appointment by the members at every intervening AGM held after 47th AGM.

The Ministry of Corporate Affairs (MCA), vide its commencement Notification No. SO 1833(E) dated 7th May, 2018, has notified and amended the relevant provision of the Companies Act, 2013 relating the requirement of placing the matter relating to ratification of appointment of Statutory Auditors by members at every Annual General Meeting. The said amendment has done away with the requirement of Ratification of appointment of the Statutory Auditors. Therefore, M/s. R. P. Sardar & Co., Chartered Accountants (FRN - 109273W), will continue to hold office till conclusion of the 52nd AGM and their appointment will not be subject to ratification by the members at every intervening AGM held after 47th AGM.

b. MAINTENANCE OF COST RECORDS :

Maintenance of cost records is required as specified by the Central Government under sub-



section (1) of section 148 of the Companies Act, 2013, and accordingly such accounts and records are made and maintained.

c. COST AUDITORS:

Pursuant to the provisions of Section 148 of the Companies Act, 2013 read with the Companies (Cost Records and Audit) Rules, 2014, the Board of Directors on recommendation of the Audit and Risk Management Committee, appointed B. J. D. Nanabhoy & Co., Cost Accountants as the Cost Auditors of the Company for the financial year 2019-20 for the applicable Product.

Pursuant to Section 148 of the Act read with the Companies (Audit and Auditors) Rules, 2014, appropriate resolutions seeking your ratification to the remuneration of the said Cost Auditors are appearing in the Notice convening the 49th AGM of the Company.

d. SECRETARIAL AUDITORS:

The Board of Directors of the Company appointed M/s. Shirish Shetye & Associates, Practising Company Secretaries, Mumbai, to conduct Secretarial Audit for the financial year 2019-20.

The Secretarial Audit Report of M/s. Shirish Shetye & Associates, Practising Company Secretaries for the financial year 2018-19, is annexed herewith as Annexure III.

During the year under review, the Company has complied with the applicable provisions of the Secretarial Standards.

5. OTHER DISCLOSURES

Other disclosures as per provisions of Section 134 of the Act read with Companies (Accounts) Rules, 2014 are furnished as under:

a. EXTRACT OF ANNUAL RETURN:

Pursuant to the provisions of Section 134(3) (a) and Section 92(3) of the Companies Act, 2013 read with Rule 12 of the Companies (Management and Administration) Rules, 2014, the Annual Return of the Company as at March 31, 2019 is uploaded on the website of the Company and can be accessed at https://www.themismedicare.com.

b. CONSERVATION OF ENERGY, TECHNOLOGY ABSORPTION AND FOREIGN EXCHANGE EARNINGS AND OUTGO:

The particulars as required under the provisions of Section 134(3) (m) of the Companies Act, 2013 read with Rule 8 of the Companies (Accounts) Rules, 2014 in respect of conservation of energy, technology absorption, foreign exchange earnings and outgo etc. are furnished in **Annexure VII** which forms part of this Report.

c. CORPORATE GOVERNANCE:

Report on Corporate Governance and Certificate of Practising Company Secretary regarding compliance of the Conditions of Corporate Governance as stipulated in regulation 17 to 27 and clauses (b) to (i) of sub-regulation (2) of regulation 46 of SEBI (Listing Obligations and Disclosure Requirements) Regulations, 2015 with the Stock Exchanges, are enclosed as a separate section and forms part of this report.

d. PREVENTION OF SEXUAL HARASSMENT:

We have zero tolerance for sexual harassment at the workplace and have adopted a Policy on prevention, prohibition and redressal of sexual harassment at the workplace in line with the provisions of the Sexual Harassment of Women at Workplace (Prevention, Prohibition and Redressal) Act, 2013 and the Rules thereunder for prevention and redressal of Complaints of Sexual Harassment at the workplace.

During the financial year ended 31st March, 2019, your Company has not received any complaint relating to sexual harassment.

6. MANAGEMENT DISCUSSION & ANALYSIS:

(a) Industry structure and developments:

During the year 2018-19, the Indian economy regained momentum after a slowdown due to demonetisation and the implementation of GST (Goods and Services Tax). Sustained GDP growth is likely to continue though there is a decline in growth projections. It is expected that Budget focus over rural and unorganised sector will stimulate the demand and boost rural growth.

India's cost of production is significantly lower than that of the US and almost half of that of Europe. It gives a competitive edge to India over others.

Increase in the size of middle class households coupled with the improvement in medical infrastructure and increase in the penetration of health insurance in the country will also influence in the growth of pharmaceuticals sector. The Industry consisting of Indian and foreign players is witnessing increased spends on R&D initiatives focusing on expanding traditional generic portfolios. 2018 2019



(b) Opportunities and Threats:

Pharma business being associated with basic human needs, introduction of newer and cost effective medicines in different therapeutic groups enjoys maximum opportunities in a densely populated country like India.

Due to increasing population, income levels and awareness, demand for drugs is expected to rise. Growing demand could open up the market for production of drugs in India.

The government has allocated Rs 31,745 crore (US\$ 4.64 billion) towards the National Health Mission under which rural and urban people will get benefited. The increased expenditure on healthcare is expected to benefit the pharmaceutical sector as well.

India's generic drug producers hold a strong position in the global supply chain and play an integral role in developing the pharmaceutical industry.

With 70 per cent of India's population residing in rural areas, pharma companies have immense opportunities to tap this market. Demand for generic medicines in rural markets has seen a sharp growth. Various companies are investing in the distribution network in rural areas.

Availability of sub-standard products in the market, fierce competition as well as Government intervention in the pricing policies continue to be major threats to the business stability for a relatively small size company like ours. However, the management is taking all necessary steps and continuously adopting strategies not only to survive in the market but to perform impressively under the current scenario. Your Company's strong foothold on R&D has contributed for introduction of many new products over the years. The present thrust is mainly in introduction of marketing of differentiated injectables in India and abroad.

The regulations concerning price control of drugs, or making prescriptions of medicines by their generic name instead of brand names mandatory, too, remain key threats for the industry.

Indian pharma companies will face competition from big pharma companies, backed by huge financial muscle. Generic drugs offer a cost effective alternative to drug innovators which will result significant savings to customers.

(c) Segment-wise or product-wise performance:

The Company operates in a single segment i.e. pharmaceuticals. However, the Company has given more thrust for the last many years on Formulations SKUs as compared to API. The results of the Company under review also depict that Formulation business has grown at a much faster rate than APIs.

(d) Outlook: India continues to be one of the fastest growing economies in the world and this is expected to continue in the financial year 2019-20. The demand trends in the markets is stable and the government initiatives such as increases in Minimum Support Price (MSP) for Agricultural Produce, provision of health insurance like Ayushman Bharat Yojana, Pradhan Mantri Bhartiya Jan Aushadhi Pariyojana Kendra, direct money transfer etc. will lend further impetus to the rural economy. Inclusive GDP growth will augur well for the overall economy. Commodity inflation, potential disruptions due to global events and a likelihood of below normal monsoon this year are possible headwinds which the business will need to navigate with caution.

Your Company's strategy to lead premiumisation, market development, build channels of the future whilst keeping the sustainable living plan at its core, will enable it to create long-term value for all stakeholders.

Your Company will continue to focus on being Purpose-led and Future fit.

(e) Risks and concerns: Like all businesses, the business of your Company is also exposed to few risks.

In the past few years, the Government of India has made frequent changes in the drug pricing and other laws impacting the operations of the Company. Further, adverse changes in government policies with respect to essential medicines and pricing with respect to the products may reduce margins of the Company. Besides, actions taken by the competition can result in adverse orders being passed by Governmental and regulatory authorities leading to severe disruption in your Company's business, unwanted litigation thereby severely impacting the Company and its business partners.

Risks, liabilities and losses are part and parcel of any industry and need to be tackled through well forecasted strategies and actions. To mitigate and



avoid risks in the current scenario, the Company is focusing on shifting API to Formulation business and also improving its market access for the existing products. We have a robust risk management system, wherein we proactively identify potential risks and accordingly devise our short-term and long-term strategies to mitigate any risk which could materially impact your Company's long-term goals. Besides, the risks in Domestic market there are various risks in the International markets as well, an important one being regulatory risk, Plant inspections, vendor approvals, etc.

(f) Internal control systems and their adequacy: The Company has proper and adequate system of internal audit and controls which ensure that all the assets are safeguarded against loss from unauthorised use or disposition and that all transactions are authorised, recorded and reported correctly. The Company continuously strives to improve upon/evolve and implement best practices for each of its major functional areas with a view to strengthen its internal control systems. The Company has assigned internal audit function to leading firms of Chartered Accountants at its different locations. Regular internal audit and checks are carried out to ensure that the responsibilities are discharged effectively. All major findings and suggestions arising out of internal audit are reported and reviewed by the Audit and Risk Management Committee. The Management ensures implementation of these suggestions and reviews them periodically.

Other statutory requirements especially, in respect of pharmaceutical business are also vigorously followed in order to have better internal controls over the affairs of the Company.

(g) Discussion on financial performance with respect to operational performance:

The operational performance during the year under review was not on expected lines. There was a major disruption in the Company's business due to a restrictive order passed by Governmental/ Regulatory authroties in respect of one the important products resulting in a major litigation and quarantining the stocks of the product pending outcome of the litigation. AS on date the matter is still sub judice. Shift of business focus to Formulation activity has started showing positive operational performance results. (h) Material developments in Human Resources / Industrial Relations front, including number of people employed: In the current age of dynamic, challenging and changing business environment, your Company believes that its 'People' i.e. 'Human Capital' is its important and vital asset. Your Company continues to harness and improve competencies and skills of its Human Capital through training and development programs. The core of the Human Resource philosophy at Themis is empowering human resources towards achievement of Company aspirations. The overall industrial industrial relations atmosphere continued to be cordial. Your Company has a diverse mix of youth and experience which nurtures the business. As on March 31, 2019 the total employee strength was 1113. Our objective to build organizational capability through skill development across levels ensures that we invest in training and enhancing people skills in line with the dynamic business needs. In our endeavour to be employee centric, your Company revamped existing HR policies to be more people friendly and offered them a better work life balance. We continued to rely on technology to reach out to employees and improve efficiencies by automating policies and work flows. During the current year, HR would focus on enabling change to deliver the desired business outcomes. The objective is to create an HR organisation focusing on responding to business challenges of tomorrow.

7. ACKNOWLEDGEMENTS AND APPRECIATION:

Your Directors take this opportunity to thank the customers, shareholders, suppliers, bankers, business partners/associates, collaborators, employees, financial institutions and Central and State Governments for their consistent support and encouragement to the Company.

For and on behalf of the Board of Directors

Sd/-	Sd/-
Dr. Sachin D. Patel	H. Dhanrajgir
Managing Director & CEO	Independent Director
DIN: 00033353	DIN: 00004006

Place: Mumbai Dated: 28th May, 2019



Annexure I

PERFORMANCE OF SUBSIDIARIES, ASSOCIATES AND JOINT VENTURE COMPANIES

(Information in respect of each subsidiary / Associate Companies / Joint Venture Companies to be presented with amounts in ₹)

Form AOC-1

Part-A

	Name of the subsidiary/Joint	Subsidiary Companies		
	Venture/Associate Companies	Artemis Biotech Ltd.	Themis Lifestyle Pvt. Ltd	Carpo Medical Limited
		(CIN No. U24233	(CIN No. U33111	(UK) ⁽²⁾
		MH2011PLC212359)	MH2010PTC209797)	
1	Reporting period for the subsidiary concerned, if different from the holding company's reporting period	NA	NA	NA
2	Reporting currency and Exchange	INR	INR	GBP (£)
	rate as on the last date of the			
	relevant Financial Year in the case			
	of foreign subsidiaries.			
3	Share capital	INR. 5,00,000/-, 50000	INR. 1,00,000/-,	INR 84,280/-, 1000
		Equity Shares of ₹10/-	10000 Equity Shares of	Equity Shares of GBP (£)
		each	₹10/- each	1 each.
4	Reserves and Surplus	582417.01	(119655)	(75,47,695.37)
5	Total Assets	60381.99	21549	44,83,226.12
6	Total Liabilities	142799	41204	1,27,85,274.31
7	Investments	NIL	Nil	Nil
8	Turnover	NIL	Nil	Nil
9	Profit before taxation	(506278.51)	(45011)	(18,19,963.16)
10	Provision for taxation	NIL	Nil	Nil
11	Profit after taxation	(506278.51)	(45011)	(18,19,963.16)
12	Proposed Dividend	-	-	Nil
13	% of shareholding	95%	99%	90%

1) Financial reporting period of all subsidiaries is 31st March, 2019.

2) Exchange rate considered for translation of financial statement of Carpo Medical Limited (UK) is as per Ind AS 21.

3) Figures in the bracket indicates 'Negative' figures.

Names of the subsidiaries which are yet to commence operations.

- Artemis Biotech Ltd. (CIN No. U24233MH2011PLC212359)

- Themis Lifestyle Pvt. Ltd. (CIN No. U33111MH2010PTC209797)

Names of subsidiaries which have been liquidated or sold during the year: NA



Part-B

Statement Pursuant to Section 129(3) of the Companies Act, 2013 related to Associate Companies and Joint Ventures

Name of Associate /	Assoc	Joint Venture	
Joint Venture	Gujarat Themis Biosyn Ltd (CIN No. L24230 GJ1981PLC004878)	Long Island Nutritionals. Pvt. Ltd. (CIN No. U15500 MH1995PTC087434)	Richter Themis Medicare (India) Pvt. Ltd. (CIN No. U24230 GJ2004PTC044969)
1. Latest audited Balance Sheet Date	31.03.2019	31.03.2019	31.03.2019
 Shares of Associate held by the company on the year end 	Equity Shares	Equity Shares	Equity Shares
3. No. of Shares	33,69,605	26,208	68,60,000
 Amount of Investment in Associates (₹) 	3,36,96,000	38,06,000	6,86,00,000
5. Extend of Holding%	23.19%	37.14%	49%
6. Description of how there is significant influence	Since there is 23.19% investment and also representing the Board	Since there is 37.14% investment and also representing the Board	Since it's a Joint Venture and Company holds 49% of Share Capital.
 Reason why the associate / joint venture is not consolidated 	Consolidated	Consolidated	Consolidated
8. Networth attributable to shareholding as per latest audited Balance Sheet	4,29,46,708	(2,36,26,558)	15,43,57,512
9. Profit/Loss for the year			
i. Considered in Consolidation	1,48,62,443	(19,09,039)	2,29,09,558
ii. Not Considered in Consolidation	4,92,27,437	(32,31,077)	2,38,44,642

Notes:

1. Names of associates or joint ventures which are yet to commence operations: Nil

2. Names of associates or joint ventures which have been liquidated or sold during the year: Nil



Annexure II

Nomination and Remuneration Policy

PREAMBLE

Pursuant to Section 178 of the Companies Act, 2013 and Regulation 19 of Securities and Exchange Board of India (Listing Obligations and Disclosure Requirements) Regulations, 2015 ("Listing Regulations"), the Board of Directors of every listed Company shall constitute the Nomination and Remuneration Committee. The Company has already constituted Nomination & Remuneration Committee comprising of three Non-Executive Independent Directors as members of the Committee as required under Listing Regulations.

OBJECTIVES

The Key Objectives of the Nomination & Remuneration Committee would be:

- a) To guide the Board in relation to appointment and removal of Directors, Key Managerial Personnel and Senior Management;
- b) To evaluate the performance of the members of the Board and provide necessary report to the Board for further evaluation;
- c) To recommend to the Board on Remuneration payable to the Directors, Key Managerial Personnel and Senior Management;
- d) To provide to Key Managerial Personnel and Senior Management reward linked directly to their effort, performance, dedication and achievement relating to company's performance;
- e) To retain, motivate and promote talent and to ensure long term sustainability of talented managerial persons and create competitive advantage;
- f) To enable the company for competing effectively in the labour market and to recruit and retain high caliber staff;
- g) To operate at minimum rate of labour turnover.

DEFINITIONS

"Act" means the Companies Act, 2013 and Rules framed thereunder as amended from time to time.

"Board" means Board of Directors of the Company.

"Company" means "Themis Medicare Limited."

"Directors" mean Directors of the Company.

"Employees' Stock Option" means the option given

to the Directors, officers or employees of a company or of its holding company or subsidiary company or companies, if any, which gives such Directors, officers or employees, the benefit or right to purchase, or to subscribe for, the shares of the company at a future date at a pre-determined price.

"Independent Director" means a Director referred to in Section 149 (6) of the Companies Act, 2013.

"Key Managerial Personnel" (KMP) means:

- Chief Executive Officer or the Managing Director or the Manager,
- Company Secretary,
- Whole-time Director,
- Chief Financial Officer and
- Such other officer as may be prescribed.

"Nomination and Remuneration Committee" shall mean a Committee of Board of Directors of the Company, constituted in accordance with the provisions of Section 178 of the Companies Act, 2013 and the Listing Agreement.

"Policy or This Policy" means, "Nomination and Remuneration Policy."

"Remuneration" means any money or its equivalent given or passed to any person for services rendered by him and includes perquisites as defined under the Income-tax Act, 1961.

"Senior Management" means personnel of the Company who are members of its core management team excluding Board of Directors. This would include all members of management one level below the executive Directors, including all the functional heads.

INTERPRETATION

Terms that have not been defined in this Policy shall have the same meaning assigned to them in the Companies Act, 2013, Listing Agreement and/or any other SEBI Regulation(s) as amended from time to time.

GUIDING PRINCIPLES

The Policy ensures that

 The level and composition of remuneration is reasonable and sufficient to attract, retain and motivate Directors of the quality required to run the Company successfully.



- Relationship of remuneration to performance is clear and meets appropriate performance benchmarks and
- Remuneration to Directors, Key Managerial Personnel and Senior Management involves a balance between fixed and incentive pay reflecting short and long term performance objectives appropriate to the working of the Company and its goals.

ROLE OF THE COMMITTEE

The role of the Committee interalia will be the following:

- a) Toformulate a criteria for determining qualifications, positive attributes and independence of a Director.
- b) Formulate criteria for evaluation of Independent Directors and the Board.
- c) Identify persons who are qualified to become Directors and who may be appointed in Senior Management in accordance with the criteria laid down in this policy.
- d) To carry out evaluation of every Director's performance.
- e) To recommend to the Board the appointment and removal of Directors and Senior Management.
- f) To recommend to the Board policy relating to remuneration for Directors, Key Managerial Personnel and Senior Management.
- g) Ensure that level and composition of remuneration is reasonable and sufficient, relationship of remuneration to performance is clear and meets appropriate performance benchmarks.
- h) To devise a policy on Board diversity.
- To carry out any other function as is mandated by the Board from time to time and / or enforced by any statutory notification, amendment or modification, as may be applicable.
- j) To perform such other functions as may be necessary or appropriate for the performance of its duties.

MEMBERSHIP

- a) The Committee shall comprise at least three (3) Directors, all of whom shall be non-executive Directors and at least half shall be Independent.
- b) The Board shall reconstitute the Committee as and when required to comply with the provisions of the Companies Act, 2013 and applicable statutory requirement.

- c) Minimum two (2) members shall constitute a quorum for the Committee meeting.
- d) Membership of the Committee shall be disclosed in the Annual Report.
- e) Term of the Committee shall be continued unless terminated by the Board of Directors.

CHAIRMAN

- a) Chairman of the Committee shall be an Independent Director.
- b) In the absence of the Chairman, the members of the Committee present at the meeting shall choose one amongst them to act as Chairman.
- c) Chairman of the Nomination and Remuneration Committee could be present at the Annual General Meeting or may nominate some other member to answer the shareholders' queries.

FREQUENCY OF MEETINGS

The meeting of the Committee shall be held at such regular intervals as may be required.

COMMITTEE MEMBERS' INTERESTS

- a) A member of the Committee is not entitled to be present when his or her own remuneration is discussed at a meeting or when his or her performance is being evaluated.
- b) The Committee may invite such executives, as it considers appropriate, to be present at the meetings of the Committee.

VOTING

- a) Matters arising for determination at Committee meetings shall be decided by a majority of votes of Members present and voting and any such decision shall for all purposes be deemed a decision of the Committee.
- b) In the case of equality of votes, the Chairman of the meeting will have a casting vote.

APPOINTMENT AND REMOVAL OF DIRECTOR, KMP AND SENIOR MANAGEMENT

• Appointment criteria and qualifications:

- a) The Committee shall identify and ascertain the integrity, qualification, expertise and experience of the person for appointment as Director, KMP or at Senior Management level and recommend to the Board his / her appointment.
- b) A person should possess adequate qualification, expertise and experience for the position he/she is considered for appointment. The Committee



has discretion to decide whether qualification, expertise and experience possessed by a person are sufficient / satisfactory for the concerned position.

c) The Company shall not appoint or continue the employment of any person as Managing Director/Whole-time Director/Manager who has attained the age of seventy years. Provided that the term of the person holding this position may be extended beyond the age of seventy years with the approval of shareholders by passing a special resolution based on the explanatory statement annexed to the notice for such motion indicating the justification for extension of appointment beyond seventy years.

• Term / Tenure:

(a) Managing Director / Whole-time Director / Executive Director:

The Company shall appoint or re-appoint any person as its Executive Chairman, Managing Director, Whole Time Director or Executive Director for a term not exceeding five years at a time. No re-appointment shall be made earlier than one year before the expiry of term.

At the time of appointment of Whole Time Director it should be ensured that number of Boards on which such Director serves is restricted to three listed companies as an Independent Director in case such person is serving as a Whole-time Director of a listed company or such other number as may be prescribed from time to time.

(b) Independent Director:

An Independent Director shall hold office for a term up to five consecutive years on the Board of the Company and will be eligible for re-appointment on passing of a special resolution by the Company and disclosure of such appointment in the Board's Report.

No Independent Director shall hold office for more than two consecutive terms of upto maximum of 5 years each, but such Independent Director shall be eligible for appointment after expiry of three years of ceasing to become an Independent Director. Provided that an Independent Director shall not, during the said period of three years, be appointed in or be associated with the Company in any other capacity, either directly or indirectly. At the time of appointment of Independent Director it should be ensured that number of Boards on which such Independent Director serves is restricted to seven listed companies as an Independent Director or such other number as may be prescribed from time to time.

(c) Evaluation

The Committee shall carry out evaluation of performance of every Director, Key Managerial Personnel and Senior Management Personnel at regular interval.

(d) Removal

Due to reasons for any disqualification mentioned in the Act or under any other applicable Act, rules and regulations there under, the Committee may recommend, to the Board with reasons recorded in writing, removal of a Director, Key Managerial Personnel or Senior Management Personnel subject to the provisions and compliance of the said Act, rules and regulations.

(e) Retirement

The Director, Key Managerial Personnel and Senior Management Personnel shall retire as per the applicable provisions of the Act and the prevailing policy of the Company. The Board will have the discretion to retain the Director, Key Managerial Personnel, Senior Management Personnel in the same position / remuneration or otherwise even after attaining the retirement age, for the benefit of the Company.

PROVISIONS RELATING TO REMUNERATION OF MANAGERIAL PERSON, KMP AND SENIOR MANAGEMENT

- General:
 - The remuneration / compensation / commission etc. to Managerial Person, KMP and Senior Management Personnel will be determined by the Committee and recommended to the Board for approval. The remuneration / compensation / commission etc. shall be subject to the prior/ post approval of the shareholders of the Company and Central Government, wherever required.
 - 2. The remuneration and commission to be paid to Managerial Person shall be as per the statutory provisions of the Companies Act, 2013, and the rules made thereunder for the time being in force.



- 3. Increments to the existing remuneration / compensation structure may be recommended by the Committee to the Board which should be within the slabs approved by the Shareholders in the case of Managerial Person. Increments will be effective from the date of reappointment in respect of Managerial Person and 1st April in respect of other employees of the Company.
- 4. Where any insurance is taken by the Company on behalf of its Managerial Person, KMP and any other employees for indemnifying them against any liability, the premium paid on such insurance shall not be treated as part of the remuneration payable to any such personnel. Provided that if such person is proved to be guilty, the premium paid on such insurance shall be treated as part of the remuneration.
- Remuneration to Managerial Person, KMP and Senior Management:
 - 1. Fixed pay:

Managerial Person. KMP and Senior Management shall be eligible for a monthly remuneration as may be approved by the Board on the recommendation of the Committee in accordance with the statutory provisions of the Companies Act, 2013, and the rules made thereunder for the time being in force. The break-up of the pay scale and quantum of perquisites including, employer's contribution to P.F, pension scheme, medical expenses, club fees etc. shall be decided and approved by the Board on the recommendation of the Committee and approved by the shareholders and Central Government, wherever required.

2. Minimum Remuneration:

If, in any financial year, the Company has no profits or its profits are inadequate, the Company shall pay remuneration to its Managerial Person in accordance with the provisions of Schedule V of the Companies Act, 2013 and if it is not able to comply with such provisions, with the prior approval of the Central Government.

3. Provisions for excess remuneration:

If any Managerial Person draws or receives, directly or indirectly by way of remuneration any such sums in excess of the limits prescribed under the Companies Act, 2013 or without the prior sanction of the Central Government, where required, he / she shall refund such sums to the Company and until such sum is refunded, hold it in trust for the Company. The Company shall not waive recovery of such sum refundable to it unless permitted by the Central Government.

- Remuneration to Non-Executive / Independent Director:
 - 1. Remuneration / Commission:

The remuneration / commission shall be in accordance with the statutory provisions of the Companies Act, 2013, and the rules made thereunder for the time being in force.

2. Sitting Fees:

The Non- Executive / Independent Director may receive remuneration by way of fees for attending meetings of Board or Committee thereof. Provided that the amount of such fees shall not exceed the maximum amount as provided in the Companies Act, 2013, per meeting of the Board or Committee or such amount as may be prescribed by the Central Government from time to time.

3. Limit of Remuneration /Commission:

Remuneration /Commission may be paid within the monetary limit approved by shareholders, subject to the limit not exceeding 1% of the net profits of the Company computed as per the applicable provisions of the Companies Act, 2013.

4. Stock Options:

An Independent Director shall not be entitled to any stock option of the Company.

MINUTES OF COMMITTEE MEETING

Proceedings of all meetings must be minuted and signed by the Chairman of the said meeting or the Chairman of the next succeeding meeting. Minutes of the Committee meeting will be tabled at the subsequent Board and Committee meeting.

DEVIATIONS FROM THIS POLICY

Deviations on elements of this policy in extraordinary circumstances, when deemed necessary in the interests of the Company, will be made if there are specific reasons to do so in an individual case.



Annexure III

Form No. MR-3 SECRETARIAL AUDIT REPORT

FOR THE FINANCIAL YEAR ENDED 31st MARCH, 2019 [Pursuant to section 204(1) of the Companies Act, 2013 and rule No. 9 of the Companies (Appointment and Remuneration Personnel) Rules, 2014]

To, The Members, Themis Medicare Limited,

I have conducted the secretarial audit of the compliance of applicable statutory provisions and the adherence to good corporate practices by Themis Medicare Limited (hereinafter called "the Company"). The Secretarial Audit was conducted in a manner that provided me a reasonable basis for evaluating the corporate conducts/statutory compliances and expressing my opinion thereon.

Based on my verification of the Company's books, papers, minute books, forms and returns filed and other relevant records maintained by the Company and also the information provided by the Company, its officers, agents and authorised representatives during the conduct of Secretarial Audit, I hereby report that in my opinion, the Company has, during the audit period covering the financial year ended on 31st March, 2019, complied with the statutory provisions listed hereunder and also that the Company has proper Board-processes and compliance-mechanism in place to the extent, in the manner and subject to the reporting made hereinafter:

I have examined the books, papers, minute books, forms and returns filed and other records maintained by the Company for the financial year ended on 31st March, 2019 according to the provisions of:

- (i) The Companies Act, 2013 (the Act) and the rules made there under;
- (ii) The Securities Contracts (Regulations) Act, 1956 ('SCRA') and the Rules made there under;
- (iii) The Depositories Act, 1996 and the Regulations and Bye-laws framed there under;
- (iv) Foreign Exchange Management Act, 1999 and the rules and regulations made there under to the extent of Foreign Direct Investment, Overseas Direct Investment and External Commercial Borrowings;
- (v) The following Regulations and Guidelines prescribed under the Securities and Exchange Board of India Act, 1992 ('SEBI Act'):

- Securities and Exchange Board of India (Listing Obligation and Disclosure Requirements) Regulations 2015;
- (b) The Securities and Exchange Board of India (Substantial Acquisition of Shares and Takeovers) Regulations, 2011;
- (c) The Securities and Exchange Board of India (Prohibition of Insider Trading) Regulations, 2015 (as amended);
- (d) The Securities and Exchange Board of India (Issue of Capital and Disclosure Requirements) Regulations, 2009 (as amended);
- (e) The Securities and Exchange Board of India (Share Based Employee Benefits) Regulations, 2014;
- (f) The Securities and Exchange Board of India (Registrars to an Issue and Share Transfer Agents) Regulations, 1993 (as amended) regarding the Companies Act and dealing with client;
- (vi) Employees Provident Fund and Miscellaneous Provisions Act, 1952;
- (vii) Employees State Insurance Act, 1948;
- (viii) Employers Liability Act, 1938;
- (ix) Employment Exchange (Compulsory Notification of Vacancies) Rules, 1968;
- (x) Environment Protection Act, 1986 and other environmental laws;
- (xi) The Sexual Harassment of Women at Workplace (Prevention, Prohibition & Redressal) Act, 2013;
- (xii) Equal Remuneration Act, 1976;
- (xiii) Factories Act, 1948 and the rules made there under;
- (xiv) The Contract Labour (Regulation and Abolition) Act, 1970;
- (xv) Water (Prevention & Control of Pollution) Act, 1974, Environment (Protection) Act, 1986, Air (Prevention & Control of Pollution) Act, 1981 and Hazardous Wastes (Management

2018 2019



& Handling) Rules, 1989 and Amendment Rule, 2003, Hazardous Wastes (Management, Handling and Transboundry Movement) Rules, 2008 and amendments thereof;

- (xvi) Indian Boiler Act, 1923;
- (xvii) Indian Contract Act, 1872;
- (xviii) Professional Tax Act, 1975;
- (xix) Indian Stamp Act, 1999 read with The Bombay Stamp Act, 1958;
- (xx) Industrial Dispute Act, 1947;
- (xxi) Maternity Benefits Act, 1961;
- (xxii) Minimum Wages Act, 1948;
- (xxiii) Negotiable Instruments Act, 1881;
- (xxiv) Payment of Bonus Act, 1965;
- (xxv) Payment of Gratuity Act, 1972;
- (xxvi) Payment of Wages Act, 1936 and other applicable labour laws;
- (xxvii) The National & Festival Holidays Act, 1963;
- (xxviii) Pharmacy Act, 1948;
- (xxix) Drugs and Cosmetics Act, 1940;
- (xxx) Drug (Prices Control) Order, 2013;
- (xxxi) Drugs and Magic Remedies (Objectionable Advertisement) Act, 1954;
- (xxxii) Food Safety & Standard Act, 2006;
- (xxxiii) Narcotic Drugs and Psychotropic Substances Act, 1985;
- (xxxiv) The Medicinal & Toilet Preparations (Excise Duties) Act, 1955;
- (xxxv) Bombay Prohibition Act, 1949;
- (xxxvi) Petroleum Act,1934;
- (xxxvii) Poisons Act, 1919;
- (xxxviii) The Indian Copyright Act, 1957;

(xxxix)The Patents Act, 1970;

(xl) The Trade Marks Act, 1999.

I have also examined compliances with the applicable clauses of the following:

(g) Secretarial Standards issued by the Institute of Company Secretaries of India.

(i) The Listing Agreements entered into by the Company with BSE Limited and National Stock Exchange of India Limited.

During the period under review the Company has complied with the provisions of the Acts, Rules, Regulations, Guidelines, Standards, etc. mentioned above subject to the following observations:

- 1. The Company is required to spent Rs.24.56 lakhs as CSR contribution for the financial year 2018-19, which was not spent.
- 2. The Company has not made payment of minimum wages to Plant Workman category employees, at Hyderabad Unit, as required to be paid in Telangana State.

I further report that:

The Board of Directors of the Company is duly constituted with proper balance of Executive Directors, Non-Executive Director and Independent Directors. The changes in the composition of the Board of Directors that took place during the period under review were carried out in compliance with the provisions of the Act.

Adequate notice is given to all directors to schedule the Board Meeting, agenda and detailed notes on agenda were sent at least seven days in advance and a system exists for seeking and obtaining further information and clarifications on the agenda items before the meeting and for meaningful participation at the meeting.

Majority decision is carried through with unanimous consent or while the dissenting members' views are capture and recorded as part of the minutes.

I further report that there are adequate systems and processes in the Company commensurate with the size and operations of the Company to monitor and ensure compliance with applicable laws, rules, regulations and guidelines, *except observations made above*.

CS Shirish Shetye

Place: MumbaiPraDate: 28th May, 2019

Practicing Company Secretary FCS 1926; CP No. 825





Annexure to the Secretarial Auditors Report for the financial year ended March 31, 2019

To,

28th May, 2019

The Members, Themis Medicare Ltd.

My report of even date is to be read with this letter:

- (1) Maintenance of Secretarial record is the responsibility of the management of the company. My responsibility is to express an opinion on these secretarial records based on my audit.
- (2) I have followed the audit practices and processes as were appropriate to obtain reasonable assurance about the correctness of the contents of the secretarial records. The verification was done on test basis to ensure that correct facts are reflected in secretarial records. I believe that the processes and practices, I followed provide a reasonable basis for my opinion.
- (3) I have not verified the correctness and appropriate of financial records and Books of accounts of the company.
- (4) Wherever require I have obtained the Management representation about the compliance of laws, rules and regulations and happening of event etc.
- (5) The compliance of the provisions of corporate and other applicable laws, rules, regulations, standard is the responsibility of management. My examination was limited to the verification of procedure on test basis.
- (6) The Secretarial Audit report is neither an assurance as to the future viability of the company nor the efficiency or effectiveness with which the management has conducted the affairs of the company.

SD/-Shirish Shetye Practicing Company Secretary FCS 1926: CP No. 825

Annexure IV

Disclosure of details pertaining to the shares allotted under Employees Stock Option Scheme under the provisions of Section 62(1)(b) of the Companies Act, 2013 and SEBI (Share Based Employee Benefits) Regulations, 2014 during the year under review:

In case if the voting rights are not directly exercised, to provide additional details as specified in Rule 16(4) of the Companies (Share Capital and Debenture) Rules, 2014.

Total No. of Shares covered by ESOP Scheme approved by the Shareholders	400,000 (Four Lak	hs) Equity Shares	
Grant	I	II	
Options granted (01.04.2018 to 31.03.2019)	0	0	
Options vested(01.04.2018 to 31.03.2019)	0	17,920	
Options exercised(01.04.2018 to 31.03.2019)	0	0	
The total number of shares arising as a result of exercise of option	0	0	
Options forfeited	0	0	
Options lapsed (01.04.2018 to 31.03.2019)	1,500	4,050	
Extinguishment or modification of options	0	0	
The exercise price	77.85	334.75	
Pricing formula	As per the ESOS Sc the members o		
Variation of terms of options	NA	NA	
Money realized by exercise of options	0	0	
Total number of options in force (Themis ESOS 2012) as on 31.03.2019	34,478		
Employee wise details of options granted to:			
- Key Managerial Personnel & Senior Managerial Personnel			
 Any other employee who receives a grant of options in any one year of option amounting to 5% or more of options granted during that year 	NA	NA	
Identified employees who were granted option, during any one year, equal to or exceeding 1% of the issued capital (excluding outstanding warrants and conversions) of the Company at the time of grant.	NA	NA	
Diluted EPS calculated in accordance with International Accounting Standard (IAS) 33	NA	NA	



Annexure V

ANNUAL REPORT ON CORPORATE SOCIAL RESPONSIBILITY (CSR) ACTIVITIES

(i) A brief outline of the company's CSR Policy, including overview of projects or programs proposed to be undertaken and a reference to the web-link to the CSR Policy and projects or programs.

The Company has assumed the responsibility to contribute to create positive and lasting social impact by addressing various needs of the society through its CSR programs. The Company has adopted its CSR Policy striving for economic and social development that positively impacts the society at large. CSR Policy of the Company provides the overview of projects or programs which are proposed to be undertaken by the Company.

The Policy on CSR adopted by the Company is available at <u>http://www.themismedicare.com/wp-content/uploads/2016/12/CSR-Policy.pdf</u>

- (ii) The Composition of the CSR Committee : The composition of the CSR Committee is as under:
 - Mr. Humayun Dhanrajgir, (Chairman)
 - Mr. H. Subramaniam, (Member)
 - Dr. Sachin D. Patel, (Member)

(iii) Average net profit of the company for last three financial years:

Average Net Profit: 1231.18 Lakhs

(iv) Prescribed CSR Expenditure (two per cent. of the amount as in item 3 above):

Average net profit Rs. 1227.88 Lakhs

CSR spending @2% = Rs. 24.56 Lakhs

(v) Details of CSR spent during the financial year

- a) Total amount to be spent for the financial year: 24.56 Lakhs
- b) Total amount spent for the financial year: Ni
- c) Amount unspent, if any: 24.56 Lakhs
- d) Manner in which the amount spent during the financial year is detailed below-

Sr.	CSR	Sector in which the	Projects or programme:	Amount	Amount spent on	Cumulative	Amount
No.	project or	project is covered	(i) Local area or other	outlay	project or programs:	expenditure	spent:
	activity	(Schedule VII of the	(ii) Specify the State or	(Budget)	Sub head: 1. Direct	up to the	Direct or
	identified	Companies Act, 2013)	District where the	project or	expenditure on project	date of	through
			projects or programmes	programme	or programme; 2.	reporting	implementing
		<u>(Note 1)</u>	was undertaken	wise	Overhead		agencies*
-	NIL	NIL	NIL	NIL	NIL	NIL	NIL

(vi) In case the Company has failed to spend the two percent of the average net profit of the last three financial years or any part thereof, the Company shall provide the reasons for not spending the amount in its Board Report:-

Every year the Company tries to identify the deserving set of people who can take benefit of Company's CSR activities. During the year 2018-19, the Company tried to identify such group of people. However, it took more than considerable time to identify the people for CSR activity. Therefore, the Company could not spend on the CSR activities during the year under review. However, the Company is committed to spend during the current financial year the amount which may be required to be spent for CSR activities during the current year.

(vii) CSR Committee hereby confirms that the implementation and monitoring of CSR Policy, is in compliance with CSR objectives and CSR Policy of the Company.

For and on behalf of the Board of Directors

SD/-Dr Sachin D. Patel Managing Director / Whole Time Director

Place: Mumbai Dated: 28th May, 2019 SD/-Mr. Humayun Dhanrajgir Chairman – CSR Committee



Annexure VI

INFORMATION PURSUANT TO SECTION 197(12) OF THE COMPANIES ACT, 2013 READ WITH RULE 5(1) OF THE COMPANIES (APPOINTMENT AND REMUNERATION OF MANAGERIAL PERSONNEL) RULES, 2014

1. The percentage increase in remuneration of each Director, Chief Financial Officer and Company Secretary of the Company and ratio of the remuneration of each director to the median remuneration of the employees of the Company for the financial year 2018-19:

Name	% Increase / (Decrease) in the remuneration	Ratio of the remuneration of each Director / to median remuneration of the employees.
Executive Directors		
Mrs. Jayshree Dinesh Patel	8.87	35.31
Dr. Dinesh S. Patel (Executive Vice Chairman)	5.64	52.28
Dr. Sachin D. Patel (Managing Director & CEO)	6.16	49.11
Other KMPs		
Mr. Sangameshwar Iyer ^(a) (Company Secretary)	-	N/A
Mr Tushar Dalal (Chief Financial Officer)	27.98	N/A

Notes:

- a) Mr. Sangameshwar Iyer was appointed as Company Secretary w.e.f 21.08.2017. He held the office of Company Secretary for the part of the Financial year 2017-18. Therefore, the remuneration paid to him for the financial year 2018-19 is not comparable to remuneration paid to him during the year 2017-18 for part of that year. Therefore, percentage Increase in the remuneration disclosure is not applicable.
- b) The Company has not paid any remuneration to its Non Executive and Independent Directors except sitting fees for attending Board and Board Committees meeting.
- 2) The percentage increase in the median remuneration of employees in the financial year : 13.68%
- 3) The number of permanent employees on the rolls of the Company: 1113.
- 4) Average percentile increase already made in the salaries of employees other than the managerial Personnel in the last financial year and its comparison with the percentile increase in the managerial remuneration and justification thereof and point out if there are any exceptional circumstances for increase in the managerial remuneration:

Average percentile increase made in the salaries of employees other than the managerial personnel in the last financial year i.e. 2018-19 was 8.96%, while the increase in the remuneration of managerial personnel was 30.60 %.

Average percentile increase in the remuneration of the employees other than the Managerial Personnel and that of the managerial personnel is in line with the industry practice and is within the normal range.

5) It is affirmed that the remuneration paid to Directors, Key Managerial Personnel and other Employees is as per the Remuneration Policy of the Company.



Annexure VII

DISCLOSURE PURSUANT TO SECTION 134(3)(M) OF THE COMPANIES ACT 2013 READ WITH RULE 8 OF THE COMPANIES (ACCOUNTS), RULES 2014

(A) Conservation of energy:

Your Company has three manufacturing plants in India at Vapi. Hyderabad and Haridwar.

Steps taken or impact on conservation of energy	The Company attaches a great deal of importance to energy conservation. Efforts to conserve Energy continued during the year through timely preventive maintenance and inspection of major plant and Machinery. Company at its Haridwar Factory has taken steps for conservation energy by replacing CFL lights with LED lights which are extremely energy efficient and consume less power compared to CFL and other lights to save electricity bill
Steps taken by the company for utilizing alternate sources of energy	NA
Capital investment on energy conservation equipments	Nil

(B) Technology absorption:

Efforts made towards technology absorption	NA
Benefits derived like product improvement, cost reduction, product development or import substitution	NA
In case of imported technology (import financial year):	ted during the last three years reckoned from the beginning of the
Details of technology imported	NA
Year of import	NA
Whether the technology has been fully absorbed	NA
 If not fully absorbed, areas where absorption has not taken place, and the reasons thereof 	NA
Expenditure incurred on Research and Development	Rs. 458.46/- Lakhs

(C) Foreign exchange earnings and Outgo:

Particulars	1 st April, 2018 to	1 st April, 2017 to	
	31 st March, 2019	31 st March, 2018	
	[Current F.Y.]	[Previous F.Y.]	
	Amount in (Rs. Lakhs)	Amount in (Rs. Lakhs)	
Actual Foreign Exchange earnings	6674.95	4218.29	
Actual Foreign Exchange outgo	442.95	612.81	



Report on Corporate Governance

[Pursuant to Part C of Schedule V of the SEBI (Listing Obligations and Disclosure Requirements) Regulations, 2015 ("Listing Regulations")]

1. COMPANY'S PHILOSOPHY ON CODE OF GOVERNANCE

The Governance Philosophy of your Company is based on strong foundations of ethical values and professionalism which over the past 50 years of the Company's existence has become a part of its culture. Corporate governance is about commitment to values and ethical business conduct. It is about how an organisation is managed. Timely and accurate disclosure of information regarding the financial situation, performance, ownership and management of the Company is an important part of corporate governance.

The Company has always been committed to the principles of good corporate governance.

At Themis, we also consider it our inherent responsibility to disclose timely and accurate information regarding our financials and performance, as well as the leadership and governance of the Company. All Themisians are committed to a balanced corporate governance system, which provides the framework for achieving the Company's objectives encompassing practically every sphere of management, from action plans and internal controls to corporate disclosures.

Your Company is not only in compliance with the requirements stipulated under the SEBI (Listing Obligations & Disclosure Requirements) Regulations, 2015 ("SEBI LODR") as amended from time to time, with regard to corporate governance, but is also committed to sound corporate governance principles and practices and constantly strives to adopt emerging best corporate governance practices being followed worldwide.

A report on compliance with corporate governance principles as prescribed under the SEBI LODR is given below.

2. BOARD OF DIRECTORS

I. Composition and Category:

- → The Board of the Company has an optimum combination of Professional Independent Directors as well as Executive and Non-Executive Directors to maintain the independence of the Board. The Independent Directors on the Board are as statutorily required, resulting in professional and business acumen of all fields at the Board level. The Chairman of the Board is an Independent Non- Executive Non-Promoter Director.
- → The present strength of the Board is Eleven Directors comprising four Indian Independent Professional Directors, Two Directors representing Foreign Collaborators/Promoters, Four Indian Promoter Directors of which one is Managing Director and CEO and two are Whole Time Directors and one is an Alternate Director. Besides the above, there is one Non-Executive Non-Independent Director.

II. Appointment and Tenure:

→ The Directors of the Company are appointed by members at General Meetings and two-third of the Directors, other than Independent Directors are liable to retire by rotation pursuant to the provisions of the Companies Act, 2013. The Whole time Directors on the Board serve in accordance with the terms of their contract of service with the Company.

III. Board Independence:

→ Based on the confirmation/disclosures received from the Directors and on evaluation of the relationships disclosed, all the Non-Executive – Independent Directors including the Chairman are independent in terms of SEBI (Listing and Obligation Disclosure Requirement), Regulation, 2015.



IV. Composition of Board, Directorships and attendance of each Director at the Board of Directors Meetings and at the last AGM, is as follows:

Name of the Director	Designation	Category	No. of Board Meetings attended	Last AGM Attended	Directorships#	Number of Committee positions held in other listed Companies##	
			_			Chairman	Member
Mr. Hoshang N. Sinor	Chairman	Independent Director	5	Yes	3	2	1
Mr. Humayun Dhanrajgir	Director	Independent Director	4	No	3	1	1
Mr. Vijay Agarwal	Director	Independent Director	3	No	4	4	8
Mr. Hariharan Subramaniam	Director	Independent Director	1	No	1	1	1
Mr. Rajneesh Anand	Director	Non- Executive Non Independent	5	Yes	1	1	0
Dr. Gabor Gulacsi*	Additional Director	Representing Promoter / Non-Executive	0	No	1	0	0
Mr. Lajos Kovacs	Director	Representing Promoter / Non-Executive	1	No	1	0	0
Dr. Dinesh S. Patel@	Executive Vice - Chairman	Promoter/ Executive Director	5	Yes	2	2	1
Dr. Sachin D. Patel @	Managing Director and CEO	Promoter / Executive Director	5	Yes	2	2	3
Mrs. Jayshree Dinesh Patel@	Director (Executive)	Representing Promoter / - Executive	4	No	1	0	0
Mrs. Reena Sachin Patel*@	Alternate Director	Representing Promoter / Non-Executive	4	No	1	0	0

NOTES:

1. #Includes only Listed Companies.

- 2. ##No. of Committee positions (Chairmanship/Membership) held in other listed Companies is excluding Foreign, Private Ltd., and Section 8 Companies. Further only two Committees i.e., Audit Committee and Stakeholders Relationship Committee are considered as per Regulation 26 (1) (b) of the Regulations.
- 3. * Mr. Gabor Gulacsi was appointed as Additional Director w.e.f March 29, 2019.
- 4. *@* Relatives as per provisions of Section 2(77) of The Companies Act, 2013.

•	Dates of Board Meetings held during the F.Y.	•	Risk Management
•	2018 -19 5 Board Meetings were held during the year on following dates: 9 th May, 2018		Risk Management is a process with methods and tools for managing risks. Business risks are regularly discussed in Board Meeting and risk mitigation strategies are implemented in the Company.
•	8 th August, 2018 07 th September, 2018	•	Management Discussion and Analysis Report(MD and A)
•	14 th November, 2018 8 th February, 2019		The MD and A report forms part of the Annual Report.



V. Names of the listed entities where the person is a Director and the category of Directorship.

Name of the Director	Name of the listed entities and category of Directorship
Mr. Hoshang N. Sinor	Themis Medicare Limited, Non-Executive Independent Director, Chairman
	Tata Motors Finance Ltd, Non Executive Independent Director
	Cosmo Films Ltd, Non Executive Independent Director
	Tata Investment Corporation Limited, Non Executive Independent Director
Mr. Humayun Dhanrajgir	Themis Medicare Limited, Non-Executive Independent Director
	Neuland Laboratories Limited, Non-Executive Independent Director
	Cadila Healthcare Limited, Non-Executive Independent Director
Mr. Vijay Agarwal	Themis Medicare Limited, Non-Executive Independent Director
	Gujarat Themis Biosyn Ltd, Non-Executive Independent Director
	MEP Infrastructure Developers Limited, Non-Executive Independent Director
	Compuage Infocom Limited, Non-Executive Independent Director
Mr. Hariharan Subramaniam	Themis Medicare Limited, Non-Executive Independent Director
Mr. Rajneesh Anand	Themis Medicare Limited, Non-Executive Director
Dr. Gabor Gulacsi	Themis Medicare Limited, Representative of Foreign Promoter,
	Non-Executive Director
Mr. Lajos Kovacs	Themis Medicare Limited, Representative of Foreign Promoter,
	Non-Executive Director
Dr. Dinesh S. Patel	Themis Medicare Limited, Promoter, Executive Director
	Gujarat Themis Biosyn Ltd, Non Executive Director
Dr. Sachin D. Patel	Themis Medicare Limited, Promoter, Executive Director
	Gujarat Themis Biosyn Ltd, Promoter, Non Executive Director
Mrs. Jayshree Dinesh Patel	Themis Medicare Limited, Promoter, Executive Director
Mrs. Reena Sachin Patel	Themis Medicare Limited, Promoter, Non-Executive Director

VI. Matrix setting out the core skills/expertise/competence of the Board of Directors

The Board skill matrix provides a guide as to the core skills, expertise, competencies and other criteria (collectively referred to as 'skill sets') considered appropriate by the Board of the Company in the context of its business and sector(s) for it to function effectively and those actually available with the Board. The skill sets will keep on changing as the organization evolves and hence the Board may review the matrix from time to time to ensure that the composition of the skill sets remains aligned to the Company's strategic direction.

The skill sets identified by the Board along with availability assessment is as under:

Core Skills/Experience/Competence	Actual Availability with current board
Industry knowledge/experience	
Healthcare Industry Knowhow	Available
Creating value through Intellectual Property Rights	Available
Global Operations	Available
Value Spotting and Inorganic Growth	Available
Previous Board Experience on similarly sized or bigger companies	Available
Technical skills/experience	
Strategic planning	Available
Risk and compliance oversight	Available
Marketing	Available
Policy Development	Available
Accounting, Tax, Audit and Finance	Available
Legal	Available
Sales/ Customer Engagement	Available
Public Relations and Liasoning	Available
Information Technology	Available
Behavioural Competencies	
Integrity & ethical standards	Available
Mentoring abilities	Available
Interpersonal relations	Available

4.04

4.18



8.

9.

VII. Confirmation on the independence of the Independent Directors

The Board of Directors hereby confirms that in their opinion, the Independent Directors fulfil the conditions specified in the SEBI (Listing Obligations and Disclosure Requirements) Regulations, 2015 and are Independent of the Management.

Sr. No.	Name of Director	No. of Equity shares of Rs.10/- each held	% holding
1.	Mr. Hoshang N. Sinor	7100*	0.08
2.	Mr. Humayun Dhanrajgir	NIL	NIL
3.	Mr. Rajneesh Anand	5600	0.06
4.	Mr. Vijay Agarwal	NIL	NIL
5.	Mr. Hariharan Subramaniam	NIL	NIL
6.	Dr. Gabor Gulacsi	NIL	NIL
7.	Mr. Lajos Kovacs	NIL	NIL

VIII. Shareholdings of Non - Executive Directors in the Company as on 31st March, 2019:

*2100 Shares held as second holder.

Mrs. Reena S. Patel

TOTAL

IX. Separate Meeting of Independent Directors:

(Alternate Director to Mr. Lajos Kovacs)

As stipulated by the Code for Independent Directors under the Companies Act, 2013 and the Listing Regulations, separate meeting of the Independent Directors of the Company was held once i.e. on 8th February, 2019 to inter alia review the performance of Non-independent Directors (including the Chairman) and the entire Board. At their meeting, the Directors reviewed the performance of Non-Independent Directors and the Board as a whole, reviewed the performance of the Chairman of the Company, taking into account the views of Executive Directors and Non-Executive Directors, assess the quality, quantity and timeliness of flow of information between the Company management and the Board that is necessary for the Board to effectively and reasonably perform its duties.

371491

384191

X. Familiarization Programme for Independent Directors:

All Directors inducted on the Board are introduced to our Company culture through appropriate orientation sessions. Presentations are made by Executive Directors and senior management to provide an overview of our operations, and to familiarize the new Non-Executive Directors with our operations. They are also introduced to our organization structure, our services, group structure and subsidiaries, constitution, Board procedures, matters reserved for the Boards and our major risks and management strategy. They seek to enable the Independent Directors to understand the business and strategy and leverage their expertise and experience to the maximum benefit of the Company. Details of programs conducted by the Company for the financial year 2017-2018 are available on the website of the Company at http://www.themismedicare.com/wp-content/uploads/2015/08/Directors-Familiarisation-Programme.pdf

XI. Committees of the Board:

The Board Committees are set up to carry out clearly defined roles which are considered to be performed by members of the Board as a part of good governance practice. Minutes of proceedings of Committee meetings are circulated to the Directors and placed before Board Meetings for noting. The Board has currently constituted the following statutory and non-statutory Committees:

A. Audit and Risk Management Committee:

Pursuant to Regulation 21 of the Listing Regulations, the Company does not come in the list of top 100 entities which have to mandatorily constitute a Risk Management Committee. However, the Board of Directors at its meeting held on 5th November, 2015 renamed the Audit Committee as Audit and Risk Management Committee to monitor and review risk management plan on regular basis.



The members of the Audit and Risk Management Committee have wide exposure and knowledge in area of Pharma business, finance and accounting. The terms of reference of the Audit and Risk Management Committee are in line with Regulation 18 of SEBI (Listing Obligations and Disclosure Requirement) Regulations, 2015 and Section 177 of the Companies Act, 2013. The Audit and Risk Management Committee, inter alia, provides reassurance to the Board on the existence of an effective internal control environment.

The terms of reference of the Committee are briefly described below:

- 1. Oversight of the Company's financial reporting process and the disclosure of its financial information.
- 2. Recommending to the Board, the appointment, re-appointment and, if required, the replacement or removal of the statutory auditor and the fixation of audit fees.
- 3. Reviewing and monitoring the auditor's independence and performance.
- 4. Recommending to the Board, the appointment and remuneration of Cost Auditor.
- 5. Approval of payment to statutory auditors for any other services rendered by the Statutory Auditors
- 6. Reviewing, with the management, the annual financial statements and quarterly financial statements.
- 7. Reviewing with the management, performance of internal auditors and adequacy of the internal control systems.
- 8. Reviewing the adequacy of internal audit function, if any, including the structure of the internal audit department, staffing and frequency of internal audit.
- 9. Discussing with Internal Auditors any significant findings and follow-up thereon.
- 10. Reviewing the findings of any internal investigations by the Internal Auditors into matters where there is suspected fraud or irregularity or a failure of internal control systems of a material nature and reporting the matter to the Board.
- 11. Discussion with Statutory Auditors before the audit commences.
- 12. To look into the reasons for substantial defaults in the payment to the depositors, debenture holders, shareholders (in case of non-payment of declared dividends) and creditors.
- 13. To review the functioning of the Whistle Blower mechanism.
- 14. Approval or any subsequent modification of transactions of the Company with related parties.
- 15. To evaluate internal financial controls and risk managements systems.
- 16. Approval of appointment of CFO.

Composition:

The Company has already constituted an Audit and Risk Management Committee comprising 5 members out of which 4 are Independent Directors and 1 is an Executive Director.

Meetings:

During the period under consideration, 4 (Four) Meetings of the Committee were held as follows:

- 9th May, 2019
- 8th August, 2018
- 14th November, 2018
- 5th February, 2019



Audit and Risk Management Committee attendance during the year are as under:

Name	Status	No. of Meetings Attended
Mr. Humayun Dhanrajgir	Chairman	4
Mr. Hoshang N. Sinor	Member	4
Mr. Vijay Agarwal	Member	3
Mr. Hariharan Subramaniam	Member	1
Dr. Sachin D. Patel	Member	5

Invitees / Participants:

The Statutory, Internal and Cost Auditors are also invited to attend the meetings. The Company Secretary acted as Secretary to the Audit and Risk Management Committee.

B. NOMINATION and REMUNERATION COMMITTEE:

In terms of Section 178(1) of the Companies Act, 2013 and Regulation 19 of SEBI (Listing Obligation and Disclosure Requirement), Regulation, 2015, deals with the Nomination and Remuneration Committee ("NRC").

The role of Nomination and Remuneration Committee in brief is as follows:

- (1) formulation of the criteria for determining qualifications, positive attributes and independence of a Director and recommend to the Board of Directors a policy relating to, the remuneration of the Directors, Key Managerial Personnel and other employees;
- (2) Formulation of criteria for evaluation of performance of independent Directors and the Board of Directors;
- (3) Devising a policy on diversity of Board of Directors;
- (4) identifying persons who are qualified to become Directors and who may be appointed in senior management in accordance with the criteria laid down, and recommend to the Board of Directors their appointment and removal;
- (5) Whether to extend or continue the term of appointment of the independent Director, on the basis of the report of performance evaluation of Independent Directors.
 - Composition:

Nomination and Remuneration Committee was constituted by the Board with 3 Independent Directors.

The Company Secretary acts as the Secretary to the Committee.

Meetings:

During the period under consideration, 4 (Four) Meetings of the Nomination and Remuneration Committee of the Company were held as follows:

- 9th May, 2019
- 8th August, 2018
- 14th November, 2018
- 5th February, 2019
- Nomination and Remuneration Committee attendance during the year are as under:

Name	Status	No. of Meetings Attended
Mr. Vijay Agarwal	Chairman	3
Mr. Humayun Dhanrajgir	Member	4
Mr. H. Subramaniam	Member	1



Board Evaluation

The Nomination and Remuneration Committee specified the evaluation criteria for performance evaluation of Directors, Board and its Committees. The Board is committed for evaluating its own performance as a Board and individual performance of Directors, in order to identify strengths and areas in which it may improve functioning. Further, overall effectiveness of the Board shall be measured to decide the appointments, reappointments of Directors. The details of annual Board Evaluation process for Directors have been provided in the Board's Report.

Following are the major criteria applied for performance evaluation —

- 1. Attendance and contribution at Board and Committee meetings and application of his/her expertise, leadership qualities and knowledge to give overall strategic direction for enhancing the shareholder value.
- 2. His/her ability to create a performance culture that drives value creation and a high quality of debate with robust and probing discussions.
- 3. His/her ability to monitor the performance of management and satisfy himself/ herself with integrity of the financial controls and systems in place, etc.
- 4. Independent Directors performance is evaluated also based on his/her help in bringing an independent judgment to bear on the Board's deliberations especially on issues of strategy, performance, risk management, resources, key appointments and standards of conduct and his/her ability to bring an objective view in the evaluation of the performance of the Board and management.

The Company had provided facility of performance evaluation to Directors on online platform for convenience of the Board members.

Retirement Policy for Directors of the Company:

The age of retirement for all Executive Directors is 70 years as per Companies Act requirements. The Nomination and Remuneration Committee may, at its discretion and subject to shareholders' approval, determine their continuation as members of the Board upon superannuation/retirement.

The term of retirement for Non-Executive Directors and independent Directors is as per the Companies Act requirements.

C. Remuneration of Directors:

a. Pecuniary relationship or transactions of the Non-Executive Directors.

The Company has no pecuniary relationship or transaction with its Non-Executive and Independent Directors other than payment of sitting fees to them for attending Board and Committee meetings and fees for rendering services in their professional capacity.

Non-Executive Directors are paid Rs. 40,000/- for attending each Board and Audit and Risk Management Committee Meetings.

b. Criteria of making payments to non-executive Directors.

Criteria of making payments to Non-Executive Directors is disclosed and the same is available on <u>http://www.themismedicare.com/wp-content/uploads/2016/05/Criteria-Of-Making-Payments-To-Non-Executive-Directors.pdf</u>



- c. Disclosures with respect to remuneration: in addition to disclosures required under the Companies Act, 2013, the following disclosures shall be made:
 - i. The Executive Directors are paid Salary as permissible under the provisions of the Companies Act, 2013 and Schedule V therein.
 - ii. Details of fixed component and performance linked incentives, along with the performance criteria : NA
 - iii. Service contracts, notice period, severance fees: For Executive Directors service contract is normally 5 years, renewable at the discretion of Board. Notice period is 90 days from either side.
 - iv. Stock option details, if any and whether issued at a discount as well as the period over which accrued and over which exercisable.- NA

The details of Remuneration and Sitting Fees paid to Executive and Non-Executive Directors for the year 2018-19 are as follows:

					(In ₹)
Sr. No.	Name of Director	Salary	Perquisites	Sitting Fees	Total
1.	Mr. Hoshang N. Sinor	NA	NA	360000	360000
2.	Mr. Humayun Dhanrajgir	NA	NA	320000	320000
3.	Mr. Rajneesh Anand	NA	NA	200000	200000
4.	Mr. Vijay Agarwal	NA	NA	400000	240000
5.	Mr. Hariharan Subramaniam	NA	NA	240000	240000
6.	Mrs. Jayshree Dinesh Patel	4941728	NA	0	4941728
7.	Mrs. Reena Sachin Patel	NA	NA	0	0
8.	Dr. Gabor Gulacsi@	NA	NA	0	0
9.	Mr. Lajos Kovacs	NA	NA	0	0
10.	Dr. Sachin D. Patel	6701100	NA	NA	6701100
11.	Dr. Dinesh S. Patel	70,99,000	NA	NA	70,99,000

Note: 1) Gratuity is included in computation of remuneration paid to Executive Directors.

2) @ Appointed by resolution passed by circulation by the Board on 29th March, 2019

3) Mrs. Reena S. Patel is paid remuneration as a Whole Time employee.

D. STAKEHOLDERS RELATIONSHIP COMMITTEE

• Composition:

The Stakeholders Relationship Committee is constituted in line with the provisions of Regulation 20 of SEBI Listing Regulations read with section 178 of the Act. Stakeholders Relationship Committee has been constituted to monitor and review investors' grievances.

The Company Secretary acts as Compliance Officer for redressal of Shareholders/Invertors' grievances.

• Meetings:

The broad terms of reference of the Stakeholders' Relationship Committee are as under:

→ Consider and resolve the grievances of security holders of the Company including redressal of investor complaints such as transfer or credit of securities, non-receipt of dividend / notice / annual reports, etc. and all other securities-holders related matters.



→ Consider and approve issue of share certificates (including issue of renewed or duplicate share certificates), transfer and transmission of securities, etc

Four Stakeholders Relationship Committee meetings were held during the year 2018-19 of the Company as follows:

- 9th May, 2018
- 8th August, 2018
- 14th November, 2018
- 5th February, 2019
- The composition of the Stakeholders' Relationship Committee and the details of meetings attended by its members are given below:

Sr. No.	Name Status		No. of Meetings Attended	
1.	Mr. H. Subramaniam	Chairman	1	
2.	Mr. Rajneesh Anand	Member	4	
3.	Dr. Sachin D. Patel	Member	4	

• Name, designation and address of Compliance Officer:

Mr. Sangameshwar R. Iyer, Company Secretary.

Themis Medicare Ltd.

11/12 Udyog Nagar,

S.V. Road, Goregaon (West),

Mumbai - 400 104.

• Details of investor complaints received and redressed during the year 2018- 19 are as follows:

Number of shareholders' complaints received	number not solved to the satisfaction of shareholders	number of pending complaints
03	00	00

Code of Conduct

Whilst the Themis Code of Conduct is applicable to the Whole-time Directors and employees of the Company, the Board has also adopted a Code of Conduct for Non-Executive Directors, which incorporates the duties of Independent Directors as laid down in Schedule IV (Code for Independent Directors) of the Companies Act, 2013 and Regulation 25 of SEBI (Listing Obligations and Disclosure Requirements) 2015, both of which are available on the Company's website.

All the Board members and Senior Management of the Company as on 31st March, 2019 have affirmed compliance with their respective Codes of Conduct. A Declaration to this effect, duly signed by the Managing Director, forms part of this report.



XII. General Body Meetings:

The details of the last three Annual / Extraordinary General Meetings are as follows:

AGM/ EGM	Date and Time	Location	Special Resolution
EGM	10.06.2016 at 10.30 am	Registered Office	Special Resolution passed under Section 42 and 62 of the Companies Act, 2013 to authorize Board to issue and allot 5,00,000 Equity Shares having face value of Rs 10/- each, on preferential basis, to Non promoters and issue of 1,25,000 Warrants convertible into equal number of Equity Shares to promoters.
46 th AGM	14.09.2016 At 10.30 am	Registered Office	NA
47 th AGM	27.09.2017 at 10.30 am	Registered Office	Special Resolution passed under Section 148 of the Companies Act, 2013 for ratification of Remuneration of Cost Auditor, Appointment of Mr. Gabor Gulacsi as a Non Executive Director, Appointment of Mrs. Jayshree D. Patel as a Whole time Director, Re-Designation of Dr. Dinesh S. Patel as Executive Vice Chairman and Re-Designation of Dr. Sachin D. Patel as a Managing Director and CEO of the Company.
48 th AGM	07.09.2018 at 10.30 am	Registered Office	Revision in Remuneration payable to Mrs. Jayshree D. Patel (DIN : 00033316) as a Whole-Time Director, Continuation of Mr. Humayun Dhanrajgir (DIN : 00004006) as an Independent Director of the Company who has attained the age of Seventy- five years.

- whether any Special Resolution passed last year through postal ballot details of voting pattern : NA
- whether any Special Resolution is proposed to be conducted through postal ballot : NA
- Procedure for Postal Ballot : NA

XIII. Means of Communication:

The Company regularly interacts with shareholders through multiple channels of communication such as results announcement, annual report, media releases, Company's website and subject specific communications.

(a) and (b) The Quarterly, Half yearly and Annual results were published in widely circulated newspapers viz, Times of India and Economic Times – Surat Edition.

(c) All the data related to quarterly, half yearly and Annual Financial Results, Shareholding Pattern, News release etc. is provided on the website - www.themismedicare.com/investors/reports

(d) The Quarterly Results, Shareholding Pattern and all other corporate communication to the Stock Exchanges are filed through NSE Electronic Application Processing System (NEAPS) and BSE Listing Centre, for dissemination on their respective websites.

(e) During the financial year, the Company has not made presentation to the institutional investors / analysts.



XIV. General Shareholders Information:

Annual General Meeting Date and Time	: 27 th August, 2019 at 10.30 AM
Venue	: Plot no. 69A, G.I.D.C.
Vende	Vapi, Dist - Valsad, Gujarat – 396195
Financial Calendar (Tentative)	: April to March
Results for the Quarter ending	
(With Limited Review by the	:
Statutory Auditors)	
First Quarter Results	On or before 14 th August, 2019
Half yearly Results	On or before 14 th November, 2019
Third Quarter Results	On or before 14 th February, 2020
Audited Results for the year	On or before 30 th May, 2020
Dates of Book Closure/ Record Date	: 21 st August, 2019 to 27 th August, 2019 (both days inclusive)
Listing on Stock Exchanges at	: BSE Limited.
	Phiroze Jeejeebhoy Towers,
	Dalal Street,
	Mumbai 400 001
	: National Stock Exchange of India Ltd.
	Exchange Plaza,
	Bandra Kurla Complex,
	Bandra (East),
	Mumbai – 400 051.
Listing Fees paid for 2018-19	: The Company has paid listing fees to the above
	Stock Exchanges
Stock Code	
Bombay Stock Exchange, Mumbai	: 530199
National Stock Exchange, Mumbai	: THEMISMED
DEMAT ISIN Number for NSDL and CDSL	: INE083B01016
Websites	: www.bseindia.com
	www.nseindia.com

XV. Market Price Data and Performance in comparison to BSE Sensex

High/low of market price of the Company's shares traded on Bombay Stock

Exchange, Mumbai and National Stock Exchange, Mumbai during the financial year 2018-19 is furnished below:

STOCK PRICE and BSE SENSEX DATA							
MONTH	BSE SENSEX	BSE Limited , MUMBAI		NATIONAL STOCK EXCHANGE OF INDIA LIMI		E OF INDIA LIMITED	
		HIGH	LOW	MONTHLY	HIGH PRICE	LOW PRICE	MONTHLY
		PRICE	PRICE	VOLUME (NOS.)			VOLUME (NOS.)
Apr-18	35160.36	603.95	521	5939	594.50	519.40	16021.
May-18	35322.38	543.7	415	6288	561	401	53483
Jun-18	35423.48	455.35	375	4870	444.45	375.50	180
Jul-18	37606.58	418.9	312.05	4596	413	310	17684
Aug-18	38645.07	384	305	7439	387	319.9	44805
Sep-18	36227.14	371	304	3802	383.90	303	30356
Oct-18	34442.05	349.95	253	14944	359.30	271.05	31894
Nov-18	36194.3	437.1	320	9235	439	302.85	43240
Dec-18	36068.33	381	325	48852	378.75	311.5	27708
Jan-19	36256.69	364.3	275	6370	380	275	48406
Feb-19	35867.44	336	274	27154	308.95	276.50	20328
Mar-19	38672.91	320	280.95	6619	322.55	277.6	23906



XVI. Share Transfer System:

All the transfers received are processed by the Registrar and Share Transfer Agent and are approved by the Share Transfer Committee, which normally meets as and when required. Share transfers are registered and returned within maximum of 15 days from the date of lodgment if documents are complete in all respects.

XVII. Distribution of Equity Shareholding:

	As on 31st March, 2019						
Holding	of shares	(In Nos)	No. of Shareholders	% of Shareholders	Shares	% of Shareholders	
1	to	500	3642	88.3337	383996	4.1825	
501	to	1000	183	4.4385	146603	1.5968	
1001	to	2000	108	2.6195	158545	1.7269	
2001	to	3000	56	1.3582	139789	1.5226	
3001	to	4000	29	0.7034	101357	1.1040	
4001	to	5000	20	0.4851	92385	1.0063	
5001	to	10000	37	0.8974	249809	2.7210	
10001	and	Above	48	1.1642	7908458	86.1399	
	Total		4123	100.0000	9180942	100.0000	

Dematerialisation of shares

Outstanding GDRs / ADRs / Warrants or any Convertible instruments conversion date and Likely impact of equity.

Commodity price risk or foreign exchange risk and hedging activities;

Plant Locations

- : 9027040 Shares i.e. 98.32% of the paid-up capital has been dematerialized as on 31.03.2019.
- : Not Applicable
- : Not Applicable
- : <u>Vapi Plant</u> Plot no. 69A, G.I.D.C. Vapi – 396 195, Dist. Valsad, Gujarat
- : <u>Hyderabad Plant</u> Plot no. 1 and 5, Industrial Development Area, Jeedimatla, Hyderabad – 500 855.
- : <u>Haridwar Plant</u> Sector 6-A, Plot no.16, 17 and 18, IIE, BHEL, Haridwar-249 403
- : Secretarial Department, Themis Medicare Ltd. 11/12 Udyog Nagar, S.V. Road, Goregaon (West), Mumbai-400 104. Tel No: 91-22-67607080 | Fax No. 91-22-67607019
- : Mr. Sangameshwar R. Iyer Company Secretary E-mail: <u>sangameshwar.iyer@themismedicare.com</u>
- : Link Intime India Pvt. Ltd. C 101, 247 Park, L.B.S. Marg, Vikhroli (West),Mumbai, Maharashtra,400083 Tel : +91 22 49186270 Fax : +91 22 49186060 E-mail: <u>rnt.helpdesk@linkintime.co.in</u> Web site: <u>www.linkintime.co.in</u>

Address for Correspondence

Contact person for Investors Complaints

Registrar and Share Transfer Agent





XVIII. Other Disclosures:

a) Materially significant related party transactions:

The related party transactions in case of our Company are not materially significant which requires Members' approval. However, the Management, Audit & Risk Management Committee and the Board ensure such transactions are at arm's length.

The policy on related party transactions as approved by the Board is uploaded on the Company's website and the link for the same is <u>http://www.themismedicare.com/wp-content/uploads/2015/08/Related-Party-Policy.pdf</u>

b) Disclosure of Pending Cases/Instances of Non Compliance

There were no non-compliances by the Company and no instances of penalties and strictures imposed on the Company by the Stock Exchanges or SEBI or any other statutory authority on any matter related to the capital market during the last three years.

c) Whistle Blower Policy/ Vigil Mechanism

The Board of Directors of the Company has, pursuant to the provisions of Section 177(9) of the Companies Act, 2013 read with Rule 7 of the Companies (Meetings of Board and its Powers) Rules, 2014, framed "Vigil Mechanism Policy" for Directors and employees of the Company to provide a mechanism which ensures adequate safeguards to employees and Directors from any victimization on raising of concerns of any violations of legal or regulatory requirements, incorrect or misrepresentation of any, financial statements and reports, etc.

The employees of the Company have the right/option to report their concern/grievance to the Chairman of the Audit & Risk Management Committee.

d) Mandatory Requirements

The Company has complied with all mandatory requirements of Corporate Governance of SEBI (Listing Obligations and Disclosure Requirements) Regulations, 2015 and has also followed nonmandatory requirements as stated below.

e) Non-Mandatory Requirements

- i. The Company maintains Non-Executive Chairman's office at its own expense. The Company from time to time reimburses/pays the expenses in relation to the Chairman's office in connection with performance of his duties as Chairman of the Company.
- ii. Shareholder Rights Half yearly results

As the Company's half yearly results are published in English newspapers having a circulation all over India and in a Gujarati newspaper (having a circulation in Gujarat), the same are not sent to the shareholders of the Company but hosted on the website of the Company.

iii. Audit Qualification

There are no qualifications contained in the Audit Report.

iv. Separate Posts of Chairman and Managing Director and CEO.

The Chairman of the Board is an Independent Non-executive Director and his position is separate from that of the Managing Director and CEO.

v. Reporting of Internal Auditors

The Internal Auditors of the Company report to the Audit & Committee and make detailed presentation / discussion at quarterly meetings.

- vi. The Company has framed a policy for determining "material" subsidiary. However, the Company does not have any material subsidiary as of the close of the financial year.
- vii. The Company is not dealing in commodity and hence disclosure relating to commodity price risks and commodity hedging activities.





- viii. Instances of not accepting any recommendation of the Committee by the Board: There is no such instance where Board had not accepted any recommendation of any Committee of the Board which is mandatorily required, in the relevant financial year.
- ix. Certificate from Practising Company Secretaries: The Company has received a certificate from M/s. KRS & Co., Practising Company Secretaries confirming that none of the Directors on the Board of the Company has been debarred or disqualified from being appointed or continuing as Directors of companies by the Securities and Exchange Board of India/ Ministry of Corporate Affairs/Reserve Bank of India or any such statutory authority.
- x. Disclosure under the Sexual Harassment of Women at Workplace (Prevention, Prohibition and Redressal) Act, 2013: The Company has in place a Policy on prevention of Sexual Harassment in line with the requirements of The Sexual Harassment of Women at the Workplace (Prevention, Prohibition & Redressal) Act, 2013. Internal Complaints Committee (ICC) has been set up to redress complaints received regarding sexual harassment. All employees (permanent, contractual, temporary, trainees) are covered under this policy. During the year, no complaint was received by the Company.
- xi. There is no Non-Compliance of any requirement of Corporate Governance Report of subpara (2) to (10) of the Part C of Schedule V of the Listing Regulations.
- xii. Disclosure of the Compliance with Corporate Governance Requirements the Company has complied with provisions of Regulations 17 to 27 and clauses (b) to (i) of sub- regulation (2) of regulation 46.

DECLARATION REGARDING COMPLIANCE BY BOARD MEMBERS AND SENIOR MANAGEMENT PERSONNEL WITH THE COMPANY'S CODE OF CONDUCT

I, Dr. Sachin D. Patel, Managing Director and CEO of Themis Medicare Limited, hereby declare that all the members of the Board of Directors and the Senior Management personnel have affirmed compliance with the Code of Conduct, applicable to them as laid down by the Board of Directors in terms of Schedule V (D) of the SEBI (Listing Obligations And Disclosure Requirements) Regulations, 2015 for the year ended 31st March, 2019.

For Themis Medicare Limited

Place: Mumbai Date: 28th May, 2019 SD/-Dr. Sachin D. Patel Managing Director & CEO



Certificate on Corporate Governance

The Members, Themis Medicare Ltd.

I have examined the compliance of conditions of Corporate Governance by Themis Medicare Limited ("the Company") for the year ended on 31st March, 2019, as stipulated as per the relevant provisions of Securities and Exchange Board of India (Listing Obligations and Disclosure Requirements) Regulations, 2015 ('Listing Regulations') as referred to in regulation 15(2) of the Listing Regulations for the year ended 31st March 2019.

The compliance of conditions of Corporate Governance is the responsibility of the Company's management. My examination was limited to procedures and implementation thereof, adopted by the Company for ensuring the compliance of the conditions of Corporate Governance. It is neither an audit nor an expression of opinion on the financial statements of the Company.

In my opinion, and to the best of my information and according to the explanations given to me, I certify that the Company has complied with the conditions of Corporate Governance as stipulated in the above-mentioned Listing Regulations, as applicable.

I further state that such compliance is neither an assurance as to the future viability of the Company nor the efficiency or effectiveness with which the management has conducted the affairs of the Company.

For **KRS AND CO** Practicing Company Secretaries

> SD/-Mr. Ketan R Shirwadkar Proprietor ACS No. 37829 COP No. 15386

Place: Mumbai Date: 28th May, 2019



CEO-CFO Certificate

To, The Board of Directors Themis Medicare Limited,

We, the undersigned, in our respective capacities as Managing Director and Chief Executive Officer and (Chief Financial Officer of Themis Medicare Limited ("the Company"), to the best of our knowledge and belief certify that:

- (a) We have reviewed the financial statements and the cash flow statement for the financial year ended 31st March, 2019 and based on our knowledge and belief, we state that:
 - (i) these statements do not contain any materially untrue statement or omit any material fact or contain any statements that might be misleading.
 - (ii) these statements together present a true and fair view of the Company's affairs and are in compliance with the existing accounting standards, applicable laws and regulations.
- (b) We further state that to the best of our knowledge and belief, there are no transactions entered into by the Company during the year, which are fraudulent, illegal or violative of the Company's Code of Conduct.
- (c) We are responsible for establishing and maintaining internal controls and for evaluating the effectiveness of the same over the financial reporting of the Company and have disclosed to the Auditors and the Audit Committee, deficiencies in the design or operation of internal controls, if any, of which we are aware and the steps we have taken or propose to take to rectify these deficiencies.
- (d) We have indicated, based on our most recent evaluation, wherever applicable, to the Auditors and Audit & Risk Management Committee:
 - (i) significant changes, if any, in the internal control over financial reporting during the year;
 - (ii) significant changes, if any, in the accounting policies made during the year and that the same has been disclosed in the notes to the financial statements; and
 - (iii) Instances of significant fraud of which we have become aware and the involvement therein, if any, of the management or an employee having significant role in the Company's internal control system over financial reporting.

For Themis Medicare Ltd.

For Themis Medicare Ltd.

SD/-Dr. Sachin D. Patel Managing Director & CEO SD/-Mr. Tushar Dalal Chief Financial Officer (CFO)



Independent Auditors' Report

To the Members of Themis Medicare Limited

Report on the Audit of the Consolidated Financial Statements

Opinion

We have audited the accompanying consolidated financial statements of Themis Medicare Limited (the "Parent") and its subsidiaries, (the Parent and its subsidiaries together referred to as the "Group") which includes the Group's net share of loss in its associates and joint ventures, which comprise the Consolidated Balance Sheet as at March 31, 2019, and the Consolidated Statement of Profit and Loss (including Other Comprehensive Income), the Consolidated Statement of Changes in Equity and the Consolidated Statement of Cash Flow for the year then ended, and a summary of significant accounting policies and other explanatory information. In our opinion and to the best of our information and according to the explanations given to us, the aforesaid consolidated financial statements give the information required by the Companies Act, 2013 (the "Act") in the manner so required and give a true and fair view in conformity with the Indian Accounting Standards prescribed under section 133 of the Act read with the Companies (Indian Accounting Standards) Rules, 2015, as amended ('Ind AS') and other accounting principles generally accepted in India, of the consolidated state of affairs of the Group as at March 31, 2019, and their consolidated profit, their consolidated total comprehensive income, their consolidated changes in equity and their consolidated cash flows for the year ended on that date.

Basis for Opinion

We conducted our audit of the consolidated financial statements in accordance with the Standards on Auditing specified under section 143 (10) of the Act (SAs). Our responsibilities under those Standards are further described in the Auditor's Responsibility for the Audit of the Consolidated Financial Statements section of our report. We are independent of the Group in accordance with the Code of Ethics issued by the Institute of Chartered Accountants of India (ICAI) together with the ethical requirements that are relevant to our audit of the consolidated financial statements under the provisions of the Act and the Rules made thereunder, and we have fulfilled our other ethical responsibilities in accordance with these requirements and the ICAI's Code of Ethics. We believe that the audit evidence obtained by us and the audit evidence obtained by other auditors in terms of their reports referred to in the Other Matters section below is sufficient and appropriate to provide a basis for our audit opinion on the consolidated financial statements.

Key Audit Matters

Key audit matters are those matters that, in our professional judgement, were of most significance in our audit of the consolidated financial statements of the current period. These matters were addressed in the context of our audit of the consolidated financial statements as a whole, and in forming our opinion thereon, and we do not provide a separate opinion on these matters. We have determined the matters described below to be the key audit matters to be communicated in our report.

Key Audit Matters	How was the matter addressed in our Audit
Revenue Recognition – the Parent:	Our Audit Procedure Included:
Revenue from sale of goods is recognised when control of the products being sold is transferred to the customer and when there are no longer any unfulfilled obligations. The performance obligations in the contracts are fulfilled at the time of dispatch, delivery or upon formal customer acceptance depending on customer terms. Revenue is measured at the fair value of the consideration received or receivable, after deduction of any trade discounts, volume rebates and any taxes or duties collected on behalf of the government such as goods and services tax, etc.	the Company's revenue recognition policies with
The company recognises revenue when the amount of revenue can be reliably measured, it is probable that future economic benefits will flow to the entity and specific criteria have been met for each of the company's activities as described below. The company bases its estimates on historical results, taking into consideration the type of customer, the type of transaction and the specifics of each arrangement.	reference to the requirements of the applicable accounting standards. We assessed the appropriateness of the revenue recognition accounting policies, including those relating to rebates and discounts by comparing with applicable accounting standards.



Information Other than the Financial Statements and Auditor's Report Thereon

- The Parent's Board of Directors is responsible for the other information. The other information comprises the information included in the Board's Report including Annexures to Board's Report, Management Discussion and Analysis Report and Business Responsibility Report, but does not include the consolidated financial statements, standalone financial statements and our auditor's report thereon.
- Our opinion on the consolidated financial statements does not cover the other information and we do not express any form of assurance conclusion thereon.
- In connection with our audit of the consolidated financial statements, our responsibility is to read the other information, compare with the financial statements of the subsidiaries and joint ventures audited by the other auditors, to the extent it relates to these entities and, in doing so, place reliance on the work of the other auditors and consider whether the other information is materially inconsistent with the consolidated financial statements or our knowledge obtained during the course of our audit or otherwise appears to be materially misstated. Other information so far as it relates to the subsidiaries and joint ventures is traced from their financial statements audited by the other auditors.
- If based on the work we have performed, we conclude that there is a material misstatement of this other information, we are required to report that fact. We have nothing to report in this regard.

Management's Responsibility for the Consolidated Financial Statements

The Parent's Board of Directors is responsible for the matters stated in section 134(5) of the Act with respect to the preparation of these consolidated financial statements that give a true and fair view of the consolidated financial position, consolidated financial performance including other comprehensive income, consolidated changes in equity and consolidated cash flows of the Group including its associates and joint ventures in accordance with the Ind AS and other accounting principles generally accepted in India. The respective Board of Directors of the companies included in the Group and of its associates and joint ventures are responsible for maintenance of adequate accounting records in accordance with the provisions of the Act for safeguarding the assets of the Group and its associates and its joint ventures and for preventing and detecting frauds and other irregularities; selection and application of appropriate accounting policies; making judgements and estimates that are reasonable and prudent; and design, implementation and maintenance of adequate internal financial controls, that were operating effectively for ensuring the accuracy and completeness of the accounting records, relevant to the preparation and presentation of the financial statements that give a true and fair view and are free from material misstatement, whether due to fraud or error, which have been used for the purpose of preparation of the consolidated financial statements by the Directors of the Parent, as aforesaid. In preparing the consolidated financial statements, the respective Board of Directors of the companies included in the Group and of its associates and joint ventures are responsible for assessing the ability of the Group and of its associates and joint ventures to continue as a going concern, disclosing, as applicable, matters related to going concern and using the going concern basis of accounting unless the management either intends to liquidate or cease operations, or has no realistic alternative but to do so. The respective Board of Directors of the companies included in the Group and of its associates and joint ventures are also responsible for overseeing the financial reporting process of the Group and of its associates and joint ventures.

Auditor's Responsibility for the Audit of the Consolidated Financial Statements

Our objectives are to obtain reasonable assurance about whether the consolidated financial statements as a whole are free from material misstatement, whether due to fraud or error, and to issue an auditor's report that includes our opinion. Reasonable assurance is a high level of assurance, but is not a guarantee that an audit conducted in accordance with SAs will always detect a material misstatement when it exists. Misstatements can arise from fraud or error and are considered material if, individually or in the aggregate, they could reasonably be expected to influence the economic decisions of users taken on the basis of these consolidated financial statements. As part of an audit in accordance with SAs, we exercise professional judgement and maintain professional skepticism throughout the audit. We also:

Identify and assess the risks of material misstatement of the consolidated financial statements, whether
due to fraud or error, design and perform audit procedures responsive to those risks, and obtain audit
evidence that is sufficient and appropriate to provide a basis for our opinion. The risk of not detecting a
material misstatement resulting from fraud is higher than for one resulting from error, as fraud may involve
collusion, forgery, intentional omissions, misrepresentations, or the override of internal control.





- Obtain an understanding of internal financial control relevant to the audit in order to design audit procedures that are appropriate in the circumstances. Under section 143(3)(i) of the Act, we are also responsible for expressing our opinion on whether the Parent has adequate internal financial controls system in place and the operating effectiveness of such controls.
- Evaluate the appropriateness of accounting policies used and the reasonableness of accounting estimates and related disclosures made by the management.
- Conclude on the appropriateness of management's use of the going concern basis of accounting and, based
 on the audit evidence obtained, whether a material uncertainty exists related to events or conditions that
 may cast significant doubt on the ability of the Group and its associates and joint ventures to continue as a
 going concern. If we conclude that a material uncertainty exists, we are required to draw attention in our
 auditor's report to the related disclosures in the consolidated financial statements or, if such disclosures
 are inadequate, to modify our opinion. Our conclusions are based on the audit evidence obtained up to the
 date of our auditor's report. However, future events or conditions may cause the Group and its associates
 and joint ventures to cease to continue as a going concern.
- Evaluate the overall presentation, structure and content of the consolidated financial statements, including the disclosures, and whether the consolidated financial statements represent the underlying transactions and events in a manner that achieves fair presentation.
- Obtain sufficient appropriate audit evidence regarding the financial information of the business activities within the Group and its associates and joint ventures to express an opinion on the consolidated financial statements. We are responsible for the direction, supervision and performance of the audit of the financial statements of such business activities included in the consolidated financial statements of which we are the independent auditors. For the business activities included in the consolidated financial statements, which have been audited by the other auditors, such other auditors remain responsible for the direction, supervision and performance of the audits carried out by them. We remain solely responsible for our audit opinion. Materiality is the magnitude of misstatements in the consolidated financial statements that, individually or in aggregate, makes it probable that the economic decisions of a reasonably knowledgeable user of the consolidated financial statements may be influenced. We consider quantitative materiality and qualitative factors in (i) planning the scope of our audit work and in evaluating the results of our work; and (ii) to evaluate the effect of any identified misstatements in the consolidated financial statements. We communicate with those charged with governance of the Parent and such other entities included in the consolidated financial statements of which we are the independent auditors regarding, among other matters, the planned scope and timing of the audit and significant audit findings, including any significant deficiencies in internal control that we identify during our audit. We also provide those charged with governance with a statement that we have complied with relevant ethical requirements regarding independence, and to communicate with them all relationships and other matters that may reasonably be thought to bear on our independence, and where applicable, related safeguards. From the matters communicated with those charged with governance, we determine those matters that were of most significance in the audit of the consolidated financial statements of the current period and are therefore the key audit matters. We describe these matters in our auditor's report unless law or regulation precludes public disclosure about the matter or when, in extremely rare circumstances, we determine that a matter should not be communicated in our report because the adverse consequences of doing so would reasonably be expected to outweigh the public interest benefits of such communication.

Other Matters

We did not audit the financial statements of one out of three subsidiaries whose financial statements reflect total assets of Rs.10.06 lakhs and Net assets of Rs. (14.63) Lakhs as at 31 March 2019, total revenues of Rs. NIL and net cash inflow amounting to Rs.1.52 lakhs for the year ended on that date, as considered in the Consolidated Ind AS financial results. Two subsidiaries are located in India. One subsidiary which is located outside India whose financial statements and other financial information have been prepared in accordance with accounting principles, generally accepted in their country. These financial statements of the subsidiaries been furnished to us by the Management of the Holding company and our opinion on the Consolidated Ind AS financial results, in so far as it relates to the aforesaid subsidiaries, is based solely on such financial statements. The consolidated financial statements also include the Group's share of net profit of Rs.226.83 Lakhs for the year ended 31st March, 2019 as considered in the Consolidated Financial Results, in respect of three associates, whose financial statements have not been audited by us. Financial statements of two associates are unaudited as on this date.



Report on Other Legal and Regulatory Requirements

- 1. As required by Section 143(3) of the Act, based on our audit and on the consideration of the reports of the other auditors on the financial statements of the subsidiaries and joint ventures referred to in the Other Matters section above we report, to the extent applicable that:
 - a) We have sought and obtained all the information and explanations which to the best of our knowledge and belief were necessary for the purposes of our audit of the aforesaid consolidated financial statements.
 - b) In our opinion, proper books of account as required by law relating to preparation of the aforesaid consolidated financial statements have been kept so far as it appears from our examination of those books, returns and the reports of the other auditors.
 - c) The Consolidated Balance Sheet, the Consolidated Statement of Profit and Loss (including Other Comprehensive Income), the Consolidated Statement of Changes in Equity and the Consolidated Statement of Cash Flow dealt with by this Report are in agreement with the relevant books of account maintained for the purpose of preparation of the consolidated financial statements.
 - d) In our opinion, the aforesaid consolidated financial statements comply with the Ind AS specified under Section 133 of the Act.
 - e) On the basis of the written representations received from the directors of the Parent as on March 31, 2019 taken on record by the Board of Directors of the Company and the reports of the statutory auditors of its subsidiary companies, associate companies and joint venture companies incorporated in India, none of the directors of the Group companies, its associate companies and joint venture companies incorporated in India is disqualified as on March 31, 2019 from being appointed as a director in terms of Section 164 (2) of the Act.
 - f) With respect to the adequacy of the internal financial controls over financial reporting and the operating effectiveness of such controls, refer to our separate Report in "Annexure A" which is based on the auditors' reports of the Parent, subsidiary companies, associate companies and joint venture companies incorporated in India. Our report expresses an unmodified opinion on the adequacy and operating effectiveness of internal financial controls over financial reporting of those companies.
 - g) With respect to the other matters to be included in the Auditor's Report in accordance with the requirements of section 197(16) of the Act, as amended, in our opinion and to the best of our information and according to the explanations given to us, the remuneration paid by the Parent to its directors during the year is in accordance with the provisions of section 197 of the Act.
 - h) With respect to the other matters to be included in the Auditor's Report in accordance with Rule 11 of the Companies (Audit and Auditors) Rules, 2014, as amended in our opinion and to the best of our information and according to the explanations given to us:
 - i. The consolidated financial statements disclose the impact of pending litigations on the consolidated financial position of the Group, its associates and joint ventures.
 - ii. Provision has been made in the consolidated financial statements, as required under the applicable law or accounting standards, for material foreseeable losses on long-term contracts including derivative contracts.
 - iii. There has been no delay in transferring amounts, required to be transferred, to the Investor Education and Protection Fund by the Parent and its subsidiary companies, associate companies and joint venture companies incorporated in India.

For R. P. Sardar & Co. Chartered accountants (Firm's Registration No.-109273W)

> Raju P. Sardar (Proprietor) (Membership No. 037845)

Place: Mumbai Date: 28th May, 2019

61



Annexure - A to the independent Auditors' Report

(Referred to in paragraph (f) under the 'Report on Other Legal and Regulatory Requirements' section of our report of even date)

Report on the Internal Financial Controls Over Financial Reporting under Clause (i) of Sub-section 3 of Section 143 of the Companies Act, 2013 ("the Act")

 In conjunction with our audit of the Consolidated Ind AS financial statements of the Company as of and for the year ended 31 March 2019, we have audited the internal financial controls over financial reporting of THEMIS MEDICARE LIMITED, (hereinafter referred to as "the Holding Company") and its subsidiary companies, its associate companies and jointly controlled companies, which are companies incorporated in India, as of that date.

Management's Responsibility for Internal Financial Controls

2. The respective Board of Directors of the Holding Company, and its subsidiary companies, its associate companies and jointly controlled companies, which are companies incorporated in India, are responsible for establishing and maintaining internal financial controls based on the "Internal control over financial reporting criteria established by the Company considering the essential component of internal control stated in the Guidance Note on Audit of Internal Financial Controls over Financial Reporting issued by The Institute of Chartered Accountants of India (ICAI)." These responsibilities include the design, implementation and maintenance of adequate internal financial controls that were operating effectively for ensuring the orderly and efficient conduct of its business, including adherence to respective company's policies, the safeguarding of its assets, the prevention and detection of frauds and errors, the accuracy and completeness of the accounting records, and the timely preparation of reliable financial information, as required under Act.

Auditors' Responsibility

- 3. Our responsibility is to express an opinion on the Company's internal financial controls over financial reporting based on our audit. We conducted our audit in accordance with the Guidance Note on Audit of Internal Financial Controls over Financial Reporting ("the Guidance Note") issued by The Institute of Chartered Accountants of India and the Standards on Auditing, prescribed under section 143(10) of the Companies Act, 2013, to the extent applicable to an audit of internal financial controls, both applicable to our audit of internal financial controls and both issued by The Institute of Chartered Accountants of India. Those Standards and the Guidance Note require that we comply with ethical requirements and plan and perform the audit to obtain reasonable assurance about whether adequate internal financial controls over financial reporting was established and maintained and if such controls operated effectively in all material respects.
- 4. Our audit involves performing procedures to obtain audit evidence about the adequacy of the internal financial control system over financial reporting and their operating effectiveness. Our audit of internal financial controls over financial reporting included obtaining an understanding of internal financial controls over financial reporting, assessing the risk that a material weakness exists, and testing and evaluating the design and operating effectiveness of internal control based on the assessed risk. The procedures selected depend on the auditor's judgment, including the assessment of the risks of material misstatement of the financial statements, whether due to fraud or error.
- 5. We believe that the audit evidence we have obtained is sufficient and appropriate to provide a basis for our audit opinion on the internal financial controls system over financial reporting of the Holding Company and its subsidiary companies, its associate companies and jointly controlled companies.



Meaning of Internal Financial Controls over Financial Reporting

- 6. A company's internal financial control over financial reporting is a process designed to provide reasonable assurance regarding the reliability of financial reporting and the preparation of financial statements for external purposes in accordance with generally accepted accounting principles. A company's internal financial control over financial reporting includes those policies and procedures that
 - (1) pertain to the maintenance of records that, in reasonable detail, accurately and fairly reflect the transactions and dispositions of the assets of the company;
 - (2) provide reasonable assurance that transactions are recorded as necessary to permit preparation of financial statements in accordance with generally accepted accounting principles, and that receipts and expenditures of the company are being made only in accordance with authorisations of management and directors of the company; and
 - (3) provide reasonable assurance regarding prevention or timely detection of unauthorised acquisition, use, or disposition of the company's assets that could have a material effect on the financial statements.

Inherent Limitations of Internal Financial Controls Over Financial Reporting

7. Because of the inherent limitations of internal financial controls over financial reporting, including the possibility of collusion or improper management override of controls, material misstatements due to error or fraud may occur and not be detected. Also, projections of any evaluation of the internal financial controls over financial reporting to future periods are subject to the risk that the internal financial control over financial reporting may become inadequate because of changes in conditions, or that the degree of compliance with the policies or procedures may deteriorate.

Opinion

In our opinion, the Holding Company, its subsidiary companies, its associate companies and jointly controlled companies, which are companies incorporated in India, have in all material respects, an adequate internal financial controls system over financial reporting and such internal financial controls over financial reporting were operating effectively as at 31 March 2019, based on the internal control over financial reporting criteria established by the respective companies considering the essential components of internal control stated in the Guidance Note on Audit of Internal Financial Controls over Financial Reporting issued by The Institute of Chartered Accountants of India.

For R. P. Sardar & Co. Chartered accountants (Firm's Registration No.-109273W)

Place: Mumbai Date: 28th May, 2019 Raju P. Sardar (Proprietor) (Membership No. 037845)



Consolidated Balance Sheet as at 31st March, 2019

			(₹ in Lakhs)
Particulars	Notes	March 31, 2019	March 31, 2018
ASSETS			
Non-Current Assets			
(a) Property, Plant and Equipment	4	12,176.17	12,404.17
(b) Capital Work-in-Progress	4	245.49	247.00
(c) Intangible Assets	5	164.40	186.24
(d) Investments accounted for using the equity method	6	2,638.88	2,412.06
(e) Financial Assets			
(i) Investments	6A	24.88	26.09
(ii) Other Financial Assets	6A	25.79	25.02
(f) Deferred Tax Asset (Net)	12	663.74	477.86
(g) Other Non-Current Assets	11	485.29	446.29
		16,424.64	16,224.73
Current assets			
(a) Inventories	7	5,363.49	4,957.53
(b) Financial Assets			
(i) Trade Receivables	8	7,290.73	6,862.74
(ii) Cash and Cash Equivalents	9	175.47	449.34
(iii) Bank Balances Other than (ii) above	10	169.61	242.12
(iv) Other Financial Assets	6A	407.04	393.84
(c) Other Current Assets	11	1,579.97	1,397.98
		14,986.31	14.303.55
Total		31,410.95	30,528.28
EQUITY AND LIABILITIES Equity	13	918.09	918.09
(a) Equity Share capital	-		
(b) Other Equity Equity attributable to equity holders of the parent	14	14,890.93	15,972.49
Non Controlling Interest		15,809.02 (1.75)	16,890.58 (6.30)
Total Equity		15,807.27	16,884.28
		15,007.27	10,004.20
Liabilities			
Non Current Liabilities			
(a) Financial Liabilities			
(i) Borrowings	15	935.10	1,149.72
(b) Provisions	19	-	-
		935.10	1,149.72
Current Liabilities			
(a) Financial Liabilities			
(i) Borrowings	15	6,685.50	6,373.50
(ii) Trade Payables	17		
Total outstanding dues of Micro enterprises and Small enterprises		28.98	122.69
Total outstanding dues of creditors other than micro enterprises and small		3,475.03	2,932.45
enterprises			
(iii) Other Financial Liabilities	16	4,162.95	2,761.87
(b) Other Current Liabilities	18	209.34	214.15
(c) Provisions	19	106.78	89.62
		14,668.58	12,494.28
Total		31,410.95	30,528.28
Significant Accounting Policies and	1 to 45		

Notes Forming Part of the Financial Statements

As per our report of even date attached

For and on behalf of the Board

For R. P. Sardar & Co. Chartered Accountants Firm Registration No: 109273W

Raju P. Sardar

Proprietor Membership No: 037845

Place: Mumbai Date: May 28, 2019 Sangameshwar Iyer Company Sectretary (Membership No.: ACS 6818)

Tushar J. Dalal Chief Financial Officer Hoshang Sinor Chairman (DIN: 00074905)

Dr. Sachin Patel Managing Director & CEO (DIN: 00033353)



Consolidated Statement of Profit and Loss for the year ended 31st March, 2019

			(₹ in Lakhs)
Particulars	Notes	2018-19	2017-18
REVENUE			
Revenue from operations (net)	20	18,375.47	21,170.67
Other income	21	266.72	301.03
Total Revenue (I)		18,642.19	21,471.70
EXPENSES			
Cost of materials consumed	22	4,923.25	5,326.79
Purchases of stock-in-trade	23	1,957.58	1,988.47
Changes in inventories of finished goods, work-in-process and Stock-in-Trade	24	(50.31)	(148.89
Excise duty		-	220.34
Employee benefits expense	25	4,569.40	4,464.93
Finance costs	26	1,182.12	1,186.68
Depreciation and amortization expense	27	799.03	741.51
Other expenses	28	6,747.64 20,128.71	6,818.15 20,597.9 8
Total Expenses (II) Profit/(loss) before share of profit/(loss) of an associate and a joint venture, exceptional items and tax(I-II)		(1,486.52)	20,597.98
Share of profit/(loss) of an associate and a joint venture		226.80	259.30
Profit / (loss) before exceptional items and tax		(1,259.72)	1,133.02
Exceptional Items		(1,235.72)	1,155.02
•		(4.250.72)	4 4 3 3 4 3
Profit / (loss) before tax		(1,259.72)	1,133.02
Tax expense:			
Current tax		-	
Adjustment of tax relating to earlier periods		-	-
Deferred tax		(183.74)	10.18
Profit / (Loss) for the period OTHER COMPREHENSIVE INCOME		(1,075.98)	1,122.84
A. Other Comprehensive income not to be reclassified to profit and loss in subsequent periods:			
Remeasurement of gains (losses) on defined benefit plans		(7.34)	(22.87)
Income tax effect		2.14	7.92
Share of Other Comprehensive Income of Associates and Joint Ventures accounted using equity method		0.03	0.74
B. Other Comprehensive income to be reclassified to profit and loss in subsequent periods:		_	-
Exchange differences in translating the financial statements of a foreign operation		0.46	1.77
Other Comprehensive income for the year, net of tax		(4.71)	(12.44)
TOTAL COMPREHENSIVE INCOME FOR THE PERIOD, NET OF TAX		(1,080.69)	1,110.40
Total comprehensive income for the year, net of tax attributable to:			
Profit for the year attributable to:			
Equity holders of the parent		(1,074.16)	1,129.13
Non-controlling interests		(1.82)	(6.29)
		(====)	(0.20)
Other comprehensive income for the year attributable to: Equity holders of the parent		(4.44)	(12.08)
Non-controlling interests		(0.27)	(0.36)
		(0.27)	(0.50)
Total comprehensive income for the year attributable to:		(4.070.00)	
Equity holders of the parent		(1,078.60)	1,117.05
Non-controlling interests		(2.09)	(6.65)
Earnings per share for profit attributable to equity shareholders	30		
Basic EPS		(11.72)	12.23
Diluted EPS		(11.72)	12.21

Significant Accounting Policies and Notes Forming Part of the Financial Statements 1 to 45

As per our report of even date attached

For R. P. Sardar & Co. Chartered Accountants	For and on behalf of the Board	
Firm Registration No: 109273W	Sangameshwar lyer Company Sectretary	Hoshang Sinor Chairman
Raju P. Sardar	(Membership No.: ACS 6818)	(DIN: 00074905)
Proprietor		
Membership No: 037845	Tushar J. Dalal Chief Financial Officer	Dr. Sachin Patel Managing Director & CEO
Place: Mumbai Date: May 28, 2019		(DIN: 00033353)



Consolidated Statement of Cash Flows for the year ended 31st March, 2019

		(₹ in Lakhs)
Particulars	2018-19	2017-18
CASH FLOWS FROM OPERATING ACTIVITIES:		
Profit/(Loss) before income tax from:	(1,259.72)	1,133.02
Adjustments for:		
Depreciation and amortisation expense	799.03	741.51
Loss on sale of property, plant and equipment	-	-
Employee share-based payment expense	5.49	20.68
Changes in fair value of financial instruments at fair value through profit or loss	1.21	8.24
Dividend and interest income classified as investing cash flows	(175.35)	(207.08)
Finance costs	1,182.12	1,186.68
Reversal of loss allowance on financial assets	88.37	
Share of (profit) Loss from joint ventures and associates	(226.83)	(257.53)
Change in operating assets and liabilities:		
(Increase)/Decrease in trade receivables	(516.36)	(2,038.08)
(Increase)/Decrease in inventories	(405.96)	(113.44)
Increase/(decrease) in trade payables	448.41	(108.19)
(Increase) in other financial assets	(13.96)	(38.58)
(Increase)/decrease in other assets	(185.08)	44.27
Increase/(decrease) in provisions	(4.21)	(28.60)
(Increase)/Decrease in Other bank balance	72.52	41.53
Increase/(decrease) in Other financial liabilities	1,317.24	233.67
Increase/(decrease) in other liabilities	(4.81)	102.82
Cash generated from operations	1,122.11	720.92
Less: (Income taxes paid)/ refund received (Net)	(29.76)	64.62
Net cash inflow from operating activities	1,092.35	785.54
CASH FLOWS FROM INVESTING ACTIVITIES:		
Payments for property, plant and equipment	(563.48)	(960.51)
Proceeds from sale of investments (Payments for investments)(Net)	· · ·	101.13
Proceeds from sale of property, plant and equipment	15.81	647.87
Dividends received	150.92	157.24
Interest received	24.43	50.63
Net cash outflow from investing activities	(372.32)	(3.64)
CASH FLOWS FROM FINANCING ACTIVITIES:		
Proceeds from issues of shares	-	510.14
Proceeds from current borrowings (Net)	312.00	1,028.09
Repayment of non Curent borrowings	(264.23)	(1,341.79)
Money received against ESOP/share warrants	-	(1,5 11.7 5
Interest paid	(1,041.67)	(1,107.19)
Net cash inflow (outflow) from financing activities	(993.90)	(910.75)
Net increase (decrease) in cash and cash equivalents	(273.87)	(128.85)
Cash and Cash Equivalents at the beginning of the financial year	449.34	578.19
Cash and Cash Equivalents at end of the year	175.47	449.34
Reconciliation of cash and cash equivalents as per the cash flow statement:	1, 3.47	
Cash and cash equivalents as per above comprise of the following:		
Balances with banks on current accounts	167.51	442.40
Cash on hand	7.96	6.94
Balances as per statement of cash flows	175.47	449.34
but the state ment of cash nows	1/ 3.4/	

Significant Accounting Policies and Notes Forming Part of the Financial Statements

1 to 45

As per our report of even date attached

For R. P. Sardar & Co. Chartered Accountants Firm Registration No: 109273W

Raju P. Sardar

Proprietor Membership No: 037845

Place: Mumbai Date: May 28, 2019

For and on behalf of the Board

Sangameshwar Iyer Company Sectretary (Membership No.: ACS 6818)

Tushar J. Dalal Chief Financial Officer Hoshang Sinor Chairman (DIN: 00074905)

Dr. Sachin Patel Managing Director & CEO (DIN: 00033353)

A EQUITY SHARE CAPITAL

			(₹ in Lakhs)
Particulars	Balance at the	Changes in Equity share	Balance at the end of the
	Beginning of the year	capital during the year	year
March 31, 2018			
Numbers	9,180,942	T	9,180,942
Amount	918.09	1	918.09
March 31, 2019			
Numbers	9,180,942	T	9,180,942
Amount	918.09	1	918.09

B OTHER EQUITY

			-								
		Reser	Reserves and Surplus	urplus						<u>.</u>	(ኛ in Lakhs)
Particulars	Capital	Securities General	General	Share	Retained	Property,	Exchange differences	Money	Total other	Non	Total other
	Reserve	Premium	Reserve	Based	Earnings	Plant and	on translating the	Received	equity	Controlling	equity
				Payment		Equipment	financial statements	against share attributable	attributable	Interest	
				Reserve		Reserve	of a foreign operation	warrants	to parent		
As at March 31, 2017	30.00		2,829.44 6,733.76	47.78	924.26	3,617.28		156.25	14,338.77	1	14,338.77
Profit for the period	'	'	'	'	1,129.13	'	•	•	1,129.13	(6.29)	1,122.84
Other comprehensive income	'	'	'	'	(13.85)	•	1.77	•	(12.08)	(0.36)	(12.44)
Total comprehensive income for the year	30.00		2,829.44 6,733.76	47.78	2,039.54	3,617.28	1.77	156.25	15,455.82	(6.65)	15,449.17
Equity shares	•	652.24	•	•	•	'	•	•	652.24	0.34	652.58
Share based payments	'	'	•	6.40	14.28	'	•	•	20.69	'	20.69
(Employee Stock Option)											
Money Received against share warrants	•	'	•	•	'	'	•	(156.25)	(156.25)	'	(156.25)
Transfer from PPE to Retained Earning	'	•	'	•	40.02	(40.02)		•	I	•	•
As at March 31, 2018	30.00		3,481.68 6,733.76	54.18	2,093.83	3,577.26	1.77	•	15,972.49	(6.30)	15,966.19
Profit for the period	•	•	•	'	(1,074.16)	•	•	•	(1,074.16)	(1.82)	(1,075.98)
Other comprehensive income	•	'	•	•	(4.90)	'	0.46	•	(4.45)	(0.27)	(4.72)
Total comprehensive income for the year	30.00	3,481.68	3,481.68 6,733.76	54.18	1,014.77	3,577.26	2.23	1	14,893.89	(8.39)	14,885.49
Equity shares	'		'	•	•		•	'	'		'
Share based payments	'	'	'	5.49	I	'	•	'	5.49	'	5.49
(Employee Stock Option)											
Money Received against share warrants	'	'	'	'	'	'	•		I	ı	'
Transfer from PPE to Retained Earning	'	'	'	'	40.02	(40.02)	•	1	I	I	'
Others	'	'	'	'	(6.69)	T	(1.77)	'	(8.46)	6.65	(1.81)
As at March 31, 2019	30.00		3,481.68 6,733.76	59.67	1,048.10	3,537.24	0.46	•	14,890.93	(1.75)	14,889.18
Significant Accounting Policies and Notes Forming Part of the Financial Statements	lotes Fo	irming Par	t of the l	⁻ inancial	Statemen	ts		1 to 45			

As per our report of even date attached

For R. P. Sardar & Co.

Firm Registration No: 109273W Chartered Accountants

Raju P. Sardar

Membership No: 037845 Proprietor

Date: May 28, 2019 Place: Mumbai

For and on behalf of the Board Sangameshwar lyer

(Membership No.: ACS 6818) Company Sectretary

(DIN: 00074905)

Hoshang Sinor Chairman

> Chief Financial Officer Tushar J. Dalal

Dr. Sachin Patel

Managing Director & CEO (DIN: 00033353)

2018 2019





Notes to Consolidated Financial Statements for the year ended 31st March, 2019

1 Corporate Information

These statements comprise consolidated financial statements of Themis Medicare limited (CIN: L24110GJ1969PLC001590) (the 'Holding Company') and its subsidiaries, associates and joint ventures (collectively, the 'Group' or the Company') for the year ended March 31, 2019. The Holding company is a public company domiciled in India and is incorporated on May 31, 1969 under the provisions of the Companies Act applicable in India. Its shares are listed on two recognised stock exchanges in India. The registered office of the company is located at Plot No 69A, G.I.D.C Industrial Estate, Vapi district Valsad, Gujarat -396 195.

The Group is principally engaged in the activities pertaining to manufacturing of pharmaceutical products, especially in Formulation and API activity.

The financial statements were authorised for issue in accordance with a resolution of the directors on May 28, 2019.

2 Significant Accounting Policies

2.1 Basis of preparation

The consolidated financial statements of the group have been prepared and presented in accordance with Indian Accounting Standards (Ind AS) notified under the Companies (Indian Accounting Standards) Rules, 2015 as amended by the Companies(Indian Accounting Standards)(Amendment) Rules, 2016 and the relevant provisions of the Companies Act, 2013 (the Act).

The consolidated financial statements have been prepared on a historical cost basis, except for the following assets and liabilities which have been measured at fair value or revalued amount:

- Certain financial assets and liabilities measured at fair value or at amortised cost depending on the classification(refer accounting policy regarding financial instruments),
- Employee defined benefit assets/(obligations) are recognised as the net total of the fair value of plan assets, plus actuarial losses, less actuarial gains and the present value of the defined benefit obligations, and
- Long term borrowings, except obligations under finance leases, are measured at amortised cost using the effective interest rate method.

Accounting policies have been consistently applied except where a newly issued accounting standard is initially adopted or a revision to an existing accounting standard requires a change in the accounting policy hitherto in use.

2.2 Summary of significant accounting policies

(a) Principles of consolidation and equity accounting

(i) Subsidiaries

Subsidiaries are all entities (including structured entities) over which the Group has control. The Group controls an entity when the Group is exposed to, or has rights to, variable returns from its involvement with the entity and has the ability to affect those returns through its power to direct the relevant activities of the entity. Subsidiaries are fully consolidated from the date on which control is transferred to the Group. They are deconsolidated from the date that control ceases.



Notes to Consolidated Financial Statements for the year ended 31st March, 2019

The acquisition method of accounting is used to account for business combinations by the Group.

The Group combines the financial statements of the parent and its subsidiaries line by line adding together like items of assets, liabilities, equity, income and expenses. InterGroup transactions, balances and unrealised gains on transactions between Group companies are eliminated. Unrealised losses are also eliminated unless the transaction provides evidence of an impairment of the transferred asset. Accounting policies of subsidiaries have been changed where necessary to ensure consistency with the policies adopted by the Group.

The financial statements of all entities used for the purpose of consolidation are drawn up to same reporting date as that of the parent Group, i.e., year ended on March 31. When the end of the reporting period of the parent is different from that of a subsidiary, the subsidiary prepares, for consolidation purposes, additional financial information as of the same date as the financial statements of the parent to enable the parent to consolidate the financial information of the subsidiary, unless it is impracticable to do so.

Non-controlling interests in the results and equity of subsidiaries are shown separately in the consolidated statement of profit and loss, consolidated statement of changes in equity and balance sheet respectively.

(ii) Associates

Associates are all entities over which the Group has significant influence but not control or joint control. This is generally the case where the Group holds between 20% and 50% of the voting rights. Investments in associates are accounted for using the equity method of accounting, after initially being recognised at cost.

(iii) Joint arrangements

Under Ind AS 111 Joint Arrangements, investments in joint arrangements are classified as either joint operations or joint ventures. The classification depends on the contractual rights and obligations of each investor, rather than the legal structure of the joint arrangement. The Group has investment in joint ventures.

Joint ventures

Interests in joint ventures are accounted for using the equity method (see(iv) below), after initially being recognised at cost in the consolidated balance sheet.

(iv) Equity method

Under the equity method of accounting, the investments are initially recognised at cost and adjusted thereafter to recognise the Group's share of the post-acquisition profits or losses of the investee in profit and loss, and the Group's share of other comprehensive income of the investee in other comprehensive income. Dividends received or receivable from associates and joint ventures are recognised as a reduction in the carrying amount of the investment.

Unrealised gains on transactions between the Group and its associates and joint ventures are eliminated to the extent of the Group's interest in these entities. Unrealised losses are also eliminated unless the transaction provides evidence of an impairment of the asset transferred. Accounting policies of equity accounted investees have been changed where necessary to ensure consistency with the policies adopted by the Group.



When the Group's share of losses in an equity-accounted investment equals or exceeds its interest in the entity, including any other unsecured long-term receivables, the Group does not recognise further losses, unless it has incurred obligations or made payments on behalf of the other entity.

The carrying amount of equity accounted investments are tested for impairment in accordance with the policy described in below.

(v) Changes in ownership interests

The Group treats transactions with non-controlling interests that do not result in a loss of control as transactions with equity owners of the Group. A change in ownership interest results in an adjustment between the carrying amounts of the controlling and non-controlling interests to reflect their relative interests in the subsidiary. Any difference between the amount of the adjustment to non-controlling interests and any consideration paid or received is recognised within equity.

When the Group ceases to consolidate or equity account for an investment because of a loss of control, joint control or significant influence, any retained interest in the entity is remeasured to its fair value with the change in carrying amount recognised in profit or loss. This fair value becomes the initial carrying amount for the purposes of subsequently accounting for the retained interest as an associate, joint venture or financial asset. In addition, any amounts previously recognised in other comprehensive income in respect of that entity are accounted for as if the Group had directly disposed of the related assets or liabilities. This may mean that amounts previously recognised in other comprehensive income are reclassified to profit or loss.

If the ownership interest in a joint venture or an associate is reduced but joint control or significant influence is retained, only a proportionate share of the amounts previously recognised in other comprehensive income are reclassified to profit or loss where appropriate.

(b) Property, plant and equipment

Property, plant and equipment are stated at cost, net of accumulated depreciation and accumulated impairment losses, if any. Freehold land are stated at cost. The cost comprises purchase price, borrowing costs if capitalization criteria are met and directly attributable cost of bringing the asset to its working condition for the intended use. Any trade discounts and rebates are deducted in arriving at the purchase price.

Each part of an item of property, plant and equipment with a cost that is significant in relation to the total cost of the item is depreciated separately. When significant parts of plant and equipment are required to be replaced at intervals, the Company depreciates them separately based on their specific useful lives. Likewise, when a major inspection is performed, its cost is recognized in the carrying amount of the plant and equipment as a replacement if the recognition criteria are satisfied. All other repair and maintenance costs are recognized in profit or loss as incurred.

Subsequent expenditure related to an item of property, plant and equipment is added to its book value only if it increases the future benefits from its previously assessed standard of performance. All other expenses on existing property, plant and equipment, including day-to-day repair and maintenance expenditure and cost of replacing parts, are charged to the statement of profit and loss for the period during which such expenses are incurred.



Borrowing costs directly attributable to acquisition of property, plant and equipment which take substantial period of time to get ready for its intended use are also included to the extent they relate to the period till such assets are ready to be put to use.

Advances paid towards the acquisition of property, plant and equipment outstanding at each balance sheet date is classified as capital advances under other non-current assets.

An item of property, plant and equipment and any significant part initially recognized is de-recognized upon disposal or when no future economic benefits are expected from its use or disposal. Any gain or loss arising on de-recognition of the asset (calculated as the difference between the net disposal proceeds and the carrying amount of the asset) is included in the statement of profit and loss when the Property, plant and equipment is de-recognized.

Expenditure directly relating to construction activity is capitalized. Indirect expenditure incurred during construction period is capitalized to the extent to which the expenditure is indirectly related to construction or is incidental thereto. Other indirect expenditure (including borrowing costs) incurred during the construction period which is neither related to the construction activity nor is incidental thereto is charged to the statement of profit and loss.

Costs of assets not ready for use at the balance sheet date are disclosed under capital work-in-progress.

Depreciation methods, estimated useful lives and residual value

Depreciation is calculated on straight line basis using the useful lives estimated by the management, which are equal to those prescribed under Schedule II to the Companies Act, 2013. If the management's estimate of the useful life of a item of property, plant and equipment at the time of acquisition or the remaining useful life on a subsequent review is shorter than the envisaged in the aforesaid schedule, depreciation is provided at a higher rate based on the management's estimate of the useful life.

The property, plant and equipment acquired under finance leases is depreciated over the asset's useful life or over the shorter of the asset's useful life and the lease term if there is no reasonable certainty that the company will obtain ownership at the end of the lease term. Leasehold land is amortised on a straight line basis over the balance period of lease.

The residual values are not more than 5% of the original cost of the asset.

The assets' residual values and useful lives are reviewed, and adjusted if appropriate, at the end of each reporting period. An asset's carrying amount is written down immediately to its recoverable amount if the asset's carrying amount is greater than its estimated recoverable amount.

(c) Intangible assets

Intangible assets that are acquired by the Group are measured initially at cost. After initial recognition, an intangible asset is carried at its cost less any accumulated amortization and accumulated impairment loss.

Subsequent expenditure is capitalized only when it increases the future economic benefits from the specific asset to which it relates. An intangible asset is derecognized on disposal or when no future economic benefits are expected from its use and disposal.



Losses arising from retirement and gains or losses arising from disposal of an intangible asset are measured as the difference between the net disposal proceeds and the carrying amount of the asset and are recognized in the statement of profit and loss.

Amortisation methods and periods

Intangible assets comprising of trade marks are amortized on a straight line basis over the useful life of ten years which is estimated by the management.

The estimated useful lives of intangible assets and the amortisation period are reviewed at the end of each financial year and the amortisation method is revised to reflect the changed pattern, if any.

(d) Research and development

Revenue expenditure pertaining to research is charged to the Statement of Profit and Loss. Development costs of products are also charged to the Statement of Profit and Loss in the year it is incurred, unless a product's technological feasibility has been established, in which case such expenditure is capitalised. These costs are charged to the respective heads in the Statement of Profit and Loss in the year it is incurred. The amount capitalised comprises of expenditure that can be directly attributed or allocated on a reasonable and consistent basis for creating, producing and making the asset ready for its intended use. Fixed assets utilised for research and development are capitalised and depreciated in accordance with the policies stated for Tangible Fixed Assets and Intangible Assets.

(e) Impairment of non financial assets

The Group assesses, at each reporting date, whether there is an indication that an asset may be impaired. If any indication exists, or when annual impairment testing for an asset is required, the Group estimates the asset's recoverable amount. An asset's recoverable amount is the higher of an asset's or cash-generating unit's (CGU) fair value less costs of disposal and its value in use. Recoverable amount is determined for an individual asset, unless the asset does not generate cash inflows that are largely independent of those from other assets or groups of assets. When the carrying amount of an asset or CGU exceeds its recoverable amount, the asset is considered impaired and is written down to its recoverable amount.

In assessing value in use, the estimated future cash flows are discounted to their present value using a pre-tax discount rate that reflects current market assessments of the time value of money and the risks specific to the asset. In determining fair value less costs of disposal, recent market transactions are taken into account. If no such transactions can be identified, an appropriate valuation model is used.

Impairment losses are recognized in the statement of profit and loss. After impairment, depreciation is provided on the revised carrying amount of the asset over its remaining useful life.

When there is indication that an impairment loss recognised for an asset in earlier accounting periods no longer exists or may have decreased, such reversal of impairment loss is recognised in the Statement of Profit and Loss, to the extent the amount was previously charged to the Statement of Profit and Loss.



(f) Foreign currency translation

(i) Functional and presentation currency

Items included in the financial statements of the entity are measured using the currency of the primary economic environment in which the entity operates ('the functional currency'). The financial statements are presented in Indian rupee (INR), which is Group's functional and presentation currency.

(ii) Transactions and balances

Foreign currency transactions are translated into the functional currency using the exchange rates at the dates of the transactions. Foreign exchange gains and losses resulting from the settlement of such transactions and from the translation of monetary assets and liabilities denominated in foreign currencies at year end exchange rates are recognised in statement of profit or loss.

Foreign exchange differences regarded as an adjustment to borrowing costs are presented in the statement of profit and loss, within finance costs. All other foreign exchange gains and losses are presented in the statement of profit and loss on a net basis within other gains/(losses).

(iii) Group companies

The results and financial position of foreign operations that have a functional currency different from the presentation currency are translated into the presentation currency as follows:

- assets and liabilities are translated at the closing rate at the date of that balance sheet
- income and expenses are translated at average exchange rates (unless this is not a reasonable approximation of the cumulative effect of the rates prevailing on the transaction dates, in which case income and expenses are translated at the dates of the transactions), and
- All resulting exchange differences are recognised in other comprehensive income.

When a foreign operation is sold, the associated exchange differences are reclassified to profit or loss, as part of the gain or loss on sale.

Goodwill and fair value adjustments arising on the acquisition of a foreign operation are treated as assets and liabilities of the foreign operation and translated at the closing rate.

(g) Financial Instruments

Financial assets and financial liabilities are recognised when a Group becomes a party to the contractual provisions of the instruments.

Initial Recognition

Financial assets and financial liabilities are initially measured at fair value. Transaction costs that are directly attributable to the acquisition or issue of financial assets and financial liabilities (other than financial assets and financial liabilities at fair value through profit or loss and ancillary costs related to borrowings) are added to or deducted from the fair value of the financial assets or financial liabilities, as appropriate, on initial recognition. Transaction costs directly attributable to the acquisition of financial assets or financial liabilities at fair value through profit or loss are recognised immediately in Statement of Profit and Loss.



Classification and Subsequent Measurement: Financial Assets

The Group classifies financial assets as subsequently measured at amortised cost, fair value through other comprehensive income (FVOCI) or fair value through profit or loss (FVTPL) on the basis of following:

- the entity's business model for managing the financial assets and
- the contractual cash flow characteristics of the financial asset.

(i) Amortised Cost

A financial asset shall be classified and measured at amortised cost if both of the following conditions are met:

- the financial asset is held within a business model whose objective is to hold financial assets in order to collect contractual cash flows and
- the contractual terms of the financial asset give rise on specified dates to cash flows that are solely payments of principal and interest on the principal amount outstanding.

(ii) Fair Value through other comprehensive income

A financial asset shall be classified and measured at fair value through OCI if both of the following conditions are met:

- the financial asset is held within a business model whose objective is achieved by both collecting contractual cash flows and selling financial assets and
- the contractual terms of the financial asset give rise on specified dates to cash flows that are solely payments of principal and interest on the principal amount outstanding.

(iii) Fair Value through Profit or Loss

A financial asset shall be classified and measured at fair value through profit or loss unless it is measured at amortised cost or at fair value through OCI.

All recognised financial assets are subsequently measured in their entirety at either amortised cost or fair value, depending on the classification of the financial assets.

Classification and Subsequent Measurement: Financial liabilities

Financial liabilities are classified as either financial liabilities at FVTPL or 'other financial liabilities'.

(i) Financial Liabilities at FVTPL

Financial liabilities are classified as at FVTPL when the financial liability is held for trading or are designated upon initial recognition as FVTPL. Gains or Losses on liabilities held for trading are recognised in the Statement of Profit and Loss.

(ii) Other Financial Liabilities:

Other financial liabilities (including borrowings and trade and other payables) are subsequently measured at amortised cost using the effective interest method.



The effective interest method is a method of calculating the amortised cost of a financial liability and of allocating interest expense over the relevant period. The effective interest rate is the rate that exactly discounts estimated future cash payments (including all fees and points paid or received that form an integral part of the effective interest rate, transaction costs and other premiums or discounts) through the expected life of the financial liability, or (where appropriate) a shorter period, to the net carrying amount on initial recognition.

Impairment of financial assets

Financial assets, other than those at FVTPL, are assessed for indicators of impairment at the end of each reporting period. The Group recognises a loss allowance for expected credit losses on financial asset. In case of trade receivables, the Group follows the simplified approach permitted by Ind AS 109 – Financial Instruments for recognition of impairment loss allowance. The application of simplified approach does not require the Group to track changes in credit risk. The Group calculates the expected credit losses on trade receivables using a provision matrix on the basis of its historical credit loss experience.

Derecognition of financial assets

The Group derecognises a financial asset when the contractual rights to the cash flows from the asset expire, or when it transfers the financial asset and substantially all the risks and rewards of ownership of the asset to another party. If the Group neither transfers nor retains substantially all the risks and rewards of ownership and continues to control the transferred asset, the Group recognises its retained interest in the asset and an associated liability for amounts it may have to pay. If the Group retains substantially all the risks and rewards of ownership of a transferred financial asset, the Group continues to recognise the financial asset and also recognises a collateralised borrowing for the proceeds received.

On derecognition of a financial asset in its entirety, the difference between the asset's carrying amount and the sum of the consideration received and receivable and the cumulative gain or loss that had been recognised in other comprehensive income and accumulated in equity is recognised in profit or loss if such gain or loss would have otherwise been recognised in profit or loss on disposal of that financial asset.

Derecognition of financial liabilities

A financial liability is derecognized when the obligation under the liability is discharged or cancelled or expires. When an existing financial liability is replaced by another from the same lender on substantially different terms, or the terms of an existing liability are substantially modified, such an exchange or modification is treated as the derecognition of the original liability and the recognition of a new liability. The difference in the respective carrying amounts is recognized in the statement of profit or loss.

Offsetting of financial instruments

Financial assets and financial liabilities are offset and the net amount is reported in the balance sheet if there is a currently enforceable legal right to offset the recognised amounts and there is an intention to settle on a net basis, to realise the assets and settle the liabilities simultaneously.



Derivative financial instruments

Derivative financial instruments are initially recognised at fair value on the date on which a derivative contract is entered into and are subsequently re-measured at fair value. Derivatives are carried as financial assets when the fair value is positive and as financial liabilities when the fair value is negative.

(h) Financial liabilities and equity instruments

Classification as debt or equity

Debt and equity instruments issued by the Group are classified as either financial liabilities or as equity in accordance with the substance of the contractual arrangements and the definitions of a financial liability and an equity instrument.

Equity instruments

An equity instrument is any contract that evidences a residual interest in the assets of an entity after deducting all of its liabilities. Equity instruments issued by the Group are recognised at the proceeds received.

(i) Convertible financial instrument

Convertible instruments are separated into liability and equity components based on the terms of the contract.

On issuance of the convertible instruments, the fair value of the liability component is determined using a market rate for an equivalent non-convertible instrument. This amount is classified as a financial liability measured at amortised cost (net of transaction costs) until it is extinguished on conversion or redemption.

The remainder of the proceeds is allocated to the conversion option that is recognised and included in equity since conversion option meets Ind AS 32 criteria for fixed to fixed classification. Transaction costs are deducted from equity, net of associated income tax. The carrying amount of the conversion option is not remeasured in subsequent years.

Transaction costs are apportioned between the liability and equity components of the convertible instrument based on the allocation of proceeds to the liability and equity components when the instruments are initially recognised.

(j) Taxes

(i) Current income tax

Current income tax assets and liabilities are measured at the amount expected to be recovered from or paid to the taxation authorities. The tax rates and tax laws used to compute the amount are those that are enacted or substantively enacted, at the reporting date in the countries where the Group operates and generates taxable income.

Current income tax relating to items recognised outside profit or loss is recognised outside profit or loss (either in other comprehensive income or in equity). Current tax items are recognised in correlation to the underlying transaction either in OCI or directly in equity. Management periodically evaluates positions taken in the tax returns with respect to situations in which applicable tax regulations are subject to interpretation and establishes provisions where appropriate.



(ii) Deferred tax

Deferred income tax is recognized using the balance sheet approach, deferred tax is recognized on temporary differences at the balance sheet date between the tax bases of assets and liabilities and their carrying amounts for financial reporting purposes.

Deferred income tax assets are recognized for all deductible temporary differences, carry forward of unused tax credits and unused tax losses, to the extent that it is probable that taxable profit will be available against which the deductible temporary differences, and the carry forward of unused tax credits and unused tax losses can be utilized.

The carrying amount of deferred income tax assets is reviewed at each balance sheet date and reduced to the extent that it is no longer probable that sufficient taxable profit will be available to allow all or part of the deferred income tax asset to be utilized.

Deferred income tax assets and liabilities are measured at the tax rates that are expected to apply in the period when the asset is realized or the liability is settled, based on tax rates (and tax laws) that have been enacted or substantively enacted at the balance sheet date.

Deferred tax assets and deferred tax liabilities are offset if a legally enforceable right exists to set off current tax assets against current tax liabilities and the deferred taxes relate to the same taxable entity and the same taxation authority.

(iii) Minimum alternate Tax

MAT payable for a year is charged to the statement of profit and loss as current tax. The Company recognizes MAT credit available in the statement of profit and loss as deferred tax with a corresponding asset only to the extent that there is probability that the Company will pay normal income tax during the specified period, i.e., the period for which MAT credit is allowed to be carried forward. The said asset is shown as 'MAT Credit Entitlement' under Deferred Tax. The Company reviews the same at each reporting date and writes down the asset to the extent the Company does not have probable certainty that it will pay normal tax during the specified period.

(k) Inventories

Inventories are valued at the lower of cost and net realisable value.

Costs incurred in bringing each product to its present location and condition are accounted for as follows:

Raw materials: cost includes cost of purchase and other costs incurred in bringing the inventories to their present location and condition. Cost is determined on weighted average basis.

Finished goods and work in progress: cost includes cost of direct materials and labour and a proportion of manufacturing overheads based on the normal operating capacity, but excluding borrowing costs. Cost is determined on weighted average basis.

Traded goods: cost includes cost of purchase and other costs incurred in bringing the inventories to their present location and condition. Cost is determined on weighted average basis.



Net realisable value is the estimated selling price in the ordinary course of business, less estimated costs of completion and the estimated costs necessary to make the sale. The net realizable value of work-in-progress is determined with reference to the selling prices of related finished products. Raw materials and other supplies held for use in production of finished products are not written down below cost except in cases where material prices have declined and it is estimated that the cost of the finished products will exceed their net realizable value.

(I) Revenue recognition

Revenue is measured at the fair value of the consideration received or receivable. Amounts disclosed as revenue are inclusive of excise duty and net of returns, trade allowances, rebates, value added taxes and amounts collected on behalf of third parties. The Group recognises revenue when the amount of revenue can be reliably measured, it is probable that future economic benefits will flow to the entity and specific criteria have been met for each of the Group's activities as described below. The Group bases its estimates on historical results, taking into consideration the type of customer, the type of transaction and the specifics of each arrangement.

Effective April 1, 2018, the Company adopted Ind AS 115, Revenue from Contracts with Customers, using the cumulative catch-up transition method, applied to contracts that werenot completed as of April 1, 2018. In accordance with the cumulative catch-up transition method, the comparatives have not been retrospectively adjusted

Revenue is recognized upon transfer of control of promised products or services to customers in an amount that reflects the consideration we expect to receive in exchange for those products or services.

Recognising revenue from major business activities

(i) Sale of goods

Revenue from the sale of goods is recognised when the significant risks and rewards of ownership of the goods have passed to the buyer, usually on delivery of the goods. Revenue from the sale of goods is measured at the fair value of the consideration received or receivable, net of returns and allowances, trade discounts and volume rebates.

(ii) Interest income

For all debt instruments measured either at amortised cost or at fair value through other comprehensive income, interest income is recorded using the effective interest rate (EIR).

(iii) Dividend income

Revenue is recognised when the company's right to receive the payment is established, which is generally when shareholders approve the dividend.

(m) Employee benefits

(i) Short-term obligations

Liabilities for wages and salaries, including non-monetary benefits that are expected to be settled wholly within 12 months after the end of the period in which the employees render the related service are recognised in respect of employees' services up to the end of the reporting period and are measured at the amounts expected to be paid when the liabilities are settled. The liabilities are presented as current employee benefit obligations in the balance sheet.



(ii) Other long-term employee benefit obligations

The liabilities for earned leave and sick leave are not expected to be settled wholly within 12 months after the end of the period in which the employees render the related service. They are therefore measured as the present value of expected future payments to be made in respect of services provided by employees up to the end of the reporting period using the projected unit credit method. The benefits are discounted using the market yields at the end of the reporting period that have terms approximating to the terms of the related obligation.

The obligations are presented as current liabilities in the balance sheet if the entity does not have an unconditional right to defer settlement for at least twelve months after the reporting period, regardless of when the actual settlement is expected to occur.

(iii) Post-employment obligations

The company operates the following post-employment schemes:

- (a) defined benefit plans viz gratuity,
- (b) defined contribution plans viz provident fund.

Gratuity obligations

The liability or asset recognised in the balance sheet in respect of defined benefit gratuity plans is the present value of the defined benefit obligation at the end of the reporting period less the fair value of plan assets. The defined benefit obligation is calculated annually by actuaries using the projected unit credit method.

The present value of the defined benefit obligation is determined by discounting the estimated future cash outflows by reference to market yields at the end of the reporting period on government bonds that have terms approximating to the terms of the related obligation.

The net interest cost is calculated by applying the discount rate to the net balance of the defined benefit obligation and the fair value of plan assets. This cost is included in employee benefit expense in the statement of profit and loss.

Remeasurement gains and losses arising from experience adjustments and changes in actuarial assumptions are recognised in the period in which they occur, directly in other comprehensive income. They are included in retained earnings in the statement of changes in equity and in the balance sheet.

Changes in the present value of the defined benefit obligation resulting from plan amendments or curtailments are recognised immediately in profit or loss as past service cost.

Defined contribution plans

The Group pays provident fund contributions to publicly administered provident funds as per local regulations. The Group has no further payment obligations once the contributions have been paid. The contributions are accounted for as defined contribution plans and the contributions are recognised as employee benefit expense when they are due. Prepaid contributions are recognised as an asset to the extent that a cash refund or a reduction in the future payments is available.



(iv) Termination benefits

Termination benefits are payable when employment is terminated by the Group before the normal retirement date, or when an employee accepts voluntary redundancy in exchange for these benefits.

(v) Share-based payments

Share-based compensation benefits are provided to employees via the Employee Option Plan.

Employee options

The fair value of options granted under the Employee Option Plan is recognised as an employee benefits expense with a corresponding increase in equity. The total amount to be expensed is determined by reference to the fair value of the options granted.

- including any market performance conditions
- excluding the impact of any service and non-market performance vesting conditions, and
- including the impact of any non-vesting conditions.

The total expense is recognised over the vesting period, which is the period over which all of the specified vesting conditions are to be satisfied. At the end of each period, the entity revises its estimates of the number of options that are expected to vest based on the non-market vesting and service conditions. It recognises the impact of the revision to original estimates, if any, in profit or loss, with a corresponding adjustment to equity.

(n) Leases

The determination of whether an arrangement is (or contains) a lease is based on the substance of the arrangement at the inception of the lease. The arrangement is, or contains, a lease if fulfillment of the arrangement is dependent on the use of a specific asset or assets and the arrangement conveys a right to use the asset or assets, even if that right is not explicitly specified in an arrangement.

(i) As a lessee

A lease is classified at the inception date as a finance lease or an operating lease. Leases of property, plant and equipment where the Group, as lessee, has substantially all the risks and rewards of ownership are classified as finance leases.

Leases in which a significant portion of the risks and rewards of ownership are not transferred to the Group as lessee are classified as operating leases. Payments made under operating leases are charged to profit or loss on a straight-line basis over the period of the lease unless the payments are structured to increase in line with expected general inflation to compensate for the lessor's expected inflationary cost increases.

(ii) As a lessor

Leases are classified as finance leases when substantially all of the risks and rewards of ownership transfer from the Group to the lessee. Amounts due from lessees under finance leases are recorded as receivables at the Group's net investment in the leases. Finance lease income is allocated to accounting periods so as to reflect a constant periodic rate of return on the net investment outstanding in respect of the lease.



Lease income from operating leases where the Group is a lessor is recognised in income on a straight-line basis over the lease term unless the receipts are structured to increase in line with expected general inflation to compensate for the expected inflationary cost increases. The respective leased assets are included in the balance sheet based on their nature.

(o) Provisions, Contingent Liabilities and Contingent Assets

Provisions are recognised when the Group has a present obligation (legal or constructive) as a result of a past event and it is probable that an outflow of resources, that can be reliably estimated, will be required to settle such an obligation.

If the effect of the time value of money is material, provisions are determined by discounting the expected future cash flows to net present value using an appropriate pre-tax discount rate that reflects current market assessments of the time value of money and, where appropriate, the risks specific to the liability. Unwinding of the discount is recognised in the Statement of Profit and Loss as a finance cost. Provisions are reviewed at each reporting date and are adjusted to reflect the current best estimate.

A present obligation that arises from past events where it is either not probable that an outflow of resources will be required to settle or a reliable estimate of the amount cannot be made, is disclosed as a contingent liability. Contingent liabilities are also disclosed when there is a possible obligation arising from past events, the existence of which will be confirmed only by the occurrence or non -occurrence of one or more uncertain future events not wholly within the control of the Group.

Claims against the Group where the possibility of any outflow of resources in settlement is remote, are not disclosed as contingent liabilities.

Contingent assets are not recognised in financial statements since this may result in the recognition of income that may never be realised. However, when the realisation of income is virtually certain, then the related asset is not a contingent asset and is recognised.

(p) Borrowing costs

Borrowing costs are interest and other costs that the Group incurs in connection with the borrowing of funds and is measured with reference to the effective interest rate (EIR) applicable to the respective borrowing. Borrowing costs include interest costs measured at EIR and exchange differences arising from foreign currency borrowings to the extent they are regarded as an adjustment to the interest cost.

Borrowing costs, allocated to qualifying assets, pertaining to the period from commencement of activities relating to construction / development of the qualifying asset up to the date of capitalisation of such asset are added to the cost of the assets. Capitalisation of borrowing costs is suspended and charged to the Statement of Profit and Loss during extended periods when active development activity on the qualifying assets is interrupted.

All other borrowing costs are recognised as an expense in the period which they are incurred.



(q) Segment Reporting - Identification of Segments

An operating segment is a component of the Group that engages in business activities from which it may earn revenues and incur expenses, whose operating results are regularly reviewed by the Group's chief operating decision maker to make decisions for which discrete financial information is available. Based on the management approach as defined in Ind AS 108, the chief operating decision maker evaluates the Group's performance and allocates resources based on an analysis of various performance indicators by business segments and geographic segments.

(r) Earnings per share

Basic earnings per share

Basic earnings per share is calculated by dividing:

- the profit attributable to owners of the Group
- by the weighted average number of equity shares outstanding during the financial year, adjusted for bonus elements in equity shares issued during the year

Diluted earnings per share

Diluted earnings per share adjusts the figures used in the determination of basic earnings per share to take into account:

- the after income tax effect of interest and other financing costs associated with dilutive potential equity
- the weighted average number of additional equity shares that would have been outstanding assuming the conversion of all dilutive potential equity shares.

(s) Cash and cash equivalents

Cash and cash equivalent in the balance sheet comprise cash at banks and on hand and short-term deposits with an original maturity of three months or less, which are subject to an insignificant risk of changes in value.

For the purpose of the statement of cash flows, cash and cash equivalents consist of cash and shortterm deposits, as defined above, net of outstanding bank overdrafts as they are considered an integral part of the Group's cash management.

(t) Non-current assets (or disposal groups) classified as held for disposal:

Assets are classified as held for disposal and stated at the lower of carrying amount and fair value less costs to sell.

To classify any Asset as "Asset held for disposal" the asset must be available for immediate sale and its sale must be highly probable. Such assets or group of assets are presented separately in the Balance Sheet, in the line "Assets held for disposal". Once classified as held for disposal, intangible assets and PPE are no longer amortised or depreciated.



(u) Current/non current classification

The Group presents assets and liabilities in the balance sheet based on current/ non-current classification. An asset is treated as current when it is:

- Expected to be realised or intended to be sold or consumed in normal operating cycle
- Held primarily for the purpose of trading
- Expected to be realised within twelve months after the reporting period, or
- Cash or cash equivalent unless restricted from being exchanged or used to settle a liability for at least twelve months after the reporting period

All other assets are classified as non-current.

A liability is current when:

- It is expected to be settled in normal operating cycle
- It is held primarily for the purpose of trading
- It is due to be settled within twelve months after the reporting period, or
- There is **n**o unconditional right to defer the settlement of the liability for at least twelve months after the reporting period

The Group classifies all other liabilities as non-current.

Deferred tax assets and liabilities are classified as non-current assets and liabilities.

The operating cycle is the time between the acquisition of assets for processing and their realisation in cash and cash equivalents. The Group has identified twelve months as its operating cycle.

(v) Dividends

Provision is made for the amount of any dividend declared, being appropriately authorised and no longer at the discretion of the entity, on or before the end of the reporting period but not distributed at the end of the reporting period.

(w) Rounding of amounts

All amounts disclosed in the financial statements and notes have been rounded off to the nearest Lakh as per the requirement of Schedule III, unless otherwise stated.

3 Significant accounting judgements, estimates and assumptions

The preparation of these financial statements in conformity with the recognition and measurement principles of Ind AS requires the management of the Company to make estimates and assumptions that affect the reported balances of assets and liabilities, disclosures relating to contingent liabilities as at the date of the financial statements and the reported amounts of income and expense for the periods presented.

This note provides an overview of the areas that involved a higher degree of judgement or complexity, and of items which are more likely to be materially adjusted due to estimates and assumptions turning out to be different than those originally assessed. Detailed information about each of these estimates and judgements is included in relevant notes together with information about the basis of calculation for each affected line item in the financial statements.



(i) Fair value measurement of Financial Instruments

When the fair values of financials assets and financial liabilities recorded in the financial statements cannot be measured based on quoted prices in active markets, their fair value is measured using valuation techniques which involve various judgements and assumptions.

(ii) Estimation of net realizable value for inventories

Inventory is stated at the lower of cost and net realizable value (NRV).

NRV for completed inventory is assessed by reference to market conditions and prices existing at the reporting date and is determined by the Company, based on comparable transactions identified.

(iii) Impairment of non - financial assets

The Company assesses, at each reporting date, whether there is an indication that an asset may be impaired. If any indication exists, or when annual impairment testing for an asset is required, the Company estimates the asset's recoverable amount. An asset's recoverable amount is the higher of an asset's or cash-generating unit's (CGU) fair value less costs of disposal and its value in use. Recoverable amount is determined for an individual asset, unless the asset does not generate cash inflows that are largely independent of those from other assets or groups of assets. When the carrying amount of an asset or CGU exceeds its recoverable amount, the asset is considered impaired and is written down to its recoverable amount.

In assessing value in use, the estimated future cash flows are discounted to their present value using a pre-tax discount rate that reflects current market assessments of the time value of money and the risks specific to the asset. In determining fair value less costs of disposal, recent market transactions are taken into account. If no such transactions can be identified, an appropriate valuation model is used.

(iv) Recoverability of trade receivables

In case of trade receivables, the Company follows the simplified approach permitted by Ind AS 109 – Financial Instruments for recognition of impairment loss allowance. The application of simplified approach does not require the Company to track changes in credit risk. The Company calculates the expected credit losses on trade receivables using a provision matrix on the basis of its historical credit loss experience.

(v) Useful lives of property, plant and equipment/intangible assets

The Company reviews the useful life of property, plant and equipment/intangible assets at the end of each reporting period. This reassessment may result in change in depreciation expense in future periods.

(vi) Valuation of deferred tax assets

The Company reviews the carrying amount of deferred tax assets at the end of each reporting period. The policy for the same has been explained under Note above.

(vii) Defined benefit plans

The cost of the defined benefit gratuity plan and other post-employment medical benefits and the present value of the gratuity obligation are determined using actuarial valuations. An actuarial valuation involves making various assumptions that may differ from actual developments in the future. These include the determination of the discount rate, future salary increases and mortality rates. Due to the complexities involved in the valuation and its long-term nature, a defined benefit obligation is highly sensitive to changes in these assumptions. All assumptions are reviewed at each reporting date.

Notes to Consolidated Financial Statements for the year ended $31^{\rm st}$ March, 2019

4. PROPERTY, PLANT AND EQUIPMENT

PROPERTY, PLANT AND EQUIPMI	ENT								₹)	(₹ in Lakhs)
Particulars	Freehold Land	Freehold Leasehold Land Land	Buildings	Plant and Equipments	Furniture and Fixtures	Vehicles	Office Equipments	Electric Installations	Capital Work in Progress	Total
GROSS CARRYING VALUE As at April 1, 2017 Additions	3,357.12 -	2,796.32	1,544.70 303.90	4,807.11 550.76	149.69 101.16	155.33 -	15.46 3.04	61.55 1.65	894.87	13,782.15 960.51
Disposals Other Adjustments	1 1		1 1	- (0.02)	1 1	1 1		1 1	- (647.87)	- (647.89)
As at March 31, 2018 Additions	3,357.12 -	2,796.32 -	1,848.60 -	5,357.85 500.34	250.85 13.58	155.33 28.17	18.50 1.80	63.20 19.60	247.00	247.00 14,094.77 - 563.49
Disposals Other Adjustments				(7.81) -	1 1	(27.24) -	1 1	1 1	(1.51) -	(36.56)
As at March 31, 2019	3,357.12	2,796.32	1,848.60	5,850.38	264.43	156.26	20.30	82.80	245.49	14,621.70
ACCUMULATED DEPRECIATION/IMPAIRMENT As at April 1, 2017	'	47.90	59.57	546.22	33.11	21.94	3.00	12.19	T	723.93
Depreciation for the year	'	47.90	61.23	549.84	29.21	19.55	3.84	8.10	1	719.67
As at March 31, 2018	ı	95.80	120.80	1,096.06	62.32	41.49	6.84	20.29	ı	1,443.60
Depreciation for the year Disposals		47.90 -	69.83 -	595.14 (7.81)	36.69 -	18.32 (12.94)	2.83	6.48		777.19 (20.75)
As at March 31, 2019	'	143.70	190.63	1,683.39	99.01	46.87	9.67	26.77	•	2,200.04
Net Carrying value as at March 31, 2019	3,357.12	2,652.62	1,657.97	4,166.99	165.42	109.39	10.63	56.03	245.49	245.49 12,421.66
Net Carrying value as at March 31, 2018	3,357.12	2,700.52	1,727.80	4,261.79	188.53	113.84	11.66	42.91	247.00	247.00 12,651.17





Notes:

i. Leased Assets

Property, Plant and Equipment includes the following amounts where the company is a lessee under finance lease:

		(₹ in Lakhs)
Particulars	March 31, 2019	March 31, 2018
Land		
Cost	2,796.32	2,796.32
Accumulated Depreciation	(143.70)	(95.80)
Net carrying amount	2,652.62	2,700.52
Vehicles		
Cost	90.68	90.68
Accumulated Depreciation	(38.02)	(26.29)
Net carrying amount	52.66	64.39

The company has entered into long-term leasing arrangements for land with government authorities which are in the nature of finance lease. These arrangements do not involve any material recurring payments, hence other disclosures are not given.

The lease term in respect of vehicles acquired under finance lease are generally for three to five years.

ii. Property, Plant and Equipment given as collateral security against borrowings by the company

Refer to Note 41 for information on property, plant and equipment given as collateral security by the company

iii. Deferral/Capitalisation Of Exchange Differences

The Ministry of Corporate Affairs (MCA) has issued the amendment dated December 29, 2011 to AS 11 'The Effects of Changes in Foreign Exchange Rates', to allow companies deferral/capitalization of exchange differences arising on long-term foreign currency monetary items. In accordance with the amendment/earlier amendment to AS 11 read with Para D13AA of Ind AS 101 'First time adoption of Indian Accounting Standard', the Company has capitalised exchange loss, 'arising on long-term foreign currency loan to the cost of plant and equipment.

iv. Assets under Construction

Capital work in progress comprises new building and additions to manufacturing facilities being constructed in India

v. Contractual Obligations

Refer to Note 33 for disclosure of contractual commitments for the acquisition of property, plant and equipment.



5. INTANGIBLE ASSETS	(₹ in Lakhs)
Particulars	Trademarks / Patent
GROSS CARRYING VALUE	
As at April 1, 2017	229.92
Additions / Deductions	-
As at March 31, 2018	229.92
Additions / Deductions	-
As at March 31, 2019	229.92
ACCUMULATED AMORTISATION AND IMPAIRMENT	
As at April 1, 2017	21.84
Amortisation for the year	21.84
Impairment	-
As at March 31, 2018	43.68
Amortisation for the year	21.84
Impairment	-
As at March 31, 2019	65.52
Net Carrying value as at March 31, 2019	164.40
Net Carrying value as at March 31, 2018	186.24

6. INVESTMENTS ACCOUNTED FOR USING EQUITY METHOD		(₹ in Lakhs)
Particulars	March 31, 2019	March 31, 2018
(A) Investments in Associates Quoted		
3,369,605 shares of INR 5 each of Gujarat Themis Biosyn Limited fully paid up (March 31, 2018 : 3,369,605)	889.78	741.13
Unquoted		
26,208 Equity Shares of INR 100 each fully paid up of Long Island Nutritionals Private Limited (March 31, 2018 : 26,208)	(0.00)	(0.00)
(B) Investments in Joint Ventures Unquoted		
6,860,000 Equity shares of Richter Themis Medicare (India) Private Limited of INR 10 each fully paid up (March 31, 2018 : 6,860,000)	1,749.10	1,670.93
Total	2,638.88	2,412.06



6Δ ΕΙΝΔΝCΙΔΙ ΔSSETS

rticulars	March 31, 2019	(₹ in Lak March 31, 20
INVESTMENTS		Warch 51, 20.
Non Current		
(1) Investments carried at fair value through Profit and Loss(a) Investments in Equity Instruments		
Quoted		
505 Equity shares of Union Bank of India of INR 10 each fully paid (March 31, 2018 : 505)	0.48	0.
9,000 Equity Shares of Bank of Baroda of INR 2 each fully paid (March 31, 2018 : 9,000)	11.59	12.
Unquoted 16,000 Equity Shares of the Kapol Cooperative Bank Limited of INR 10 each fully paid up (March 31, 2018 : 16,000)	1.60	1.
600 Equity Shares of Jeedimetla Effluent Treatment Limited of INR 100 each fully paid up (March 31, 2018 : 600)	0.60	0
100 Equity Shares of The Zoroastrian Cooperative Bank Limited of INR 25 each fully paid up (March 31, 2018 : 100)	0.03	0
(b) Investments in bonds		
Unquoted		
20, 20 years Deep Discount Bonds of Sardar Sarovar Narmada Nigam	10.00	10
Limited of INR 3,600 each fully paid up (March 31, 2018 : 20) Total	24.20	25
	24.30	25
(2) Investments carried at Amortised Cost Investments in Government or trust securities Unquoted		
National Savings Certificates [including INR 0.33 lakhs (March 31, 2018 INR 0.33 lakhs) deposited as security with various Government and Semi Government departments](NSC worth INR 0.10 lakhs is held in the name of director of the Company)	0.43	0
5 1/2 years Kisan Vikas Patra (including INR 0.10 lakhs deposited as security with sales tax authority at Daman)	0.15	0
	0.58	0
Total	24.88	26
	004.05	
Aggregate amount of quoted investments	901.85	754
Market value of quoted investments	1,421.77	
Aggregate amount of unquoted investments	1,761.91	1,683
Aggregate amount of impairment in the value of investments	-	
	0.58	0
Investments carried at amortised cost		
Investments carried at amortised cost Investments carried at fair value through profit and loss	24.30	25
Investments carried at amortised cost	24.30 - 2,638.88	25 2,412

(₹ in Lakhs)

(₹ in Lakhs)



Notes to Consolidated Financial Statements for the year ended 31st March, 2019

6Λ ΕΙΝΑΝCΙΛΙ ΔΩΣΕΤΩ

6A. FINANCIAL ASSETS		(₹ in Lakhs)
Particulars	March 31, 2019	March 31, 2018
(B) OTHER FINANCIAL ASSETS		
Non Current		
Financial assets carried at amortised cost		
Bank Deposits with more than 12 months maturity	25.79	25.02
Total	25.79	25.02
Current		
Financial assets carried at amortised cost		
Security Deposits	330.33	317.13
Interest / Dividend Receivable	16.61	16.61
Insurance Claim	60.10	60.10
Total	407.04	393.84

7. INVENTORIES

Particulars	March 31, 2019	March 31, 2018
(Valued at lower of Cost and Net Realisable value)		
Raw materials		
In Stock	962.22	822.17
In Transit	50.11	95.69
Work-in-process	1,342.37	1,666.19
Finished goods	2,134.60	1,788.84
Stores and spares	13.60	14.37
Stock in Trade	28.22	-
Packing Material and Power and Fuel	832.37	570.27
Total	5,363.49	4,957.53

8. TRADE RECEIVABLES

Particulars	March 31, 2019	March 31, 2018
Current		
Trade Receivables from customers	6,385.81	5,101.17
Receivables from other related parties	904.92	1,761.57
	7,290.73	6,862.74
Breakup of Security details		
Secured, considered good	-	-
Unsecured, considered good	7,290.73	6,862.74
Which have significant increase in credit risk	-	-
Credit impaired	1,699.15	1,610.78
	8,989.88	8,473.52
Impairment Allowance (allowance for bad and doubtful debts)		
Unsecured, considered good	-	-
Doubtful	1,699.15	1,610.78
Bad Debts	-	-
	1,699.15	1,610.78
Total	7,290.73	6,862.74

Trade or Other Receivable due from directors or other officers of the company either severally or jointly with any other person amounted to NIL (Previous year INR NIL)

Trade or Other Receivable due from firms or private companies in which any director is a partner, a director or a member amounted to INR 904.92 Lakhs (Previous year INR 1,761.57 Lakhs)



9. CASH AND CASH EQUIVALENTS		(₹ in Lakhs)
Particulars	March 31, 2019	March 31, 2018
Balances with banks:		
Balances with banks on current accounts	167.51	442.40
Cash on hand	7.96	6.94
Total	175.47	449.34
10. OTHER BANK BALANCES		(₹ in Lakhs)
Particulars	March 31, 2019	March 31, 2018
Balances with banks to the extent held as margin money	122.53	200.74
Balances with banks as security against bank guarantees	46.75	41.05
Deposits account towards share application	0.33	0.33
Total	169.61	242.12
11. OTHER ASSETS		(₹ in Lakhs)
Particulars	March 31, 2019	March 31, 2018
Non Current		
Other Advances	-	2.01
Payment of Taxes (Net of Provisions)	266.51	236.74
Gratuity Fund	218.78	204.76
Other non current assets	-	2.78
Total	485.29	446.29
Current		
Advances other than Capital advances		
- Advances to Related Parties	83.81	79.81
- Staff Advance and Imprest Cash	39.38	43.81
Others		
- Prepaid expenses	356.46	364.82
- Balances with Statutory, Government Authorities	991.62	816.69
- Other current assets	108.70	92.85
Total	1,579.97	1,397.98
12. INCOME TAX		
Deferred Tax		(₹ in Lakhs)
Particulars	March 31, 2019	March 31, 2018
Deferred tax relates to the following:		

Deferred tax relates to the following:		
Depreciation for tax purposes	(1,300.35)	(1,624.84)
Land revalued at fair value on date of transition	(420.39)	(420.39)
Temporary difference in the carrying amount of investments	(1.91)	(1.91)
Provision for employee benefits	319.89	276.86
Temporary difference in the carrying amount of financial instruments at amortised cost	(0.80)	(16.79)
MAT Credit entitlement	303.08	303.08
Loss allowances on trade receivables	494.79	557.49
Losses available for offsetting against future taxable income	1,272.54	1,410.78
Others	(3.11)	(6.42)
Net Deferred Tax Assets / (Liabilities)	663.74	477.86



Movement in deferred tax liabilities/assets		(₹ in Lakhs)
Particulars	March 31, 2019	March 31, 2018
Opening balance as of April 1	477.86	480.13
Tax income/(expense) during the period recognised in profit or loss	183.74	(10.18)
Tax income/(expense) during the period recognised in OCI	2.14	7.92
Closing balance as at March 31	663.74	477.86

The Company offsets tax assets and liabilities if and only if it has a legally enforceable right to set off current tax assets and current tax liabilities and the deferred tax assets and deferred tax liabilities relate to income taxes levied by the same tax authority.

Major Components of income tax expense for the years ended March 31, 2019 and March 31, 2018 are as follows:

i. Income tax recognised in profit or loss		(₹ in Lakhs)
	2018-19	2017-18
Current income tax charge	-	-
Adjustment in respect of current income tax of previous year	-	-
Deferred tax		
Relating to origination and reversal of temporary differences	(183.74)	10.18
Income tax expense recognised in profit or loss	(183.74)	10.18

ii. Income tax recognised in OCI

	March 31, 2019	March 31, 2018
Net loss/(gain) on remeasurements of defined benefit plans	2.14	7.92
Income tax expense recognised in OCI	2.14	7.92

Reconciliation of tax expense and accounting profit multiplied by income tax rate for March 31, 2019 and March 31, 2018

	March 31, 2019	March 31, 2018
Accounting profit before income tax	(1,259.72)	1,133.02
Enacted tax rate in India	29.12%	34.61%
Income tax on accounting profits	(366.83)	392.14
Tax Effect of		
Depreciation	59.01	39.64
Expenses not allowable or considered separately under Income Tax	70.64	56.78
Expenses allowable and others	(38.58)	(39.03)
Losses carried adjusted during the year	376.10	(328.95)
Dividend income exempt from tax	(43.96)	(53.67)
Recognition of deferred tax relating to origination and reversal of temporary differences	(183.74)	10.18
Share of profit/(loss) of an associate and a joint venture	(66.04)	(89.75)
Other adjustments	9.66	22.83
Tax at effective income tax rate	(183.74)	10.18



13. SHARE CAPITAL

	(₹ in Lakhs)
Equity Share	
Number	Amount
10,000,000	1,000.00
-	-
10,000,000	1,000.00
-	
10,000,000	1,000.00
	Number 10,000,000 - 10,000,000 -

Terms/rights attached to equity shares

The company has only one class of equity shares having par value of INR 10 per share. Each holder of equity shares is entitled to one vote per share. The company declares and pays dividends in Indian rupees. The dividend proposed by the Board of Directors is subject to the approval of the shareholders in the ensuing Annual General Meeting, except in case of Interim dividend.

In the event of liquidation of the company, the holders of equity shares will be entitled to receive remaining assets of the company, after distribution of all preferential amounts. The distribution will be in proportion to the number of equity shares held by the shareholders.

ii. Issued Capital

	Number	Amount
Equity shares of INR 10 each issued, subscribed		
and fully paid		
At April 1, 2017	9,180,942	918.09
Issued during the period	-	-
At March 31, 2018	9,180,942	918.09
Issued during the period	-	-
At March 31, 2019	9,180,942	918.09

iii. Details of shareholders holding more than 5% shares in the company

Name of the shareholder	As at March 31, 2019		As at Marc	h 31, 2018
	Number	% holding	Number	% holding
Equity shares of INR 10 each fully paid				
Dr. Dinesh S. Patel	872,057	9.50	707,957	7.71
Jayshree D. Patel	667,664	7.27	667,664	7.27
Dr. Sachin D. Patel	551,655	6.01	551,655	6.01
Vividh Margi Investment Private Limited	1,452,842	15.82	1,452,842	15.82
Vividh Distributors Private Limited	716,100	7.80	716,100	7.80
Gedeon Richter Investment Management	884,308	9.63	884,308	9.63
Limited				

iv. Aggregate number of equity shares issued as bonus, shares issued for consideration other than cash and shares bought back during the period of five years immediately preceding the reporting date: NIL

v. Shares reserved for issue under options

For details of shares reserved for issue under the Share based payment plan of the company, please refer note 32.



14. OTHER EQUITY

i. Reserves and Surplus		(₹ in Lakhs)
Particulars	March 31, 202	.9 March 31, 2018
Capital Reserve	30.0	0 30.00
Securities Premium	3,481.6	3,481.68
General Reserve	6,733.7	6 6,733.76
Share Based Payment Reserve	59.6	54.18
Retained Earnings	1,047.8	2,093.48
Property, Plant and Equipment Reserve	3,537.2	4 3,577.26
Total	14,890.2	15,970.36
(a) Capital Reserve		(₹ in Lakhs)
	March 21 201	0 March 21 2010

	March 31, 2019	March 31, 2018
Opening balance	30.00	30.00
Add/(Less):	-	-
Closing balance	30.00	30.00

Capital reserve is created as per the provisions of the Companies Act, 2013.

(b) Securities Premium		(₹ in Lakhs)
	March 31, 2019	March 31, 2018
Opening balance	3,481.68	2,829.44
Add/(Less):		
Issue of equity shares	-	652.24
Closing balance	3,481.68	3,481.68

The amount received in excess of face value of the equity shares is recognised in Share Premium Reserve. This is not available for distribution of dividend but can be utilised for issuing bonus shares.

(c) General Reserve		(₹ in Lakhs)
	March 31, 2019	March 31, 2018
Opening balance	6,733.76	6,733.76
Add/(Less):	-	-
Closing balance	6,733.76	6,733.76

(d) Share Based Payment Reserve		(₹ in Lakhs)
	March 31, 2019	March 31, 2018
Opening balance	54.18	47.78
Add/(Less):		
Employee compensation expense recognised during the year	5.49	20.68
Transfer to retained earnings	-	(14.28)
Closing balance	59.67	54.18

The Company has two share option schemes under which options to subscribe for the company's shares have been granted to certain executives and senior employees.

The Share based payment reserve is used to recognise the value of equity settled share based payments provided to employees, including key management personnel, as part of their remuneration. Refer to Note 32 for further details of these plans.



(₹ in Lakhs)

Notes to Consolidated Financial Statements for the year ended 31st March, 2019

(e) Retained Earnings		(₹ in Lakhs)
	March 31, 2019	March 31, 2018
Opening balance	2,093.48	924.26
Net Profit/(Loss) for the period	(1,074.16)	1,129.13
Add/(Less):		
Transfer from property, plant and equipment reserve in respect of depreciation	40.02	40.02
Transfer from share based payment reserve	-	14.28
Others	(6.32)	-
Items of Other Comprehensive Income directly recognised in Retained Earnings		
Remeasurement of post employment benefit obligation, net of tax	(5.17)	(14.21)
Closing balance	1,047.85	2,093.48
(f) Property, Plant and Equipment Reserve (₹ in L		(₹ in Lakhs)
	March 31, 2019	March 31, 2018
Opening balance	3,577.26	3,617.28
Add/(Less):		
Transfer to retained earnings in respect of depreciation on leasehold land	(40.02)	(40.02)
Closing balance	3,537.24	3,577.26

Property, Plant and Equipment Reserves represents reserve created on revaluation of freehold land on the date of transition to Ind AS. It is a non distributable reserve.

ii. Components of Other Comprehensive Income		(₹ in Lakhs)
Particulars	March 31, 2019	March 31, 2018
Exchange differences on translating the financial statement of a foreign operation	0.73	2.13
Total	0.73	2.13

15. BORROWINGS

		((u
Particulars	March 31, 2019	March 31, 2018
Non Current Borrowings		
Secured		
(a) Term Loans From Banks	-	206.40
(b) Long term maturity of Finance Lease Obligations	20.75	10.82
Unsecured		
(c) Foreign Currency Term Loan from a Foreign Promoter	1,474.04	1,409.22
(A)	1,494.79	1,626.44
Current Maturity of Non Current Borrowings		
Secured		
(a) Term Loans From Banks	-	205.58
(b) Long term maturity of Finance Lease Obligations	6.33	10.42
Unsecured		
(c) Foreign Currency Term Loan from a Foreign Promoter	553.36	260.72
(B)	559.69	476.72
Total (A)-(B)	935.10	1,149.72



BODDOWINGS

15. BORROWINGS		(₹ in Lakhs)
Particulars	March 31, 2019	March 31, 2018
Current Borrowings Secured (a) Loans repayable on demand from Banks - Cash Credit - Bills Discounted - Advance as Packing Credit for Export	3,340.40 1,222.24 917.51	3,655.71 1,227.73 827.80
Unsecured (b) Intercorporate Deposits	1,205.35	662.26
Total	6,685.50	6,373.50

NON CURRENT BORROWINGS SECURED BORROWING

(A) TERM LOANS FROM BANKS

Secured by an equitable mortgage created by deposit of title deeds of the Company's factory land and buildings situated at Vapi, Hyderabad, Haridwar and Baroda and hypothecation of Plant and Machinery both present and future and also secured by personal guarantees of Directors of the Company.

Terms of Repayment

- (I) Term Loan from Bank of Baroda INR 228.66 lakhs which is Repayable in 16 quarterly installments after a holiday period of one year from first disbursement.
- (II) Term Loan from Union Bank of India is INR 2306.88 lakhs and from Bank of Baroda is INR 430.33 lakhs Repayable in 20 quarterly installments commencing from September 2013.

(B) LONG TERM MATURITIES OF FINANCE LEASE OBLIGATION

Secured By hypothecation of vehicles acquired under hire purchase arrangement.

Repayable in 36 equated Monthly Installments as per various arrangements.

UNSECURED BORROWING

(A) TERM LOAN

Company have foreign currency loan from its foreign promoter which is repayable in 19 quarterly installments up to December 31, 2021.

CURRENT BORROWINGS

Cash Credit facility from banks

Cash Credits against hypothecation of raw materials, Stock in Process, finished goods, packing material and book debts and also guaranteed by the Directors of the Company.



Net debt Reconciliation

This section sets out an analysis of net debt and the movements in net debt for each of the periods presented

		(₹ in Lakhs)
Particulars	March 31, 2019	March 31, 2018
Current Borrowings	6,685.50	6,373.50
Non-current Borrowings	1,494.79	1,626.44
Net Debt	8,180.29	7,999.94

			(₹ in Lakhs)
Particulars	Liabilities from		Total
	financing	financing activities	
	Non Current	Current	
	Borrowings	Borrowings	
Net Debt as at March 31, 2017	2,890.69	5,345.41	8,236.10
Cash Inflow			-
Foreign Exchange Adjustments	4.96	-	4.96
Cash Outflow	(1,341.78)	-	(1,341.78)
Net Receipt on Current Borrowings	-	1,028.09	1,028.09
Fair Value	72.57	-	72.57
Interest Expense			1,107.19
Interest Paid			(1,107.19)
Net Debt as at March 31, 2018	1,626.44	6,373.50	7,999.94
Cash Inflow			
Foreign Exchange Adjustments	0.43	-	0.43
Cash Outflow	(264.23)	-	(264.23)
Net Receipt on Current Borrowings	-	312.00	312.00
Fair Value	132.15	-	132.15
Interest Expense			1,041.67
Interest Paid			(1,041.67)
Net Debt as at March 31, 2019	1,494.79	6,685.50	8,180.29

16. OTHER FINANCIAL LIABILITIES			(₹ in Lakhs)
Particulars	Ma	arch 31, 2019	March 31, 2018
Current			
Financial Liabilities at amortised cost			
Current maturities of long term debts		553.36	466.30
Current maturities of finance lease obligations		6.33	10.42
Unclaimed dividend		1.74	3.72
Unclaimed matured deposits		1.79	3.34
Deposits from Dealers and Suppliers		484.49	443.49
Rent Deposits		10.96	-
Others			
Book Overdraft		394.91	1.31
Other Payables		2,709.37	1,833.29
Total		4,162.95	2,761.87

96

(₹ in Lakhs)

(₹ in Lakhs)



Notes to Consolidated Financial Statements for the year ended 31st March, 2019

17. TRADE PAYABLES		(₹ in Lakhs)
Particulars	March 31, 2019	March 31, 2018
Current		
Trade Payable to Micro enterprises and Small enterprises	28.98	122.69
Trade Payables to Related Parties	0.51	-
Trade Payable to Creditors other than micro enterprises and small enterprises	3,474.52	2,932.45
Total	3,504.01	3,055.14

18. OTHER LIABILITIES

		(
Particulars	March 31, 2019	March 31, 2018
Current		
Advance received from Customers	165.68	159.21
Statutory Liabilities*	41.82	53.42
Advance received from Related Parties	0.70	0.60
Auditors Remuneration Payable	0.64	0.59
Professional Fees Payable	0.50	0.33
Total	209.34	214.15

*Includes GST, Excise duty, Service tax and TDS

19. PROVISIONS		(₹ in Lakhs)
Particulars	March 31, 2019	March 31, 2018
Non Current		
Provision for employee benefits	-	-
Leave encashment	-	-
Total	-	-
Current		
Provision for employee benefits	-	-
Leave encashment	106.78	89.62
Total	106.78	89.62

20. REVENUE FROM OPERATIONS		(₹ in Lakhs)
Particulars	2018-19	2017-18
Sale of products (inclusive of excise duty)		
Sale of Products	18,257.63	21,081.15
Other Operating Revenues		
Others	117.84	89.52
Total	18,375.47	21,170.67

21. OTHER INCOME

Particulars	2018-19	2017-18
Interest Income on Bank fixed deposits	24.43	49.84
Dividend income	150.92	157.24
Other Non Operating Income		
Foreign Exchange Fluctuation Gain	79.64	-
Sundry balances written back	-	5.37
Miscellaneous Income	11.73	88.58
Total	266.72	301.03

97 -



(₹ in Lakhs)

Notes to Consolidated Financial Statements for the year ended 31st March, 2019

22. COST OF MATERIALS CONSUMED

Particulars	2018-19	2017-18
Raw Material		
As at beginning of the year	822.17	873.88
Add: Purchases	4,293.09	4,102.81
Less: Samples classified under other expenses	(178.66)	(218.86)
Less : As at end of the year	(962.22)	(822.17)
	3,974.38	3,935.66
Packing Material	948.87	1,391.13
Total	4,923.25	5,326.79

23. PURCHASES OF STOCK-IN-TRADE		(₹ in Lakhs)
Particulars	2018-19	2017-18
Traded Goods	1,957.58	1,988.47
Total	1.957.58	1.988.47

24. CHANGES IN INVENTORIES OF FINISHED GOODS, WORK-IN-PROCESS AND STOCK-IN-TRADE

WORK-IN-PROCESS AND STOCK-IN-TRADE		(₹ in Lakhs)
Particulars	2018-19	2017-18
Inventories as at the beginning of the year		
Work - in - process	1,666.19	1,400.15
Finished goods	1,788.84	1,905.99
Stock-in-trade	-	-
Total	3,455.03	3,306.14
Less : Inventories as at the end of the year		
Work - in - process	1,342.37	1,666.19
Finished goods	2,134.60	1,788.84
Stock - in - Trade	28.37	-
Total	3,505.34	3,455.03
Net decrease / (increase) in inventories	(50.31)	(148.89)

25. EMPLOYEE BENEFITS EXPENSE		(₹ in Lakhs)
Particulars	2018-19	2017-18
Salaries, wages and bonus	4,273.14	4,144.74
Contribution to provident and other funds	260.78	269.41
Share based payments to employees	5.49	20.68
Staff welfare expenses	29.99	30.10
Total	4,569.40	4,464.93

26. FINANCE COST		(₹ in Lakhs)
Particulars	2018-19	2017-18
Interest expense on debts and borrowings	1,040.67	1,042.74
Bank Charges	141.45	143.94
Total	1,182.12	1,186.68

27. DEPRECIATION AND AMORTISATION EXPENSE		(₹ in Lakhs)
Particulars	2018-19	2017-18
Depreciation on tangible assets	777.19	719.67
Amortisation on intangible assets	21.84	21.84
Total	799.03	741.51



28. OTHER EXPENSES		(₹ in Lakhs)
Particulars	2018-19	2017-18
Consumption of stores and spares	121.79	134.18
Power and fuel	969.86	840.99
Processing charges	1,061.92	1,109.34
Rent	93.03	93.97
Repairs and maintenance		
Building	2.60	22.65
Plant and Machinery	36.63	35.55
Others	72.82	52.88
Insurance	66.53	70.58
Rates and taxes	51.43	35.48
Travelling and conveyance expenses	993.85	1,110.99
Freight and Forwarding charges	449.48	375.32
Legal and professional charges	544.14	544.23
Foreign exchange fluctuation loss	-	8.43
Commission	576.48	550.99
Advertisement and Sales promotion expenses	745.03	900.73
Allowance for doubtful debts and advances	88.37	(48.31)
Payments to Auditors (Refer Note below)	7.98	8.23
Fair value loss on financial instrument at Fair value through profit and loss	1.20	8.24
Pre-Operative Expenses to be Capitalised	0.33	-
Management charges	-	29.04
Miscellaneous expenses	864.17	934.65
Total	6,747.64	6,818.15

(a) Details of Payments to auditors		(₹ in Lakhs)
	2018-19	2017-18
As auditor		
Audit Fee	7.50	7.80
In other capacity		
Other services (certification fees)	0.16	0.14
Re-imbursement of expenses	0.32	0.29
Total	7.98	8.23

(b) Corporate social responsibility expenditure		(₹ in Lakhs)
	2018-19	2017-18
Contribution to Rural Development Programme of the Bombay Mothers and	-	24.69
Children Welfare Society		
Contribution to Sanitary Manufacturing Unit at Jaiwadi Tribal Village	-	-
Total	-	24.69
Amount required to be spent as per Section 135 of the Act	24.56	24.62
Amount spent during the year on		
(i) Construction/acquisition of an asset	-	-
(ii) on purposes other than (i) above	-	24.69



29. RESEARCH AND DEVELOPMENT COSTS

The Company during the period has incurred cost on research and development activities which are not eligible for capitalisation in terms of Ind AS 38 and therefore they are recognised in other expenses under statement of profit and loss. Amount charged to profit or loss during the period ended March 31, 2019: INR 458.46 Lakhs (March 31, 2018: INR 528.35 Lakhs) details of which are as follows:

		(₹ in Lakhs)
Particulars	2018-19	2017-18
On Revenue Account :		
Manufacturing Expenses		
Material	17.73	80.05
Other Expenses	440.73	448.30
Total Research & Development Expenditure	458.46	528.35

30. EARNINGS PER SHARE		(₹ in Lakhs)
Particulars	2018-19	2017-18
(a) Basic earnings per share (INR)	(11.72)	12.23
(b) Diluted earnings per share (INR)	(11.72)	12.21
(c) Reconciliations of earnings used in calculating earnings per share Basic earnings per share		
Profit attributable to the equity holders of the company used in calculating basic earnings per share	(1,075.98)	1,122.84
Diluted earnings per share Profit attributable to the equity holders of the company used in calculating basic earnings per share Adjustments for calculation of diluted earnings per share:	(1,075.98) -	1,122.84 -
Profit attributable to the equity holders of the company used in calculating diluted earnings per share	(1,075.98)	1,122.84
(d) Weighted average number of shares used as the denominator Weighted average number of equity shares used as the denominator in calculating basic earnings per share Adjustments for calculation of dilluted earnings per share: Employee Stock Options	9,180,942 -	9,180,942 17,740
Weighted average number of equity shares used as the denominator in calculating diluted earnings per share	9,180,942	9,198,682

(₹ in Lakhs)



Notes to Consolidated Financial Statements for the year ended 31st March, 2019

31. EMPLOYEE BENEFIT OBLIGATIONS

	March 31, 2019		March 31, 2018		3	
	Current	Non Current	Total	Current	Non Current	Total
Provisions Leave obligations	106.78	-	106.78	89.62	-	89.62
Employee Benefit Obligations	106.78	-	106.78	89.62	-	89.62
Plan Assets Gratuity	-	218.78	218.78	-	204.76	204.76
Employee Benefit Plan Assets	-	218.78	218.78	-	204.76	204.76

(i) Leave Obligations

The leave obligations cover the company's liability for sick and earned leave.

The amount of the provision of INR 106.78 Lakhs (March 31, 2018: INR 89.62 Lakhs) is presented as current, since the company does not have an unconditional right to defer settlement for any of these obligations.

(ii) Post Employment obligations

a) Gratuity

The company provides for gratuity for employees in India as per the Payment of Gratuity Act, 1972. Employees who are in continuous service for a period of five years are eligible for gratuity. The amount of gratuity payable on retirement/ termination is the employees last drawn basic salary per month computed proportionately for 15 days salary multiplied by number of years of service.

The gratuity plan is a **funded plan** and the company makes contributions to recognised funds in India. The company does not fully fund the liability and maintains a target level of funding to be maintained over a period of time based on estimations of expected gratuity payments.



The amount recognised in the balance sheet and the movement in the net defined benefit obligation over the period are as follows

over the period are as follows				
	Present value of obligation	Fair value of plan assets	Net amount	
As at April 1, 2017	153.55	358.29	204.74	
Current service cost	31.57	-	(31.57)	
Interest expense/(income)	11.89	27.49	15.60	
Error in Reconciliation	-	(3.14)	(3.14)	
Total amount recognised in profit or loss	43.45	24.35	(19.10)	
Remeasurements				
Return of plan assets, excluding amount included in interest (income)	-	(23.91)	(23.91)	
(Gain)/Loss from change in financial assumptions	(5.49)	-	5.49	
Experience (gains)/losses	4.45	-	(4.45)	
Total amount recognised in other comprehensive income	(1.04)	(23.91)	(22.87)	
Employer contributions	-	42.00	42.00	
Benefit payments	(22.14)	(22.14)	-	
As at March 31, 2018	173.83	378.59	204.76	
Current service cost	37.16	-	(37.16)	
Interest expense/(income)	14.03	30.55	16.52	
Error in Reconciliation	-	-	-	
Total amount recognised in profit or loss	51.19	30.55	(20.64)	
Remeasurements				
Return of plan assets, excluding amount included in interest (income)	-	(6.38)	(6.38)	
(Gain)/Loss from change in financial assumptions	5.19	-	(5.19)	
Experience (gains)/losses	(4.23)	-	4.23	
Total amount recognised in other comprehensive income	0.96	(6.38)	(7.34)	
Employer contributions	-	42.00	42.00	
Benefit payments	(25.21)	(25.21)	-	
As at March 31, 2019	200.77	419.55	218.78	

The major categories of plan assets of the fair value of the total plan assets are as follows		(₹ in Lakhs)
Particulars	March 31, 2019	March 31, 2018
Contribution to LIC	419.55	378.59

The significant actuarial assumptions were as follows:

	March 31, 2019	March 31, 2018
Discount rate	7.78%	8.07%
Expected return on plan assets	7.78%	8.07%
Salary growth rate	4.00%	4.00%
Employee turnover rate	1.00%	1.00%



A quantitative sensitivity analysis for significant assumption as at March 31, 2019 is shown below: (₹ in Lakhs)							
Assumptions	Discou	ount rate Employee turnover rate Sa		Employee turnover rate		Salary growth rate	
Sensitivity Level	0.5% increase	0.5% decrease	0.5% increase	0.5% decrease	0.5% increase	0.5% decrease	
March 31, 2019							
Impact on defined	(8.80)	9.59	3.30	(3.58)	9.90	(9.14)	
benefit obligation							
% Impact	-4.38%	4.78%	1.65%	-1.78%	4.93%	-4.55%	
March 31, 2018							
Impact on defined	(7.76)	8.44	3.11	(3.37)	8.75	(8.09)	
benefit obligation							
% Impact	-4.46%	4.86%	1.79%	-1.94%	5.03%	-4.65%	

The sensitivity analysis above have been determined based on a method that extrapolates the impact on defined beenfit obligation as a result of reasonable changes in key assumptions occuring at the end of the reporting period.

The following payments are expected contributions to the defined benefit plan in	(₹ in Lakhs)	
	March 31, 2019	March 31, 2018
1st following year	29.71	17.63
2nd following year	6.72	5.02
3rd following year	11.56	18.54
4th following year	12.25	10.36
5th following year	14.92	11.05
Sum of Years 6 to 10	88.92	84.06
Sum of Years 11 and above	371.49	340.57
Total expected payments	535.57	487.23

The average duration of the defined benefit plan obligation at the end of the reporting period is 11 years (March 31, 2018: 11 years)

iii) Defined contribution plans

The company also has defined contribution plans. Contributions are made to provident fund in India for employees at the rate of 12% of basic salary as per regulations. The contributions are made to registered provident fund administered by the government. The obligation of the company is limited to the amount contributed and it has no further contractual nor any constructive obligation. The expense recognised during the period towards defined contribution plan is INR 214.31 Lakhs (March 31, 2018: INR 214.59 Lakhs).



32. SHARE BASED PAYMENTS

(a) Employee option plan

The Company implemented Themis Medicare Employee Stock Option Scheme 2012 (herein after referred to as "Themis Medicare ESOS 2012"" or "the Scheme") as approved by the Shareholders of the Company and the Nomination and Remuneration Committee of the Board of Directors.

The purpose of this Scheme is to promote the success of the Company and its subsidiaries and the interest of its shareholders by rewarding, attracting, motivating, and retaining Employees for high levels of individual performance, for efforts to improve the financial performance of the Company.

The Employee Stock Option Plan (ESOP) is designed to provide incentives to eligible employees to deliver long term returns. Under the plan, participants are granted options which vest upon completion of 1 year of service from the grant date. Participation in the plan is at the board's discretion and no individual has a contractual right to participate in the plan or to receive any guaranteed benefits.

The Employee Stock Option Plan (ESOP) is designed to provide incentives to eligible employees to deliver long term returns. Under the plan, participants are granted options which vest upon completion of 1 year of service from the grant date. Participation in the plan is at the board's discretion and no individual has a contractual right to participate in the plan or to receive any guaranteed benefits.

Once vested, the options remain exercisable for a period of 5 years. When exercisable, each option is convertible into one equity share.

Movement during the period

The number and weighted average exercise prices (WAEP) of the options and movement during the period is as follows

	March 31, 2019		March 31, 2018	
	Number of options	WAEP	Number of options	WAEP
Opening balance	40,028	302.66	64,397	293.26
Granted duing the period	-	-	-	-
Exercised during the period*	-	-	16,509	250.72
Forfeited during the period	-	-	-	-
Expired during the period	5,550	265.32	7,860	334.75
Closing balance	34,478	308.67	40,028	302.66
Vested and exercisable	34,478	308.67	21,108	273.90

* The weighted average share price at the date of exercise of options during the period ended March 31, 2019 was INR NIL (March 31, 2018: INR 567.23).

Share options outstanding at the end of the period have the following expiry date and exercise prices

Grant	Evning data	Exercise price	Share options	Share options
Grant	Expiry date	(INR)	March 31, 2019	March 31, 2018
G1-31/07/2012	31/07/2020	77.85	3,500	5,000
G2-10/02/2016	10/02/2024	334.75	30,978	35,028
Total			34,478	40,028
Weighted average remaining contractual life of options outstanding at the end of			1.6 years	2.6 years

period.

(b) Expense arising from share based payment transactions

Total expenses arising from share based payment transactions recognised in profit or loss as part of employee benefit expense were as follows:

		(₹ in Lakhs)
	March 31, 2019	March 31, 2018
Employee stock option	5.49	20.68



C. Financial Guarantees

Notes to Consolidated Financial Statements for the year ended 31st March, 2019

33. COMMITMENTS AND CONTINGENCIES

A. Commitments		(₹ in Lakhs)
Particulars	March 31, 2019	March 31, 2018
 (a) Estimated amount of contracts remaining to be executed on capital account and not provided for (b) Uncalled liability on shares and other investments partly paid (c) Other commitments (i) Liability on account of Custom duty on goods in bonded warehouse o in transit is, as per the Company's practice charged to Profit and Los Account only in the year in which the goods are cleared from the Custom This accounting policy has no effect on the Profit for the year. 	- r - s	-
	-	-

B. Contingent Liabilities		(₹ in Lakhs)
Particulars	March 31, 2019	March 31, 2018
i. Claim against the company not acknowledged as debt		
(i) The Ministry of Chemicals & Fertilizers ,Government of India has raised	435.98	435.98
demand under Drug Price Control Order, 1979 / 1995 for difference in		
actual price and price of respective bulk drug allowed while fixing the		
prices of certain life saving formulations which are disputed by the		
Company. The Company has preferred Appeals before Honorable High		
Courts of Gujarat and Bombay in respect of Bulk Drug Rifampicin and		
Ethambutol respectively, for grant of ad interim stay. While allowing the		
stay, The Honorable High Court Gujarat directed the Company to deposit		
Principal Liability of INR 34.80 lakhs out of the total liability of INR 126.08		
lakhs as worked out by the Department of Chemicals & Fertilizers, Govt.		
of India. The Company has already complied with the directions of the		
Honorable Court. In respect of Liability for Bulk Drug Ethambutol, the		
Honorable Bombay High Court had directed the Company to submit		
Bank Guarantee of Principle amount with Court & stayed the matter.		
The Company has complied with the direction of the Honorable High		
Court. Similarly, a demand notice is received during a previous year from		
NPPA, New Delhi, in respect of Formulation Tetracox, The Company has		
preferred Writ Petition at Honorable High Court Uttarakhand, Nainital, as		
well for stay of demand. The matter is pending before the High Court.		
(ii) Others	0.87	0.87
ii. Guarantees excluding financial guarantees		
Bank Guarantees	239.99	136.47
iii. Other money for which the company is contingently liable		
(i) In respect of Letter of Credit	34.74	74.65
(ii) Disputed VAT Liability as the matters are in appeal	17.60	17.60
(iii) Customs duty payable on raw materials imported under duty exemption	259.56	222.18
scheme in case of non-fulfillment of export obligation.		
(iv) Disputed Income Tax Liability as the matters are in appeal.	29.47	-
	1,018.21	887.75

	March 31, 2019	March 31, 2018
Long Island Nutritionals Private Limited (refer note)	250.00	250.00

Note: Financial guarantee given by Themis Medicare Limited to the lenders of Long Island Nutritionals Private Limited.



34. INTEREST IN OTHER ENTITIES

(a) Subsidiaries

The group's subsidiaries at March 31, 2019 are set out below. Unless otherwise stated, they have share capital consisting solely of equity shares that are held directly by the group, and the proportion of ownership interests held equals the voting rights held by the group. The county of incorporation or registration is also their principal place of business.

Name of entity	Place of business / incorporation	Principal activities	Ownershi held by t	p interest he group	Ownership i by non contro	
			March	March	March 31, 2019	March 31,
Carpo Medical Limited	United Kingdom		31, 2019 90%	31, 2018 90%	10%	2018 10%
Themis Life Style Private Limited	India		99%	99%	1%	1%
Artemis Biotech Limited	India		95%	95%	5%	5%

(b) Interest in associates and joint ventures

(i) Set out below are the associates and joint ventures of the group as at March 31, 2019 which, in the opinion of the directors, are material to the group. The entities listed below have share capital consisting solely of equity shares, which are held directly by the ownership interest is the same as the proportion of voting rights held

Name of entity	Place of	% of ownership	Relationship	Accounting	Carrying Amount	
	Business	interest		Method	March 31,	March 31,
					2019	2018
Long Island Nutrionals	India	37.14%	Associate	Equity	(0.00)	(0.00)
Private Limited				Method		
Gujarat Themis Biosyn	India	23.19%	Associate	Equity	889.78	741.13
Limited				Method		
Richter Themis Medicare	India	49.00%	Joint Venture	Equity	1,749.10	1,670.93
(India) Private Limited				Method		

Name of entity	Carrying	Amount	Quoted F	air Value
	March	March	March	March
	31, 2019	31, 2018	31, 2019	31, 2018
Long Island Nutrionals Private Limited **	(0.00)	(0.00)	-	-
Gujarat Themis Biosyn Limited	889.78	741.13	1,324.25	1,408.49
Richter Themis Medicare (India) Private Limited **	1,749.10	1,670.93	-	-

** Unlisted entity - no quoted price available

(ii) Summarised financial information for associates and joint ventures

The table below provides summarised financial information for those joint ventures and associates that are material to the group. The information disclosed reflects the amounts presented in the financial statements of the relevant associates and joint ventures and not group's share of those amounts. They have been amended to reflect adjustments made by the entity when using the equity method, including fair value adjustements made at the time of acquisition and modification for differences in accounting policies.



Summarised balance sheet	Long Island Nutrionals Private Limited		Gujarat The Lim	emis Biosyn ited	Richter Themis Medicare (India) Private Limited	
	March 31,	March 31,	March 31,	March 31,	March 31,	March 31,
	2019	2018	2019	2018	2019	2018
Current assets						
Cash and cash equivalents	*	*	*	*	402.98	863.02
Other assets	*	*	*	*	5,088.54	5,467.19
Total current assets	111.16	196.93	834.78	784.03	5,491.52	6,330.21
Total non current assets	210.30	232.46	2,441.01	1,265.14	6511.86	6,022.93
Current liabilities						
Financial liabilities	*	*	*	*	331.60	920.49
(excluding trade payables)						
Other liabilities	*	*	*	*	917.49	1,733.22
Total current liabilites	119.64	207.55	1,281.33	791.85	1,249.09	2,653.71
New guyrent liebilities						
Non current liabilities	*	*	*	*	6 0 4 2 4 2	F 704 07
Financial liabilities (excluding trade	Ť	т	т	т	6,912.13	5,701.07
payables)	*	*	*	*	602.00	242.24
Other liabilities	· · ·				692.00	343.01
Total non current liabilties	836.65	806.59	142.51	46.40	7,604.14	6,044.08
Net Assets	(634.83)	(584.75)	1,851.95	1,210.93	3,150.15	3,655.35

* indicates disclosures that are not required for investments in associates

Reconciliation to carrying amounts

Particulars	Long Island Nutrionals Private Limited		Gujarat The Limi	-	Richter Then (India) Priva	
	March	March	March	March	March	March
	31, 2019	31, 2018	31, 2019	31, 2018	31, 2019	31, 2018
Opening net assets	(584.75)	(477.48)	1,210.93	821.00	3,655.35	3,371.88
Profit for the year	(50.09)	(107.27)	640.90	386.72	467.54	654.17
Other comprehensive income	-	-	-	3.21	-	-
Dividends paid	-	-	-	-	(308.00)	(308.00)
Other adjustments	-	-	-	-	(664.74)	(62.70)
Closing net assets	(634.83)	(584.75)	1,851.82	1,210.93	3,150.15	3,655.35
Group's share in %	37.14%	37.14%	23.19%	23.19%	49.00%	49.00%
Group's share in INR	(235.78)	(217.18)	429.44	280.81	1,543.58	1,791.12
Goodwill	-	-	460.35	460.32	-	-
Other adjustments	-	-	-	-	205.52	(120.20)
Carrying amount	-	-	889.78	741.13	1,749.10	1,670.93



Summarised statement of profit and loss	Long Island Nutrionals Private Limited		Gujarat The Limi	-	Richter Them (India) Priva	
	March	March	March	March	March	March
	31, 2019	31, 2018	31, 2019	31, 2018	31, 2019	31, 2018
Revenue from operations	63.02	63.04	4,104.99	3,879.99	6,974.03	8,031.05
Interest income	*	*	*	*	-	70.06
Depreciation and amortisation	*	*	*	*	457.56	499.66
Interest expense	*	*	*	*	242.95	117.53
Income tax expense	*	*	*	*	442.13	318.28
Profit for the year	(50.09)	(107.27)	640.90	386.72	467.54	654.17
Other comprehensive income	-	-	-	3.21	-	-
Total comprehensive income	(50.09)	(107.27)	640.90	389.93	467.54	654.17
Dividends paid	-	-	-	-	308.00	308.00

* indicates disclosures that are not required for investments in associates

	March 31, 2019	March 31, 2018
Share of profits from associates	148.62	89.68
Share of profits from joint ventures	78.18	169.63
Total share of profits from associates and joint ventures	226.80	259.30

35. DISCLOSURES REQUIRED BY SCHEDULE III

Name of the Entity in the Group	Net Assets, i.e. total	i.e. total	Share in profit or loss	fit or loss	Share in other	ï	Share in total	otal
	assets minus t liabilities	minus total abilities			comprehensive income	come	comprehensive income	e income
	As % of consolidated net assets	Amount	As % of consolidated profit or loss	Amount	As % of consolidated other comprehensive income	Amount	As % of total comprehensive income	Amount
Parent Themis Medicare Limited	83.90%	13,262.64	118.00%	(1,269.62)	110.29%	(5.21)	117.96%	(1,274.82)
Subsidiaries Indian Themis Life Style Drivate Limited	%UU U	(02.0)	%7U U	(U 45)		I	%TU U	(U 45)
Artemis Biotech Limited	-0.01%	(0.82)	0.47%		0.00%	I	0.47%	
Foreign Carpo Medical Limited Non-controlling Interests in all subsidiaries	-0.53% -0.01%	(83.02) (1.75)	1.69% 0.17%	(18.20) (1.82)	58.76% 5.77%	(2.77) (0.27)	1.94% 0.19%	(20.97) (2.09)
Associates (Investment as per the equity method) Indian								
Long Island Nutrionals Private Limited Gujarat Themis Biosyn Limited	0.00% 5.63%	- 889.78	0.00% -13.81%	- 148.62	0.00% -0.61%	- 0.03	0.00% -13.76%	- 148.65
Joint Ventures (investment as per the equity method) Indian								
Richter Themis Medicare (India) Private	11.07%	1,749.10	-7.27%	78.18	0.00%	I	-7.23%	78.18
Limited Total Elimination/ consolidation adiustments	-0.05%	(8.47)	0.71%	(7.63)	-74.20%	3.50	0.38%	(4.13)
Total	100.00%	15,807.27	100.00%	100.00% (1,075.98)	100.00%	(4.72)	100.00%	100.00% (1,080.70)





36. RELATED PARTY TRANSACTIONS

(i) List of related parties as per the requirements of Ind-AS 24 - Related Party Disclosures

Name of Related Party	Country of Incorporation
Associate	
Long Island Nutrionals Private Limited	India
Gujarat Themis Biosyn Limited	India
Joint Venture	
Richter Themis Medicare (India) Private Limited	India
Enterprises over which KMPs are able to exercise significant influence	
Themis Distributors Private Limited	India
Vividh Distributors Private Limited	India
Vividh Margi Investments Private Limited	India
Key Managerial Personnel	
Dr. Dinesh S. Patel (Executive Vice Chairman)	
Dr. Sachin D. Patel (Managing Director and CEO)	
Jayshree D. Patel	
Tushar J. Dalal (Chief Financial Officer)	
Sangameshwar Iyer (Company Secretary)	
Humayun Dhanrajgir (Director)	
Vijay Gopi Kishan Agarwal (Director)	
Hoshang Noshirwan Sinor (Director)	
Rajneesh Kedarnath Anand (Director)	
Hariharan Subramaniam (Director)	
Lajos Kovacs (Director)	
Gulasci Mihaly Gabor (Director)	
Relatives of Key Managerial Personnel	
Meena A. Patel	
Hemlata B. Patel	
Reena S. Patel	



(ii) Transactions with related parties			(₹ in Lakhs)
Name	Nature of Transaction	March 31, 2019	March 31, 2018
Vividh Distributors Private Limited	Sale of finished goods (net) Freight and other Expenses Electricity Charges Telephone Charges	794.83 1.67 - -	1,070.86 2.37 - -
Themis Distributors Private Limited	Sale of finished goods (net) Freight and other Expenses Electricity Charges Telephone Charges	1,004.77 0.38 - -	2,028.32 0.19 0.18 0.07
Vividh Margi Investments Private Limited	Sale of finished goods (net) Freight and other Expenses Electricity Charges Telephone Charges	485.08 1.08 3.96 0.02	892.49 1.38 3.10 0.13
Richter Themis Medicare (India) Private Limited	Sale of finished goods (net) Purchase of goods Dividend Income	- 111.82 150.92	5.55 191.87 150.92
Gujarat Themis Biosyn Limited	Sale of finished goods (net) Purchase of goods	114.44 131.35	219.37 230.21
Long Island Nutrionals Private Limited	Purchase of goods	-	47.16
Dr. Dinesh S. Patel	Interest on Fixed Deposit	-	13.11
Dr. Sachin D. Patel	Interest on Fixed Deposit	-	6.01
Mrs. Jayashree D. Patel	Interest on Fixed Deposit Remuneration paid	-	25.04 45.39
Mrs. Meena A. Patel	Interest on Fixed Deposit	-	0.64
Mrs Hemlata B. Patel	Interest on Fixed Deposit	-	0.69

(iii) Outstanding balances arising from sales/purchases of goods	(₹ in Lakhs)		
Name	March 31, 2019	March 31, 2018	
Trade Receivables			
Vividh Distributors Private Limited	300.44	456.26	
Themis Distributors Private Limited	437.37	1,025.34	
Vividh Margi Investments Private Limited	78.83	279.65	
Richter Themis Medicare (India) Private Limited	38.09	37.99	
Gujarat Themis Biosyn Limited	85.54	80.78	



(iv) Key management personnel compensation		(₹ in Lakhs)
	March 31, 2019	March 31, 2018
Short term employee benefits	235.43	171.27
Post-employment benefits	-	-
Long term employee benefits*	-	-
Directors sitting fees	12.00	17.60
Employee share based payment	-	1.40
Total	247.43	190.27

* The amounts of Long term employee benefits cannot be seperately identified from the composite amount advised by the actuary/valuer.

(v) Terms and conditions of transactions with related parties

The sales to and purchases from related parties are made on terms equivalent to those that prevail in arm's length transactions. Outstanding balances at the year end are unsecured and interest free and settlement occurs in cash. The Company has issued financial guarantees to the lender on behalf of its associate Company amounted to INR 250.00 Lakhs (March 31, 2018 : INR 250.00 Lakhs). For the year ended March 31, 2019, the Company has not recorded any impairment of receivables relating to amount owed by related parties (March 31, 2018: NIL). This assessment is undertaken each financial year through examining the financial position of the related party and market in which the related party operates.

37. SEGMENT REPORTING

The company primarily operates in one business segment only i.e. Pharmaceuticals, which is the only reportable segment. There is no other segment which requires reporting as per Ind AS 108 "Operating Segments.

Information about geographical areas

Revenue from external customers

The Holding company is domiciled in India. The amount of its revenue from external customers broken down by location of the customers is shown in the table below:

		(₹ in Lakhs)
	March 31, 2019	March 31, 2018
India	11,582.68	16,862.86
Outside India	6,674.95	4,218.29
Total	18,257.63	21,081.15

Revenue arising from sale of products to one customer amounted to INR 2,005.32 Lakhs (March 31, 2018: two customers amounted to INR 2,374.16 Lakhs and 2,115.96 Lakhs), exceeds 10% of revenue from operations of the Group.

(₹ in Lakhc)



Notes to Consolidated Financial Statements for the year ended 31st March, 2019

38. FAIR VALUE MEASUREMENTS

i. Financial Instruments by Catego	ory
------------------------------------	-----

i. Financial Instruments by Category (7 in Lakh					
Particulars	Carrying	Amount	Fair Value		
	March 31, 2019	March 31, 2018	March 31, 2019	March 31, 2018	
FINANCIAL ASSETS					
Amortised cost					
Investments in Government Securities	0.58	0.58	0.58	0.58	
Trade Receivables	7,290.73	6,862.74	7,290.73	6,862.74	
Cash and Cash Equivalents	175.47	449.34	175.47	449.34	
Security Deposits	330.33	317.13	330.33	317.13	
Other Bank Balances	169.61	242.12	169.61	242.12	
Other Financial Assets	102.50	101.74	102.50	101.74	
FVTPL					
Investment in Equity Instruments	14.30	15.51	14.30	15.51	
Investments in Bonds	10.00	10.00	10.00	10.00	
Total	8,093.52	7,999.16	8,093.52	7,999.16	
FINANCIAL LIABILITIES					
Amortised cost					
Borrowings	8,180.29	7,999.94	8,180.29	7,999.94	
Trade Payables	3,504.01	3,055.14	3,504.01	3,055.14	
Other financial liabilities	3,603.26				
Total	15,287.56		15,287.56	13,340.23	

The management assessed that the fair value of cash and cash equivalent, trade receivables, trade payables and other current financial assets and liabilities approximate their carrying amounts largely due to the short term maturities of these instruments.

The fair values of non current borrowings are based on discounted cash flows using a current borrowing rate. They are classified as level 3 fair values in the fair value hierarchy due to the use of unobservable inputs, including own credit risk.

ii. Fair Value Hierarchy

This section explains the judgements and estimates made in determining the fair values of the financial instruments that are recognised and measure at fair value. To provide an indication about the reliability of the inputs used in determing fair value, the company has classified its financial instruments into three levels prescribed under the accounting standard. An explanation of each level follows underneath the table:



Assets and liabilities measured at fair value - recurring fair value measurement: (₹ in Lakh							n Lakhs)	
		March 31, 2019 March 31, 2018					2018	
	Fair v	alue measure	ment using		Fair va	alue measure	ment using	
Particulars	Quoted prices in active markets (Level 1)	Significant Observable Inputs (Level 2)	Significant Unobservable Inputs (Level 3)	Total	Quoted prices in active markets (Level 1)	Significant Observable Inputs (Level 2)	Significant Unobservable Inputs (Level 3)	Total
Financial Assets Investment in Equity Instruments	12.07	-	2.23	14.30	13.27	-	2.23	15.50
Investments in Bonds and Debentures	-	-	10.00	10.00	-	-	10.00	10.00
Total Assets	12.07	-	12.23	24.30	13.27	-	12.23	25.50

There have been no transfers among Level 1, Level 2 and Level 3 during the period

Level 1 - Level 1 hierarchy includes financial instruments measured using quoted prices. This includes listed equity instruments, mutual funds that have quoted price. The fair value of all equity instruments which are traded in the stock exchanges is valued using the closing price as at the reporting period. The mutual funds are valued using the closing NAV.

Level 2 - The fair value of financial instruments that are not traded in an active market is determined using valuation techniques which maximise the use of observable market data and rely as little as possible on entity-specific estimates. If all significant inputs required to fair value an instrument are observable, the instrument is included in level 2.

Level 3 - If one or more of the significant inputs are not based on observable market data, the instrument is included in level 3.

iii. Valuation technique used to determine fair value

Specific Valuation techniques used to value financial instruments include:

- the use of quoted market prices or dealer quotes for similar instruments
- the fair value of the remaining financial instruments is determined using discounted cash flow analysis

The fair value of unquoted equity instruments and unquoted bonds is not significantly different from their carrying value and hence the management has considered their carrying amount as fair value.

iv. Valuation processes

The finance department of the company includes a team that performs the valuations of financial assets and liabilities required for financial reporting purposes, including level 3 fair values. This team reports directly to the chief financial officer (CFO) and the audit committee (AC). Discussions of valuation processes and results are held between the CFO, AC and the valuation team at least once every three months, in line with the company's quarterly reporting periods.



39. FINANCIAL RISK MANAGEMENT

The Company's activity exposes it to market risk, liquidity risk and credit risk. Company's overall risk management focuses on the unpredictibility of financial markets and seeks to minimise potential adverse effects on the financial performance of the company. This note explains the sources of risk which the entity is exposed to and how the company manages the risk.

(A) Credit risk

Credit risk is the risk that the counterparty will not meet its obligations leading to a financial loss. Credit risk arises from cash and cash equivalents, financial assets carried at amortised cost and deposits with banks and financial institutions, as well as credit exposures to customers including outstanding receivables.

i. Credit risk management

Credit risk has always been managed by the company through credit approvals, establishing credit limits and continuously monitoring the creditworthiness of customers to which the company grants credit terms in the normal course of business.

The company considers the probability of default upon initial recognition of asset and whether there has been a significant increase in credit risk on an ongoing basis throughout each reporting period. To assess whether there is a significant increase in credit risk the company compares the risk of a default occurring on the asset as at the reporting date with the risk of default as at the date of initial recognition. It considers available reasonable and supportive forwarding-looking information.

In general, it is presumed that credit risk has significantly increased since initial recognition if the payments are more than 30 days past due.

A default on a financial asset is when the counterparty fails to make contractual payments of when they fall due. This definition of default is determined by considering the business environment in which entity operates and other macro-economic factors.

ii. Provision for expected credit losses

The company follows 'simplified approach' for recognition of loss allowance on Trade receivables

As a practical expedient, the Company uses a provision matrix to determine impairment loss allowance on portfolio of its trade receivables. The provision matrix is based on its historically observed default rates over the expected life of the trade receivables and is adjusted for forward-looking estimates. At every reporting date, the historical observed default rates are updated and changes in the forwardlooking estimates are analyzed.

iii. Reconciliation of loss allowance provision - Trade receivables

	(₹ in Lakhs)
Particulars	
Loss allowance on April 1, 2017	1,659.09
Changes in loss allowance	(48.31)
Loss allowance on March 31,2018	1,610.78
Changes in loss allowance	88.37
Loss allowance on March 31, 2019	1,699.15



(B) Liquidity risk

Liquidity risk is the risk that the Company will not be able to meet its financial obligations as they become due. The Company manages its liquidity risk by ensuring, as far as possible, that it will always have sufficient liquidity to meet its liabilities when due. The Company consistently generated sufficient cash flows from operations to meet its financial obligations. Also, the Company has unutilized credit limits with banks.

Management monitors rolling forecasts of the company's liquidity position (comprising the undrawn borrowing facilities) and cash and cash equivalents on the basis of expected cash flows. In addition, the company's liquidity management policy involves projecting cash flows and considering the level of liquid assets necessary to meet these, monitoring balance sheet liquidity ratios against internal and external regulatory requirements.

Maturities of financial liabilities

The tables have been drawn up based on the undiscounted cash flows of financial liabilities based on the earliest date on which the Company can be required to pay. In the table below, borrowings include both interest and principal cash flows. To the extent that interest rates are floating rate, the undiscounted amount is derived from interest rate curves at the end of the reporting period.

					(₹ in Lakhs)
Contractual maturities of financ	Contractual cash flows				
Particulars	Carrying Amount	Total	Total Less than 1 year 1 to 5 years More t		
March 31, 2019					
Borrowings	8,180.29	8,913.07	8,036.82	876.25	-
Trade payables	3,504.01	3,504.01	3,504.01	-	-
Other financial liabilities	3,603.26	3,603.26	3,603.26	-	-
Total financial liabilities	15,287.56	16,020.34	15,144.09	876.25	-
March 31, 2018					
Borrowings	7,999.94	8,832.71	7,589.01	1,243.70	-
Trade payables	3,055.14	3,055.14	3,055.14	-	-
Other financial liabilities	2,285.15	2,285.15	2,285.15	-	-
Total financial liabilities	13,340.23	14,173.00	12,929.30	1,243.70	-

(C) Market risk

Market risk is the risk that the fair value of future cash flows of a financial instrument will fluctuate because of change in market prices. Market risk comprises three types of risk: foreign currency risk, interest rate risk and other price risk such as commodity risk.

(i) Foreign currency risk

Foreign currency risk is the risk of impact related to fair value or future cash flows of an exposure in foreign currency, which fluctuate due to changes in foreign exchange rates. The Company's exposure to the risk of changes in foreign exchange rates relates primarily to the external commercial borrowings and export receivables.

The Company evaluates exchange rate exposure arising from foreign currency transactions and follows established risk management policies and standard operating procedures to mitigate the risks.



(a) The company exposure to foreign currency risk at the end of the reporting period expressed in INR lakhs, are as follows

				(₹ in Lakhs)
	USD	EURO	AUD	Total
March 31, 2019				
Trade Receivables	1,519.78	219.92	-	1,739.69
Trade Payable	(264.64)	-	(13.16)	(277.80)
Foreign Currency Borrowings	(1,474.04)	-	-	(1,474.04)
Other receivables	-	-	-	-
Net exposure to foreign currency risk	(218.90)	219.92	(13.16)	(12.15)
March 31, 2018				
Trade Receivables	890.20	40.43	-	930.63
Trade Payable	(295.33)	(0.57)	(19.72)	(315.62)
Foreign Currency Borrowings	(1,663.32)	-	-	(1,663.32)
Other receivables	-	-	-	-
Net exposure to foreign currency risk	(1,068.45)	39.86	(19.72)	(1,048.31)

(b) Foreign currency sensitivity

1% increase or decrease in foreign exchange rates will have the following impact on profit before tax:

	2018-19		2017-18	
	1% Increase	1% Decrease	1% Increase	1% Decrease
USD	(2.19)	2.19	(10.68)	10.68
EURO	2.20	(2.20)	0.40	(0.40)
AUD	(0.13)	0.13	(0.20)	0.20
Net Increase/(decrease) in profit or loss	(0.12)	0.12	(10.48)	10.48

(ii) Interest rate risk

The Company's main interest rate risk arises from long-term borrowings with variable rates, which expose the Company to cash flow interest rate risk. Company policy is to maintain most of its borrowings at fixed rate using interest rate swaps to achieve this when necessary. During March 31, 2019 and March 31, 2018, the company's borrowings at variable rate were mainly denominated in USD.

The company's fixed rate borrowings are carried at amortised cost. They are therefore not subject to interest rate risk as defined in Ind AS 107, since neither the carrying amount nor the future cash flows will fluctuate because of a change in market.

(a) Interest rate risk exposure

The exposure of the company's borrowing to interest rate changes at the end of the reporting period are as follows:

		(₹ in Lakhs)
Particulars	March 31, 2019	March 31, 2018
Variable rate borrowings	1,474.04	1,409.22
Fixed rate borrowings	6,706.25	6,590.73
Total borrowings	8,180.29	7,999.94
% of borrowings at variable rate	18%	18%



(b) Sensitivity

Profit or loss is sensitive to higher/lower interest expense from borrowings as a result of changes in interest rates.

	(₹ in Lakhs)
Particulars	Impact on profit before tax
	March 31, 2019 March 31, 2018
Interest rates - increase by 50 basis points*	7.37 7.05
Interest rates - decrease by 50 basis points*	(7.37) (7.05)
*holding all other variables constant.	

(iii) Commodity Price risk

The Group's operating activities involve purchase and sale of Active Pharmaceutical Ingredients (API), whose perices are exposed to the risk of fluctuation over short periods of time. Commodity price risk exposure is evaluated and managed through procurment and other related operating policies. As of March 31, 2019 and March 31, 2018 the Company had not entered into any material derivative contracts to hedge exposure to fluctuations in commodity prices.

40. CAPITAL MANAGEMENT

For the purpose of the company's capital management, capital includes issued equity capital, share premium and all other equity reserves attributable to the equity holders of the Company. The primary objective of the Company's capital management is to maximise the shareholder value.

The company manages its capital structure and makes adjustments in light of changes in economic conditions and the requirements of the financial covenants. To maintain or adjust the capital structure, the company may adjust the dividend payment to shareholders, return capital to shareholders or issue new shares. The company monitors capital using a gearing ratio, which is net debt divided by total capital plus net debt. The company includes within debt, interest bearing loans and borrowings, trade and other payables, less cash and cash equivalents.

		(₹ in Lakhs)
Particulars	March 31, 2019	March 31, 2018
Borrowings	8,180.29	7,999.94
Trade payables	3,504.01	3,055.14
Other Financial Liabilities	3,603.26	2,285.15
Less: cash and cash equivalents	(175.47)	(449.34)
Less: Other Bank Balance	(169.61)	(242.12)
Net Debt	14,942.48	12,648.77
Equity Share capital	918.09	918.09
Other Equity	14,889.18	15,966.19
Total Capital	15,807.27	16,884.28
Capital and net debt	30,749.75	29,533.05
Gearing ratio	48.59	42.83



41. ASSETS GIVEN AS COLLATERAL SECURITY AGAINST BORROWINGS

The carrying amount of assets given as collateral security for current and non current borrowings are:				
Particulars	March 31, 2019	March 31, 2018		
CURRENT ASSETS				
Trade Receivables	7,290.73	6,862.74		
Inventories	5,363.49	4,957.53		
Total current assets	12,654.22	11,820.27		
NON CURRENT ASSETS				
Property, plant and equipment	12,176.17	12,404.17		
Total non current assets	12,176.17	12,404.17		

42. DETAILS OF DUES TO MICRO AND SMALL ENTERPRISES AS DEFINED UNDER MICRO, SMALL AND MEDIUM ENTERPRISES DEVELOPMENT ACT. 2006 (MSMED ACT. 2006)

ACT, 2006 (MSMED ACT, 2006)		(₹ in Lakhs)
Particulars	March 31, 2019	March 31, 2018
Principal amount due to suppliers under MSMED Act, 2006*	28.98	122.69
Interest accrued and due to suppliers under MSMED Act, on the above amount	-	-
Payment made to suppliers (other than interest) beyond the appointed day,	-	-
during the year		
Interest paid to suppliers under MSMED Act, (other than Section 16)	-	-
Interest paid to suppliers under MSMED Act, (Section 16)	-	-
Interest due and payable to suppliers under MSMED Act, for payment already	-	-
made		
Interest accrued and remaining unpaid at the end of the year to suppliers under	-	-
MSMED Act, 2006		

*Amount includes due and unpaid of INR 28.98 Lakhs (March 31, 2018: INR 122.69 Lakhs)

The information has been given in respect of such vendors to the extent they could be identified as "Micro and Small" enterprises on the basis of information available with the Company.

43. DEFERRAL/CAPITALISATION OF EXCHANGE DIFFERENCES

The Ministry of Corporate Affairs (MCA) has issued the amendment dated December 29, 2011 to AS 11 "The Effects of Changes in Foreign Exchange Rates", to allow companies deferral/capitalization of exchange differences arising on long-term foreign currency monetary items. In accordance with the amendment/earlier amendment to AS 11, the Company has capitalised exchange loss, 'arising on long-term foreign currency loan to the cost of plant and equipments.

Accordingly foreign exchange gain/(loss) adjusted against:		(₹ in Lakhs)
Particulars	March 31, 2019	March 31, 2018
Cost of the assets / Capital work in progress	71.59	4.46
Amortised in the current year	24.80	14.50

44. DISCLOSURES REQUIRED UNDER SECTION 186(4) OF THE COMPANIES ACT, 2013

Name of the Party	Nature	Purpose	March 31, 2019	March 31, 2018
Long Island Nutritionals Private Limited -	Corporate	Borrowings	250.00	250.00
Associate	Guarantee			



45. STANDARDS ISSUED BUT NOT YET EFFECTIVE

The amendment to standard issued up to the date of issuance of the Company's financial statements, but not yet effective as of the date of the Company's financial statements is disclosed below. The Company intends to adopt the amendment to standard when it becomes effective.

Amendment to Ind AS 12, Income taxes:

On March 30, 2019, the Ministry of Corporate Affairs issued amendments to the guidance in Ind AS 12, Income Taxes, in connection with accounting for dividend distribution taxes.

The amendment clarifies that an entity shall recognize the income tax consequences of dividends in profit or loss, other comprehensive income or equity according to where the entity originally recognized those past transactions or events.

Effective date for application of this amendment is annual period beginning on or after April 1, 2019. The Company is currently evaluating the effect of this amendment on the standalone financial statements.

Ind AS 12, Appendix C, Uncertainty over Income Tax Treatments:

On March 30, 2019, the Ministry of Corporate Affairs has notified Ind AS 12, Appendix C, Uncertainty over Income Tax Treatments which is to be applied while performing the determination of taxable profit (or loss), tax bases, unused tax losses, unused tax credits and tax rates, when there is uncertainty over income tax treatments under Ind AS 12. According to the appendix, companies need to determine the probability of the relevant tax authority accepting each tax treatment, or group of tax treatments, that the companies have used or plan to use in their income tax filing which has to be considered to compute the most likely amount or the expected value of the tax treatment when determining taxable profit (tax loss), tax bases, unused tax losses, unused tax credits and tax rates.

The standard permits two possible methods of transition:

- Full retrospective approach Under this approach, Appendix C will be applied retrospectively to each prior reporting period presented in accordance with Ind AS 8, Accounting Policies, Changes in Accounting Estimates and Errors, without using hindsight, and
- Retrospectively with cumulative effect of initially applying Appendix C recognized by adjusting equity on initial application, without adjusting comparatives.

The effective date for adoption of Ind AS 12 Appendix C is annual periods beginning on or after April 1, 2019. The Company will adopt the standard on April 1, 2019 and has decided to adjust the cumulative effect in equity on the date of initial application i.e. April 1, 2019 without adjusting comparatives.

The effect on adoption of Ind AS 12 Appendix C would be insignificant in the standalone financial statements.

Amendment to Ind AS 19, plan amendment, curtailment or settlement:

On March 30, 2019, the Ministry of Corporate Affairs issued amendments to Ind AS 19, Employee Benefits, in connection with accounting for plan amendments, curtailments and settlements.



The amendments require an entity:

- To use updated assumptions to determine current service cost and net interest for the remainder of the period after a plan amendment, curtailment or settlement; and
- To recognize in profit or loss as part of past service cost, or a gain or loss on settlement, any reduction in a surplus, even if that surplus was not previously recognized because of the impact of the asset ceiling.

Effective date for application of this amendment is annual period beginning on or after April 1, 2019. The Company does not have any impact on account of this amendment

Ind AS 116, Leases:

On March 30, 2019, the Ministry of Corporate Affairs has notified Ind AS 116, Leases. Ind AS116 will replace the existing leases standard, Ind AS 17, Leases, and related interpretations. The standard sets out the principles for the recognition, measurement, presentation and disclosure of leases for both parties to a contract i.e., the lessee and the lessor. Ind AS 116 introduces a single lessee accounting model and requires the lessee to recognize assetsand liabilities for all leases with a term of more than twelve months, unless the underlying asset is of low value. Currently, operating lease expenses are charged to the Statement of Profitand Loss. The standard also contains enhanced disclosurerequirements for lessees. Ind AS 116 substantially carriesforward the lessor accounting requirements in Ind AS 17. The effective date for the adoption of Ind AS 116 is annual periods beginning on or after April 1, 2019. The standard permits two possible methods of transition:

- Full retrospective Retrospectively to each prior period presented applying Ind AS 8, Accounting Policies, Changes in Accounting Estimates and Errors
- Modified retrospective Retrospectively, with the cumulative effect of initially applying the standard recognized at the date of initial application

Under modified retrospective approach, the lessee records the lease liability as the present value of the remaining lease payments, discounted at the incremental borrowing rate and the right of use asset either as:

• Its carrying amount as if the standard had been applied since the commencement date, but discounted at the lessee's incremental borrowing rate at the date of initial application, or

An amount equal to the lease liability, adjusted by the amount of any prepaid or accrued lease payments related to that lease recognized under Ind AS 17 immediately before the date of initial application.

Significant Accounting Policies and Notes Forming Part of the Financial Statements. 1 to 45

As per our report of even date attached

For R. P. Sardar & Co. Chartered Accountants Firm Registration No: 109273W

Raju P. Sardar Proprietor

Proprietor Membership No: 037845

Place: Mumbai Date: May 28, 2019 For and on behalf of the Board

Sangameshwar Iyer Company Sectretary (Membership No.: ACS 6818)

Tushar J. Dalal Chief Financial Officer Hoshang Sinor Chairman (DIN: 00074905)

Dr. Sachin Patel Managing Director & CEO (DIN: 00033353)



Independent Auditor's Report

To the Members of Themis Medicare Limited

Report on the Standalone Ind AS Financial Statements

Opinion

We have audited the accompanying standalone financial statements of Themis Medicare Limited (the "Company"), which comprise the Balance Sheet as at March 31, 2019, and the Statement of Profit and Loss (including Other Comprehensive Income), the Statement of Changes in Equity and the Statement of Cash Flow for the year then ended, and a summary of significant accounting policies and other explanatory information. In our opinion and to the best of our information and according to the explanations given to us, the aforesaid standalone financial statements give the information required by the Companies Act, 2013 (the "Act") in the manner so required and give a true and fair view in conformity with the Indian Accounting Standards prescribed under section 133 of the Act read with the Companies (Indian Accounting Standards) Rules, 2015, as amended, ("Ind AS") and other accounting principles generally accepted in India, of the state of affairs of the Company as at March 31, 2019, and its profit, total comprehensive income, the changes in equity and its cash flows for the year ended on that date.

Basis for Opinion

We conducted our audit of the standalone financial statements in accordance with the Standards on Auditing specified under section 143(10) of the Act (SAs). Our responsibilities under those Standards are further described in the Auditor's Responsibility for the Audit of the Standalone Financial Statements section of our report. We are independent of the Company in accordance with the Code of Ethics issued by the Institute of Chartered Accountants of India (ICAI) together with the ethical requirements that are relevant to our audit of the standalone financial statements under the provisions of the Act and the Rules made thereunder, and we have fulfilled our other ethical responsibilities in accordance with these requirements and the ICAI's Code of Ethics. We believe that the audit evidence obtained by us is sufficient and appropriate to provide a basis for our audit opinion on the standalone financial statements.

Key Audit Matters

Key audit matters are those matters that, in our professional judgement, were of most significance in our audit of the standalone financial statements of the current period. These matters were addressed in the context of our audit of the standalone financial statements as a whole, and in forming our opinion thereon, and we do not provide a separate opinion on these matters. We have determined the matters described below to be the key audit matters to be communicated in our report.

Key Audit Matters	How was the matter addressed in our Audit
Revenue Recognition:	Our Audit Procedure Included:
Revenue from sale of goods is recognised when control of the	We performed substantive testing by selecting
products being sold is transferred to the customer and when there	samples of revenue transactions recorded during
are no longer any unfulfilled obligations. The performance obligations	
in the contracts are fulfilled at the time of dispatch, delivery or upon	
formal customer acceptance depending on customer terms.	documents.
Revenue is measured at the fair value of the consideration received	
or receivable, after deduction of any trade discounts, volume rebates	contracts to identify terms and conditions relating
and any taxes or duties collected on behalf of the government such	- · · · ·
as goods and services tax, etc.	the Company's revenue recognition policies with
The company recognises revenue when the amount of revenue can	
be reliably measured, it is probable that future economic benefits	accounting standards.
will flow to the entity and specific criteria have been met for each	
of the company's activities as described below. The company bases	
its estimates on historical results, taking into consideration the	
type of customer, the type of transaction and the specifics of each	with applicable accounting standards.
arrangement.	



Information Other than the Financial Statements and Auditor's Report Thereon

- The Company's Board of Directors is responsible for the other information. The other information comprises the information included in the Board's Report including Annexures to Board's Report, Management Discussion and Analysis Report and Business Responsibility Report, but does not include the consolidated financial statements, standalone financial statements and our auditor's report thereon.
- Our opinion on the standalone financial statements does not cover the other information and we do not express any form of assurance conclusion thereon.

In connection with our audit of the standalone financial statements, our responsibility is to read the other information and, in doing so, consider whether the other information is materially inconsistent with the standalone financial statements or our knowledge obtained during the course of our audit or otherwise appears to be materially misstated.

• If, based on the work we have performed, we conclude that there is a material misstatement of this other information, we are required to report that fact. We have nothing to report in this regard.

Management's Responsibility for the Standalone Financial Statements

The Company's Board of Directors is responsible for the matters stated in section 134(5) of the Act with respect to the preparation of these standalone financial statements that give a true and fair view of the financial position, financial performance including other comprehensive income, changes in equity and cash flows of the Company in accordance with the Ind AS and other accounting principles generally accepted in India. This responsibility also includes maintenance of adequate accounting records in accordance with the provisions of the Act for safeguarding the assets of the Company and for preventing and detecting frauds and other irregularities; selection and application of appropriate accounting policies; making judgements and estimates that are reasonable and prudent; and design, implementation and maintenance of adequate internal financial controls, that were operating effectively for ensuring the accuracy and completeness of the accounting records, relevant to the preparation and presentation of the standalone financial statement that give a true and fair view and are free from material misstatement, whether due to fraud or error. In preparing the standalone financial statements, management is responsible for assessing the Company's ability to continue as a going concern, disclosing, as applicable, matters related to going concern and using the going concern basis of accounting unless management either intends to liquidate the Company or to cease operations, or has no realistic alternative but to do so. Those Board of Directors are also responsible for overseeing the Company's financial reporting process.

Auditor's Responsibility for the Audit of the Standalone Financial Statements

Our objectives are to obtain reasonable assurance about whether the standalone financial statements as a whole are free from material misstatement, whether due to fraud or error, and to issue an auditor's report that includes our opinion. Reasonable assurance is a high level of assurance, but is not a guarantee that an audit conducted in accordance with SAs will always detect a material misstatement when it exists. Misstatements can arise from fraud or error and are considered material if, individually or in the aggregate, they could reasonably be expected to influence the economic decisions of users taken on the basis of these standalone financial statements. As part of an audit in accordance with SAs, we exercise professional judgement and maintain professional skepticism throughout the audit. We also:

- Identify and assess the risks of material misstatement of the standalone financial statements, whether due to fraud or error, design and perform audit procedures responsive to those risks, and obtain audit evidence that is sufficient and appropriate to provide a basis for our opinion. The risk of not detecting a material misstatement resulting from fraud is higher than for one resulting from error, as fraud may involve collusion, forgery, intentional omissions, misrepresentations, or the override of internal control.
- Obtain an understanding of internal financial control relevant to the audit in order to design audit procedures that are appropriate in the circumstances. Under section 143(3)(i) of the Act, we are also responsible for expressing our opinion on whether the Company has adequate internal financial controls system in place and the operating effectiveness of such controls.
- Evaluate the appropriateness of accounting policies used and the reasonableness of accounting estimates and related disclosures made by the management.



- Conclude on the appropriateness of management's use of the going concern basis of accounting and, based on the audit evidence obtained, whether a material uncertainty exists related to events or conditions that may cast significant doubt on the Company's ability to continue as a going concern. If we conclude that, a material uncertainty exists, we are required to draw attention in our auditor's report to the related disclosures in the standalone financial statements or if such disclosures are inadequate to modify our opinion. Our conclusions are based on the audit evidence obtained up to the date of our auditor's report. However, future events or conditions may cause the Company to cease to continue as a going concern.
- Evaluate the overall presentation, structure and content of the standalone financial statements, including the disclosures, and whether the standalone financial statements represent the underlying transactions and events in a manner that achieves fair presentation. Materiality is the magnitude of misstatements in the standalone financial statements that, individually or in aggregate, makes it probable that the economic decisions of a reasonably knowledgeable user of the standalone financial statements may be influenced. We consider quantitative materiality and qualitative factors in (i) planning the scope of our audit work and in evaluating the results of our work; and (ii) to evaluate the effect of any identified misstatements in the standalone financial statements. We communicate with those charged with governance regarding, among other matters, the planned scope and timing of the audit and significant audit findings, including any significant deficiencies in internal control that we identify during our audit. We also provide those charged with governance with a statement that we have complied with relevant ethical requirements regarding independence, and to communicate with them all relationships and other matters that may reasonably be thought to bear on our independence, and where applicable, related safeguards. From the matters communicated with those charged with governance, we determine those matters that were of most significance in the audit of the standalone financial statements of the current period and are therefore the key audit matters. We describe these matters in our auditor's report unless law or regulation precludes public disclosure about the matter or when, in extremely rare circumstances, we determine that a matter should not be communicated in our report because the adverse consequences of doing so would reasonably be expected to outweigh the public interest benefits of such communication.

Report on Other Legal and Regulatory Requirements

- 1. As required by Section 143(3) of the Act, based on our audit we report that:
 - a) We have sought and obtained all the information and explanations which to the best of our knowledge and belief were necessary for the purposes of our audit.
 - b) In our opinion, proper books of account as required by law have been kept by the Company so far as it appears from our examination of those books.
 - c) The Balance Sheet, the Statement of Profit and Loss including Other Comprehensive Income, the Statement of Changes in Equity and the Statement of Cash Flow dealt with by this Report are in agreement with the relevant books of account.
 - d) In our opinion, the aforesaid standalone financial statements comply with the Ind AS specified under Section 133 of the Act.
 - e) On the basis of the written representations received from the directors as on March 31, 2019 taken on record by the Board of Directors, none of the directors are disqualified as on March 31, 2019 from being appointed as a director in terms of Section 164(2) of the Act.
 - f) With respect to the adequacy of the internal financial controls over financial reporting of the Company and the operating effectiveness of such controls, refer to our separate Report in "Annexure A". Our report expresses an unmodified opinion on the adequacy and operating effectiveness of the Company's internal financial controls over financial reporting.
 - g) With respect to the other matters to be included in the Auditor's Report in accordance with the requirements of section 197(16) of the Act, as amended. In our opinion and to the best of our information and according to the explanations given to us, the remuneration paid by the Company to its directors during the year is in accordance with the provisions of section 197 of the Act.



- h) With respect to the other matters to be included in the Auditor's Report in accordance with Rule 11 of the Companies (Audit and Auditors) Rules, 2014, as amended in our opinion and to the best of our information and according to the explanations given to us:
 - i. The Company has disclosed the impact of pending litigations on its financial position in its standalone financial statements.
 - ii. The Company has made provision, as required under the applicable law or accounting standards, for material foreseeable losses on long-term contracts including derivative contracts.
 - iii. There has been no delay in transferring amounts, required to be transferred, to the Investor Education and Protection Fund by the Company.
- 2. As required by the Companies (Auditor's Report) Order, 2016 (the "Order") issued by the Central Government in terms of Section 143(11) of the Act, we give in "Annexure B" a statement on the matters specified in paragraphs 3 and 4 of the Order.

For R. P. Sardar & Co. Chartered accountants (Firm's Registration No.-109273W)

Place: Mumbai Date: 28th May, 2019 Raju P. Sardar (Proprietor) (Membership No. 037845)



Annexure "A" to the Independent Auditor's Report

(Referred to in paragraph 1(f) under 'Report on Other Legal and Regulatory Requirements' section of our report of even date)

Report on the Internal Financial Controls Over Financial Reporting under Clause (i) of Sub-section 3 of Section 143 of the Companies Act, 2013 ("the Act")

We have audited the internal financial controls over financial reporting of **THEMIS MEDICARE LIMITED**, ("the Company") as of 31stMarch, 2019 in conjunction with our audit of the standalone Ind AS financial statements of the Company for the year ended on that date.

Management's Responsibility for Internal Financial Controls

The Company's management is responsible for establishing and maintaining internal financial controls based on the internal control over financial reporting criteria established by the Company considering the essential components of internal control stated in the Guidance Note on Audit of Internal Financial Controls Over Financial Reporting issued by The Institute of Chartered Accountants of India. These responsibilities include the design, implementation and maintenance of adequate internal financial controls that were operating effectively for ensuring the orderly and efficient conduct of its business, including adherence to company's policies, the safeguarding of its assets, the prevention and detection of frauds and errors, the accuracy and completeness of the accounting records, and the timely preparation of reliable financial information, as required under the Companies Act, 2013.

Auditor's Responsibility

Our responsibility is to express an opinion on the Company's internal financial controls over financial reporting based on our audit. We conducted our audit in accordance with the Guidance Note on Audit of Internal Financial Controls Over Financial Reporting (the "Guidance Note") issued by The Institute of Chartered Accountants of India and The Standards on Auditing prescribed under Section 143(10) of the Companies Act, 2013, to the extent applicable to an audit of internal financial controls. Those Standards and the Guidance Note require that we comply with ethical requirements and plan and perform the audit to obtain reasonable assurance about whether adequate internal financial controls over financial reporting was established and maintained and if such controls operated effectively in all material respects.

Our audit involves performing procedures to obtain audit evidence about the adequacy of the internal financial controls system over financial reporting and their operating effectiveness. Our audit of internal financial controls over financial reporting included obtaining an understanding of internal financial controls over financial reporting, assessing the risk that a material weakness exists, and testing an devaluating the design and operating effectiveness of internal control based on the assessed risk. The procedures selected depend on the auditor's judgement, including the assessment of the risks of material misstatement of the financial statements, whether due to fraud or error. We believe that the audit evidence we have obtained is sufficient and appropriate to provide a basis for our audit opinion on the Company's internal financial controls system over financial reporting.





Meaning of Internal Financial Controls Over Financial Reporting

A company's internal financial control over financial reporting is a process designed to provide reasonable assurance regarding the reliability of financial reporting and the preparation of financial statements for external purposes in accordance with generally accepted accounting principles. A company's internal financial control over financial reporting includes those policies and procedures that (1) pertain to the maintenance of records that, in reasonable detail, accurately and fairly reflect the transactions and dispositions of the assets of the company; (2) provide reasonable assurance that transactions are recorded as necessary to permit preparation of financial statements in accordance with generally accepted accounting principles, and that receipts and expenditures of the company are being made only in accordance with authorisations of management and directors of the company; and (3) provide reasonable assurance regarding prevention or timely detection of unauthorised acquisition, use, or disposition of the company's assets that could have a material effect on the financial statements.

Inherent Limitations of Internal Financial Controls Over Financial Reporting

Because of the inherent limitations of internal financial controls over financial reporting, including the possibility of collusion or improper management override of controls, material misstatements due to error or fraud may occur and not be detected. Also, projections of any evaluation of the internal financial controls over financial reporting to future periods are subject to the risk that the internal financial control over financial reporting may become inadequate because of changes in conditions, or that the degree of compliance with the policies or procedures may deteriorate.

Opinion

In our opinion, to the best of our information and according to the explanations given to us the Company has, in all material respects, an adequate internal financial controls system over financial reporting and such internal financial controls system over financial reporting were operating effectively as at 31st March, 2019, based on the internal control over financial reporting criteria established by the respective Company considering the essential components of internal control stated in the Guidance Note on Audit of Internal Financial Controls Over Financial Reporting issued by the Institute of Chartered Accountants of India.

For R. P. Sardar & Co. Chartered accountants (Firm's Registration No.-109273W)

Place: Mumbai Date: 28th May, 2019 Raju P. Sardar (Proprietor) (Membership No. 037845)



ANNEXURE "B"

TO THE INDEPENDENT AUDITOR'S REPORT

(Referred to in paragraph 2 under "Report on Other Legal and Regulatory Requirements" section of our report of even date)

- (i) (a) The Company has maintained proper records showing full particulars, including quantitative details and situation of fixed assets.
 - (b) The Company has a program of verification of fixed assets to cover all the items in a phased manner over a period of three years which, in our opinion, is reasonable having regard to the size of the Company and the nature of its assets. Pursuant to the program, certain fixed assets were physically verified by the Management during the year. According to the information and explanations given to us, no material discrepancies were noticed on such verification.
 - (c) According to the information and explanations given to us and the records examined by us and based on the examination of conveyance deed and other relevant documents provided to us, we report that, the title deeds, comprising all the immovable properties of land and buildings which are freehold, are held in the name of the Company as at the balance sheet date, except the following:-

Particulars of the land	Carrying amount as at the	Remarks (for exception)
and building	balance sheet date at cost	
Office Premises –	Rs. 91,00,000/-	The title deeds are in the name of Indo French Timestar
Mumbai Admeasuring		Company Ltd., erstwhile Company from which asset
about 13770 sq. ft.		purchased in earlier year.
Training Centre Premises	Rs. 1,06,35,000/-	The title deeds are in the name of Indo French Timestar
– Mumbai Admeasuring		Company Ltd., erstwhile Company from which asset
about 3000 sq. ft.		purchased in earlier year.

In respect of immovable properties of land that have been taken on lease and disclosed as fixed asset in the financial statements, the lease agreements are in the name of the Company, where the Company is the lessee in the agreement.

- (ii) As explained to us, inventories were physically verified during the year by the management at reasonable intervals and no material discrepancies were noticed on physical verification.
- (iii) (a) The Company has granted loan to a party covered in the register maintained under Section 189 of the Companies Act, 2013. In our opinion and according to the information and explanation provided to us, the terms and conditions of the grant of such loan are prima facie not prejudicial to the Company's interest.
 - (b) The schedule of repayment of principal and payment of interest has been stipulated for the loan granted and the repayment / receipt is regular.
 - (c) The Principal and interest are not overdue in respect of loans granted to Company, firms or other parties listed in the register maintained under section 189 of the Companies Act, 2013 which are overdue for more than ninety days.
- (iv) In our opinion and according to the information and explanations given to us, the Company has complied with the provisions of Sections 185 and 186 of the Companies Act, 2013 in respect of grant of loans, providing guarantees and securities, as applicable. The provisions of section 186 of the Act in respect of Investments have been complied with by the Company.
- (v) According to the information and explanations given to us, the Company has not accepted any deposits and hence reporting under clause (V) of the Order is not applicable.
- (vi) The maintenance of cost records has been specified by the Central Government under Section 148(1) of the Companies Act, 2013. We have broadly reviewed the cost records maintained by the Company pursuant to the Companies (Cost Records and Audit) Rules, 2014, as amended, prescribed by the Central Government under sub-section (1) of Section 148 of the Companies Act, 2013, and are of the opinion that, prima facie, the prescribed cost records have been made and maintained. We have, however, not made a detailed examination of the cost records with a view to determine whether they are accurate or complete.



(vii)According to the information and explanations given to us, in respect of statutory dues:

- (a) The Company has generally been regular in depositing undisputed statutory dues, including Provident Fund, Income-tax, Sales Tax, Service Tax, Customs Duty, Excise Duty, Value added Tax, Goods and Services Tax, cess and other material statutory dues applicable to it, to the appropriate authorities.
- (b) According to the information and explanations given to us and based on the records of the company examined by us, the particulars of dues of Sales Tax & Income Tax as at 31st March, 2019 which have not been deposited on account of a dispute are as follows :-

Nature of the Statute	Nature of Dues	Rs. In Lacs	Period to which it relates	Forum where dispute is pending
Sales Tax Act/	Sales Tax /	17.60	Various demands for 1987–88 to	Various appellate stages in
VAT Act	VAT		1995-96, 1998-99 and 2011-12.	Sales Tax Dept.
Income Tax Act	Penalty	29.47	Assessment Year 2009-10	CIT Appeals, (Valsad)

- (viii) In our opinion and according to the information and explanations given to us, the Company has not defaulted in the repayment of loans or borrowings to banks. The Company has not borrowed any money from financial institutions and government. The Company has not issued any debentures.
- (ix) In our opinion and according to the information and explanation given to us, the Company did not raise moneys by way of initial public offer or further public offer (including debt instruments) or Term Loans and hence reporting under clause (ix) of the CARO 2016 Order is not applicable.
- (x) To the best of our knowledge and according to the information and explanations given to us, no fraud by the Company and no fraud on the Company by its officers or employees has been noticed or reported during the year.
- (xi) In our opinion and according to the information and explanations given to us, the Company has paid / provided managerial remuneration in accordance with the requisite approvals mandated by the provisions of Section 197 read with Schedule V to the Companies Act, 2013.
- (xii) The Company is not a Nidhi Company and hence reporting under clause (xii) of the CARO 2016 Order is not applicable.
- (xiii)In our opinion and according to the information and explanations given to us, the Company is in compliance with Sections 177 and 188 of the Companies Act 2013, where applicable, for all transactions with the related parties and the details of related party transactions have been disclosed in the standalone financial statements etc. as required by the applicable accounting standards.
- (xiv) During the year, the Company has not made any preferential allotment or private placement of shares or fully or partly convertible debentures and hence reporting under clause (xiv) of CARO 2016 is not applicable to the Company.
- (xv)In our opinion and according to the information and explanations given to us, during the year, the Company has not entered into any non-cash transactions with its directors, or directors of its holding, Joint Venture Company or persons connected with them and hence provisions of Section 192 of the Companies Act, 2013 are not applicable.
- (xvi) The Company is not required to be registered under Section 45-IA of the Reserve Bank of India Act, 1934.

For R. P. Sardar & Co. Chartered accountants (Firm's Registration No.-109273W)

Place: Mumbai Date: 28th May, 2019 Raju P. Sardar (Proprietor) (Membership No. 037845)



Balance Sheet as at 31st March, 2019

				(₹ in Lakhs)
Particulars		Notes	March 31, 2019	March 31, 2018
ASSETS				
Non-Current Assets			10 176 01	40,400,00
(a) Property, Plant and Equipment		4	12,176.04	12,402.88
(b) Capital Work-in-Progress		4	245.49	247.00
(c) Intangible Assets		5	164.40	186.24
(d) Financial Assets (i) Investments		6	1 102 40	1 101 11
(ii) Other Financial Assets		6	1,102.40 25.79	1,101.11 25.02
(e) Deferred Tax Asset (Net)		12	663.74	477.86
(f) Other Non-Current Assets		11	485.29	441.50
(i) other non current/issets			14,863.15	14,881.61
Current assets			_ ,,	,
(a) Inventories		7	5,335.27	4,957.53
(b) Financial Assets				
(i) Trade Receivables		8	7,326.09	6,862.74
(ii) Cash and Cash Equivalents		9	172.86	448.23
(iii) Bank Balances Other than (ii) above		10	169.61	242.12
(iv) Other Financial Assets		6	407.04	393.84
(c) Other Current Assets		11	1,659.42	1,457.30
_			15,070.29	14,361.76
Total			29,933.44	29,243.37
EQUITY AND LIABILITIES				
Equity (a) Equity Share capital		13	918.09	918.09
(b) Other Equity		13	13,415.61	14,684.92
(b) Other Equity		14	14,333.70	15,603.01
Liabilities			14,000,70	13,003.01
Non Current Liabilities				
(a) Financial Liabilities				
(i) Borrowings		15	935.10	1,149.72
(b) Provisions		19	_	-
		_	935.10	1,149.72
Current Liabilities				-
(a) Financial Liabilities				
(i) Borrowings		15	6,685.50	6,373.50
(ii) Trade Payables		17		
Total outstanding dues of Micro ent			28.98	122.69
Total outstanding dues of creditors	other than micro enterprises and		3,472.93	2,931.75
small enterprises				
(iii) Other Financial Liabilities		16	4,162.95	2,761.35
(b) Other Current Liabilities		18	207.50	211.73
(c) Provisions		19	106.78	89.62
Tatal			14,664.64	12,490.64
Total			29,933.44	29,243.37
Significant Accounting Policies and		1 to 43		
Notes Forming Part of the Financial States	nents			
As per our report of even date attached				
For R. P. Sardar & Co.	For and on behalf of the Board			
Chartered Accountants				
Firm Registration No: 109273W	Sangameshwar Iyer	н	oshang Sinor	
	Company Sectretary		hairman	
Raju P. Sardar	(Membership No.: ACS 6818)		DIN: 00074905)	
-		(1		
Proprietor				
Membership No: 037845	Tushar J. Dalal		r. Sachin Patel	
	Chief Financial Officer		lanaging Director	K CEO
Place: Mumbai		(C	DIN: 00033353)	
Date: May 28, 2019				
	130			



Statement of Profit and Loss for the year ended 31st March, 2019

31 st Warch, 2019				(₹ in Lakhs)
Particulars		Notes	2018-19	2017-18
REVENUE				
Revenue from operations (net)		20	18,410.82	21,170.67
Other income		21	269.22	303.53
Total Revenue (I)			18,680.04	21,474.20
EXPENSES				
Cost of materials consumed		22	4,923.25	5,326.79
Purchases of stock-in-trade		23	1,957.58	1,988.47
Changes in inventories of finished goods, work-i	n-process and Stock-in-Trade	24	(21.94)	(148.89)
Excise duty		25	-	220.34
Employee benefits expense Finance costs		25 26	4,564.42	4,461.76
Depreciation and amortization expense		26 27	1,182.08 797.72	1,186.68 740.93
Other expenses		27	6,730.27	6,758.45
Total Expenses (II)		20	20,133.38	20,534.53
Profit / (Loss) before exceptional items and tax	, (I_II)		(1,453.34)	939.67
Exceptional Items	((-)) <i>,</i>		(1,455.54)	
Profit / (Loss) before tax			(1,453.34)	939.67
Tax expense:				
Current tax			-	-
Deferred tax			(183.74)	10.18
Profit / (Loss) for the period			(1,269.60)	929.49
OTHER COMPREHENSIVE INCOME				
A. Other Comprehensive income not to be rec	lassified to profit and loss			
in subsequent periods:				
Remeasurement of gains (losses) on defined	benefit plans		(7.34)	(22.87)
Income tax effect			2.14	7.92
B. Other Comprehensive income to be reclass	ified to profit and loss in		-	-
subsequent periods:	wet of tou		(5.20)	(14.05)
Other Comprehensive income for the year, TOTAL COMPREHENSIVE INCOME FOR THE PER			(5.20) (1,274.80)	(14.95) 914.54
		20	(1,274.00)	514.54
Earnings per share for profit attributable to equiparties EDS	uity shareholders	30	(13.83)	10 12
Basic EPS Diluted EPS			(13.83)	10.12 10.10
Significant Accounting Policies and		1 to 43	(10.00)	
Notes Forming Part of the Financial Statements		1 (0 45		
As per our report of even date attached				
• •	r and on behalf of the Board			
Chartered Accountants				
	ngameshwar Iyer		oshang Sinor	
	mpany Sectretary embership No.: ACS 6818)		nairman IN: 00074905)	
Proprietor		(D		
•	shar J. Dalal	Dr	: Sachin Patel	
Chi	ief Financial Officer		anaging Director &	& CEO
Place: Mumbai		(D	IN: 00033353)	
Date: May 28, 2019				



Cash Flow Statement for the year ended 31st March 2019

	and for the year end			
				(₹ in Lakhs)
Particulars			2018-19	2017-18
CASH FLOWS FROM OPERATING ACTIVITI	ES:			
Profit before tax			(1,453.34)	939.67
Adjustments for:				
Depreciation and amortisation expense			797.72	740.93
Loss on sale of property, plant and equipn	nent		6.45	
Employee share-based payment expense			5.49	20.68
Changes in fair value of financial instrume	nts at fair value through profit or loss		1.20	8.24
Fair valuation of financial guarantee			(2.50)	(2.50)
Dividend and interest income classified as	investing cash flows		(175.35)	(207.08
Finance costs	-		1,182.08	1,186.68
Reversal of loss allowance on financial ass	ets		88.37	(48.31
Change in operating assets and liabilities	:			
(Increase)/Decrease in trade receivables			(551.72)	(1,989.76
(Increase)/Decrease in inventories			(377.74)	(113.44
Increase/(decrease) in trade payables			447.48	(108.90)
(Increase)/decrease in other financial asse	ets		(13.96)	(38.58
(Increase)/decrease in other assets			(224.01)	(10.66
Increase/(decrease) in provisions			9.82	(28.60
(Increase)/Decrease in Other bank balance	e		72.52	41.53
Increase/(decrease) in other financial liab			1,318.62	233.14
Increase/(decrease) in other current liabil			(4.23)	100.39
Cash generated from operations			1,126.90	723.43
Less: (Income taxes paid)/ refund received	d (Net)		(29.77)	64.62
Net cash inflow from operating activities			1,097.13	788.05
CASH FLOWS FROM INVESTING ACTIVITIE				
Payments for property, plant and equipme	ent		(561.84)	(958.63)
Proceeds from sale of investments (Payme			-	. 95.63
Proceeds from sale of property, plant and			7.85	647.87
Dividends received	• •		150.92	157.24
Interest received			24.43	50.63
Net cash outflow from investing activities	S		(378.64)	(7.26
CASH FLOWS FROM FINANCING ACTIVITI				•
Proceeds from issues of equity shares			-	510.14
Proceeds from current borrowings (Net)			312.00	1,028.09
Repayment of non Current borrowings			(264.23)	(1,341.79
Money received against ESOP/share warra	ants		0.00	0.00
Interest paid			(1,041.63)	(1,107.19
Net cash inflow (outflow) from financing	activities		(993.86)	(910.75
Net increase (decrease) in cash and cash e			(275.37)	(129.96
Cash and Cash Equivalents at the beginnir			448.23	578.19
Cash and Cash Equivalents at end of the			172.86	448.23
Reconciliation of cash and cash equivaler				
Cash and cash equivalents as per above co				
Balances with banks on current accounts			165.16	441.55
Cash on hand			7.70	6.68
Balances as per statement of cash flows		_	172.86	448.23
Significant Accounting Policies and		1 to 43		
Notes Forming Part of the Financial S	tatements			
As per our report of even date attach				
For R. P. Sardar & Co.	For and on behalf of the Boa	rd		
Chartered Accountants		u		
	Composition and the set		ahawa Ciwaw	
Firm Registration No: 109273W	Sangameshwar lyer		shang Sinor	
	Company Sectretary	Cha	airman	

Raju P. Sardar

Proprietor Membership No: 037845

Place: Mumbai Date: May 28, 2019 Sangameshwar Iyer Company Sectretary (Membership No.: ACS 6818)

Tushar J. Dalal Chief Financial Officer Hoshang Sinor Chairman (DIN: 00074905)

Dr. Sachin Patel Managing Director & CEO (DIN: 00033353) Statement of Changes in Equity for the year ended 31st March, 2019

A EQUITY SHARE CAPITAL

			(룬 in Lakhs)
Particulars	Balance at the	Changes in Equity share	Balance at the end of
Bey	Beginning of the year	Beginning of the year capital during the year	the year
March 31, 2018			
Numbers	9,039,433	141,509	9,180,942
Amount	903.94	14.15	918.09
March 31, 2019			
Numbers	9,180,942	I	9,180,942
Amount	918.09	'	918.09

B OTHER EQUITY

,								
		Res	Reserves and Surplus	Surplus				(₹ in Lakhs)
Particulars	Capital	Securities	General	Securities General Share Based	Retained	Property, Plant	Money Received	Total
	Reserve	Premium	Reserve	Payment	Earnings	and Equipment	against share	
				Reserve		Reserve	warrants	
As at April 1, 2017	30.00	2,829.44	6,733.76	47.78	(160.80)	3,617.28	156.25	13,253.71
Profit for the period	•	•	•	•	929.49	•	•	929.49
Other comprehensive income	'	'	•	•	(14.95)	•	•	(14.95)
Total comprehensive income for the year	30.00	2,829.44	6,733.76	47.78	753.74	3,617.28	156.25	14,168.25
Issue of equity shares	'	652.24	'	•	'	•	•	652.24
Share based payment expense	'	'		6.40	14.28	•	•	20.68
Money received against share warrants	'	'		•	•	•	(156.25)	(156.25)
Transfer from PPE Reserve to Retained Earnings	•	'	1	•	40.02	(40.02)	•	'
As at March 31, 2018	30.00	3,481.68	6,733.76	54.18	808.04	3,577.26	•	14,684.92
Profit for the period	1	1	1	•	(1,269.60)	•	•	(1,269.60)
Other comprehensive income	1	'	1	•	(5.20)	•	•	(5.20)
Total comprehensive income for the year	30.00	3,481.68	6,733.76	54.18	(466.76)	3,577.26	1	13,410.12
Issue of equity shares		I	'			•	•	•
Share based payments (Employee Stock Option)	•	•	•	5.49	'	•	•	5.49
Money Received against share warrants	'	'	'		'	•	1	'
Transfer from PPE Reserve to Retained Earnings	'	'	'	•	40.02	(40.02)	•	'
As at March 31, 2019	30.00	3,481.68	6,733.76	59.67	(426.74)	3,537.24		13,415.61

Significant Accounting Policies and Notes Forming Part of the Financial Statements

1 to 43

As per our report of even date attached

For R. P. Sardar & Co.	For and on behalf of the Board
Chartered Accountants	
Firm Registration No: 109273W	Sangameshwar Iyer
	Company Sectretary
Raju P. Sardar	(Membership No.: ACS 6818)
Proprietor	
Membership No: 037845	Tushar J. Dalal

Date: May 28, 2019 Place: Mumbai

Chairman (DIN: 00074905)

Hoshang Sinor

Chief Financial Officer

Managing Director & CEO (DIN: 00033353) Dr. Sachin Patel

2018 2019







1 Corporate Information

These statements comprise financial statements of Themis Medicare limited (CIN: L24110GJ1969PLC001590) ('the company') for the year ended March 31, 2019. The company is a public company domiciled in India and is incorporated on May 31, 1969 under the provisions of the Companies Act applicable in India. Its shares are listed on two recognised stock exchanges in India. The registered office of the company is located at Plot No 69A, G.I.D.C Industrial Estate, Vapi district Valsad, Gujarat -396 195.

The Company is principally engaged in the activities pertaining to manufacturing of pharmaceutical products, especially in Formulation and API activity.

The financial statements were authorised for issue in accordance with a resolution of the directors on May 28, 2019.

2 Significant Accounting Policies

2.1 Basis of preparation

The financial statements of the company have been prepared and presented in accordance with Indian Accounting Standards (Ind AS) notified under the Companies (Indian Accounting Standards) Rules, 2015 as amended by the Companies(Indian Accounting Standards)(Amendment) Rules, 2016 and the relevant provisions of the Companies Act, 2013 "(the Act)".

The financial statements have been prepared on a historical cost basis, except for the following assets and liabilities which have been measured at fair value or revalued amount:

- Certain financial assets and liabilities measured at fair value or at amortised cost depending on the classification(refer accounting policy regarding financial instruments),
- Employee defined benefit assets/(obligations) are recognised as the net total of the fair value of plan assets, plus actuarial losses, less actuarial gains and the present value of the defined benefit obligations, and
- Long term borrowings, except obligations under finance leases, are measured at amortised cost using the effective interest rate method.

Accounting policies have been consistently applied except where a newly issued accounting standard is initially adopted or a revision to an existing accounting standard requires a change in the accounting policy hitherto in use.

2.2 Summary of significant accounting policies

(a) Property, plant and equipment

Property, plant and equipment are stated at cost, net of accumulated depreciation and accumulated impairment losses, if any. Freehold land are stated at cost. The cost comprises purchase price, borrowing costs if capitalization criteria are met and directly attributable cost of bringing the asset to its working conditionfortheintendeduse. Any tradediscounts and rebates are deducted in arriving atthepurchase price.

Each part of an item of property, plant and equipment with a cost that is significant in relation to the total cost of the item is depreciated separately. When significant parts of plant and equipment are required to be replaced at intervals, the Company depreciates them separately based on their specific useful lives. Likewise, when a major inspection is performed, its cost is recognized in the carrying amount of the plant and equipment as a replacement if the recognition criteria are satisfied. All other repair and maintenance costs are recognized in profit or loss as incurred.

Subsequent expenditure related to an item of property, plant and equipment is added to its book value only if it increases the future benefits from its previously assessed standard of performance. All other



expenses on existing property, plant and equipment, including day-to-day repair and maintenance expenditure and cost of replacing parts, are charged to the statement of profit and loss for the period during which such expenses are incurred.

Borrowing costs directly attributable to acquisition of property, plant and equipment which take substantial period of time to get ready for its intended use are also included to the extent they relate to the period till such assets are ready to be put to use.

Advances paid towards the acquisition of property, plant and equipment outstanding at each balance sheet date is classified as capital advances under other non-current assets.

An item of property, plant and equipment and any significant part initially recognized is de-recognized upon disposal or when no future economic benefits are expected from its use or disposal. Any gain or loss arising on de-recognition of the asset (calculated as the difference between the net disposal proceeds and the carrying amount of the asset) is included in the statement of profit and loss when the Property, plant and equipment is de-recognized.

Expenditure directly relating to construction activity is capitalized. Indirect expenditure incurred during construction period is capitalized to the extent to which the expenditure is indirectly related to construction or is incidental thereto. Other indirect expenditure (including borrowing costs) incurred during the construction period which is neither related to the construction activity nor is incidental thereto is charged to the statement of profit and loss.

Costs of assets not ready for use at the balance sheet date are disclosed under capital work- in- progress.

Depreciation methods, estimated useful lives and residual value

Depreciation is calculated on straight line basis using the useful lives estimated by the management, which are equal to those prescribed under Schedule II to the Companies Act, 2013. If the management's estimate of the useful life of a item of property, plant and equipment at the time of acquisition or the remaining useful life on a subsequent review is shorter than the envisaged in the aforesaid schedule, depreciation is provided at a higher rate based on the management's estimate of the useful life.

The property, plant and equipment acquired under finance leases is depreciated over the asset's useful life or over the shorter of the asset's useful life and the lease term if there is no reasonable certainty that the company will obtain ownership at the end of the lease term. Leasehold land is amortised on a straight line basis over the balance period of lease.

The residual values are not more than 5% of the original cost of the asset.

The assets' residual values and useful lives are reviewed, and adjusted if appropriate, at the end of each reporting period. An asset's carrying amount is written down immediately to its recoverable amount if the asset's carrying amount is greater than its estimated recoverable amount.

(b) Intangible assets

Intangible assets that are acquired by the Company are measured initially at cost. After initial recognition, an intangible asset is carried at its cost less any accumulated amortization and accumulated impairment loss.

Subsequent expenditure is capitalized only when it increases the future economic benefits from the specific asset to which it relates. An intangible asset is derecognized on disposal or when no future economic benefits are expected from its use and disposal.



Losses arising from retirement and gains or losses arising from disposal of an intangible asset are measured as the difference between the net disposal proceeds and the carrying amount of the asset and are recognized in the statement of profit and loss.

Amortisation methods and periods

Intangible assets comprising of trade marks are amortized on a straight line basis over the useful life of ten years which is estimated by the management.

The estimated useful lives of intangible assets and the amortisation period are reviewed at the end of each financial year and the amortisation method is revised to reflect the changed pattern, if any.

(c) Research and development

Revenue expenditure pertaining to research is charged to the Statement of Profit and Loss. Development costs of products are also charged to the Statement of Profit and Loss in the year it is incurred, unless a product's technological feasibility has been established, in which case such expenditure is capitalised. These costs are charged to the respective heads in the Statement of Profit and Loss in the year it is incurred. The amount capitalised comprises of expenditure that can be directly attributed or allocated on a reasonable and consistent basis for creating, producing and making the asset ready for its intended use. Fixed assets utilised for research and development are capitalised and depreciated in accordance with the policies stated for Tangible Fixed Assets and Intangible Assets.

(d) Impairment of non financial assets

The Company assesses, at each reporting date, whether there is an indication that an asset may be impaired. If any indication exists, or when annual impairment testing for an asset is required, the Company estimates the asset's recoverable amount. An asset's recoverable amount is the higher of an asset's or cash-generating unit's (CGU) fair value less costs of disposal and its value in use. Recoverable amount is determined for an individual asset, unless the asset does not generate cash inflows that are largely independent of those from other assets or groups of assets. When the carrying amount of an asset or CGU exceeds its recoverable amount, the asset is considered impaired and is written down to its recoverable amount.

In assessing value in use, the estimated future cash flows are discounted to their present value using a pre-tax discount rate that reflects current market assessments of the time value of money and the risks specific to the asset. In determining fair value less costs of disposal, recent market transactions are taken into account. If no such transactions can be identified, an appropriate valuation model is used.

Impairment losses are recognized in the statement of profit and loss. After impairment, depreciation is provided on the revised carrying amount of the asset over its remaining useful life.

When there is indication that an impairment loss recognised for an asset in earlier accounting periods no longer exists or may have decreased, such reversal of impairment loss is recognised in the Statement of Profit and Loss, to the extent the amount was previously charged to the Statement of Profit and Loss.

(e) Foreign currency translation

(i) Functional and presentation currency

Items included in the financial statements of the entity are measured using the currency of the primary economic environment in which the entity operates ('the functional currency'). The financial statements are presented in Indian rupee (INR), which is entity's functional and presentation currency.



(ii) Transactions and balances

Foreign currency transactions are translated into the functional currency using the exchange rates at the dates of the transactions. Foreign exchange gains and losses resulting from the settlement of such transactions and from the translation of monetary assets and liabilities denominated in foreign currencies at year end exchange rates are recognised in statement of profit or loss.

Foreign exchange differences regarded as an adjustment to borrowing costs are presented in the statement of profit and loss, within finance costs. All other foreign exchange gains and losses are presented in the statement of profit and loss on a net basis within other gains/(losses).

(f) Financial Instruments

Financial assets and financial liabilities are recognised when a Company becomes a party to the contractual provisions of the instruments.

Initial Recognition

Financial assets and financial liabilities are initially measured at fair value. Transaction costs that are directly attributable to the acquisition or issue of financial assets and financial liabilities (other than financial assets and financial liabilities at fair value through profit or loss and ancillary costs related to borrowings) are added to or deducted from the fair value of the financial assets or financial liabilities, as appropriate, on initial recognition. Transaction costs directly attributable to the acquisition of financial assets or financial liabilities at fair value through profit or loss are recognised immediately in Statement of Profit and Loss.

Classification and Subsequent Measurement: Financial Assets

The Company classifies financial assets as subsequently measured at amortised cost, fair value through other comprehensive income "(FVOCI)" or fair value through profit or loss "(FVTPL)" on the basis of following:

the entity's business model for managing the financial assets and

the contractual cash flow characteristics of the financial asset.

(i) Amortised Cost

A financial asset shall be classified and measured at amortised cost if both of the following conditions are met:

- the financial asset is held within a business model whose objective is to hold financial assets in order to collect contractual cash flows and
- the contractual terms of the financial asset give rise on specified dates to cash flows that are solely payments of principal and interest on the principal amount outstanding.

(ii) Fair Value through other comprehensive income

A financial asset shall be classified and measured at fair value through OCI if both of the following conditions are met:

- the financial asset is held within a business model whose objective is achieved by both collecting contractual cash flows and selling financial assets and
- the contractual terms of the financial asset give rise on specified dates to cash flows that are solely payments of principal and interest on the principal amount outstanding.



(iii) Fair Value through Profit or Loss

A financial asset shall be classified and measured at fair value through profit or loss unless it is measured at amortised cost or at fair value through OCI.

All recognised financial assets are subsequently measured in their entirety at either amortised cost or fair value, depending on the classification of the financial assets.

Classification and Subsequent Measurement: Financial liabilities

Financial liabilities are classified as either financial liabilities at FVTPL or 'other financial liabilities'.

(i) Financial Liabilities at FVTPL

Financial liabilities are classified as at FVTPL when the financial liability is held for trading or are designated upon initial recognition as FVTPL. Gains or Losses on liabilities held for trading are recognised in the Statement of Profit and Loss.

(ii) Other Financial Liabilities:

Other financial liabilities (including borrowings and trade and other payables) are subsequently measured at amortised cost using the effective interest method.

The effective interest method is a method of calculating the amortised cost of a financial liability and of allocating interest expense over the relevant period. The effective interest rate is the rate that exactly discounts estimated future cash payments (including all fees and points paid or received that form an integral part of the effective interest rate, transaction costs and other premiums or discounts) through the expected life of the financial liability, or (where appropriate) a shorter period, to the net carrying amount on initial recognition.

Impairment of financial assets

Financial assets, other than those at FVTPL, are assessed for indicators of impairment at the end of each reporting period. The Company recognises a loss allowance for expected credit losses on financial asset. In case of trade receivables, the Company follows the simplified approach permitted by Ind AS 109 – Financial Instruments for recognition of impairment loss allowance. The application of simplified approach does not require the Company to track changes in credit risk. The Company calculates the expected credit losses on trade receivables using a provision matrix on the basis of its historical credit loss experience.

Derecognition of financial assets

The Company derecognises a financial asset when the contractual rights to the cash flows from the asset expire, or when it transfers the financial asset and substantially all the risks and rewards of ownership of the asset to another party. If the Company neither transfers nor retains substantially all the risks and rewards of ownership and continues to control the transferred asset, the Company recognises its retained interest in the asset and an associated liability for amounts it may have to pay. If the Company retains substantially all the risks and rewards of ownership of a transferred financial asset, the Company continues to recognise the financial asset and also recognises a collateralised borrowing for the proceeds received.

On derecognition of a financial asset in its entirety, the difference between the asset's carrying amount and the sum of the consideration received and receivable and the cumulative gain or loss that had been recognised in other comprehensive income and accumulated in equity is recognised in profit or loss if such gain or loss would have otherwise been recognised in profit or loss on disposal of that financial asset.



Derecognition of financial liabilities

A financial liability is derecognized when the obligation under the liability is discharged or cancelled or expires. When an existing financial liability is replaced by another from the same lender on substantially different terms, or the terms of an existing liability are substantially modified, such an exchange or modification is treated as the derecognition of the original liability and the recognition of a new liability. The difference in the respective carrying amounts is recognized in the statement of profit or loss.

Equity investment in subsidiaries, joint ventures and associates

Investment in subsidiaries, joint ventures and associates are carried at cost. Impairment recognized, if any, is reduced from the carrying value.

Offsetting of financial instruments

Financial assets and financial liabilities are offset and the net amount is reported in the balance sheet if there is a currently enforceable legal right to offset the recognised amounts and there is an intention to settle on a net basis, to realise the assets and settle the liabilities simultaneously.

Derivative financial instruments

Derivative financial instruments are initially recognised at fair value on the date on which a derivative contract is entered into and are subsequently re-measured at fair value. Derivatives are carried as financial assets when the fair value is positive and as financial liabilities when the fair value is negative.

(g) Financial liabilities and equity instruments

Classification as debt or equity

Debt and equity instruments issued by the Company are classified as either financial liabilities or as equity in accordance with the substance of the contractual arrangements and the definitions of a financial liability and an equity instrument.

Equity instruments

An equity instrument is any contract that evidences a residual interest in the assets of an entity after deducting all of its liabilities. Equity instruments issued by a Company are recognised at the proceeds received.

(h) Convertible financial instrument

Convertible instruments are separated into liability and equity components based on the terms of the contract.

On issuance of the convertible instruments, the fair value of the liability component is determined using a market rate for an equivalent non-convertible instrument. This amount is classified as a financial liability measured at amortised cost (net of transaction costs) until it is extinguished on conversion or redemption.

The remainder of the proceeds is allocated to the conversion option that is recognised and included in equity since conversion option meets Ind AS 32 criteria for fixed to fixed classification. Transaction costs are deducted from equity, net of associated income tax. The carrying amount of the conversion option is not remeasured in subsequent years.

Transaction costs are apportioned between the liability and equity components of the convertible instrument based on the allocation of proceeds to the liability and equity components when the instruments are initially recognised.



(i) Taxes

(i) Current income tax

Current income tax assets and liabilities are measured at the amount expected to be recovered from or paid to the taxation authorities. The tax rates and tax laws used to compute the amount are those that are enacted or substantively enacted, at the reporting date in the countries where the company operates and generates taxable income.

Current income tax relating to items recognised outside profit or loss is recognised outside profit or loss (either in other comprehensive income or in equity). Current tax items are recognised in correlation to the underlying transaction either in OCI or directly in equity. Management periodically evaluates positions taken in the tax returns with respect to situations in which applicable tax regulations are subject to interpretation and establishes provisions where appropriate.

(ii) Deferred tax

Deferred income tax is recognized using the balance sheet approach, deferred tax is recognized on temporary differences at the balance sheet date between the tax bases of assets and liabilities and their carrying amounts for financial reporting purposes, except when the deferred income tax arises from the initial recognition of goodwill or an asset or liability in a transaction that is not a business combination and affects neither accounting nor taxable profit or loss at the time of the transaction.

Deferred income tax assets are recognized for all deductible temporary differences, carry forward of unused tax credits and unused tax losses, to the extent that it is probable that taxable profit will be available against which the deductible temporary differences, and the carry forward of unused tax credits and unused tax losses can be utilized.

The carrying amount of deferred income tax assets is reviewed at each balance sheet date and reduced to the extent that it is no longer probable that sufficient taxable profit will be available to allow all or part of the deferred income tax asset to be utilized.

Deferred income tax assets and liabilities are measured at the tax rates that are expected to apply in the period when the asset is realized or the liability is settled, based on tax rates (and tax laws) that have been enacted or substantively enacted at the balance sheet date.

Deferred tax assets and deferred tax liabilities are offset if a legally enforceable right exists to set off current tax assets against current tax liabilities and the deferred taxes relate to the same taxable entity and the same taxation authority.

(iii) Minimum alternate Tax

MAT payable for a year is charged to the statement of profit and loss as current tax. The Company recognizes MAT credit available in the statement of profit and loss as deferred tax with a corresponding asset only to the extent that there is probability that the Company will pay normal income tax during the specified period, i.e., the period for which MAT credit is allowed to be carried forward. The said asset is shown as 'MAT Credit Entitlement' under Deferred Tax. The Company reviews the same at each reporting date and writes down the asset to the extent the Company does not have probable certainty that it will pay normal tax during the specified period.

(j) Inventories

Inventories are valued at the lower of cost and net realisable value.

Costs incurred in bringing each product to its present location and condition are accounted for as follows:



Raw materials: cost includes cost of purchase and other costs incurred in bringing the inventories to their present location and condition. Cost is determined on weighted average basis.

Finished goods and work in progress: cost includes cost of direct materials and labour and a proportion ofmanufacturing overheads based on the normal operating capacity, but excluding borrowing costs. Cost isdetermined on weighted average basis.

Traded goods: cost includes cost of purchase and other costs incurred in bringing the inventories to their present location and condition. Cost is determined on weighted average basis.

Net realisable value is the estimated selling price in the ordinary course of business, less estimated costs of completion and the estimated costs necessary to make the sale. The net realizable value of work-inprogress is determined with reference to the selling prices of related finished products. Raw materials and other supplies held for use in production of finished products are not written down below cost except in cases where material prices have declined and it is estimated that the cost of the finished products will exceed their net realizable value.

(k) Revenue recognition

Revenue is measured at the fair value of the consideration received or receivable. Amounts disclosed as revenue are inclusive of excise duty and net of returns, trade allowances, rebates, value added taxes and amounts collected on behalf of third parties. The company recognises revenue when the amount of revenue can be reliably measured, it is probable that future economic benefits will flow to the entity and specific criteria have been met for each of the company's activities as described below. The company bases its estimates on historical results, taking into consideration the type of customer, the type of transaction and the specifics of each arrangement.

Effective April 1, 2018, the Company adopted Ind AS 115, Revenue from Contracts with Customers, using the cumulative catch-up transition method, applied to contracts that werenot completed as of April 1, 2018. In accordance with the cumulative catch-up transition method, the comparatives have not been retrospectively adjusted

Revenue is recognized upon transfer of control of promised products or services to customers in an amount that reflects the consideration we expect to receive in exchange for those products or services.

Recognising revenue from major business activities

(i) Sale of goods

Revenue from the sale of goods is recognised when the significant risks and rewards of ownership of thegoods have passed to the buyer, usually on delivery of the goods. Revenue from the sale of goods is measured at the fair value of the consideration received or receivable, net of returns and allowances, trade discounts and volume rebates.

(ii) Interest income

For all debt instruments measured either at amortised cost or at fair value through other comprehensive income, interest income is recorded using the effective interest rate (EIR).

(iii) Dividend income

Revenue is recognised when the company's right to receive the payment is established, which is generally when shareholders approve the dividend.



(I) Employee benefits

(i) Short-term obligations

Liabilities for wages and salaries, including non-monetary benefits that are expected to be settled wholly within 12 months after the end of the period in which the employees render the related service are recognised in respect of employees' services up to the end of the reporting period and are measured at the amounts expected to be paid when the liabilities are settled. The liabilities are presented as current employee benefit obligations in the balance sheet.

(ii) Other long-term employee benefit obligations

The liabilities for earned leave and sick leave are not expected to be settled wholly within 12 months after the end of the period in which the employees render the related service. They are therefore measured as the present value of expected future payments to be made in respect of services provided by employees up to the end of the reporting period using the projected unit credit method. The benefits are discounted using the market yields at the end of the reporting period that have terms approximating to the terms of the related obligation.

The obligations are presented as current liabilities in the balance sheet if the entity does not have an unconditional right to defer settlement for at least twelve months after the reporting period, regardless of when the actual settlement is expected to occur.

(iii) Post-employment obligations

The company operates the following post-employment schemes:

- (a) defined benefit plans viz gratuity,
- (b) defined contribution plans viz provident fund.

Gratuity obligations

The liability or asset recognised in the balance sheet in respect of defined benefit gratuity plans is the present value of the defined benefit obligation at the end of the reporting period less the fair value of plan assets. The defined benefit obligation is calculated annually by actuaries using the projected unit credit method.

The present value of the defined benefit obligation is determined by discounting the estimated future cash outflows by reference to market yields at the end of the reporting period on government bonds that have terms approximating to the terms of the related obligation.

The net interest cost is calculated by applying the discount rate to the net balance of the defined benefit obligation and the fair value of plan assets. This cost is included in employee benefit expense in the statement of profit and loss.

Remeasurement gains and losses arising from experience adjustments and changes in actuarial assumptions are recognised in the period in which they occur, directly in other comprehensive income. They are included in retained earnings in the statement of changes in equity and in the balance sheet.

Changes in the present value of the defined benefit obligation resulting from plan amendments or curtailments are recognised immediately in profit or loss as past service cost.

Defined contribution plans

The company pays provident fund contributions to publicly administered provident funds as per local regulations. The company has no further payment obligations once the contributions have been



paid. The contributions are accounted for as defined contribution plans and the contributions are recognised as employee benefit expense when they are due. Prepaid contributions are recognised as an asset to the extent that a cash refund or a reduction in the future payments is available.

(iv) Termination benefits

Termination benefits are payable when employment is terminated by the company before the normal retirement date, or when an employee accepts voluntary redundancy in exchange for these benefits.

(v) Share-based payments

Share-based compensation benefits are provided to employees via the Employee Option Plan

Employee options

The fair value of options granted under the Employee Option Plan is recognised as an employee benefits expense with a corresponding increase in equity. The total amount to be expensed is determined by reference to the fair value of the options granted.

The total expense is recognised over the vesting period, which is the period over which all of the specified vesting conditions are to be satisfied. At the end of each period, the entity revises its estimates of the number of options that are expected to vest based on the non-market vesting and service conditions. It recognises the impact of the revision to original estimates, if any, in profit or loss, with a corresponding adjustment to equity.

(m) Leases

The determination of whether an arrangement is (or contains) a lease is based on the substance of the arrangement at the inception of the lease. The arrangement is, or contains, a lease if fulfillment of the arrangement is dependent on the use of a specific asset or assets and the arrangement conveys a right to use the asset or assets, even if that right is not explicitly specified in an arrangement.

(i) As a lessee

A lease is classified at the inception date as a finance lease or an operating lease. Leases of property, plant and equipment where the company, as lessee, has substantially all the risks and rewards of ownership are classified as finance leases.

Leases in which a significant portion of the risks and rewards of ownership are not transferred to the company as lessee are classified as operating leases. Payments made under operating leases are charged to profit or loss on a straight-line basis over the period of the lease unless the payments are structured to increase in line with expected general inflation to compensate for the lessor's expected inflationary cost increases.

(ii) As a lessor

Leases are classified as finance leases when substantially all of the risks and rewards of ownership transfer from the Company to the lessee. Amounts due from lessees under finance leases are recorded as receivables at the Company's net investment in the leases. Finance lease income is allocated to accounting periods so as to reflect a constant periodic rate of return on the net investment outstanding in respect of the lease.

Lease income from operating leases where the company is a lessor is recognised in income on a straight-line basis over the lease term unless the receipts are structured to increase in line with expected general inflation to compensate for the expected inflationary cost increases. The respective leased assets are included in the balance sheet based on their nature.



(n) Provisions, Contingent Liabilities and Contingent Assets

Provisions are recognised when the Company has a present obligation (legal or constructive) as a result of a past event and it is probable that an outflow of resources, that can be reliably estimated, will be required to settle such an obligation.

If the effect of the time value of money is material, provisions are determined by discounting the expected future cash flows to net present value using an appropriate pre-tax discount rate that reflects current market assessments of the time value of money and, where appropriate, the risks specific to the liability. Unwinding of the discount is recognised in the Statement of Profit and Loss as a finance cost. Provisions are reviewed at each reporting date and are adjusted to reflect the current best estimate.

A present obligation that arises from past events where it is either not probable that an outflow of resources will be required to settle or a reliable estimate of the amount cannot be made, is disclosed as a contingent liability. Contingent liabilities are also disclosed when there is a possible obligation arising from past events, the existence of which will be confirmed only by the occurrence or non -occurrence of one or more uncertain future events not wholly within the control of the Company.

Claims against the Company where the possibility of any outflow of resources in settlement is remote, are not disclosed as contingent liabilities.

Contingent assets are not recognised in financial statements since this may result in the recognition of income that may never be realised. However, when the realisation of income is virtually certain, then the related asset is not a contingent asset and is recognised.

(o) Borrowing costs

Borrowing costs are interest and other costs that the Company incurs in connection with the borrowing of funds and is measured with reference to the effective interest rate (EIR) applicable to the respective borrowing. Borrowing costs include interest costs measured at EIR and exchange differences arising from foreign currency borrowings to the extent they are regarded as an adjustment to the interest cost.

Borrowing costs, allocated to qualifying assets, pertaining to the period from commencement of activities relating to construction / development of the qualifying asset up to the date of capitalisation of such asset are added to the cost of the assets. Capitalisation of borrowing costs is suspended and charged to the Statement of Profit and Loss during extended periods when active development activity on the qualifying assets is interrupted.

All other borrowing costs are recognised as an expense in the period which they are incurred.

(p) Segment Reporting - Identification of Segments

An operating segment is a component of the Company that engages in business activities from which it may earn revenues and incur expenses, whose operating results are regularly reviewed by the company's chief operating decision maker to make decisions for which discrete financial information is available. Based on the management approach as defined in Ind AS 108, the chief operating decision maker evaluates the Company's performance and allocates resources based on an analysis of various performance indicators by business segments and geographic segments.



(q) Earnings per share

Basic earnings per share

Basic earnings per share is calculated by dividing:

- the profit attributable to owners of the company
- by the weighted average number of equity shares outstanding during the financial year, adjusted for bonus elements in equity shares issued during the year

Diluted earnings per share

Diluted earnings per share adjusts the figures used in the determination of basic earnings per share to take into account:

- the after income tax effect of interest and other financing costs associated with dilutive potential equity
- the weighted average number of additional equity shares that would have been outstanding assuming the conversion of all dilutive potential equity shares.

(r) Cash and cash equivalents

Cash and cash equivalent in the balance sheet comprise cash at banks and on hand and short-term deposits with an original maturity of three months or less, which are subject to an insignificant risk of changes in value.

For the purpose of the statement of cash flows, cash and cash equivalents consist of cash and shortterm deposits, as defined above, net of outstanding bank overdrafts as they are considered an integral part of the Company's cash management.

(s) Non-current assets (or disposal groups) classified as held for disposal:

Assets are classified as held for disposal and stated at the lower of carrying amount and fair value less costs to sell.

To classify any Asset as "Asset held for disposal" the asset must be available for immediate sale and its sale must be highly probable. Such assets or group of assets are presented separately in the Balance Sheet, in the line "Assets held for disposal". Once classified as held for disposal, intangible assets and PPE are no longer amortised or depreciated.

(t) Current/non current classification

The Company presents assets and liabilities in the balance sheet based on current/ non-current classification. An asset is treated as current when it is:

- Expected to be realised or intended to be sold or consumed in normal operating cycle
- Held primarily for the purpose of trading
- Expected to be realised within twelve months after the reporting period, or
- Cash or cash equivalent unless restricted from being exchanged or used to settle a liability for at least twelve months after the reporting period



All other assets are classified as non-current.

A liability is current when:

- It is expected to be settled in normal operating cycle
- It is held primarily for the purpose of trading
- It is due to be settled within twelve months after the reporting period, or
- There is no unconditional right to defer the settlement of the liability for at least twelve months after the reporting period

The company classifies all other liabilities as non-current.

Deferred tax assets and liabilities are classified as non-current assets and liabilities.

The operating cycle is the time between the acquisition of assets for processing and their realisation in cash and cash equivalents. The company has identified twelve months as its operating cycle.

(u) Dividends

Provision is made for the amount of any dividend declared, being appropriately authorised and no longer at the discretion of the entity, on or before the end of the reporting period but not distributed at the end of the reporting period.

(v) Rounding of amounts

All amounts disclosed in the financial statements and notes have been rounded off to the nearest Lakh as per the requirement of Schedule III, unless otherwise stated.

3 Significant accounting judgments, estimates and assumptions

The preparation of financial statements requires the use of accounting estimates which, by definition, will seldom equal the actual results. Management also needs to exercise judgement in applying the company's accounting policies.

This note provides an overview of the areas that involved a higher degree of judgement or complexity, and of items which are more likely to be materially adjusted due to estimates and assumptions turning out to be different than those originally assessed. Detailed information about each of these estimates and judgements is included in relevant notes together with information about the basis of calculation for each affected line item in the financial statements.

Critical estimates and judgements

The areas involving critical estimates or judgements are:

- Estimation of current tax expense and payable Note 12
- Estimated fair value of unlisted securities and Debt Instruments Note 36
- Estimated goodwill impairment Note 5
- Estimated useful life of intangible asset Note 5
- Estimation of defined benefit obligation Note 31
- Estimation of provision for warranty claims Note 19
- Estimation of fair values of contingent liabilities and contingent purchase consideration in a business combination Note 36
- Recognition of revenue Note 20
- Recognition of deferred tax assets for carried forward tax losses Note 12
- Impairment of trade receivables and other financial assets Note 37
 Estimates and judgements are continually evaluated. They are based on historical experience and other factors, including expectations of future events that may have a financial impact on the company and that are believed to be reasonable under the circumstances.

4. PROPERTY, PLANT AND EQUIPMENT

PROPERTY, PLANT AND EQUIPMENT	QUIPMEI	L/							•	(₹ in Lakhs)
Particulars	Freehold Land	Freehold Leasehold Land Land	Buildings	Plant and Equipments	Furniture Vehicles and Eivtures	Vehicles	Office Equipments	Electric Installations	Capital Work in Progress	Total
GROSS CARRYING VALUE As at April 1, 2017 Additions Disposals Other Adjustments	3,357.12 - -	2,796.32 - -	1,544.70 303.90 -	4,807.11 548.88 -	149.69 101.16 -	155.33 - -	15.46 3.04 -	61.55 1.65 -	894.87 894.87 - -	13,782.15 958.63 - (647.89)
As at March 31, 2018 Additions Disposals Other Adjustments	3,357.12	2,796.32 - -	1,848.60 - -	5,355.97 500.19 -	250.85 13.58 -	155.33 28.17 27.24	18.50 1.80 -	63.20 19.60 -	247.00 1.51	14,092.89 563.34 28.75 -
As at March 31, 2019	3,357.12	2,796.32	1,848.60	5,856.16	264.43	156.26	20.30	82.80	245.49	14,627.48
ACCUMULATED DEPRECIATION/ IMPAIRMENT As at April 1, 2017 Depreciation for the year Disposals	1 1	47.90 47.90 -	59.57 61.23	546.21 549.26	33.11 29.21 -	21.94 19.55 -	3.00 3.84 -	12.19 8.10	1 1 1	723.92 719.09 -
Aujustments during the period As at March 31, 2018		95.80	- 120.80	- 1,095.47	- 62.32	41.49	- 6.84	20.29	' '	- 1,443.01
Depreciation for the year Disposals Adjustments during the period		47.90	69.83 - -	593.83 - -	36.69 - -	18.32 12.94 -	2.83	6.48 - -		775.88 12.94 -
As at March 31, 2019	1	143.70	190.63	1,689.30	99.01	46.87	9.67	26.77	1	2,205.95
Net Carrying value as at March 31, 2019	3,357.12	2,652.62	1,657.97	4,166.86	165.42	109.39	10.63	56.03	245.49	12,421.53
Net Carrying value as at March 31, 2018	3,357.12	2,700.52	1,727.80	4,260.50	188.53	113.84	11.66	42.91	247.00	12,649.88





Notes:

i. Leased Assets

Property, Plant and Equipment includes the following amounts where the company is a lessee under finance lease:

		(₹ in Lakhs)
Particulars	March 31, 2019	March 31, 2018
Land		
Cost	2,796.32	2,796.32
Accumulated Depreciation	(143.70)	(95.80)
Net carrying amount	2,652.62	2,700.52
Vehicles		
Cost	162.26	90.68
Accumulated Depreciation	(81.40)	(26.29)
Net carrying amount	80.86	64.39

The lease term in respect of assets acquired under finance lease generally under three to five years. Under the terms of the lease, the company has the option to acquire the leased assets for 50% of their agreed fair value on expiry of the leases. This option lapses in the event that the company fails to maintain its credit rating at the level prevailing at incepton of the lease.

ii. Property, Plant and Equipment pledged as security against borrowings by the company

Refer to Note 39 for information on property, plant and equipment pledge as security by the company.

iii. Deferral/Capitalisation Of Exchange Differences

The Ministry of Corporate Affairs (MCA) has issued the amendment dated December 29, 2011 to AS 11 'The Effects of Changes in Foreign Exchange Rates', to allow companies deferral/capitalization of exchange differences arising on long-term foreign currency monetary items. In accordance with the amendment/earlier amendment to AS 11 read with Para D13AA of Ind AS 101 'First time adoption of Indian Accounting Standard', the Company has capitalised exchange loss, 'arising on long-term foreign currency loan to the cost of plant and equipment.

iv. Assets under Construction

Capital work in progress mainly comprises new building and manufacturing unit being constructed in India.

v. Contractual Obligations

Refer to Note 33 for disclosure of contractual commitments for the acquisition of property, plant and equipment.

(₹ in Lakhs)



Notes to Financial Statements for the year ended **31**st March, 2019

5. INTANGIBLE ASSETS

J. INTANOIDEL ASSETS		(
Particulars	Trademarks / Patent	Total
GROSS CARRYING VALUE		
As at April 1, 2017	229.92	229.92
Additions / Deductions	-	-
As at March 31, 2018	229.92	229.92
Additions / Deductions	-	-
As at March 31, 2019	229.92	229.92
ACCUMULATED AMORTISATION AND IMPAIRMENT As at April 1, 2017 Amortisation for the year	21.84 21.84	21.84 21.84
As at March 31, 2018	43.68	43.68
Amortisation for the year	21.84	21.84
As at March 31, 2019	65.52	65.52
Net Carrying value as at March 31, 2019	164.40	164.40
Net Carrying value as at March 31, 2018	186.24	186.24

6 ΕΙΝΔΝΟΙΔΙ ΔSSETS

6. FINANCIAL ASSETS		(₹ in Lakhs)
Particulars	March 31, 2019	March 31, 2018
(A) INVESTMENTS		
Non Current		
(1) Investments carried at fair value through Profit and Loss		
(a) Investments in Equity Instruments		
Quoted		
505 (Previous Year 505) Equity shares of Union Bank of India of INR 10 each fully paid	0.48	0.48
9000 (Previous Year 9000) Equity Shares of Bank of Baroda of INR 2 each fully paid	11.59	12.80
Unquoted		
16000 (Previous Year 16000) Equity Shares of the Kapol Co.op.Bank Limited of INR 10 each fully paid up	1.60	1.60
600 (Previous Year 600)Equity Shares of Jeedimetla Effluent Treatment Limited of INR 100 each fully paid up	0.60	0.60
100 (Previous Year 100) Equity Shares of The Zoroastrain Co.op.Bank Limited of INR 25 each fully paid up	0.03	0.03
(b) Investments in bonds		
Unquoted		
20(Previous year 20) 20 yrs Deep Discount Bonds of Sardar Sarovar	10.00	10.00
Narmada Nigam Limited of INR 3600 eachfully paid up		
Total	24.30	25.51



FINANCIAL ASSETS	Marsh 21, 2010	(₹ in Lak
rticulars	March 31, 2019	March 31, 20
(2) Investments carried at Amortised Cost		
Investments in Government or trust securities		
Unquoted		
National Savings Certificates [including INR 0.33 lacs (previous year INR (0
lacs) deposited as security with various Government and Semi Governm		
departments](NSC worth INR 0.1 lacs is held in the name of director of t	he	
Company)		
5 1/2 yrs Kisan Vikas Patra (including INR 0.1 lacs deposited as security v	with 0.15	0
sales tax authority at Daman)		
Total	0.58	0
(3) Investments carried at Cost		
Investments in Equity Instruments		
Subsidiaries		
Unquoted		
9,900 (Previous year 9,900), Equity Shares of Themis Life Style Private	0.99	0
Limited INR 10 fully paid up		
900 (Previous Year 900) Equity Share of Carpo Medical Limited of GBP 1/	/- 0.76	0
each fully paid up	0.70	0
47,500 (Previous Year 47,500) Equity Shares of Artemis Biotech Ltd. of	4.75	4
Rs.10/- each fully paid up		
Associates		
Unquoted		
26,208 (Previous year 26,208), Equity Shares of INR 100 each fully paid	up 48.06	45
of Long Island Nutritionals Private Limited		
Quoted		
3,369,605 (Previous Year 3,369,605) shares of INR 5 each of Gujarat The	mis 336.96	336
Biosyn Limited fully paid up		
Joint Venture		
Unquoted		
6,860,000(Previous Year 6,860,000) Equity shares of Richter Themis	686.00	686
Medicare (India) Private Limited of INR 10 each fully paid up		
Total	1,077.52	1,075
Total	1,102.40	
Aggregate amount of quoted investments	349.03	350
Market value of quoted investments	1,336.33	
Aggregate amount of unquoted investments	753.37	750
Aggregate amount of impairment in the value of investments	-	
Investments carried at amortised cost	0.58	
Investments carried at fair value through profit and loss	24.30	
Investments carried at cost	1,077.52	1,075



6 FINANCIAL ASSETS

6. FINANCIAL ASSETS		(₹ in Lakhs
Particulars	March 31, 2019	March 31, 2018
(B) OTHER FINANCIAL ASSETS		
Non Current		
Financial assets carried at amortised cost	25.70	25.02
Bank Deposits with more than 12 months maturity Total	25.79 25.79	
Current	25.75	25.02
Financial assets carried at amortised cost		
Security Deposits	330.33	317.13
Interest / Dividend Receivable	16.61	
Insurance Claim	60.10	
Total	407.04	
7. INVENTORIES	·	(₹ in Lakhs
Particulars	March 31, 2019	March 31, 2018
(Valued at lower of Cost and Net Realisable value)		
Raw materials		
In Stock	962.22	822.17
In Transit	50.11	95.69
Work-in-process	1,342.37	1,666.19
Finished goods	2,134.60	1,788.84
Stores and spares	13.60	
Packing Material and Power and Fuel	832.37	570.26
Total	5,335.27	4,957.53
8. TRADE RECEIVABLES		(₹ in Lakhs
Particulars	March 31, 2019	March 31, 2018
Current		
Trade Receivables from customers	6,350.45	5,101.17
Receivables from other related parties	975.64	
Receivables non other related parties	7,326.09	
Breakup of Security details	7,520.05	0,002.74
Secured, considered good		
Unsecured, considered good	7,326.09	6,862.74
Which have significant increase in credit risk		
Credit Impaired	1,699.15	1,610.78
h	9,025.24	
Impairment Allowance (allowance for bad and doubtful debts)		
Unsecured, considered good	-	
Doubtful	1,699.15	1,610.78
	1,699.15	
Total	7,326.09	

Trade or Other Receivable due from directors or other officers of the company either severally or jointly with any other person amounted to NIL (Previous year INR NIL).

Trade or Other Receivable due from firms or private companies in which any director is a partner, a director or a member amounted to INR 975.64 Lakhs (Previous year INR 1761.57 Lakhs).



9. CASH AND CASH EQUIVALENTS		(₹ in Lakhs)
Particulars	March 31, 2019	March 31, 2018
Balances with banks on current accounts	165.16	441.55
Cash on hand	7.70	6.68
Total	172.86	448.23
10. OTHER BANK BALANCES		(₹ in Lakhs)
Particulars	March 31, 2019	March 31, 2018
Balances with banks to the extent held as margin money	122.53	200.74
Deposits with banks to the extent held as margin money	46.75	41.05
Deposits account towards share application	0.33	0.33
Total	169.61	242.12
11. OTHER ASSETS		(₹ in Lakhs)
Particulars	March 31, 2019	March 31, 2018
Non Current		
Payment of taxes (net of provisions)	266.51	236.74
Gratuity fund	218.78	204.76
Total	485.29	441.50
Current		
Advances other than Capital advances		
- Advances to Related Parties	170.56	141.10
- Staff Advance and Imprest Cash	39.38	43.81
Others		
- Prepaid expenses	356.46	364.13
- Balances with Statutory, Government Authorities	984.32	816.69
- Other current assets	108.70	91.57
Total	1,659.42	1,457.30

12. INCOME TAX

Deferred Tax		(₹ in Lakhs)
Particulars	March 31, 2019	March 31, 2018
Deferred tax relates to the following:		
Depreciation for tax purposes	(1,300.35)	(1,624.84)
Land revalued at fair value on date of transition	(420.39)	(420.39)
Temporary difference in the carrying amount of investments	(1.91)	(1.91)
Provision for employee benefits	319.89	276.86
Temporary difference in the carrying amount of financial instruments at amortised cost	(0.80)	(16.79)
MAT Credit Entitlement	303.08	303.08
Loss allowances on trade receivables	494.79	557.49
Losses available for offsetting against future taxable income	1,272.54	1,410.78
Others	(3.11)	(6.42)
Net Deferred Tax Assets / (Liabilities)	663.74	477.86



Movement in deferred tax liabilities/assets		(₹ in Lakhs)
Particulars	March 31, 2019	March 31, 2018
Opening balance as of April 1 2018	477.86	480.13
Tax income/(expense) during the period recognised in profit or loss	183.74	(10.18)
Tax income/(expense) during the period recognised in OCI	2.14	7.92
Closing balance as at March 31 2019	663.74	477.86

The Company offsets tax assets and liabilities if and only if it has a legally enforceable right to set off current tax assets and current tax liabilities and the deferred tax assets and deferred tax liabilities relate to income taxes levied by the same tax authority.

Major Components of income tax expense for the years ended March 31, 2019 and March 31, 2018 are as follows:

i. Income tax recognised in profit or loss		(₹ in Lakhs)
	2018-19	2017-18
Current income tax charge	-	-
Adjustment in respect of current income tax of previous year	-	-
Deferred tax		
Relating to origination and reversal of temporary differences	(183.74)	10.18
Income tax expense recognised in profit or loss	(183.74)	10.18

ii. Income tax recognised in OCI

	March 31, 2019	March 31, 2018
Net loss/(gain) on remeasurements of defined benefit plans	2.14	7.92
Income tax expense recognised in OCI	2.14	7.92

Reconciliation of tax expense and accounting profit multiplied by income tax rate for March 31, 2019 and March 31, 2018

	March 31, 2019	March 31, 2018
Accounting profit before income tax	(1,453.34)	939.67
Enacted tax rate in India	29.12%	34.61%
Income tax on accounting profits	(423.21)	325.22
Tax Effect of		
Depreciation	59.01	39.64
Expenses not allowable or considered separately under Income Tax	70.64	56.79
Expenses allowable and others	(38.58)	(39.03)
Losses carried adjusted during the year	376.10	(328.95)
Dividend income exempt from tax	(43.96)	(53.67)
Recognition of deferred tax relating to origination and reversal of temporary	(183.74)	10.18
differences		
Tax at effective income tax rate	(183.74)	10.18



13. SHARE CAPITAL

i. Authorised Share Capital		(₹ in Lakhs)
	Equity Share	
	Number	Amount
At April 1, 2018	10,000,000	1,000.00
Increase/(decrease) during the year	-	-
At March 31, 2019	10,000,000	1,000.00

Terms/rights attached to equity shares

The company has only one class of equity shares having par value of INR 10 per share. Each holder of equity shares is entitled to one vote per share. The company declares and pays dividends in Indian rupees. The dividend proposed by the Board of Directors is subject to the approval of the shareholders in the ensuing Annual General Meeting, except in case of Interim dividend.

In the event of liquidation of the company, the holders of equity shares will be entitled to receive remaining assets of the company, after distribution of all preferential amounts. The distribution will be in proportion to the number of equity shares held by the shareholders.

ii. Issued Capital

	Number	Amount
Equity shares of INR 10 each issued, subscribed		
and fully paid		
At April 1, 2018	9,180,942	918.09
Issued during the period	-	-
At March 31, 2019	9,180,942	918.09

iii. Details of shareholders holding more than 5% shares in the company

Name of the shareholder	As at March 31, 2019		As at Marc	h 31, 2018
	Number	% holding	Number	% holding
Equity shares of INR 10 each fully paid				
Dr. Dinesh S. Patel	872,057	9.50	707,957	7.71
Jayshree D. Patel	667,664	7.27	667,664	7.27
Dr. Sachin D. Patel	551,655	6.01	551,655	6.01
Vividh Margi Investment Private Limited	1,452,842	15.82	1,452,842	15.82
Vividh Distributors Private Limited	716,100	7.80	716,100	7.80
Gedeon Richter Investment Management	884,308	9.63	884,308	9.63
Limited				

iv. Aggregate number of equity shares issued as bonus, shares issued for consideration other than cash and shares bought back during the period of five years immediately preceding the reporting date: NIL

v. Shares reserved for issue under options

For details of shares reserved for issue under the Share based payment plan of the company, please refer note 32.



14. OTHER EQUITY

i. Reserves and Surplus		(₹ in Lakhs)
Particulars	March 31, 2019	March 31, 2018
Capital Reserve	30.00	30.00
Securities Premium	3,481.68	3,481.68
General Reserve	6,733.76	6,733.76
Share Based Payment Reserve	59.67	54.18
Retained Earnings	(426.74)	808.04
Property, Plant and Equipment Reserve	3,537.24	3,577.26
Total	13,415.61	14,684.92
(a) Capital Reserve		(₹ in Lakhs)
	March 31, 2019	March 31, 2018

Opening balance	30.00	30.00
Add/(Less):	-	-
Closing balance	30.00	30.00

Capital reserve is created as per the provisions of the Companies Act, 2013.

(b) Securities Premium		(₹ in Lakhs)
	March 31, 2019	March 31, 2018
Opening balance	3,481.68	2,829.44
Add/(Less):		
Issue of equity shares	-	652.24
Closing balance	3,481.68	3,481.68

The amount received in excess of face value of the equity shares is recognised in Share Premium Reserve. This is not available for distribution of dividend but can be utilised for issuing bonus shares.

(c) General Reserve		(₹ in Lakhs)
	March 31, 2019	March 31, 2018
Opening balance	6,733.76	6,733.76
Add/(Less):	-	-
Closing balance	6,733.76	6,733.76

(d) Share Based Payment Reserve		(₹ in Lakhs)
	March 31, 2019	March 31, 2018
Opening balance	54.18	47.78
Add/(Less):		
Employee compensation expense recognised during the year	5.49	20.68
Transfer to retained earnings	-	(14.28)
Closing balance	59.67	54.18

The Company has two share option schemes under which options to subscribe for the company's shares have been granted to certain executives and senior employees.

The Share based payment reserve is used to recognise the value of equity settled share based payments provided to employees, including key management personnel, as part of their remuneration. Refer to Note 32 for further details of these plans.



(e) Retained Earnings		(₹ in Lakhs)
	March 31, 2019	March 31, 2018
Opening balance	808.04	(160.80)
Net Profit/(Loss) for the year	(1,269.60)	929.49
Add/(Less):		
Transfer from property, plant and equipment reserve in respect of depreciation	40.02	40.02
Transfer from share based payment reserve	-	14.28
Items of Other Comprehensive Income directly recognised in Retained Earnings		
Remeasurement of post employment benefit obligation, net of tax	(5.20)	(14.95)
Closing balance	(426.74)	808.04
(f) Property, Plant and Equipment Reserve		(₹ in Lakhs)
	March 31, 2019	March 31, 2018
Opening balance	3,577.26	3,617.28
Add/(Less):		
Transfer to retained earnings in respect of depreciation on leasehold land	(40.02)	(40.02)
Closing balance	3,537.24	3,577.26

Property, Plant and Equipment Reserves represents reserve created on revaluation of freehold land on the date of transition to Ind AS. It is a non distributable reserve.

15 BORROWINGS

15. BORROWINGS		(₹ in Lakhs)
Particulars	March 31, 2019	March 31, 2018
Non Current Borrowings		
Secured		
(a) Term Loans From Banks	-	206.40
(b) Long term maturity of Finance Lease Obligations	20.75	10.82
Unsecured		
(c) Foreign Currency Term Loan from a Foreign Promoter	1,474.04	1,409.22
(A)	1,494.79	1,626.44
Current Maturity of Non Current Borrowings Secured	1,454.75	1,020.44
(a) Term Loans From Banks	-	205.58
(b) Long term maturity of Finance Lease Obligations	6.33	10.42
Unsecured		
(c) Foreign Currency Term Loan from a Foreign Promoter	553.36	260.72
(B)	559.69	476.72
Total (A)-(B)	935.10	1,149.72
Current Borrowings Secured		
(a) Loans repayable on demand from Banks		
- Cash Credit	3,340.40	3,655.71
- Bills Discounted	1,222.24	1,227.73
- Advance as Packing Credit for Export	917.51	827.80
- Auvance as Facking Clean for Export	517.51	027.00
Unsecured		
(b) Intercorporate Deposits	1,205.35	662.26
Total	6,685.50	6,373.50



SECURED BORROWING

(A) TERM LOANS FROM BANKS

Secured by an equitable mortgage created by deposit of title deeds of the Company's factory land and buildings situated at Vapi, Hyderabad, Haridwar and Baroda and hypothecation of Plant & Machinery both present and future and also secured by personal guarantees of Directors of the Company.

Terms of Repayment

- (I) Term Loan from Bank of Baroda INR 228.66 lakhs which is Repayable in 16 quarterly installments after a holiday period of one year from first disbursement.
- (II) Term Loan from Union Bank of India is INR 2306.88 lakhs and from Bank of Baroda is INR 430.33 lakhs Repayable in 20 quarterly installments commencing from September 2013.

(B) LONG TERM MATURITIES OF FINANCE LEASE OBLIGATION

Secured By hypothecation of vehicles acquired under hire purchase arrangement

Repayable in 36 equated Monthly Installments as per various arrangements

UNSECURED BORROWING

(A) TERM LOAN

Company have foreign currency loan from its foreign promoter which is repayable in 19 quarterly installments up to December 31, 2021.

CURRENT BORROWINGS

Cash Credit facility from banks

Cash Credits against hypothecation of raw materials, Stock in Process, finished goods, packing material and book debts and also guaranteed by the Directors of the Company.

Net debt Reconciliatiown

This section sets out an analysis of net debt and the movements in net debt for each of the periods presented

		(₹ in Lakhs)
Particulars	March 31, 2019	March 31, 2018
Current Borrowings	6,685.50	6,373.50
Non-current Borrowings	1,494.79	1,626.44
Net Debt	8,180.29	7,999.94



(₹ in La			(₹ in Lakhs)
Particulars	Liabilities from		Total
	financing		
	Non Current	Current	
	Borrowings	Borrowings	
Net Debt as at March 31, 2017	2,890.69	5,345.41	8,236.10
Foreign Exchange Adjustments	4.96	-	4.96
Cash Outflow	(1,341.78)	-	(1,341.78)
Net receipt from Current Borrowings	-	1,028.09	1,028.09
Fair valuation adjustments	72.57	-	72.57
Interest Expense			1,107.19
Interest Paid			(1,107.19)
Net Debt as at March 31, 2018	1,626.44	6,373.50	7,999.94
Foreign Exchange Adjustments	0.43	-	0.43
Cash Outflow	(264.23)	-	(264.23)
Net receipt from Current Borrowings	-	312.00	312.00
Fair valuation adjustments	132.15	-	132.15
Interest Expense			1,041.63
Interest Paid			(1,041.63)
Net Debt as at March 31, 2019	1,494.79	6,685.50	8,180.29

16. OTHER FINANCIAL LIABILITIES		(₹ in Lakhs)
Particulars	March 31, 2019	March 31, 2018
Current		
Financial Liabilities at amortised cost		
Current maturities of long term debts	553.36	466.30
Current maturities of finance lease obligations	6.33	10.42
Un-paid Dividends	1.74	3.72
Unclaimed matured deposits	1.79	3.34
Deposits from Dealers and Suppliers	484.49	443.49
Rent Deposits	10.96	-
Others		
Book Overdraft	394.91	1.31
Other Payables	2,709.37	1,832.77
Total	4,162.95	2,761.35

17. TRADE PAYABLES		(₹ in Lakhs)
Particulars	March 31, 2019	March 31, 2018
Current		
Trade Payable to Micro enterprises and Small enterprises	28.98	122.69
Trade Payable to Creditor other than Micro Enterprises and small Enterprises	3,472.93	2,931.75
Total	3,501.91	3,054.44

(₹ in Lakhs)

(₹ in Lakhs)



Notes to Financial Statements for the year ended 31st March, 2019

18. OTHER LIABILITIES

		. ,
Particulars	March 31, 2019	March 31, 2018
Current		
Advance received from Customers	165.68	158.31
Statutory Liabilities*	41.82	53.42
Total	207.50	211.73

*Includes GST, Excise duty, Service tax and TDS

19 PROVISIONS

19. PROVISIONS		(₹ in Lakhs)
Particulars	March 31, 2019	March 31, 2018
Non Current		
Provision for employee benefits		
Leave encashment	-	-
Total	-	-
Current		
Provision for employee benefits		
Leave encashment	106.78	89.62
Gratuity	-	-
Total	106.78	89.62

20 REVENUE FROM OPERATIONS

		(
Particulars	2018-19	2017-18
Sale of products (inclusive of excise duty)		
Sale of Products	18,292.98	21,081.15
Other Operating Revenues		
Other Revenues	117.84	89.52
Total	18,410.82	21,170.67
	/M 24 2040 IND 220 241	11 \

Sale of goods includes excise duty collected from customers of INR NIL (March 31, 2018: INR 220.34 Lakhs)

21. OTHER INCOME		(₹ in Lakhs)
Particulars	2018-19	2017-18
Interest Income on Bank fixed deposits	24.43	49.84
Dividend income	150.92	157.24
Other Non Operating Income		
Fair value gain on financial instruments at fair value through profit and loss	-	-
Financial Guarantee Income	2.50	2.50
Sundry balances written back	-	5.37
Exchange Difference	79.64	-
Miscellaneous Income	11.73	88.58
Total	269.22	303.53



(₹ in Lakhs)

Notes to Financial Statements for the year ended 31st March, 2019

22. COST OF MATERIALS CONSUMED

Particulars	2018-19	2017-18
Raw Material		
As at beginning of the year	822.17	873.88
Add: Purchases	4,293.09	4,102.81
Less: Samples classified under other expenses	(178.66)	(218.86)
Less : As at end of the year	(962.22)	(822.17)
	3,974.38	3,935.66
Packing Material	948.87	1,391.13
Total	4,923.25	5,326.79

23. PURCHASES OF STOCK-IN-TRADE		(₹ in Lakhs)
Particulars	2018-19	2017-18
Finished Goods	1,957.58	1,988.47
Total	1.957.58	1.988.47

24. CHANGES IN INVENTORIES OF FINISHED GOODS, WORK-IN-PROCESS AND STOCK-IN-TRADE

WORK-IN-PROCESS AND STOCK-IN-TRADE		(₹ in Lakhs)
Particulars	2018-19	2017-18
Inventories as at the beginning of the year		
Work - in - process	1,666.19	1,400.15
Finished goods	1,788.84	1,905.99
Total	3,455.03	3,306.14
Less : Inventories as at the end of the year		
Work - in - process	1,342.37	1,666.19
Finished goods	2,134.60	1,788.84
Total	3,476.97	3,455.03
Net decrease / (increase) in inventories	(21.94)	(148.89)

25. EMPLOYEE BENEFITS EXPENSE		(₹ in Lakhs)
Particulars	2018-19	2017-18
Salaries, wages and bonus	4,268.16	4,141.57
Contribution to provident and other funds	260.78	269.41
Share based payments to employees	5.49	20.68
Staff welfare expenses	29.99	30.10
Total	4,564.42	4,461.76

26. FINANCE COST		(₹ in Lakhs)
Particulars	2018-19	2017-18
Interest expense on debts and borrowings	1,040.67	1,042.74
Bank Charges	141.41	143.94
Total	1,182.08	1,186.68

27. DEPRECIATION AND AMORTISATION EXPENSE		(₹ in Lakhs)
Particulars	2018-19	2017-18
Depreciation on tangible assets	775.88	719.09
Amortisation on intangible assets	21.84	21.84
Total	797.72	740.93



28. OTHER EXPENSES		(₹ in Lakhs)
Particulars	2018-19	2017-18
Consumption of stores and spares	121.79	134.18
Power and fuel	969.86	840.99
Processing charges	1,061.92	1,109.34
Rent	88.28	86.76
Repairs and maintenance		
Building	2.60	22.65
Plant and Machinery	36.63	35.55
Others	72.82	52.88
Insurance	65.53	68.91
Rates and taxes	51.43	35.48
Travelling and conveyance expenses	993.85	1,110.06
Freight and Forwarding	449.48	375.32
Legal and professional fees	538.81	525.76
Foreign exchange fluctuation loss	-	8.43
Commission	576.48	550.99
Advertisement and Sales promotion expenses	745.03	900.52
Allowance for doubtful debts and advances	88.37	(48.31)
Payments to auditors (Refer note below)	7.96	8.23
Fair value loss on financial instrument at Fair value through profit and loss	1.20	8.24
Miscellaneous expenses	858.23	932.47
Total	6,730.27	6,758.45

(a) Details of Payments to auditors		(₹ in Lakhs)
	2018-19	2017-18
As auditor		
Audit Fee	7.50	7.80
In other capacity		
Other services (certification fees)	0.16	0.14
Re-imbursement of expenses	0.30	0.29
Total	7.96	8.23

(b) Corporate social responsibility expenditure		
	2018-19	2017-18
Contribution to Rural Development Programme of the Bombay Mothers and	-	24.69
Children Welfare Society		
Contribution to Sanitary Manufacturing Unit at Jaiwadi Tribal Village	-	-
Total	-	24.69
Amount required to be spent as per Section 135 of the Act	24.56	24.62
Amount spent during the year on		
(i) Construction/acquisition of an asset	-	-
(ii) on purposes other than (i) above	-	24.69



29. RESEARCH AND DEVELOPMENT COSTS

The Company during the period has incurred cost on research and development activities which are not eligible for capitalisation in terms of Ind AS 38 and therefore they are recognised in other expenses under statement of profit and loss. Amount charged to profit or loss during the period ended March 31, 2019: INR 458.46 Lakhs (March 31, 2018: INR 528.35 Lakhs) details of which are as follows:

		(₹ in Lakhs)
Particulars	2018-19	2017-18
On Revenue Account :		
Manufacturing Expenses		
Material	17.73	80.05
Other Expenses	440.73	448.30
Total Research & Development Expenditure	458.46	528.35

30. EARNINGS PER SHARE		(₹ in Lakhs)
Particulars	2018-19	2017-18
(a) Basic earnings per share (INR)	(13.83)	10.12
(b) Diluted earnings per share (INR)	(13.83)	10.10
(c) Reconciliations of earnings used in calculating earnings per share Basic earnings per share		
Profit attributable to the equity holders of the company used in calculating basic earnings per share	(1,269.60)	929.49
Diluted earnings per share Profit attributable to the equity holders of the company used in calculating basic earnings per share Adjustments for calculation of diluted earnings per share:	(1,269.60) -	929.49 -
Profit attributable to the equity holders of the company used in calculating diluted earnings per share	(1,269.60)	929.49
(d) Weighted average number of shares used as the denominator Weighted average number of equity shares used as the denominator in calculating basic earnings per share Adjustments for calculation of diluted earnings per share:	9,180,942	9,180,942
Employee Stock Options	-	17,740
Weighted average number of equity shares used as the denominator in calculating diluted earnings per share	9,180,942	9,198,682

(₹ in Lakhs)



Notes to Financial Statements for the year ended 31st March, 2019

31. EMPLOYEE BENEFIT OBLIGATIONS

	March 31, 2019			March 31, 2018		
	Current	Non Current	Total	Current	Non Current	Total
Provisions						
Leave obligations	106.78	-	106.78	89.62	-	89.62
-						
Employee Benefit Obligations	106.78	-	106.78	89.62	-	89.62
Plan Assets						
Gratuity	-	218.78	218.78	-	204.76	204.76
Employee Benefit Plan Assets	-	218.78	218.78	-	204.76	204.76

(i) Leave Obligations

The leave obligations cover the company's liability for sick and earned leave.

The amount of the provision of INR 106.78 Lakhs (March 31, 2018: INR 89.62 Lakhs) is presented as current, since the company does not have an unconditional right to defer settlement for any of these obligations.

(ii) Post Employment obligations

a) Gratuity

The company provides for gratuity for employees in India as per the Payment of Gratuity Act, 1972. Employees who are in continuous service for a period of five years are eligible for gratuity. The amount of gratuity payable on retirement/ termination is the employees last drawn basic salary per month computed proportionately for 15 days salary multiplied by number of years of service.

The gratuity plan is a **funded plan** and the company makes contributions to recognised funds in India. The company does not fully fund the liability and maintains a target level of funding to be maintained over a period of time based on estimations of expected gratuity payments.



The amount recognised in the balance sheet and the movement in the net defined benefit obligation over the period are as follows

over the period are as follows				
	Present value Fair value of			
	of obligation	plan assets	Net amount	
As at April 1, 2017	153.55	358.29	204.74	
Current service cost	31.57	-	(31.57)	
Interest expense/(income)	11.89	27.49	15.60	
Error in Reconciliation	-	(3.14)	(3.14)	
Total amount recognised in profit or loss	43.45	24.35	(19.10)	
Remeasurements				
Return of plan assets, excluding amount included in interest (income)	-	(23.91)	(23.91)	
(Gain)/Loss from change in financial assumptions	(5.49)	-	5.49	
Experience (gains)/losses	4.45	-	(4.45)	
Total amount recognised in other comprehensive income	(1.04)	(23.91)	(22.87)	
		10.00		
Employer contributions	-	42.00	42.00	
Benefit payments	(22.14)	(22.14)	-	
As at March 31, 2018	173.83	378.59	204.76	
Current service cost	37.16	-	(37.16)	
Interest expense/(income)	14.03	30.55	16.52	
Error in Reconciliation	-	-	-	
Total amount recognised in profit or loss	51.19	30.55	(20.64)	
Remeasurements				
Return of plan assets, excluding amount included in interest (income)	-	(6.38)	(6.38)	
(Gain)/Loss from change in financial assumptions	5.19	-	(5.19)	
Experience (gains)/losses	(4.23)	-	4.23	
Total amount recognised in other comprehensive income	0.96	(6.38)	(7.34)	
Employer contributions	-	42.00	42.00	
Benefit payments	(25.21)	(25.21)	-	
As at March 31, 2019	200.77	419.55	218.78	

The major categories of plan assets of the fair value of the total plan assets are as follows		
Particulars	March 31, 2019	March 31, 2018
Contribution to LIC	419.55	378.59

The significant actuarial assumptions were as follows:

	March 31, 2019	March 31, 2018
Discount rate	7.78%	8.07%
Expected return on plan assets	7.78%	8.07%
Salary growth rate	4.00%	4.00%
Employee turnover rate	1.00%	1.00%



A quantitative sensitivity analysis for significant assumption as at March 31, 2019 is shown below: (₹ in Lakhs)						
Assumptions	Discou	int rate	Expected return	n on plan assets	Salary gro	owth rate
Sensitivity Level	0.5% increase	0.5% decrease	0.5% increase	0.5% decrease	0.5% increase	0.5% decrease
March 31, 2019						
Impact on defined	(8.80)	9.59	3.30	(3.58)	9.90	(9.14)
benefit obligation						
% Impact	-4.38%	4.77%	1.65%	-1.78%	4.93%	-4.55%
Marush 24, 2010						
March 31, 2018						
Impact on defined	(7.76)	8.44	3.11	(3.37)	8.75	(8.09)
benefit obligation						
% Impact	-4.46%	4.86%	1.79%	-1.94%	5.03%	-4.65%

The sensitivity analysis above have been determined based on a method that extrapolates the impact on defined benefit obligation as a result of reasonable changes in key assumptions occurring at the end of the reporting period.

The following payments are expected contributions to the defined benefit plan in	(₹ in Lakhs)	
	March 31, 2019	March 31, 2018
1st following year	29.71	17.63
2nd following year	6.72	5.02
3rd following year	11.56	18.54
4th following year	12.25	10.36
5th following year	14.92	11.05
Sum of Years 6 to 10	88.92	84.06
Sum of Years 11 and above	371.49	340.57
Total expected payments	535.57	487.23

The average duration of the defined benefit plan obligation at the end of the reporting period is 11 years (March 31, 2018: 11 years)

b) Defined contribution plans

The company also has defined contribution plans. Contributions are made to provident fund in India for employees at the rate of 12% of basic salary as per regulations. The contributions are made to registered provident fund administered by the government. The obligation of the company is limited to the amount contributed and it has no further contractual nor any constructive obligation. The expense recognised during the period towards defined contribution plan is INR 214.31 Lakhs (March 31, 2018: INR 214.59 Lakhs)



32. SHARE BASED PAYMENTS

(a) Employee option plan

The Company implemented Themis Medicare Employee Stock Option Scheme 2012 (herein after referred to as "Themis Medicare ESOS 2012" or "the Scheme") as approved by the Shareholders of the Company and the Nomination and Remuneration Committee of the Board of Directors.

The Employee Stock Option Plan (ESOP) is designed to provide incentives to eligible employees to deliver long term returns. Under the plan, participants are granted options which vest upon completion of 1 year of service from the grant date. Participation in the plan is at the board's discretion and no individual has a contractual right to participate in the plan or to receive any guaranteed benefits.

The Employee Stock Option Plan (ESOP) is designed to provide incentives to eligible employees to deliver long term returns. Under the plan, participants are granted options which vest upon completion of 1 year of service from the grant date. Participation in the plan is at the board's discretion and no individual has a contractual right to participate in the plan or to receive any guaranteed benefits.

Once vested, the options remain exercisable for a period of 5 years. When exercisable, each option is convertible into one equity share.

Movement during the period

The number and weighted average exercise prices (WAEP) of the options and movement during the period is as follows

	March 31, 2019		March 3	31, 2018
	Number of options	WAEP	Number of options	WAEP
Opening balance	40,028	302.66	64,397	293.26
Granted duing the period	-	-	-	-
Exercised during the period*	-	-	16,509	250.72
Forfeited during the period	-	-	-	-
Expired during the period	5,550	265.32	7,860	334.75
Closing balance	34,478	308.67	40,028	302.66
Exercisable	34,478	308.67	21,108	273.90

*The weighted average share price at the date of exercise of options during the period ended March 31, 2019 was INR NIL (March 31, 2018: INR 567.23)

Share options outstanding at the end of the period have the following expiry date and exercise prices

Grant	Expiry date Exercise price		Share options	Share options
Grant	Expiry date	(INR)	March 31, 2019	March 31, 2018
G1-31/07/2012	31/07/2020	77.85	3,500	5,000
G2-10/02/2016	10/02/2024	334.75	30,978	35,028
Total			34,478	40,028
Weighted average remaining contractual life of options outstanding at the end of			1.6 years	2.6 years

period

(b) Expense arising from share based payment transactions

Total expenses arising from share based payment transactions recognised in profit or loss as part of employee benefit expense were as follows:

		(< in Lakhs)
	March 31, 2019	March 31, 2018
Employee stock option	5.49	20.68



33. COMMITMENTS AND CONTINGENCIES

A. Commitments		(₹ in Lakhs)
Particulars	March 31, 2019	March 31, 2018
 (a) Estimated amount of contracts remaining to be executed on capital account and not provided for (b) Uncalled liability on shares and other investments partly paid (c) Other commitments (i) Liability on account of Custom duty on goods in bonded warehouse o in transit is, as per the Company's practice charged to Profit and Los Account only in the year in which the goods are cleared from the Custom This accounting policy has no effect on the Profit for the year. 	- r - s	-
	-	-

3. Contingent Liabilities (₹ in Lakhs				
rticul		March 31, 2019	March 31, 201	
i.	Claim against the company not acknowledged as debt			
	(i) The Ministry of Chemicals & Fertilizers ,Government of India has raised	435.98	435.9	
	demand under Drug Price Control Order, 1979 / 1995 for difference in			
	actual price and price of respective bulk drug allowed while fixing the			
	prices of certain life saving formulations which are disputed by the			
	Company. The Company has preferred Appeals before Honorable High			
	Courts of Gujarat and Bombay in respect of Bulk Drug Rifampicin and			
	Ethambutol respectively, for grant of ad interim stay. While allowing the			
	stay, The Honorable High Court Gujarat directed the Company to deposit			
	Principal Liability of INR 34.80 lakhs out of the total liability of INR 126.08			
	lakhs as worked out by the Department of Chemicals & Fertilizers, Govt.			
	of India. The Company has already complied with the directions of the			
	Honorable Court. In respect of Liability for Bulk Drug Ethambutol, the			
	Honorable Bombay High Court had directed the Company to submit			
	Bank Guarantee of Principle amount with Court & stayed the matter.			
	The Company has complied with the direction of the Honorable High			
	Court. Similarly, a demand notice is received during a previous year from			
	NPPA, New Delhi, in respect of Formulation Tetracox, The Company has			
	preferred Writ Petition at Honorable High Court Uttarakhand, Nainital, as			
	well for stay of demand. The matter is pending before the High Court.			
	(ii) Others	0.87	0.8	
ii.	Guarantees excluding financial guarantees			
	Bank Guarantees	239.99	136.	
ш.	Other money for which the company is contingently liable	24.74	74	
	(i) In respect of Letter of Credit	34.74	74.	
	(ii) Disputed VAT Liability as the matters are in appeal	17.60	17.	
	(iii) Customs duty payable on raw materials imported under duty exemption	259.56	222.	
	scheme in case of non-fulfillment of export obligation.	20 47		
	(iv) Disputed Income Tax Liability as the matters are in appeal.	29.47	007	
		1,018.21	887.	



C. Financial Guarantees

	March 31, 2019	March 31, 2018
Long Island Nutritionals Private Limited (refer note)	250.00	250.00

Note: Financial guarantee given by Themis Medicare Limited to the lenders of Long Island Nutritionals Private Limited.

34. RELATED PARTY TRANSACTIONS

(i) List of related parties as per the requirements of Ind-AS 24 - Related Party Disclosures

Subsidiary Themis Life Style Private Limited Carpo Medical LimitedIndia United Kingdom United Kingdom IndiaAssociate Long Island Nutrionals Private Limited Gujarat Themis Biosyn LimitedIndia IndiaJoint Venture Richter Themis Medicare (India) Private LimitedIndiaBitter Themis Distributors Private Limited Vividh Distributors Private LimitedIndia	Name of Related Party	Country of Incorporation
Themis Life Style Private LimitedIndiaCarpo Medical LimitedUnited KingdomArtemis Biotech LimitedIndiaAssociateIndiaLong Island Nutrionals Private LimitedIndiaGujarat Themis Biosyn LimitedIndiaJoint VentureIndiaRichter Themis Medicare (India) Private LimitedIndiaEnterprises over which KMPs are able to exercise significant influenceIndiaThemis Distributors Private LimitedIndiaVividh Distributors Private LimitedIndia		
Carpo Medical LimitedUnited Kingdom IndiaArtemis Biotech LimitedIndiaAssociate Long Island Nutrionals Private LimitedIndiaJoint Venture Richter Themis Medicare (India) Private LimitedIndiaFaterprises over which KMPs are able to exercise significant influence Themis Distributors Private LimitedIndia		
Artemis Biotech LimitedIndiaAssociate Long Island Nutrionals Private Limited Gujarat Themis Biosyn LimitedIndia IndiaJoint Venture Richter Themis Medicare (India) Private LimitedIndiaEnterprises over which KMPs are able to exercise significant influence Themis Distributors Private LimitedIndiaIndia IndiaIndiaIndia IndiaIndiaIndia IndiaIndiaIndia IndiaIndia		
Associate Long Island Nutrionals Private Limited Gujarat Themis Biosyn LimitedIndia IndiaJoint Venture Richter Themis Medicare (India) Private LimitedIndiaEnterprises over which KMPs are able to exercise significant influence Themis Distributors Private LimitedIndiaIndia IndiaIndiaIndia IndiaIndiaIndia IndiaIndiaIndia IndiaIndia		United Kingdom
Long Island Nutrionals Private LimitedIndiaGujarat Themis Biosyn LimitedIndiaJoint VentureIndiaRichter Themis Medicare (India) Private LimitedIndiaEnterprises over which KMPs are able to exercise significant influenceIndiaThemis Distributors Private LimitedIndiaVividh Distributors Private LimitedIndia	Artemis Biotech Limited	India
Long Island Nutrionals Private LimitedIndiaGujarat Themis Biosyn LimitedIndiaJoint VentureIndiaRichter Themis Medicare (India) Private LimitedIndiaEnterprises over which KMPs are able to exercise significant influenceIndiaThemis Distributors Private LimitedIndiaVividh Distributors Private LimitedIndia		
Gujarat Themis Biosyn LimitedIndiaJoint Venture Richter Themis Medicare (India) Private LimitedIndiaEnterprises over which KMPs are able to exercise significant influence Themis Distributors Private LimitedIndiaIndiaIndiaVividh Distributors Private LimitedIndia		to die
Joint Venture India Richter Themis Medicare (India) Private Limited India Enterprises over which KMPs are able to exercise significant influence India Themis Distributors Private Limited India Vividh Distributors Private Limited India		
Richter Themis Medicare (India) Private LimitedIndiaEnterprises over which KMPs are able to exercise significant influenceIndiaThemis Distributors Private LimitedIndiaVividh Distributors Private LimitedIndia	Gujarat Themis Biosyn Limited	India
Richter Themis Medicare (India) Private LimitedIndiaEnterprises over which KMPs are able to exercise significant influenceIndiaThemis Distributors Private LimitedIndiaVividh Distributors Private LimitedIndia	Joint Venture	
Enterprises over which KMPs are able to exercise significant influenceIndiaThemis Distributors Private LimitedIndiaVividh Distributors Private LimitedIndia		India
Themis Distributors Private LimitedIndiaVividh Distributors Private LimitedIndia		
Vividh Distributors Private Limited India	Enterprises over which KMPs are able to exercise significant influence	
		India
Vividh Margi Investments Private Limited India	Vividh Distributors Private Limited	India
	Vividh Margi Investments Private Limited	India
Key Managerial Personnel		
Dr. Dinesh S. Patel (Executive Vice Chairman)	, , ,	
Dr. Sachin D. Patel (Managing Director and CEO)		
Jayshree D. Patel		
Tushar J. Dalal (Chief Financial Officer)		
Sangameshwar Iyer (Company Secretary)		
Humayun Dhanrajgir (Director)		
Vijay Gopi Kishan Agarwal (Director)		
Hoshang Noshirwan Sinor (Director)		
Rajneesh Kedarnath Anand (Director)		
Hariharan Subramaniam (Director)	· · ·	
Lajos Kovacs (Director)		
Gulasci Mihaly Gabor (Director)	Gulasci Minaly Gabor (Director)	
Relatives of Key Managerial Personnel	Relatives of Key Managerial Personnel	
Meena A. Patel		
Hemlata B. Patel	Hemlata B. Patel	
Reena S. Patel		



(ii) Transactions with related parties Name	Nature of Transaction	March 31, 2019	(₹ in Lakhs) March 31, 2018
Vividh Distributors Private Limited	Sale of finished goods (net)	794.83	1,070.86
	Freight and other Expenses	1.67	2.37
	Electricity Charges	-	-
	Telephone Charges	-	-
Themis Distributors Private Limited	Sale of finished goods (net)	1,004.77	2,028.32
	Freight and other Expenses	0.38	0.19
	Electricity Charges	-	0.18
	Telephone Charges	-	0.07
Vividh Margi Investments Private Limited	Sale of finished goods (net)	485.08	892.49
	Freight and other Expenses	1.08	1.38
	Electricity Charges	3.96	3.10
	Telephone Charges	0.02	0.13
Richter Themis Medicare (India) Private Limited	Sale of finished goods (net)	-	5.55
	Purchase of goods	111.82	191.87
	Dividend Income	150.92	150.92
Gujarat Themis Biosyn Limited	Sale of finished goods (net)	114.44	219.37
	Purchase of goods	131.35	230.21
Long Island Nutrionals Private Limited	Purchase of goods	-	47.16
Carpo Medical Limited	Sale of finished goods (net)	35.36	-
	Internet on Fixed Device		12.14
Dr. Dinesh S. Patel	Interest on Fixed Deposit	-	13.11
Dr. Sachin D. Patel	Interest on Fixed Deposit	-	6.01
Mrs. Jayashree D. Patel	Interest on Fixed Deposit	-	25.04
	Remuneration Paid	-	45.39
Mrs. Meena A. Patel	Interest on Fixed Deposit	-	0.64
Mrs Hemlata B. Patel	Interest on Fixed Deposit	-	0.69



/

Notes to Financial Statements for the year ended 31st March, 2019

(iii) Outstanding balances arising from sales/purchases of goods		(₹ in Lakhs)
Name	March 31, 2019	March 31, 2018
Trade Receivables		
Vividh Distributors Private Limited	300.44	456.26
Themis Distributors Private Limited	437.37	1,025.34
Vividh Margi Investments Private Limited	78.83	279.65
Richter Themis Medicare (India) Private Limited	38.09	37.99
Gujarat Themis Biosyn Limited	85.54	80.78
Carpo Medical Limited	35.36	-

(iv) Key management personnel compensation		(₹ in Lakhs)
	March 31, 2019	March 31, 2018
Short term employee benefits	235.43	171.27
Post-employment benefits	-	-
Long term employee benefits*	-	-
Directors sitting fees	12.00	17.60
Employee share based payment	-	1.40
Total	247.43	190.27

*The amounts of Long term employee benefits cannot be seperately identified from the composite amount advised by the actuary/valuer.

(v) Terms and conditions of transactions with related parties

The sales to and purchases from related parties are made on terms equivalent to those that prevail in arm's length transactions. Outstanding balances at the year end are unsecured and interest free and settlement occurs in cash. The Company has issued financial guarantees to the lender on behalf of its associate Company amounted to INR 250.00 Lakhs (March 31, 2018 : INR 250.00 Lakhs). For the year ended March 31, 2019, the Company has not recorded any impairment of receivables relating to amount owed by related parties (March 31, 2018: NIL). This assessment is undertaken each financial year through examining the financial position of the related party and market in which the related party operates.

35. SEGMENT REPORTING

The company primarily operates in one business segment only i.e. Pharmaceuticals, which is the only reportable segment. There is no other segment which requires reporting as per Ind AS 108 "Operating Segments".

Information about geographical areas

Revenue from external customers

The company is domiciled in India. The amount of its revenue from external customers broken down by location of the customers is shown in the table below:

		(₹ in Lakhs)
	March 31, 2019	March 31, 2018
India	11,618.03	16,862.86
Outside India	6,674.95	4,218.29
Total	18,292.98	21,081.15

Revenue arising from sale of products to one customer amounted to INR 2,005.32 Lakhs (March 31, 2018: two customers amounted to INR 2,374.16 Lakhs and 2,115.96 Lakhs), exceeds 10% of revenue from operations of the Company.



36. FAIR VALUE MEASUREMENTS

. Financial Instruments by Category (₹ in Lakhs				(₹ in Lakhs)
Particulars	Carrying Amount		Fair Value	
Particulars	March 31, 2019	March 31, 2018	March 31, 2019	March 31, 2018
FINANCIAL ASSETS				
Amortised cost				
Investments in Government Securities	0.58	0.58	0.58	0.58
Trade Receivables	7,326.09	6,862.74	7,326.09	6,862.74
Cash and Cash Equivalents	172.86	448.23	172.86	448.23
Security Deposits	330.33	317.13	330.33	317.13
Other Bank Balances	169.61	242.12	169.61	242.12
Other Financial Assets	102.50	101.73	102.50	101.73
FVTPL				
Investment in Equity Instruments	14.30	15.50	14.30	15.50
Investments in Bonds and Debentures	10.00	10.00	10.00	10.00
Total	8,126.27	7,998.03	8,126.27	7,998.03
FINANCIAL LIABILITIES				
Amortised cost				
Borrowings	8,180.29	7,999.94	8,180.29	7,999.94
Trade Payables	3,501.91	3,054.44	3,501.91	3,054.44
Other financial liabilities	3,603.26	2,284.63	3,603.26	2,284.63
Total	15,285.46	13,339.01	15,285.46	13,339.01

The management assessed that the fair value of cash and cash equivalent, trade receivables, trade payables, and other current financial assets and liabilities approximate their carrying amounts largely due to the short term maturities of these instruments.

The fair values of non current borrowings are based on discounted cash flows using a current borrowing rate. They are classified as level 3 fair values in the fair value hierarchy due to the use of unobservable inputs, including own credit risk.

ii. Fair Value Hierarchy

This section explains the judgements and estimates made in determining the fair values of the financial instruments that are recognised and measure at fair value. To provide an indication about the reliability of the inputs used in determining fair value, the company has classified its financial instruments into three levels prescribed under the accounting standard. An explanation of each level follows underneath the table:



Assets and liabilities measured at fair value - recurring fair value measurement: (₹ in La							n Lakhs)	
March 31, 2019					March 31, 2	2018		
	Fair va	alue measure	ment using		Fair va	alue measure	ment using	
Particulars	Quoted prices in active markets (Level 1)	Significant Observable Inputs (Level 2)	Significant Unobservable Inputs (Level 3)	Total	Quoted prices in active markets (Level 1)	Significant Observable Inputs (Level 2)	Significant Unobservable Inputs (Level 3)	Total
Financial Assets								
Fair Value Through								
Profit and Loss								
Investment in Equity	12.07	-	2.23	14.30	13.27	-	2.23	15.50
Instruments								
Investments in Bonds	-	-	10.00	10.00	-	-	10.00	10.00
and Debentures								
Total Assets	12.07	-	12.23	24.30	13.27	-	12.23	25.50

There have been no transfers among Level 1, Level 2 and Level 3 during the period

Level 1 - Level 1 hierarchy includes financial instruments measured using quoted prices. This includes listed equity instruments, mutual funds that have quoted price. The fair value of all equity instruments which are traded in the stock exchanges is valued using the closing price as at the reporting period. The mutual funds are valued using the closing NAV.

Level 2 - The fair value of financial instruments that are not traded in an active market is determined using valuation techniques which maximise the use of observable market data and rely as little as possible on entity-specific estimates. If all significant inputs required to fair value an instrument are observable, the instrument is included in level 2.

Level 3 - If one or more of the significant inputs are not based on observable market data, the instrument is included in level 3.

iii. Valuation technique used to determine fair value

Specific Valuation techniques used to value financial instruments include:

- the use of quoted market prices or dealer quotes for similar instruments

- the fair value of the remaining financial instruments is determined using discounted cash flow analysis

The fair value of unquoted equity instruments and unquoted bonds is not significantly different from their carrying value and hence the management has considered their carrying amount as fair value.

iv. Valuation processes

The finance department of the company includes a team that performs the valuations of financial assets and liabilities required for financial reporting purposes, including level 3 fair values. This team reports directly to the chief financial officer (CFO) and the audit committee (AC). Discussions of valuation processes and results are held between the CFO, AC and the valuation team at least once every three months, in line with the company's quarterly reporting periods.



37. FINANCIAL RISK MANAGEMENT

The Company's activity exposes it to market risk, liquidity risk and credit risk. Company's overall risk management focuses on the unpredictibility of financial markets and seeks to minimise potential adverse effects on the financial performance of the company. This note explains the sources of risk which the entity is exposed to and how the company manages the risk.

(A) Credit risk

Credit risk is the risk that the counterparty will not meet its obligations leading to a financial loss. Credit risk arises from cash and cash equivalents, financial assets carried at amortised cost and deposits with banks and financial institutions, as well as credit exposures to customers including outstanding receivables.

i. Credit risk management

Credit risk has always been managed by the company through credit approvals, establishing credit limits and continuously monitoring the creditworthiness of customers to which the company grants credit terms in the normal course of business.

The company considers the probability of default upon initial recognition of asset and whether there has been a significant increase in credit risk on an ongoing basis throughout each reporting period. To assess whether there is a significant increase in credit risk the Company compares the risk of a default occurring on the asset as at the reporting date with the risk of default as at the date of initial recognition. It considers available reasonable and supportive forwarding-looking information.

In general, it is presumed that credit risk has significantly increased since initial recognition if the payments are more than 30 days past due.

A default on a financial asset is when the counterparty fails to make contractual payments of when they fall due. This definition of default is determined by considering the business environment in which entity operates and other macro-economic factors.

ii. Provision for expected credit losses

The company follows 'simplified approach' for recognition of loss allowance on Trade receivables.

As a practical expedient, the Company uses a provision matrix to determine impairment loss allowance on portfolio of its trade receivables. The provision matrix is based on its historically observed default rates over the expected life of the trade receivables and is adjusted for forward-looking estimates. At every reporting date, the historical observed default rates are updated and changes in the forwardlooking estimates are analyzed.

iii. Reconciliation of loss allowance provision - Trade receivables

	(₹ in Lakhs)
Particulars	
Loss allowance on April 1, 2017	1,659.09
Changes in loss allowance	(48.31)
Loss allowance on March 31,2018	1,610.78
Changes in loss allowance	88.37
Loss allowance on March 31, 2019	1,699.15



(B) Liquidity risk

Liquidity risk is the risk that the Company will not be able to meet its financial obligations as they become due. The Company manages its liquidity risk by ensuring, as far as possible, that it will always have sufficient liquidity to meet its liabilities when due. The Company consistently generated sufficient cash flows from operations to meet its financial obligations. Also, the Company has unutilized credit limits with banks.

Management monitors rolling forecasts of the company's liquidity position (comprising the undrawn borrowing facilities) and cash and cash equivalents on the basis of expected cash flows. In addition, the company's liquidity management policy involves projecting cash flows and considering the level of liquid assets necessary to meet these, monitoring balance sheet liquidity ratios against internal and external regulatory requirements.

Maturities of financial liabilities

The tables have been drawn up based on the undiscounted cash flows of financial liabilities based on the earliest date on which the Company can be required to pay. In the table below, borrowings include both interest and principal cash flows. To the extent that interest rates are floating rate, the undiscounted amount is derived from interest rate curves at the end of the reporting period.

					(₹ in Lakhs)
Contractual maturities of financ		Contractual cash flows			
Particulars	Carrying Amount	Total	Less than 1 year	1 to 5 years	More than 5 years
March 31, 2019					
Borrowings	8,180.29	8,913.07	8,036.82	876.25	-
Trade payables	3,501.91	3,501.91	3,501.91	-	-
Other financial liabilities	3,603.26	3,603.26	3,603.26	-	-
Total financial liabilities	15,285.46	16,018.24	15,141.99	876.25	-
March 31, 2018					
Borrowings	7,999.94	8,832.71	7,589.01	1,243.70	-
Trade payables	3,054.44	3,054.44	3,054.44	-	-
Other financial liabilities	2,284.63	2,284.63	2,284.63	-	-
Total financial liabilities	13,339.01	14,171.78	12,928.08	1,243.70	-

(C) Market risk

Market risk is the risk that the fair value of future cash flows of a financial instrument will fluctuate because of change in market prices. Market risk comprises three types of risk: foreign currency risk, interest rate risk and other price risk such as commodity risk.

(i) Foreign currency risk

Foreign currency risk is the risk of impact related to fair value or future cash flows of an exposure in foreign currency, which fluctuate due to changes in foreign exchange rates. The Company's exposure to the risk of changes in foreign exchange rates relates primarily to the external commercial borrowings and export receivables.

The Company evaluates exchange rate exposure arising from foreign currency transactions and follows established risk management policies and standard operating procedures to mitigate the risks.



(a) The company exposure to foreign currency risk at the end of the reporting period expressed in INR lakhs, are as follows

					(₹ in Lakhs)
	USD	EURO	AUD	GBP	Total
March 31, 2019					
Trade Receivables	1,519.78	219.92	-	35.36	1,775.06
Trade Payable	(264.64)	-	(13.16)	-	(277.80)
Foreign Currency Borrowings	(1,474.04)	-	-	-	(1,474.04)
Other receivables	-	-	-	-	-
Net exposure to foreign currency risk	(218.90)	219.92	(13.16)	35.36	23.22
March 31, 2018					
Trade Receivables	890.20	40.43	-	-	930.63
Trade Payable	(295.33)	(0.57)	(19.72)	-	(315.62)
Foreign Currency Borrowings	(1,663.32)	-	-	-	(1,663.32)
Other receivables	-	-	-	-	-
Net exposure to foreign currency risk	(1,068.45)	39.86	(19.72)	-	(1,048.31)

(b) Foreign currency sensitivity

1% increase or decrease in foreign exchange rates will have the following impact on profit before tax:

	201	8-19	201	7-18
	1% Increase	1% Decrease	1% Increase	1% Decrease
USD	(2.19)	2.19	(10.68)	10.68
EURO	2.20	(2.20)	0.40	(0.40)
AUD	(0.13)	0.13	(0.20)	0.20
GBP	0.35	(0.35)	-	-
Net Increase/(decrease) in profit or loss	0.23	(0.23)	(10.48)	10.48

(ii) Interest rate risk

The Company's main interest rate risk arises from long-term borrowings with variable rates, which expose the Company to cash flow interest rate risk. Company policy is to maintain most of its borrowings at fixed rate using interest rate swaps to achieve this when necessary. During March 31, 2019 and March 31, 2018, the company's borrowings at variable rate were mainly denominated in USD.

The company's fixed rate borrowings are carried at amortised cost. They are therefore not subject to interest rate risk as defined in Ind AS 107, since neither the carrying amount nor the future cash flows will fluctuate because of a change in market.

(a) Interest rate risk exposure

The exposure of the company's borrowing to interest rate changes at the end of the reporting period are as follows:

		(₹ in Lakhs)
Particulars	March 31, 2019	March 31, 2018
Variable rate borrowings	1,474.04	1,409.22
Fixed rate borrowings	6,706.25	6,590.72
Total borrowings	8,180.29	7,999.94
% of borrowings at variable rate	18%	18%



(b) Sensitivity

Profit or loss is sensitive to higher/lower interest expense from borrowings as a result of changes in interest rates.

		(₹ in Lakhs)		
Particulars	Impact on pr	act on profit before tax		
	March 31, 2019	March 31, 2018		
Interest rates - increase by 50 basis points*	7.37	7.05		
Interest rates - decrease by 50 basis points*	(7.37	(7.05)		
*holding all other variables constant				

*holding all other variables constant.

(iii) Commodity Price risk

The Company's operating activities involve purchase and sale of Active Pharmaceutical Ingredients (API), whose prices are exposed to the risk of fluctuation over short periods of time. Commodity price risk exposure is evaluated and managed through procurment and other related operating policies. As of March 31, 2019 and March 31, 2018 the Company had not entered into any material derivative contracts to hedge exposure to fluctuations in commodity prices.

38. CAPITAL MANAGEMENT

For the purpose of the company's capital management, capital includes issued equity capital, share premium and all other equity reserves attributable to the equity holders of the Company. The primary objective of the Company's capital management is to maximise the shareholder value.

The company manages its capital structure and makes adjustments in light of changes in economic conditions and the requirements of the financial covenants. To maintain or adjust the capital structure, the company may adjust the dividend payment to shareholders, return capital to shareholders or issue new shares. The company monitors capital using a gearing ratio, which is net debt divided by total capital plus net debt. The company includes within debt, interest bearing loans and borrowings, trade and other payables, less cash and cash equivalents.

(₹ in L			
Particulars	March 31, 2019	March 31, 2018	
Borrowings	8,180.29	7,999.94	
Trade payables	3,501.91	3,054.44	
Other Financial Liabilities	3,603.26	2,284.63	
Less: cash and cash equivalents	(172.86)	(448.23)	
Less: Other Bank Balance	(169.61)	(242.12)	
Net Debt	14,942.99	12,648.66	
Equity Share capital	918.09	918.09	
Other Equity	13,415.61	14,684.92	
Total Capital	14,333.71	15,603.01	
Capital and net debt	29,276.70	28,251.67	
Gearing ratio	51.04	44.77	



39. ASSETS GIVEN AS COLLATERAL SECURITY AGAINST BORROWINGS

The carrying amount of assets given as collateral security for current and non current borrowings are:			
Particulars	March 31, 2019	March 31, 2018	
CURRENT ASSETS			
Trade Receivables	7,326.09	6,862.74	
Inventories	5,335.27	4,957.53	
Total current assets	12,661.36	11,820.27	
NON CURRENT ASSETS			
Property, plant and equipment	12,421.53	12,649.88	
Total non current assets	12,421.53	12,649.88	

40. DETAILS OF DUES TO MICRO AND SMALL ENTERPRISES AS DEFINED UNDER MICRO, SMALL AND MEDIUM ENTERPRISES DEVELOPMENT ACT. 2006 (MSMED ACT. 2006)

ACT, 2006 (MSMED ACT, 2006)		(₹ in Lakhs)
Particulars	March 31, 2019	March 31, 2018
Principal amount due to suppliers under MSMED Act, 2006*	28.98	122.69
Interest accrued and due to suppliers under MSMED Act, on the above amount	-	-
Payment made to suppliers (other than interest) beyond the appointed day,	-	-
during the year		
Interest paid to suppliers under MSMED Act, (other than Section 16)	-	-
Interest paid to suppliers under MSMED Act, (Section 16)	-	-
Interest due and payable to suppliers under MSMED Act, for payment already	-	-
made		
Interest accrued and remaining unpaid at the end of the year to suppliers under	-	-
MSMED Act, 2006		

*Amount includes due and unpaid of INR 28.98 Lakhs (March 31, 2018: INR 122.69 Lakhs)

The information has been given in respect of such vendors to the extent they could be identified as "Micro and Small" enterprises on the basis of information available with the Company.

41. DEFERRAL/CAPITALISATION OF EXCHANGE DIFFERENCES

The Ministry of Corporate Affairs (MCA) has issued the amendment dated December 29, 2011 to AS 11 "The Effects of Changes in Foreign Exchange Rates", to allow companies deferral/capitalization of exchange differences arising on long-term foreign currency monetary items. In accordance with the amendment/earlier amendment to AS 11, the Company has capitalised exchange loss, arising on long-term foreign currency loan to the cost of plant and equipments.

Accordingly foreign exchange gain/(loss) adjusted against:		(₹ in Lakhs)
Particulars	March 31, 2019	March 31, 2018
Cost of the assets / Capital work in progress	71.59	4.46
Amortised in the current year	24.80	14.50

42. DISCLOSURES REQUIRED UNDER SECTION 186(4) OF THE COMPANIES ACT, 2013

				(₹ in Lakhs)
Name of the Party	Nature	Purpose	March 31, 2019	March 31, 2018
Long Island Nutritionals Private Limited -	Corporate	Borrowings	250.00	250.00
Associate	Guarantee			



43. STANDARDS ISSUED BUT NOT YET EFFECTIVE

The amendment to standard issued up to the date of issuance of the Company's financial statements, but not yet effective as of the date of the Company's financial statements is disclosed below. The Company intends to adopt the amendment to standard when it becomes effective.

Amendment to Ind AS 12, Income taxes:

On March 30, 2019, the Ministry of Corporate Affairs issued amendments to the guidance in Ind AS 12, Income Taxes, in connection with accounting for dividend distribution taxes.

The amendment clarifies that an entity shall recognize the income tax consequences of dividends in profit or loss, other comprehensive income or equity according to where the entity originally recognized those past transactions or events.

Effective date for application of this amendment is annual period beginning on or after April 1, 2019. The Company is currently evaluating the effect of this amendment on the standalone financial statements.

Ind AS 12, Appendix C, Uncertainty over Income Tax Treatments:

On March 30, 2019, the Ministry of Corporate Affairs has notified Ind AS 12, Appendix C, Uncertainty over Income Tax Treatments which is to be applied while performing the determination of taxable profit (or loss), tax bases, unused tax losses, unused tax credits and tax rates, when there is uncertainty over income tax treatments under Ind AS 12. According to the appendix, companies need to determine the probability of the relevant tax authority accepting each tax treatment, or group of tax treatments, that the companies have used or plan to use in their income tax filing which has to be considered to compute the most likely amount or the expected value of the tax treatment when determining taxable profit (tax loss), tax bases, unused tax losses, unused tax credits and tax rates.

The standard permits two possible methods of transition :

- Full retrospective approach Under this approach, Appendix C will be applied retrospectively to each prior reporting period presented in accordance with Ind AS 8, Accounting Policies, Changes in Accounting Estimates and Errors, without using hindsight, and
- Retrospectively with cumulative effect of initially applying Appendix C recognized by adjusting equity on initial application, without adjusting comparatives.

The effective date for adoption of Ind AS 12 Appendix C is annual periods beginning on or after April 1, 2019. The Company will adopt the standard on April 1, 2019 and has decided to adjust the cumulative effect in equity on the date of initial application i.e. April 1, 2019 without adjusting comparatives.

The effect on adoption of Ind AS 12 Appendix C would be insignificant in the standalone financial statements.

Amendment to Ind AS 19, plan amendment, curtailment or settlement:

On March 30, 2019, the Ministry of Corporate Affairs issued amendments to Ind AS 19, Employee Benefits, in connection with accounting for plan amendments, curtailments and settlements.



The amendments require an entity:

- To use updated assumptions to determine current service cost and net interest for the remainder of the period after a plan amendment, curtailment or settlement; and
- To recognize in profit or loss as part of past service cost, or a gain or loss on settlement, any reduction in a surplus, even if that surplus was not previously recognized because of the impact of the asset ceiling.

Effective date for application of this amendment is annual period beginning on or after April 1, 2019. The Company does not have any impact on account of this amendment.

Ind AS 116-Leases:

Ind AS 116, Leases : On March 30, 2019, the Ministry of Corporate Affairs has notified Ind AS 116, Leases. Ind AS116 will replace the existing leases standard, Ind AS 17, Leases, and related interpretations. The standard sets out the principles for the recognition, measurement, presentation and disclosure of leases for both parties to a contract i.e., the lessee and the lessor. Ind AS 116 introduces a single lessee accounting model and requires the lessee to recognize assets and liabilities for all leases with a term of more than twelve months, unless the underlying asset is of low value. Currently, operating lease expenses are charged to the Statement of Profit and Loss. The standard also contains enhanced disclosure requirements for lessees. Ind AS 116 substantially carries forward the lessor accounting requirements in Ind AS 17. The effective date for the adoption of Ind AS 116 is annual periods beginning on or after April 1, 2019. The standard permits two possible methods of transition :

- Full retrospective Retrospectively to each prior period presented applying Ind AS 8, Accounting Policies, Changes in Accounting Estimates and Errors.
- Modified retrospective Retrospectively, with the cumulative effect of initially applying the standard recognized at the date of initial application

Under modified retrospective approach, the lessee records the lease liability as the present value of the remaining lease payments, discounted at the incremental borrowing rate and the right of use asset either as :

• Its carrying amount as if the standard had been applied since the commencement date, but discounted at the lessee's incremental borrowing rate at the date of initial application, or

An amount equal to the lease liability, adjusted by the amount of any prepaid or accrued lease payments related to that lease recognized under Ind AS 17 immediately before the date of initial application.

Significant Accounting Policies and Notes Forming Part of the Financial Statements. 1 to 43

As per our report of even date attached

For R. P. Sardar & Co. Chartered Accountants Firm Registration No: 109273W

Raju P. Sardar

Proprietor Membership No: 037845

Place: Mumbai Date: May 28, 2019

For and on behalf of the Board

Sangameshwar Iyer Company Sectretary (Membership No.: ACS 6818)

Tushar J. Dalal Chief Financial Officer Hoshang Sinor Chairman (DIN: 00074905)

Dr. Sachin Patel Managing Director & CEO (DIN: 00033353)

NOTES



THEMIS MEDICARE LIMITED

CIN: L24110GJ969PLC001590

Regd Office: 69/A, GIDC, VAPI- 396 195. DISTRICT – VALSAD, GUJARAT, INDIA.

Website : www.themismedicare.com E-mail : themis@themismedicare.com

Attendance Slip for 49th Annual General Meeting

Name of Shareholder: _

Reg. Folio No. / Client ID No.: _

No. of Shares held: _

I hereby record my presence at the 49th Annual General Meeting of the Company on Tuesday, the 27th August, 2019 at 10.30 am at 69/A GIDC Industrial Este, Vapi – 396 195, Dist. Valsad, Gujarat.

First / Sole holder / Proxy

Second holder / Proxy Third holder / Proxy F

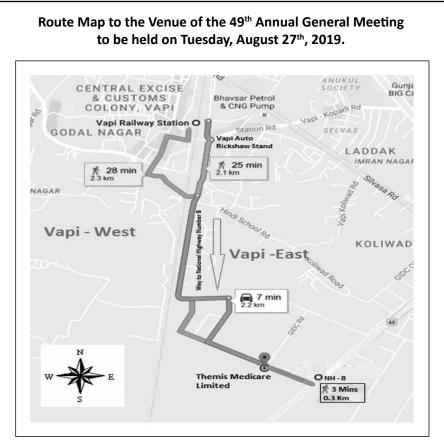
Fourth holder / Proxy

2018 2019

Note :

i

- 1. Please fill this Attendance Slip and hand it over at the meeting hall.
- 2. Shareholder/Proxy Holder/Auth. Representatives are requested to show their Photo ID proof for attending the meeting. Joint shareholders may obtain additional attendance slip on request.
- 3. Auth. Representatives of Corporate members shall produce proper authorisation issued in their favour.
- 4. This Attendance Slip is valid only in case shares are held as on the cut-off date i.e. 16th August, 2019.



Themis Medicare Limited

Plot NO. 69-A, G.I.D.C. Industrial Estate, Vapi, Dist-Valsad-396 195, Gujarat. Landmark: Next to Richter Themis Medicare (I) Pvt. Ltd. Distance from Vapi Railway Station: 2.2 Km





THEMIS MEDICARE LIMITED

CIN: L24110GJ969PLC001590

Regd Office: 69/A, GIDC, VAPI- 396 195. DISTRICT - VALSAD, GUJARAT, INDIA.

Website : www.themismedicare.com E-mail : themis@themismedicare.com

Proxy Form for 49th Annual General Meeting

[Pursuant to Section 105(6) of the Companies Act, 2013 and Rule 19(3) of the Companies (Management and Administration) Rules, 2014]

Name of the Member(s):	
Registered address:	
E-mail Id:Folio No. / Client ID No.:	DP ID No
I / We, being the member(s) of	Shares of THEMIS MEDICARE LIMITED, hereby appoint
1. Name:	E-mail Id:
Address:	Signature: or failing him
2. Name:	E-mail Id:
Address:	Signature: or failing him
3. Name:	E-mail Id:
Address:	Signature: or failing him

as my/our proxy to attend and vote (on a poll) for me/us and on my/our behalf at the 49th Annual General Meeting of the Company to be held on Tuesday, 27th August, 2019 at 10.30 a.m. at Plot no. 69-A, GIDC Industrial Estate, Vapi, Dist. Valsad, Gujarat-396 195 and at any adjournment thereof in respect of such resolutions as are indicated below:

Resolution number	Resolution	Vote (Optional see Note 2) (Please mention no. of shares)		
		For	Against	Abstain
Ordinary bu	isiness			
1.	To receive, consider and adopt the Audited Standalone and Consolidated Financial Statements of the Company for the financial year ended 31 st March 2019, together with the Auditors' Report and Directors' Report thereon.			
2.	To appoint a Director in place of Mr. Lajos Kovacs (DIN 01297326) who retires by rotation and being eligible, offers himself for re-appointment.			
Special busi	ness		÷	
3.	To fix the remuneration of M/s. B. J. D. Nanabhoy & Co., Cost Accountants, Mumbai.			
4.	Appointment of Dr. Gabor Gulacsi (DIN: 06975242) as a Non Executive Director, liable to retire by rotation.			
5.	Re-appointment of Mr. Hoshang Sinor (DIN: 00074905) as an Independent Director for a second term of three consecutive years, in terms of Section 149 of the Companies Act, 2013.			
6.	Re-appointment of Mr. Humayun Dhanrajgir (DIN: 00004006) as an Independent Director for a second term of two consecutive years, in terms of Section 149 of the Companies Act, 2013.			
7.	Re-appointment of Mr. Vijay Agarwal (DIN: 00058548) as an Independent Director for a second term of four consecutive years, in terms of Section 149 of the Companies Act, 2013.			
8.	Re-appointment of Mr. Hariharan Subramaniam (DIN: 00162200) as an Independent Director for a second term of five consecutive years, in terms of Section 149 of the Companies Act, 2013.			
9.	Continuation of Mr. Hoshang Sinor (DIN: 00074905) as an Independent Director of the Company who will be attaining the age of Seventy-five years during second terms.			
10.	Restructuring of existing Remuneration payable to Dr. Dinesh S. Patel (DIN: 00033273) as a Whole-Time Director designated as "Executive Vice Chairman".			
11.	Restructuring of existing Remuneration payable to Mrs. Jayshree D. Patel (DIN: 00033316) as a Whole- Time Director.			
12.	Restructuring of existing Remuneration payable to Dr. Sachin D. Patel (DIN: 00033353) as Managing Director & CEO.			
Signed this	day of 2019.			

Signature of the member Signature of the proxy holder(s)

Notes :

1. This form, in order to be effective, should be duly stamped, completed, signed and deposited at the registered office of the Company, not less than 48 hours before the Annual General Meeting (on or before August 25, 2019 at 10:30 a.m. IST).

2. It is optional to indicate your preference. If you leave the 'for', 'against' or 'abstain' column blank against any or all of the resolutions, your proxy will be entitled to vote in the manner as he/she may deem appropriate.



Signature(s)





11/12 Udyog Nagar Industrial Estate, S. V. Road, Goregaon (W), Mumbai - 400 104. Website : www.themismedicare.com