

**SpiceJet Limited** 319 Udyog Vihar, Phase-IV, Gurugram 122016, Haryana, India. Tel: + 91 124 3913939 Fax: + 91 124 3913844

February 28, 2025

Department of Corporate Services, BSE Limited, Phiroz Jeejeebhoy Towers, Dalal Street, Mumbai – 400001

#### Reference: Scrip Code: 500285 and Scrip ID: SPICEJET

#### Subject: Investor Presentation

Dear Sir,

Please find enclosed herewith the Investor Presentation on the unaudited standalone and consolidated financial results for the second quarter ended on September 30, 2024 and unaudited standalone and consolidated financial results for the third quarter ended on December 31, 2024.

This is for your information and further dissemination.

Thanking you,

Yours truly, For SpiceJet Limited

Chandan Sand Sr. VP (Legal) & Company Secretary

Encl.: As above

# Investor Presentation

#### Q3 & Q2 FY25



Spicejet F

SpiceJet.com

#### Disclaimer

Information contained in our presentation is intended solely for your personal reference. Such information is subject to change without prior notice, and it may not contain all material information concerning the Company. We assume no responsibility or liability for, the accuracy or completeness of, or any errors or omissions in, any information contained herein.

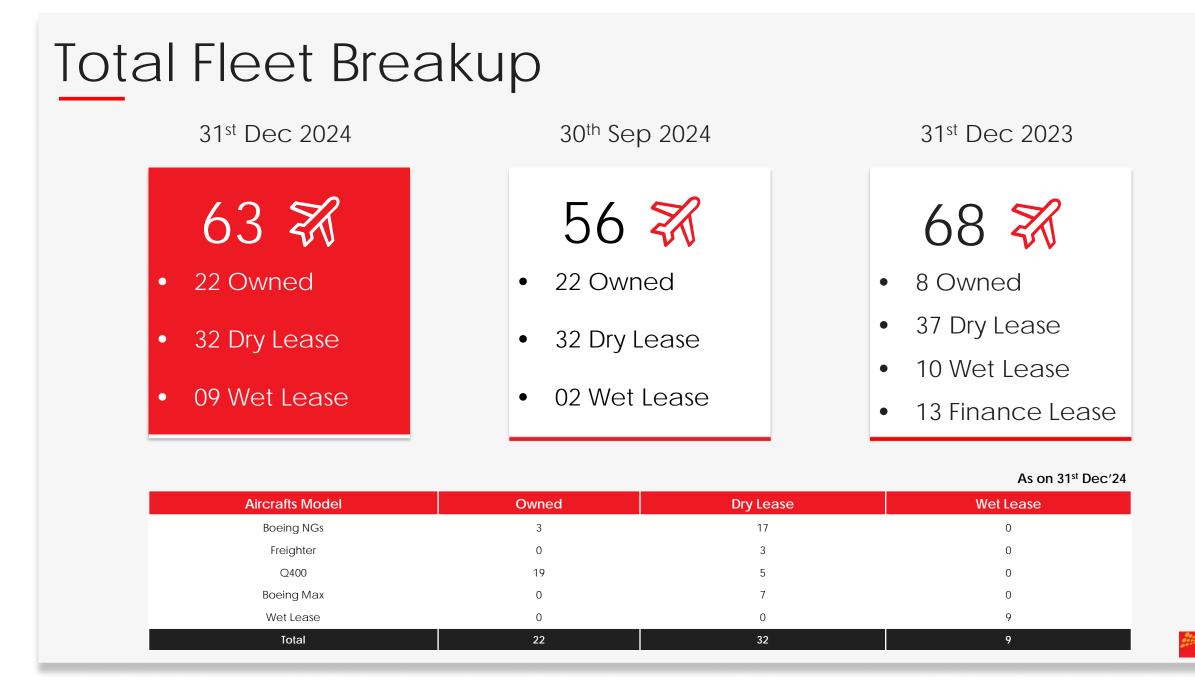
This presentation may contain certain statements which may be construed as forward-looking. The risks and uncertainties relating to these statements include, but are not limited to, risks and uncertainties regarding fluctuations in earnings, fluctuations in foreign exchange rates, our ability to manage growth, intense competition in aviation sector including those factors which may affect our cost advantage, wage fluctuations, our ability to attract and retain highly skilled professionals, time and cost overruns on various parameters, our ability to manage international operations, reduced demand for air travel, liability for damages, withdrawal or expiration of governmental fiscal incentives, political instability, legal restrictions on raising capital or general economic conditions affecting our industry.

The words "anticipate", "believe", "estimate", "expect", "intend" and similar expressions, as they relate to us, are intended to identify certain of such forward-looking statements. The Company may, from time to time, make additional written and oral forward-looking statements, including statements contained in our reports to shareholders. The Company does not undertake to update any forward-looking statements that may be made from time to time by or on behalf of the Company unless it is required by law.



## Fleet Breakup





#### Total Fleet Breakup

	No. of Aircraft				Aircraft
Fleet Type	S	ep 24	Dec 2	24	Ungrounded/Added
	Total	Operational	Total	Operational	
Boeing 737-700	5	2	5	3	1
Boeing 737-700F	3	0	3	0	0
Boeing 737-800	12	8	12	8	0
Boeing 737-900	3	1	3	1	0
Boeing 737-Max	7	0	7	0	0
Q400	24	5	24	7	2
Wet Lease	2	2	9	9	7
Total	56	18	63	28	10



#### Net Worth Positive

• As of December 2024, the net worth stood at ₹70 crore.



## Ouarterly Highlights

Q3FY25 vs Q2FY25



#### Executive Summary (Q3FY25 vs Q2FY25)

Particulars	Quarter Ended		Change (%)	
r di liculars	Dec 24	Sep 24		
ASKM (million)	2,497	2,117	18%	
Total income	16,507	10,767	53%	
RASK (INR)	6.61	5.09	30%	
Total Expenses	16,244	15,242	6.57%	
Operational CASK (INR)	5.48	6.41	-14.5%	
Forex CASK	0.42	0.11	285%	
Grounded Aircraft CASK	0.49	0.68	-28%	
Ungrounding CASK*	0.11	0	ND	
Total CASK	6.50	7.20	-9.7%	
EBITDAR	3,775	-821	560%	
EBITDA	2,097	-2,142	198%	
PAT	263	-4,475	106%	
PAT (Ex-Forex)	1,319	-4,243	131%	
* Expenses for ungrounding of aircraft			Amt. in INR million	



#### Revenue Breakup (Q3FY25 vs Q2FY25)

Particulars	Quarter Ended		Change (%)	
r articulars	Dec 24	Sep 24		
ASKM (million)	2,497	2,117	18%	
	Revenu	e Details		
Revenue from operations	12,311	9,110	35%	
Other income	4,196	1,656	153%	
Total	16,507	10,767	53%	
	Key Perform	ance Indices		
Load factor (RPKM/ASKM)	87%	83%	4.50%	
Pax Yield	4.96	4.56	8.8%	
Total RASK	6.61	5.09	30%	
Total Passenger RASK	4.57	3.86	18%	
Operating RASK	4.93	4.30	15%	
Other RASK	1.68	0.79	113%	

Amt. in INR million



#### Expense Breakup (Q3FY25 vs Q2FY25)

Particulars	Quai	Change (%)	
Falticulais	Dec 24	Sep 24	
ASKM (million)	2,497	2,117	18%
Aviation turbine fuel	4,700	4,329	9%
Aircraft lease rentals	1,678	1,321	27%
Airport charges	1,346	1,226	10%
Aircraft maintenance costs	1,714	1,418	21%
Other operating costs	211	559	-62%
Purchases of stock-in-trade	108	99	9%
Employee benefits expense	1,433	1,579	-9%
Finance costs	602	873	-31%
Depreciation and amortisation	1,461	1,553	-6%
Other expenses	1,936	2,052	-6%
Foreign exchange loss/(gain)(net)	1,056	233	354%
Total Expenses	16,244	15,242	10%
CASK (INR)	6.50	7.20	-9.7%
CASK Ex Fuel (INR)	4.62	5.15	-10.3%
CASK Ex Fuel Ex Forex (INR)	4.20	5.04	-16.8%
CASK only Fuel (INR)	1.88	2.04	-8%
Exchange Rate (USD/INR)	85.56	83.77	2%

Amt. in INR million



## Ouarterly Highlights

Q3FY25 vs Q3FY24



#### Executive Summary (Q3FY25 vs Q3FY24)

Particulars	Quarter Ended		Change (%)	
T articulars	Dec 24	Dec 23		
ASKM (million)	2,497	3,838	-35%	
Total income	16,507	21,487	-23%	
RASK (INR)	6.61	5.6	18%	
Total Expenses	16,244	24,486	-33.7%	
Operational CASK (INR)	5.48	6.10	-10%	
Forex CASK	0.42	0.07	505%	
Grounded Aircraft CASK	0.49	0.21	133%	
Ungrounding CASK*	0.11	0	ND	
Total CASK	6.50	6.38	1.9%	
EBITDAR	3,776	2,272	66%	
EBITDA	2,097	26	7845%	
PAT	263	-2,999	109%	
PAT (Ex-Forex)	1319	-2731	148%	



#### Revenue Breakup (Q3FY25 vs Q3FY24)

Particulars	Quarter Ended		Change (%)	
r articulars	Dec 24	Dec 23		
ASKM (million)	2,497	3,838	-35%	
	Revenue	e Details		
Revenue from operations	12,311	19,036	-35%	
Other income	4,196	2,451	71%	
Total	16,507 21,487		-23%	
	Key Perform	ance Indices		
Load factor (RPKM/ASKM)	87%	88%	-0.1%	
Pax Yield	4.96	4.98	-0.4%	
Total RASK	6.61	5.60	18%	
Total Passenger RASK	4.57	4.58	-0.2%	
Operating RASK	4.93	4.96	-0.6%	
Other RASK	1.68	0.64	163%	

Amt. in INR million



#### Expense Breakup (Q3FY25 vs Q3FY24)


Particulars	Qua	Change (%)	
Falticulais	Dec 24	Dec 23	Change (%)
ASKM (million)	2,497	3,838	-35%
Aviation turbine fuel	4,700	8,852	-47%
Aircraft lease rentals	1,678	2,245	-25%
Airport charges	1,346	1,779	-24%
Aircraft maintenance costs	1,714	2,393	-28%
Other operating costs	211	519	-59%
Purchases of stock-in-trade	108	165	-35%
Employee benefits expense	1,433	1,969	-27%
Finance costs	602	1,255	-52%
Depreciation and amortisation	1,461	1,825	-20%
Other expenses	1,936	3,215	-40%
Foreign exchange loss/(gain)(net)	1,056	268	294%
Total Expenses	16,244	24,486	-34%
CASK (INR)	6.50	6.38	2%
CASK Ex Fuel (INR)	4.62	4.07	13%
CASK Ex Fuel Ex Forex(INR)	4.20	4.0	5%
CASK only Fuel (INR)	1.88	2.31	-18%
Exchange Rate (USD/INR)	85.56	83.23	3%

Amt. in INR million



## Yearly Highlights

Nine Months Period Ended -Dec-24 vs Dec-23



#### Executive Summary (Nine Months Period Ended – Dec-24 vs Dec-23)

Particulars	Nine months	Change (%)	
T difficulars	Dec 24	Dec 23	
ASKM (million)	7,653	10,451	-27%
Total income	47,945	61,426	-22%
RASK (INR)	6.26	5.88	7%
Total Expenses	50,654	66,664	-24%
Operational CASK (INR)	5.95	6.02	-1%
Forex CASK	0.16	0.08	100%
Grounded Aircraft CASK	0.47	0.28	68%
Ungrounding CASK*	0.04	0	ND
Total CASK	6.62	6.38	4%
EBITDAR	9,495	7,934	20%
EBITDA	4,012	3,855	4%
PAT	-2,668	-5,284	50%
PAT (Ex-Forex)	-1,437	-4,479	68%

#### Revenue Breakup (Nine Months Period Ended – Dec-24 vs Dec-23)

Particulars	Nine month	Change (%)			
raniculars	Dec 24	Dec 23			
ASKM (million)	7,653	10,451	-27%		
	Revenue Details				
Revenue from operations	38,376	53,306	-28%		
Other income	9,569	8,120	18%		
Total	47,945	61,426	-22%		
	Key Perform	ance Indices			
Load factor (RPKM/ASKM)	88%	88%	0%		
Total RASK	6.26	5.88	7%		
Total Passenger RASK	4.6	4.67	-1.5%		
Operating RASK	5.01	5.1	-1.76%		
Other RASK	1.25	0.78	60%		

#### Expense Breakup (Nine Months Period Ended – Dec-24 vs Dec-23)

Particulars	Nine mont	Change (%)	
Falticulais	Dec 24	Dec 23	
ASKM (million)	7,653	10,451	-27%
Aviation turbine fuel	15,569	22,366	-30%
Aircraft lease rentals	5,483	4,079	34%
Airport charges	4,094	5,075	-19%
Aircraft maintenance costs	5,021	6,993	-28%
Other operating costs	1,360	1,923	-29%
Purchases of stock-in-trade	353	490	-28%
Employee benefits expense	4,724	5,843	-19%
Finance costs	2,343	3,608	-35%
Depreciation and amortisation	4,712	5,775	-18%
Other expenses	5,762	9,707	-41%
Foreign exchange loss/(gain)(net)	1,231	806	53%
Total Expenses	50,654	66,664	-24%
CASK (INR)	6.62	6.38	4%
CASK Ex Fuel (INR)	4.58	4.24	8%
CASK Ex Fuel Ex Forex(INR)	4.42	4.16	6%
CASK only Fuel (INR)	2.03	2.14	-5%
Exchange Rate (USD/INR)	85.56	83.23	3%

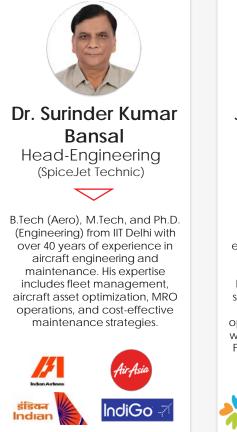
Amt. in INR million



## New Talent



#### New Talent






Joyakesh Podder

**Deputy CFO** 

Chartered Accountant (ICAI, 1991) with over 30 years of experience in finance, taxation, treasury, and business restructuring. His expertise includes financial strategy, risk management, ERP implementation, and cost optimization. He has also worked with SpiceJet as SVP - Finance & Financial Controller in his earlier stint. pwc

Club**Mahindra** 




Sunil Bansal

Head-Operations -Engineering (MRO) (SpiceJet Technic)  $\overline{\phantom{a}}$ 

A DGCA-certified Aircraft Maintenance Engineer (AME) with over 40 years of experience in aviation. His expertise includes aircraft inspections, asset recovery, and engine redelivery.









#### New Talent



Manisha Jha Assistant Vice President -Airworthiness & Quality

An aviation engineering expert with over 30 years of experience in aircraft maintenance, regulatory compliance, and airline operations. She was a founding member of Fly Big, where she successfully established the Engineering department, secured multiple regulatory approvals, and facilitated the airline's AOC acquisition.





Head-Accounts Payables

Chartered Accountant (ICAI, 1997) and Company Secretary (ICSI, 2000) with 25 years of experience in finance, accounting, taxation, and treasury management. His expertise includes SAP & Oracle implementation, budgeting, compliance, and financial plan.





Sanjeev Bhardwaj

Head-Taxation

 $\bigtriangledown$ 

Chartered Accountant (ICAI, 2004) with 20 years of experience in taxation, regulatory compliance, and financial planning. He specializing GST, direct & indirect taxes, international taxation, and regulatory affairs.





General Manager -Legal & Company Secretarial

Company Secretary (ICSI, 2007) with 17+ years of experience in corporate compliance, legal affairs, and regulatory frameworks. His expertise includes IPO preparation, SEBI regulations, mergers, fundraising, and corporate governance.





Karan Sharda

General Manager -Investor Relations

 $\overline{\phantom{a}}$ 

AGMP from IIM Ahmedabad and a Master's & Bachelor's in Mathematics from St. Stephen's College, Delhi University. With 16+ years of experience, he specializing in investor relations, business growth, strategic planning, and financial analysis.

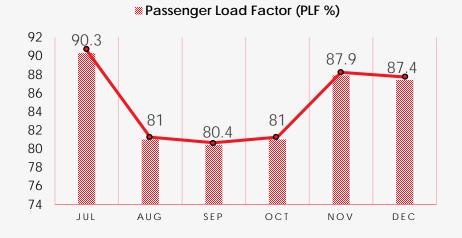




# Key Metrics

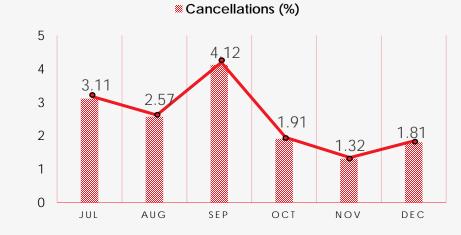


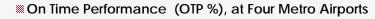
Key DGCA Metrics

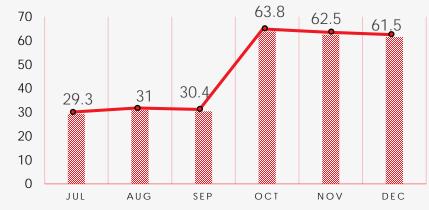


#### Passenger Market Share % (Pax Carried)









## Usage of Funds

Particulars	Amount as Proposed in the Offer Document	Amount Utilized	Total Unutilized Amount
Payment of Statutory Dues	6020	6020	0
Settlement of Creditor Liabilities	7500	6981	518
Ungrounding Cost	4100	2276	1823
New Fleet Induction	3700	350	3349
Payment of Employees Dues	1190	1203	-14
Airport Related Payments	1500	1234	268
General Corporate Purposes	5210	4965	242
Share Issue Expenses	780	784	0
Total	30,000	23,810	6,190

## Cash Balance

Particulars	Quarter Ended			
T difficulti	Dec 24	Sep 24	Dec 23	
Bank Balance	390	5840	1720	
Mutual Funds	1010	10	5	
Fixed Deposit	5980	18800	985	
Total Cash Balance	7,380	24,650	2710	

Particulars	Quarter Ended		
	Dec 24	Sep 24	Dec 23
Total Free Cash Balance	6,560	22,940	90



#### Inflow of Funds – On Conversion to Equity

Name	No of Warrants	Amount
Promoter Entity	13,14,08,514	2940
Other Warrant Subscribers	10,18,18,334	3820
Total	23,32,26,848	6760

## Credit Rating Upgrade

- Acuité Ratings & Research upgraded SpiceJet's long-term rating by 4 notches to B+ from D and short-term rating to A4, while assigning a Stable Outlook
- CareEdge Ratings gave SpiceJet a BB- credit rating with a Stable Outlook



### **Operational & Strategic Milestones**

- Successfully raised INR 3,000 Crore via QIP, attracting marquee investors
- Cleared all GST, TDS, and EPF statutory dues amounting to INR 601 Crore
- Secured rights to operate Haj flights in Q1 FY26 from four key cities
- Fleet Expansion: Inducted 10 aircraft, including 3 previously grounded aircraft, during the quarter. Actively working to unground 7 B737 Max, 4 737 NG and 6 Q400 aircraft
- 737-8 MAX Return to Service: Partnered with StandardAero Inc. (engine MRO) to expedite fleet enhancement
- Network Growth: Launched 32 new flights for the winter schedule; a total of 60 new flights added since QIP
- Regional Connectivity: Connected Shivamogga with Chennai & Hyderabad under UDAN; resumed operations to previously served destinations like Gorakhpur
- Maha Kumbh 2025 Special Flights: Launched special flights to Prayagraj from Delhi, Mumbai, Ahmedabad, Jaipur, Bengaluru, Guwahati, Chennai, Kolkata, and Hyderabad



# Thank You!



