

722/SE/2024 May 24, 2024

National Stock Exchange of India Limited Exchange Plaza, C-1, Block G, Bandra Kurla Complex, Bandra (E) MUMBAI - 400 051 BSE Limited, Floor 25, Phiroze Jeejeebhoy Towers, Dalal Street MUMBAI - 400 001

Dear Sir/Madam,

Company's Scrip Code in BSE : 530011 MANGCHEM Company's Symbol in NSE : MANGCHEFER ISIN : INE558B01017

#### **Sub: Investor Presentation**

Pursuant to Regulation 30 of the SEBI (Listing Obligations and Disclosure Requirements) Regulations, 2015, we are enclosing herewith a copy of the presentation on the financial results of the Company for the quarter and the year ended March 31, 2024, which shall be shared with Analysts/Investors for the Investor Call scheduled today i.e., May 24, 2024.

This is for your information and records.

Yours faithfully,

For Mangalore Chemicals & Fertilizers Limited

Vighneshwar G Bhat Company Secretary

Encl: As above







### INVESTOR PRESENTATION

Quarter & Year Ended March 31, 2024



#### Disclaimer



The following slides may contain "forward looking statements" including statements relating to the implementation of strategic initiatives by Mangalore Chemicals & Fertilizers Limited ("MCF") and future business developments and economic performance.

While these forward looking statements indicate the Company's assessment with regard to the development of its business, there are a number of risks, uncertainties and other unknown factors that could cause actual developments and results to differ materially from the Company's expectations.

These factors include, but are not limited to, general market, macro-economic, governmental and regulatory trends, movements in currency exchange and interest rates, competitive pressures, technological developments, changes in the financial conditions of third parties dealing with the Company, legislative developments, and other key factors that could affect the Company's business and financial performance.

The Company undertakes no obligation to periodically revise any forward looking statements to reflect future/likely events or circumstances.



#### **Contents**



Highlights –
Quarter and
Year ended
March 31, 2024

Past
Annual
Performance





### **Highlights**

### Quarter and Year ended

March 31, 2024





#### **Overview**

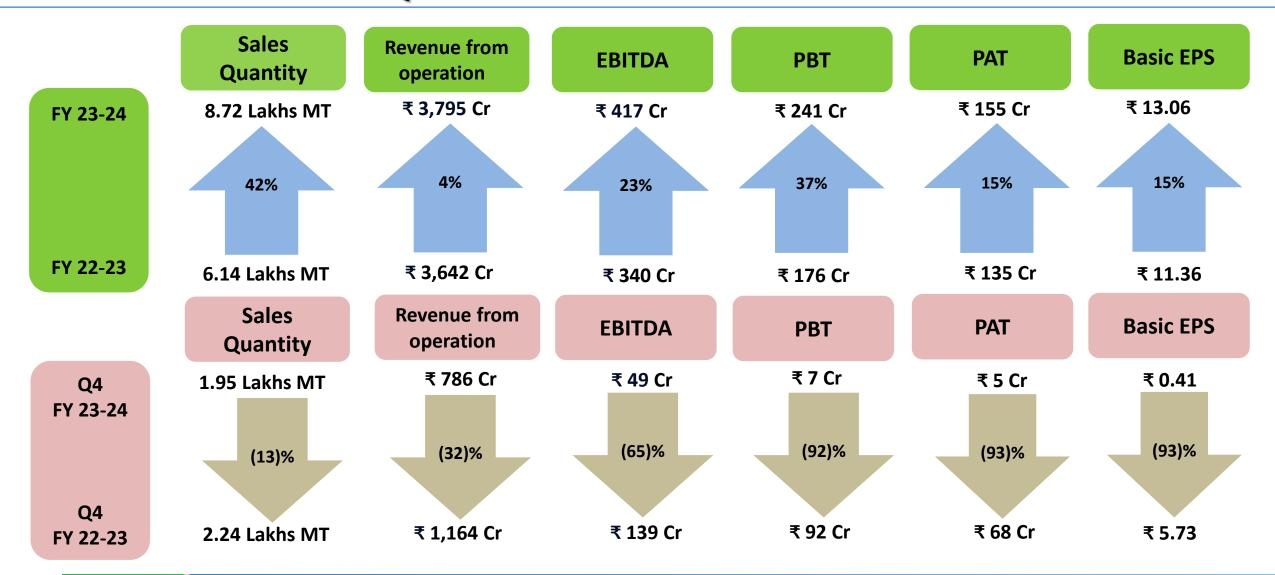


- > Production of Urea BRAC at 55,197 MTs
- > Phosphates production moderated based on market conditions and demand



## Performance Highlights: Year ended & Quarter ended FY 23 vs FY 24

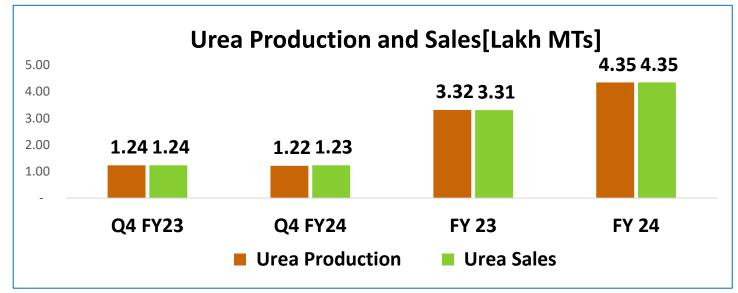


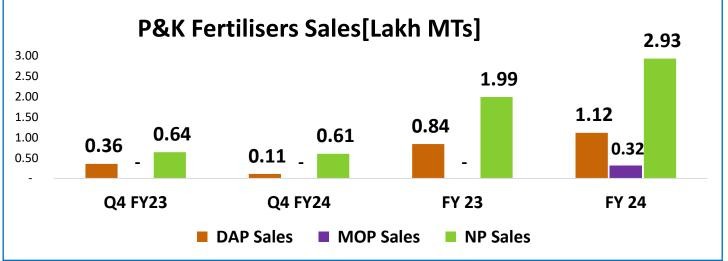


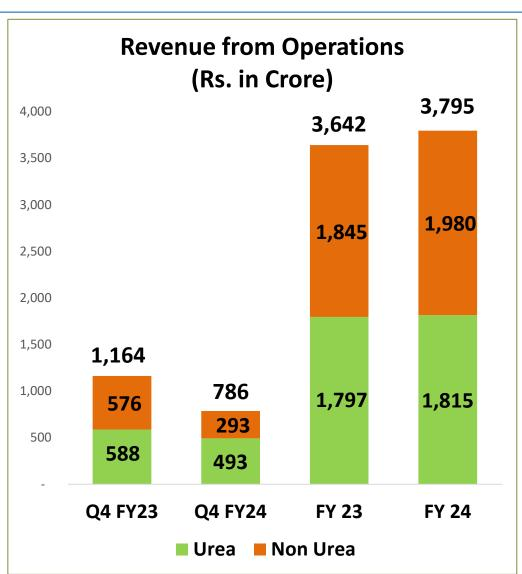


#### **Production, Sales & Product-wise Revenue**









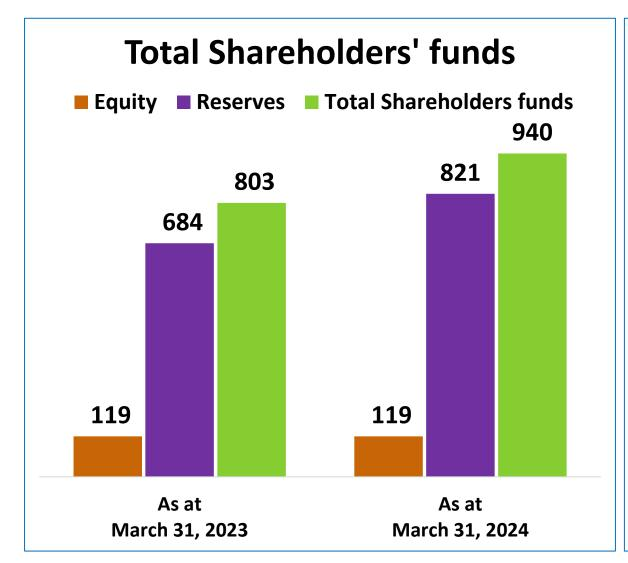


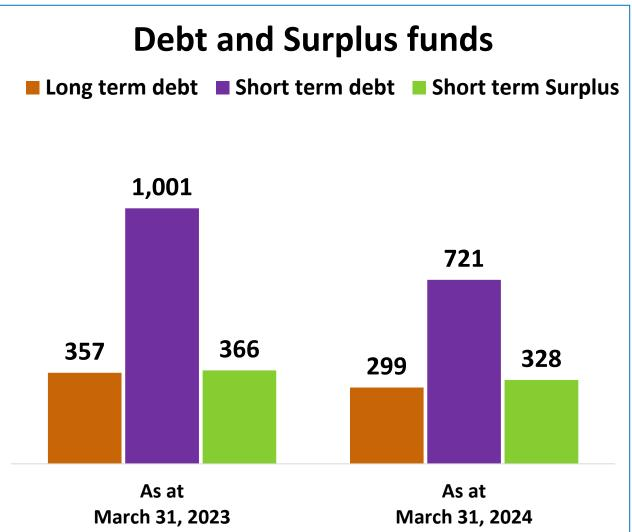


#### **Financial Position**



**INR Crore** 



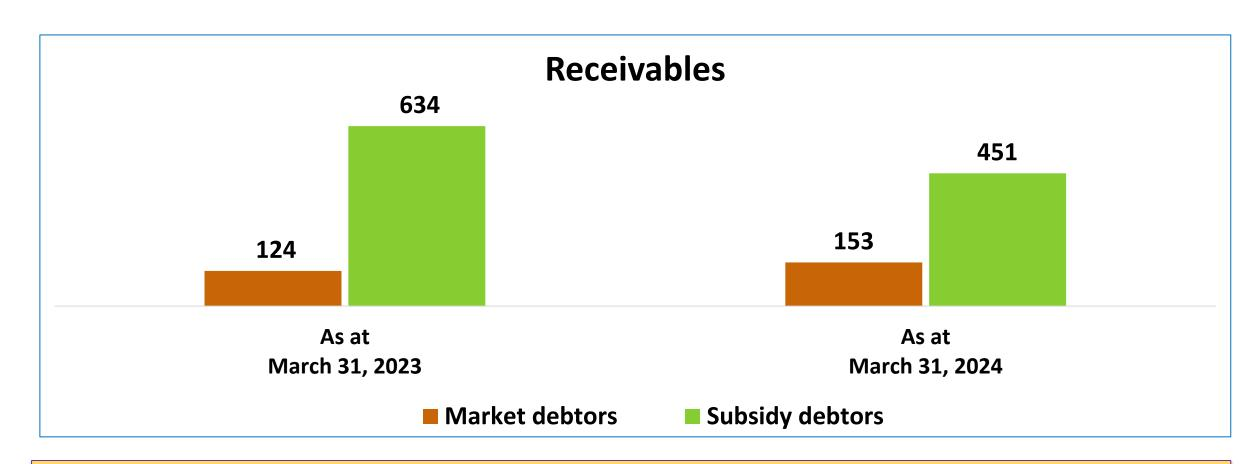




#### **Liquidity Position**



**INR Crore** 



Subsequently received Rs. 137Crore in April & May 2024.









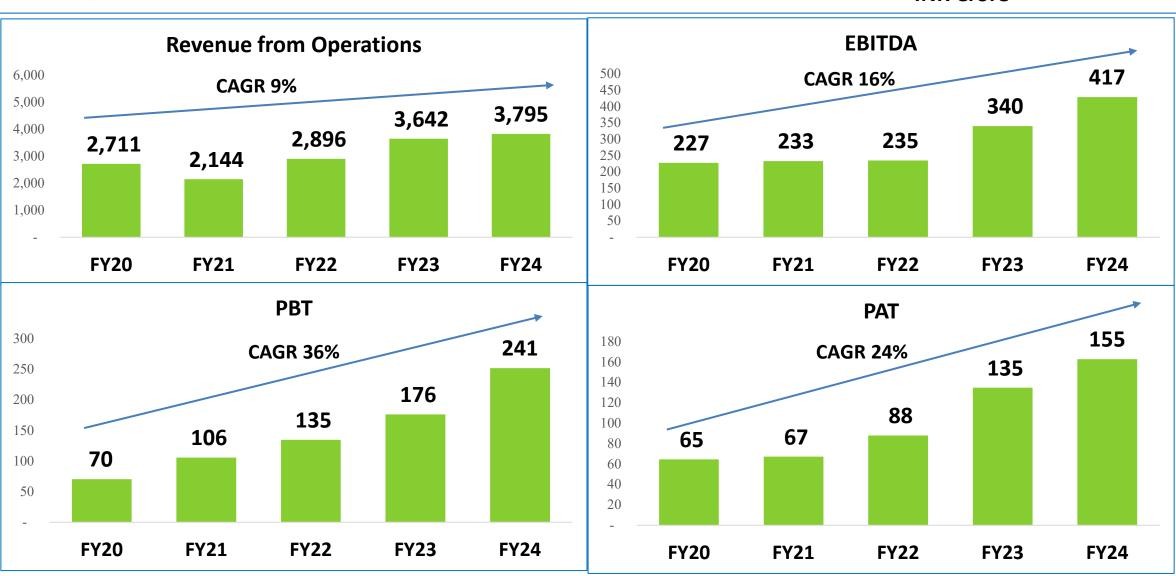
# Past Annual Performance



#### **Performance Highlights**



**INR Crore** 



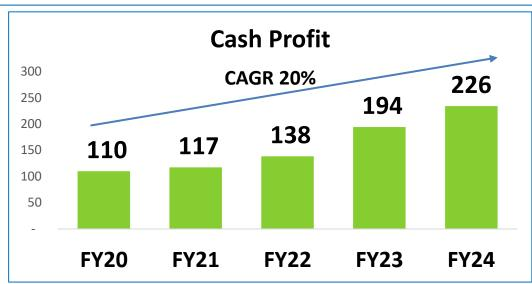


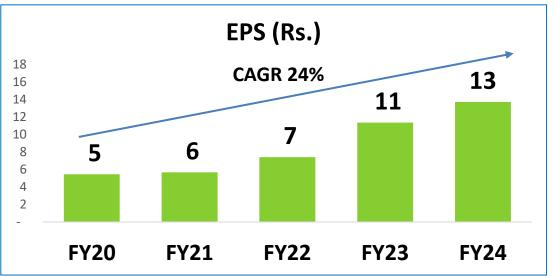


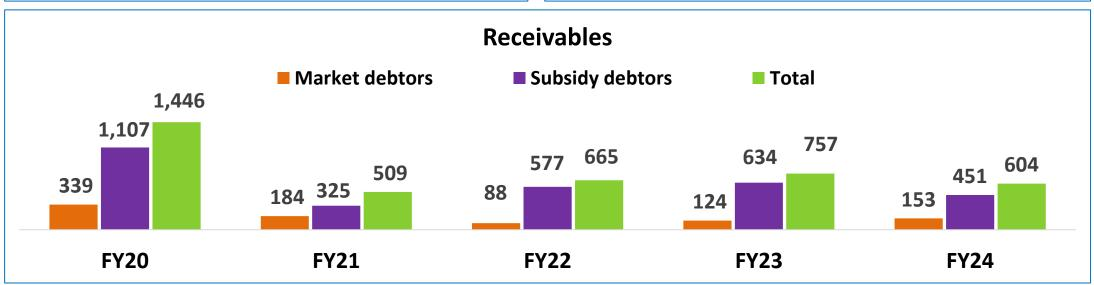
#### **Cash Profit, EPS and Receivables**



**INR Crore [except EPS]** 





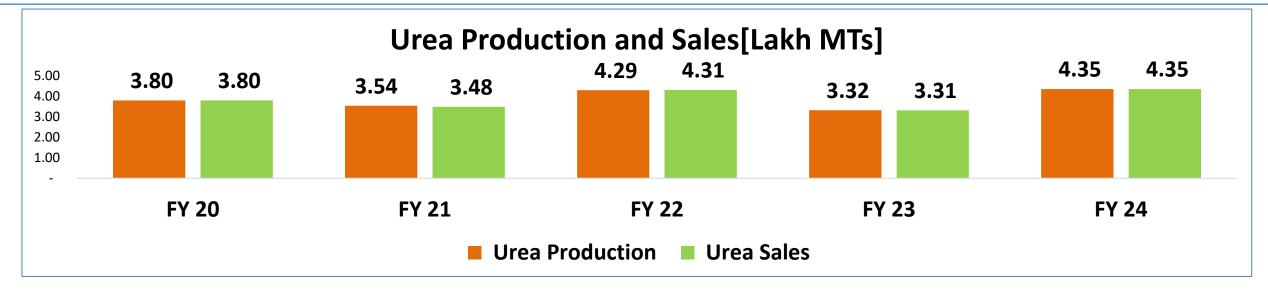


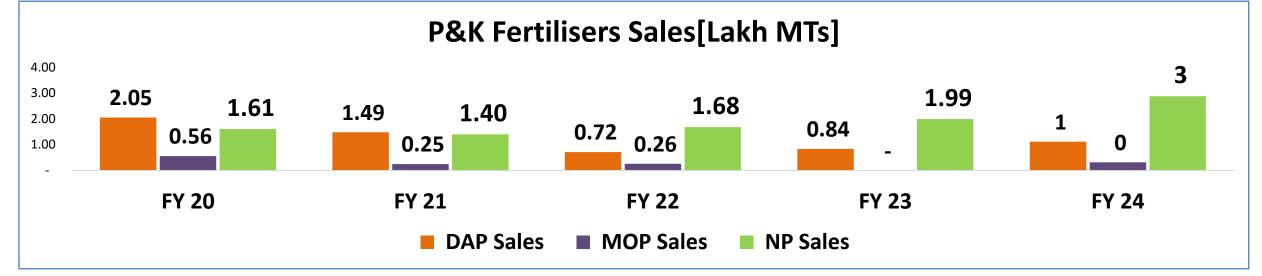




#### **Production and Sales**











#### **MCF Overview**

मंगला 🎏



Plant
situated at
Mangalore
West
Coast
Opposite
Mangalore
Port

Production
Capacity – Urea 3.8 LMT, DAP &
Complex 2.85
LMT

Trading Imp MOP & DAP

Marketing Territory
Karnataka -78%
Kerala - 2%
Tamil Nadu - 10%
Andhra Pradesh -6%
Maharashtra - 4%

Jammu & Kashmir & Fertilizers Limited Himachal Pradesh MARKETING TERRITORY Punjab Uttarakhand Haryana Gurugram Delhi Arunacha Pradesh CORPORATE OFFICE Sikkim Rajasthan Uttar Pradesh Nagaland Meghalaya Bihar Manipur Jharkhand Madhya Pradesh West Gujarat Mizoram Bengal Orissa Dadra and **R** AURANGABAD Maharashtra HUBLI R RAICHUR **R** BELLARY **R** KURNOOL Regional Marketing Offices BANGALORE (R) Distance Coverage Area - MCFL Plant Tamil Nadu Pondicherry Kerala R COIMBATORE Production Units

**Brand MANGALA** 







