

SEC/BM/SE/

/2024-25

November 8, 2024

To, CORPORATE COMPLIANCE CELL BSE LIMITED PHEROZA JEEJEEBHOY TOWERS, DALAL STREET, Mumbai-1.

Scrip Code: 505807

Dear Sir/Madam,

Sub.: Outcomes of the Board Meeting dated November 8, 2024.

In Compliance with Regulation 30(6) of the SEBI (Listing Obligation and Disclosure Requirements) Regulation, 2015, the Meeting of Board of Directors held today, commenced at 4:30 p.m. and concluded at 5:10 p.m. of the same day and following are the outcomes of the meeting:

1) The Board has considered and approved Standalone & Consolidated unaudited Financial Results along with Auditor's Limited Review report quarter and half year ended on September 30, 2024 as per Regulation 33 of the SEBI (Listing Obligation and Disclosure Requirements) Regulation, 2015, the said result attached herewith.

Kindly, take the same on your record.

Thanking You,

Yours faithfully, For, ROLCON ENGINEERING CO. LTD.,

(CS Birva Patel) Company Secretary & Compliance Officer M. No.: A42185.



Regd. Office:
Anand-Sojitra Road,
Vallabh Vidyanagar - 388 120,
Anand, Gujarat, India.

CIN: L29259GJ1961PLC001439, Phone: 02692-230766/230866, Web:- www.rolconengineering.com Email:- rolcon@rolconengineering.com



Independent Auditor's Review Report on Unaudited Quarterly Standalone Financial Results of Rolcon Engineering Company Limited Pursuant to the Regulation 33 of the SEBI (Listing Obligations and Disclosure Requirements) Regulations, 2015

To The Board of Directors of ROLCON ENGINEERING COMPANY LIMITED

We have reviewed the accompanying Statement of Standalone Unaudited Financial Results of Rolcon Engineering Company Limited (' the company) for the quarter and three month ended on September 30, 2024 (the "statement") attached herewith, being submitted by the Company pursuant to the requirements of Regulation 33 of the SEBI (Listing Obligations and Disclosure Requirements) Regulations, 2015 as modified by Circular No.CIR/CFD/FAC/62/2016 dated July , 2016.

This Statement is the responsibility of the Company's management and has been approved by the Board of Directors in their meeting held on November 08, 2024 and prepared in accordance with the recognition and measurement principles laid down in the Indian Accounting Standards 34 "Interim Financial Reporting" ('Ind As 34'), prescribed under section 133 of the Companies Act, 2013 read with relevant rules issued there-under and other accounting principles generally accepted in India. Our responsibility is to express a conclusion on the Statement based on our review.

We conducted our review in accordance with the Standard on Review Engagements (SRE) 2410. 'Review of Interim Financial Information Performed by the Independent Auditor of the Entity' issued by the Institute of Chartered Accountants of India. This standard requires that we plan and perform the review to obtain moderate assurance as to whether the financial results are free of material misstatement. A review is limited primarily to inquiries of company personnel and analytical procedures applied to financial data and thus provide less assurance than an audit. We have not performed an audit and accordingly, we do not express an audit opinion.

Based on our review conducted as above and based on the consideration of report of the other auditor and management certified accounts, nothing has comes to our attention that causes us to believe that the accompanying statement of unaudited financial results, prepared in accordance with the applicable accounting standards and other accounting principles generally accepted in India, has not disclosed the information required to be disclosed in terms of Regulation 33 of SEBI (Listing Obligations and Disclosure Requirements) Regulations, 2015, and SEBI Circular No. CIR/CFD/FAC/62/2016 dated 5th July, 2016 including the manner in which it is to be disclosed, or that it contains any material misstatement.

> For, H T A And Associates **Chartered Accountants** FRN. 120457W

Place:

Raikot

Date

November 08, 2024

UDIN : 24106249BKAEQD3483

Hiren C. Thakker

Partner

Membership No. 106249

ROLCON ENGINEERING COMPANY LIMITED

CIN: L29259GJ1961PLC001439 Reg. Office Address: Anand Sojitra Road, Vallabh Vidyanagar - 388120, Gujarat-India. Statement of Standalone Unaudited Financial Results for the Quarter and Half Year Ended September 30, 2024

		(INR in Lakhs Except EPS						
		Standalone Standalone						
Sr.	6	Quarton Endad						
No		September 30, 2024	June 30, 2024	September 30, 2023	September 30, 2024		Year Ender March 31 2024	
1	Income	Unaudited	Unaudited	Unaudited	Unaudited	Unaudited	Audited	
	(a) Revenue from operations							
	(b) Other Income	1,448.09	1,692.60	1,464.07	3,140.69	2,589.86	5,149.8	
***********	Total Income	17.73	16.62	23.46	34.35	53.81	306.5	
2	Expenses	1,465.82	1,709.22	1,487.53	3,175.04	2,643.67	5,456.4	
	(a) Cost of materials consumed							
	(b) Change in inventories of finished goods, work-in	547.57	698.31	676.28	1,245.88	1,217.92	2,548.9	
	-progress and stock-in-trade					-,,	2,340.3	
	(c) Employee benefits expense	38.85	103.90	38.47	142.75	(17.80)	(263.38	
	(d) Finance Costs	207.93	199.22	186.88	407.15	362.20	769.8	
	(e) Depreciation and amortization expense	2.10	4.07	1.01	6.17	2.64	7.5	
	(f) Other Expenditure	34.94	30.86	30.21	65.80	54.42	123.3	
	Total Expenses	435.53	484.96	467.59	920.49	875.48	1.758.6	
	Profit before Exceptional Items & tax (1-2)	1,266.92	1,521.32	1,400.44	2,788.24	2,494.86	4,944.9	
4	Add/Less:Exceptional Items & tax (1-2)	198.90	187.90	87.09	386.80	148.81		
5	Profit hafa-a Tank 2	-	-	-	300.00	140.01	511.4	
	Profit before Tax (3 + 4) Tax Expense :	198.90	187.90	87.09	386.80	148.81	F44.47	
-					500,00	140.61	511.47	
-	Current Tax	37.84	86.85	18.41	124.69	22.70		
+	Adjustment of tax relating to earlier periods Deferred tax	~	-	-	124.09	33.73	<u>242.85</u>	
	Net Profit for the period after Tax (5 - 6)	(2.05)	(1.57)	2.01	(3.62)	13.15	(3.86)	
8 (Other Comprehensive Income (Net of tax)	163.11	102.62	66.67	265.73	101.93	269.64	
	tems will not be classified to Profit & Loss:					101.55	209.04	
-	il Pomons and City of the Loss:							
+	i) Remeasurements of the defined benefit plans	-	-	-			4488	
-	ii) Fair value changes on investments	21.91	27.42	7.79	49.33	. 22.22	(13.54)	
	ncome tax relating to items that will be reclassified to profit or				45.55	22.22	35.75	
1	i) Fair value changes on investments							
	- stanged on investments	(5.52)	(6.90)	(0.62)	(12.42)	3.39	(53.04)	
T	otal Comprehensive Income for the period (Net of Tax) (7+8)					0.00	(55.04)	
		179.50	123.14	73.84	302.64	127.54	238.81	
	aid up Equity Share Capital (Face value of Rs.10/- Each)	75.60	75.60	75.60	75.60	75.60		
1 0	Other Equity / Reseve & Surplus				73.00	73.00	75.60	
2 E	arning Per Share:						2,019.34	
В	asic & Diluted EPS before Extraordinary Item	21.50	42.53					
В	asic & Diluted EPS after Extraordinary Item	21.58	13.57	8.82	35.15	13.48	35.67	
tes	:	21.58	13.57	8.82	35.15	13.48	35.67	

- The above financial results for quarter and half year ended on September 30, 2024 have been reviewed by Audit Committee and approved by the Board of Directors at their meeting held on November 08, 2024. The statutory Auditor have expressed an unmodified opinion in thier report and same Audit Report has been filed with stock exchange and also available at Company's Website : www.rolconengineering.com
- 2 This statement has been prepared in accordance with the Companies (Ind -Accounting Standered) Rule, 2015 (Ind As) Priscribed under section 133 of the companies Act, 2013 and other Recognised accounting Practices and policies to the Extent applicable.
- 3 The company is engaged in the business of manufacturing of "Engineering Goods", which is the only "Operating Segment" as per Ind AS 108. Accordingly, no separate segement information has been provided.
- 4 There was no exceptional/extraordinary item during the quarter/ half year ended September 30, 2024.
- 5 The Figures of the previous quarter/ half year/ year have been regrouped / reclassified wherever necessary.
- 6 Statement of Assest & Liability (Standalone) is attached as Annexure I
- 7 Cash flow (Standalone) is attached with this result as Annexure II

For and on behalf of Rolcon Engineering Company Limited

S H Amin (Chairman & WTD)

(DIN:00494016)




Place: Vallabh Vidyanagar

Date: November 08, 2024

	MENT OF ASSEST & LIABILITY (STANDALONE)		(INR In Lakhs)
	PARTICULARS	As At September 30, 2024	As At September 30, 202
А	ASSETS	Unaudited	Unaudited
	Non-current Assets		
	(a) Property, Plant and Equipment		
	(b) Intangible assets under development	697.29	631.7
	(c) Financial Assets	1.40	1.4
-	(i) Investments		
	(ii) Other Financial Assets	502.46	363.5
-	(d) Deferred tax assets (Net)	17.42	17.4
		0.00	56.7
	Sub-total-Non-Current Assets	1218.57	1070.9
2	Current Assets		
	(a) Inventories		
	(b) Financial Assets	538.63	435.4
	(i) Trade Receivables		
ric .	(ii) Cash & Cash Equivalents	1312.83	832.1
	(iii) Bank balances other than above	143.20	190.4
-	(iv) Loans	681.69	497.0
	(v) Other Financial Assets	5.39	0.60
1	c) Other Current Assets	36.56	22.6
		4.15	81.8
\neg	Sub-total-Current Assets	2722.45	2060.1
	TOTAL-ASSETS		
3 E	QUITY AND LIABILITIES	3941.02	3131.04
1 E	quity		
(;	a) Equity Share Capital		
-	o) Other Equity	75.60	75.60
	Sub-Total-Equity	2321.97	1923.19
Li	abilities	2397.57	1998.79
2 N	on-Current Liabilities		
	n) Financial liabilities		
1	(i) Borrowings		
(b	p) Provisions	12.73	19.89
) Deferred Tax Liabilities (Net)	0.00	0.00
1,-	Sub-Total-Non-Current Liabilities	3.84	12.41
_	Sub-rotal-Non-Current Liabilities	16.57	32.30
3 Cu	urrent Liabilities		
) Financial Liabilities		
1	(i) Borrowings		
	(ii) Trade Payables	114.63	0.79
	a. Total Outstanding Due of Micro and		***************************************
	Small Enterprises		
	b. Total Outstanding Due of Other than Micro and	466.72	385.76
	Small Enterprises		
-	(ii) Other Financial Liabilities	701.37	502.98
(h)	Other Current Liabilities	53.08	40.54
	Provisions	172.74	150.70
110)		18.34	19.18
+-	Sub-Total - Current Liabilities	1526.88	1099.95
	TOTAL - EQUITY AND LIABILITIES		
	TOTAL EGOLLI WIND FIVERIFILE?	3941.02	3131.04





ROLCON ENGINEERING COMPANY LIMITED

CASH FLOW STATEMENT (STANDALONE)			(INR in Lakh	
	DADTICIU ADC			
PARTICULARS		Period ended	2023	
(A) CASH FLOW FROM OPERATING ACTIVITIES:		Unaudited	Unaudited	
The state of the s				
Net profit before tax and extraordinary items		222		
Adjustments for :		386.80	148.8	
Depreciation				
Expected Credit Loss		65.80	54.4	
Interest expenses		31.82	2.3	
Interest income		2.27	1.0	
Dividend Income		(25.11)	(18.5	
-		(0.01)	(0.0	
Profit on Sale of Property, Plant and equipments		-	(7.2	
Profit on Sale of Mutual Fund		-	(0.1	
Operating profit before working capital changes		461.57	180.6	
Adjustments for (increase) / decrease in operating assets				
Adjustments for Working Capital changes:				
Inventories		121.21	(31.3.	
Trade Receivables		(313.26)		
Loans			(85.7)	
Other current assets and Other financial assets		(0.61)	0.30	
Adjustments for increase / (decrease) in oprating liabilities		9.60	4.30	
Trade Payables				
Short term Provision		75.63	170.48	
Other current liabilities		6.11	6.39	
Long term Provision		(151.94)	(27.91	
Cash generated from operations		-		
Direct taxes paid		208.31	217.13	
Net cash from operating activities		(131.90)	(47.59	
net eash from operating activities	(A)	76.41	169.54	
B) CASH FLOW FROM INVESTING ACTIVITIES:				
Acquisition of Property, Plant and Equipments				
Proceeds from sale of Property, Plant and Equipments		(95.63)	(117.04	
Investment in Instrument		-	9.51	
Interest Received		(22.65)	(21.90	
		19.29	3.89	
Dividend Received		0.01	0.01	
Net cash from / (used) in investing activities	(B)	(98.98)	(125.53)	
C) CASH FLOW FROM FINANCING ACTIVITIES:				
Proceeds/(Repayment) of Short term borrowings		54.07	2.09	
Interest paid		(2.27)	(1.01)	
Dividend Paid Net Cash from / (used) in financing activities		~	-	
rice cost notify (used) in infancing activities	(C)	51.80	1.08	
Net Increase / (Decrease) in cash and cash equivalents				
Cash and cash equivalent at beginning of the year	(A+B+C)	29.23	45.09	
the components being:				
Cash on hand				
		0.27	0.31	
deposit accounts		795.39	642.08	
		795.66	642.39	
Cash and cash equivalents at end of the year				
the components being:		1		
Cash on hand	real control	1.28	0.34	
deposit accounts	5		0.21	
		823.61	687.27	
Net Increase / (Decrease) as disclosed above		824.89	687.48	
The state of the s		29.23	45.09	
	and the same and the same	3		





Independent Auditor's Review Report on Unaudited Quarterly Consolidated Financial Results of Rolcon Engineering Company Limited Pursuant to the Regulation 33 of the SEBI (Listing Obligations and Disclosure Requirements) Regulations, 2015

To
The Board of Directors of
ROLCON ENGINEERING COMPANY LIMITED

We have reviewed the accompanying consolidated statement of financial results of **ROLCON ENGINEERING COMPANY LIMITED** ("the Holding Company") and its Associates for the quarter ended **September 30, 2024** ("the statement"), being submitted by the company pursuant to the requirement of Regulation 33 of the SEBI (Listing Obligations and Disclosure Requirements) Regulations, 2015, as amended (the "Listing Regulations").

These consolidated quarterly financial results as well as year to date financial results have been prepared on the basis of the financial statements as per Ind AS which are the responsibility of the Company's management and have been approved by the Board of Directors of the Company in its Board meeting dated 8h November, 2024. Our responsibility is to express a conclusion on these financial results based on our review of such consolidated financial statements as per Ind AS which have been prepared in accordance with the recognition and measurement principles laid down in Ind AS under Section 133 of the Companies Act, 2013 read with relevant rules issued there under ('Ind AS'); or by the Institute of Chartered Accountants of India, as applicable and other accounting principles generally accepted in India.

We conducted our review of the Statement in accordance with the Standard on Review Engagement (SRE) 2410, "Review of Interim Financial Information Performed by the Independent Auditor of the Entity", issued by the Institute of Chartered Accountants of India. A review of interim financial information consists of making inquiries, primarily of persons responsible for financial and accounting matters, and applying analytical and other review procedures. A review is substantially less in scope than an audit conducted in accordance with Standards on Auditing and consequently does not enable us to obtain assurance that we would become aware of all significant matters that might be identified in an audit. Accordingly, we do not express an audit opinion.

We also performed procedures in accordance with the circular issued by the SEBI under Regulation 33 (8) of the Listing Regulations, to the extent applicable.

The statement includes the results of the following entities:

Name of	the entity		Relationship
Sudeep	Rub-Chem	Private	Associate
Limited			enterprise

Based on our review conducted and procedures performed as stated in paragraph above and based on the consideration referred to in paragraph below, nothing has come to our attention that causes us to believe that the accompanying Statement, prepared in accordance with the recognition and measurement principles laid down in the aforesaid Ind AS and other accounting principles generally accepted in India, has not disclosed the information required to be disclosed in terms of the Listing Regulations, as amended from time to time, including the manner in which it is to be disclosed, or that it contains any material misstatement.



HTA & Associates **Chartered Accountants**

Other Matters

- a) We did not audit the quarterly financial results of an Associates included, whose financial statements reflect total Profit for the Period of ₹ 16.69 Lakhs and total Other Comprehensive Income of ₹ 3.26 Lakhs for the three months ended on that date, as considered in the consolidated Ind AS financial statements. These financial statements have been audited by other auditors whose report have been furnished to us by the Management and our opinion on the consolidated Ind AS financial results, in so far as it related to the amounts and disclosures included in respect of this associates, is based solely on the report of the other auditors.
- b) Our opinion on the consolidated quarterly financial results of an Associates above, and our report on Other Legal and Regulatory Requirements below, is not modified in respect of the above matters with respect to our reliance on the work done and the report of the other auditors and the financial statements / financial information certified by the Management.
- c) Our conclusion on the consolidated financial results and our report in terms of the Listing Regulations are based solely on this interim financial results/financial information of the subsidiaries as certified by the management of the Holding Company. According to the information and explanations given to us by the management of the Holding Company, this interim financial results/financial information are not material to the Group.

Our conclusion on the consolidated financial results is not modified in respect of the above matters.

Place: Rajkot

Date November 08, 2024

UDIN : 24106249BKAEQC1321

For. H T A And Associates **Chartered Accountants** FRN. 120457W

Hiren C. Thakker

Partner

Membership No. 106249

ROLCON ENGINEERING COMPANY LIMITED

CIN: L29259GJ1961PLC001439 Reg. Office Address: Anand Sojitra Road, Vallabh Vidyanagar - 388120, Gujarat-India. Statement of Consolidated unaudited Financial Results for the Quarter and half year ended on September 30, 2024

		(INR in Lakhs Except EPS)						
		Consolidated						
Sr.	Dawley Land		Quarter Ended		Half Year Ended		Year Ended	
No		September 30, 2024	June 30, 2024	September 30, 2023	September 30, 2024	September 30, 2023	March 31, 202	
1	Income	Unaudited	Unaudited	Unaudited	Unaudited	Unaudited	Audited	
	(a) Revenue from operations	111000						
***********	(b) Other Income	1448.09	1692.60	1464.07	3140.69	2589.86	5149.8	
	Total Income	17.73	16.62	23.46	34.35	53.81	306.5	
2		1465.82	1709.22	1487.53	3175.04	2643.67	5456.4	
	(a) Cost of materials consumed		***************************************					
	(b) Change in inventories of finished goods, work-in-progress	547.57	698.31	676.28	1245.88	1217.92	2548.94	
	and stock-in-trade	38.85	102.00					
	(c) Employee benefits expense	207.93	103.90	38.47	142.75	(17.80)	(263.36	
	(d) Finance Costs	2.10	199.22	186.88	. 407.15	362.20	769.80	
	(e) Depreciation and amortization expense	34.94		1.01	6.17	2.64	7.5	
	(f) Other Expenditure	435.53	30.86	30.21	65.80	54.42	123.33	
	Total Expenses	1266.92	484.96	467.59	920.49	875.48	1758.67	
3	Share of Profit/(Loss) of Associates		1521.32	1400.44	2788.24	2494.86	4944.97	
4	Profit before Exceptional Items & tax (1-2)	6.58	1.49	3.18	8.07	2.99	21.24	
	Add/Less:Exceptional Items	205.48	189.39	90.27	394.87	151.80	532.71	
	Profit before Tax (3+4)	0.00	0.00	0.00	0.00	0.00	0.00	
	Tax Expense :	205.48	189.39	90.27	394.87	151.80	532.71	
	Current Tax	27.21						
	Adjustment of tax relating to earlier periods	37.84	86.85	18.41	124.69	33.73	242.85	
	Deferred tax	0.00	0.00	0.00	0.00	0.00	2.84	
8	Net Profit for the period after Tax (5 - 6)	(2.05)	(1.57)	2.01	(3.62)	13.15	(3.86)	
9	Other Comprehensive Income (Net of tax)	169.69	104.11	69.85	273.80	104.92	290.88	
	Items will not be classified to Profit & Loss:							
	i) Remeasurements Gain/ (Loss) of the							
	defined benefit plans							
	ii) Fair value changes on investments	0.00	0.00	0.00	0.00	0.00	(13.54)	
	iii) Fair value changes on investments of	21.91	27.42	7.79	49.33	22.22	35.75	
	Associates Company						00113	
-		0.77	0.81	0.53	1.58	0.92	2.24	
	Income tax relating to items that will be reclassified to profit or loss						2.24	
	i) Fair value changes on investments							
-	Total Comments	(5.52)	(6.90)	(0.62)	(12.42)	3.39	(53.04)	
n	Total Comprehensive Income for the period (Net of Tax)					7.33	(23.04)	
-		186.85	125.44	77.55	312,29	131.45	262.29	
1 1	Paid up Equity Share Capital (Face value of Rs.10/- Each)	75.60	75.00			131.43	202.29	
	Other Equity / Reseve & Surplus	75.00	75.60	75.60	75.60	75.60	75.60	
3 5	Earning Per Share:	-	-	-	-	-	2040.58	
3 6	carring rei anare:						2040.36	
: 1	Basic & Diluted EPS before Extraordinary Item	22.45	13.77	9.24	36,22	13.88	38.48	
1	Basic & Diluted EPS after Extraordinary Item	22.45	13.77	9.24	36.22	13.88	38.48	

Notes:

- The above financial results for quarter and half year ended on September 30, 2024 have been reviewed by Audit Committee and approved by the Board of Directors at their meeting held on November 08, 2024. The statutory Auditor have expressed an unmodified opinion in thier report and same Audit Report has been filed with stock exchange and also available at Company's Website : www.rolconengineering.com
- 2 This statement has been prepared in accordance with the Companies (Ind -Accounting Standered) Rule, 2015 (Ind As) Priscribed under section 133 of the companies Act, 2013 and other Recognised accounting Practices and policies to the Extent applicable.
- 3 The company is engaged in the business of manufacturing of "Engineering Goods", which is the only "Operating Segment" as per Ind AS 108. Accordingly, no separate segement information has been provided.
- 4 There was no exceptional/extraordinary item during the quarter/ half year ended September 30, 2024.
- 5 The Figures of the previous quarter/ half year/ year have been regrouped / reclassified wherever necessary.
- 6 Statement of Assest & Liability (Consolidated) is attached as Annexure III
- 7 Cash flow (Consolidated) is attached with this result as Annexure IV

For and on behalf of Rolcon Engineering Company Limited

S. H. Amin (Chairman & WTD)


(DIN:00494016)

Place: Vallabh Vidyanagar Date: November 08, 2024



PARTICULARS A ASSETS Non-current Assets (a) Property, Plant and Equipment (b) Intangible assets under development (c) Financial Assets (i) Investments (ii) Other Financial Assets (d) Deferred tax assets (Net) Sub-total-Non-Current Assets	(Amt. In Lakh: As At September 30, 2024 Unaudited 697.29 1.40	As At September : 2023 Unaudited
1 Non-current Assets (a) Property, Plant and Equipment (b) Intangible assets under development (c) Financial Assets (i) Investments (ii) Other Financial Assets (d) Deferred tax assets (Net)	697.29 1.40	Ollauditet
(a) Property, Plant and Equipment (b) Intangible assets under development (c) Financial Assets (i) Investments (ii) Other Financial Assets (d) Deferred tax assets (Net)	1.40	
(b) Intangible assets under development (c) Financial Assets (i) Investments (ii) Other Financial Assets (d) Deferred tax assets (Net)	1.40	
(c) Financial Assets (i) Investments (ii) Other Financial Assets (d) Deferred tax assets (Net)	1.40	621
(i) Investments (ii) Other Financial Assets (d) Deferred tax assets (Net)		631.
(ii) Other Financial Assets (d) Deferred tax assets (Net)	512 11	1.
(d) Deferred tax assets (Net)	21/11	
		367.
	17.42	17.
	0.00 1228.22	56. 1074 .
2 Current Assets		1074
(a) Inventories		
(b) Financial Assets	538.63	435.
(i) Investments		
(i) Trade Receivables		
(ii) Cash & Cash Equivalents	1312.83	832.
(iii) Bank balances other than above	143.20	190.
(iv) Loans	681.69	497.
(v) Other Financial Assets	5.39	0.
(c) Other Current Assets	36.56	22.
Sub-total-Current Assets	4.15	81.
Sub-total-Current Assets	2722.45	2060.
TOTAL-ASSETS	3950.67	3134.
EQUITY AND LIABILITIES		3134.
1 Equity		
(a) Equity Share Capital	75.60	75.
(b) Other Equity	2331.62	1927.
Sub-Total-Equity	2407.22	2002.
Liabilities		LUUZ.
2 Non-Current Liabilities		<u> </u>
(a) Financial liabilities		
(i) Borrowings	12.73	19.8
(b) Provisions	0.00	
(c) Deferred Tax Liabilities (Net)		0.0
Sub-Total-Non-Current Liabilities	3.84 16.57	12.4 32. 3
3 Current Liabilities		
(a) Financial Liabilities		
(i) Borrowings		
(ii) Trade Payables	114.63	0.7
a. Total Outstanding Due of Micro and		
Small Enterprises		
b. Total Outstanding Due of Other than Micro and	466.72	385.7
Small Enterprises		
(ii) Other Financial Liabilities	701.37	502.9
(ii) Other Financial Liabilities (b) Other Current Liabilities	53.08	40.5
	172.74	150.7
(c) Provisions	18.34	19.1
(d) Current Tax Liabilities(Net)		
Sub-Total - Current Liabilities	1526.88	1099.9
TOTAL - EQUITY AND LIABILITIES		





ROLCON ENGINEERING COMPANY LIMITED CASH FLOW STATEMENT (CONSOLIDATED) (Amt. in Lakhs) Period ended September 30, **PARTICULARS** 2024 2023 Unaudited Unaudited CASH FLOW FROM OPERATING ACTIVITIES: Net profit before tax and extraordinary items 394.87 151.80 Adjustments for: Depreciation 65.80 Expected Credit Loss 54.42 31.82 2.33 Interest expenses 2.27 1.01 Interest income (25.11)(18.58)Dividend Income (0.01)(0.01)Profit on Sale of Property, plant and equipments Profit on Sale of Mutual Fund (7.23)(0.15)Operating profit before working capital changes 469.64 183.59 Adjustments for (increase) / decrease in operating assets Adjustments for Working Capital changes: Inventories 121.21 (31.33)Trade Receivables (313.26)(85.70)Loans (0.61)0.30 Other current assets and Other financial assets 9.60 4.30 Adjustments for increase / (decrease) in oprating liabilities Trade Payables 75.63 170.48 Short term Provision 6.11 6.39 Other current liabilities (151.94)(27.91)Long term Provision Cash generated from operations 216.38 220.12 Direct taxes paid Net cash from operating activities (47.59)(A) 84.48 172.53 (B) CASH FLOW FROM INVESTING ACTIVITIES: Acquisition of Property, Plant & Equipments (95.63)(117.04)Proceeds from sale of Property, Plant & Equipments 9.51 Investment in Instrument (30.72)(24.89)Interest Received 19.29 3.89 Dividend Received 0.01 0.01 Net cash from / (used) in investing activities (B) (107.05)(128.52)(C) CASH FLOW FROM FINANCING ACTIVITIES: Proceeds/(Repayment) of Short term borrowings 54.07 2.09 Interest paid (2.27)(1.01)Dividend Paid Corporate Dividend Tax Paid Net Cash from / (used) in financing activities (C) 51.80 1.08 Net Increase / (Decrease) in cash and cash equivalents (A+B+C). 29.23 45.09



Cash and cash equivalent at beginning of the year

Cash and cash equivalents at end of the year

Net Increase / (Decrease) as disclosed above

the components being:


the components being:

Cash on hand

Cash on hand

deposit accounts

deposit accounts



0.27

795.39

795.66

1.28

823.61

824.89

0.31

642.08

642.39

0.21

687.27

687.48

45.09