

MTL/SEC/2022-23/11

Date: 30.05.2022

To, The Secretary, Bombay Stock Exchange Limited, Floor 25, P. J. Towers Dalal Street Mumbai- 400001 (MH)

Dear Sir/Madam,

SCRIP Code No.: 511768 (MASTERTR)

Subject: GLIMPSE OF FINANCIAL PERFORMANCE AND HIGHLIGHTS FOR THE QUARTER AND YEAR ENDED MARCH 31, 2022.

In pursuance to the provisions of Regulations 30 of SEBI (Listing Obligations and Disclosure Requirements) Regulations, 2015, please find attached herewith Glimpse of Financial Performance and highlights for the Quarter and Year ended March 31, 2022.

You are requested to take the above mentioned information on your records.

Thanking You

Yours Faithfully

For Master Trust Limited For MASTER TRUST LIMITED

Company Secretary

Company Secretary and Compliance Officer

Encl.: as above



Highlights

Q4 FY2021-2022

MASTER TRUST LIMITED

About mastertrust

Snapshot

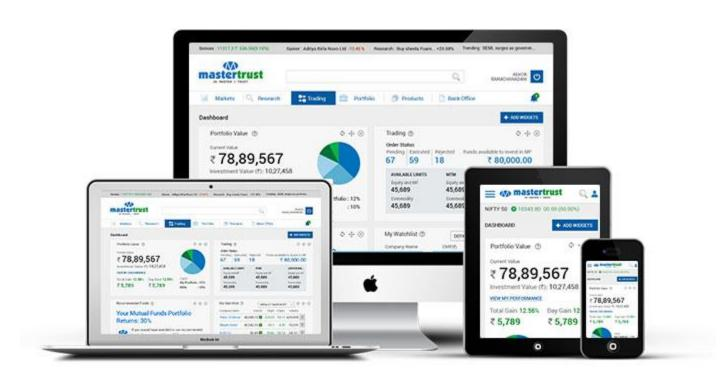
Wide range of Trading & Investment Solutions

Presence Across India

Online & Offline Broking Share Ratio

ABOUT US

mastertrust Group is one of India's leading diversified financial services conglomerate. It provides a broad range of financial products and services to individuals and corporates. Established in 1985, mastertrust Group has been driven by a vision to be a well-diversified financial shop for wealth creation and to be an ideal service provider in the domain of business.



About mastertrust

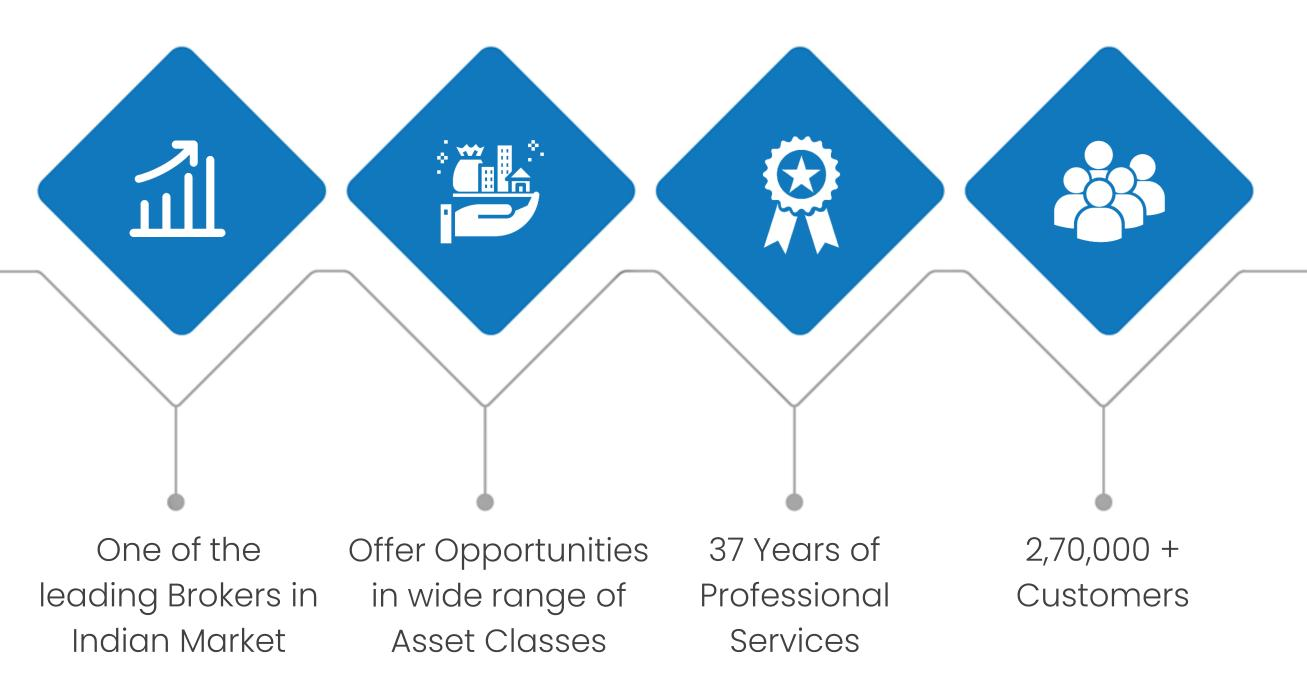
Snapshot

Wide range of Trading & Investment Solutions

Presence Across India

Online & Offline Broking Share Ratio

SNAPSHOT



About mastertrust

Snapshot

> Wide range of Trading & Investment Solutions

Presence Across India

Online & Offline Broking Share Ratio

WIDE RANGE OF TRADING & INVESTMENT SOLUTIONS

mastertrust offers a wide range of Wealth Products & Trading Solutions.

Online Trading

- Instant Trading & Demat Account
- Trading in Equity, Currency & Commodity
- Personalised Pricing Plans
- Reports & Analysis

Fixed Income Securities

 Tax Free bonds, PSU & Corporate Bonds, Sovereign Gold Bonds & Corporate FDs

Mutual Funds

- Access top Mutual Funds
- Expert Assistance
- Reports & Analysis

PMS

- Personalised Assistance
- In-House & Outsourced products
- Market & research based products

Insurance

- Compare & Buy from the bucket of the leading Insurance products
- Life, Health & General Insurance

Structured Products

Real estate funds & private equity

About mastertrust

Snapshot

Wide range of Trading & Investment Solutions

> Presence Across India

Online & Offline Broking Share Ratio

PRESENCE ACROSS INDIA

Andhra Pradesh	Karnataka		
Assam	Madhya Pradesh		
Bihar	Maharashtra		
Chandigarh	Orissa		
Chhattisgarh	Punjab		
Delhi	Rajasthan		
Gujarat	Tamil Nadu		
Haryana	Telangana		
Himachal Pradesh	Uttar Pradesh		
Jammu and Kashmir	Uttarakhand		
Jharkhand	West Bengal		



About mastertrust

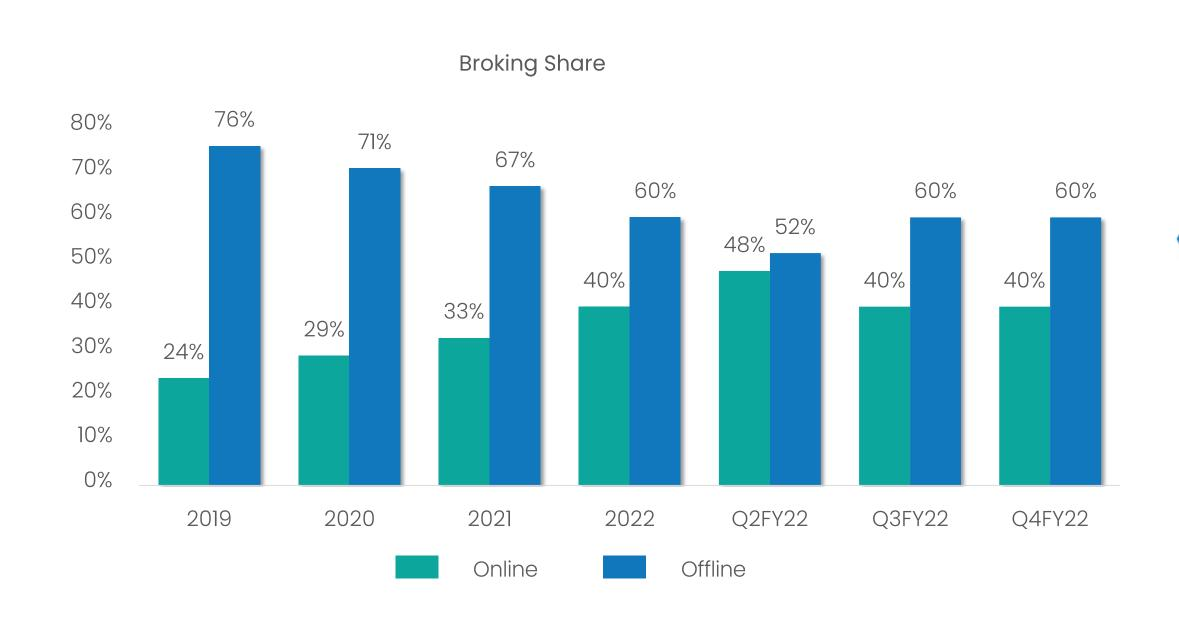
Snapshot

Wide range of Trading & Investment Solutions

Presence Across India

> Online & Offline Broking Share Ratio

ONLINE & OFFLINE BROKING SHARE RATIO



About mastertrust

Snapshot

Wide range of Trading & Investment Solutions

Presence Across India

Online & Offline Broking Share Ratio

CONSOLIDATED FINANCIAL HIGHLIGHTS

(In Rs. Millions)

Particulars	Quarter Ended 31st March, 2022	Quarter Ended 31st March, 2021	Year Ended 31st March, 2022	Year Ended 31st March, 2021
Total Income	810.9	721.7	3313.7	2248.0
EBITDA	265.8	256.1	1090.6	633.8
Profit Before Tax	187.7	172.1	719.3	429.0
Profit After Tax	141.2	137.5	551.8	343.7
EPS	6.5	6.3	25.4	15.8

^{*}EPS is calculated on Face Value of Rs. 5 each per share.

CONSOLIDATED GROWTH NUMBERS

From Q4FY21 to Q4FY22 From FY21 to FY22



Total Income increased by

12.4%

47.4%



EBITDA Increased by

3.8%

72.1%



PBT increased by

9.1%

67.7%



PAT increased by

2.7%

60.5%



DISCLAIMER

This information may contain certain forward-looking statements/details in the current scenario and contains selected information about the activities of "Master Trust Limited" (the "Company") and its subsidiaries (the "Group") as at the date of the presentation. It does not purport to present a comprehensive overview of the Group or contain all the information necessary to evaluate an investment in the Company. This is for information purposes only and is not a prospectus, disclosure document or other offering document under any law, nor does it form part of any present or future invitation, recommendation or offer to purchase or sell securities of the Group in any jurisdiction. No part of this information, nor the fact of its distribution, should form the basis of, or be relied on in connection with any contract or commitment or investment decision whatsoever. In addition, as this contains general, summary and selected information about the Group, it may omit material information about the Group and is not a complete description of the Group's business and the risks relating to it. Therefore, this information should not form the basis of any investment decision to purchase or sell the Group's securities. The Company under takes no obligation to publicly update or revise any of the opinions or forward looking statements expressed in this section, consequent to new information, future events or otherwise.

