

Registered Office: Plot No. 73-74, Phase-III, Industrial Area, Dharuhera, District Rewari, Haryana-123106 Tel.: 01274-243326, 242220 E-mail: www.rollatainers.in CIN: L21014HR1968PLC004844

Ref.No.: RTL/BSE/NSE/2021-22 Date: 27TH November 2021

To,

The Secretary	The Secretary
BSE Limited	National Stock Exchange Limited, Exchange Plaza
Phiroze Jeejeebhoy, Towers Limited	Bandra Kurla Complex, Bandra (E)
Dalal Street, Mumbai - 4000 01	Mumbai - 400 051
Scrip Code: 502448	Symbol: ROLLT

Sub: Annual Report for the Financial Year 2020-21

Dear Sir/Madam,

Pursuant to Regulation 30 & 34 of the SEBI (Listing Obligations and Disclosure Requirements) Regulations, 2015, please find enclosed herewith the **Annual Report for the Financial Year ended March 31, 2021** being sent to the Members of the Company.

The same is also available on Company's website at www.rollatainers.in/investors.php.

This is for your information and records.

Thanking You, Yours faithfully,

For Rollatainers Limited

(Aditi Jain)

Company Secretary and Compliance Officer

Encl: As Stated Above



50TH ANNUAL REPORT 2020 - 2021



CIN: L21014HR1968PLC004844 50TH ANNUAL REPORT 2020 - 2021

BOARD OF DIRECTORS

Ms. Aarti Jain Promoter & Non –

Executive Chairperson

Mr. Aditya Malhotra Promoter & Non-

Executive Director

Mr. Pyush Gupta Whole Time Director

Mr. Amit Gupta Independent Director

Mr. Brajindar Mohan Singh Independent Director

Mr. Anupam Jain Independent Director

Chief Financial Officer

Mr. Manbar Singh Rawat

Company Secretary & Compliance Officer

Ms. Aditi Jain

Auditors

M/s Shukla Gupta & Arora Chartered Accountants, New Delhi

Secretarial Auditors

M/s S. Khurana & Associates Company Secretaries

Company's Website

www.rollatainers.in

Registered Office

Plot No. 73-74,

Phase-III, Industrial Area, Dharuhera, Distt. – Rewari,

Haryana - 123106

Registrar & Share Transfer Agent

M/s. Beetal Financial & Computer Services (P) Ltd., Beetal House, 3rd Floor, 99, Madangir, Behind L.S.C., Near Dada Harsukh Das Mandir, New Delhi-110062 Phone No. 011-29961281-83 Fax No. 011-29961284

CONTENTS

	Notice Directors' Report	
(Corporate Governance Report	56
	Management Discussion & Analysis Report	76
F	Auditors' Report	86
	Balance SheetStatement of Profit & Loss	
(Cash Flow Statement	96
ľ	Notes to Financial Statements	97
(Consolidated Financial Statements 1	23



NOTICE

NOTICE is hereby given that the **50th Annual General Meeting** of the members of Rollatainers Limited will be held on Tuesday, i.e. 30th day of November, 2021 at 10:30 a.m. at the Registered Office of the Company at Plot No. 73- 74, Industrial Area-Phase III, Dharuhera, Distt.- Rewari, Haryana -123106, to transact the following businesses:

ORDINARY BUSINESS (ES):-

ITEM NO. 01 (a): TO RECEIVE, CONSIDER AND ADOPT THE AUDITED STANDALONE FINANCIAL STATEMENTS OF THE COMPANY FOR THE FINANCIAL YEAR ENDED 31st MARCH 2021 TOGETHER WITH THE REPORTS OF BOARD OF DIRECTORS AND AUDITORS THEREON.

To consider and if thought fit, to pass, with or without modification(s), the following resolution as an **Ordinary Resolution:**

"RESOLVED THAT the Audited Standalone Financial Statements of the Company for Financial Year ended 31st March 2021 together with the Reports of Board of Directors and Auditors thereon laid before the meeting be and are hereby considered and adopted."

ITEM NO. 01 (b): TO RECEIVE, CONSIDER AND ADOPT THE AUDITED CONSOLIDATED FINANCIAL STATEMENTS OF THE COMPANY FOR THE FINANCIAL YEAR ENDED 31st MARCH 2021 TOGETHER WITH THE REPORT OF AUDITORS THEREON.

To consider and if thought fit, to pass, with or without modification(s), the following resolution as an **Ordinary Resolution:**

"RESOLVED THAT the Audited Consolidated Financial Statements of the Company for Financial Year ended 31st March 2021 together with the Reports of Auditors thereon laid before the meeting be and are hereby considered and adopted."

ITEM NO. 2: APPROVAL FOR APPOINTMENT OF MR. ADITYA MALHOTRA (DIN: 02191303) AS DIRECTOR, WHO IS LIABLE TO RETIRE BY ROTATION AND OFFERS HIMSELF FOR RE-APPOINTMENT

To consider and if thought fit, to pass, with or without modification(s), the following resolution as an **Ordinary Resolution**:

"RESOLVED THAT Mr. Aditya Malhotra (DIN:02190303) who retires from the office of Director by rotation in this Annual General Meeting and offered himself for re-appointment, be and is hereby re-appointed as a Director of the Company, whose office shall be liable for retirement by rotation."

SPECIAL BUSINESS (ES):

ITEM NO. 03: TO CONSIDER AND APPROVE THE RELATED PARTY TRANSACTION(S) ENTERED WITH THE COMPANY FOR THE FINANCIAL YEAR 2021-22

To consider and if thought fit, to pass with or without modification(s), the following resolution as an **Ordinary Resolution:**-

"RESOLVED THAT pursuant to the provisions of Regulation 23 of the Securities and Exchange Board of India (Listing Obligations and Disclosure Requirements) Regulations, 2015 and pursuant to the provisions of Section 188 of the Companies Act, 2013 read with Companies (Meeting of the Board and its Powers) Rules, 2014 (including any statutory modification(s) or re-enactment thereof, for the time being in force, consent of the Company be and is hereby accorded to the Board of Directors, to enter into contracts / arrangements / transactions for the financial year 2021-22 with Holding Company namely W.L.D. Investments Private Limited , Subsidiary Company namely R T Packaging Ltd.and Joint Venture/ Associate Company namely Boutonniere Hospitality Pvt. Ltd. ,Oliver Engineering Private Limited & Rollatainers Toyo Machine Private Limited and a 'Related Party' as defined under Section 2 (76) of the Companies Act, 2013, in manner and for the maximum amounts per annum, as mentioned below:



(Amount in Crores)

	(Filliounianianianianianianianianianianianianian							
MAXIMUM VALUE OF	MAXIMUM VALUE OF CONTRACT/TRANSACTION FOR FINANCIAL YEAR 2021-22							
	Transactions defined u/s 188(1) of Companies Act, 2013							
	Sale or Supply of any goods and materials	Purchase or otherwise buying materials / property of any kind	Loan (With Interest)	Management Consultancy Fees	Leasing of Property	Office or place of profit in the company		
	NAME	OF RELATED	PARTY					
Si	ubsidiaries/	'Associates/	Joint Ventu	ıres				
R T Packaging Ltd (Subsidiary)	100	100	100	100	100	100		
Boutonniere Hospitality Pvt Ltd (Formerly Known as Carnation Hospitality Pvt Ltd) (Associate)	100	100	100	100	100	100		
Rollatainers Toyo Machine Private Limited - (Associate/Joint Venture)	100	100	100	100	100	100		
Oliver Engineering Private Limited - (Associate)	100	100	100	100	100	100		
Holding Company								
WLD Investments Pvt. Ltd.	100	100	100	100	100	100		

RESOLVED FURTHER THAT any Directors of the Company be and is hereby authorized to do or cause to be done all such acts, deeds and things, settle any queries, difficulties, doubts that may arise with regard to any transactions with the related party, finalise the terms and conditions as may be considered necessary, expedient or desirable and execute such agreements, documents and writings and to make such filings as may be necessary or desirable, in order to give effect to this Resolution in the best interest of the Company."

*ITEM NO. 04 TO CONSIDER AND APPROVE THE VARIATION IN THE ISSUE AND REDEMPTION OF NON CONVERTIBLE REDEEMABLE PREFERENCE SHARES (NCRPS)

To consider and if thought fit, to pass with or without modification(s) the following resolution as **Special Resolution:**-

"RESOLVED THAT pursuant to the provisions of Section 48 and 55 of Companies Act, 2013 read with Rule 9 of the Companies (Share Capital and Debenture) Rules, 2014 and all other applicable provisions and other applicable rules made thereunder (including any statutory modification(s) and re-enactment(s) thereof for the time being in force and read with Regulation 29(3) of SEBI (Listing Obligations and Disclosure Requirements) Regulations,2015 and in accordance with the enabling provisions of the Memorandum of Association and Articles of Association of the Company, the consent of the Board of the Directors ('Board') of the Company be and is hereby accorded for variation in the rights of 40,000 10% Non Convertible Redeemable Preference Shares (NCRPS) to the extent that the tenure of 10% Non Convertible Redeemable Preference Shares of Rs. 100/- each fully paid up held by them, shall be extended for ten (10) years from due date of redemption and terms of redemption as mentioned below:



Terms and Conditions:

- Rate of Interest: Interest rate will be 10% p.a. (on the face value) which will remain fixed over the extended tenure of the said preference shares.
- **Tenure & Redemption of NCRPS Terms:** The Tenure of NCRPS shall be further increased by **Ten (10) years** from original due date of Redemption i.e. 16th August 2021 and further redemption of the said shares can be done at any time at the option of the Company, but not later than 10 years from the date of modification of the NCRPS.

"RESOLVED FURTHER THAT the Board of Directors of the Company be and is hereby authorised to take all such steps as it may deem necessary, proper or expedient to give effect to this resolution."

By Order of the Board For Rollatainers Limited

Place: New Delhi
Date: 01st November, 2021
Divided to the second second

^{*}Item No. 4 was approved by Board of Directors in its meeting held on 15th November 2021 and the Corrigendum to the Notice of Annual General Meeting was uploaded on Stock Exchange(s) on 16th November 2021 as well as sent to shareholders on 17th November 2021 and was also published in the newspapers.



Notes:

- **1.** The relevant Explanatory Statement pursuant to section 102 (1) of the Companies Act, 2013, in respect of Special Business at the meeting, is annexed hereto and forms part of this notice.
- 2. Details as required in sub-regulation (3) of Regulation 36 of the SEBI (Listing Obligations and Disclosure Requirements) Regulations, 2015 ("Listing Regulations") and Secretarial Standard on General Meeting (SS2) of ICSI in respect of the Directors seeking appointment/re-appointment at the AGM, forms integral part of the Notice of the AGM. The details of the Directors seeking re-appointment at the Annual General Meeting are provided in Annexure of this Notice. The Company has received the necessary consents/declarations for the Appointment/re-appointment under the Companies Act, 2013 and the rules thereunder.
- 3. In compliance with the aforesaid MCA Circulars, Notice of the 50th AGM of the Company is being sent only through electronic mode to those Members whose email addresses are registered with the RTA or CDSL / NSDL ("Depositories"). Members should note that they can download Annual Report for 2020-21 available on the Company's website at https://www.rollatainers.in/investors.php through link provided in the Notice. Members may note that the Notice and Annual Report 2020-21 will be available on the Company's website at https://www.rollatainers.in/investors.php and on websites of the Stock Exchanges i.e. BSE Limited and National Stock Exchange of India Limited at www.bseindia.com and www.nseindia.com respectively.
- 4. A member entitled to attend and vote at the Annual General Meeting is entitled to appoint a proxy to attend and vote instead of himself/herself, and that a proxy need not be a member of the company. A proxy can vote on behalf of the member only on a poll but shall not have the right to speak at the meeting (Section 105 of Companies Act, 2013) and the proxy need not be a member of the company. A person can act as proxy on behalf of members not exceeding fifty (50) and holding in the aggregate not more than 10% of the total share capital of the company carrying voting rights. A member holding more than 10% of the total share capital of the company carrying voting rights may appoint a single person as proxy, who shall not act as a proxy for any other person or shareholder. The appointment of proxy shall be in the Form No. MGT11 annexed herewith.
- **5.** The instrument appointing the proxy, in order to be effective, must be deposited, duly completed and signed, at the registered office of the company not less than (48) Forty-Eight Hours before the commencement of the AGM. Proxies submitted on behalf of the companies, societies etc., must be supported by an appropriate resolution/authority, as applicable.
- **6.** The Section 105 (8) of the Companies Act, 2013 states that during the period beginning 24 hours before the time fixed for the commencement of the meeting and ending with the conclusion of meeting, a member would be entitled to inspect the proxies lodged during the business hours of the Company, provided that not less than three days notice in writing is given to the Company.
- 7. Pursuant to Section 113 of the Act, Corporate Members intending to send their authorized representatives to attend the meeting are requested to send a certified true copy of the board resolution/power of attorney authorizing their representative(s). Corporate Members are required to send a scanned copy (PDF/JPG Format) of its Board or governing body Resolution / Authorization, etc., authorizing its representative to attend the AGM and vote on their behalf at the meeting.
- **8.** In order to enable us to register your attendance at the venue of the Annual General Meeting, we hereby request members/ proxies/ authorized representative that they should bring the duly filled attendance slip enclosed herewith, to attend the meeting and to quote their Folios/Client ID & DP Nos. in all correspondence.
- **9.** Only bonafide members of the Company whose names appear on the Register of Members/Proxy holders, in possession of valid attendance slips duly filled and signed will be permitted to attend the meeting. Admission to the Annual General Meeting venue will be allowed only after verification of the signature in the Attendance Slip. The Company reserves its right to take all steps as may be deemed necessary to restrict non-members from attending the meeting.
- **10.** In case of joint holders attending the meeting, only such joint holder who is higher in the order of their names as mentioned in the register of members will be entitled to vote.



- **11.** The revised SS-1 and SS-2 is applicable to all the companies (except the exempted class of companies) w.e.f. 1st October, 2017 and accordingly all Board Meetings (including meetings of committees of Board) and General Meetings in respect of which Notices are issued on or after 1st October, 2017 need to comply with the revised SS-1 and SS-2.
- **12.** The Notice of the Annual General Meeting is also uploaded on the website of the Company (https://www.rollatainers.in/investors.php. The Annual General Meeting Notice is being sent to all the members; whose names appear in the Register of Members as on **29th October 2021**.
- 13. Pursuant to the provisions of Section 108 of the Companies Act, 2013 read with Rule 20 of the Companies (Management and Administration) Rules, 2014 (as amended) and Regulation 44 of SEBI (Listing Obligations & Disclosure Requirements) Regulations 2015 (as amended), and MCA Circulars dated April 08, 2020, April 13, 2020 and May 05, 2020 the Company is providing facility of remote e-voting to its Members in respect of the business to be transacted at the AGM. For this purpose, the Company has entered into an agreement with Central Depository Services (India) Limited (CDSL) for facilitating voting through electronic means, as the authorized e-Voting's agency. The facility of casting votes by a member using remote e-voting will be provided by CDSL.
- 14. Members holding shares in dematerialized form are requested to intimate all changes pertaining to their bank details, National Electronic Clearing Service(NECS), Electronic Clearing Service (ECS), mandates, nominations, power of attorney, change of address, change of name and e-mail address, etc., to their Depository Participant only and not to the Company's Registrars and Transfer Agents, M/s. Beetal Financial & Computer Services Private Limited. Changes intimated to the Depository Participant will then be automatically reflected in the Company's records which will help the Company and M/s. Beetal Financial & Computer Services Private Limited.
- **15.** In case you are holding Company's Shares in physical form, please inform Company's RTA viz, M/s. Beetal Financial & Computer Services Private Limited at Beetal House, 3rd Floor, 99, Madangir, Behind, LSC, New Delhi-110062 by enclosing-a photocopy of blank cancelled cheque of your bank account.
- 16. The Register of Members and Share Transfer Books of the Company shall remain closed during the book closure period i.e from Wednesday, 24th November, 2021 to Tuesday, 30th November, 2021 (both days inclusive).
- 17. Pursuant to Section 72 of Companies Act, 2013, facility for making nominations is available to the members holding shares in physical form in respect of the shares held by them. Nomination forms in the prescribed Form SH-13 can be obtained from the Company's Registrars and Transfer Agents by Members. Members holding shares in electronic form may obtain Nomination forms from their respective Depository Participant.
- **18.** In accordance with the Companies Act, 2013 read with the Rules and in support of the 'Green Initiative in Corporate Governance' the Annual Reports are sent by electronic mode to those members whose shareholding is in dematerialised format and whose email ids are registered with the Depository for communication purposes. The members holding shares in physical form and who have not registered their email ID are requested to register their email ID addresses with the Company's Registrars and Share Transfer Agents (RTA) i.e., M/s Beetal Financial & Computer Services Private Limited.
- 19. SEBI VIDE ITS CIRCULAR, WITH A VIEW TO PROTECT THE INTEREST OF THE SHAREHOLDERS, HAS MANDATED TO ALL THE MEMBERS WHO HOLD SECURITIES OF THE COMPANY IN PHYSICAL FORM, TO FURNISH TO THE COMPANY / ITS REGISTRAR AND TRANSFER AGENT, THE DETAILS OF THEIR VALID PERMANENT ACCOUNT NUMBER (PAN) AND BANK ACCOUNT. TO SUPPORT THE SEBI'S INITIATIVE, THE MEMBERS ARE REQUESTED TO FURNISH THE DETAILS OF PAN AND BANK ACCOUNT TO THE COMPANY OR RTA. MEMBERS ARE REQUESTED TO SEND COPY OF PAN CARD OF ALL THE HOLDERS; AND ORIGINAL CANCELLED CHEQUE LEAF WITH NAMES OF SHAREHOLDERS OR BANK PASSBOOK SHOWING NAMES OF MEMBERS, DULY ATTESTED BY AN AUTHORISED BANK OFFICIAL.
- 20. AS PER REGULATION 40 OF THE LISTING REGULATIONS, AS AMENDED, SECURITIES OF LISTED COMPANIES CAN BE TRANSFERRED ONLY IN DEMATERIALIZED FORM WITH EFFECT FROM APRIL 1, 2019, EXCEPT IN CASE OF REQUEST RECEIVED FOR TRANSMISSION OR TRANSPOSITION OF SECURITIES. IN VIEW OF THIS AND TO ELIMINATE ALL RISKS ASSOCIATED WITH PHYSICAL SHARES AND FOR EASE OF PORTFOLIO MANAGEMENT, MEMBERS HOLDING SHARES IN PHYSICAL FORM ARE REQUESTED



TO CONSIDER CONVERTING THEIR HOLDINGS TO DEMATERIALIZED FORM. M/S. BEETAL FINANCIAL & COMPUTER SERVICES (P) LIMITED IS THE REGISTRAR & SHARE TRANSFER AGENTS (RTA) OF THE COMPANY. ALL COMMUNICATIONS IN RESPECT OF SHARE TRANSFERS, DEMATERIALIZATION AND CHANGE IN THE ADDRESS OF THE MEMBERS MAY BE COMMUNICATED TO THE RTA.

- 21. The Register of Directors' and Key Managerial Personnel and their shareholding maintained under Section 170 of the Companies Act, 2013, the Register of Contracts or Arrangements in which the Directors are interested under Section 189 of the Companies Act, 2013 and all other documents referred to in the Notice will be open for inspection at the Registered Office of the Company during business hours except on holidays, up to and including the date of the Annual General Meeting.
- 22. The Company has appointed M/s S. Khurana & Associates, Practicing Company Secretary(COP-13212) to act as the Scrutinizer for conducting the e-voting process/ballot process in a fair and transparent manner.
- 23. The Route Map to the AGM Venue is annexed as a part of this Notice.
- **24.** The Scrutinizer, after scrutinising the votes cast at the meeting through remote e-voting and during AGM will, with two(2) working days from the conclusion of the Meeting, make a consolidated scrutinizer's report and submit the same to the Chairman. The results declared along with the consolidated scrutinizer's report shall be placed on the website of the Company www.rollatainers.in/investors.php. and on the website of CDSL www.cdslindia.com. The results shall simultaneously be communicated to the Stock Exchanges.
- **25.** The voting result will be announced by the Chairman or any other person authorized by him within two working days of the AGM.
- **26.** In case of any queries, members may write to <u>cs.rollatainers@gmail.com</u> to receive an email response.
- **27.** Members are eligible to cast vote electronically only if they are holding shares as on **23rd November, 2021**, being the cut-off date.
- 28. Pursuant to provisions of Section 108 of the Companies Act, 2013 and Rule 20 of the Companies (Management and Administration) Rules, 2014, the e-voting period commences on Saturday, 27th November, 2021 (9:00 a.m. IST) and ends on Monday, 29th November, 2021 (5:00 p.m. IST). During this period, members holding shares either in physical or dematerialized form, as on the cut-off date, i.e. November 23 ,2021 may cast their vote electronically. The e-voting module will be disabled by CDSL for voting thereafter. A member will not be allowed to vote again on any resolution for which the vote has already been cast. The voting rights of members shall be proportionate to their share of the paid-up equity share capital of the Company as on the cut-off date, i.e. 23rd November, 2021. E-voting rights cannot be exercised by a proxy, though corporate and institutional shareholders shall be entitled to vote through their authorized representatives with proof of their authorization.
- **29. Voting through electronic means (e-voting):** Pursuant to provisions of Section 108 of the Companies Act, 2013 and Rule 20 of the Companies (Management and Administration) Rules, 2014 substituted by the Companies (Management and Administration) Amendment Rules, 2015 read with Regulation 44 of the SEBI (Listing Obligations and Disclosure Requirements) Regulations, 2015, the Company has provided a facility to the members to exercise their right to vote electronically through electronic voting (e-voting) service facility provided/made available by the Central Depository Services (India) Limited (CDSL).
 - The facility for voting through ballot paper will also be made available at the venue of the Annual General Meeting (AGM) and the members who have not already cast their votes by remote e-voting shall be able to exercise their right to vote at the said AGM. Members who have cast their votes by remote e-voting prior to the AGM may attend the AGM but shall not be allowed to vote again. The instructions for e-voting are annexed to the Notice. In case of joint holders attending the meeting, only such joint holder, who is higher in the order of names, will be entitled to vote. Since the resolutions set out in this Notice are being conducted through e-voting, the said resolutions will not be decided on show of hands at the AGM in terms of Section 107 of the Companies Act, 2013.

THE INSTRUCTIONS FOR SHAREHOLDERS VOTING ELECTRONICALLY ARE AS UNDER:

(i) The voting period begins on **Saturday, November 27, 2021 (9:00 a.m. IST) and will end on Monday, November 29, 2021 (5:00 p.m. IST)**. During this period shareholders of the Company, holding shares either



in physical form or in dematerialized form, as on the cut-off date (record date) of **Tuesday, 23rd November 2021** may cast their vote electronically. The e-voting module shall be disabled by CDSL for voting thereafter. Shareholders who have already voted prior to the meeting date would not be entitled to vote on the date of meeting.

- (ii) The shareholders should log on to the e-voting website www.evotingindia.com.
- (iii) Pursuant to SEBI Circular No. **SEBI/HO/CFD/CMD/CIR/P/2020/242 dated 09.12.2020,** under Regulation 44 of Securities and Exchange Board of India (Listing Obligations and Disclosure Requirements) Regulations, 2015, listed entities are required to provide remote e-voting facility to its shareholders, in respect of all shareholders' resolutions. However, it has been observed that the participation by the public non-institutional shareholders/retail shareholders is at a negligible level.

Currently, there are multiple e-voting service providers (ESPs) providing e-voting facility to listed entities in India. This necessitates registration on various ESPs and maintenance of multiple user IDs and passwords by the shareholders.

In order to increase the efficiency of the voting process, pursuant to a public consultation, it has been decided to enable e-voting to all the demat account holders, by way of a single login credential, through their demat accounts/ websites of Depositories/ Depository Participants. Demat account holders would be able to cast their vote without having to register again with the ESPs, thereby, not only facilitating seamless authentication but also enhancing ease and convenience of participating in e-voting process.

(iv) In terms of **SEBI circular no. SEBI/HO/CFD/CMD/CIR/P/2020/242 dated December 9, 2020** on e-Voting facility provided by Listed Companies, Individual shareholders holding securities in demat mode are allowed to vote through their demat account maintained with Depositories and Depository Participants. Shareholders are advised to update their mobile number and email Id in their demat accounts in order to access e-Voting facility.

Pursuant to abovesaid SEBI Circular, Login method for e-Voting and joining virtual meetings for Individual shareholders holding securities in Demat mode CDSL/NSDL is given below:

Type of shareholders	Logi	n Method
Individual Shareholders holding securities in Demat mode with CDSL	1)	Users who have opted for CDSL Easi / Easiest facility, can login through their existing user id and password. Option will be made available to reach e-Voting page without any further authentication. The URL for users to login to Easi / Easiest at https://web.cdslindia.com/myeasi/home/login or visit www.cdslindia.com and click on Login icon and select New System Myeasi.
	2)	After successful login the Easi / Easiest user will be able to see the e-Voting option for eligible companies where the evoting is in progress as per the information provided by company. On clicking the evoting option, the user will be able to see e-Voting page of the e-Voting service provider for casting your vote during the remote e-Voting period or joining virtual meeting & voting during the meeting. Additionally, there is also links provided to access the system of all e-Voting Service Providers i.e. CDSL/NSDL/KARVY/LINKINTIME, so that the user can visit the e-Voting service providers' website directly.
	3)	If the user is not registered for Easi/Easiest, option to register is available https://web.cdslindia.com/myeasi/Registration/EasiRegistration
	4)	Alternatively, the user can directly access e-Voting page by providing Demat Account Number and PAN No. from a e-Voting link available on www.cdslindia.com home page or click on https://evoting.cdslindia.com/Evoting/EvotingLogin The system will authenticate the user by sending OTP on registered Mobile & Email as recorded in the Demat Account. After successful authentication, user will be able to see the e-Voting option where the evoting is in progress and also able to directly access the system of all e-Voting Service Providers.





Individual Shareholders holding securities in demat mode with NSDL	1)	If you are already registered for NSDL IDeAS facility, please visit the e-Services website of NSDL. Open web browser by typing the following URL: https://eservices.nsdl.com either on a Personal Computer or on a mobile. Once the home page of e-Services is launched, click on the "Beneficial Owner" icon under "Login" which is available under 'IDeAS' section. A new screen will open. You will have to enter your User ID and Password. After successful authentication, you will be able to see e-Voting services. Click on "Access to e-Voting" under e-Voting services and you will be able to see e-Voting page. Click on company name or e-Voting service provider name and you will be re-directed to e-Voting service provider website for casting your vote during the remote e-Voting period or joining virtual meeting & voting during the meeting.
	2)	If the user is not registered for IDeAS e-Services, option to register is available at https://eservices.nsdl.com . Select "Register Online for IDeAS "Portal or click at https://eservices.nsdl.com/SecureWeb/IdeasDirectReg.jsp
	3)	Visit the e-Voting website of NSDL. Open web browser by typing the following URL: https://www.evoting.nsdl.com/ either on a Personal Computer or on a mobile. Once the home page of e-Voting system is launched, click on the icon "Login" which is available under 'Shareholder/Member' section. A new screen will open. You will have to enter your User ID (i.e. your sixteen digit demat account number hold with NSDL), Password/OTP and a Verification Code as shown on the screen. After successful authentication, you will be redirected to NSDL Depository site wherein you can see e-Voting page. Click on company name or e-Voting service provider name and you will be redirected to e-Voting service provider website for casting your vote during the remote e-Voting period or joining virtual meeting & voting during the meeting
Individual Shareholders (holding securities in demat mode) login through their Depository Participants		You can also login using the login credentials of your demat account through your Depository Participant registered with NSDL/CDSL for e-Voting facility. After Successful login, you will be able to see e-Voting option. Once you click on e-Voting option, you will be redirected to NSDL/CDSL Depository site after successful authentication, wherein you can see e-Voting feature. Click on company name or e-Voting service provider name and you will be redirected to e-Voting service provider website for casting your vote during the remote e-Voting period or joining virtual meeting & voting during the meeting.

Important note: Members who are unable to retrieve User ID/ Password are advised to use Forget User ID and Forget Password option available at abovementioned website.

Helpdesk for Individual Shareholders holding securities in demat mode for any technical issues related to login through Depository i.e. CDSL and NSDL

Login type	Helpdesk details
Individual Shareholders holding securities in Demat mode with CDSL	Members facing any technical issue in login can contact CDSL helpdesk by sending a request at helpdesk.evoting@cdslindia.comor contact at 022- 23058738 and 22-23058542-43.
Individual Shareholders holding securities in Demat mode with NSDL	Members facing any technical issue in login can contact NSDL helpdesk by sending a request at evoting@nsdl.co.in or call at toll free no.: 1800 1020 990 and 1800 22 44 30



- (i) Login method for e-Voting and joining virtual meetings for **Physical shareholders and shareholders other than individual holding in Demat form.**
 - 1) The shareholders should log on to the e-voting website www.evotingindia.com.
 - 2) Click on "Shareholders" module.
 - 3) Now enter your User ID
 - a. For CDSL: 16 digits beneficiary ID,
 - b. For NSDL: 8 Character DP ID followed by 8 Digits Client ID,
 - c. Shareholders holding shares in Physical Form should enter Folio Number registered with the Company.
 - 4) Next enter the Image Verification as displayed and Click on Login.
 - 5) If you are holding shares in demat form and had logged on to www.evotingindia.com and voted on an earlier e-voting of any company, then your existing password is to be used.
 - 6) If you are a first-time user follow the steps given below:

	For Physical shareholders and other than individual shareholders holding shares in Demat.
PAN	Enter your 10 digit alpha-numeric *PAN issued by Income Tax Department (Applicable for both demat shareholders as well as physical shareholders)
	 Shareholders who have not updated their PAN with the Company/Depository Participant are requested to use the sequence number sent by Company/RTA or contact Company/ RTA.
Dividend Bank Details OR Date of Birth (DOB)	 Enter the Dividend Bank Details or Date of Birth (in dd/mm/yyyy format) as recorded in your demat account or in the company records in order to login. If both the details are not recorded with the depository or company, please enter the member id / folio number in the Dividend Bank details field.

- (ii) After entering these details appropriately, click on "SUBMIT" tab.
- (iii) Shareholders holding shares in physical form will then directly reach the Company selection screen. However, shareholders holding shares in demat form will now reach 'Password Creation' menu wherein they are required to mandatorily enter their login password in the new password field. Kindly note that this password is to be also used by the demat holders for voting for resolutions of any other company on which they are eligible to vote, provided that company opts for e-voting through CDSL platform. It is strongly recommended not to share your password with any other person and take utmost care to keep your password confidential.
- (iv) For shareholders holding shares in physical form, the details can be used only for e-voting on the resolutions contained in this Notice.
- (v) Click on the EVSN for the relevant <Company Name> on which you choose to vote.
- (vi) On the voting page, you will see "RESOLUTION DESCRIPTION" and against the same the option "YES/NO" for voting. Select the option YES or NO as desired. The option YES implies that you assent to the Resolution and option NO implies that you dissent to the Resolution.
- (vii) Click on the "RESOLUTIONS FILE LINK" if you wish to view the entire Resolution details.
- (viii) After selecting the resolution, you have decided to vote on, click on "SUBMIT". A confirmation box will be displayed. If you wish to confirm your vote, click on "OK", else to change your vote, click on "CANCEL" and accordingly modify your vote.



- (ix) Once you "CONFIRM" your vote on the resolution, you will not be allowed to modify your vote.
- (x) You can also take a print of the votes cast by clicking on "Click here to print" option on the Voting page.
- (xi) If a demat account holder has forgotten the login password then Enter the User ID and the image verification code and click on Forgot Password & enter the details as prompted by the system.

(xii) Additional Facility for Non – Individual Shareholders and Custodians –For Remote Voting only.

- Non-Individual shareholders (i.e. other than Individuals, HUF, NRI etc.) and Custodians are required to log on to www.evotingindia.com and register themselves in the "Corporates" module.
- A scanned copy of the Registration Form bearing the stamp and sign of the entity should be emailed to helpdesk.evoting@cdslindia.com.
- After receiving the login details a Compliance User should be created using the admin login and password. The Compliance User would be able to link the account(s) for which they wish to vote on.
- The list of accounts linked in the login should be mailed to helpdesk.evoting@cdslindia.com and on approval of the accounts they would be able to cast their vote.
- A scanned copy of the Board Resolution and Power of Attorney (POA) which they have issued in favour
 of the Custodian, if any, should be uploaded in PDF format in the system for the scrutinizer to verify
 the same.
- Alternatively Non Individual shareholders are required to send the relevant Board Resolution/ Authority letter etc. together with attested specimen signature of the duly authorized signatory who are authorized to vote, to the Scrutinizer and to the Company at the email address viz; cs.rollatainers@gmail.com, if they have voted from individual tab & not uploaded same in the CDSL e-voting system for the scrutinizer to verify the same.

PROCESS FOR THOSE SHAREHOLDERS WHOSE EMAIL/MOBILE NO. ARE NOT REGISTERED WITH THE COMPANY/DEPOSITORIES.

- For Physical shareholders- please provide necessary details like Folio No., Name of shareholder, scanned copy of the share certificate (front and back), PAN (self attested scanned copy of PAN card), AADHAR (self attested scanned copy of Aadhar Card) by email to Company/RTA email id.
- 2. For Demat shareholders -, Please update your email id & mobile no. with your respective Depository Participant (DP)
- 3. For Individual Demat shareholders Please update your email id & mobile no. with your respective Depository Participant (DP) which is mandatory while e-Voting & joining virtual meetings through Depository.

If you have any queries or issues regarding attending AGM & e-Voting from the CDSL e-Voting System, you can write an email to helpdesk.evoting@cdslindia.com or contact at 022- 23058738 and 022-23058542/43.

All grievances connected with the facility for voting by electronic means may be addressed to Mr. Rakesh Dalvi, Sr. Manager, (CDSL) Central Depository Services (India) Limited, A Wing, 25th Floor, Marathon Futurex, Mafatlal Mill Compounds, N M Joshi Marg, Lower Parel (East), Mumbai - 400013 or send an email to helpdesk.evoting@cdslindia.com or call on 022-23058542/43.



EXPLANATORY STATEMENT

(Pursuant To Section 102(1) of the Companies Act 2013 and SEBI (LODR), 2015)

As required by Section 102 of the Companies Act, 2013 (Act), the following explanatory statement sets out all material facts relating to the special business mentioned under Item No. 3 & 4 of the accompanying Notice:

Item No. 3: TO CONSIDER AND APPROVE THE RELATED PARTY TRANSACTION(S) ENTERED WITH THE COMPANY FOR THE FINANCIAL YEAR 2021-22

The provisions of Section 188 of the Companies Act, 2013 and Regulation 23 of the Securities and Exchange Board of India (Listing Obligations and Disclosure Requirements) Regulations, 2015, governs the related party transactions, requiring a Company to obtain prior approval of the Board of Directors and in case the sum of transaction exceeds the limits as prescribed in Rule 15 of the Companies (Meetings of Board and its Powers) Amendment Rules 2015, the prior approval of members by way of an Ordinary Resolution is required.

All the prescribed disclosures required to be given under the provisions of the Companies Act, 2013 and the Companies (Meetings of the Board and its Power) Rules, 2014 are set out at Item No. 3 for the kind perusal of members.

Members are informed that pursuant to second proviso of Section 188(1) of the Companies Act 2013, no member of the Company shall vote on such resolution to approve any contract or arrangement which may be entered into by the Company, if such member is a related party. Further, by its recent General Circular No. 30/2014 dated 17.07.2014, the Ministry of Corporate Affairs has clarified that the term 'Related Party' in the second proviso to Section 188(1) refers only to such Related Party as may be a Related Party in the context of the contract or arrangement for which the resolution is being passed.

The Board of Directors of your Company has approved this item in the Board Meeting and recommends this resolution as set out in the accompanying notice for the approval of members of the Company as an Ordinary Resolution.

None of the Directors and Key Managerial Personnel and their relatives are deemed to be concerned or interested, financial or otherwise in the proposed ordinary resolution.

Item No. 04: To consider and approve the variation in the Issue and Redemption of Non Convertible Redeemable Preference Shares (NCRPS)

Rollatainers Limited had issued 40,000 (10% Non Convertible Redeemable Preference Shares) to **WLD Investments Private Limited** which were due for redemption on August 16, 2021. But due to financial crisis as faced by the Company, the Company was not in position to redeem the aforesaid preference shares.

Pursuant to the provisions of Section 48 of Companies Act, 2013, Company has decided to extend the term of NCRPS by Ten (10) years by passing Special Resolution.

In terms of the above, under Regulation 29(3) of SEBI (LODR) Regulations, 2015, Stock Exchanges (NSE and BSE) were intimated atleast 11 days prior to the date of Board Meeting duly held on 15th November 2021. The Board of Directors duly approved the said resolution in the Board Meeting held on 15th November, 2021.

Further for the same, the approval of shareholders of the Company would be required to extend the term of aforesaid NCRPS by Ten (10) years. The Board recommends the Special Resolution as set out in the notice at item no. 04 for the approval of the members.

None of the directors and key managerial personnel and their relatives are concerned or interested, financially or otherwise in the proposed resolution.

By Order of the Board For Rollatainers Limited

Place: New Delhi

Date: 01st November, 2021

Sd/-Aarti Jain DIN: 00143244 (Chairperson)





Annexure-I

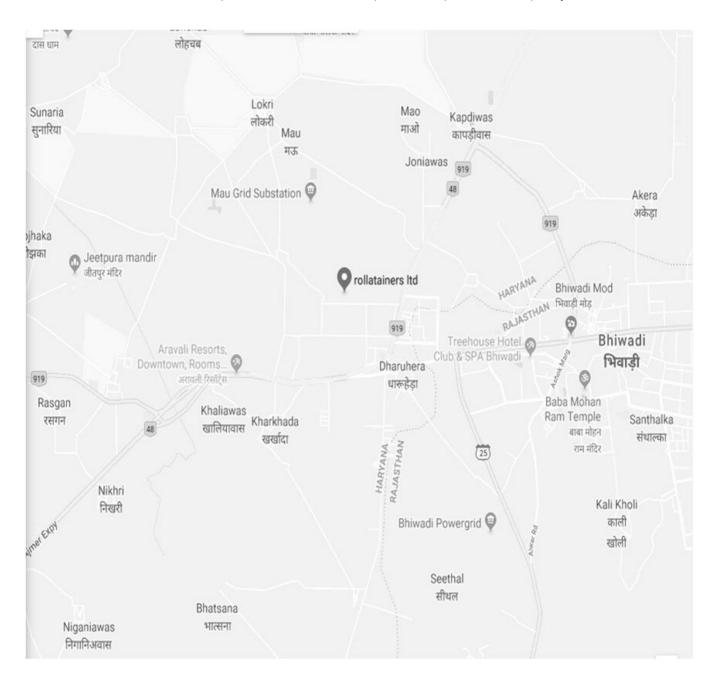
REQUISITE INFORMATION IN RESPECT OF DIRECTOR SEEKING APPOINTMENT OR RE-APPOINTMENT IN THE FORTHCOMING ANNUAL GENERAL MEETING IN PURSUANCE OF REGULATION 36(3) OF SECURITIES AND EXCHANGE BOARD OF INDIA (LISTING OBLIGATIONS AND DISCLOSURE REQUIREMENTS) REGULATIONS, 2015:

1.	Name of Director	Mr. Aditya Malhotra
2.	Date of Birth	29/11/1982
3.	Date of Appointment	10/01/2013
4.	Terms & Conditions of Appointment	Appointed as Non Executive Director of the Company and liable to retire by rotation
5.	Directors Identification Number	02191303
6.	Age	38 years
7.	Qualification	MBA (Finance)
8.	Expertise	Project implementation, Monitoring and Financial matters.
9.	Experience	12 years
10.	No. of Listed Companies in which Directorships held including this listed entity	1
11.	Chairpersonship / Membership of Committees of other Listed Companies	NIL
12.	Number of shares held in the Company (as at March 31, 2021)	NIL
13.	Relationship Between Directors inter-se/Managers	Not Applicable



ROUTE MAP TO THE VENUE OF 50TH AGM

VENUE: Plot No. 73-74, Industrial Area-Phase III, Dharuhera, Distt.- Rewari, Haryana 123106





DIRECTORS' REPORT

To The Members of,

Rollatainers Limited

Your Board of Directors are pleased to present the 50th Annual Report of the Company for the Financial Year ended 31st March, 2021.

1. FINANCIAL RESULTS

The standalone and consolidated financial statements for the financial year ended March 31, 2021, forming part of this Annual Report, have been prepared in accordance with the Indian Accounting Standards (Ind AS) as notified by the Ministry of Corporate Affairs.

Key highlights of financial performance of your Company for the financial year 2020-21 are provided below:

(Rupees in Lakhs)

PARTICULARS	Stan	dalone	Consolidated		
	Financial Year ended 31.03.2021	Financial Year ended 31.03.2020	Financial Year ended 31.03.2021	Financial Year ended 31.03.2020	
Revenue from Operations	40.33	59.59	5,837.91	14,228.84	
Other Income	8.01	45.04	1,035.73	244.18	
Total Revenue	48.35	104.63	6,873.64	14,473.02	
Total Expenses	161.59	148.93	9,807.65	16,763.59	
Profit/(Loss) before Tax and Exceptional Items	(113.24)	(44.30)	(2,934.01)	(2,290.57)	
Exceptional Items	4,820.17	58.37	2,489.14	0.55	
Profit/(Loss) before Tax	4,706.93	14.08	(444.87)	(2,290.02)	
Tax Expenses	406.80	_	(406.80)	(8.81)	
Share of Profit/(Loss) of Associates and Joint Venture	_	_	(88.09)	(29.71)	
Net profit/(Loss) for the year	4,300.13	14.08	(939.77)	(2,328.54)	
Other comprehensive (loss)/income for the year	_	_	87.15	3.21	
Total comprehensive income for the year	4,300.13	14.08	(852.62)	(2,325.33)	
EPS	1.72	0.01	(0.21)	(0.82)	

2. FINANCIAL PERFORMANCE

Standalone

During the period under review, based on Standalone financial statements, the Company earned Total revenue for the year ended 31.03.2021 of Rs.48.35 Lakhs as compared to Rs. 104.63 Lakhs for the previous year ended 31.03.2020. Profit after Tax for the year ended 31.03.2021 stood at Rs. 4,300.13 Lakhs as compared to Profit after Tax of Rs. 14.08 Lakhs in the previous year ended 31.03.2020.



Consolidated

During the period under review, based on Consolidated Financial Results the Company earned Total Revenue for the year ended 31.03.2021 of Rs. 6,873.64 Lakhs as compared to Rs. 14,473.02 Lakhs for the previous year ended 31.03.2020.

The Consolidated Net Loss after Tax for the year ended 31.03.2021 stood at Rs.939.77 Lakhs as compared to Loss after Tax of Rs. 2,328.54 Lakhs in the previous year.

3. CONSOLIDATED FINANCIAL STATEMENT

In pursuance of the provision of Section 129 (3) of Companies Act, 2013, a company has one or more subsidiaries or associate companies, it shall, in addition to standalone financial statements, prepares a consolidated financial statement of the company and of all the subsidiaries and associate companies in the same form and manner as that of its own and in accordance with applicable accounting standards, which shall also be laid before the annual general meeting of the company along with the laying of its financial statement. Your Company has Subsidiaries and associate company (Joint Venture) and consolidation of the same is mandatory as per the Companies (Amendment) Act, 2017.

The directors also present the audited consolidated financial statements incorporating the duly audited financial statements as prepared in compliance with the Companies Act, 2013, applicable Accounting Standards and SEBI Listing Regulations, 2015 as prescribed by SEBI is provided in the Annual Report. In accordance with Section 129 of the Companies Act, 2013, Consolidated Financial Statements are attached and form part of the Annual Report and the same shall be laid before the ensuing Annual General Meeting along with the Financial Statements of the Company.

4. OPERATIONS REVIEW AND STATE OF COMPANY'S AFFAIRS

Rollatainers Limited (The Company) operates as an integrated packaging solution organisation with business encompassing research, manufacturing and marketing Lined and mono Cartons and Packaging Machines.

The shares of the company are listed on BSE Limited and National Stock Exchange of India Limited.

The State of affairs of the Company is detailed in the "Management Discussion & Analysis Report" forming part of this Annual Report.

5. IMPACT OF COVID-19

The World Health Organisation (WHO) declared COVID-19 a global pandemic on March 2020 and the Ministry of Home Affairs, Government of India on March 24, 2020 notified the first ever nationwide lockdown in India to contain the outbreak of COVID-19. Consequently on March 26, 2020, the operations were shut down completely. Company followed the same, keeping a people-first approach.

The year 2020-21 was plagued with COVID-19 and subsequent lockdowns imposed across the world to contain the virus spread, economic activities came to a standstill initially. The outbreak of the Wuhan Virus and its spread across the globe including the Indian sub-continent has contributed to a significant decline and volatility in the global and Indian financial markets and slowdown in economic activities.

The health of our employees is of paramount importance. With the outbreak of COVID-19 virus, Company has taken extra precautions at workplaces to ensure that all its employees are protected well against the virus. These measures include conducting regular sanitization drives across our offices & factories and regular communication with employees to ensure their physical and mental wellbeing. These are challenging times and the Company has taken several steps to stay connected with our workforce and customers and to support them during these uncertain times.

The Company has carried out its initial assessment of the likely adverse impact on economic environment and financial risk because of the Wuhan Virus (Covid-19). The Company operates as an integrated packaging solution organization with business encompassing research, manufacturing and marketing Lined and mono Cartons and Packaging Machines.

The macroeconomic consequences of the COVID-19 pandemic and the associated impact on our business remain difficult to assess. For certain, a recession is imminent whose extent, duration and development cannot be predicted.



Even if the demand for our products, packaging for consumer staples, has certain resilience and is currently doing well overall, it is difficult for us to assess how much is attributable to end- consumption or stockpiling. On the cost side, we are facing price increases for the important raw material of recovered paper, which we are countering with higher prices for recycled fiber-based carton board. The prices of raw material have been increased by 50% post COVID-19. Due to short-term visibility and macroeconomic uncertainties, a further assessment for the current year is not possible at the moment. In any case, sustained investment activity should further strengthen the competitiveness of your Company.

We will remain resolute in our goals of employee safety, business continuity and of being a trusted partner to our customers.

6. DIVIDEND

During the period under review, your Directors does not recommend any dividend on the equity shares for the year ended March 31, 2021 as the Company requires ploughing back of the profits to the working capital of the Company and expects better results in the coming years.

7. TRANSFER OF AMOUNTS TO INVESTOR EDUCATION AND PROTECTION FUND

As per Section 124(6) of the Companies Act, 2013 read with Investor Education and Protection Fund Authority (Accounting, Audit, Transfer and Refund) Rules, 2016 as amended from time to time, all the shares in respect to which dividend has remained unclaimed/unpaid for a period of Seven Consecutive year or more are required to transfer in the name of IEPF, but the company is not required to transfer the said amount to the IEPF established by the Central Government as the company has not declared any dividend in any financial year. Subsequent to the year end, the Company has transferred the amount of matured deposits to the Investor Education Protection Fund.

8. TRANSFER TO RESERVES

Your Company has not transferred any amount under the head Reserve in the Financial Statements for the Financial Year ended March 31, 2021. Whereas, the company has incurred losses during the period and has transfer the amount under the head Retained Earnings in Other Equity to the Financial Statements for the Financial Year ended March 31, 2021 as prepared according to Indian Accounting Standards (Ind AS).

9. CAPITAL STRUCTURE OF THE COMPANY

The Share Capital Structure of the Company is categorised into two classes:-

S.No	Particulars	Equity Share Capital	Preference Share Capital
Authorised Share Capital		47,00,00,000	18,00,00,000
2.	Paid Up Share Capital	25,01,30,000	11,40,00,000
3.	Value per Share	1	100

Preference Share Capital:

- (i) 1,40,000, 10% Non Convertible Redeemable Preference Shares of Rs. 100/- each.
- (ii) 10,00,000, 2% Redeemable Non Cumulative Non Convertible Preference Shares of Rs. 100/- each.

During the period under review, there was no public issue, rights issue, bonus issue or preferential issue, etc. during the year. The Company has not issued shares with differential voting rights, sweat equity shares, nor has it granted any stock options.

10. DEMATERIALISATION OF SHARES

The Company has admitted its Equity Shares to the depository system of National Securities Depository Limited (NSDL) and Central Depository Services (India) Limited (CDSL) for dematerialisation of shares. As on 31st March, 2021, 248790730 Equity Shares representing 99.465 % of the Equity Share Capital of the Company are in dematerialized form. The Equity Shares of the Company are compulsorily traded in dematerialized form as mandated by the Securities and Exchange Board of India (SEBI). The International Securities Identification Number (ISIN) allotted to the Company with respect to its Equity Shares is INE927A01040.



11. RECONCILIATION OF SHARE CAPITAL AUDIT

As per the directives of the Securities & Exchange Board of India, the Reconciliation of Share Capital Audit was carried out on a quarterly basis for the quarter ended 30th June, 2020, 30th September, 2020, 31st December, 2020 and 31st March, 2021 by a Company Secretary in Practise. The purpose of the audit was to reconcile the total number of shares held in National Securities Depository Limited (NSDL), Central Depository Services (India) Limited (CDSL) and in physical form with respect to admitted, issued and paid up capital of the Company.

The above mentioned Reconciliation of Share Capital Audit Report was duly submitted to the BSE Limited and National Stock Exchange of India Limited where the Equity Shares of the Company are listed.

12. CHANGE OF REGISTERED OFFICE

During the financial year under review, there was no change in the Address of Registered Office of the Company.

13. MATERIAL CHANGES AND COMMITMENTS IF ANY, AFFECTING THE FINANCIAL POSITION OF THE COMPANY

There were no material changes and commitments affecting the financial position of the Company between the end of the financial year and date of this report. There has been no change in the nature of business of the Company.

14. FINANCIAL STATEMENTS OF THE COMPANY

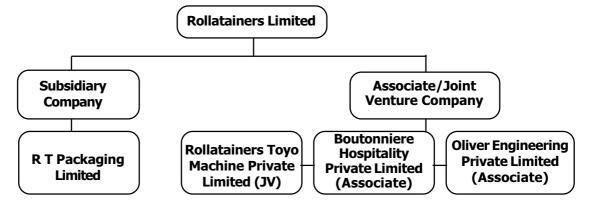
The Financial Statements of the Company for the FY 2020-21 are prepared in compliance with the applicable provisions of the Act, Accounting Standards and as prescribed by Securities and Exchange Board of India (SEBI) under SEBI (Listing Obligations and Disclosure Requirements) Regulations, 2015 (hereinafter referred to as the SEBI Listing Regulation).

The Audited Financial Statements along with Auditor's Report for the FY 2020-21 into consideration have been annexed to the Annual Report and are also made available on the website of the Company which can be accessed at www.rollatainers.in .

15. SUBSIDIARIES, JOINT VENTURES AND ASSOCIATES

The Company has following Subsidiary Companies and Associate Companies as on March 31, 2021:

S.No.	Name of the Company	Status	% holding	Applicable Section
1	R T Packaging Limited	Subsidiary	90	2(87)
2	Boutonniere Hospitality Private Limited	Associate	30.90	2(6)
3	Oliver Engineering Private Limited	Associate	48	2(6)
З	Rollatainers Toyo Machine Private Limited	Associate (Joint Venture)	50	2(6)





In accordance with proviso to sub-section (3) of Section 129 of the Companies Act 2013, a statement containing salient features of the financial statements of the Company's Subsidiaries/Joint Ventures/associates and the report on their performance and financial position in Form AOC-1 is annexed to the financial statements and forms part of the Annual Report, which covers the financial position of the associate Company.

In accordance with third proviso to Section 136(1) of the Companies Act, 2013, the Annual Report of your Company, containing therein its audited standalone and the consolidated financial statements has been placed on the website of the Company.

16. CORPORATE GOVERNANCE

In compliance with the Regulation 34 read together with Schedule V of the Listing Regulations, a detailed report on Corporate Governance is given as an Annexure and forms an integral part of the Annual Report. A Certificate from the Practicing Company Secretary confirming compliance of the conditions of Corporate Governance as stipulated under the Listing Regulations is appended to the Corporate Governance Report. A Certificate of the Whole Time Director (WTD) and Chief Financial Officer (CFO) of the Company in terms of Regulation 17(8) of the Listing Regulations is also annexed.

17. DIRECTORS' RESPONSIBILITY STATEMENT

Your Directors hereby confirm that:

- a. In the preparation of the annual accounts, the applicable accounting standards have been followed along with proper explanation relating to material departures;
- b. the Directors have selected such accounting policies and applied them consistently and made judgments and estimates that are reasonable and prudent so as to give a true and fair view of the state of affairs of the Company at the end of the financial year and of the profit and loss of the Company for that period;
- c. the Directors have taken proper and sufficient care for the maintenance of adequate accounting records in accordance with the provisions of the Companies Act, 2013 for safeguarding the assets of the Company and for preventing and detecting fraud and other irregularities;
- d. the Directors have prepared the annual accounts on a going concern basis; and
- e. the Directors, have laid down internal financial controls to be followed by the Company and that such internal financial controls are adequate and operating effectively;
- f. the Directors have devised proper systems to ensure compliance with the provisions of all applicable laws and that such systems are adequate and operating effectively.

18. DIRECTORS AND KEY MANAGERIAL PERSONNEL

- (a) Change in Directors during the Financial Year ended March 31, 2021:- During the period under the review, there has been following series of change on Board of Directors:
 - 1. Mr. Vivek Kumar Agarwal resigned from the position of Non-Executive Independent Director with effect from 15th August 2020.
 - 2. Mr. Amit Gupta was appointed as Non-Executive Independent Director with effect from 15th September 2020
 - 3. Ms. Arti Khanijo resigned from the position of Non-Executive Independent Director with effect from 22nd September 2020.
 - 4. Mr. Anupam Jain was appointed as Non-Executive Independent Director with effect from 23rd November 2020.

Further, there has been no change in the directorship of the company.

(b) Retire by Rotation on the Board of Directors of the Company:- In accordance with the provisions of Section 152 the Companies Act, 2013 and the Article of Association of the Company read with Companies (Appointment and Qualification of Directors) Rules, 2014, Mr. Aditya Malhotra (DIN: 02191303) retires by rotation at the ensuing Annual General Meeting and being eligible, offers himself for re-appointment. The details as



required under Regulation 36 of SEBI (Listing Obligations and Disclosure Requirements), Regulations, 2015 regarding **Mr. Aditya Malhotra (DIN: 02191303)** are provided in the Notice of the 50th Annual General Meeting. The Board recommends his re-appointment.

- (c) Independent Directors: All the Independent Directors of the Company have given their respective requisite declarations that they meet the criteria of independence as provided in Section 149(6) of the Companies Act, 2013 and Regulations 16 & 25 of SEBI (Listing Obligations & Disclosure Requirements) Regulations, 2015.
- (d) Key Managerial Personnel: Pursuant to the provisions of Section 203 of the Companies Act, 2013 and the rules made there under, there has been following change in the Key Managerial Personnel:
 - 1. Ms. Aditi Jain was appointed for the position of Company Secretary and Compliance Officer of the Company with effect from 18th February 2021.

A brief resume of the Director proposed to be appointed/ re-appointed, highlighting their industry expertise in specific functional areas, names of Companies in which they hold directorships is provided in the notice forms part of the notice forming part of Annual Report.

Name	Designation	
Mrs. Aarti Jain	Non- Executive Non - Independent Director (Chairperson)	
Mr. Aditya Malhotra	Non- Executive Non - Independent Director	
Mr. Pyush Gupta	Executive Director (Whole Time Director)	
Mr. Amit Gupta	Non- Executive Independent Director	
Mr. Brajinder Mohan Singh	Non- Executive Independent Director	
Mr. Anupam Jain	Non- Executive Independent Director	
Mr. Manbar Singh Rawat	Chief Financial Officer (CFO)	
Ms. Aditi Jain	Company Secretary (CS)	

Further stated that, there has been no other change in the directors and Key Managerial Personnel of the Company except as stated above. None of the Directors are disqualified as on 31st March, 2021 from being appointed as director in pursuance of Section 164 of the Companies Act, 2013.

19. FAMILIARIZATION PROGRAMME

As per requirement under the provisions of Section 178 of the Companies Act, 2013 read with Companies (Meeting of the Board and its powers) Rules, 2014 and SEBI (Listing Obligations and Disclosure Requirements), Requirements, 2015, yours Company had adopted a familiarisation programme for independent directors to familiarise them with the Company, their role, rights, responsibilities in the Company, nature of the industry in which the Company operates, business model, management structure, industry overview, internal control system and processes, risk management framework, functioning of various divisions, HR Management, CSR activities etc.

Your company aims to provide their Independent Directors insight into the Company enabling them to contribute effectively. The Company arranges site visit for the Directors, giving them insight of various projects and Directors are also informed of various developments relating to the industry on regular basis and are provided with specific regulatory updates from time to time.

Details of the familiarization programme of the Independent Directors are available on the website of the Company (URL: http://www.rollatainers.in/investors.php)

20. INDEPENDENT DIRECTORS DECLARATION

The Company has received the necessary declaration from each Independent Director in accordance with Section 149 (7) of the Companies Act, 2013, that he meets the criteria of independence as provided in Section 149(6) of



the Companies Act, 2013 and as prescribed by the Securities and Exchange Board of India (Listing Obligations and Disclosure Requirements), Regulations 2015.

21. NUMBER OF BOARD MEETINGS CONDUCTED DURING THE YEAR UNDER REVIEW

The Board of Directors have met **06** (**Six**) times during the financial year under review, in respect of which meetings proper notices were given and proceedings were properly recoded and the details of which are provided in the Corporate Governance Report that forms part of this Annual Report. The intervening gap between any two Meetings was within the period as prescribed under the Companies Act, 2013 and the Securities and Exchange Board of India (Listing Obligations and Disclosure Requirements), Regulations 2015.



Sequence of Board Meetings held during 2020-21

- 1. 14th August 2020
- 2. 15th September 2020
- 3. 15th September 2020
- 4. 23rd November 2020
- 5. 23rd November 2020
- 6. 18th February 2021

22. BOARD EVALUATION

As per SEBI (Listing Obligations and Disclosure Requirements) Regulations,2015, the Board evaluated the effectiveness of its functioning and that of the committees and of individual Directors by seeking their inputs on various aspects of Board/Committee governance such as the Board composition and structure, effectiveness of board processes, active participation and contribution of directors in the Board/ Committee meetings and the fulfilment of Directors obligation and their fiduciary responsibilities.

Further, the Independent Directors at their meeting, reviewed the performance of the Board, Chairman of the Board and of Non- Executive Directors. The meeting also reviewed the co-ordination between the Company management and the Board which is required for the Board to effectively and reasonably perform their duties.

23. INTERNAL FINANCIAL CONTROL SYSTEMS AND THEIR ADEQUACY

The Company has in place adequate internal financial control across the organization. The same is subject to the review periodically by the internal auditor for its effectiveness. The management has established internal control systems commensurate with the size and complexity of the business. The internal control manual provide for a structured approach to identify, rectify, monitor and report gaps in the internal control systems and processes. To maintain its objectivity and independence, the internal audit function reports to the chairman of the Audit Committee and all significant audit observations and corrective actions are presented to the Committee.

24. AUDITORS

1. STATUTORY AUDITORS AND THEIR REPORT

Pursuant to provisions of Section 139 of the Companies Act, 2013 and rules framed there under, the statutory auditors of the Company M/s Shukla Gupta & Arora ,Practising Chartered Accountants (FRN: 027335N) was appointed with effect from 15th September 2020 until the conclusion of 50th Annual General Meeting of the Company and such remuneration as may be fixed by the Board.



M/s Shukla Gupta & Arora , Practising Chartered Accountants (FRN: 027335N) have furnished a certificate of their eligibility under Section 139 and 141 of the Companies Act, 2013 and the Rules framed thereunder for the appointment as Auditors of the Company. Also as required under Regulation 33(1)(d) of the SEBI (Listing Obligations and Disclosure Requirements) Regulations, 2015, the auditors have confirmed that they hold a valid certificate issued by the Peer Review Board of the Institute of Chartered Accountants of India.

The Auditor's Report for Financial Year ended March 31, 2021 does not contain any qualifications, reservations or adverse remarks and the notes on Financial Statements referred to in the Auditors' Report are self-explanatory. The Report is attached hereto and is self-explanatory requiring no further elucidation or clarification.

However, for the Financial Year ended March 31, 2021, the auditors M/s Shukla Gupta & Arora, Chartered Accountants, had not reported any matter under section 143(12) of the Companies Act, 2013, therefore no detail is required to be disclosed under Section 134(3) of the Act.

DETAIL OF FRAUD AS PER AUDITORS REPORT

There is no fraud in the Company during the financial statements ended 31st March, 2021, this is also being supported by the report of the auditors of the Company as no fraud has been reported in their audit report for the financial statements ended 31st March, 2021.

MANAGEMENT COMMENT ON AUDIT QUALIFICATION:

During the year, the Statutory Auditors have not reported any matter under Section 143(12) of the Companies Act, 2013. Therefore, no detail is required to be disclosed under Section 134(3) (ca) of the Companies Act, 2013.

2. SECRETARIAL AUDITORS AND AUDIT REPORT

Pursuant to the provisions of Section 204 of the Companies Act, 2013 and The Companies (Appointment and Remuneration of Managerial Personnel) Rules, 2014, M/s S. Khurana & Associates, Company Secretaries (COP: 13212) has undertaken the Secretarial Audit of the Company for the financial year 2020-21. The Report of the Secretarial Audit in Form MR-3 for the period ended March 31st, 2021 is annexed as **Annexure II** to the Report which forms an integral part of this report. Further the Secretarial Audit Report in Form MR-3 for Material Subsidiary is also annexed as **Annexure III**.

MANAGEMENT COMMENT ON AUDIT OUALIFICATION:

Due to extraordinary situations created by COVID-19 pandemic, inadvertently delay was caused in filing/ reporting under various Regulations under SEBI(LODR) Regulations, 2015 and sections under Companies Act,2013. Further, this is for kind attention that all penalty/fines have been paid as imposed by Stock Exchange(s). As on now date, Company is following regime of doing timely filing and compliance.

3. SECRETARIAL COMPLIANCE REPORT

Pursuant to the provisions of Regulation 24A of SEBI (Listing Obligations and Disclosure Requirements), 2015, M/s S. Khurana & Associates, Company Secretaries in practise has undertaken the Secretarial Compliance of the Company for the financial year 2020-21. The Report of the Secretarial Compliance Report in prescribed format for the period ended March 31, 2021 is annexed as **Annexure IV** to the Report.

25. PARTICULARS OF LOANS, GUARANTEES OR INVESTMENTS

Details of Loans, Guarantees and Investments covered under the provisions of Section 186 of the Companies Act, 2013 have been provided, if any, in the accompanying Financial Statements.

26. RELATED PARTY TRANSACTIONS

In accordance with Section 134(3) (h) of the Companies Act, 2013 read with Rule 8(2) of Companies (Accounts) Rules, 2014, the particulars of contracts or arrangements with related parties, referred to in Section 188(1) of the Companies Act, 2013, in the prescribed Form AOC-2 is annexed as **Annexure** – **V** which forms part of this Annual Report.



In requirements of the Companies Act, 2013 and Listing Regulations, your Company has formulated a Policy on Related Party Transactions which is available on Company's website at www.rollatainers.in

27. EXTRACT OF ANNUAL RETURN

Pursuant to the provisions of Section 92 & Section134(3)(a) of the Companies Act,2013 read with Rule 12(1) of the Companies (Management and Administration) Rules, 2014, extract of Annual return of the Company for the year ended March 31st, 2020 in form MGT- 9 is attached as **Annexure-VI** to this report.

And in terms of Section 134(3) (a) of the Companies Act, 2013 extract of Annual Return is also available on the website of the Company at www.rollatainers.in .

28. ENERGY CONSERVATION, TECHNOLOGY ABSORPTION AND FOREIGN EXCHANGE EARNINGS AND OUTGO

The details on Conservation of Energy, Technology Absorption and Foreign Exchange Earnings and Outgo stipulated for the financial year 2020-21 under Section 134(3) (m) of the Companies Act, 2013 read with Rule 8(3) of Companies (Accounts) Rules, 2014, is annexed herewith as **Annexure – VII** which forms an integral part to this Report.

29. DISCLOSURE REQUIREMENTS

Details of the Familiarization Programme of the independent directors are available on the website of the Company (URL: http://www.rollatainers.in/investors.php)). Policy on dealing related party transactions is available on the website of the Company (URL; http://www.rollatainers.in/investors.php)).

The Company has formulated and published a Whistle Blower Policy to provide Vigil Mechanism for employees including directors of the Company to report genuine concerns. The provisions of this policy are in line with the provisions of the Section 177(9) of the Act and the Listing Agreements with stock exchanges and as per SEBI LODR Regulations, 2015 (URL: http://www.rollatainers.in/investors.php)

30. COMMITTEES OF THE BOARD

The Company's Board has the following Committees:

- (i) Audit Committee
- (ii) Nomination and Remuneration Committee
- (iii) Stakeholders' Relationship Committee
- (iv) Corporate Social Responsibility Committee

The details of the membership and attendance at the meetings of the above Committees of the board are provided in the Corporate Governance Section of the Annual Report.

31. POLICY ON APPOINTMENT AND REMUNERATION

Pursuant to Section 178(3) of the Companies Act 2013, the Nomination and Remuneration Committee of the Board has framed a policy for selection and appointment of Directors and senior management personnel, which *inter alia* includes the criteria for determining qualifications, positive attributes and independence of a Director(s)/Key Managerial Personnel and their remuneration. The nomination and remuneration policy is available on the website of the Company (http://www.rollatainers.in/investors.php).

32. CORPORATE SOCIAL RESPONSIBILITY

A brief outline of the Corporate Social Responsibility Policy of the Company and the related details for the period 2020-21 are set out in **Annexure VIII** of this report as per the format prescribed in the Companies (Corporate Social Responsibility Policy) Rules, 2014. The Composition of CSR committee and other related details are provided in the Corporate Governance section, forming part of this Report. The policy is available on the website of the Company.

33. AUDIT COMMITTEE

The Board has constituted an Audit Committee in terms of Listing Regulations and Section 177 of Companies Act, 2013, which comprises Mr. Amit Gupta, Chairman (Independent Director), Mr. Pyush Gupta (Whole Time Director) and Mr.Anupam Jain, (Independent Director) as the Members.



The Board of Directors have accepted all the recommendations of the Audit Committee, if any.

34. VIGIL MECHANISM.

The Company has in place a vigil mechanism in the form of Whistle Blower Policy for Directors and Employees in Compliance with Section 177(9) of the Act and Regulation 22 of the SEBI Regulations to report genuine concerns regarding unethical behavior and mismanagement, if any. It aims at providing avenues for employees to raise complaints and to recieve feedback on any action taken and seeks to reassure the employees that they will be protected against victimization and for any whistle blowing conducted by them in good faith. The policy is intended to encourage and enable the employees of the Company to raise serious concerns within the organization rather than overlooking a problem or handling it externally.

The Company is committed to the highest possible standard of openness, probity and accountability. It contains safeguards to protect any person who uses the Vigil Mechanism by raising any concern in good faith. The Company protects the identity of the whistle blower if the whistle blower so desires, however the whistle blower needs to attend any disciplinary hearing or proceedings as may be required for investigation of the complaint. The mechanism provides for a detailed complaint and investigation process.

If circumstances so require, the employee can make a complaint directly to the Chairman of the Audit Committee. The confidentiality of those reporting violations is maintained and they are not subjected to any discriminatory practice. The said Whistle Blower Policy has been disseminated on the Company's website at www.rollatainers.in.

35. PARTICULARS OF EMPLOYEES

The details as required in terms of the provisions of Section 197 read with Rule 5(1) of the Companies (Appointment and Remuneration of Managerial Personnel) Rules, 2014 are attached as **Annexure – IX** to this Report.

The Particulars of employees as required in terms of the provisions of Section 197 read with Rules 5 (2)& (3) of the Companies (Appointment and Remuneration of Managerial Personnel) rules,2014 are also included in Annexure—IX to this Report.

36. COMPLIANCE WITH SECRETARIAL STANDARDS

The Company has complied with the applicable mandatory Secretarial Standards issued by the Institute of Company Secretaries of India with respect to Board Meeting & General Meeting.

37. RISK MANAGEMENT

The Company has developed and implemented a Risk Management Policy. The details of elements of risk are provided in the Management Discussion and Analysis section of the Annual Report.

38. DISCLOSURE UNDER SEXUAL HARASSMENT OF WOMEN AT WORKPLACE (PREVENTION PROHIBITION AND REDRESSAL) ACT, 2013

The Company is committed to provide a healthy environment and thus does not tolerate any discrimination and/ or harassment in any form. The Company has in place an Anti Sexual Harassment Policy in line with the requirements of the Sexual Harassment of Women at the Workplace (Prevention, Prohibition and Redressal) Act, 2013. Internal Complaints Committee has been set up to redress complaints received regarding sexual harassment.

All women employees (permanent, contractual, temporary, trainees) are covered under this policy. During the period 2020-21, no complaints were received by the committee.

39. PUBLIC DEPOSITS

During the period under review, the Company has not accepted any deposits from public, members or employees under the Companies Act, 2013 and as such, no amount of principal or interest on public deposits was outstanding as on the date of balance sheet.

40. SIGNIFICANT AND MATERIAL ORDERS

No significant and material orders have been passed by any regulators or courts or tribunals impacting the going concern status and Company's operations in future.





41. LISTING AT STOCK EXCHANGE

The Equity Shares of Company are listed on BSE Limited and the National Stock Exchange of India Limited and are actively traded. The Company has already paid the annual listing fee to the concerned Stock Exchanges for the year 2020-21.

42. HUMAN RESOURCE MANAGEMENT AND INDUSTRIAL RELATIONS

During the period under review, the relations between the Management and the workmen were highly cordial. Human resources initiatives such as skill up gradation, training, appropriate reward & recognition systems and productivity improvement were the key focus areas for development of the employees of the Company.

Industrial relation continued to remain cordial at all level of the employee during the year.

43. INVESTOR RELATIONS

Your Company always endeavors to promptly respond to shareholders' requests/grievances. Each and every issue raised by the shareholders is taken up with utmost priority and every effort is made to resolve the same at the earliest. The Stakeholders Relationship Committee of the Board periodically reviews the status of the redressal of investors' grievances.

44. ACKNOWLEDGEMENT

Your Directors wish to place on record the sincere and dedicated efforts of all the employee of the Company. Your Directors also take this opportunity to offer their sincere thanks to the Financial Institutions, Banks and other Government Agencies, valued customers and the investors for their continued support, co-operation and assistance.

By Order of the Board For Rollatainers Limited

Sd/-Aarti Jain DIN: 00143244 (Chairperson)

Place: New Delhi

Date: 01st November 2021



Annexure - II

FORM NO. MR - 3 SECRETARIAL AUDIT REPORT

FOR THE FINANCIAL YEAR ENDED ON MARCH 31, 2021

[Pursuant to Section 204(1) of the Companies Act, 2013 and Rule No. 9 of the Companies (Appointment and Remuneration of Managerial Personnel) Rules, 2014]

The Members
Rollatainers Limited

CIN: L21014HR1968PLC004844

Regd. Off. Add.: Plot No. 73-74, Phase — III Industrial Area, Dharuhera, District - Rewari

Haryana - 123106

I have conducted the secretarial audit of the compliance of the applicable statutory provisions and the adherence to good corporate practices by **ROLLATAINERS LIMITED** (hereinafter referred as 'the Company'), having its Registered Office at **Plot No. 73-74**, **Phase — III**, **Industrial Area**, **Dharuhera**, **District — Rewari**, **Haryana - 123106**, **listed on BSE Limited ("BSE")** and **National Stock Exchange of India Limited ("NSE")**. The Secretarial Audit was conducted in a manner that provided me a reasonable basis for evaluating the corporate conducts/statutory compliances and expressing my opinion thereon.

Based on my verification, limited to the records provided by the company in e-mode due to the current pandemic COVID-19 and applicable guidelines issue by the government in this regard, of the Company's books, papers, minutes books, forms and returns filed and other records maintained by the Company and also the information provided by the Company, its officers, agents and authorized representatives during the conduct of secretarial audit, I hereby report that in my opinion, the Company has, during the audit period covering the financial year ended on March 31, 2021, complied with the statutory provisions listed hereunder and also that the Company has Board-processes and compliance-mechanism in place to the extent, in the manner and subject to the reporting made hereinafter:

I have examined, in e-mode, the books, papers, minute books, forms and returns filed and other records maintained by the Company for the financial year ended on March 31, 2021 according to the provisions of:

- I. The Companies Act, 2013 ('the Act') and the rules made thereunder;
- II. The Securities Contracts (Regulation) Act, 1956 ('SCRA') and the rules made thereunder;
- III. The Depositories Act, 1996 and the Regulations and Bye-laws framed thereunder;
- IV. Foreign Exchange Management Act, 1999 and the rules and regulations made thereunder to the extent of Foreign Direct Investment, Overseas Direct Investment and External Commercial Borrowings;
- V. The following Regulations and Guidelines prescribed under the Securities and Exchange Board of India Act, 1992 ("SEBI Act"): -
 - (a) The Securities and Exchange Board of India (Substantial Acquisition of Shares and Takeovers) Regulations, 2011;
 - (b) The Securities and Exchange Board of India (Prohibition of Insider Trading) Regulations, 1992;
 - (c) The Securities and Exchange Board of India (Issue of Capital and Disclosure Requirements) Regulations, 2018
 - (d) The Securities and Exchange Board of India (Listing Obligations and Disclosure Requirements) Regulations, 2015;
 - (e) The Securities and Exchange Board of India (Registrar to an Issue and Share Transfer Agents) Regulations, 1993 regarding the Companies Act, 2013 and dealing with client;



VI. The Listing Agreements entered into by the Company with BSE Limited ("BSE") and National Stock Exchange of India limited ("NSE") read with the Securities Exchange Board of India (Listing Obligations and Disclosure Requirements) Regulations, 2015.

It has been observed that the company is regular in delayed compliance(s) with BSE and NSE and penalties from Stock Exchange(s) has been imposed for various non-compliances with different regulations of the SEBI (LODR) Regulations, 2015 listed below.

Sr. No.	Compliance Requirement (Regulations/ Circulars/guideline including specific clause)	Deviations	Observations/Remarks of the Practicing Company Secretary
1.	Regulation 6(1) – Company to appoint a qualified Company Secretary within 6 months from vacation of office	Company Secretary was appointed after 6 months from previous resignation	Fine was levied by BSE and NSE for Quarter ended December 31, 2020 of Rs. 1,08,560/-each which was paid on April 8, 2021.
2.	Regulation 33 – Financial Results for quarter ended December 31, 2020	Financial results were submitted beyond a period of 45 days	Fine was levied by BSE and NSE for Quarter ended December 31, 2020 of Rs. 17,700/- each which was paid on April 8, 2021.
3	Regulation 23(9) – Disclosure of Related Party Transactions for quarter ended September 30, 2020	Non-compliance with disclosure of related party transaction on consolidate basis	Fine was levied by NSE of Rs. 1,65,200/- which is pending for payment
4	Annual Listing Fee for Financial Year 2020-21	Pending for payment	The Annual Listing Fee for NSE of Rs. 3,42,200/- is pending for payment
5	Regulation 34 – Annual Report submission to Stock Exchange for FY ended March 31, 2020	Annual Report was not submitted to stock exchange with the prescribed time	Fine of Rs. 68,440/- was levied by BSE which is pending for payment
6	Regulation 33 – Financial Results for quarter ended September 30, 2020	Delayed in submission	Fine was levied by BSE and NSE for Quarter ended September 30, 2020 of Rs. 35,400/- each which is pending for payment.
7	Regulation 33 – Financial Results for quarter ended March 31, 2020	Delayed in submission	Fine was levied by BSE and NSE for Quarter ended March 31, 2020 of Rs. 70,800/- each which is pending for payment.
8	Regulation 27 – Corporate Governance Report for the quarter ended March 31, 2020	Delayed in submission	Fine of Rs. 40,120/- was levied by BSE which is pending for payment
9	Regulation 31 – Shareholding pattern for the quarter ended March 31, 2020	Delay in submission	Fine of Rs. 40,120/- was levied by BSE which is pending for payment



- VI. The other laws as confirmed and certified by the management of the company specifically applicable to the company based on specific industry/sector:
 - > The Environment (Protection) Act, 1986 and the rules, notification issued thereunder.
 - Air (Prevention and Control of Pollution) Act, 1981 and the rules and standards made thereunder.
 - Water (Prevention & Control of Pollution) Act 1974 and rules thereunder.
 - Haryana Industrial Estate (Development and Regulation) Act, 1974.

The compliance of the provisions of Industrial laws, labour laws and other applicable laws, rules, regulations, standards is the responsibility of the management. My examination was limited to the verification of procedure on test basis and the data provided electronically.

I have also examined compliance with the applicable clauses of the following:

- 1. Secretarial Standards with respect to Meetings of Board of Directors (SS-1) and General Meetings (SS-2) issued by the Institute of Company Secretaries of India. The Company is advised to follow stricter compliances of the same.
- 2. General Circular Nos.14/2020, 17/2020 and 20/2020 dated April 08, 2020, April 13, 2020 and May 05, 2020, respectively, issued by the Ministry of Corporate Affairs for conduct of Extra-Ordinary General Meetings/ Annual General Meetings through Video Conferencing (VC) or other audio-visual means (OAVM).
 - The Company convened its 49th Annual General Meeting on September 30, 2021 through audio visual conference facility pursuant to MCA circulars and for passing the resolutions, stated in the notice for convening aforesaid meeting.
- 3. Notification No. G.S.R 186 (E) dated March 19, 2020 read with Notification No. G.S.R 395 (E) dated June 23, 2020 issued by the Ministry of Corporate Affairs to conduct the Meetings of the Board or its committees through Video Conferencing (VC) or other audio-visual means (OAVM).

I have not examined compliance by the Company with applicable financial laws, like direct and indirect tax laws, since the same have been subject to review by statutory financial audit and other designated professionals.

During the period under review, the Company had complied with the provisions of the Act, rules, regulations, guidelines, standards, etc. mentioned above subject to the following observations:

- The Company has defaulted in complying with the provisions of Section 96 of the Companies Act, 2013. The Annual General Meeting of the Company for the financial year ended March 31, 2020 was held on September 30, 2021.
- The Report of Secretarial Auditor in form MR-3 (FY 2019-20) was having some Observations, with respect to non-compliance (delayed compliances) of SEBI (LODR) Regulations, 2015 and of the Companies Act, 2013, which were not explained in full by the Board of Directors in the Board Report for the financial year ended March 31, 2020 as required under Section 204(3) of the Companies Act, 2013.
- E-form MSME I Regular Half Yearly Return as required pursuant to notification S.O 5622(E) dated November 2, 2018 and S.O 368(E) dated January 22, 2019 and E-form DPT 3 (Transactions not considered as deposits) were not filed during the period under review.
- Company has delayed in paying the Annual Listing Fee for the year 2020-21.

I further report that

- The Board of Directors of the Company is constituted with balance of Non-executive Directors and Independent Directors. The changes in the composition of the Board of Directors that took place during the period under review were generally carried out in compliance with the provisions of the Act and consequently the committees were re-constituted, whenever required.
- There are adequate systems and processes in the company commensurate with the size and operations of the Company to monitor and ensure compliance with applicable laws, rules, regulations and guidelines.



- As per the records made available to me, the Company has generally filed all the forms, returns, documents
 and resolutions as were required to be filed with the Registrar of Companies and other authorities and all
 the formalities relating to the same is in compliance with the Act, subject to the observation(s) in this report.
- As per the information available, the status of one of the Subsidiary of the Company M/s Boutonniere Hospitality Private Limited changed from Subsidiary to Associate Company w.e.f March 31, 2021 due to the conversion of Compulsory Convertible Debentures into equity shares by M/s Boutonniere Hospitality Private Limited.
- The company being shareholder in M/s R T Packaging Limited have given consent to convert Redeemable Preference shares of Rs. 100,00,00,000/- (Rupees Hundred Crores Only) into unsecured loan repayable at an annual interest of 6%. Furthermore, the said conversion by M/s R T Packaging Limited has been made on the condition of repayment, subject to availability of funds, and is also subject to waiver by the company. However, I am not in a position to frame any view as it is difficult to determine the legal validity of such a transaction in absence of any specific provision under the Act. Further, intimation to Stock Exchange in terms of regulation 30 of SEBI (LODR), 2015 was not made by the company.

We further report that during the audit period the Company had the following event(s) /action(s) having a major bearing on the Company's affairs in pursuance of the above referred laws, rules, regulations, guidelines, standards etc.:

- The Board of directors of the company has considered the proposal for slump sale of the carton business currently with M/s R T Packaging Limited for a consideration to be determined by an Independent Valuer.
- Mrs. Smriti Wadhera was appointed as Company Secretary and Compliance Officer of the Company w.e.f
 October 14, 2020 but due to Covid spread out in the entire country, she was not able to join the company and accordingly, company intimated the stock exchange on October 03, 2020

For S Khurana and Associates Company Secretaries FRN – I2014DE1158200 Peer Review No.: 804/2020

CS Sachin Khurana

Proprietor

M. No.: F10098; C.P. No.: 13212 UDIN: F010098C001347711

Place: New Delhi Date: November 01, 2021

Note: This report is to be read with 'Annexure I' attached herewith and forms an integral part of this report.



Annexure - I

To, The Members Rollatainers Limited

Our Secretarial Audit Report for the financial year ended **March 31, 2021** of even date is to be read along with this letter:

Management's Responsibility

1. It is the responsibility of management of the Company to maintain secretarial records, devise proper systems to ensure compliance with the provisions of all applicable laws and regulations and to ensure that the systems are adequate and operating effectively.

Auditor's Responsibility

- 2. Our responsibility is to express an opinion on these secretarial records, standards and procedures followed by the Company with respect to secretarial compliances.
- 3. We believe that audit evidence and information obtained from the Company's management is adequate and appropriate for us to provide a basis for our opinion.
- 4. Wherever required, we have obtained the management's representation about the compliance of laws, rules and regulations and happening of events etc.

Disclaimer

- 5. The Secretarial Audit Report is neither an assurance as to future viability of the Company nor of the efficacy or effectiveness with which the management has conducted affairs of the Company.
- 6. We have not verified the correctness and appropriateness of financial records and Books of Accounts of the Company.

For S Khurana and Associates Company Secretaries FRN – I2014DE1158200 Peer Review No.: 804/2020

CS Sachin Khurana Proprietor

M. No.: F10098; C.P. No.: 13212 UDIN: F010098C001347711

Place: New Delhi

Date: November 01, 2021



Annexure - III

FORM NO. MR - 3

SECRETARIAL AUDIT REPORT

FOR THE PERIOD ENDED ON MARCH 31, 2021

[Pursuant to Section 204(1) of the Companies Act, 2013 and Rule 9 of the Companies (Appointment and Remuneration of Managerial Personnel) Rules, 2014]

The Members R T Packaging Limited (CIN: U74999HR1993PLC032169) Plot No. 73 – 74, Phase – III Industrial Area, Dharuhera Rewari – 123106, Haryana

I have conducted the Secretarial Audit of the compliance of the applicable statutory provisions and the adherence to good corporate practices by **R T Packaging Limited** (hereinafter referred to as 'the Company'), having its Registered Office at **Plot No. 73 – 74, Phase – III, Industrial Area, Dharuhera Rewari – 123106, Haryana**. The Secretarial Audit was conducted in a manner that provided me a reasonable foundation for evaluating the corporate conducts/ statutory compliances and expressing our opinion thereon.

Based on my verification, to the extent possible due to the widespread of COVID – 19 pandemic, of the Company's books, papers, minutes books, forms and returns filed and other records maintained by the Company and also the information provided by the Company, its officers, agents and authorized representatives during the conduct of Secretarial Audit, I hereby report that in my opinion, the Company has, during the audit period covering the financial year ended **March 31, 2021**, complied with the statutory provisions listed hereunder and also that the Company has Board-processes and compliance-mechanism in place to the extent, in the manner and subject to the reporting made hereinafter:

I have examined the books, papers, minute books, forms and returns filed and other records maintained by the Company for the financial year ended on **March 31, 2021** according to the provisions of:

- I. The Companies Act, 2013 ('the Act') and the rules made thereunder;
- II. The Securities Contracts (Regulation) Act, 1956 ('SCRA') and the rules made thereunder [Not Applicable as the Company has not listed any of its securities on any Stock Exchange];
- III. The Depositories Act, 1996 and the Regulations and Bye-laws framed thereunder;
- IV. Foreign Exchange Management Act, 1999 and the rules and regulations made thereunder to the extent of Foreign Direct Investment;
- V. The Company being an unlisted Company was not required to comply with any of the regulations and / or guidelines as prescribed by the Securities and Exchange Board of India in this regard under the Securities and Exchange Board of India Act, 1992, except following: -
 - The Securities and Exchange Board of India (Registrars to an Issue and Share Transfer Agents)
 Regulations, 1993, regarding the Companies Act and dealing with client to the extent of Dematerialisation
 of Securities by the Company;
- VI. Other applicable laws as confirmed by the management of the company:
 - > The Factories Act, 1948 and other allied laws;
 - > The Environment (Protection) Act, 1986 and the rules, notification issued thereunder;
 - > Air (Prevention and Control of Pollution) Act,1981 and the rules and standards made thereunder;
 - Water (Prevention & Control of Pollution) Act 1974 and rules thereunder;
 - Noise Pollution (Regulation & Control) Rules, 2000;



For the compliances of Labour Laws & other General Laws, my examination and reporting is based on the documents, records, reports of Independent Agencies and files as produced and shown to us and the information and explanations as provided to me, by the officers and management of the Company and to the best of my judgment and understanding of the applicability of the different enactments upon the Company and the reports of Independent Professional(s), in my opinion there are systems and processes in the Company to monitor and ensure compliance with applicable General laws and Labour Laws.

The compliance by the Company of applicable financial laws, like direct and indirect tax laws, has not been reviewed in this audit since the same have been subject to review by the statutory financial auditor and other designated professionals.

I have also examined compliance with the applicable clauses of the following:

Secretarial Standards with respect to Meetings of Board of Directors (SS-1) and General Meetings (SS-2) issued by the Institute of Company Secretaries of India. However, the Company is advised to adhere stricter compliances of the same. Further, the Company is advised to maintain its statutory records in conformity of the provisions of the Companies Act, 2013

During the period under review, the Company has generally complied with the provisions of the Act, Rules, Regulations, Guidelines, Standards etc. mentioned above, subject to the following observation(s):

- 1. The Company has defaulted in appointment of Whole-time Director in terms of Section 203 of the Companies Act, 2013 read with Rule 8 of the Companies (Appointment and Remuneration of Managerial Personnel) Rules, 2014.
- 2. The Company has defaulted in appointment of Whole-time Company Secretary in terms of Section 203 of the Companies Act, 2013 read with Rule 8A of the Companies (Appointment and Remuneration of Managerial Personnel) Rules, 2014.
- 3. The Company has defaulted in appointment of Chief Financial Officer in terms of Section 203 of the Companies Act, 2013 read with Rule 8 of the Companies (Appointment and Remuneration of Managerial Personnel) Rules, 2014.
- 4. The Company has not filed form INC-20A (Active) and is in Active Non-Compliant state.
- 5. The Company has not filed e-form MGT-14 in terms of Section 117(3) read with Section 179(3) of the Companies Act, 2013.
- 6. The Company has not filed e-form DPT-3 (Transactions not considered as deposit) and e-form MSME-I (Half Year Return) during the reporting period.
- 7. The Company has not filed e-form PAS-6 (Reconciliation of Share Capital Audit Report on half yearly basis during the reporting period).

We further report that the Board of Directors of the Company is **not duly constituted**. The changes in the composition of the Board of Directors that took place during the period under review were carried out in compliance with the provisions of the Act and consequently the committees were re-constituted, whenever required.

Notice(s) were generally given to all directors to schedule the Board Meetings, agenda and detailed notes on agenda were generally sent in advance to all Directors and a system exists for seeking and obtaining further information and clarifications on the agenda items before the meeting and for meaningful participation at the meeting.

Majority decision is carried through, while the dissenting members' views, if any, are captured and recorded as part of the minutes.

As per the records, the Company filed all the forms, returns, documents and resolutions as were required to be filed with the Registrar of Companies and other authorities with and without additional fee.

We further report that the Company in its meeting of the members held on December 31, 2020 approved the conversion of redeemable preference shares of Rs. 100,00,00,000/- (Rupees Hundred Crores Only), held by M/s Rollatainers Limited, into unsecured loan. Further, the said loan is repayable at an annual interest of 6%. Furthermore, the said conversion has been made on the condition of repayment, subject to availability of funds and



is also subject to waiver by the company. However, I am not in a position to frame any view as it is difficult to determine the legal validity of such a transaction in absence of any specific provision under the Act.

We further report that there are systems and processes in the Company to commensurate with the size and operations of the Company to monitor and ensure compliance with applicable laws, rules, regulations and guidelines which are generally being followed by the Company.

We further report that during the audit period, the Company has following specific events/actions having a major bearing on the Company's affairs in pursuance of the above referred laws, rules, regulations, guidelines, standards etc. referred to above: -

1. The Company has been continuously making losses that indicates a material uncertainty which may cast significant doubt on the ability of the Company to be a going concern.

For S Khurana and Associates Company Secretaries FRN – I2014DE1158200 Peer Review No.: 804/2020

CS Sachin Khurana

Place: New Delhi Proprietor
Date: November 01, 2021 FCS: 10098; C.P. No.: 13212

UDIN: F010098C001349029

Note: This report is to be read with 'Annexure' attached herewith and forms an integral part of this report.



Annexure

The Members R T Packaging Limited

Our Secretarial Audit Report for the financial year ended March 31, 2021 of even date is to be read along with this letter:

- 1. It is the responsibility of management of the Company to maintain secretarial records, devise proper systems to ensure compliance with the provisions of all applicable laws and regulations and to ensure that the systems are adequate and operate effectively.
- 2. Our responsibility is to express an opinion on these secretarial records, standards and procedures followed by the Company with respect to secretarial compliances.
- 3. We believe that audit evidence and information obtained from the Company's management is adequate and appropriate for us to provide a basis for our opinion.
- 4. Wherever required, we have obtained the management's representation about the compliance of laws, rules and regulations and happening of events etc.
- 5. The Secretarial Audit Report is neither an assurance as to future viability of the Company nor of the efficacy or effectiveness with which the management has conducted affairs of the Company.
- 6. We have not verified the correctness and appropriateness of financial records and Books of Accounts of the Company.
- 7. Our audit was limited to the records and documents provided to us by the management of the company over electronic mode. We have not physically verified the documents since the visit to the office of the company, where records are being maintained, was restricted.

For S Khurana and Associates Company Secretaries FRN – I2014DE1158200 Peer Review No.: 804/2020

> CS Sachin Khurana Proprietor

FCS: 10098; C.P. No.: 13212 UDIN: F010098C001349029

Place: New Delhi

Date: November 01, 2021



Annexure-IV

Secretarial Compliance Report of ROLLATAINERS LIMITED for the financial year ended March 31, 2021

Company Name : Rollatainers Limited

CIN : L21014HR1968PLC004844

Registered Office Address : Plot No. 73-74, Phase-III Industrial Area, Dharuhera, District-Rewari Rewari

Hr 123106

Listed on : Bombay Stock Exchange Limited ("BSE")

National Stock Exchange ("NSE")

- I, Sachin Khurana, Practticing Company Secretary have examined:
 - a) All the documents and records made available to us and explanation provided by **ROLLATAINERS LIMITED** ("the listed entity").
 - b) The filings/submissions made by the listted entity to the stock exchanges.
 - c) Any other document/filling, as may be relevant, which has been relied upon too make this certification.

For the year ended March 31,2021 ("Review Period") in respect of compliance with the provisions of:

- a) The Securities and Exchange Board of India Act, 1992 ("SEBI Act") and the Regulations, circulars, guidelines issued there under, and
- b) The Securities Contracts (Regulation) Act, 1956 ("SCRA"), rules made there under and the Regulatins, circulars, guidelines issued there under by the Securities and Exchange Board of India ("SEBI");

The specific Regulations, whose provisions and the circulars/guidelines issued there under, have been examined, include:-

- Securities and Exchange Board of India (listing Obligations and Disclosure Requirements) Regulations, 2015;
- b) Securities and Exchange Board of India (Issue of Capital and Disclosure Requirements) Regulations, 2018:
- c) Securities and Exchange Board of India (Substantial Acquisition of Shares and Takeovers) Regulattions, 2011;
- d) Securities and Exchange Board of India (Buyback of Securities) Regulations, 2018; **Not Applicable as** the Company has not bought back any of its securities during the financial year under review.
- e) Securities and Exchange Board of India (Share Based Employee Benefits) Regulations, 2014; **Not Applicable as the Company has not granted any options to its employees during the financial year under review**
- f) Securities and Exchange Board of India (Issue and Listing of Debt Securities) Regulations, 2008; **Not Applicable.**
- g) Securities and Exchange Board of India (Issue and Listing of Non- Convertible and Redeemable Preference Shares) Regulations, 2013; **Not Applicable**
- h) Securities and Exchange Board of India (Prohibition of Insider Trading) Regulations, 2015;

I hereby report thatt, during the Review Period:



a) The listed entity has complied with the provisions of the above Regulations and circulars/guidelines issued there under, except in respect of matters specified below:-

Sr. No.	Compliance Requirement (Regulations/ Circulars/guideline including specific clause)	Deviations	Observations/Remarks of the Practicing Company Secretary
1.	Regulation 6(1) – Company to appoint a qualified Company Secretary within 6 months from vacation of office	Company Secretary was appointed after 6 months from previous resignation	Fine was levied by BSE and NSE for Quarter ended December 31, 2020 of Rs. 1,08,560/- each which was paid on April 8, 2021.
2.	Regulation 33 – Financial Results for quarter ended December 31, 2020	Financial results were submitted beyond a period of 45 days	Fine was levied by BSE and NSE for Quarter ended December 31, 2020 of Rs. 17,700/- each which was paid on April 8, 2021.
3.	Regulation 23(9) – Disclosure of Related Party Transactions for quarter ended September 30, 2020	Non-compliance with disclosure of related party transaction on consolidate basis	Fine was levied by NSE of Rs. 1,65,200/- which is pending for payment
4.	Annual Listing Fee for Financial Year 2020-21	Pending for payment	The Annual Listing Fee for NSE of Rs. 3,42,200/- is pending for payment
5	Regulation 34 – Annual Report submission to Stock Exchange for FY ended March 31, 2020	Annual Report was not submitted to stock exchange with the prescribed time	Fine of Rs. 68,440/- was levied by BSE which is pending for payment
6	Regulation 33 – Financial Results for quarter ended September 30, 2020	Delayed in submission	Fine was levied by BSE and NSE for Quarter ended September 30, 2020 of Rs. 35,400/- each which is pending for payment.
7	Regulation 33 – Financial Results for quarter ended March 31, 2020	Delayed in submission	Fine was levied by BSE and NSE for Quarter ended March 31, 2020 of Rs. 70,800/- each which is pending for payment.
8	Regulation 27 – Corporate Governance Report for the quarter ended March 31, 2020	Delayed in submission	Fine of Rs. 40,120/- was levied by BSE which is pending for payment
9	Regulation 31 – Shareholding pattern for the quarter ended March 31, 2020	Delay in submission	Fine of Rs. 40,120/- was levied by BSE which is pending for payment

⁽b) The listed entity has generally maintained records under the provisions of the above Regulations and circulars / guidelines issued there under in so far as it appears from my examination of those records.





(c) The following are the details of actions taken against the listed entity/ its promoters/ directors/ material subsidiaries either by SEBI or by Stock Exchanges (including under the Standard Operating Procedures issued by SEBI through various circulars) under the aforesaid Acts/ Regulations and circulars/ guidelines issued thereunder:

Sr. No.	Action taken by	Details of violation	Details of action taken E.g. fines, warning letter, debarment, etc.	Observations! Remarks of the Practicing Company Secretary, if any.
1.	Stock Exchange	Non compliance pertaining to Regulation 6(1), 23(9), 30 33, 34, 76,of SEBI (LODR) Regulations, 2015 Disclosure	The Stock Exchanges levied monetary fine(s) for Non-compliance with SEBI (Listing Obligations and Requirement) Regulations, 2015.	As per the information/ documents provided by the management, few penalties are paid and few are pending for payment
2.	Stock Exchange	Discrepancies in the Corporate Announcement	Discrepancy notice has been received by the company to rectify the Corporate Announcement made for the appointment of Company Secretary and Compliance officer	As per the information/ documents provided by the management the Corporate Announcement was rectified
3.	CDSL	Payment to CDSL of Rs. 11800/- was not made within time for monitoring the Foreign Investment Limits	CDSL blocked BENPOS	As per the information received, company has paid the penalty

(d) The listed entity has taken the following actions to comply with the observations made in previous reports:

Sr. No.	Observations of the Practicing Company Secretary in the previous reports	Observations made in the Secretarial Compliance report for the Year ended March 31, 2020	Actions taken by the listed entity, if any	Comments of the Practicing Company Secretary on the actions taken by the listed entity
1.	Delay in submission of investor complaint for quarter ended March 31, 2019 pursuant to Regulation 13 of SEBI (LODR) Regulations, 2015	Delay of 61 days	Fine was duly paid by the company.	As per the information / documents provided the listed entity has paid the fine levied by Stock Exchange
2.	Delay in submission of shareholding pattern for the quarter ended March 31, 2019	Delay of 20 days	Fine was duly paid by the company.	As per the information / documents provided the listed entity has paid the fine levied by Stock Exchange



3.	Delay in submission of share capital audit report for the quarter ended March 31, 2019	Delay of 21 days	Fine was duly paid by the company.	As per the information / documents provided the listed entity has paid the fine levied by Stock Exchange
4.	Delay in submission of Compliance Certification under Regulation 7(3) Regulation 13 of SEBI (LODR) Regulations, 2015 for half year ended March 31, 2019	Delay of 52 days	Fine was duly paid by the company.	As per the information / documents provided the listed entity has paid the fine levied by Stock Exchange
5.	Delay in submission of Half Yearly certificate from a practicing Company Secretary under Regulation 40(9) for half year ended March 31, 2019	Delay of 52 days	Fine was duly paid by the company.	As per the information / documents provided the listed entity has paid the fine levied by Stock Exchange
6.	Delay in submission of shareholding pattern for the quarter ended June 30, 2019	Delay of 38 days	Fine was duly paid by the company.	As per the information / documents provided the listed entity has paid the fine levied by Stock Exchange
7.	Delay in submission of disclosure for Related Party Transactions for the half year ended September 30, 2019	Delay of 33 days	Fine was duly paid by the company.	As per the information / documents provided the listed entity has paid the fine levied by Stock Exchange
8.	Delay in submission of Annual Report for the FY 2018-19	Annual Report for FY 2018-19 was submitted on September 18, 2020		As per the information / documents provided the listed entity has paid the fine levied by Stock Exchange

Due to restricted movement amid COVID-19 pandemic, we have conducted online verification & examination of records and other documents of the Company, as facilitated by the Company, for the purpose of issuing this Report.

For S. Khurana & Associates Company Secretaries FRN: 12014DE1158200 Peer Review no. 804/2020

Sachin Khurana Proprietor

M.No.: F10098; CP No.:13212 UDIN - F010098C000553685 Date : 30/06/2021

Place: New Delhi



Annexure V

Form No. AOC-2

[Pursuant to clause (h) of sub-section (3) of Section 134 of the Companies Act, 2013 and Rule 8(2) of the Companies (Accounts) Rules, 2014 as on March 31, 2021]

Particulars of contracts/arrangements made with related parties

This Form pertains to the disclosure of particulars of contracts/arrangements entered into by the Company with related parties referred to in Subsection (1) of Section 188 of the Companies Act, 2013 including certain arm's length transactions under third proviso thereto.

1. Details of contracts or arrangements or transactions not at arm's length basis — Nil

Name(s) of the related party and nature of relationship- NA

Nature of contracts/arrangements/transactions - NA

Duration of the contracts/arrangements/transactions - NA

Salient terms of the contracts or arrangements or transactions including the value, if any - NA

Justification for entering into such contracts or arrangements or transactions - NA

Date(s) of approval by the Board - NA

Amount paid as advances, if any: NA

Date on which the special resolution was passed in the General Meeting as required under the first proviso to Section 188 - NA

2. Details of material contracts or arrangements or transactions at arm's length basis: Nil

Name(s) of the related party and nature of relationship: NA

Nature of contracts/arrangements/transactions: NA

Duration of the contracts/arrangements/transactions: NA

Salient terms of the contracts or arrangements or transactions including the value, if any: N/A

Date(s) of approval by the Board, if any: NA

Amount paid as advances, if any: NA

By Order of the Board For Rollatainers Limited

Sd/-Aarti Jain Chairperson DIN: 00143244

Place: New Delhi

Date: 01.11.2021



Annexure VI

Form No. MGT-9 Extract of Annual Return (As on the financial year ended on 31.03.2021)

[Pursuant to section 92(3) of the Companies Act, 2013 and rule 12(1) of the Companies (Management and Administration) Rules, 2014]

I. REGISTRATION AND OTHER DETAILS:

1	CIN	L21014HR1968PLC004844
2	Registration Date	25/02/1968
3	Name of the Company	ROLLATAINERS LIMITED
4	Category / Sub-Category of the Company	Company Limited by Shares Indian Non-Govt. Company
5	Address of the registered office and contact details:	Plot No. 73-74,Phase –III, Industrial Area Dharuhera, District-Rewari, Haryana-123106 Contact No.: 01274-243326, 242220; Email: cs.rollatainers@gmail.com Website:: www.rollatainers.in
6	Whether listed company Yes / No:	Yes
7	Name, Address and Contact details of Registrar and Transfer Agent, if any:	Name: Beetal Financial & Computer Services Pvt. Ltd. Address: Beetal House, 3 rd Floor, 99, Madangir, Behind Local Shopping Centre, New Delhi-110062 Tel: 011-29961281-83, Fax: 011-29961284 Email: beetalrta@gmail.com

II. PRINCIPAL BUSINESS ACTIVITIES OF THE COMPANY

All the business activities contributing 10% or more of the total turnover of the company shall be stated:-

S.No	Name and Description of main products/services	NIC Code of the Product/ service	% to total turnover of the company
1.	Packaging/Cartons/Laminates	74950	100%





III. PARTICULARS OF HOLDING, SUBSIDIARY AND ASSOCIATE COMPANIES

S.No	NAME AND ADDRESS OF THE COMPANY	CIN/GLN	HOLDING/ SUBSIDIARY/ ASSOCIATE	% of shares held	Applicable Section
1.	W.L.D. Investments Pvt. Ltd Address: D-15, Pamposh Enclave, Greater Kailash-I, New Delhi-110048	U65993DL1996PTC082102	Holding Company	74.95	Section 2(46) of Company Act, 2013
2.	R T Packaging Ltd. Address: Plot No. 73-74, Phase III, Industrial Area, Dharuhera, Rewari, Haryana-123106	U74999HR1993PLC032169	Subsidiary Company	90	Section 2(87) of Company Act, 2013
3.	Boutonniere Hospitality Private Limited (formerly known as Carnation Hospitality Private Limited) Address: Plot No. 73-74, Phase III, Industrial Area, Dharuhera, Rewari, Haryana-123106	U55101DL2009PTC194654	Associate Company (w.e.f. 31.03.2021)	30.90	Section 2(6) of Company Act, 2013
4.	Oliver Engineering Private Limited Address: 3 L.S.C Pamposh Enclave Greater Kailash, Part-1 New Delhi- 110048	U74999DL2011PTC222377	Associate Company	48	Section 2(6) of Company Act, 2013
5.	Rollatainers Toyo Machine Private Limited Address: Plot No. 73-74, Industrial Area, Phase-III, Dharuhera-123106	U29253HR2013PTC050626	Associate Company (Joint Venture)	50	Section 2(6) of Company Act, 2013



IV. SHARE HOLDING PATTERN (Equity Share Capital Breakup as percentage of Total Equity)

i) Category-wise Share Holding

Cat Sha	tegory of areholders	No. of Sha year [As o		the beginni il, 2020]	ing of the	No. of Shares held at the end of the year [As on 31st March, 2021]			f the	% Change during the year
		Demat	Physical	Total	% of total shares	Demat	Physical	Total	% of total shares	
A.	PROMOTERS									
(1)	INDIAN									
a)	Individual/HUF	0	0	0	0	0	0	0	0	0
b)	Central Govt	0	0	0	0	0	0	0	0	0
c)	State Govt (s)	0	0	0	0	0	0	0	0	0
d)	Bodies Corp.	187460400	0	187460400	74.95	187460400	0	187460400	74.95	No Change
e)	Banks / FI	0	0	0	0	0	0	0	0	0
f)	Any Other	0	0	0	0	0	0	0	0	0
Sul	b-total (A) (1):-	187460400	0	187460400	74.95	187460400	0	187460400	74.95	No Change
(2)	Foreign									
a)	NRIs – Individuals	0	0	0	0	0	0	0	0	0
b)	Other – Individuals	0	0	0	0	0	0	0	0	0
c)	Bodies Corp.	0	0	0	0	0	0	0	0	0
d)	Banks/FI e)									
e)	Any Other	0	0	0	0	0	0	0	0	0
Sul	b-total (A) (2)	0	0	0	0	0	0	0	0	0
sha Pro	Total areholding of omoter (A) = (1)+(A)(2)	187460400	0	187460400	74.95	187460400	0	187460400	74.95	No Change
В.	Public Shareholding									
1.	Institutions									
a)	Mutual Funds	0	0	0	0	0	0	0	0	0
b)	Banks / FI	500	200	700	0.0003	500	200	700	0.0003	No Change
c)	Central Govt	0	0	0	0	0	0	0	0	0
d)	State Govt(s)	0	0	0	0	0	0	0	0	0
e)	Venture Capital Funds	0	0	0	0	0	0	0	0	0
f)	Insurance Companies	3000	0	3000	0.0012	0	0	0	0	(0.0012)
g)	FIIs	0	0	0	0	0	0	0	0	0
h)	Foreign Venture Capital Funds	0	0	0	0		0	0	0	0
i)	Foreign Portfolio Investors	13612400	0	13612400	5.442	11913164	0	11913164	4.762	(0.68)
j)	Others (specify)	0	0	0	0	0	0	0	0	0



2.	Non Institutions									
a)	Bodies Corp.	11424617	12555930	23980547	9.59	22211846	55930	22267776	8.90	(0.69)
b)	Individuals	0	0	0	0	0	0	0	0	0
i)	Individual shareholders holding nominal share capital upto Rs. 2 lakh	14774498	1287940	16062438	6.42	16141495	1283070	17424565	6.96	0.54
ii)	Individual shareholders holding nominal share capital in excess of Rs. 2 lakh	7319455	_	7319455	2.93	8755811	-	8755811	3.50	0.57
c)	Others (specify)									
Cle	aring Member	21065	_	21065	0.01	191612	_	191612	0.07	0.06
	NRI	613973	70	614043	0.25	604824	70	604894	0.23	(0.02)
	HUF	1055952	_	1055952	0.42	1511078	_	1511078	0.60	0.18
Sul	b-total (B)(2):-	35239560	13843940	49053500	19.61	49416666	1339070	50755736	20.29	0.68
Sh	tal Public areholding (B)= I(1)+ (B)(2)	48855460	1844140	62669600	25.05	61330330	1339270	62669600	25.05	0
C.	Shares held by Custodian for GDRs & ADRs	0	0	0	0	0	0	0	0	0
	and Total +B+C)	248785860	1344140	250130000	100	248790730	1339270	250130000	100	No Change

(ii) Shareholding of Promoters

S.No	Shareholder's Name	Shareholding of the year	Shareholding at the beginning f the year Shareholding at the En the year		End of			
		No. of shares	% of total Shares of the company	% of Shars Pledgd/ encubered tototal shares	No. of shares	% of total Shaes of the compay	% of Shares Pledged/ encumbered to total shares	% change in share holding during the year
1.	W.L.D. Investments Pvt. Ltd.	187460400	74.95	0	187460400	74.95	0	No Change
	Total	187460400	74.95	0	187460400	74.95	0	No Change



(iii) Change in Promoters' Shareholding (please specify, if there is no change)

S.No Shareholder's Name		Shareholding at the beginning of the year		Cumulative Shareholding during the year		
		No. of shares	% of total Shares of the company	No. of shares	% of total Shares of the company	
At th	e beginning of the year					
Date wise Increase / Decrease in Promoters Share holding during the year specifying the reasons for increase/ decrease (e.g. allotment/transfer/bonus/ sweat equity etc)		There i	_	romoter Shareholding ear 2020-2021	during the	
At th	e end of the year					

(iv) Shareholding Pattern of top ten Shareholders (other than Directors, Promoters and Holders of GDRs and ADRs):

S.No.	Top Ten Shareholders		holding at the ing of the year		Shareholding ng year
		No. of shares	% of total Shares of the Company	No. of shares	% of total Shares of the Company
1.	Adhbhut Realtors Pvt. Ltd.	1,25,00,000	4.9974	1,25,00,000	4.9974
2.	Albula Investment Fund Ltd	73,78,920	2.95	1,18,04,318	4.7193
3.	Debonair Merchandise Pvt. Ltd.	5,00,000	0.1999	28,14,a599	1.1253
4.	Nischay Advisory Llp	22,08,278	0.8829	22,08,278	0.8829
5.	Raju Nanwani	19,68,800	0.7871	19,68,800	0.7871
6.	Sakshi Nanwani	13,25,000	0.5297	13,25,000	0.5297
7.	Siddharth Bassi	10,69,343	0.4275	10,69,343	0.4275
8.	Anil Kantiprasad Poddar	7,43,597	0.2973	7,43,597	0.2973
9.	Skyline Associates Private Limited	6,49,908	0.2598	6,49,908	0.2598
10.	Integrated Master Securities Private Limited	5,74,000	0.2295	5,74,000	0.2295

^{*}The shares of the Company are traded on daily basis and hence the date wise increase/decrease in shareholding is not indicated. Shareholding is consolidated based on permanent account number (PAN) of the shareholder.



v) Shareholding of Directors and Key Managerial Personnel:

S.No.	For each of the Directors and KMP	Shareholding at the beginning of the year		Date wise Increase/ Decrease in Share holding during the year specifying the reasons for increase/ decrease (e.g. allotment/ transfer/bonus/sweat equity etc.):		tive Shareholding Iring the year
	Name of Directors	No. of shares	% of total shares of the Company		No. of shares	% of total shares of the Company

V) INDEBTEDNESS

From previous year annual report including interest outstanding/accrued but not due for payment (Rupees in Lakhs)

	Secured Loans excluding deposits	Unsecured Loans	Deposits	Total Indebtedness
Indebtedness at the beginning of the financial year				
i) Principal Amount	-		_	_
ii) Interest due but not paid	-	-	-	-
iii) Interest accrued but not due	-	_	-	_
Total (i+ii+iii)	_	_	-	_
Change in Indebtedness during the financial year				
I Addition	-	-	-	-
I Reduction	-	_	_	_
Net Change	-	_	-	_
Indebtedness at the end of the financial year				
i) Principal Amount	_	-	_	_
ii) Interest due but not paid	-	_	-	_
iii) Interest accrued but not due	-	_	_	_
Total (i+ii+iii)	-	_	-	_



VI) REMUNERATION OF DIRECTORS AND KEY MANAGERIAL PERSONNEL

A. Remuneration to Managing Director, Whole-time Directors and/or Manager

('Rs. in lakhs)

SI. No	Particulars of Remuneration	Name of MD/WTD/Manager	Total Amount
		Mr. Pyush Gupta (Whole-Time Director)	
1.	Gross salary		
	(a) Salary as per provisions contained in section 17(1) of the Income-tax Act, 1961	-	-
	(b) Value of perquisites u/s 17(2) Income-tax Act, 1961	-	-
	(c) Profits in lieu of salary under section 17(3) Income-tax Act, 1961	_	-
2.	Stock Option	-	_
3.	Sweat Equity	-	_
4.	Commission		
	- as % of profit	_	_
	- others, specify	_	_
5.	Others, please specify (Provident Fund)	_	_
	Total (A)	-	_



B. Remuneration to other directors:

(Rs. in Lakhs)

Sl. No	Particulars of Remuneration	Name of Director	Total Amount
1.	Independent Directors Fee for attending board / committee meetings Commission Others, please specify	Brajinder Mohan Singh Amit Gupta Anupam Jain – –	1.00 0.50 0.50 - -
	Total (1)	-	2.00
2.	Other Non-Executive Directors Fee for attending board committee meetings Commission Others, please specify	- - -	- - -
	Total (2)	-	-
	Total (B)=(1+2)	-	2.00

C. REMUNERATION TO KEY MANAGERIAL PERSONNEL OTHER THAN MD/MANAGER/WTD

(Rs. in Lakhs)

Sl. No	Particulars of Remuneration	Key Mana	gerial Personnel	
		Mr. Manbar Singh Rawat (CFO)	Ms. Aditi Jain (Company Secretary) #	Total
1.	Gross salary (a) Salary as per provisions contained in section 17(1) of the Income-tax Act, 1961	3.14	0.60	3.74
	 (b) Value of perquisites u/s 17(2) Income-tax Act, 1961 (c) Profits in lieu of salary under section 17(3) Income-tax Act, 1961 	-	-	_
2.	Stock Option	_	_	_
3.	Sweat Equity	_	_	<u> </u>
4.	Commission - as % of profit - others, specify	-	-	-
5.	Others, please specify	_	_	<u> </u>
	TOTAL	3.14	0.60	3.74

^{# #} Ms. Aditi Jain was appointed for the position of Company Secretary and Compliance Officer with effect from 18th February 2021.



VII) PENALTIES/PUNISHMENT/COMPOUNDING OF OFFENCES:

Туре	Section of the Companies Act	Brief Description	Details of Penalty/ Punishment/ Compounding fees imposed	Authority [RD/NCLT/ COURT]	Appeal made, if any (given Details)
A. COMPANY					
Penalty	Nil	Nil	Nil	Nil	Nil
Punishment	Nil	Nil	Nil	Nil	Nil
Compounding	Nil	Nil	Nil	Nil	Nil
B. DIRECTORS					
Penalty	Nil	Nil	Nil	Nil	Nil
Punishment	Nil	Nil	Nil	Nil	Nil
Compounding	Nil	Nil	Nil	Nil	Nil
C. OTHER OFFICERS IN DEFAULT					
Penalty	Nil	Nil	Nil	Nil	Nil
Punishment	Nil	Nil	Nil	Nil	Nil
Compounding	Nil	Nil	Nil	Nil	Nil

By Order of the Board For Rollatainers Limited

Sd/-Aarti Jain

DIN: 00143244 (Chairperson)

Place: New Delhi

Date: 01st November, 2021



Annexure VII

INFORMATION PURSUANT TO SECTION 134(3)(m) READ WITH THE COMPANIES (ACCOUNTS) RULES, 2014 AND FORMING PART OF THE DIRECTORS' REPORT FOR THE FINANCIAL PERIOD ENDED 31ST MARCH, 2021:

A. CONSERVATION OF ENERGY

i) Steps taken for Conservation of Energy:

Company is conducting regular energy audit to assess the energy losses.

Power factor is being maintained close to unity.

ii) Steps taken for utilizing Alternate Sources of Energy:

The Company does not have any alternate sources of energy.

iii) Capital Investment on Energy Conservation Equipments:

Lighting energy savers are to be installed to optimize the voltage of lighting feeders.

B. TECHNOLOGY ABSORPTION

a)	Efforts in brief towards Technology Absorption, adaptation and innovation	The management has taken all the necessary steps to conserve the resources to the extent possible.
b)	Benefit derived as a result of above and product development efforts, e.g., product improvement, cost reduction, product development, import substitution etc.	A. Cost reduction due to saving in raw material & Power & Fuel B. Increase in productivity and better quality
c)	In case of imported technology (imported during the last 5 years reckoned from the beginning of the financial year)	N.A.
d)	Expenditure incurred on Research & Development	Nil

C. FOREIGN EXCHANGE EARNINGS AND OUTGO

Activities relating to exports; initiatives taken to increase exports; exploring new export markets for products and services; and export plans. Export market for the Company's products is continuously explored. The requirement of foreign buyers is also being assessed to procure more and more confirmed orders.

Foreign Exchange Outgo : Nil Foreign Exchange Earned : Nil



D. RESEARCH & DEVELOPMENT (R & D)

Specific areas in which R & D carried out by the Company	i) Product design & development ii) Process design & improvement.	
Benefits derived as a result	i) Reduction in process time ii) Higher productivity iii) Consistent quality	
Future plan of action	To achieve better yield by way of cost reduction through higher level of automation.	

By Order of the Board For Rollatainers Limited

Sd/-Aarti Jain DIN: 00143244 (Chairperson)

Place: New Delhi

Date: 01st November, 2021



Annexure VIII

ANNUAL REPORT ON CORPORATE SOCIAL RESPONSIBILTY (CSR) ACTIVITIES

1. A brief outline of the Company's CSR Policy:

Rollatainers Limited (RTL) strongly believes in "looking beyond business" and strives to create a positive impact on the communities it serves and on the environment. The Company is committed not just to profits, but also towards leaving a deeper imprint on the society as a whole. RTL understand that there is a need to strike a balance between the overall objectives of achieving corporate excellence vis-à-vis the company's responsibilities towards the community. Thus RTL endeavors to improve the quality of life of communities living in the areas it operates. To achieve this, RTL deploys its resources to the extent it can reasonably afford, to improve the Infrastructure, education, health, water, sanitation, environment, etc in the area it operates in. It entails having business policies that are ethical, equitable, environmentally conscious, gender sensitive, and sensitive towards the differently-abled.

Accordingly, the company has CSR Policy ("the Policy") duly approved by the Board of Directors with a view to provide a mechanism for meeting its social responsibility in an effective manner and to provide optimum benefits to various deserving sections of the society.

The web-link to the CSR policy and projects or programs is: http://www.rollatainers.in/csr.php

2. Composition of the CSR Committee

In Compliance with the provision of Section 135 of the Companies Act, 2013, the Composition of Corporate Social Responsibility Committee is as follows:

Name of the member	DIN	Designation	Category of Directorship
Mr. Amit Gupta	07085538	Chairperson	Non-Executive Independent Director
Mr. Pyush Gupta	03392865	Member	Executive Director
Mr. Anupam Jain	08968875	Member	Non-Executive Independent Director

3. Average net profit of the Company for the last three financial years:

Financial Year	Net Profit (in Lakhs)
2017-18	(159.88)
2018-19	(96.24)
2019-20	14.08
Total	(242.04)
Average Net Profit	(80.68)

- **4. Prescribed CSR Expenditure:** 2% of Average Net Profit As the average profit for past three financial years is negative, the CSR expenditure requirement is Not Applicable to the company for the Financial Year 2020-21
- 5. Details of CSR spent during the financial year:
 - a. Total amount to be spent for the financial year: NIL
 - b. Amount unspent: NIL
 - c. Manner in which the amount spent during the financial year is detailed below: N.A.

Place: New Delhi

Date: 01st November, 2021



6. In case the Company fails to spend the 2% of the average net profit (INR) of the last three financial years the reasons for not spending the amount shall be stated in the Board: N.A.

7. Responsibility Statement by the CSR Committee:

We, hereby affirm that the CSR policy as approved by the Board, has been implemented and the CSR Committee monitors the implementation of the CSR projects and activities in compliance with our CSR objectives.

By Order of the Board For Rollatainers Limited

> Sd/-Aarti Jain DIN: 00143244 (Chairperson)



Annexure IX

PARTICULARS OF EMPLOYEES

1. The ratio of the remuneration of each director to the median remuneration of the employees of the Company for the financial year ended 31st March, 2021:

Non-Executive Directors	Ratio to Median Remuneration
Ms. Aarti Jain	_
Mr. Brajindar Mohan singh	-
Mr. Aditya Malhotra	-
Mr. Pyush Gupta	-
Mr. Amit Gupta	-
Mr. Anupam Jain	-

Executive Director(s)	Ratio to Median Remuneration
Mr. Pyush Gupta*	_

2. The percentage increase in remuneration of each Director, Chief Executive Officer, Chief Financial Officer, Company Secretary in the financial year:

Directors, Chief Financial Officer and Company Secretary	% Increase in Remuneration in the Financial Year
Mrs. Aarti Jain	-
Mr. Brajinder Mohan singh	-
Mr. Aditya Malhotra	-
Mr. Pyush Gupta	_
Mr. Amit Gupta	_
Mr. Anupam Jain	_
Mr. Manbar Singh Rawat (CFO)	-
Ms. Aditi Jain(Company Secretary) (appointed w.e.f. 18.02.2021)	-

3. Percentage increase over decrease in the market quotations of the shares of the Company in comparison to the rate at which the Company came out with the last public offer:

Particulars	March 31, 2021	Date of Last Public Offer	% Change
Market Price (BSE)	_	NA	NA
Market Price (NSE)	_	NA	NA



- 4. Average percentile increase already made in the salaries of employees other than the managerial personnel in the last financial year and its comparison with the percentile increase in the managerial remuneration and justification thereof and point out if there are any exceptional circumstances for increase in the managerial remuneration: N.A
 - a. The key parameters for any variable component of remuneration availed by the Directors:

 No Variable component of remuneration was fixed for the directors.
 - b. Affirmation that the remuneration is as per the remuneration policy of the Company:

The Company affirms remuneration is as per the remuneration policy of the Company.

By Order of the Board For Rollatainers Limited

Sd/-Aarti Jain DIN: 00143244 (Chairperson)

Place: New Delhi Date: 01st November, 2021



CORPORATE GOVERNANCE REPORT

The Directors present the Company's Report on Corporate Governance pursuant to the Securities and Exchange Board of India (Listing Obligations and Disclosure Requirements) Regulations, 2015.

I. COMPANY'S PHILOSOPHY ON CORPORATE GOVERNANCE

The Board and Management of Rollatainers believe that operating at the highest level of transparency and integrity in everything that we do is integral to our Company. The Company established a culture that all our activities are for the mutual benefit of the Company and stakeholders comprising customers, regulators, employees, shareholders and the communities at large. The Board and management of Rollatainers are committed to the highest standards of accountability, transparency, social responsiveness, operational efficiency and good ethics with the objective to attain consistent, competitive, responsive growth and creating long-term stakeholders' value.

The Company is committed to sound corporate governance practices as well as compliance with all applicable laws and regulations. The Board also believes that sound governance is critical to retain and enhance stakeholders' trust. The Company perceives governance in its widest sense almost like a trusteeship, a philosophy to be championed, a value to be cherished and an ideology to be lived. Over the years, Rollatainers implemented governance practices that extended beyond the letter of the law. In doing so, the Company not only adopted practices mandated in the Listing Regulations, but also incorporated the relevant non-mandatory compliances, strengthening its positioning as a responsible corporate citizen.

II. BOARD OF DIRECTORS

The Board of Directors believes that good governance is voluntary and self-disciplining, with the strongest impetus coming from Directors and the management itself, and ultimately leads to enhancement of value for all stakeholders. The Board of the Company is in conformity with Regulation 17 of the SEBI (Listing Obligations and Disclosure Requirements) Regulations, 2015 read with Section 149 of the Companies Act, 2013. The Board formulates the strategy, regularly reviews the performance of the Company and ensures that the previously agreed objectives are met on a consistent basis. The Whole Time Director manages the day-to-day affairs of the Company. The Non-Executive Directors are eminent professionals, having experience in business, industry and finance.

A. Composition of Board of Directors

The Board of Directors has an optimum combination of Executive and Non-Executive Directors having rich knowledge and experience in the industry for providing strategic guidance and direction to the Company. As on 31st March, 2021, the Board of Directors of your Company comprises of Six (6) Directors out of which Five (5) are non executive directors including Three (3) are Independent Directors, One (1) is Whole Time Director (Executive). Further, Mrs. Aarti Jain is a promoter, Non Executive Director, Woman Director and is the Chairperson of the Company.

Composition of the Board as on 31st March, 2021:

Category	No. of Directors	Percentage to Total No. of Directors
Executive Director	1	16.67
Non Executive Independent Director	3	50.00
Other Non-Executive Directors	2	33.33
Total	6	100



The details of the Directors with regard to their Directorships in other companies, Committee positions as well as attendance at last Annual General Meeting and Board Meetings during the year are as follows:

Name of Director(s) & DIN	Designa- tion	Category	No. of Board Meetings attended	Attendance At last AGM	No. of Directorships in listed entities including this listed entity*	membe Audit/S Comm include listed	ommittees erships in takeholder nittee(s) ding this entity**
						Member ship	Chairman ship
Ms. Aarti Jain (DIN: 00143244)	Chair- person	Promoter Non–Executive	6	No	1	0	0
Mr. Aditya Malhotra (DIN: 02191303)	Director	Promoter Non-Executive	5	No	1	0	1
Mr. Pyush Gupta (DIN: 03392865)	Director	Whole Time Director	6	Yes	1	2	0
Mr. Brajindar Mohan Singh (DIN: 02143830)	Director	Independent Director	4	No	4	3	0
Mr. Amit Gupta (DIN: 07085538)	Director	Independent Director	4	Yes	3	1	5
Mr. Anupam Jain (DIN: 08968875)	Director	Independent Director	2	No	1	1	0

Notes:- (1) *This excludes directorship held in Private Companies, Foreign Companies and Companies formed under Section 8 of the Companies Act, 2013.

(2) **Includes only Chairmanship/membership in Audit Committee and Stakeholders' Relationship Committee.

None of the Non Executive Director serves as Independent Director in more than seven listed companies and none of the Executive Director serves as Independent Director on any listed company. As required under SEBI (LODR) Regulations 2015 & the Listing Agreement, the Company has issued formal letters of appointment to the Independent Directors. The terms and conditions of appointment of Independent Directors are available on the Company's website.

B. BOARD PROCEDURES AND MEETINGS

The Board of Directors of your Company plays a pivotal role in ensuring good governance and functioning of the Company. The Board's role, functions, responsibility, and accountability are well defined. The Board reviews compliance reports of all laws applicable to the Company, as well as steps taken by the Company to rectify instances of non-compliances, if any.

The Board meets at regular intervals and during the year, 6 (Six) meetings of the Board of Directors were held on 14th August 2020, 15 th September 2020, 15 th September 2020, 23rd November 2020, 23rd November 2020, 18th February 2021. The gap between no two board meetings exceeded one hundred and twenty days. All the members of the Board were provided requisite information as required as per Listing Agreement well before the Board Meeting. The Directors of the Company are not related inter-se.

S. No	Date	Board Strength	No. of Directors present
1.	14th August 2020	6	5
2.	15th September 2020	5	5
3.	15 th September 2020	6	5

ROLLATAINERS

ROLLATAINERS LIMITED

4.	23rd November 2020	6	6
5.	23rd November 2020	6	6
6.	18th February 2021	6	4

PPROFILE OF BOARD OF DIRECTORS

1. Mrs. Aarti Jain (DIN: 00143244)

Mrs. Aarti Jain, aged 48 years is Non-Executive Director of the Company. She is MBA (Marketing) from Manchester Business School, Post Graduate Diploma in Garment Manufacturing Technology from NIFT by qualification. Her experience in the industry in the field of Corporate Finance and Marketing. She is also the Managing Director of Barista Coffee Company Limited.

2. Mr. Aditya Malhotra (DIN: 02191303)

Mr. Aditya Malhotra, aged 38 years is Non-Executive Director of the Company. He is MBA (Finance) by qualification. He is a young and dynamic person, having 12 years of expertise in project implementation, Monitoring and Financial matters.

3. Mr. Pyush Gupta (DIN: 03392865)

Mr. Pyush Gupta, aged 48 years is Executive and Whole-time Director of the Company. He is PGHRM, MBA & LLB by qualification. He is looking into day to day affairs of the Company and is part of the core management of the Company.

4. Mr. Brajindar Mohan Singh (DIN: 02143830)

Mr. Brajindar Mohan Singh, aged 73 years Non-Executive-Independent Director of the Company. He is Post Graduate by qualification. He is Retired officer of IRS and Chairman of CBDT and an industrialist and business consultant having experience of more than 43 Years.

5. Mr. Amit Gupta (DIN: 07085538)

Mr. Amit Gupta, aged 44 years Non-Executive-Independent Director of the company. He is a member of the Institute of Charted Accountants of India and B.Com (H) from Delhi University. He is having post-qualification experience of over 20 years in handling Tax & Regulatory matters with a unique combination of working in three of the large consulting firms as well as in multinational IT companies.

6. Mr. Anupam Jain (DIN: 08968875)

Mr. Anupam Jain aged 44 years Non-Executive-Independent Director of the company. He is a member of the Institute of Charted Accountants of India and also possesses the professional qualification of LLB. He is having post-qualification experience of over 19 years, with specialization in corporate tax (International & Domestic), managing other facets of compliance, litigation and advisory to clients across various sectors with a unique combination of working in all the Big Four Accounting firms (like EY, PWC, KPMG). He has a short international exposure with GT Canada as well.

CERTIFICATE FROM COMPANY SECRETARY IN PRACTICE

The Company has obtained certificate from Practicing Company Secretaries, S. Khurana & Associates, confirming that none of the Directors on Board is debarred or disqualified from being appointed or continuing as Director of the Company by the Board / Ministry of Corporate Affairs or any such statutory authority.

C. INDEPENDENT DIRECTORS MEETING

During the year under review, the Independent Directors had 1 (one) meeting without the presence of Non-Independent Directors and members of the Management. At this meeting, the Independent Directors inter alia evaluated the performance of the Non-Independent Directors and the Board of Directors as a whole, evaluated the performance of the Chairman of the Board and discussed aspects relating to the quality, quantity and timeliness of the flow of information between the Company, the Management and the Board.



D. PERFORMANCE EVALUATION OF INDEPENDENT DIRECTORS

The Performance of independent Directors was evaluated by Board of Directors on the basis of policy as laid down by the Nomination and Remuneration Committee.

E. REMUNERATION OF DIRECTORS

The remuneration of Executive Directors is fixed by the Board of Directors upon the recommendation of Nomination and Remuneration committee and approved by the shareholders of the Company. The Non-Executive Directors are paid sitting fees for attending the Board Meetings besides reimbursement of out of pocket expenses. Details of remuneration and sitting fees paid to the Directors during the year ended 31st March, 2021 are given below:

Executive Director

Executive Director	Salary* (Rs. in Lakhs)	Commission	Total (Rs. in Lakhs)
Mr. Pyush Gupta	_	_	_

^{*}Salary includes basic salary, perquisites and allowances, contribution to provident fund etc.

Non Executive Director

S.No.	Name of Director	Commission	Sitting Fees
1.	Mrs. Aarti Jain	_	_
2.	Mr. Aditya Malhotra	_	_
3.	Mr. Brajindar Mohan Singh	_	1,00,000
4.	Mr. Amit Gupta	_	50,000
5.	Mr. Anupam Jain	_	50,000

^{*}Mr. Amit Gupta and Mr. Anupam Jain were appointed as an Independent Director w.e.f. 15.09.2020 and 23.11.2020 respectively.

III. COMMITTEES OF THE BOARD

Currently, there are four Committees of the Board – the Audit Committee, the Nomination & Remuneration Committee, the Stakeholders' Relationship Committee and Corporate Social Responsibility Committee. The role and composition of these Committees, including the number of meetings held during the financial year and the related attendance, are provided below:

A. AUDIT COMMITTEE

The Board of Directors has duly constituted an Audit Committee. As at 31st March, 2021 the Audit Committee comprises of 3 (three) members. The Constitution of the Audit Committee meets the requirement of Section 177 of the Companies Act, 2013 and guidelines set out in the Listing Agreement and SEBI LODR Regulations 2015. All the members of the Committee were provided requisite information as required in the Listing Agreement and SEBI (LODR) Regulations 2015. The Company Secretary of the Company acts as the Secretary of the Audit Committee.

The terms of reference of the Audit Committee include those specified under Listing Agreement and SEBI LODR Regulations 2015 as well as under Section 177 of the Companies Act, 2013 which inter-alia include:

- to oversee the Company's financial reporting process and disclosure of its financial information.
- to recommend appointment, remuneration and terms of appointment of the Auditors of the Company.
- to review and monitor the Auditor's independence and performance, and effectiveness of audit process.
- to review quarterly and annual financial statements before submission to the Board and to advice and make recommendations to the Board on matters related to financial management of the Company, including Audit Reports.



- to approve or subsequently modify the transactions of the Company with the related parties.
- to scrutinize the inter-corporate loans and investments.
- to assess the value of undertakings or assets of the Company, whenever it is necessary.
- to review and discuss with Auditors about internal control system, major accounting policies & practices reviewing Companies financial and Risk management policies in compliance with the listing agreement and legal requirements concerning financial statements.
- to monitor the end use of funds raised through public offers and related matters and
- to carry out any other functions as is mentioned in terms of reference to the Audit Committee

The Composition of Audit Committee as on 31.03.2021 is as follows:

Name of Member	Designation Category of directorship	
Mr. Amit Gupta#	Chairperson Non-Executive Independen	
Mr. Pyush Gupta	Member	Executive Director
Mr. Anupam Jain##	Member	Non-Executive Independent Director

[#] Mr. Amit Gupta was appointed as Chairperson and member of the Committee w.e.f. 15.09.2020.

Audit Committee Meeting and Attendance

The committee met 4 times during the period under review and their meeting were held on 14th August, 2020,15th September, 2020 23rd November, 2020, 18th February 2021.

Name of Member	Category	No. of meetings attended	
		Entitled Attende	
Mrs. Arti Khanijo*	Independent Director	2	2
Mr. Pyush Gupta	Executive Director	4	4
Mr. Vivek Kumar Agarwal**	Independent Director	1	1
Mr. Anupam Jain##	Independent Director	2	2
Mr. Amit Gupta#	Independent Director	3	3

^{*} Mrs. Arti Khanijo was appointed as an Independent Director and Member of the Committee w.e.f. 03.08.2019 and subsequently resigned from the Committee position w.e.f. .22.09.2020.

B. NOMINATION AND REMUNERATION COMMITTEE

The Nomination and Remuneration Committee of the Company is constituted in line with the provisions of Regulation 19 of SEBI Listing Regulations 2015, read with Section 178 of the Companies Act, 2013. The Committee comprises of one non-executive and two independent Directors. The Terms of reference of the Nomination and Remuneration Committee are as under:

 Recommend to the Board the setup and composition of the Board and its committees, including the "formulation of the criteria for determining qualifications, positive attributes and independence of a Director."

^{##} Mr. Anupam Jain was appointed as a member of the Committee w.e.f. 23.11.2020.

^{**} Mr. Vivek Kumar Agarwal has resigned from the Committee position w.e.f. 15.08.2020.

[#] Mr. Amit Gupta was appointed as Chairperson and member of the Committee w.e.f. 15.09.2020.

^{##} Mr. Anupam Jain was appointed as a member of the Committee w.e.f. 23.11.2020.



- Formulate the criteria for evaluation of performance of Independent Directors and Board of Directors.
- Devise a policy on diversity of Board of Directors.
- Recommend to the Board, appointment and removal of Directors

The Composition of Nomination and Remuneration Committee as on 31.03.2021 is as follows:

Name of Member	Designation	Category of directorship
Mr. Amit Gupta#	Chairperson	Non-Executive Independent Director
Mr. Aditya Malhotra	Member	Non-Executive Non- Independent Director
Mr. Anupam Jain##	Member	Non-Executive Independent Director

The Composition of reconstituted Nomination and Remuneration Committee as on 23rd November 2020 is as follows:

- # Mr. Amit Gupta was appointed as Chairperson and member of the Committee w.e.f. 15.09.2020.
- ## Mr. Anupam Jain was appointed as a member of the Committee w.e.f. 23.11.2020.

Nomination and Remuneration Committee Meeting and Attendance

The committee met 4 times during the period under review and their meetings were held on 15th September, 2020, 10th November, 2020, 23rd November, 2020, 18th February 2021.

Name of Member	Category	No. of meetings	attended
		Entitled	Attended
Mrs. Arti Khanijo*	Independent Director	1	1
Mr. Aditya Malhotra	Non-Executive Non- Independent Director	4	4
Mr. Vivek Kumar Agarwal**	Independent Director	0	0
Mr. Amit Gupta#	Independent Director	3	3
Mr. Anupam Jain##	Independent Director	1	1

^{*} Mrs. Arti Khanijo was appointed as an Independent Director and Member of the Committee w.e.f. 03.08.2019 and subsequently resigned from the Committee position w.e.f. .22.09.2020.

The performance evaluation criteria for Independent Directors are determined by the Nomination and Remuneration Committee. An indicative list of factors that may be evaluated include participation and contribution by a director, commitment, effective deployment of knowledge and expertise, effective management of relationship with stakeholders, integrity and maintenance of confidentiality and independence of behaviour and judgement.

Remuneration of Directors

The remuneration of Executive Directors is fixed by the Board of Directors upon the recommendation of Nomination and Remuneration committee and approved by the members of the Company. During the year 2020-21, the Company has paid sitting fees to its non-executive director/ Independent directors of the Board. Details of the remuneration for the period ended March 31, 2021 is given below:-

^{**} Mr. Vivek Kumar Agarwal has resigned from the Committee position w.e.f. 15.08.2020.

[#] Mr. Amit Gupta was appointed as Chairperson and member of the Committee w.e.f. 15.09.2020.

^{##} Mr. Anupam Jain was appointed as a member of the Committee w.e.f. 23.11.2020.



Executive Director

Executive Director	Salary (Rs. in Lacs)	Commission	Total (Rs. in Lacs)
Mr. Pyush Gupta	_	_	_

Independent Directors

Independent Director	Sitting fees (Rs. in Lacs)	Commission	Total (Rs. in Lacs)
Mr. Brajindar Mohan Singh	1.00	-	1.00
Mr. Amit Gupta	0.50	ı	0.50
Mr. Anupam Jain	0.50	-	0.50

^{*}Salary includes basic salary, perquisites and allowances, contribution to provident fund etc.

C. STAKEHOLDERS' RELATIONSHIP COMMITTEE

The Stakeholders' Relationship Committee is constituted in line with the provisions of Regulation 20 of SEBI Listing Regulations read with Section 178 of the Companies Act, 2013.

The Committee inter alia looks into the redressal of complaints of investors such as transfer or credit of shares, non-receipt of dividend / notices / annual reports. The Company Secretary of the Company acts as the Secretary to the Stakeholders' Relationship Committee.

The Composition of Stakeholders' Relationship Committee as on 31st March 2021 is as follows:

Name of Member	Designation	Category of directorship
Mr. Aditya Malhotra	Chairperson	Non-Executive Non- Independent Director
Mr. Amit Gupta#	Member	Non-Executive Independent Director
Mr. Pyush Gupta	Member	Executive Director

[#] Mr. Amit Gupta was appointed as member of the Committee w.e.f. 15.09.2020...

Stakeholders' Relationship Committee Meeting and Attendance

The committee met 1 time during the period under review and their meeting was held on 18th February 2021.

Name of Member	ame of Member Category		No. of meetings attended	
		Entitled	Attended	
Mr. Aditya Malhotra	Non-Executive Non-Independent Director	1	1	
Mr. Pyush Gupta	Executive Director	1	1	
Mr. Amit Gupta*	Non-Executive Independent Director	1	1	

[#] Mr. Amit Gupta was appointed as member of the Committee w.e.f. 15.09.2020



Investors' complaints attended and resolved during 2020-21

Investor Complaints	No. of Complaints attended/resolved during 2020-21
Pending at the beginning of the year	1
Received during the year	1
Disposed of during the year	2
Remaining unresolved at the end of the year	0

D. CORPORATE SOCIAL RESPONSIBILITY COMMITTEE

During the year under review, the Board in terms of Section 135 of the Companies Act, 2013 has constituted a Corporate Social Responsibility Committee. The Committee comprises three directors including one Independent Director. The Committee has been entrusted with the responsibility of formulating and recommending to the Board, a Corporate Social Responsibility Policy (CSR Policy) indicating the activities to be undertaken by the Company, monitoring the implementation of the framework of the CSR Policy and recommending the amount of expenditure to be incurred on the CSR activities.

The Composition of Corporate Social Responsibility Committee as on 31.03.2021 is as follows:

Name of Member	Designation	Category of directorship
Mr. Amit Gupta#	Chairperson	Non-Executive Independent Director
Mr. Pyush Gupta	Member	Executive Director
Mr. Anupam Jain##	Member	Non-Executive Independent Director

[#] Mr. Amit Gupta was appointed as member of the Committee w.e.f. 15.09.2020.

Mr. Anupam Jain was appointed as a member of the Committee w.e.f. 23.11.2020

Corporate Social Responsibility Committee Meeting and Attendance

No Corporate Social Responsibility Committee Meeting was held during the period under review.

IV. SUBSIDIARY MONITORING FRAMEWORK

In terms of Regulation 24 of the SEBI (Listing Obligations and Disclosure Requirements) Regulations, 2015 the Company has formulated a Policy for Determining Material Subsidiaries and the same is available on the Company's website (URL:http://www.rollatainers.in/ investors.php.)

The Company has nominated its representative on the Board of material Subsidiary Company and it also monitors its performance inter alia, by the following means:

- a) Financial Statements, in particular the investments made by the unlisted Subsidiary Companies, are reviewed by the Audit Committee of the Company.
- b) Minutes of the meetings of the unlisted Subsidiary Companies are placed before the Company's Board.
- c) A statement containing significant transactions and arrangements entered into by the unlisted Subsidiary Companies is placed before the Company's Board.



V. GENERAL BODY MEETINGS

The last three Annual General Meeting were held as per details given below:-

Financial Year	Venue	Date	Time	Whether Special Resolution(s) were passed
2019-2020	Via Video Conferencing vide MCA circular no. 20/2020 dated 05.07.2020	30.09.2021	05:30 P.M	Yes, Special resolution was Passed for re-appointment of Mr. Brajinder Mohan Singh as Independent Director
2018-2019	Plot No. 73-74, Phase–III, Industrial Area, Dharuhera, Distt. Rewari, Haryana-123106	27.09.2019	10:00 A.M.	Yes, Special resolution was Passed for re-appointment of as Mr. Vivek Kumar Agarwal Independent Director
2017-2018	Plot No. 73-74, Phase–III, Industrial Area, Dharuhera, Distt. Rewari, Haryana-123106	28.09.2018	09:30 A.M.	No Special resolution was passed

VI. EXTRA ORDINARY GENERAL MEETINGS

During the year under review no Extra Ordinary General Meeting of the Members of the Company was held.

VII. POSTAL BALLOT HELD DURING THE YEAR 2020-21

During the year under review no resolution was passed through Postal Ballot.

VIII. MEANS OF COMMUNICATION

a) QUARTERLY RESULTS

The Company's Results for quarter ended 30th June 2020, 30th September, 2020, 31st December, 2020 and 31st March, 2021 were sent to the Stock Exchanges and have been published in English (Financial Express) and also in a vernacular language newspaper (Jansatta), they are also put up on the Company's website (www.rollatainers.in).

b) NEWS RELEASES

Official news (if any) releases are sent to Stock Exchanges and are displayed on its website (www.rollatainers.in).

c) PRESENTATIONS TO INSTITUTIONAL INVESTORS / ANALYSTS

There was no detailed presentations are made to institutional investors and financial analysts.

d) WEBSITE

The Company's website (www.rollatainers.in) contains a separate dedicated section "Investors" where shareholders information is available.

e) BSE AND NATIONAL STOCK EXCHANGE OF INDIA CORPORATE COMPLIANCE & LISTING CENTRE

BSE's Listing Centre and NSE Electronic Application Processing System is a web-based application designed for Listed Companies. All periodical compliance filings like Financial Results, Shareholding Pattern, Corporate Governance Report and Statements of Investor Complaints are uploaded there.

VIII. MANAGEMENT DISCUSSION AND ANALYSIS REPORT

A Management Discussion and Analysis Report is given by means of a separate annexure forming part of this Annual Report.



IX. GENERAL MEMBERS' INFORMATION

A. GENERAL INFORMATION

Registered Office	Plot No. 73-74, Phase-III, Indsutrial Area, Dharuhera, Distt. – Rewari, Haryana 123106
Plant Location	Plot No. 73-74, Phase – III, Industrial Area, Dharuhera, Distt – Rewari-123106, Haryana
Annual General Meeting: Day/Date/Time/Deemed Venue:	Tuesday, the 30 th November, 2021 at 10:30 A.M. Plot No. 73-74, Phase-III, Indsutrial Area, Dharuhera, Distt. Rewari, Haryana 123106
Financial Year	1 st April, 2020 to 31 st March, 2021
Book Closure	24 th November, 2021 to 30 th November, 2021 (Both days Inclusive)
Equity Dividend payment date	N/A
Listing on Stock Exchanges	BSE Limited & The National Stock Exchange of India Limited. The Company has paid the Listing fee for the year 2020-21 to BSE & The National Stock Exchange of India Limited.
ISIN CODE	INE 927A01040
Stock Code Equity Share: BSE NSE	502448 ROLLT

B. Tentative Calendar for the Financial Year 2021-2022 (subject to change)

PARTICULARS	DATES
First Quarter Results	Mid August, 2021
Second Quarter Results	Mid November, 2021
Third Quarter Results	Mid February, 2022
Fourth Quarter Results	Upto End of May, 2022

The Company's quarterly Un-audited Financial Results are subject to Limited Review by Statutory Auditors and Annual results are subject to Audit by the Statutory Auditors. Quarterly Un-audited and Annual Audited Financial Results are published in the newspapers and also forwarded to the Stock Exchanges.

C. Dematerialisation of shares and liquidity

As on 31st March, 2021, 24,87,90,730 Equity Shares representing 99.46% of the Equity Share Capital of the Company are in dematerialized form. The Equity Shares of the Company are actively traded on BSE Limited and The National Stock Exchange of India Limited.

D. Share Transfer System

Pursuant to directions of SEBI, the facility to hold the Company's shares in electronic form is available to the members as the Company is registered with both the Depositories namely NSDL & CDSL. Share Transfer documents for physical transfer and requests for dematerialisation of shares may be sent to Company's Registrar and Share Transfer Agents.



E) LIQUIDITY

The Company's Equity share is among the most liquid and actively traded shares on BSE & NSE. Relevant data for the average daily turnover for the period under review is given below:

E) LIQUIDITY

The Company's Equity share is among the most liquid and actively traded shares on BSE & NSE. Relevant data for the average daily turnover for the period under review is given below:

PARTICULARS	BSE	NSE	TOTAL
Shares (nos.)	57487.29	27107.72	84595.01
Value (in lakhs)	195529.88	54915.21	250445.09

F. Registrar & Share Transfer Agent

M/s. Beetal Financial & Computer Services (P) Ltd. Beetal House, 3rd Floor, 99, Madangir, Behind L.S.C., Near Dada Harsukh Das mandir, New Delhi-110062

Phone No. 011-29961281-83 Fax No. 011-29961284

G) Market Price Data

Monthly High/Low prices per share of equity shares traded at BSE Limited for the year ended at 31st March, 2021

Months	High (Rs.)	Low (Rs.)
April, 2020	1.51	1.03
May, 2020	1.68	1.14
June, 2020	1.87	1.17
July, 2020	2.38	1.84
August, 2020	3.95	2.21
September, 2020	4.14	2.72
October, 2020	2.84	2.13
November, 2020	2.31	2.05
December, 2020	3.88	2.09
January, 2021	5.11	3.43
February, 2021	3.90	3.15
March, 2021	3.70	2.28



Monthly High/Low prices per share of equity shares traded at **The National Stock Exchange of India Limited** for the year ended at 31^{st} March, 2021

Months	High (Rs.)	Low (Rs.)
April, 2020	1.65	0.94
May, 2020	1.70	1.05
June, 2020	2.10	1.20
July, 2020	2.40	1.75
August, 2020	3.90	2.20
September, 2020	4.05	2.65
October, 2020	2.65	2.10
November, 2020	2.40	1.95
December, 2020	3.75	2.10
January, 2021	5.00	3.45
February, 2021	3.95	3.10
March, 2021	3.75	2.25

H) Shareholding Pattern as on 31st March, 2021

CATEGORY	NUMBER OF SHARES HELD	(%) PERCENTAGE OF SHAREHOLDING
Promoters	187460400	74.95
Financial Institutions/Banks	700	0.0003
Foreign Portfolio Investors	11913164	4.7628
Bodies Corporate	22267776	8.9025
Resident Individuals	26180376	10.4667
Non-Resident Individual (Non-Repatriable and Repatriable)	604894	0.2418
Clearing Member	191612	0.0766
Resident Individuals - Hindu UndividedFamily (HUF)	1511078	0.6041
Insurance Companies	0	0
Total	250130000	100



I) Distribution of Shareholding as on 31st March, 2021

No. of Shares held (Rs. 1/- paid up)	Number of	% to total Shareholders	Total No. of Shares (in Rs.)	% of Total Shareholding
Upto - 5000	8091	92.01	6545873	2.6170
5,001 - 10,000	342	3.88	2655522	1.0617
10,001 - 20,000	148	1.68	2161245	0.8640
20,001 - 30,000	61	0.69	1527076	0.6105
30,001 - 40,000	28	0.31	996315	0.3983
40,001 - 50,000	27	0.30	1234163	0.4934
50,001 - 1,00,000	44	0.50	3289633	1.3152
1,00,001 & Above	52	0.59	231720173	92.6399
TOTAL	8793	100.00	250130000	100.00

Outstanding GDRS/ADRS/Warrants or any Convertible Instruments, Conversion date and likely impact on Equity

As on date, there are no outstanding GDRs/ADRs/Warrants/ or any other Convertible instruments.

K) Investors' Correspondence may be addressed to: -

The Whole-Time Director Rollatainers Limited

Plot No. 73-74, Phase – III, Industrial Area, Dharuhera Distt – Rewari – 123106, Haryana

Ph. # 01274 - 243326, 242220

Fax # 01274 - 242291

E-mail Address: cs.rollatainers@gmail.com

X. DISCLOSURES

1. RELATED PARTY TRANSACTIONS

Details of related party transactions entered into by the Company are included in the Notes to Accounts. Material individual transactions with related parties are in the normal course of business on an arm's length basis and do not have potential conflict with the interests of the Company at large. Transactions with related parties entered into by the Company in the normal course of business are placed before the Audit Committee.

2. DISCLOSURE OF ACCOUNTING TREATMENT

In the preparation of financial statements for the period ended on 31st March, 2021 there was no treatment different from that prescribed in an accounting standard that had been followed.

3. DETAILS OF NON-COMPLIANCE BY THE COMPANY

During the period under review, the penalties were imposed by the Stock Exchanges as per the SEBI Circular number SEBI/HO/CFD/CMD/CIR/P/2018/77 dated 03.05.2018 for delayed submissions and the penalty amounts were duly paid to the Stock Exchanges and hence the Compliance was made good.

4. MANAGEMENT

- (a) As part of the Directors' report or as an addition thereto, a Management Discussion and Analysis report should form part of this Annual Report for the shareholders. This Management Discussion & Analysis should include discussion on the following matters within the limits set by the company's competitive position:
 - Industry structure and developments.



- Opportunities and Threats.
- Segment–wise or product-wise performance.
- Risks and concerns.
- Internal control systems and their adequacy.
- Discussion on financial performance with respect to operational performance
- Material developments in Human Resources / Industrial Relations
- (b) The Code of Conduct for the Board of Directors and the senior management have been disclosed on the website of the Company.

5. SHAREHOLDERS

- Quarterly results and presentations made by the company to analysts/investors have been uploaded on Company's web-site.
- Stakeholders Relationship Committee (formerly known as Shareholders Grievances Committee) has already been constituted.

6. DISCLOSURE OF RESIGNATION OF DIRECTORS

The Company adopts the policy to disclose and upload the letter of resignation along with the detailed reasons provided by the director on its website within one working day from the date of receipt of the letter of resignation.

7. DISCLOSURE OF FORMAL LETTER OF APPOINTMENT

The Company adopts the policy to disclose and upload the letter of appointment of the independent Director along with the detailed profile on its website within one working day from the date of such appointment.

8. DISCLOSURE IN THE ANNUAL REPORT

- The details of the establishment of vigil mechanism will be disclosed on its website (<u>www.rollatainers.in</u>).
- The Company has already disclosed the remuneration policy and evaluation criteria in this annual report.

9. PROCEEDS FROM PUBLIC ISSUES, RIGHTS ISSUES, PREFERENTIAL ISSUES

During the period under review, no proceeds have been received through public issue, right issue, preferential issue etc.

10. DETAILS OF COMPLIANCE WITH MANDATORY REQUIREMENTS AND ADOPTION OF NON MANDATORY REQUIREMENTS

The Company has complied with all mandatory requirements of the SEBI LODR Regulations, 2015. The Company has adopted the following non-mandatory requirements of Regulation 27 read with Part E of Schedule II of the Listing Regulations and amendment thereof:

(a) MODIFIED OPINION(S) IN AUDIT REPORT

The Company is in the regime of financial statements with unmodified audit opinion.

(b) SEPARATE POSTS OF CHAIRPERSON AND CHIEF EXECUTIVE OFFICER

The Chairperson is not the Chief Executive Officer of the Company.

(c) REPORTING OF INTERNAL AUDITOR

The Internal Auditor reports directly to the Audit Committee.

11. NON-COMPLIANCE OF ANY REQUIREMENT OF CORPORATE GOVERNANCE REPORT OF SUB-PARAS (2) TO (10) OF PARA C TO SCHEDULE V OF THE LISTING REGULATIONS:

The Company has complied with all the requirements in this regard, to the extent applicable.



12. DISCLOSURES OF COMPLIANCE WITH CORPORATE GOVERNANCE REQUIREMENTS SPECIFIED IN REGULATION 17 TO 27 AND REGULATION 46(2) OF THE LISTING REGULATIONS:

The Company has complied with all the requirements in this regard, to the extent applicable.

S. No.	Particulars	Regulation	Compliance Status Yes/No/N.A.	Compliance observed for the following:-
1.	Board of Directors	17	Yes	 Composition Meetings Review of Compliance reports Plans for orderly succession for appointments Code of Conduct Fees/compensation to Non-Executive Directors Minimum information to be placed before the Board Compliance Certificate Risk Assessment & Management Performance Evaluation of Independent Director
2.	Audit Committee	18	Yes	 Composition Meetings Power of the Committee Role of the Committee and review of information by the Committee
3.	Nomination & Remuneration Committee	19	Yes	Composition Role of the Committee
4.	Stakeholder's Relationship Committee	20	Yes	Composition Role of the Committee
5.	Risk Management Committee	21	N.A	Composition Role of the Committee
6.	Vigil Mechanism	22	Yes	Formulation of Vigil Mechanism for Directors and employees Director access to Chairman of Audit Committee
7.	Related Party Transactions	23	Yes	 Policy on Materiality of Related Party Transactions Approval including omnibus approval of Audit Committee Approval for Material related party transactions
8.	Subsidiaries of the Company	24	Yes	Composition of Board of Directors of unlisted material subsidiary Review of financial statements of unlisted subsidiary by the Audit Committee



				Significant transactions and arrangements of unlisted subsidiary
9.	Obligations with respect to Independent Directors	25	Yes	Maximum Directorships and Tenure Meetings of Independent Director Familiarization of Independent Directors
10.	Obligations with respect to Independent Directors and Senior Management	26	Yes	 Memberships/Chairmanships in committee Affirmation on Compliance of Code of Conduct of Directors and Senior management. Disclosure of shareholding by non-executive directors Disclosure by senior management of about potential conflicts of interest
11.	Other Corporate Governance Requirements	27	Yes	Filing of quarterly compliance report on Corporate Governance
12.	Website	46 (2)	Yes	 Terms and conditions for appointment of Independent Directors Compositions of various Committees of the Board of Directors Code of Conduct of Board of Directors and Senior Management Personnel Details of establishment of Vigil Mechanism/ Whistle Blower policy Policy on dealing with Related Party Transactions Policy for determining material subsidiaries Details of familiarization programmes imparted to Independent Directors

13. VIGIL MECHANISM / WHISTLE BLOWER POLICY

The Audit Committee has established a Vigil, which provides a formal mechanism for all Directors and employees of the Company to approach the Management of the Company (Audit Committee in case where the concern involves the Senior Management) and make protective disclosures to the Management about unethical behavior, actual or suspected fraud or violation of the Company's Code of Conduct or ethics policy. The disclosures reported are addressed in the manner and within the time frames prescribed in the Policy. The Company affirms that no director or employee of the Company has been denied access to the Audit Committee.



XI. CODE OF CONDUCT

The Code of Business Conduct and Ethics for Directors/Management Personnel ('the Code'), as adopted by the Board, is a comprehensive Code applicable to Directors and Management Personnel. The Code, while laying down in detail, the standards of business conduct, ethics and governance centers around the following theme: 'The Company's Board and Management Personnel are responsible for, and are committed to, setting the standards of conduct contained in this Code and for updating these standards, as appropriate, to ensure their continuing relevance, effectiveness and responsiveness to the needs of local and international investors and other stakeholders as also to reflect corporate, legal and regulatory developments. This Code should be adhered to in letter and in spirit'. A copy of the Code has been put on the Company's website (www.rollatainers.in). The Code has been circulated to Directors and Management Personnel, and its compliance is affirmed by them annually. A declaration signed by the CEO/CFO is published in this Report.

XII. CEO/CFO CERTIFICATION

The Whole Time Director and the Chief Financial Officer of the Company give annual certification on financial reporting and internal controls to the Board in terms of Regulation 17(8) of the Listing Regulations. The Whole Time Director also give quarterly certification on financial results while placing the financial results before the Board in terms of Regulation 33(2) of the Listing Regulations. The annual certificate given by the Whole Time Director and the Chief Financial Officer is published in this Report.

XIII. COMPLIANCE CERTIFICATE OF THE AUDITORS

Certificate from the Company's Auditors, M/s S. Khurana & Associates confirming compliance with conditions of Corporate Governance as stipulated under Regulation 34 read with Schedule V of the Listing Regulations, is annexed to the Corporate Governance Report forming part of the Annual Report.

XIV. DISCLOSURES WITH RESPECT TO DEMAT SUSPENSE ACCOUNT/ UNCLAIMED SUSPENSE ACCOUNT (UNCLAIMED SHARES)

Pursuant to Regulation 39 of the Listing Regulations, The disclosure as required under schedule V of the Listing Regulations is given below:

- a) Aggregate number of shareholders and the outstanding shares in the suspense account lying at the beginning of the year Nil
- b) Number of shareholders who approached listed entity for transfer of shares from suspense account during the year Nil
- c) Number of shareholders to whom shares were transferred from suspense account during the year Nil
- d) Aggregate number of shareholders and the outstanding shares in the suspense account lying at the end of the year Nil
- e) Voting rights on these shares shall remain frozen till the rightful owner of such shares claims the shares NA

By Order of the Board For Rollatainers Limited

Sd/-Aarti Jain DIN: 00143244

(Chairperson)

Place: New Delhi

Date: 1st November 2021



CERTIFICATE ON CORPORATE GOVERNANCE

To The Members

Rollatainers Limited

 We, S Khurana & Associates, Company Secretaries, have examined the compliance of conditions of Corporate Governance by Rollatainers Limited ("Company"), basis the documents/information provided, for the period ended on 31st March, 2021 as stipulated in Regulation 34 (3) read with Part E of Schedule V of SEBI (Listing Obligations and Disclosure Requirements) Regulations, 2015.

MANAGEMENT'S RESPONSIBILITY

2. The compliance of conditions of Corporate Governance is the responsibility of the Compliance Officer / Management. This responsibility includes the design, implementation and maintenance of internal control and procedures to ensure compliance with the conditions of the Corporate Governance stipulated in the Listing Regulations. Our responsibility is limited to examining the procedures and Implementation thereof, adopted by the Company for ensuring compliance with the conditions of the Corporate Governance, subject to observations of Secretarial Audit Report and Annual Secretarial Compliance Report. This certificate is neither an audit nor an expression of opinion on the financial statements of the Company

LIMITED OPINION

- 3. In our opinion and to the best of our information and according to the explanations given to us, we certify that the Company has generally complied in all material respects with the conditions of corporate governance as stipulated in the above-mentioned SEBI (LODR) Regulations, 2015.
- 4. We further state that such compliances are neither an assurance as to the future viability of the Company nor to the efficiency or effectiveness with which the management has conducted the affairs of the company.

For S. Khurana & Associates Company Secretaries FRN – I2014DE1152800

Place: New Delhi Date: 01.11.2021 Sachin Khurana (Practicing Company Secretary) M. No.: F-10098; C.P. No. 13212 UDIN: F010098C001347742





DECLARATION REGARDING COMPLIANCE BY BOARD MEMBERS AND SENIOR MANAGEMENT PERSONNEL WITH THE COMPANY'S CODE OF CONDUCT

As required under Schedule V of SEBI Listing Regulations 2015, it is hereby confirmed that for the year ended 31st March, 2020, the Director's of Rollatainers Limited have affirmed compliance with the Code of Conduct for Board Members as applicable to them and members of the senior management have affirmed compliance with Employee Code of Conduct, as applicable to them.

Place: New Delhi Date: 01.11.2021 Sd/-(Pyush Gupta) Whole Time Director (DIN- 03392865)

CEO/CFO CERTIFICATE

Pursuant to Regulation 17 of SEBI (Listing Obligations & Disclosure Requirements) Regulations 2015

We, Pyush Gupta, Whole Time Director and Manbar Singh Rawat, Chief Financial Officer, responsible for the finance functions certify that:

- a) We have reviewed the financial statements and cash flow statement for the year ended 31st March, 2021 and to the best of our knowledge and belief:-
 - I. These statements do not contain any materially untrue statements or omit any material fact or contain statements that might be misleading;
 - II. These statements together, present a true and fair view of the Company's affairs and are in compliance with existing Accounting Standards, applicable laws and regulations.
- b) To the best of our knowledge and belief, no transactions entered into by the Company during the year ended 31st March, 2021 are fraudulent, illegal or violation of the Company's code of conduct.
- c) We accept responsibility for establishing and maintaining internal controls for financial reporting and we have evaluated the effectiveness of the internal control systems of the Company pertaining to the financial reporting. Deficiencies in the design or operation of such internal controls, if any, of which we are aware, have been disclosed to the auditors and the Audit Committee and steps have been taken to rectify these deficiencies.
- d) I) There has not been any significant change in internal control over financial reporting during the year under reference;
 - II) That there are changes in accounting policies during the year on account of IND-AS adoption and the same have been disclosed in the notes of financial statements; and
 - III) We are not aware of any instance during the year of significant fraud with involvement therein of the management or any employee having a significant role in the Company's internal control system over financial reporting.

Sd/Place: New Delhi (Manbar Singh Rawat) (Pyush Gupta)
Date: 04.09.2021 Chief Financial Officer Whole Time Director
DIN: 03392865



CERTIFICATE OF NON-DISQUALIFICATION OF DIRECTORS

[Pursuant to Regulation 34(3) read with Schedule V Para C clause (10)(i) of the Securities and Exchange Board of India (Listing Obligations and Disclosure Requirements) Regulations, 2015]

To, The Members, Rollatainers Limited (CIN: L21014HR1968PLC004844) Plot No. 73-74, Phase- III, Industrial Area, Dharuhera, District- Rewari - 123106

We have examined the relevant registers, records, forms, returns and disclosures received from the Directors of Rollatainers Limited (CIN L21014HR1968PLC004844) having its Registered Office at Plot No. 73-74, Phase-III, Industrial Area, Dharuhera, District- Rewari - 123106 (hereinafter referred to as "the Company") produced before us by the Company for the purpose of issuing this certificate, in accordance with Regulation 34(3) read with Schedule V Para C Sub clause 10(i) of the Securities and Exchange Board of India (Listing Obligations and Disclosure Requirements) Regulations, 2015.

In our opinion and to the best of our information and according to the verifications (including Director Identification Number (DIN) status at the portal www.mca.gov.in) as considered necessary by us and explanations furnished to us by the Company & its officers, we hereby certify that none of the Directors on the Board of the Company stated below for the Financial Year ending March 31st, 2021 have been debarred or disqualified from being appointed or continuing as directors of companies by the Securities and Exchange Board of India, Ministry of Corporate Affairs or any such other statutory authority.

S. No.	Name of the Director	Director Identification Number (DIN)	Date of Appointment in the Company
1.	Mrs. Aarti Jain	00143244	10/01/2013
2	Mr. Brajindar Mohan Singh	02143830	31/03/2015
3.	Mr. Aditya Malhotra	02191303	10/01/2013
4.	Mr. Pyush Gupta	03392865	02/12/2010
5.	Mr. Amit Gupta	07085538	15/09/2020
6.	Mr. Anupam Jain	08968875	23/11/2020

Ensuring the eligibility for the appointment / continuity of every Director on the Board is the responsibility of the management of the Company. Our responsibility is to express an opinion on these based on our verification. This certificate is neither an assurance as to the future viability of the Company nor of the efficiency or effectiveness with which the management has conducted the affairs of the Company.

For S. Khurana and Associates Company Secretaries FRN: I2014DE1158200 Peer Review No. - 804/2020

Place: New Delhi Date: 01-11-2021 CS Sachin Khurana Proprietor

FCS: 10098; C.P. No.: 13212 UDIN: F010098C001347753



MANAGEMENT DISCUSSION AND ANALYSIS REPORT

GLOBAL ECONOMIC OVERVIEW

The outbreak of the COVID-19(First and Second wave) pandemic has led to unprecedented personal loss and economic hardship the world over. The pandemic badly hit the world economy in 2020 and infected approximately 176 million, and killed close to 3.8 million people worldwide as per a latest report of BBC(Source: https://www.bbc.com/news/world-51235105). The pandemic led to a sharp decline in global trade and tighter liquidity conditions. The disruption caused by the pandemic has affected the human life and economic activity the world over during the financial year 2020-2021 and has resulted in recession with the global GDP recording growth of 3.3% only. The impact was more severe in the first half of the year as most countries went into lockdown to combat the spread of the virus.

However, following the devastating health and economic crisis caused by the pandemic, the global economy appears to be emerging from one of its deepest recessions and beginning a subdued recovery in the last quarter of the Financial Year 2020-21. After an unprecedented contraction in the first half of 2020, economic growth rebounded in Quarter 3. However, growth in Q4 moderated with GDP slowing to 4% and ultimately for the full year of 2020 GDP contracted by 3.5%. (Source: https://www.imf.org/en/Publications/WEO) Global growth is projected at 6% in 2021, moderating to 4.4% in 2022. Global challenges — including fiscal strains on governments exacerbated by the COVID-19 pandemic, environmental degradation, resource depletion, and record levels of displacement are threatening recent gains.

The global outlook remains subject to significant downside risks, including the possibility of additional COVID-19 waves and financial stress amid high EMDE debt levels. Policy makers will need to balance the need to support the recovery while safeguarding price stability and fiscal sustainability and to continue efforts toward promoting growthenhancing reforms.

INDIAN ECONOMIC OVERVIEW

Even before the COVID-19 outbreak, the Indian economy was in slowdown mode. Led by a decline in private consumption growth, weaknesses in the financial sector compounded a collapse in investment demand. The COVID-19 outbreak that triggered a nationwide lockdown followed by phased opening of economic activities, impacted GDP growth in FY 2020-21. The sub-sectors worst affected by the mobility restriction due to the lockdown included aviation, tourism, hospitality, trade, construction and industrial activity. The Government's huge spending on healthcare and infrastructure sectors, RBI's liquidity measures and the massive vaccination drive helped economic recovery in the second half of FY 2020-21. As per the second advance estimates of National Income by the Government's National Statistics Office (NSO), real GDP contraction is estimated around 8 per cent mainly on account of significant growth of subsidies. The massive spending push of over Rs. 4 trillion announced in the Union Budget 2021-22 is expected to boost consumption supported by solid fiscal and quasi-fiscal measures.

As per the World Bank, India's GDP growth is estimated between 7.5-12.5 per cent during FY 2021-22 depending on the success of the vaccination campaign, requirement of mobility restrictions and global economic recovery. As economic activity normalizes domestically and in key export markets, the current account is expected to return to a mild deficit of around 1 per cent in FY 2021-22 and FY 2022-23 while capital inflows are projected basis the continued accommodative monetary policy and abundant international liquidity conditions.

(Source: National Statistics Office, World Bank)

India's Economic Performance in 2020-21:

- 1. India's gross domestic product (GDP) shrank 7.3% to ¹ 135.13 trillion in 2020-21 which was at ¹ 145.69 trillion in 2019-20. However; the fourth quarter of 2020-21 recorded a growth of 1.6% in GDP.
- 2. Consumer Price Index (CPI) inflation stood at 4.6% in December 2020, mainly driven by rise in food inflation (from 6.7% in 2019-20 to 9.1% in April-December 2020, owing to build up in vegetable prices).
- 3. Gross value added (GVA) for manufacturing activity increased significantly to 6.9% in Q4 of 2020-21 as opposed to 1.7% growth posted during the third quarter (Q3) of the same year.
- 4. Recovery in the service sectors were led by financial, real estate and professional services (5.4%), as well as growth in the public administration, defence and other services (2.3%) segments.



Fiscal Developments:

- 1. Expenditure policy in 2020-21 initially aimed at supporting the vulnerable sections but was re-oriented to boost overall demand and capital spending once the lockdown was unwound.
- 2. Monthly GST collections have crossed the Rs. 1 lakh crore (US\$ 13.70 billion) mark consecutively for the last 3 months, reaching its highest levels in December 2020 ever since the introduction of GST.
- 3. Reforms in tax administration have begun a process of transparency and accountability and have incentivized tax compliance by enhancing honest tax-payers' experience.

Source: IBEF and IMF PACKAGING INDUSTRY CONSUMER INDUSTRY

Packaging is among the high growth industries in India and developing @ 20-25% per annum* (as per report from the Packaging Industry Association of India) and becoming a preferred hub for packaging industry. Currently, the 5th largest sector of India's economy, the industry has reported steady growth over past several years and shows high potential for continued growth and expansion, both in the domestic and export markets.

Costs of processing and packaging food can be up to 40% lower than parts of Europe which, combined with India's resources of skilled labour, make it an attractive venue for investment. A high degree of potential exists for almost all user segments which are expanding appreciably-processed foods, hard and soft drinks, fruit and marine products.

The Indian packaging industry has made a mark with its exports that comprise flattened cans, printed sheets and components, crown cork, lug caps, plastic film laminates, craft paper, paper board and packaging machinery, while the imports include tinplate, coating and lining compounds and others. In India, the fastest growing packaging segments are laminates and flexible packaging, especially PET and woven sacks.

Over the last few years Packaging Industry is an important sector driving technology and innovation growth in the country and adding value to the various manufacturing sectors including agriculture and FMCG segments. The growth is also driven by factors like growing pharmaceutical, food processing, manufacturing industry, FMCG, healthcare sector and ancillary in the emerging economies like China, India, Brazil, Russia and few other East European countries.

The Packaging Industry in India is expected to register a CAGR of approximately 26.7% during the period (2021-2026)as compared to 5.6% during 2016-2020. The growth will be heavily influenced by changing demographics such as growing urbanization and the rising proportion of middle class consumers. These changes drive the need for new packaging formats, such as different sizes, materials, and strength. India has been witnessing a surge in its e-commerce sector over the last 5-6 years. The Indian e-commerce market is projected to grow to US\$ 200 billion by 2026 from US\$ 38.5 billion in 2017. This growth is likely to be propelled by an increase in internet and smartphone penetration and the ongoing digital transformation in the country.

During the period 2016-2021, the Soft Drinks and Food industries will be the highest packaging market share gainers (by units) with share growth of 3.4% and 1.3% respectively. The growing organized retail sector has been a significant driver of the growth of the Food & Beverage industries, which in turn drives the growth of Indian packaging industry. In addition, innovations in the packaging industry, such as the development of lighter packaging with better barrier properties, add to the growth of packaging industry. In terms of packaging material, Glass and Rigid Plastics will be among the major share gainers, with share growth of 0.7% and 0.6% respectively during 2016-2021.

The Indian flexible packaging industry is expected to reach a value of '640.38 billion by 2022-23, up from '375 billion in 2017-18, growing at a CAGR of 10% from 2017-2018 to 2022-23. The growth of the industry is due to the increaseduse of flexible packaging at food service outlets, along withhigher demand for packaged beverages. Consumers prefer flexible packaging over rigid packaging since they are lighter, easily disposable and their impact

on the environment is significantly less. Fast-moving Consumer Goods (FMCG) is the fourth-largest sector in the Indian economy. The food processing industry, part of the food and beverages segment of the sector, accounts for more than 50% of the total demand for flexible packaging.



With the growth of the industry, demand for flexible packaging is expected to increase. India is the fifth-largest preferred retail destination in the world. It is expected to generate a revenue of `71,986.2 billion by 2020. The growth of the retail industry will directly lead to the expansion of the flexible packaging industry in India.

With advancement in technology and general awareness, the packaging sector in India is well poised as most of the raw materials for packaging are abundantly available in the country. Moreover, the per capita spending has increased tremendously, leading to changing rural markets and a growing middle class who demand the best of products. Various upgraded technologies are being used in industry such as aseptic packaging, retort packaging and biodegradable packaging to enhance the life of food product. Moreover, the plastic packaging market is expanding rapidly registering a growth of 20-25 per cent per annum and is valued at 6.8 million tons while the paper packaging industry stands at 7.6 million tons. The packaging industry is poised to grow rapidly led by the increasing use of innovative packaging equipment and the rising flexible packaging market.

STRATEGY AND OUTLOOK

RT Packaging Limited is one of the largest integrated packaging companies in India. It is a leader and preferred supplier of paperboard and flexible laminate based packaging solutions. With its state-of-the-art infrastructure in Haryana, RT is catering to a wide spectrum of packaging requirements for the last three decades. It offers innovative and efficient product ranges across the major segments of packaging from printed lined cartons, laminates to packaging machines.

RT has a unique selling proposition for its customers whereby RT is able to offer and supply different packaging solutions from a fully integrated manufacturing facility covering paperboard based mono or lined cartons or flexible preformed laminate packs, pouches, laminate rolls and gravure labels. The state-of-the-art manufacturing facility is temperature & humidity controlled and dust free, which results in highest standards of hygiene & quality control.

Due to increasing expertise in the packaging of Food and Beverages, Spices, Personal Care products, mono and lined cartons and flexible laminate packaging segment is expected to capture the packaging demand. The overall packaging industry in India has a huge growth potential and is expected to reach 4.81 Trillion in FY2021-22. Additionally, India is growing as a manufacturing hub and the exports are also growing. To cater to the international market, the packaging standards are being uplifted which calls for adopting better packaging methods, materials and machineries to make sure that the quality of end product and visual appeal is top notch. Moreover highly favorable demographic patters in India such as increasing working age population, growing disposable income, growth in middle class, ongoing urbanization and changing lifestyles etc., will further drive the growth of packaging industry in India.

OPPORTUNITIES & STRENGTHS

The growth of packaging industry in India will be majorly impacted by the performance of the End-Use Industries, growing Consumerism and government initiatives. RT Packaging Limited is suitably positioned to take advantage of the growth that is expected in the End-Use Industries and growing Consumerism in the country. This is due to low utilization of the installed capacities that presents an opportunity to capitalize on the growth in the packaging business.

End-Use Industries

The Indian Food & Beverage industry has nearly 25% yearly growth and there is a major application of paperboard cartons and flexible packaging in food products and beverages. Thus growth in food and beverage sector highlights the growth potential for cartons and laminates in packaging. In this Industry segment, RT is a major supplier to Pepsi, Hindustan Unilever, Perfetti, Nestle, Amul, Mother Dairy, etc. to name a few.

Similarly, personal care sector, which is growing at nearly 15%, will also drive demand for flexible laminates and cartons, as it is the most used material for packaging of small size packs, whether it is shampoos, pickles, spices, etc.

Consumerism

Growing consumerism will also contribute to growing demand. Consumer's preference for the use of convenient packaging and affordable packaging is driving the market towards flexible packaging in India. Consumers today are increasingly looking to buy products which are suitable for handling, long lasting and easy to store and as plastics



can be used with great versatility, they have been the preferred choice in packaging. This growth will also be pushed by the increasing size of middle class population in tier II/III cities in the country.

The Government's "Make in India" campaign which aims to turn the country into a global manufacturing hub will have positive impact on the growth of packaging industry. The proposed policies of government for technology upgradation fund scheme, setting up of plastic parks, setting up Special Economic Zones (SEZs) to overcome bottlenecks of infrastructure and creating business friendly policies will help in exploring the underlying potential. Also the extended support from Ministry of Chemicals & Fertilizers and the Central Institute of Plastics Engineering &Technology (CIPET) will drive the growth of packaging industry in India.

Socio-economic Factors

The demand for packaging is expected to grow primarily on account of rising personal disposable incomes and evolving tastes and preferences of the consumer. The change in aspirations for better quality consumer products has resulted in higher industry growth rates

Convenient and Eco-friendly Packaging: Amidst growing global environmental concerns and the need to control pollution levels, the demand for sustainable and eco-friendly packaging has increased. One of the main beneficiaries of this trend is the 'convenience packaging' industry. Consumers are increasingly looking for products which are easy to open, consume, store, carry, and dispose of, which has led to an increase in the demand for flexible packaging.

The Boom in E-commerce Industry: Over the last couple of years, the online shopping industry has experienced significant growth. Consumers, attracted by discounts and the convenience of shopping from home, have started to order not just white goods but also everyday items online. This has led to an increase in demand for packaging, especially corrugated cartons which the Company manufactures in large numbers. The Company also has substantial capacity to manufacture lined cartons.

FMCG Sector

India ranks among one of the top producers of food, vegetables and fruits. The introduction of FDI in the retail sector is expected to continue to provide significant growth opportunities to the Indian retail market. Growth in consumer spend, growing rural demand, changing demographics, emergence of a fast growing market for convenience goods, retail trade and quest for quality products is expected to result in increased demand for packaging in the medium to long term.

Low Rural Penetration

The current demand for packaged products is still primarily driven by the urban population. The rural population is gradually appreciating the importance of packaged products in terms of hygiene and quality (particularly food items) due to increased social awareness in these areas. As a result, many FMCG companies have started to launch smaller and lower sized versions of their products for the rural areas. This has offered a new avenue of growth for the packaging industry.

The 'Make in India' Campaign: The 'Make in India' campaign launched by the current Government is expected to give a major impetus to the manufacturing industry which is likely to boost the demand for packaging in India.

Established Track Record

Rollatainers is one of the pioneers of the Indian packaging industry with strong brand equity. With over 40 years of track record of success, the Company is highly regarded amongst both its customers and peers. It is also one of the few publicly listed companies in the packaging industry.

Diversified Products

Rollatainers is one of the very few packaging companies present in paper board based packaging, flexible packaging and also packaging machinery. This makes it a one stop shop for the FMCG industry and other users of packaging. This also allows the Company to provide integrated and customized packaging solutions.

Reputed Customer Base: Rollatainers caters to the packaging needs of leading FMCG companies such as Amul, Britannia, Conagra Foods, Hindustan Unilever, Nestle, Patanjali, Pepsi, Perfetti and Tata Global Beverages amongst others. These customers have been long standing business partners over the years.



Focus on Innovation

Rollatainers has a strong track record of new product development. The ability to integrate materials and machines is a strength which enables the Company to deliver new and innovative products which are customized to users' requirements. Over the years, Rollatainers has won reward and recognition for its focus on innovation.

Experienced Management Team

The core strength of the Company is a strong and experienced senior management team. The management has a successful track record of delivering quality products with a focus on innovation.

Certifications

The Company renewed its prestigious certifications such as FSC COC so as to continue the focus on sustainability and environment protection. The SEDEX certification is a symbol of our reliance on ethics in business and the BRC IOP certification relates to food safety for international markets including Europe. These certifications have not only helped to secure orders from large multinationals but also reinforce our commitment to excellence.

THREATS AND CONCERNS

As the key products of RT Packaging are composite materials, involving use of low density polyethylene, polyester, metallized polyethylene, paper, paperboard and Aluminium foil, they are not biodegradable. With increasing awareness on environmental issues, any decision by Government restricting use of such composites is a key risk to our business. However, the sourcing strategy of RT has been very much conscious of the environments effects, which is why the company has been sourcing its paper and paperboard materials from certified sustainable sources. The company is also continuously working on developing new flexible packaging solutions which are more sustainable and cause least environmental impacts.

Fragmented Structure: One of the key features of the industry which hinders growth is its highly fragmented nature. The many vendors operating in the market compete aggressively on price with the objective of increasing their market share

Lack of Negotiating Power: A limited raw material supplier base often weakens negotiating power especially for companies that lack scale.

Unorganised Sector: Although efforts are being undertaken by the Indian Government and industry associations to bring the unorganised sector under the purview of the regulated industry, it still constitutes a significant portion of the total revenues of the industry. However, it is expected that the growing awareness of the importance of hygiene and health considerations will support the growth of the organised sector. The Company has undertaken various initiatives such as working towards greater efficiency, better quality, and product innovation to mitigate this risk.

Regulatory Changes: The industry is vulnerable to such changes in laws relating to environment, waste disposal and food & product safety. These changes can lead to an increase in costs, loss of markets, discontinuation of product lines and a need to invest more in technology.

In the recent past, some announcements have been made for voluntarily stopping of single use plastics, eventhough, no regulatory changes have yet been made. These announcements are, however, expected to be followed by regulatory changes sooner than later. This will have an adverse impact on some of the products currently manufactured by the company. To counter this impact, the company is already in advanced stages of developing fully biodegradable versions of such products. However, that would make such products marginally costlier in the short term.

FOOD & BEVERAGE INDUSTRY

Economic overview

The contraction in GDP was seen in all economies around the world including India, due to COVID-19 pandemic which was unprecedented in the history of mankind resulting in fear and uncertainty. People drastically curtailed discretionary spending's and focused only on essentials and more on savings due to job loss, or salary cuts or reduced earnings for businesses across all sectors barring healthcare, the fallout of which restricted mobility and reduced economic activities. Before even recovering from the first wave there were eruptions of new waves and variants of the mutating virus which necessitated restrictions and further lockdowns, to prevent a collapse of the healthcare system which significantly impacted all businesses.

Global growth is projected at 6% in 2021, moderating to 4.4% in 2022. The projections for 2021 and 2022 are stronger than in the October 2020 WEO. The upward revision reflects additional fiscal support in a few large



economies, the anticipated vaccine-powered recovery in the second half of 2021, and continued adaptation of economic activity to subdued mobility.

Countries responded to the pandemic by deploying measures to stimulate the economy through liquidity support, tax cuts and other regulatory changes. The Government of India also announced a special economic and comprehensive package under Atmanirbhar Bharat including measures taken by RBI amounting to about 27.1 lakh crore – more than 13 per cent of India's GDP – to combat the impact of the COVID-19 pandemic and to revive economic growth. The package included, among others, in-kind and cash transfer relief measures for households, employment provision measures under Pradhan Mantri Garib Kalyan Rojgar Abhiyaan and increased allocation under MGNREGS, credit guarantee and equity infusion-based relief measures for MSMEs and NBFCs and regulatory and compliance measures. Structural reforms were also announced as part of the Atmanirbhar Bharat Package which, inter alia, included deregulation of the agricultural sector, change in definition of MSMEs, new PSU policy, commercialization of coal mining, higher FDI limits in defence and space sector, development of Industrial Land/ Land Bank and Industrial Information System, revamp of Viability Gap Funding scheme for social infrastructure, new power tariff policy and incentivizing States to undertake sector reforms. India's growth contracted by 7.7 percent in the financial year 2020-21 and is estimated to grow by 10.5 percent in 2021-22 subject to normalization of economic activities and speedy rollout of COVID-19 vaccination drive. This was a year of survival for the restaurant sector.

The Company's performance for the year 2020-21 was severely impacted and needs to be analysed in the context of the aforesaid economic and operating environment.

Food and Beverages Service Industry Overview

Food and Beverages industry is one of the key segment of the Indian economy contributing to employment generation, skill development, growth in the allied industries, entrepreneurship and creating experiences.

The restaurant sector has higher manpower requirement as all functions are manual and labour driven and also provides impetus to other allied sectors as well, such as agriculture, food processing, supply chain and logistics, consulting, digital technology, specialised commercial kitchen equipments and real estate.

The food services sector continues to attract investment from domestic as well as international players as the sector has high growth potential led by domestic consumption.

The Indian food services market has evolved from unorganized home grown, standalone, family run business ventures into organized structure with priorities on transparency, corporatisation with formation of chain of restaurants, international partnerships with multipolar sand integrated business models such as COCO (company owned company operated) and FOCO (franchise owned company operated) models.

Despite the positivity, experts caution a slow comeback for the dine-in segment. Fine and casual dining space is expected to experience challenges even after the lockdown is lifted, as restaurants will likely be allowed to function with significantly reduced seating capacity for a reasonably long period. Besides, lingering consumer reluctance to dine-in could put considerable pressure on the cash flow.

The food service and delivery industry will now emphasise food safety and delivery process as consumers seek these attributes. Additionally, owned delivery fleets could become a competitive advantage as consumers could feel more confident in the delivery safety aspects of a trusted, brand-controlled delivery fleet vis-à-vis an aggregator-controlled, high-churn delivery fleet. Also, online food ordering is expected to grow further and the industry could witness a consolidation of players, with strong brands coming out on top.

Barista (Coffee Business)

Coffee is the most popular and consumed brewed drink prepared from roasted coffee beans, the seed from certain Coffea species. Further, the coffee market is segmented by product type, distribution channel, and geography. On the basis of product type, the coffee market is segmented under whole-bean, ground coffee, instant coffee, and coffee pods capsules. Based on the distribution channel, the market is segmented under the channels of on-trade and off-trade. The off-trade channels will include supermarkets/ hypermarkets, convenience stores, specialist retailers, and other channels. By geography, the market covers the major countries in North America, Europe, Asia-Pacific, South America, and Middle East & Africa. For each segment, the market sizing and forecasts have been done on the basis of value (in USD billion).

Revenue in the Coffee segment amounts to US\$940m in 2021. The market is expected to grow annually by 7.18% (CAGR 2021-2025).



The global coffee market was valued at USD 102.02 billion in 2020, and it is projected to reach a CAGR of 4.28% during the forecast period of 2021-2026.

RARISTA





The Barista café chain was launched in 2000 and was acquired by the Company in 2014. Today, it is one of India's largest café chains with a presence in more than 78 cities and has International presence in Srilanka (13 stores) & Maldives (2 stores). During the year 2021 we opened 49 more outlets in India.

What have we done in the last year

Over the last year Barista has gained mileage by rapid expansion of stores, close to 49 plus stores were opened last year across various formats. Three Diner and Seventeen Barista Express format stores already operational as on date, these concepts were launched in 2018.

Growth target and focus areas

The Company plans to grow to over 500 outlets in next three years. The brand's focus will be on expanding in international geographies which are more mature markets and have better price realisations and opening outlets at strategic locations such as Airports, Hospitals, Institutions & domestic market. As We have presence of More than 170 FOFO stores in India with International Presence of 11 stores (13 in Srilanka & 2 in Maldives). We are planning to open both COCO and FOFO outlets.

Kylin









Launch, history, description and USP

Kylin brand has a major presence in North India, primarily in the Delhi/NCR region and is popular among people of all age groups. Kylin's cuisine includes Japanese, Thai, Burmese and Chinese. The chain aims at providing new and innovative flavours for the Indian palate. The total number of Kylin restaurants stands at 10.

What have we done in the last year

Focus was on enhancing menu offerings and providing consistent food products, with set up pf high end Central kitchen which helped standardize the culinary experience. Further, it had also helped standardize food across outlets be it Company Operated and Franchise Operated stores.

Growth plan and focus areas

With set up of backend infrastructure on food, Kylin plan to increase its footprints in and outside North India. Plan is to grow the chain to 20-22 outlets in next 1-2 years.

OPPORTUNITIES & STRENGTHS

Large share of young population: With a population of 1.3 billion, India is one of the largest consumer markets globally. Demographically, it is also one of the youngest markets with more than 45 per cent of population below the age of 25 years. The country has the youngest median age (27.6 years) currently, among the BRICS nations and major global economies. With an estimated median age of 29.7 years in 2030, it would continue to be the leader in that domain

Increasing disposable income: The growing Indian economy has resulted in rising income levels, thus leading to an increase in disposable income. The country's household income and consumer spending are also expected to increase over the next five years, driving the food service industry and presenting a lucrative opportunity to the companies operating in the segment.

Changing consumer Lifestyle: A rapidly growing young population, rising income levels, increasing use of technology in consumer space, urbanisation, brand and style awareness, health consciousness, increased social media activity, hectic life routines, etc., have led to a shift in consumers' food buying habits. The following trends are pushing the food service industry towards a high growth trajectory.

The Eating-out Experience: Consumers' preference for eating out is largely driven by their desire for a different experience in terms of service, ambience and food. Moreover, today's consumer is inclined to explore eating-out options more frequently than ever before. This trend has been supported by increasing affordability and easier accessibility particularly to shopping malls.

Media Proliferation and Enhanced Awareness: The growing coverage of F&B by the media, especially by social media and the emergence of food based celebrity shows, has rapidly promoted awareness and interest amongst consumers. Increasing international travel has also led to various consumer groups becoming progressively more exposed to different cuisines and culinary styles.

Evolution of Food Retail Concepts: The emergence of food courts at malls, F&B hubs, food options at transport hubs such as airports, railway stations and highways is also driving the growth of the organized F&B sector.

Technology: The increasing use of smartphones and mobile technology has allowed for convenient and instantaneous access of customer reviews and evaluation of restaurant menus, leading to more frequent eating out. The rise in the numbers of online delivery businesses has made it easy to target the delivery business.

THREATS AND CONCERNS

Changing tax dynamics: With the change in the tax environment during fiscal year 2018 on account of withdrawal of input credit, industry has been impacted at a large level as the P&Ls continue to be sensitive to these changes.

Competing with the Unorganized Sector: The unorganised sector continues to be a large part of the F&B industry. Low overheads and the absence of regulatory accountability enable low operating costs and hence flexibility to compete aggressively on price. However, there is limited overlap between the target customer groups of the organised and the unorganised F&B segments.



Real Estate Cost and Availability: Suitable real estate at affordable prices is one of the biggest challenges facing the organised F&B industry. The potential combination of low average daily sales and high property rentals result in significant financial pressure.

Infrastructure and Supply Chain: Scalability can be challenging due to the lack of adequate infrastructure across many parts of the country. The unavailability of certain ingredients within India restricts the width and depth of the menu and price offerings. The limited availability of adequate cold storage infrastructure also hampers the growth of the food service industry where restaurants rely on the cold supply chain. With currently limited food processing capabilities, many processed ingredients are either imported or made in-house.

Regulatory Aspects: With a large number of licenses required and the time taken for obtaining these, the restaurant industry always has a long lead time for opening new outlets. In addition to the time taken, the cost of compliance is also relatively high. There is currently no central or single window for obtaining all statutory licenses required to operate an outlet. In addition, state governments have different license requirements thus increasing the complexity for a restaurant chain to plan timelines.

Staff Retention: Restaurants often experience high staff attrition, largely attributed to the scarce availability of skilled manpower and competitor dynamics. High staff turnover rates result in increased training and retention costs for restaurants.

Corporate Overheads: Achieving operating restaurant scale is essential in covering corporate overheads and other central costs in the organised F&B sector. Without this scale, overall corporate profitability may be challenged.

Cloud Kitchens: Cloud kitchens, restaurants which deliver food directly from the kitchens, have recently been able to attract consumer interest. However, they have still not been able to meaningfully build market share with the type of consumer seeking a complete F&B experience.

INTERNAL CONTROL SYSTEMS AND THEIR ADEQUACY

The Company has an internal control system which monitors the compliance of internal processes. It ensures that all transactions are authorized, recorded and reported correctly. The systems are routinely tested and certified by Statutory as well as Internal Auditors and cover all offices, plant facilities and key areas of business. The Internal Auditors independently evaluate the adequacy of internal controls and concurrently audit the majority of the transactions in value terms.

The Company's internal control systems provide for:

- 1. Adherence to applicable accounting standards and policies
- 2. Accurate recording of transactions with internal checks, prompt reporting and timely action
- 3. Compliance with applicable statues, policies, listing requirements and management policies and procedures
- 4. Review of capital investments and long term business plans
- 5. Periodic review meetings to guide optimum utilization of resources
- 6. Effective use of resources and safeguarding of assets

The Audit Committee reviews the effectiveness of internal control systems, and also provides timely updates on operating effectiveness and controls to senior management team. A Whole Time Director and CFO Certificate, forming part of the Corporate Governance Report, reinforce the effectiveness of internal controls and reiterates their responsibilities to report any irregularities to the Audit Committee and rectify any issues.

The auditors carry out periodic audits as per an agreed internal audit programme. They bring to the notice of management issues which require their attention and also highlight the severity of the issue. Corrective actions are then rapidly set in place. The internal auditors report is reviewed by the Audit Committee and placed before the Board of Directors for their consideration.

DISCUSSION ON FINANCIAL PERFORMANCE WITH RESPECT TO OPERATIONAL PERFORMANCE

Standalone

During the period under review, based on Standalone financial statements, the Company earned Total revenue for the year ended 31.03.2021 of Rs.48.35 Lakhs as compared to Rs. 104.63 Lakhs for the previous year ended



31.03.2020. Profit after Tax for the year ended 31.03.2021 stood at Rs. 4,300.13 Lakhs as compared to Profit after Tax of Rs. 14.08 Lakhs in the previous year ended 31.03.2020.

Consolidated

During the period under review, based on Consolidated Financial Results the Company earned Total Revenue for the year ended 31.03.2021 of Rs. 6,873.64 Lakhs as compared to Rs. 14,473.02 Lakhs for the previous year ended 31.03.2020.

The Consolidated Net Loss after Tax for the year ended 31.03.2021 stood at Rs.939.77 Lakhs as compared to Loss after Tax of Rs. 2,328.54 Lakhs in the previous year.

FINANCIAL CONDITION

Rollatainers monitors its financial position regularly and deploys a robust cash management system. The Company has also been able to manage adequate liquidity to meet its business requirements.

DEBT POSITION

There is no secured debt in the Company.

HUMAN RESOURCES AND INDUSTRIAL RELATIONS

During the year, the Company's successes were made possible by the relentless efforts of each and every employee. The Company has developed a robust and diverse talent pipeline which enhances Rollatainers' organizational capabilities and further driving greater employee engagement. Our human resource program is focused on attracting the right talented individuals, providing excellent on the job training opportunities, and finally giving them the growth opportunities consistent with their aspirations.

In addition, the trust our employees place in us is evident in our ability to retain key employees and senior executives during FY2021. Rollatainers has always enjoyed strong industrial relations. The company has a systematic grievance redressal system to further strengthen these relationships.

This system encourages employees to share their views and opinion with the management. The Company reflects on this feedback and incorporates relevant changes into the existing policies, systems and processes. During the period under review, the Company maintained a cordial relationship with its workforce. The Directors would like to place on record their appreciation and recognition towards all its employees who continue to exude confidence and commitment toward the Company.

STATUTORY COMPLIANCE

The company secretary, as compliance officer, ensures compliances of the Securities and Exchange Board of India (Listing Obligations and Disclosure Requirements) Regulations, 2015 ("Listing Regulations"). Compliance certificates are obtained from various departments of the Company and the Board is informed of the same at every Board Meeting.

CAUTION STATEMENT

The above mentioned statements are only 'forward looking statements' based on certain assumptions and expectations. The Company's actual performance could differ materially from those expressed/projected depending upon changes in various factors. The Company does not assume any responsibility to any change(s) in forward looking statements', on the basis of subsequent developments, information or events etc.

Important developments that could affect the Company's operations include a downward trend in the domestic automotive industry, competition, rise in input costs, exchange rate fluctuations, and significant changes in the political and economic environment in India.



Independent Auditor's Report

To,

The Members of Rollatainers Limited

Report on the Audit of the Standalone Financial Statements

Opinion

We have audited the standalone financial statements of **Rollatainers Limited**("the Company"), which comprise the Balance Sheet as at March 31, 2021, and the statement of Profit and Loss (including other comprehensive income), statement of changes in equity and statement of cash flows for the year then ended, and notes to the standalone financial statements, including a summary of significant accounting policies and other explanatory information.

In our opinion and to the best of our information and according to the explanations given to us, the afore said standalone financial statements give the information required by the Companies Act, 2013 ("the Act") in the manner so required and give a true and fair view in conformity with the Indian Accounting Standards prescribed under Section 133 of the Act read with the Companies (Indian Accounting Standards) Rules, 2015, as amended and other accounting principles generally accepted in India, of the state of affairs of the Company as at March 31, 2021, and profit and to talcomprehensive income, changes in equity and its cash flows for the year ended on that date.

Basis for Opinion

We conducted our audit in accordance with the Standards on Auditing (SAs) specified under Section 143(10) of the Act. Our responsibilities under those Standards are further described in the *Auditor's Responsibilities for the Audit of the Standalone Financial Statements* section of our report. We are independent of the Company in accordance with the Code of Ethics issued by the Institute of Chartered Accountants of India ("the ICAI") together with the ethical requirements that are relevant to our audit of the standalone financial statements under the provisions of the Actand the Rules the re under, and we have fulfilled our other ethical responsibilities in accordance with these requirements and the ICAI's Code of Ethics. We believe that the audit evidence we have obtained is sufficient and appropriate to provide a basis for ouropinion on the standalone financial statements.

Emphasis of Matters

- 1. Trade Payables amounting to Rs. 86.10 Lacs(Net) and advance taken from Customers/Financial Liabilities amounting to Rs. 118.58 Lacs are subject to confirmation.
- 2. We draw your attention to Note 3.19 of the financial statement related to Exceptional Item which includes as follows:

S. No.	Particulars	Profit/(Loss) (In Lakhs)
1	Impairment of Investment in Oliver Engineering private limited	(437)
2	Profit (Loss) on Sale of Fixed Assets	(16)
3	Impairment Reversal of loan and investment in subsidiary (RT Packaging Private Limited)	5308
4	Fixed Assets (Salvage value) Impairment	(51)
5	Miscellaneous Income- Related Party Balance written off (Barista Coffee Company Limited)	16

- 3. the Company's trade receivables as at 31 March 2021 amounts to Rs. 1737.43 Lakhs are long outstanding receivables, which as per the management are considered good and recoverable by the management.
- 4. We draw your attention to Note 3.27 to the financial statement, which describes the economic and social consequences/disruption the Group is facing as a result of COVID-19 which is impacting supply chains / consumer demand / financial markets / commodity prices / personnel available for work.

Our opinion is not modified in respect of these matters.



Key Audit Matters

Key audit matters are those matters that, in our professional judgment, were of most significance in our audit of the standalone financial statements of the current period. These matters were addressed in the context of our audit of the standalone financial statements as a whole, and in forming our opinion thereon, and we do not provide a separate opinion on these matters.

Key Audit Matters	Procedures Performed/Auditor's Response
Subsequent to the year end, the board of directors of the Company in their meeting held on 23 rd August 2021 have approved a proposal for disposal of its investment in Boutonniere Hospitality Private Limited (Associate Company).	Minutes of Meeting was reviewed where the sale of Investment in associate company was proposed by the Directors of the company.In addition, the copy of Board Resolution filed with SEBI was duly reviewed.
Contingent Liabilities	Obtained details of completed tax assessments and
The contingent liabilities related to on going litigations and claims with various tax authorities. The computation of contingent liability requires significant judgement by the company because of the in herent complexity in estimating future costs.	demands for the year ended March 31, 2021 from management. We involved our internal experts to challenge the management's underlying assumptions in estimating the tax provision and the possible outcome of the disputes.
Refer Note No 3.18.2 to the Financials statements	
Contingent Liabilities The contingent liabilities related to Corporate Guarantee issued by Company amounting to Rs. 5500 Lakhs. The computation of contingent liabilityrequiressignificant judgement by the company becauseofthe inherent complexity in estimating future costs.	Obtained Certificate from the principal debtor, which shows that the principal security cover is sufficient to repay the obligation by the principal debtor.
Refer Note No 3.18.2 to the Financials statements	
Receivable from revenue authorities	We have involved our internal experts to review the
As at March 31, 2021, current assets amounting to Rs. 69.66 lakhs which are pending from various statutory authorities.	nature of the amountsrecoverable, thesustainability and the likelihood of recoverability.
Refer Note No 3.7 and 3.8 to the Financial Statements	

Information Other than the Financial Statements and Auditor's Report Thereon

The Company's Board of Directors is responsible for the other information. The other information comprises the information included in the Annual Report, but does not include the financial statements and our auditor's report thereon.

Our opinion on the financial statements does not cover the other information and we will not express any form of assurance conclusion there on.

In connection with our audit of the financial statements, our responsibility is to read the other information and, in doing so, consider whether such other information is materially inconsistent with the financial statements or our knowledge obtained in the audit or otherwise appears to be materially misstated. If, based on the workwe have performed, we conclude that there is a material misstatement of this other information, we are required to report that fact. We have nothing to report in this regard.

Management's Responsibility for the Standalone Financial Statements

The Company's Management and Board of Directors is responsible for the matters stated in Section 134(5) of the Act with respect to the preparation of these standalone financial statements that give a true and fair view of the



financial position, financial performance, total comprehensive income, changes in equity and cash flows of the Company in accordance with the accounting principles generally accepted in India, including the Indian Accounting Standards specified under Section133 of the Act. This responsibility also includes maintenance of adequate accounting records in accordance with the provisions of the Act for safeguarding of the assets of the Company and for preventing and detectingfraudsand other irregularities; selection and application of appropriate accounting policies; making judgments and estimates that are reasonable and prudent; and design, implementation and maintenance of adequate internal financial controls, that were operating effectively for ensuring the accuracy and completeness of the accounting records, relevant to the preparation and presentation of the standalone financial statements that give a true and fair view and are free from material misstatement, whether due to fraud or error, which have been used for the preparation of the standalone financial statements by the Management and Directorsof the Company, as aforesaid.

In preparing the standalone financial statements, Management is responsible for assessing the Company's ability to continue as a going concern, disclosing, as applicable, matters related to going concern and using the going concern basis of accounting unless management either intends to liquidate the Company or to cease operations, or has no realistic alternative but to do so.

The Board of Directors are also responsible for overseeing the Company's financial reporting process.

Auditor's Responsibilities for the Audit of the Standalone Financial Statements

Our objectives are to obtain reasonable assurance about whether the financial statements as a whole are free from material misstatement, whether due to fraud or error, and to issue an auditor's report that includes our opinion. Reasonable assurance is a high level of assurance, but is not a guarantee that an audit conducted in accordance with SAs will always detect a material misstatement when it exists. Misstatements can arise from fraud or error and are considered material if, individually or in the aggregate, they could reasonably be expected to influence the economic decisions of users taken on the basis of these standalone financial statements.

As part of an audit in accordance with SAs, we exercise professional judgment and maintain professional skepticism throughout the audit. We also:

- Identify and assess the risks of material misstatement of the standalone financial statements, whether due
 to fraud or error, design and perform audit procedures responsive to those risks, and obtain audit evidence
 that is sufficient and appropriate to provide a basis for our opinion. The risk of not detecting a material
 misstatement resulting from fraud is higher than for one resulting from error, as fraud may involve collusion,
 forgery, intentional omissions, misrepresentations, or the override of internal control.
- Obtain an understanding of internal control relevant to the audit in order to design audit procedures that are appropriate in the circumstances. Under Section 143(3)(i) of the Act, we are also responsible for expressing our opinion on whether the Company has adequate internal financial controls system with reference to financial statements in place and the operating effectiveness of such controls.
- Evaluate the appropriateness of accounting policiesused and the reasonableness of accounting estimates and related disclosures made by Management.
- Conclude on the appropriateness of Management's use of the going concern basis of accounting and, based on the audit evidence obtained, whether a material uncertainty exists related to events or conditions that may cast significant doubt on the Company's ability to continue as a going concern. If we conclude that a material uncertainty exists, we are required to draw attention in our auditor's report to the related disclosures in the financial statements or, if such disclosures are inadequate, to modify our opinion. Our conclusions are based on the audit evidence obtained up to the date of our auditor's report. However, future events or conditions may cause the Company to cease to continue as a going concern.
- Evaluate the overall presentation, structure and content of the standalone financial statements, including the disclosures, and whether the standalone financial statements represent the underlying transactions and events in a manner that achieves fair presentation.

We communicate with those charged with governance regarding, among other matters, the planned scope and timing of the audit and significant audit findings, including any significant deficiencies in internal control that we identify during our audit.



We also provide those charged with governance with a statement that we have complied with relevant ethical requirements regarding independence, and to communicate with them all relationships and other matters that may reasonably be thought to bear on our independence, and where applicable, related safeguards.

Report on Other Legal and Regulatory Requirements

- As required by the Companies (Auditor's Report) Order, 2016 ("the Order"), issued by the Central Government of India in terms of sub-section (11) of Section 143 of the Act, we give in the "Annexure A", a statement on the matters specified in paragraphs 3 and 4 of the Order, to the extent applicable.
- 2) A. As required by Section 143(3) of the Act, based on our auditwe report, to the extent applicable, that:
 - a. We have sought and obtained all the information and explanations which to the best of our knowledge and belief were necessary for the purposes of our audit.
 - b. In our opinion, proper books of account as required by law have been kept by the Company so far as it appears from our examination of those books.
 - c. The Balance Sheet, the Statement of Profit and Loss including Other Comprehensive Income, Statement of Changes in Equity and the Statement of Cash Flows dealt with by this Report are in agreement with the books of account.
 - d. In our opinion, the aforesaid standalone financial statements comply with the Indian Accounting Standards specified under Section 133 of the Act, read with Rule 7 of the Companies (Accounts) Rules, 2014.
 - e. On the basis of the written representations received from the Directors as on March 31, 2021 taken on record by the Board of Directors, none of the Directors is disqualified as on March 31, 2021 from being appointed as a Director in terms of Section 164(2) of the Act.
 - f. With respect to the adequacy of the internal financial controls with reference to financial statements of the Company and the operating effectiveness of such controls, refer to our separate Report in "Annexure B".
 - B. With respect to the other matters to be included in the Auditor's Report in accordance with Rule11 of the Companies (Audit and Auditors) Rules, 2014, in our opinion and to the best of our information and according to the explanations given to us:
 - a. The Company has disclosed the impact of pending litigations on its financial position in its standalone financial statements Refer Note 3.18.2 to the standalone financial statements.
 - b. The Company did not have any long-term contracts including derivative contracts for which there were any material foreseeable losses.
 - c. There were no amounts which were required to be transferred to the Investor Education and Protection Fund by the Company.
 - d. With respect to the other matters to be included in the Auditor's Report in accordance with the requirements of Section 197(16) of the Act, as amended:

In our opinion and to the best of our information and according to the explanations given to us, the remuneration paid by the Company to its Directors during the year is in accordance with the provisions of Section 197 of the Act.

For Shukla Gupta & Arora

Chartered Accountants

Firm Registration No.: 027335N

Rajnish Kumar Shukla

Partner

Membership No.: 510965 UDIN: 21510965AAAABS4202

Place: New Delhi

Date: 04th September, 2021



"Annexure A" to the Independent Auditor's Report

(Referred to in paragraph 1 under 'Report on Other Legal and Regulatory Requirements' section of the Independent Auditor's Report of even date to the members of **Rollatainers Limited** on the financial statements as of and for the year ended March 31, 2021)

- I) In respect of Fixed Assets
 - a) According to the information and explanation given to us and on the basis of examination of books and recordsthe management has impaired the full value of fixed assets as on 31st March 2021.
 - b) Since as per the management no value or approximately NIL value exists in case of the assets reflectingin the books, the management has accordingly charged the same to Profit & Loss Account whereby bring the assets value to zero as on 31st March, 2021.
 - c) In view of the above, no physical verification was considered necessary by the Management during the year.
 - d) According to the information and explanations given to us no immovable property is held in the name of company as on 31st March, 2021
- II) The management has conducted physical verification of inventory at reasonable intervals during the year and no material discrepancies were noticed on such physical verification.
- III) According to information and explanations given to us, the Company has granted loans, secured or unsecured, to companies, firms or other parties covered in the Register maintained under Section 189 of the Companies Act, 2013, in respect of which:
 - a. The terms and conditions of the grant of such loans are, in our opinion, prima facie, not prejudicial to the Company's interest.
 - b. The schedule of repayment of principal and payment of interest has been stipulated and repayments or receipts of principal amounts and interest have been regular as per stipulations or as renegotiated.
 - c. There is no amount overdue for more than 90 days at the Balance Sheet date.
- IV) According to the information and explanations given to us, the Company has complied with provisions of section 185 and 186 of the Companies Act, 2013 in respect of grant of loans, making investments and providing guarantees and securities, as applicable.
- V) According to the information and explanations given to us, the Company has not accepted any deposits during the year. In respect of unclaimed deposits, the Company has complied with the provisions of section 73 to 76 of the Act and the rules framed thereunder.
- VI) The Central Government has not prescribed the maintenance of cost records under Section 148 of the Act for Trading activity rendered by the Company.
- VII) a. According to the information and explanations given to us and on the basis of our examination of the records of the Company, amounts deducted / accrued in the books of account in respect of undisputed statutory dues including Provident fund, Employees' state insurance, Income tax, Duty of customs, Goods and services tax and other material statutory dues have generally been regularly deposited during the year by the Company with the appropriate authorities, except dues referred to in note 3.18.2 to the financial statements.
 - b. According to the information and explanations and as per the data on record the pending statutory dues are duly reported under Note 3.18.2 to the financial statement.
- VIII) In our opinion and according to the information and explanations given to us, the Company has not defaulted in repayment of loans or borrowings to any bank or financial institution. The Company did not have any outstanding dues to government or debenture holders during the year.
- IX) In our opinion and according to the information and explanations given to us, the Company has not raised money by way of initial public offer or further public offer (including debt instruments), hence, reporting under



clause (ix) is not applicable to the Company and hence not commented upon.

- X) To the best of our knowledge and according to the information and explanations given to us, no fraud by the Company or on the Company by its officers or employees has been noticed or reported during the period covered by our audit.
- XI) In our opinion and according to the information and explanations given to us, managerial remuneration has been paid/provided by the Company in accordance with the requisite approvals mandated by the provisions of Section 197 of the Act read with Schedule V to the Act.
- XII) The Company is not a Nidhi Company. Accordingly, provisions of clause 3(xii) of the Order are not applicable.
- XIII) In our opinion and according to the information and explanations given to us, all transactions with the related parties are in compliance with Sections 177 and 188 of Act, where applicable, and the requisite details have been disclosed in the standalone financial statements, as required by the applicable accounting standards.
- XIV) During the year, the Company has not made any preferential allotment or private placement of shares or fully or partly convertible debentures. Accordingly, provisions of clause 3(xiv) of the Order are not applicable.
- XV) In our opinion and according to the information and explanations given to us, the Company has not entered into any non-cash transactions with the Directors or persons connected with them covered under Section 192 of the Act. Accordingly, provisions of clause 3(xv) of the Order are not applicable.
- XVI) The Company is not required to be registered under Section 45-IA of the Reserve Bank of India Act, 1934. Accordingly, provisions of clause 3(xvi) of the Order are not applicable.

For Shukla Gupta & Arora

Chartered Accountants

Firm Registration No.: 027335N

Rajnish Kumar Shukla

Partner

Membership No.: 510965 UDIN: 21510965AAAABS4202

Place: New Delhi

Date: 04th September, 2021



"Annexure B" to the Independent Auditor's Report

(Referred to in paragraph 2(g) under 'Report on Other Legal and Regulatory Requirements' section of the Independent Auditor's Report of even date to the members of **Rollatainers Limited** on the standalone financial statements as of and for the year ended March 31, 2021)

Independent Auditor's report on the Internal Financial Controls under Clause (i) of sub-section 3 of Section 143 of the Companies Act, 2013 ("the Act")

Opinion

We have audited the internal financial controls with reference to standalone financial statements of **Rollatainers Limited** ("the Company") as of March31, 2021 in conjunction with our audit of the standalone financial statements of the Company for the year ended on that date.

In our opinion, the Company has, in all material respects, adequate internal financial controls system with reference to financial statements and such internal financial controls with reference to financial statementswere operating effectively as at March 31, 2021, based on the internal financial control with reference to financial statements criteria established by the Companyconsidering the essential components of internal controlstated in the Guidance Note issued by the ICAI.

Management's Responsibility for Internal Financial Controls

The Company's management is responsible for establishing and maintaining internal financial controls based on the internal financial control with reference to financial statements criteria established by the Company considering the essential components of internal control stated in the Guidance Note on Audit of Internal Financial Controls Over Financial Reporting (the 'Guidance Note') issued by the Institute of Chartered Accountants of India ('ICAI'). These responsibilities include the design, implementation and maintenance of adequate internal financial controls that were operating effectively for ensuring the orderly and efficient conduct of the Company's business, including adherence to company's policies, the safeguarding of its assets, the prevention and detection of frauds and errors, the accuracy and completeness of the accounting records, and the timely preparation of reliable financial information, as required under the Act.

Auditors' Responsibility

Our responsibility is to express an opinion on the Company's internal financial controls with reference to financial statements based on our audit. We conducted our audit in accordance with the Guidance Note on Audit of Internal Financial Controls Over Financial Reporting (the "Guidance Note") and the Standards on Auditing, issued by the Institute of Chartered Accountants of India ("the ICAI") and deemed to be prescribed under section 143(10) of the Act, to the extent applicable to an audit of internal financial controls, both applicable to an audit of Internal Financial Controls and, both issued by the ICAI. Those Standards and the Guidance Note require that we comply with ethical requirements and plan and perform the audit to obtain reasonable assurance about whether adequate internal financial controls with reference to financial statements were established and maintained and if such controls operated effectively in all material respects.

Our audit involves performing procedures to obtain audit evidence about the adequacy of the internal financial controls system with reference to financial statements and their operating effectiveness. Our audit of internal financial controls with reference to financial statements included obtaining an understanding of internal financial controls with reference to financial statements, assessing the risk that a material weakness exists, and testing and evaluating the design and operating effectiveness of internal control based on the assessed risk. The procedures selected depend on the auditor's judgement, including the assessment of the risks of material misstatement of the financial statements, whether due to fraud or error.

We believe that the audit evidence we have obtained is sufficient and appropriate to provide a basis for our audit opinion on the Company's internal financial controls over financial reporting.

Meaning of Internal Financial Controls with reference to Financial Statements

A company's internal financial controls with reference to financial statements is a process designed to provide reasonable assurance regarding the reliability of financial reporting and the preparation of financial statements for



external purposes in accordance with generally accepted accounting principles. A company's internal financial controls with reference to financial statements includes those policies and procedures that

- 1) pertain to the maintenance of records that, in reasonable detail, accurately and fairly reflect the transactions and dispositions of the assets of the company;
- 2) provide reasonable assurance that transactions are recorded as necessary to permit preparation of financial statements in accordance with generally accepted accounting principles, and that receipts and expenditures of the company are being made only in accordance with authorizations of Management and Directors of the Company; and
- 3) provide reasonable assurance regarding prevention or timely detection of unauthorized acquisition, use, or disposition of the Company's assets that could have a material effect on the financial statements.

Inherent Limitations of Internal Financial Controls with reference to Financial Statements

Because of the inherent limitations of internal financial controls with reference to financial statements, including the possibility of collusion or improper management override of controls, material misstatements due to error or fraud may occur and not be detected. Also, projections of any evaluation of the internal financial controls with reference to financial statements to future periods are subject to the risk that the internal financial controls with reference to financial statements may become inadequate because of changes in conditions, or that the degree of compliance with the policies or procedures may deteriorate.

For Shukla Gupta & Arora

Chartered Accountants

Firm Registration No.: 027335N

Rajnish Kumar Shukla

Partner

Membership No.: 510965 UDIN: 21510965AAAABS4202

Place: New Delhi

Date: 04th September, 2021



BALANCE SHEET AS AT 31ST MARCH, 2021

(Rs. in Lakhs)

	PARTICULARS	NOTE NO.	AS AT 31.03.2021	AS AT 31.03.2020
Α	ASSETS			
1	Non-Current Assets			
	(a) Property, plant and equipment	3.1	_	74.94
	(b) Capital work-in-progress	3.1	_	44.54
	(c) <u>Financial assets</u>			
	Investments	3.2	1,032.10	6,160.96
	(c) Deferred Tax Assets (net)	3.3	· –	406.80
	(d) Other non-current assets	3.4	10,070.71	70.71
	Sub total-Non-Current Assets		11,102.81	6,757.95
2	Current Assets			
	(a) Financial assets			
	Trade receivables	3.5	1,737.43	3,381.41
	Cash and cash equivalents	3.6	25.10	32.93
	(b) Current Tax Assets (Net)	3.7	68.97	65.50
	(c) Other current assets	3.8	859.42	550.57
	Sub total-Current assets		2,690.92	4,030.41
	TOTAL-ASSETS		13,793.73	10,788.36
(B)				
1	Equity	0.0	0.504.00	0.504.00
	(a) Equity share capital	3.9	2,501.30	2,501.30
	(b) Other equity	3.10	3,649.88	(650.25)
	Sub total-Equity		6,151.18	1,851.05
2	Liabilities			
	Non-Current Liabilities			
	(a) Financial liabilities			
	Borrowings	3.11	557.70	495.39
	Sub total-Non-Current Liabilities		557.70	495.39
	Current Liabilities			
	(a) Financial liabilities			
	Trade payables	3.12	122.48	1,913.50
	Other financial liabilities	3.13	6,901.53	6,528.42
	(b) Other current liabilities	3.14	60.85	_
	Sub total-Current Liabilities		7,084.85	8,441.92
	TOTAL EQUITY AND LIABILITIES		13,793.73	10,788.36
Sig	nificant Accounting Policies & Notes			
	Financial Statements	1 to 3.28		

As per our report of even date attached

For Shukla Gupta & Arora

Chartered Accountants Firm Registration No. 027335N

Sd/-

(Rajnish Kumar Shukla)

Partner (Membership No. 510965) UDIN: 21510965AAAABS4202

Place : New Delhi Dated : 04th September, 2021 Sd/-PYUSH GUPTA Director DIN: 03392865 Sd/-

ADITI JAIN
Company Secretary

For and on behalf of the Board

Sd/AARTI JAIN
Director
DIN: 00143244
Sd/-

MANBAR RAWAT Chief Financial Officer

94 | ROLLATAINERS LIMITED

М



STATEMENT OF PROFIT & LOSS FOR THE YEAR ENDED 31ST MARCH, 2021

(Rs. in Lakhs)

Particulars	Note No.	For the Year Ended 31.03.2021	For the Year Ended 31.03.2020
Revenue			
Revenue from operations Other Income	3.15 3.16	40.33 8.01	59.59 45.04
Total Revenue		48.35	104.63
Expenses: Purchase of stock-in-Trade Employee benefit expense Finance costs Other Expenses Rates and taxes Others	3.17 3.18 3.18 3.18	9.88 9.69 62.31 79.70 69.15 10.55	18.76 23.38 55.30 51.49 29.22 22.27
Total Expenses		161.59	148.93
Profit before tax (II-III)		(113.24)	-44.30
Exceptional Items [Income/(Expense)]	3.19	4,820.17	58.37
Profit before tax (IV + V)		4,706.93	14.08
Tax expense: Current tax Deferred tax Income tax/MAT reversal/provision		(406.80)	
Total Tax Expenses		(406.80)	<u> </u>
Profit/(Loss) from continuing operatio	ns (IV-V)	4,300.13	14.08
Other Comprehensive Income (Net of T Re-measurement gains (losses) on defined Deferred tax effect Other Comprehensive Income (Net of Tax)	Tax) benefit plans		
Total Comprehensive Income (VI+VII)		4,300.13	14.08
Earning per equity share: (1) Basic (2) Diluted ficant Accounting Policies &	3.20	1.72 1.72	0.01 0.01
	Revenue Revenue from operations Other Income Total Revenue Expenses: Purchase of stock-in-Trade Employee benefit expense Finance costs Other Expenses Rates and taxes Others Total Expenses Profit before tax (II-III) Exceptional Items [Income/(Expense)] Profit before tax (IV + V) Tax expense: Current tax Deferred tax Income tax/MAT reversal/provision Total Tax Expenses Profit/(Loss) from continuing operatio Other Comprehensive Income (Net of Tax) Deferred tax effect Other Comprehensive Income (Net of Tax) Total Comprehensive Income (Net of Tax) Total Comprehensive Income (VI+VII) Earning per equity share: (1) Basic	Revenue Revenue from operations Other Income Salif Total Revenue Expenses: Purchase of stock-in-Trade Employee benefit expense Finance costs Salif Other Expenses Rates and taxes Others Total Expenses Profit before tax (II-III) Exceptional Items [Income/(Expense)] Tax expense: Current tax Deferred tax Income tax/MAT reversal/provision Total Tax Expenses Profit/(Loss) from continuing operations (IV-V) Other Comprehensive Income (Net of Tax) Re-measurement gains (losses) on defined benefit plans Deferred tax effect Other Comprehensive Income (Net of Tax) Total Comprehensive Income (Net of Tax) Total Comprehensive Income (Net of Tax) Total Comprehensive Income (Net of Tax) Total Comprehensive Income (VI+VII) Earning per equity share: 3.20	Revenue Revenue From operations 3.15 40.33 Other Income 3.16 8.01 Total Revenue 48.35 Expenses: Purchase of stock-in-Trade 3.17 9.88 Employee benefit expense 3.18 9.69 Finance costs 3.18 62.31 Other Expenses 3.18 79.70 Rates and taxes 69.15 01.55 Others 161.59 10.55 Total Expenses 161.59 161.59 Profit before tax (II-III) (113.24) 4,820.17 Profit before tax (IV + V) 4,706.93 4,706.93 Tax expenses: (406.80) 4,706.93 Total Tax Expenses (406.80) 4,300.13 Other Comprehensive Income (Net of Tax) - - Re-measurement gains (losses) on defined benefit plans - - Deferred tax effect - - Other Comprehensive Income (Net of Tax) - - Total Comprehensive Income (VI+VII) 4,300.13

As per our report of even date attached

For and on behalf of the Board

For Shukla Gupta & Arora

Chartered Accountants

Firm Registration No. 027335N

Sd/-

(Rajnish Kumar Shukla)

Partner

(Membership No. 510965) UDIN: 21510965AAAABS4202

Place : New Delhi

Dated: 04th September, 2021

Sd/-**PYUSH GUPTA**

Director DIN: 03392865 Sd/-

ADITI JAINCompany Secretary

Sd/-**AARTI JAIN**

Director DIN: 00143244 Sd/-

MANBAR RAWAT Chief Financial Officer



CASH FLOW STATEMENT FOR THE YEAR ENDED 31ST MARCH, 2021

(Rs. in Lakhs)

	Particulars	For the Ended Ended 31.03.2021	For the Ended Ended 31.03.2020
A	CASH FLOW FROM OPERATING ACTIVITIES:		
	Profit as per Profit & Loss Account (PBT)	4,706.93	14.08
	Exceptional items		
	i) Impairment of Investments	436.63	-
	ii) Profit (Loss) on Sale of Fixed Assets	15.99	-
	iii) Impairment of Fixed Assets	50.98	-
	iv) Reversal of Impairment of investment in subsidiary	(5,307.77)	-
	v) Misc. Income	(16.00)	(58.37)
	Financial Expenses	62.31	55.30
	Interest Received & Other Income	(8.01)	(45.04)
		(58.94)	(34.03)
	Change in Working Capital		
	(Increase)/Decrease in Trade Receivables	1,643.98	(2.60)
	(Increase)/Decrease in Other Current Assets	(312.32)	2,496.79
	Increase/(Decrease) in Trade Payable	(1,791.02)	(85.11)
	Increase/(Decrease) in Current Liabilities	60.85	(25.56)
	Increase/(Decrease) in Other Financial Liabilities	389.11	(2,345.02)
	Cash generation from operations activities	(68.34)	4.47
	Direct Tax Paid	_	7.09
	Net cash from operating activities	(68.34)	11.56
В	CASH FLOW FROM INVESTING ACTIVITIES		
	Sale of Fixed Assets	52.50	_
	Proceeds/(purchase) from maturity of bank deposits and oth	er balances	
	(having maturity of more than 3 Months)	(0.78)	(8.53)
	Interest Received & Other income	`8.01	` _
	Net Cash from Investing activities	59.73	(8.53)
С	CASH FLOW FROM FINANCING ACTIVITIES		
C	Net Cash from financing activities	_	_
	Net cash flows during the year (A+B+C)	(8.61)	3.03
	Cash & cash equivalents (opening balance)	24.41	21.37
	cash & cash equivalents (opening salance)		
	Cash & cash equivalents (closing balance)	15.80	24.41
	-		

NOTES TO CASH FLOW STATEMENT

- 1 The above statement has been prepared under indirect method.
- 2 Cash & Cash Equivalents include cash & bank balances only (Except cash at bank held as margin money)
- 3 Previous year figures have been regrouped/ recast wherever considered necessary.

Significant Accounting Policies & Notes on Financial Statements

As per our report of even date attached

For and on behalf of the Board

For Shukla Gupta & Arora

Chartered Accountants

Firm Registration No. 027335N

Sd/-

Partner

(Rajnish Kumar Shukla) PYUSH GUPTA

(Membership No. 510965) UDIN: 21510965AAAABS4202

Place : New Delhi

Dated: 04th September, 2021

Sd/PYUSH GUPTA
Whole Time Director
DIN: 03392865
Sd/ADITI JAIN
Sd/MANBAR RAWAT
Sd/MANBAR RAWAT

Company Secretary Chief Financial Officer



COMPANY OVERVIEW AND NOTES TO THE FINANCIALS STATEMENTS

1. Company Overview

Rollatainers Limited (The Company) operates as an integrated packaging solution organization with business encompassing research, manufacturing and marketing Lined and mono Cartons and Packaging Machines. The company's equity shares are listed for trading on the National Stock Exchange of India Limited and Bombay Stock Exchange Limited.

2. Significant Accounting Policies

2.1 Basis of preparation of financial statements

These financial statements are prepared in accordance with Indian Accounting Standards (Ind AS), under the historical cost convention on the accrual basis except for certain financial instruments which are measured at fair values, the provisions of the Companies Act , 2013 ('the Act') (to the extent notified) and guidelines issued by the Securities and Exchange Board of India (SEBI). The Ind AS are prescribed under Section 133 of the Act read with Rule 3 of the Companies (Indian Accounting Standards) Rules, 2015 and Companies (Indian Accounting Standards) Amendment Rules, 2016.

Accounting policies have been consistently applied except where a newly issued Indian accounting standard is initially adopted or a revision to an existing accounting standard requires a change in the accounting policy hitherto in use. The Standalone Financials Statement are presented in Indian Rupees and all values are rounded to the nearest lacs, except when otherwise indicated.

2.2 Use of estimates

The preparation of the financial statements in conformity with IND AS requires management to make estimates, judgments and assumptions. These estimates, judgments and assumptions affect the application of accounting policies and the reported amounts of assets and liabilities, the disclosures of contingent assets and liabilities at the date of the financial statements and reported amounts of revenues and expenses during the period. Appropriate changes in estimates are made as management becomes aware of changes in circumstances surrounding the estimates. Changes in estimates are reflected in the financial statements in the period in which changes are made and, if material, their effects are disclosed in the notes to the financial statements.

2.2.1 Useful lives of property, plant and equipment& Capital Work in progress.

Company reviews the life of property plant and equipment at the end of each reporting period and more frequently. This re-assessment may result in change in depreciation expense in future periods.

2.2.2 Valuation of deferred tax assets / liabilities/MAT Credit

The company reviews the carrying amount of deferred tax assets/ Liabilities at the end of each reporting period.

2.2.3 Provisions and contingent liabilities

A provision is recognized when the company has a present obligation as a result of past event and it is probable than an outflow of resources will be required to settle the obligation, in respect of which a reliable estimate can be made. Provisions (excluding retirement benefits and compensated absences) are discounted to its present value and are determined based on best estimate required to settle the obligation at the balance sheet date. These are reviewed at each balance sheet date adjusted to reflect the current best estimates. Contingent liabilities are not recognizedin the financial statements. A contingent asset is neither recognized nor disclosed in the financial statements, however when the realization is virtually certain then the related asset cease to be a contingent asset and therefore recognized. However, the detail of existing contingencies as on 31st March, 2021 is provided Note no. 3.18.2.

2.3 Revenue Recognition

Revenue is measured at the fair value of the consideration received or receivables. Amounts disclosed as revenue are exclusive of excise duty/GST and net of returns, trade allowances, rebates, discounts, value added taxes.



The Company recognises revenue when the amount of revenue can be reliably measured, it is probable that future economic benefits will flow to the Company and specific criteria have been met for each of the Company's activities as described below.

Sale of goods

Sales are recognised when substantial risk and rewards of ownership are transferred to customer as per the terms of the contract, there is no continuing managerial involvement with the goods. The Company retains no effective control of the goods transferred to a degree usually associated with ownership and no significant uncertainty exists regarding the amount of the consideration that will be derived from the sale of goods., in case of domestic customer, sales take place when goods are dispatched or delivery is handed over to transporter, in case of export customers, sales takes place when goods are shipped on board based on bill of lading.

Revenue from Services

Revenue from services is recognised in the accounting period in which the services are rendered.

Other operating revenue - Export incentives

Revenue in respect of export incentives is recognised when such incentives accrue upon export of goods.

2.4 Employee benefits

Short-Term Employee Benefits

Short - term employee benefits include performance incentive, salaries & wages, bonus and leave travel allowance. The undiscounted amount of short-term employee benefits expected to be paid in exchange for the services rendered by employees are recognized during the year when the employees render the services.

2.5 Borrowing costs

Borrowing costs consist of interest and other costs that an entity incurs in connection with the borrowing of funds. Borrowing cost also includes exchange differences to the extent regarded as an adjustment to the interest costs. Borrowing costs directly attributable to the acquisition, construction or production of an asset that necessarily takes a substantial period of time to get ready for its intended use are capitalized as part of the cost of the asset.

Processing fee paid for borrowings is amortized over the term of long term loan through statement of profit & loss. All other borrowing costs are expensed in the period in which they occur.

2.6 Depreciation & Amortization

The company depreciates property, plant and equipment over their estimated useful lives using the straight-line method. Depreciation methods, useful lives and residual values are reviewed at each reporting period. Depreciation on additions/deductions to property, plant and equipment is provided on pro-rata basis from the date of actual installation or up to the date of such sale or disposal, as the case may be.

Leasehold assets are amortized equally over the period of their lease.

2.7 Impairment of Assets

i) Financial assets (other than at fair value)

The company assesses at each balance sheet date whether a financial asset or a group of financial assets is impaired. Ind AS 109 requires expected credit losses to be measured through a loss allowance. The company recognizes lifetime expected losses for all contract assets and/or all trade receivables that do not constitute a financing transaction.

(i) Non-financial assets

Property, Plant & equipment and Intangible Assets

Property, plant and equipment and intangible assets with finite life are evaluated for recoverability whenever there is an indication that their carrying amounts may not be recoverable. If any such



indication exists, the recoverable amount (i.e. higher of the fair value less cost to sell and the valueinuse) is determined on an individual asset basis unless the asset does not generate cash flows that are largely independent of those from other assets. In such cases, the recoverable amount is determined to which the asset belongs. If the recoverable amount of an asset is estimated to be less than its carrying amount, the carrying amount of the asset is reduced to its recoverable amount. An impairment loss is recognized in the statement of profit or loss. A previously recognized impairment loss is reversed only if there has been a change in the assumptions used to determine the asset's recoverable amount since the last impairment loss was recognized. The reversal is limited so that the carrying amount of the asset does not exceed its recoverable amount, nor exceed the carrying amount that would have been determined, net of depreciation, had no impairment loss been recognized for the asset in prior years. Such reversal is recognized in the statement of profit or loss.

2.8 Income taxes

Income tax expense comprises current and deferred income tax. Income tax expense is recognized in net profit in the statement of profit and loss except to the extent that it relates to items recognized directly in equity, in which case it is recognized in other comprehensive income.

Deferred income tax assets and liabilities are recognized for all temporary differences arising between the tax bases of assets and liabilities and their carrying amounts in the financial statements. Deferred tax assets are reviewed at each reporting date and are reduced to the extent that it is no longer probable that the related tax benefit will be realized.

The company offsets current tax assets and current tax liabilities, where it has a legally enforceable right to set off the recognized amounts and where it intends either to settle on a net basis, or to realize the asset and settle the liability simultaneously.

Minimum Alternative Tax [MAT] paid in accordance with the tax laws, which gives rise to future economic benefits in the form of adjustment of future income tax liability, is considered as an asset if there is convincing evidence that the company will pay normal income tax in future periods. Accordingly, MAT is recognized as an asset in the balance sheet when it is probable that future economic benefits associated with it flow to the company and the asset can be measured reliably.

2.9 Property, plant and equipment

Property, plant and equipment are stated at cost, less accumulated depreciation /amortization and impairment, if any. Costs directly attributable to acquisition are capitalized until the property, plant and equipment are ready for use, as intended by management. The cost of property, plant & equipment also includes initial estimates of dismantling cost and restoring the site to its original position, on which the site is located.

2.10 Financial instruments

The company recognizes financial assets and financial liabilities when it becomes a party to the contractual provisions of the instrument. All financial assets (Except Net Investments) and financial liabilities (Except Borrowings) are recognized at fair value on initial recognition, except for trade receivables and security deposits, which are initially measured at transaction price. Transaction costs that are directly attributable to the acquisition or issue of financial assets and financial liabilities that are not at fair value through profit or loss are added to the fair value on initial recognition.

Financial liabilities are subsequently carried at amortized cost using the effective interest method, except for contingent consideration recognized in a business combination, which is subsequently measured at fair value through profit and loss.

For trade and other payables maturing within one year from the balance sheet date, the carrying amounts are approximately at fair value due to the short maturity of these instruments.

De-recognition of financial instruments

The company de-recognizes a financial asset when the contractual rights to the cash flows from the financial asset expire or it transfers the financial asset and the transfer qualifies for de-recognition under IND AS 109. A financial liability (or a part of a financial liability) is de-recognized from the company's balance sheet when the obligation specified in the contract is discharged or cancelled or expires.



2.11 Borrowings

Borrowings are initially measured at fair value, net of transaction costs incurred. Borrowings are subsequently measured at amortized cost. Any difference between the proceeds (net of transaction costs) and the redemption amount is recognized in profit or loss over the period of the borrowings using the effective interest method.

Preference shares are separated into liability and equity components based on the terms of the issue / contract. On issuance of the preference shares, the fair value of the liability component is determined using a market rate for an equivalent instrument. This amount is classified as financial liability and is measured at amortized cost (net of transaction costs) until it is extinguished on conversion or redemption. The remainder of the proceeds is recognized and included in equity.

Transaction costs are deducted from equity, net of associated income tax. The carrying amount of the equity component is not re-measured in subsequent years.

2.12 Investments

a) Investment in subsidiaries

Investments in subsidiaries are valued at Cost less impairment (In conformity with IND AS 110).

b) Investment in associates / Joint Ventures

Investment held by the company in associates/joint ventures have been valued at Cost less impairment (In conformity with IND AS 110).

c) Investment - Others

Current Investments

Quoted financial assets have been classified as FVTOCI and unquoted financial assets have been classified as Fair Value through Profit & Loss [FVTPL].

Non-Current Investments

Quoted long term investments have been classified as FVTOCI and unquoted long term investments are have been classified as FVTPL.

2.13 Inventories

- Raw Material, Goods under process and Finished Goods are valued at cost (Net of provision for diminution) or *Net Realizable value, whichever is lower.
- Waste and Scrap is valued at Net Realizable Value.
- Cost of inventories also included all other costs incurred in bringing the inventories to their present location and condition.
- Cost of goods under process comprise of cost of materials and proportionate production overhead. Cost of material for this purpose is ascertained on FIFO basis.
- Provision for obsolescence in inventories is made, whenever required.
 - *Net Realizable Value is the estimated selling price in the ordinary course of business less any applicable selling expenses.

2.14 Earnings per equity share

Basic earnings per equity share are computed by dividing the net profit attributable to the equity holders of the company by the weighted average number of equity shares outstanding during the period. Diluted earnings per equity share is computed by dividing the net profit attributable to the equity holders of the company by the weighted average number of equity shares considered for deriving basic earnings per equity share and also the weighted average number of equity shares that could have been issued upon conversion of all dilutive potential equity shares. The dilutive potential equity shares are adjusted for the proceeds receivable had the equity shares been actually issued at fair value (i.e. the average market value of the



outstanding equity shares). Dilutive potential equity shares are deemed converted as of the beginning of the period, unless issued at a later date. Dilutive potential equity shares are determined independently for each period presented. The number of equity shares and potentially dilutive equity shares are adjusted retrospectively for all periods presented for any share splits and bonus shares issues including for changes effected prior to the approval of the financial statements by the Board of Directors.

2.15 Dividends

Final dividends on shares are recorded as a liability on the date of approval by the shareholders and interim dividends are recorded as a liability on the date of declaration by the Company's Board of Directors.

Furthermore, unpaid/ unclaimed dividend are transferred to unpaid dividend account and on expiration of 7 years period, same are deposited in Investor Education and Protection Fund.

2.16 Leases

Leases under which the company assumes substantially all the risks and rewards of ownership are classified as finance leases. When acquired, such assets are capitalized at fair value or present value of the minimum lease payments at the inception of the lease, whichever is lower.

Lease payments under operating leases are recognized as an expense on a straight line basis in net profit in the Statement of Profit and Loss over the lease term.

2.17 Offsetting financial instruments

Financial assets and liabilities are offset and the net amount is reported in the balance sheet where there is a legally enforceable right to offset the recognised amounts and there is an intention to settle on a net basis or realise the asset and settle the liability simultaneously.

2.18 Fair Value Measurement

Fair value is the price that would be received to sell an asset or paid to transfer a liability in an orderly transaction between market participants at the measurement date. The fair value measurement is based on the presumption that the transaction to sell the asset or transfer the liability takes place either:

In the principal market for the asset or liability, or in the absence of a principal market, in the most advantageous market for the asset or liability.

The principal or the most advantageous market must be accessible by the Group.

The fair value of an asset or a liability is measured using the assumptions that market participants would use when pricing the asset or liability, assuming that market participants act in their economic best interest.

A fair value measurement of a non-financial asset takes into account a market participant's ability to generate economic benefits by using the asset in its highest and best use or by selling it to another market participant that would use the asset in its highest and best use.

The Group uses valuation techniques that are appropriate in the circumstances and for which sufficient data are available to measure fair value, maximizing the use of relevant observable inputs and minimizing the use of unobservable inputs.

All assets and liabilities for which fair value is measured or disclosed in the Consolidated financial statements are categorized within the fair value hierarchy, described as follows, based on the lowest level input that is significant to the fair value measurement as a whole:

Level 1 — Quoted (unadjusted) market prices in active markets for identical assets or liabilities

Level 2 — Valuation techniques for which the lowest level input that is significant to the fair value measurement is directly or indirectly observable

Level 3 — Valuation techniques for which the lowest level input that is significant to the fair value measurement is Unobservable

For assets and liabilities that are recognized in the Consolidated financial statements on a recurring basis, the Group determines whether transfers have occurred between levels in the hierarchy by reassessing





categorization (based on the lowest level input that is significant to the fair value measurement as a whole) at the end of each reporting period or each case.

For the purpose of fair value disclosures, the Group has determined classes of assets and liabilities on the basis of the nature, characteristics and risks of the asset or liability and the level of the fair value hierarchy as explained above.

This note summarizes accounting policy for fair value. Other fair value related disclosures are given in the relevant notes.

- * Disclosures for valuation methods, significant estimates and assumptions
- * Quantitative disclosures of fair value measurement hierarchy
- * Investment in unquoted equity shares
- * Financial instruments

2.19 Current versus non-current classification

All assets and liabilities have been classified as current or non-current as per company's normal operating cycle and other criteria set out in the Schedule III to the Act

(Rs. in Lakhs)



Statement of Changes in Equity for the year ended 31st March, 2021

EQUITY

Equity Share Capital

Balance the ending of reporting period 2,501.30 25,01,30,000 (Previous Year 25,01,30,000) Equity Shares, fully paid-up of Rs. 1/- Per Value Balance at the beginining of the reporting period Issued, Subscribed and Paid-up Share Capital As at 31.03.2020

As at 31.03.2021 25,01,30,000 (Pre (Rs. in Lakhs)

Other Equity

œ.

(650.25)3,649.88 Total Other items of comprehensive Income 0.22 0.22 Equity Instruments through Other Comprehensive Income 944.56 944.56 Retained Earnings (11,572.49) 4,300,13 (7,272.36)General Reserve 1,485.08 ,485.08 Securities Premium 8,162.69 Reserves and Surplus 8,162.69 Reserve Capital Reserve 119.69 119.69 Capital Redumption Reserve 210.00 Revaluation Reserve Transfer from Liability component of Preference shares instruments through OCI Total Comperhensive Income for the year Transfer Equity instruments through OCI Particulars As at 01.04.2020 As at 31.03.2021

Other items of comprehensive Income Equity Instruments through Other Comprehensive Income Retained Earnings General Reserve Securities Premium Reserves and Surplus Reserve Capital Reserve Capital Redumption Revaluation Particulars

1,485.08 1,485.08 8,162.69 8,162.69 119.69 119.69 210.00 210.00 ī

Total Comperhensive Income for the year

As at 01.04.2018

Transfer to retained earning

As at 31.03.2020

14.08

(664.32)

0.22

944.56

14.08

(11,586.56)

Total

(650.25)

0.22

944.56

(11,572.49)

For and on behalf of the Board

As per our report of even date attached For Shukla Gupta & Arora

Firm Registration No. 027335N Chartered Accountants

(Rajnish Kumar Shukla)

New Delhi 04th Sep., 2021 (Membership No. 510965) UDIN: 21510965AAAABS4202 Partner Place Dated

ADITI JAIN Company Secretary Director DIN: 03392865 Sd/-

PYUSH GUPTA

Director DIN: 00143244 Sd/-**AARTI JAIN**

Manbar Rawat Chief Financial Officer



(Rs. in Lakhs)

Note No: 3.1 FIXED ASSETS

Gross Block	Leasehold	Plant and Equipment	Fixtures	Vellicles	Orrice Equipment	in Progress	loral
As at 01.04.2020 (A)	23.96	1,042.34	0.48	20.31	18.35	44.54	1,149.97
Additions	ı	ı	I	ı	1	ı	
Disposals	(23.96)	ı	1	1	ı	(44.54)	(68.50)
As at 31.03.2021 (B)	-	1,042.34	0.48	20.31	18.35	I	1,081.46
Depreciation							
As at 01.04.2020 (C)	2.52	991.67	0.48	19.30	16.53	I	1,030.51
Additions	ı	I	I	ı	I	I	ı
Deductions	I	I	I	ı	I	I	l
Impairment/Deduction*	(2.52)	20.66	I	1.01	1.82	ı	50.98
As at 31.03.2021 (D)	00'0	1,042.33	0.48	20.31	18.35	ı	1,081.47
Net Block							
As at 31.03.2021 (B - D)	I	1	ı	I	ı	ı	I
As at 31.03.2020 (A - C)	21.43	99.09	1	1.01	1.82	44.54	119.48

*During the Period Company carried out assessment of fixed assets and impaired the plant & equipment, vehicle & office equipment:

For and on behalf of the Board

As per our report of even date attached **For Shukla Gupta & Arora** Chartered Accountants Firm Registration No. 027335N

Sd/-(Rajnish Kumar Shukla)

(Membership No. 510965)
UDIN:21510965AAAABS4202
Place: New Delhi
Dated: 04th Sep., 2021

Director
DIN: 03392865
Sd/ADITI JAIN

Sd/-PYUSH GUPTA

Company Secretary

Director DIN: 00143244 Sd/-Sd/-AARTI JAIN

Chief Financial Officer Manbar Rawat

104 | ROLLATAINERS LIMITED



NON-CURRENT FINANCIAL ASSETS

Note No: 3.2 INVESTMENTS (Rs.	. in Lakl	:hs)	
-------------------------------	-----------	------	--

Particulars	As at 31.03.2021	As at 31.03.2020
(i) Investment in Equity Instrument		
Unquoted in Domestic Subsidiary		
2,24,99,900 Equity Shares (2,24,99,900 in FY 2019-20)	2 000 00	2 000 00
of Rs 10/- each in RT Packaging Ltd.* Less: Provision for Impairment	2,000.00 (1,392.23)	2,000.00 (2,000.00)
20,00,000 Equity Shares,(20,00,000 in FY 2019-20)	(1,332.23)	(2,000.00)
of Rs 10/- each in Boutonniere Hospitality Pvt Ltd**	_	200.00
Balance	607.77	200.00
Unquoted Investment in Associates		
20,00,000 Equity Shares,(20,00,000 Equity Shares in FY 2019-20)		
of Rs 10/- each in Boutonniere Hospitality Pvt Ltd	200.00	_
43,66,310 equity shares @ Rs.10 each issued by Oliver Engineering Pvt. Ltd.		
(43,66,310 in FY 2019-20)	436.63	_
Less: Provision for Impairment	(436.63)	_
Balance	_	_
Other Investment in Equity Instruments		
Nil Equity shares @Rs.10 each issued by Oliver Engineering Pvt. Ltd.		
(43,66,310 in FY 2019-20)***	_	436.63
Unquoted in Joint venture Company		
10,00,000 Equity Shares (10,00,000 in FY 2019-20)		
of Rs 10/- each in Rollatainers Toyo Machines Pvt Ltd	100.00	100.00
Less: Provision for Impairment	(75.67)	(75.67)
Balance	24.33	24.33
(i) Investment in Preference Shares		
Unquoted-Long Term Trade at Cost in Domestic Associates/Subsidiary		
11% 2,00,000 (2,00,000 in FY 2019-20) Redeemable Cumulative Preference Shares of Rs.100 each in RT Packaging Ltd.	200.00	200.00
1% 10,00,00,000 (10,00,00,000 in FY 2019-20) Non-Redeemable,	200.00	200.00
Non-Cumulative Preference Shares of Rs.10 each placed with R T Packaging Ltd.	5,300.00	10,000.00
Less: Provision for Impairment	_	(4,700.00)
Add: Reversal of provision for Impairment****	4,700.00	
Balance	10,000.00	5,300.00
Transferred to Loan to Subsidiary*****	(10,000.00)	_
Balance	_	5,300.00
Total	1,032.10	6,160.96





- * The Company holds 2,24,99,900 Equity shares having face value of Rs. 10/- each of RT Packaging Ltd. Out of which 24,99,900 Equity shares received as Nil Value in pursuance to the Reworked Restructuring package Dt. 21.07.2015 approved by CDR Cell. During the year, the Company did impairment testing for its investment in Equity Shares in RT Packaging Limited and based on the fair valuation report obtained it has reversed the impairment loss amounting to 607.77 lacs recognised in previous year. The gain on reversal of impairment loss has been recognised under exceptional items.
- ** During the year ended 31.03.2021, on 31.03.2021 the CCDs issued by the subsidiary company Boutonniere Hospitality Private Limited have been converted into equity shares of the Company and accordingly Boutonniere Hospitality Private Limited has become an associate of the Company. Conversion of CCDs was done as per the terms of issuance based on the fair valuation done by the SEBI registered merchant banker.
- *** Oliver Engineering Pvt Ltd has become Associates with effect from 1-October-2020.
- ****During the year, the Company did impairment testing for its investment in Preference Shares in RT Packaging Limited and based on the fair valuation report obtained it has reversed the impairment loss amounting to 4700 lacs recognised in previous year. The gain on reversal of impairment loss has been recognised under exceptional items.
- *****During the year, the Company has agreed to convert amount receivable on the maturity of preference shares in subsidiary company into loan to the subsidiary company. The amount of loan has been shown under note 3.4

Particulars	As at 31.03.2021	As at 31.03.2020
Aggregate Value of Unquoted Investment	1,032.10	6,160.96
- In Subsidiaries	2,000.00	2,200.00
- In Associates	636.63	_
- In Joint Ventures	100.00	100.00
Other Investments	200.00	10,636.63
Aggregate Value of Impairment in value of Investments	(1,904.53)	(6,775.67)
55 5	* '	• • •
Note No: 3.3 DEFERRED TAX ASSETS (NET)	, , ,	(Rs. in Lakhs)
	As at 31.03.2021	(Rs. in Lakhs) As at 31.03.2020
Note No: 3.3 DEFERRED TAX ASSETS (NET)		As at
Note No: 3.3 DEFERRED TAX ASSETS (NET) Particulars Deferred Tax Assets		As at 31.03.2020
Note No: 3.3 DEFERRED TAX ASSETS (NET) Particulars Deferred Tax Assets		As at 31.03.2020

Deferred Tax Assets and Deferred Tax Liabilities have been offset wherever the company has legally enforceable right to set off deferred tax assets against deferred tax liabilities and wherever the deferred tax assets and deferred tax liabilities relate to income taxes levied by the same taxation authority. The company has incurred the losses during the year and accordingly management of the company has decided not to recognise any defferred tax asset at the end of year 31.03.2021.



Note No: 3.4 OTHER NON-CURRENT ASSETS		(Rs. in Lakhs)
Particulars	As at 31.03.2021	As at 31.03.2020
(i) Loans & Advances		
Unsecured Considered Good	10.000.00	
Loan to Subsidary CompanyDeposit with Govt. Deptt.	10,000.00 70.71	70.71
- Deposit with Govt. Deptt.	70.71	70.71
Total	10,070.71	70.71
No loan is given to any director or other officers of the Co.		
CURRENT ASSETS		
Note No: 3.5 TRADE RECEIVABLES		(Rs. in Lakhs)
Particulars	As at 31.03.2021	As at 31.03.2020
UNSECURED		
Outstanding for more than six months		
- Considered Good	1,737.43	3,381.41
Total	1 727 42	2 201 41
iotai	1,737.43	3,381.41
Note No: 3.6 CASH AND CASH EQUIVALENTS*		(Rs. in Lakhs)
Particulars	As at 31.03.2021	As at 31.03.2020
Balance with Schedule Banks:		
-Current Accounts	15.80	24.41
-Fixed Deposits (held as margin money against Letter of Credits/Bank Guarantees)	9.31	8.53
Total	25.10	32.93

^{*}Cash and cash equivalents, as on 31st March 2021 and 31st March 2020 includes restricted bank balances of Rs. 9.31 Lacs and Rs. 8.53 Lacs respectively. The restriction is primarily on account of cash and bank balances held as margin money deposited against guarantee/LC's issued by bank and earmarked balances.

Note No: 3.7 CURRENT TAX ASSETS (NET) (Rs. in Lakhs)

Particulars	As at 31.03.2021	As at 31.03.2020
TDS Receivable Income tax receivable	11.47 57.50	8.0 57.50
Total	68.97	65.50



F					(Rs. in Lakhs)
	Particulars			As at 31.03.2021	As at 31.03.2020
Loans	& Advances recoverable in cash	or in kind or for value to	be receive	d*	
	Advances other than capital adva Advances to related parties	inces		858.73	547.57
• /	Others Balances with GST Authorities			0.69	3.00
	Total			859.42	550.57
	lo: 3.9 SHARE CAPITAL DRISED SHARE CAPITAL				(Rs. in Lakhs)
F	Particulars			As at 31.03.2021	As at 31.03.2020
	00,000 (47,00,00,000 in FY 2020) Equ 000 (Previous Year 18,00,000) Prefe			4,700.00 1,800.00	4,700.00 1,800.00
	Total			6,500.00	6,500.00
ISSUEI	D, SUBSCRIBED AND PAID-UP EQUI	ITY SHARE CAPITAL			(Rs. in Lakhs)
F	Particulars			As at 31.03.2021	As at 31.03.2020
 25,01,3	30,000 (25,01,30,000 in FY 20) Equity	Shares, fully paid-up of Rs	. 1/- Par Valu	e 2,501.30	2,501.30
	Total			2,501.30	2,501.30
	o: 3.9.1 The reconciliation of the 1 31.03.2021 and 31.03.202 Y SHARES		ding and the	amount of sha	re capital as at (Rs. in Lakhs)
	Particulars	As at 31.0	03.2021	As at 31.	03.2020
r		Number of	Amount	Number of Shares	Amount
		Shares			
Number	of shares at the beginning the year	250,130,000	2,501.30	250,130,000	2,501.30



PREFERENCE SHARES

(ii) 2% Redeemable, Non Cumulative, Non Convertible Preference shares of Rs.100/- each

Particulars	As at 31.03.2021		As at 31.03.2020	
	Number of Shares	Amount	Number of Shares	Amount
Number of shares	4 000 000	4 000 00	4 000 000	4 000 00
Number of shares at the beginning	1,000,000	1,000.00	1,000,000	1,000.00
Add: Shares Issued	_	_	_	_
No. of Shares at the end	1,000,000	1,000.00	1,000,000	1,000.00

Note No: 3.9.2 Rights, preferences and restrictions attached to Shares

Equity Shares: The company has only one class of equity shares having a par value of Rs 1/- per share. Each holder of equity share is entitled to one vote per share. In the event of liquidation of the company, the holders of equity shares will be entitled to receive remaining assets of the company, after distribution of all preferential amounts. The distribution will be in proportion to the number of equity shares held by the shareholder.

Preference Shares: The Company currently has Issued 10.00%, Non-Convertible Redeemable Preference Shares of Rs. 100 each and 2% Redeemable, Non Cumulative, Non Convertible Preference shares of Rs.100/- each. The Preference Shareholders enjoy a preferential right in the payment of dividend during the life time of the company. The claim of Preference shareholders is prior to the claim of equity shareholders. In the event of winding up of the company, the redemption of preference shares shall have priority over equity shareholders.

Note No: 3.9.3 Shares held by holding/ultimate holding company and or their subsidiaries/associates

Particulars	As at 31.03.2021	As at 31.03.2020
Equity Shares -WLD INVESTMENTS PRIVATE LIMITED	187,460,400	187,460,400
10% Preference Shares -WLD INVESTMENTS PRIVATE LIMITED	140,000	140,000
2% Redeemable, Non Cumulative, Non Convertible Preference shares -WLD INVESTMENTS PRIVATE LIMITED	1,000,000	1,000,000
Total	188,600,400	188,600,400

Particulars	As at 31.03.2021		As at 31.03.2020	
	Number of Shares	% of Holding	Number of Shares	% of Holding
Equity Shares WLD INVESTMENTS PRIVATE LIMITED	187,460,400	74.95%	187,460,400	74.95%
Preference Shares 10.00%, Non-Convertible Redeemable Preferer	ice Shares of Rs. :	LOO each		
WLD INVESTMENTS PRIVATE LIMITED	140,000	100.00%	140,000	100.00%
2% Redeemable, Non Cumulative, Non Conver	tible Preference sh	ares of Rs.10	00/- each	
WLD INVESTMENTS PRIVATE LIMITED	1,000,000	100.00%	1,000,000	100.00%



Note: 3.9.5	Details of bonus	shares issued	during the	last five ye	ars.(In Numbers)
-------------	------------------	---------------	------------	--------------	------------------

Nature	As at 31.03.2021	As at 31.03.2020	As at 31.03.2019	As at 31.03.2018	As at 31.03.2017
Equity Shares	NIL	NIL	NIL	NIL	NIL
Note: 3.9.6 Detail	ils of shares boug	ht back during the	last five years.	(In Numbers)	
Nature	As at 31.03.2021	As at 31.03.2020	As at 31.03.2019	As at 31.03.2018	As at 31.03.2017
Equity Shares	NIL	NIL	NIL	NIL	NIL
Note: 3.9.7 Detai	ils of dividend dec	lared during the la	ast five years. (I	n Numbers)	
Nature	As at 31.03.2021	As at 31.03.2020	As at 31.03.2019	As at 31.03.2018	As at 31.03.2017
Equity Shares/Prefer	rence share NIL	NIL	NIL	NIL	NIL
Note No: 3.10 OTI Other Reserves	HER EQUITY				(Rs. in Lakhs)
Particulars			31.03	As at 3.2021	As at 31.03.2020
Securities Premium	Reserve				
Opening Balance at th	ne begining of the yea	r	8,	162.69	8,162.69
Closing Balance at	the end of the year		8,1	162.69	8,162.69
Capital Reserve					
Opening Balance at th	ne begining of the yea	r		119.69	119.69
Closing Balance at t	the end of the year		1	119.69	119.69
Capital Redumption Opening Balance at th	<i>n Reserve</i> ne begining of the yea	r		210.00	210.00
Closing Balance at 1				 210.00	210.00
Other Comprehensi	-				
	ne begining of the yea	r		0.22	0.22
Closing Balance at t	the end of the year			0.22	0.22
Fauity Instruments	through Other Con	oprehensive Income			
	ne begining of the yea	=		944.56	944.56
Closing Balance at t	the end of the year			944.56	944.56



Retained Earnings		(Rs. in Lakhs)
Particulars	As at 31.03.2021	As at 31.03.2020
General Reserve		
Opening Balance at the begining of the year	1,485.08	1,485.08
Closing Balance at the end of the year	1,485.08	1,485.08
Retained Earnings Opening Balance at the begining of the year Add: Profit/ (Loss) for the period	(11,572.49) 4,300.13	(11,586.56) 14.08
Total of Retained Earnings as on 31.03.2021	(7,272.36)	(11,572.49)
Closing Balance as on 31.03.2021 (B)	(5,787.28)	(10,087.41)
Total (A+B)	3,649.88	(650.25)
NON-CURRENT FINANCIAL LIABILITIES		
Note No: 3.11 BORROWINGS		(Rs. in Lakhs)
Particulars	As at 31.03.2021	As at 31.03.2020
UNSECURED LOANS		
Liability component of Preference Share Capital		
10% Non-Convertible Redeemable Cumulative Preference Share of Rs.100/- each placed with W.L.D. Investments Pvt. Ltd Redeemable on or before 10 years		
1,40,000 (Previous Year 1,40,000) Preference Shares, Fully paid up	101.60	97.25
2% Redeemable, Non Cumulative, Non-Convertible Preference shares of Rs.100/- each placed with W.L.D. Investments Pvt. Ltd issued on 14.08.2012 Redeemable not before 5 years and not lated than 10 years		
10,00,000 (Previous Year 10,00,000) Preference Shares, Fully paid up	456.10	398.14
Total	557.70	495.39
*Discount rate applied as 10% p.a.		
Note No: 3.12 CURRENT FINANCIAL LIABILITIES		(Rs. in Lakhs)
Particulars	As at 31.03.2021	As at 31.03.2020
Trade Payables		
Total outstanding dues of Micro enterprises & small enterprise	ses	
The principal amount and the interest due thereon (to be shown separately) remaining unpaid to any supplier at the end of each accounting year;	-	-
(a) the amount of interest paid by the buyer in terms of section 1 of the Micro, Small and Medium Enterprises Development Act,		-



	along with the amount of the payment made to the supp	alier	
	beyond the appointed day during each accounting year;		
(b)	the amount of interest due and payable for the period of making payment (which have been paid but beyond the aduring the year) but without adding the interest specified Micro, Small and Medium Enterprises Development Act, 2	-	
(c)	the amount of interest accrued and remaining unpaid at each accounting year; and	the end of –	-
(d)	the amount of further interest remaining due and payable succeeding years, until such date when the interest dues actually paid to the small enterprise, for the purpose of of a deductible expenditure under section 23 of the Micr Medium Enterprises Development Act, 2006.	s above are — — disallowance	-
	Total outstanding dues other than Micro enterprises & small enterprises	122.48	1,913.50
	Total	122.48	1,913.50
Note	No: 3.13 OTHER FINANCIAL LIABILITIES		(Rs. in Lakhs)
	Particulars	As at	As at
		31.03.2021	31.03.2020
	ance From Customers*	C 102.04	C 470.04
	om Related Party om Others	6,183.94 717.59	6,478.04 50.38
	Total	6,901.53	6,528.42
* Ou	tstanding for more than 365 Days		
	No: 3.14 OTHER CURRENT LIABILITIES		(Rs. in Lakhs)
	Particulars	As at 31.03.2021	As at 31.03.2020
	Expenses Payable tory Dues (GST and TDS)	2.10 58.75	(0.87) 3.04
	Total	60.85	2.17
Note	No: 3.15 REVENUE FROM OPERATIONS		(Rs. in Lakhs)
	Particulars	For the Ended Ended 31.03.2021	For the Ended Ended 31.03.2020
	of Products nue from services	10.33 30.00	19.59 40.00
	Total	40.33	59.59



Note No: 3.16 OTHER INCOME(Rs. in Lakhs)ParticularsFor the Ended Ended 31.03.2021For the Ended Ended 31.03.2020Interest Received on Margin Money/TDS refunds8.0145.04Total8.0145.04



0.02

2.74

2.62

1.64

Particulars	For the Ended	For the Ended
Pai ucuiai s	Ended 31.03.2021	Ended 31.03.2020
Purchase of Material	9.88	18.76
Total	9.88	18.76
Note No: 3.18 EXPENSES		
Employee Benefits Expenses		(Rs. in Lakhs)
Particulars	For the Ended Ended 31.03.2021	For the Ended Ended 31.03.2020
Salaries & Wages Other Contribution	9.69 -	23.26 0.12
Total	9.69	23.38
Finance Costs Particulars		(Rs. in Lakhs)
Pai ucuiai S	For the Ended	For the Ended
Interest on Redeemable Preference Shares	For the Ended Ended 31.03.2021	Ended 31.03.2020
Interest on Redeemable Preference Shares	Ended 31.03.2021	For the Ended Ended 31.03.2020 55.30
Interest on Redeemable Preference Shares	Ended 31.03.2021	Ended 31.03.2020
Interest on Redeemable Preference Shares *Discount rate applied as 10% p.a. Total	62.31	Ended 31.03.2020 55.30
Interest on Redeemable Preference Shares *Discount rate applied as 10% p.a. Total	62.31	55.30 (Rs. in Lakhs)
Interest on Redeemable Preference Shares *Discount rate applied as 10% p.a. Total Other Expenses Particulars Administrative & Selling Expenses	62.31 62.31 For the Ended Ended 31.03.2021	55.30 (Rs. in Lakhs) For the Ended Ended 31.03.2020
Interest on Redeemable Preference Shares Discount rate applied as 10% p.a. Total Other Expenses Particulars Administrative & Selling Expenses Advertisement & Publicity	62.31 62.31 62.31 For the Ended Ended 31.03.2021 0.66	55.30 (Rs. in Lakhs) For the Ended Ended 31.03.2020
Interest on Redeemable Preference Shares Discount rate applied as 10% p.a. Total Other Expenses Particulars Administrative & Selling Expenses Advertisement & Publicity Auditor's Remuneration	62.31 62.31 62.31 For the Ended Ended 31.03.2021 0.66 3.75	55.30 (Rs. in Lakhs) For the Ender Ended 31.03.2020
Interest on Redeemable Preference Shares Discount rate applied as 10% p.a. Total Other Expenses Particulars Administrative & Selling Expenses Advertisement & Publicity Auditor's Remuneration Bank Charges	For the Ended Ended 31.03.2021 0.66 3.75 0.52	55.30 (Rs. in Lakhs) For the Ended Ended 31.03.2020
Interest on Redeemable Preference Shares Discount rate applied as 10% p.a. Total Other Expenses Particulars Administrative & Selling Expenses Advertisement & Publicity Auditor's Remuneration Bank Charges Balance Written off	62.31 62.31 62.31 For the Ended Ended 31.03.2021 0.66 3.75	55.30 (Rs. in Lakhs) For the Ended Ended 31.03.2020
Interest on Redeemable Preference Shares *Discount rate applied as 10% p.a. Total Other Expenses Particulars Administrative & Selling Expenses Advertisement & Publicity Auditor's Remuneration Bank Charges Balance Written off Charity & Donation	For the Ended Ended 31.03.2021 0.66 3.75 0.52	55.30 (Rs. in Lakhs) For the Ended Ended 31.03.2020 1.06 3.00 0.42
Interest on Redeemable Preference Shares *Discount rate applied as 10% p.a. Total Other Expenses Particulars Administrative & Selling Expenses Advertisement & Publicity Auditor's Remuneration Bank Charges Balance Written off Charity & Donation Directors Remuneration & Perquisites	For the Ended Ended 31.03.2021 62.31 62.31 62.31 0.66 3.75 0.52 0.04	55.30 55.30
Interest on Redeemable Preference Shares *Discount rate applied as 10% p.a. Total Other Expenses	For the Ended Ended 31.03.2021 0.66 3.75 0.52	55.30 (Rs. in Lakhs) For the Ended Ended 31.03.2020 1.06 3.00 0.42

Office and Factory

Printing & Stationery

Prior Period Expenses



For Taxation matters Total		1.50 3.00
As Auditor For Toyation matters	3.75	1.50
Particulars	For the Year Ended 31.03.2021	For the Year Ended 31.03.2020
Note No: 3.18.1 Auditors' Remuneration		(Rs. in Lakhs)
Total	79.70	51.49
Watch & ward	0.48	0.48
Travelling & Conveyance	0.36	1.08
Telephone, Communication and Postage	0.25	2.06
Running & Maintenance of Vehicle	_	1.48
Rate, Fee & Taxes	69.15	29.22
Rent	0.60	0.60

Note No: 3.18.2 Contingent Liabilities and Commitments (To The Extent Not Provided For) (Rs. in Lakhs)

Particulars	For the Year Ended 31.03.2021	For the Year Ended 31.03.2020
Corporate Guarantee Issued by Company# *Estimated amount of contracts remaining to be executed on capital account and not provided for	5,500.00	5,500.00
Provident Fund** Central Excise and Other matters Income tax demand	142.68 6.47 18.10	142.68 6.47
Liabilities in respect of legal cases by and against the company	Amount not ascertainable	Amount not ascertainable
Any amount that the Company may be liable to pay on finalisation of legal cases pending against the company	Amount not ascertainable	Amount not ascertainable

[#] The Company has done an assessment of its obligation under the guarantee issued and based on the certificate received from the principal debtor, which shows that principal security cover is sufficient to repay the obligation of the principal debtor, the Company has disclosed the amount under contingent liability.

Note No: 3.19 Exceptional Items [Income/(Expense)]

(Rs. in Lakhs)

	Particulars	For the Year Ended 31.03.2021	For the Year Ended 31.03.2020
i) ii)	Impairment of Investments Profit (Loss) on Sale of Fixed Assets	(436.63) (15.99)	_ _
iii) iv)	Impairment Fixed Assets Reversal of Imparement of loan and investment in subsidia	(50.98) ry 5,307.77	
v)	Misc Income	16.00	58.37
	Total	4,820.17	58.37

^{*} Contingent Assets are neither recognised nor disclosed

^{**} The company has deposited 62.26 lacs against above demand.



Note No: 3.20 BASIC EPS & DILUTED EPS

Calculation of EPS (Basic and Diluted)	For the Year Ended 31.03.2021	For the Year Ended 31.03.2020
Basic		
Opening number of Shares (in Lacs)	2,501	2,501
Closing number of shares (in Lacs)	2,501	2,501
Weighted Average No of Shares	2,501	2,501
Profit/(Loss) after Tax (Rs.)	4,300.13	14.08
EPS (Rs.Per Share)	1.72	0.01
Diluted		
Number of shares considered as basic weighted average shares	outstanding 2,501	2,501
Add: Weighted Average of Dilutive Equity	_	, <u> </u>
Number of shares considered as diluted for calculating		
of Earning per share Weighted Average	2,501	2,501
Profit/(Loss) after Tax (Rs.)	4,300.13	14.08
Add: Effective Cost of Dilutive Equity	_	_
Profit/(Loss) after Tax (Rs.) for Dilution	4,300.13	14.08
Earning Per Share	1.72	0.01

Note No. 3.21 SEGMENT INFORMATION

The Business activities of the company falls within one operating segment viz. 'Packaging Products' and substanitially sale of the product is within the country. Hence the disclosure reuirement of Indian Accounting Statndard 108 "Operating Segments" is not applicable.



Note: 3.22

Regulation 23 (9) of SEBI (Listing Obligations and disclosure requirements): Related Party Transactions

In accordance with the requirements of Indian Accounting Standard (Ind AS-24) the names of the related parties where control exists and /or with whom transactions have been taken place during the period and description of relationships as identified and certified by the management are as hereunder:

A) Names of related parties & description of relationship

1)	Holding Company	WLD Investments Pvt Ltd

2) **Subsidiary** RT Packaging Ltd

> Boutonniere Hospitality Pvt Ltd. upto 31.03.2021 Barista Coffee company Ltd. upto 31.03.2021 Barista Coffee Mauritius Ltd. upto 31.03.2021 Kaizen restaurants Pvt Ltd upto 31.03.2021

Joint Venture Rollatainers Toyo Machines Pvt Ltd. 3)

4) **Associate** Oliver Engineering Pvt Ltd

> Boutonniere Hospitality Pvt Ltd. W.e.f. 31.03.2021 Barista Coffee company Ltd. W.e.f. 31.03.2021 Barista Coffee Mauritius Ltd. We.f. 31.03.2021 Kaizen restaurants Pvt Ltd w.e.f. 31.03.2021

Primus Real Estates Private Limited up to 31.03.2021

5) **Private Limited Companies due**

to common Directorship **Gateway Impex Private Limited** Terrasoft Infosystem Private Limited

LTPL Travels Private Limited

6) **Key Management Personnel** Ms. Aarti Jain Mr. Amit Gupta Mr. Pyush Gupta Mr. Anupam Jain

Mr. Aditya Malhotra Mr Brajinder Mohan Singh

Ms. Aditi Jain Mr. Manbar Rawat

Transactions (Rupees in Lakhs) B)

Particulars	Associate/Holding/Subsidiaries or Associate/Joint Ventures of Holding Company	Key Management Personnel	For the Year Ended 31.03.2021
Sale of Goods	10.33	_	10.33
Rent	0.60		0.60
Advance Given (Net)	204.00	_	204.00
Amount Paid	5.73		5.73
Amount Received	7.75		7.75
Settlement/ Assignment of Balance	510.32		510.32
Advance given Returned	191.00	_	191.00
On behalf our payments	23.40		23.40
Balance written off	16.00		16.00
Services Rendered	30.00	_	30.00
Remuneration of Key Management per	rsonnel –	3.74	3.74



6,182.86



-WLD Investment Pvt Ltd

Balance at the year end
-Investment in Boutonnire Hospitality Pvt Ltd (Associate Company) 200.00
-Investment in R T Packaging Ltd (Subsidiary Company) –

—In Equity Shares—In Preference Shares200.00

-In Preference Shares 200.00

-Unsecured Loan 10,000.00

-Investment in Rollatainer Toyo Machine Pvt Ltd (J.V. Company) 24.33

Balance Receivable at the year end	1,419.83	_	1,419.83
-R T Packaging Ltd	673.04		673.04
-Boutonniere Hospitality Pvt Ltd	293.53		<i>293.53</i>
-Oliver Engineering Private Limited	<i>364.76</i>		<i>364.76</i>
-Gateway Impex (P) Ltd	88.50		88.50
Balance Payable at the year end	6,219.42	0.96	6,220.38
-Barista Coffee Company Ltd.	2.00		2.00

-Rollatainers Toyo Machines Pvt Ltd	1.09		1.09
-Terrasoft Infoasystem Pvt Ltd	<i>33.32</i>		<i>33.32</i>
-Aarti Jain		0.96	0.96
-LTPL Travels (P) Ltd	0.15		0.15

6,182.86

C) Transactions (Rupees in Lakhs)

Particulars	Associate/Holding/Subsidiaries or Associate/Joint Ventures of Holding Company	Key Management Personnel	For the Year Ended 31.03.2020
Sale of Goods	19.59		19.59
Advance Given (Net)	2,181.00		2,181.00
Amount given returned	2,610.47		2,610.47
Services Rendered	40.00		40.00
Remuneration of Key Management per	sonnel	15.99	15.99
Balance Receivable at the year er	nd 1,222.17		1,222.17
Balance Payable at the year end	5,567.16		5,567.16



Note No.: 3.23 Financial assets and liabilities

The carrying value of financial instruments by categories as of March 31, 2021 is as follows: (Rupees in Lakhs)

	Fair Value Through Profit & Loss A/C	Fair value through other comprehensive income	Amortised cost	Total carrying value
Financial Assets				
Cash and cash equivalents	_	_	25.10	25.10
Trade receivables	_	-	1,737.43	1,737.43
Investment	1,032.10	_	_	1,032.10
Other Financial Assets	-	_	10,929.43	10,929.43
Total	1,032,10	-	12,691.97	13,724.07
Financial Liabilities				
Trade payables	_	-	122.48	122.48
Borrowings	_	-	557.70	557.70
Other financial liabilities	_	-	6,901.53	6,901.53
Total	_	-	7,581.71	7,581.71

The carrying value of financial instruments by categories as of March 31, 2020 is as follows: (Rupees in Lakhs)

	Fair Value Through Profit & Loss A/C	Fair value through other comprehensive income	Amortised cost	Total carrying value
Financial Assets				
Cash and cash equivalents	_	-	32.93	32.93
Trade receivables	_	-	3,381.41	3,381.41
Investment	6,160.96	-	_	6,160.96
Other Financial Assets	-	-	618.28	618.28
Total	6,160.96	-	4,032.62	10,193.58
Financial Liabilities				
Trade payables	-	-	1,913.50	1,913.50
Borrowings	-	-	495.39	495.39
Other financial liabilities	-	-	6,528.42	6,528.42
Total	-	-	8,937.31	8,937.31

Fair value hierarchy

The fair value hierarchy is based on inputs to valuation techniques that are used to measure fair value that are either observable or unobservable and consists of the following three levels:

Level 1 — Inputs are quoted prices (unadjusted) in active markets for identical assets or liabilities.

Level 2 — Inputs are other than quoted prices included within Level 1 that are observable for the asset or liability, either directly (i.e. as prices) or indirectly (i.e. derived from prices).



Level 3 — Inputs are not based on observable market data (unobservable inputs). Fair values are determined in whole or in part using a valuation model based on assumptions that are neither supported by prices from observable current market transactions in the same instrument nor are they based on available market data.

The financial instruments included in Level 2 of fair value hierarchy have been valued using quotes available for similar assets and liabilities in the active market. The investments included in Level 3 of fair value hierarchy have been valued using the cost approach to arrive at their fair value. The cost of unquoted investments approximate the fair value because there is a range of possible fair value measurements and the cost represents estimate of fair value within that range.

The following table summarises financial assets and liabilities measured at fair value on a recurring basis and financial assets that are not measured at fair value on a recurring basis (but fair value disclosure are required):

As at March 31, 2021

(Rupees in Lakhs)

	Level 1	Level 2	Level 3	Level 4
Financial Assets				
Cash and cash equivalents	-	-	25.10	25.10
Trade receivables	-	-	1,737.43	1,737.43
Investment	-	-	1,032.10	1,032.10
Other Financial Assets	_	_	10,929.43	10,929.43
Financial Liabilities				
Trade payables	-	-	122.48	122.48
Borrowings	-	-	557.70	557.70
Other financial liabilities	-	-	6,901.53	6,901.53

As at March 31, 2020

(Rupees in Lakhs)

Particulars	Level 1	Level 2	Level 3	Total
Financial Assets				
Cash and cash equivalents	-	-	32.93	32.93
Trade receivables	-	-	3,381.41	3,381.41
Investment	-	-	6,160.96	6,160.96
Other Financial Assets	-	_	618.28	618.28
Financial Liabilities				
Trade payables	-	-	1,913.50	1,913.50
Borrowings	-	-	495.39	495.39
Other financial liabilities	-	-	6,528.42	6,528. 4 2

Note No.: 3.24 Financial risk Management objectives and policies

The Company's principal financial liabilities comprise loans and borrowings, trade and other payables. The main purpose of these financial liabilities is to finance the Company's operations and to support its operations. The Company's financial assets include investment, loans, trade and other receivables, and cash & cash equivalents that derive directly from its operations.

The company is exposed to credit risk and liquidity risk. The Company's senior management overseas the management of these risks. The Board of Directors reviews and agrees policies for managing each risk, which are summarised as below:



(A) Market Risk:

Market risk is the risk that the fair value of future cash flows of a financial instrument will fluctuate because of changes in market prices. Market risk comprises two types of risk: Interest rate risk and currency risk. Financial instruments affected by market risk include loans and borrowings, deposits and payables/ receivables in foreign currencies.

-Interest Rate Risk

Interest rate risk is the risk that the fair value or future cash flows of a financial instrument will fluctuate because of changes in market interest rates. The Company has no borrowings and hence not expensed to interest Rate Risk.

-Foreign currency risks

Foreign risk is the risk that the fair value of future cash flows of an exposure will fluctuate because of changes in foreign exchange rates. The Company is not dealing in foreign currency transaction therefore the Company is not exposed to foreign currency risks.

(B) Credit risk

Credit risk is the risk that counterparty will not meet its obligations under a financial instrument or customer contract, leading to a financial loss. The Company is exposed to credit risk from its operating activities (primarily trade receivables) and from its financing activities, including loans to related parties, deposits with banks and other financial instruments.

(C) Liquidity risk

Liquidity risk refers to the risk that the Company cannot meet its financial obligations. The objective of liquidity risk management is to maintain sufficient liquidity and ensure funds are available for use as per requirements. The Company's prime source of liquidity is cash and cash equivalents and the cash generated from operations. The Company has no outstanding bank borrowings.

The table below summarises the maturity profile of the Company's financial liabilities based on contractual undiscounted payments:

(Rupees in Lakhs)

Particulars	0 to 1 year	1 to 2 years	2 to 5 years	More than 5 years	Total
As at 31st March, 2021					
Trade and Other Payables	122.48	_	_	_	122.48
Other Financial Liabilities	6,901.53	140.00	_	417.70	7,459.23
TOTAL	7,024.01	140.00	_	417.70	7,581.71
As at 31st March, 2020					
Trade and Other Payables	1,913.50	_	_	_	1,913.50
Other Financial Liabilities	6,528.42	_	_	495.39	7,023.81
TOTAL	8,441.92	-	-	495.39	8,937.31

Note No.: 3.25 Capital Management

For the purpose of the Company's capital management, capital includes issued equity capital, share premium and all other equity reserves attributable to the equity holders of the Company. The Company monitors capital using a gearing ratio, which is net debt divided by total capital plus net debt. The Company includes within net debt, interest bearing loans and borrowings less cash and cash equivalents.





(Rupees in Lakhs)

Particulars	As at 31.03.2021	As at 31.03.2020
Financial liabilities in Note_3.11, 3.13 and 3.14. Less: Cash and cash equivalents	7,459.23	7,023.81
(Excluding cash held as Margin money)	15.80	24.41
Net debt	7,443.43	6,999.40
Equity	2,501.30	2,501.30
Capital and net debt	9,944.73	9,500.70
Gearing ratio	74.85%	73.67%

Note No.: 3.26 Events after the Reporting Period

- a). Subsequent to the year end, the board of directors of the Company in their meeting held on 23rd August 2021 have approved a proposal for disposal of its investment in Boutonniere Hospitality Private Limited (Associate Company).
- b). 40,000, 10% redeemable non convertible and cumulative preference shares were due for redemption on 30-June-2021. The Company isin the process of getting the tenure of preference shares extended.

Note No.: 3.27 The management has considered the possible impact of disruption caused by restriction imposed to contain COVID-19 spread, on the Company, including of assessment of liquidity and going concern assumption and carrying value of assets, as at 31st March 2021. Based on such assumption, it has concluded that carrying value of assets is recoverable. The company will continue to monitor the future economic conditions and its consequent impact on the business operations, given the nature of the pandemic.

Note No. : 3.28 The previous year figures have been regrouped/ reclassified, wherever considered necessary to conform to the current year figures.

As per our report of even date attached

For and on behalf of the Board

For Shukla Gupta & Arora

Chartered Accountants

Firm Registration No. 027335N

Sd/-

(Rjnish Kumar Shukla)

Partner (Membership No. 510965)

UDIN: 21510965AAAABS4202

Place: New Delhi

Dated: 04th September, 2021

Sd/PYUSH GUPTA
Director

DIN: 03392865 Sd/-

ADITI JAINCompany Secretary

Sd/-**AARTI JAIN**

Director DIN: 00143244 Sd/-

MANBAR RAWAT
Chief Financial Officer

CONSOLIDATED FINANCIAL STATEMENTS of ROLLATAINERS LIMITED and its SUBSIDIARY & JOINT VENTURE



Form AOC- I

Statement containing salient features of the financial statement of subsidiaries/Associate Companies/Joint Ventures [Pursuant to first proviso to sub-section (3) of section 129 read with rule 5 of Companies (Accounts) Rules, 2014] Part "A": Subsidiaries

(Rs. In Lakhs)

Rese & Surp	Exchange Share Reserve Total Total Invest-Rate Capital & Surplus Assets Liabilities ments
•	
44.	- 2500.07 (1,544.93) 10371.2

Part "B": Associates & Joint Ventures

Statement pursuant to Section 129 (3) of the Companies Act, 2013 related to Associate Companies and Joint Ventures

S.No	Name of Associates/Joint Ventures	Latest Audited Balance Sheet	Reporting Currency	Shares of A by the	Shares of Associate/Joint Ventures held by the Company on year end	ntures held ar end	Description of how there is significant	Description of Reason why Net Worth how there is the associate/ attributable to einificant Joint	Net Worth attributable to	Profit/Loss	Profit/Loss for the year
				Ö	Amount of Investment in Associate/Joint Venture	Extent of Holding %		not	as per latest Audited Balance Sheet	Considered in Consolidation	Considered in Not Considered Consolidation in Consolidation
ų.	Joint Ventures										
	Rollatainers-Toyo Machine Pvt Ltd	31st March 2021	INR	1000000	100	20.00%	B y Shareholding	ı	24.28	(0.14)	I
7	Associates										
0	Boutonniere Hospitality Pvt Ltd	31st March 2021	INR	2000000	200	30.90%	B y Shareholding	I	3159.15	(1,403.59)	ı
(ii)	Oliver Engineering Pvt Ltd	31st March, 2021	INR	4366310	436.63	48.00%	B y Shareholding	I	ı	I	ı

For and on behalf of the Board

Director DIN: 03392865 Sd/-Sd/-PYUSH GUPTA

AARTI JAIN Director

> Company Secretary ADITI JAIN

Chief Financial Officer DIN: 00143244 Sd/-MANBAR RAWAT



Independent Auditor's Report

To,

The Members of Rollatainers Limited

Report on the Audit of the Consolidated Financial Statements

Opinion

We have audited the consolidated financial statements of Rollatainers Limited (hereinafter referred to as the 'Holding Company") and its subsidiaries (Holding Company and its subsidiaries together referred toas "the Group"), its associates and its joint ventures, which comprise the consolidated balance sheet as at 31 March 2021, and the consolidated statement of profit and loss (including othercomprehensive income), consolidated statement of changes in equity and consolidated statement of cash flows for the year then ended, and notes to the consolidated financial statements, including a summary of significant accounting policies and other explanatory information (hereinafter referred to as "the consolidated financial statements").

In our opinion and to the best of our information and according to the explanations given to us, and based on the consideration of reports of otherauditors on separate financial statements of such subsidiaries, associates and joint ventures as were audited by the other auditors, the aforesaid consolidated financial statements give the information required by the Companies Act, 2013 ("Act") in the manner so required and give a true and fair view in conformity with the accounting principles generally accepted in India, of the consolidated state of affairs of the Group, its associates and joint ventures as at 31 March 2021, of its consolidated loss and other comprehensive income, consolidated changesin equity and consolidated cash flows for the year then ended.

Basis for Opinion

We conducted our audit in accordance with the Standards on Auditing(SAs) specified under section 143(10) of the Act. Our responsibilities under those SAs are further described in the Auditor's Responsibilities forthe Audit of the Consolidated Financial Statements section of our report. We are independent of the Group, its associates, joint ventures and jointoperations in accordance with the ethical requirements that are relevant to our audit of the consolidated financial statements in terms of the Codeof Ethics issued by the Institute of Chartered Accountants of India, andthe relevant provisions of the Act, and we have fulfilled our other ethical responsibilities in accordance with these requirements. We believe that the audit evidence obtained by us along with the consideration of auditreports of the other auditors, is sufficient and appropriate to provide a basis for our opinion on the consolidated financial statements.

Emphasis of Matters

- 1. The Holding company's Trade Payables amounting to Rs. 86.10 Lakhs (Net) and Advance Taken from Customers/Financial Liabilities amounting to Rs. 118.58 Lakhs are subject to confirmation.
- 2. We draw your attention to Note 3.28 of the financial statement related to Exceptional Item which includes as follows:

S. No.	Particulars	Profit/(Loss) (In Lakhs)
1	Impairment of Investment in Oliver Engineering private limited	(437)
2	Profit (Loss) on Sale of Fixed Assets	(59)
3	Profit (Loss) on Disposal of Subsidiary company (M/s Boutonniere Hospitality Private Limited	3,174
4	Provision for Doubtful debt due to Covid-19	(19)
5	Perishable Stock	(5)
6	Provision for expected credit loss	(129)
7	Fixed Assets (Salvage value) Impairment	(51)
8	Miscellaneous Income- Related Party Balance written off (Barista Coffee Company Limited)	16



- The holding Company's trade receivables as at 31 March 2021 amounts to Rs. 1737.43 Lakhs are long 3. outstanding receivables, which are as per management are considered good and recoverable by the management.
- We draw your attention to Note 3.37 to the financial statement, which describes the economic and social 4. consequences/disruption the Group is facing as a result of COVID-19 which is impacting supply chains / consumer demand / financial markets / commodity prices / personnel available for work.
- Financials of M/s Rollatainers -Toyo Machine Private Limited have been consolidated on the basis of Management 5. Financials. We have not received the Audit Report of the same hence we are not commenting on the same.
- Financials of M/s Oliver Engineering Private Limited have been consolidated on the basis of Management 6. Financials. We have not received the Audit Report of the same hence we are not commenting on the same.
- 7. In case of Subsidiary RT Packaging Private Limited the Statutory auditors has raised following emphasis of matters:
 - The company has been continuously making losses. This indicates the existence of material uncertainty a. that may cast significant doubt on the company's ability to continue as a going concern. However, as per the management representation regarding future business prospects, the accounts have been prepared on a going concern basis.
- Loan and advances and other recoverable as at March 31, 2021, are subject to reconciliations Our opinion is not modified in respect of these matters.

Key Audit Matters

Key audit matters are those matters that, in our professional judgment and based on the consideration of reports of other auditors on separate financial statements of components audited by them, were of most significance in our audit of the consolidated financial statements of the current period. These matters were addressed in the context of our audit of the consolidated financial statements as a whole, and in forming our opinion thereon, and we do not provide a separate opinion on these matters.

Key Audit Matters	Procedures Performed/Auditor's Response
Subsequent to the year end, the board of directors of the Company in their meeting held on 23 rd August 2021 have approved a proposal for disposal of its investment in Boutonniere Hospitality Private Limited (Associate Company).	Minutes of Meeting was reviewed where the sale of Investment in associate company was proposed by the Directors of the company.In addition, the copy of Board Resolution filed with SEBI was duly reviewed.
Contingent Liabilities	Obtained details of completed tax assessments and
In case of holding company, the contingent liabilities related to ongoinglitigations and claims with various tax authorities. The computation of contingent liability requires significant judgement by the company because of the in herent complexity in estimating future costs.	demands for the year ended March 31, 2021 from management. We involved our internal experts to challenge the management's underlying assumptions in estimating the tax provision and the possible outcome of the disputes.
Refer Note No 3.18.2 to the Financials statements	
Contingent Liabilities	Obtained Certificate from the principal debtor, which
In case of holding company, the contingent liabilities related to Corporate Guarantee issued by Company amounting to Rs. 5500 Lakhs. The computation of contingent liability requires significant judgement by the company because of the inherent complexity in estimating future costs.	shows that the principal security cover is sufficient to repay the obligation by the principal debtor.
Refer Note No 3.18.2 to the Financials statements	
Receivable from revenue authoritiesIn case of holding company As at March 31, 2021, current assets amounting to Rs. 69.66 lakhs which are pending from various statutory authorities.	We have involved our internal experts to review the nature of the amounts recoverable, the sustainability and the likelihood of recoverability.
Refer Note No 3.7 and 3.8 to the Financial Statements	



Information Other than the Financial Statements and Auditor's Report Thereon

The Holding Company's management and Board of Directors are responsible for the other information. The other information comprises the information included in the Holding Company's annual report, butdoes not include the financial statements and our auditors' report thereon.

Our opinion on the consolidated financial statements does not coverthe other information and we do not express any form of assuranceconclusion thereon.

In connection with our audit of the consolidated financial statements, our responsibility is to read the other information and, in doing so, consider whether the other information is materially inconsistent with the consolidated financial statements or our knowledge obtained in the audit or otherwise appears to be materially misstated. If, based on the work we have performed and based on the work done/ audit report of other auditors, we conclude that there is a material misstatement of this other information, we are required to report that fact. We have nothing to report in this regard.

Management's Responsibility for the Consolidated Financial Statements

The Holding Company's Board of Directors are responsible for the preparation and presentation of this Statement that give a true and fair view of the consolidated net profit/loss and other comprehensive income and other financial information of the Group, including its joint venture and associates in accordance with the applicable accounting standards prescribed under section 133 of the Act read with relevant rules issued thereunder and other accounting principles generally accepted in India and in compliance with Regulation 33 of the Listing Regulations. The respective Board of Directors of the companies included in the Group and of its joint venture are responsible for maintenance of adequate accounting records in accordance with the provisions of the Act for safeguarding of the assets of the Group and its joint venture and for preventing and detecting frauds and other irregularities; selection and application of appropriate accounting policies; making judgments and estimates that are reasonable and prudent; and the design, implementation and maintenance of adequate internal financial controls, that were operating effectively for ensuring accuracy and completeness of the accounting records, relevant to the preparation and presentation of the consolidated financial statement that give a true and fair view and are free from material misstatement, whether due to fraud or error, which have been used for the purpose of preparation of the Statement by the Directors of the Holding Company, as aforesaid.

In preparing the Statement, the respective Board of Directors of the companies included in the Group and of its jointventure are responsible for assessing the ability of the Group and of jointventure to continue as a going concern, disclosing, as applicable, matters related to going concern and using the going concern basis of accounting unless the respective Board of Directors either intends to liquidate the Group or to cease operations, or has no realistic alternative but to do so.

The respective Board of Directors of the companies included in the Group and of its associates and jointventureare responsible for overseeing the financial reporting process of each company.

Auditor's Responsibilities for the Audit of the Consolidated Financial Statement

Our objectives are to obtain reasonable assurance about whether the Statement as a whole is free from material misstatement, whether due to fraud or error, and to issue an auditor's report that includes our opinion. Reasonable assurance is a high level of assurance, but is not a guarantee that an audit conducted in accordance with SAs will always detect a material misstatement when it exists. Misstatements can arise from fraud or error and are considered material if, individually or in the aggregate, they could reasonably be expected to influence the economic decisions of users taken on the basis of these consolidated Financial Statement.

As part of an audit in accordance with SAs, we exercise professional judgment and maintain professional skepticism throughout the audit. We also:

Identify and assess the risks of material misstatement of the Statement, whether due to fraud or error, design
and perform audit procedures responsive to those risks, and obtain audit evidence that is sufficient and
appropriate to provide a basis for our opinion. The risk of not detecting a material misstatement resulting
from fraud is higher than for one resulting from error, as fraud may involve collusion, forgery, intentional
omissions, misrepresentations, or the override of internal control.



- Obtain an understanding of internal control relevant to the audit in order to design audit procedures that are appropriate in the circumstances. Under section 143(3) of the Act, we are also responsible for expressing our opinion on whether the Holding Company has adequate internal financial controls with reference to financial statements in place and operating effectiveness of such controls.
- Evaluate the appropriateness of accounting policies used and the reasonableness of accounting estimates and related disclosures made by the Board of Directors.
- Conclude on the appropriateness of the Board of Directors' use of the going concern basis of accounting and, based on the audit evidence obtained, whether a material uncertainty exists related to events or conditions that may cast significant doubt on the Group and joint venture's ability to continue as a going concern. If we conclude that a material uncertainty exists, we are required to draw attention in our auditor's report to the related disclosures in the Statement or, if such disclosures are inadequate, to modify our opinion. Our conclusions are based on the audit evidence obtained up to the date of our auditor's report. However, future events or conditions may cause the Group and joint venture to cease to continue as a going concern.
- Evaluate the overall presentation, structure and content of the Statement, including the disclosures, and whether the Statement represents the underlying transactions and events in a manner that achieves fair presentation.
- Obtain sufficient appropriate audit evidence regarding the financial information of the entities within the Group and jointventure to express an opinion on the Statement. We are responsible for the direction, supervision and performance of the audit of financial information of such entities included in the Statement of which we are the independent auditors. For the other entities included in the Statement, which have been audited by other auditors, such other auditors remain responsible for the direction, supervision and performance of the audits carried out by them. We remain solely responsible for our audit opinion.Our responsibilities in this regard are further described in the section titled "Other Matters"in this audit report.

We communicate with those charged with governance of the Holding Company regarding, among other matters, the planned scope and timing of the audit and significant audit findings, including any significant deficiencies in internal control that we identify during our audit.

We also provide those charged with governance with a statement that we have complied with relevant ethical requirements regarding independence, and to communicate with them all relationships and other matters that may reasonably be thought to bear on our independence, and where applicable, related safeguards.

Other Matter

- 1. We did not audit the annual financial statements/ financial information of 1 Associates including 4 Step down Subsidiary and 1 Associates in the accompanying Statement, whose financial information (before eliminating inter-company transactions and balances) reflects total revenues of Rs. 3537.01 Lakhs and total net Loss of Rs. 1403.59 Lakhs for the year ended on that date, as considered in the Statement. These annualfinancial statements/ financial information have been audited by other auditors, whose audit reports have been furnished to us by the management, and our opinion in so far as it relates to the amounts and disclosures included in respect of these subsidiaries and associates is based solely on the audit reports of such other auditors, and the procedures performed by us as stated in Auditor Responsibility statement above.
- 2. We did not audit the annual financial statements/ financial information of 1 Subsidiary in the accompanying Statement, whose financial information (before eliminating inter-company transactions and balances) reflects total asset of Rs. 10,371.19 Lakhs. total revenues of Rs. 2300.90 Lakhs and total net Loss of Rs. 2059.85 Lakhs for the year ended on that date, as considered in the Statement. These annual financialstatements/ financial information have been audited by other auditors, whose audit reports have been furnished to us by the management, and our opinion in so far as it relates to the amounts and disclosures included in respect of these subsidiaries is based solely on the audit reports of such other auditors, and the procedures performed by us as stated in Auditor Responsibility statement above.
- 3. The share of loss of 1 Associate which have not been reviewed/ audited by their auditors at 31 March 2021, has not been included in the consolidation as it has loss exceeds the carrying value of the Investment as on 31st March, 2021. These annual financial information have been furnished to us by the Group so far as it



relates to the amounts and disclosures included in respect of aforesaid associate, is based solely on such unreviewed /unaudited financial information. In our opinion, and according to the information and explanations given to us by the management, this financial information is not material to the Group. Our opinion is not modified in respect of this matter with respect to our reliance on the financial information certified by the Board of Directors.

4. The Statement also includes the annual financial information of one (1) joint operation, which have not been reviewed/ audited by their auditors as at 31 March 2021, total revenue of Rs. 0.36 Lakhs and Net loss of Rs. 0.13 Lakhs as considered in the Statement. This annual financial information have been furnished to us by the Group so far as it relates to the amounts and disclosures included in respect of aforesaid joint operation, is based solely on such unreviewed /unaudited financial information. In our opinion, and according to the information and explanations given to us by the management, this financial information is not material to the Group. Our opinion is not modified in respect of this matter with respect to our reliance on the financial information certified by the Board of Directors.

Our opinion on the consolidated financial statements, and ourreport on Other Legal and Regulatory Requirements below, isnot modified in respect of the above matters with respect to ourreliance on the work done and the reports of the other auditorsand the financial statements / financial information certified by the Management.

Report on Other Legal and Regulatory Requirements

- A. As required by Section 143(3) of the Act, based on our audit andon the consideration of reports of the other auditors on separatefinancial statements of such subsidiaries, step down subsidiaries, associates, and joint ventures as were audited yother auditors, as noted in the 'Other Matters' paragraph, wereport, to the extent applicable, that:
 - a. We have sought and obtained all the information and explanations which to the best of our knowledge and beliefwere necessary for the purposes of our audit of the aforesaidconsolidated financial statements.
 - b. In our opinion, proper books of account as required bylaw relating to preparation of the aforesaid consolidated financial statements have been kept so far as it appears from our examination of those books and the reports of the other auditors.
 - c. The consolidated balance sheet, the consolidated statement of profit and loss (including other comprehensive income), the consolidated statement of changes in equity and the consolidated statement of cash flows dealt with by this Report are in agreement with the relevant books of account maintained for the purpose of preparation of the consolidated financial statements.
 - d. In our opinion, the aforesaid consolidated financial statements comply with the Ind AS specified under section 133 of the Act.
 - e. On the basis of the written representations received from the directors of the Holding Company as on 31 March 2021 taken on record by the Board of Directors of the Holding Company and the reports of the statutory auditors of its subsidiary companies, associate companies and joint ventures incorporated in India, none of the directors of the Group companies, its associate companies and joint ventures incorporated in India is disqualified as on 31 March 2021 from being appointed as a director in terms of Section 164(2) of the Act.
 - f. With respect to the adequacy of the internal financial controls with reference to financial statements of the Holding Company, its subsidiary companies, associate companies and joint ventures and joint operations incorporated in India and the operating effectiveness of such controls, refer to our separate Report in "Annexure A".
- B. With respect to the other matters to be included in the Auditors'Report in accordance with Rule 11 of the Companies (Auditand Auditor's) Rules, 2014, in our opinion and to the best of ourinformation and according to the explanations given to us andbased on the consideration of the reports of the other auditors onseparate financial statements of the subsidiaries, associates andjoint ventures and joint operations, as noted in the 'Other Matters'paragraph:



- a. The consolidated financial statements disclose theimpact of pending litigations as at 31 March 2021 on the consolidated financial position of the Group, its associates and joint ventures. Refer Note 3.26.4 to the consolidated financial statements.
- b. The Company did not have any long-term contracts including derivative contracts for which there were any material foreseeable losses.
- c. There were no amounts which were required to be transferred to the Investor Education and Protection Fund by the Company.
- d. In our opinion and according to the information and explanations given to us and based on the reports of the statutory auditors of such subsidiary companies, associate companies and joint ventures and joint operations incorporated in India which were not audited by us, the remuneration paid during the current year by the subsidiary companies, associate companies and joint ventures to its directors is in accordance with the provisions of Section 197 of the Act.

For Shukla Gupta & Arora

Chartered Accountants

Firm Registration No.: 027335N

Rajnish Kumar Shukla

Partner

Membership No.: 510965 UDIN : 21510965AAAABT3214

Place: New Delhi

Date: 04th September, 2021



"Annexure A" to the Independent Auditor's Report on the Consolidated Financials Statement

(Referred to in paragraph 2(g) under 'Report on Other Legal and Regulatory Requirements' section of the Independent Auditor's Report of even date to the members of **Rollatainers Limited** on the consolidated financial statements as of and for the year ended March 31, 2021)

Independent Auditor's report on the Internal Financial Controls under Clause (i) of sub-section 3 of Section 143 of the Companies Act, 2013 ("the Act")

Opinion

We have audited the internal financial controls with reference to consolidated financial statements of Rollatainers Limited (hereinafter referred to as "the Holding Company") and such companies incorporated in India under the Companies Act, 2013 which are its subsidiary companies, its associates and its joint ventures, as of that date.

In our opinion, the Holding Company and such companies incorporated in India whichare its subsidiary companies, its associates and its joint ventures, have , in all material respects, adequate internal financial controls with reference to consolidated financial statements and such internal financial controls wereoperating effectively as at 31 March 2021, based on the internal financial controls with reference to consolidated financial statements criteria established by suchcompanies considering the essential components of such internal controls stated in the Guidance Note issued by the ICAI.

Management's Responsibility for Internal Financial Controls

The respective Company's management and the Board of Directors are responsiblefor establishing and maintaining internal financial controls with reference toconsolidated financial statements based on the criteria established by therespective company considering the essential components of internal control stated in the Guidance Note. These responsibilities include the design, implementation andmaintenance of adequate internal financial controls that were operating effectively for ensuring the orderly and efficient conduct of its business, including adherence to the respective company's policies, the safeguarding of its assets, the preventionand detection of frauds and errors, the accuracy and completeness of the accounting records, and the timely preparation of reliable financial information, as required under the Companies Act, 2013 (hereinafter referred to as "the Act").

Auditors' Responsibility

Our responsibility is to express an opinion on the internal financial controls with reference to consolidated financial statements based on our audit. We conducted our audit in accordance with the Guidance Note and the Standards on Auditing, prescribed under Section 143(10) of the Act, to the extent applicable to an audit of internal financial controls with reference to consolidated financial statements. Those Standards and the Guidance Note require that we comply with ethical requirements and plan and perform the audit to obtain reasonable assurance about whether adequate internal financial controls with reference to consolidated financial statements were established and maintained and if such controls operated effectively in all material respects.

Our audit involves performing procedures to obtain audit evidence about the adequacy of the internal financial controls system with reference to financial statements and their operating effectiveness. Our audit of internal financial controls with reference to financial statements included obtaining an understanding of internal financial controls with reference to financial statements, assessing the risk that a material weakness exists, and testing and evaluating the design and operating effectiveness of internal control based on the assessed risk. The procedures selected depend on the auditor's judgement, including the assessment of the risks of material misstatement of the financial statements, whether due to fraud or error.

We believe that the audit evidence we have obtained and the audit evidence obtained by the other auditors of the relevant subsidiary, associates and jointventure in terms of their reports referred to in the Other Matter paragraph below, is sufficient and appropriate to provide a basis for our audit opinion on the internal financial controls with reference to consolidated financial statements.

Meaning of Internal Financial Controls with reference to Financial Statements

A company's internal financial controls with reference to consolidated financial statements is a process designed to



provide reasonable assurance regarding thereliability of financial reporting and the preparation of financial statements forexternal purposes in accordance with generally accepted accounting principles. A company's internal financial controls with reference to consolidated financial statements includes those policies and procedures that

- i) pertain to the maintenance of records that, in reasonable detail, accurately and fairly reflect the transactions and dispositions of the assets of the company;
- ii) provide reasonable assurance that transactions are recorded as necessary to permit preparation of financial statements in accordance with generally accepted accounting principles, and that receipts and expenditures of the company are being made only in accordance with authorizations of management and directors of the company; and
- iii) provide reasonable assurance regarding prevention or timely detection of unauthorized acquisition, use, or disposition of the company's assets that could have a material effect on the financial statements.

Inherent Limitations of Internal Financial Controls with reference to Financial Statements

Because of the inherent limitations of internal financial controls with reference toconsolidated financial statements, including the possibility of collusion or impropermanagement override of controls, material misstatements due to error or fraud mayoccur and not be detected. Also, projections of any evaluation of the internal financialcontrols with reference to consolidated financial statements to future periods are subject to the risk that the internal financial controls with reference to consolidated financial statements may become inadequate because of changes in conditions, orthat the degree of compliance with the policies or procedures may deteriorate.

Other Matter

Our aforesaid report under Section 143(3)(i) of the Act on the adequacy and operating effectiveness of the internal financial controls with reference to consolidated financial statements in so far as it relates to subsidiary, associate and joint venture, which are companies incorporated in India, is based solely on the corresponding reports of the auditors of such companies incorporated in India.

Our opinion is not modified in respect of this matter.

For Shukla Gupta & Arora

Chartered Accountants

Firm Registration No.: 027335N

Rajnish Kumar Shukla

Partner

Membership No.: 510965 UDIN: 21510965AAAABT3214

Place: New Delhi

Date: 04th September, 2021



CONSOLIDATED BALANCE SHEET AS AT 31ST MARCH, 2021

(Rs. in Lakhs)

	PAR	RTICULARS	NOTE NO.	AS AT 31.03.2021	AS AT 31.03.2020
A	ASS	SETS			
1		n-Current Assets	2.1	C 004 27	12 000 01
	(a) (b)	Property, plant and equipment Right to use assets	3.1	6,894.27	13,809.91 4,219.79
	(c)	Capital work-in-progress	3.1	50.31	94.85
	(d)	Goodwill	3.1	_	1,954.16
	(e)	Other intangible assets	3.1	_	4,233.66
	(f)	<u>Financial assets</u> Investments	3.2	3,911.48	6,277.26
		Other financial assets	3.3	-	476.41
	(g) (h)	Deferred Tax Assets(net)	3.4	969.62	1,376.42
	(h)	Other non-current assets	3.5	110.92	331.62
		Sub total-Non-Current Assets		11,936.60	32,774.08
2	Cur	rent Assets			
		Inventories	3.6	1,607.25	2,189.45
	(b)	Financial assets Investments			
		Trade receivables	3.7	1,737.10	4,507.82
		Cash and cash equivalents	3.8	100.66	500.74
		Other current financial assets	3.9	9.43	558.77
	(c)	Current Tax Assets (Net) Other current assets	3.10 3.11	92.67 887.54	199.73
	(u)		5.11		2,016.40
		Sub total-Current assets		4,434.66	9,972.91
		TOTAL-ASSETS		16,371.27	42,746.98
(B)	_	JITY AND LIABILITIES			
	1 (a)	Equity Equity share capital	3.12	2,501.30	2,500.84
	(b)	Other equity	3.13	2,956.51	3,485.03
	(C)	Non Controling Interest	3.14	(752.27)	404.63
		Sub total-Equity		4,705.53	6,390.50
2		pilities			
3.3		n-Current Liabilities Financial liabilities			
	(a)	Borrowings	3.15	2,473.02	7,196.85
		Other financial liabilities	3.16	40.00	3,067.04
	(b)	Provisions	3.17	93.81	358.16
		Sub total-Non-Current Liabilities		2,606.83	10,622.05
	Cur	rent Liabilities			
	(a)	Financial liabilities			
		Borrowings	3.18	1775 02	9,187.25
		Trade payables Other financial liabilities	3.19 3.20	1775.03 6,901.53	5,413.52 9,022.19
	(b)	Other current liabilities	3.21	374.74	1,904.64
	(c)	Provisions	3.22	7.60	206.83
		Sub total-Current Liabilities		9,058.91	25,734.43

The Notes referred to above form integral part of Consolidated Financial Statements 1 to 3.38 As per our report of even date attached For Shukla Gupta & Arora Chartered Accountants Firm Registration No. 027335N For and on behalf of the Board

Sd/-(Rajnish Kumar Shukla) Partner (Membership No. 510965)
UDIN: 21510965AAAABT3214
Place: New Delhi
Dated: 04th Sep, 2021

Sd/-Sd/PYUSH GUPTA
Director
DIN: 03392865
Sd/ADITI JAIN
Company Secretary

Sd/- **AARTI JAIN** Director DIN: 00143244 Sd/-MANBAR RAWAT Chief Financial Officer



CONSOLIDATED STATEMENT OF PROFIT & LOSS FOR THE YEAR ENDED 31st MARCH, 2021

31.3.2020
14,228.84 244.18
14,473.02
7,210.95

(Rs. in Lakhs)

PARTICULARS	NOTES	As At 31.3.2021	AS AT 31.3.2020
I. Revenue			
Revenue from operations	3.23	5,837.91	14,228.84
– Other Income	3.24	1,035.73	244.18
II. Total Revenue		6,873.64	14,473.02
III. Expenses:			
Cost of Materials Consumed	3.25	3,031.06	7,210.95
Changes in inventories of finished goods,		(66.45)	100.10
work-in-progress and Stock-in-Trade	3.27	(66.45)	189.13
Employee benefit expense	3.27	1,514.26	2,842.41
Finance costs	3.27	1,038.77	687.14
Depreciation and Amortization	3.27	2,458.54	2,575.06
Other Expenses	3.27	1,831.48	3,258.90
Total Expenses		9,807.65	16,763.59
IV. Profit before tax (II-III)	3.28	(2,934.01)	(2,290.57)
V. Exceptional Items [Income/(Expense)]		2,489.14	0.55
VI. Profit before tax (IV + V)		(444.87)	(2,290.02)
VII. Tax expense:			
(1) Current tax		_	(8.81)
(2) Deferred tax		(406.80)	_
(3) Income tax/MAT reversal/provision		_	_
Total Tax Expenses		(406.80)	(8.81)
VIII. Profit/(Loss) from continuing operations (IV-V)		(851.67)	(2,298.83)
Share of Profit/Loss of Joint ventures and Associates (Net of Tax	es)	(88.09)	(29.71)
		(939.77)	(2,328.54)
X. Other Comprehensive Income (Net of Tax)			
Re-measurement gains (losses) on defined benefit plans	3.29	87.56	(3.34)
Foreign translation reserves through OCI	3.23	(0.41)	6.54
Other Comprehensive Income (Net of Tax)		87.15	3.21
X. Total Comprehensive Income (X+XI)		(852.62)	(2,325.33)
Lass Ministry Tutawat		224.00	
Less Miniority Interest		324.09 	281.57
		(528.52) 	(2,043.76)
XI. Earning per equity share:		,	
(1) Basic	3.30	(0.21)	(0.82)
(2) Diluted		(0.21)	(0.82)

Significant Accounting Policies & accompanying Notes forming part of Financial Statements 1 to 3.38 As per our report of even date attached For and on behalf of the Board For Shukla Gupta & Arora

Chartered Accountants

Firm Registration No. 027335N

(Rajnish Kumar Shukla) Partner (Membership No. 510965)

ÙDIN: 21510965AAAABT3214 Place: New Delhi Dated: 04th Sep, 2021

Sd/-**PYUSH GUPTA** Director DIN: 03392865 Sd/-**ADITI JAIN** Company Secretary

Sd/-**AARTI JAIN** Director DIN: 00143244 Sd/-**MANBAR RAWAT**



CONSOLIDATED CASH FLOW STATEMENT FOR THE YEAR ENDED 31st MARCH, 2021

(Rs. in Lakhs)

			(KS: III EUKIIS)
	PARTICULARS	For the Year Ended 31.3.2021	For the Year Ended 31.3.2020
Α	CASH FLOW FROM OPERATING ACTIVITIES:		
	Profit as per Profit & Loss Account (PBT)	(444.87)	(2,290.57)
	Exceptional items Profit (Loss) on Sale of Fixed Assets	58.84	41.60
	Provision for doubtful debts	19.45	-
	Gain on disposal of subsidiary	(3,173.80)	-
	Impairment of Fixed Assets Impairment of Investments	50.98 436.63	15.75
	perishable stock	5.32	_
	Provision for expected credit loss	129.45	(50.37)
	Misc. Income Depreciation/Amortisation and Impairment	(16.00) 2,458.54	(58.37) 2,575.06
	Financial Expenses	1,031.37	687.14
	Interest Cost on CCD	7.40	3.07
	Loss on sale of property, plant and equipment Gain on sale of Investment	22.83	(1.87)
	Excess Provision written Back	(49.85)	<u> </u>
	Balances written off/ provided for Balances written off/ provided for	-	(61.75)
	Gain on settlement/remesurement of lease laibilities	(635.69)	60.55 (8.36)
	Gain on settlement/remesurement of financial asset fair valuation	(64.89)	(615-6)
	Profit on sale of fixed assets Interest Income from financial assets	(3.33)	-
	Interest income from financial assets Interest income	(249.37) (14.73)	(151.43)
	Bad debts and advance written off	`33.37	(131.15)
	Provision for doubtful debts	57.54	_
		(340.83)	810.82
		(5.16.65)	
	Change in Current / Non Current Liabilities:	170 OF	260.00
	(Increase)/Decrease in Inventories (Increase)/Decrease in Trade Receivables	179.95 1,846.19	269.09 (111.30)
	(Increase)/Decrease in Other Non- Current Assets	(52.97)	(194.13)
	(Increase)/Decrease in Other Current Assets	(417.71)	2,435.19
	(Increase)/decrease in short term financial assets Decrease in long term financial assets	(31.01) 189.98	(13.27)
	Increase/(Decrease) in Trade Payable	(1,753.22)	475.32
	Increase/(Decrease) in Current Liabilities	161.06	41.96
	Increase/(Decrease) in Other Financial Liabilities Increase/(Decrease) in Provisions	305.26 (24.55)	(2,252.45) 46.76
	The case/(Decrease) in Trovisions		
		62.13	1,507.99
	Tax refund/ (paid)	39.21	(12.56)
	Cash flow before extraordinary items	101.34	1,495.43
	Net cash from operating activities	101.34	1,495.43
В	CASH FLOW FROM INVESTING ACTIVITIES		
	Addition to Fixed Assets	(66.93)	(260.53)
	Proceeds from return of capital advances Sale of Fixed assets	190.00 137.93	820.00 25.19
	Proceeds/(purchase) from maturity of bank deposits and other balances	157.95	25.19
	(having maturity of more than 3 month)	(3.92)	(83.90)
	Interest Received & Other income	14.73	54.77
	Net Cash from Investing activities	271.81	555.53
С	CASH FLOW FROM FINANCING ACTIVITIES		
	Interest on CCD	(7.40)	_
	Proceeds from issue of Convertible Debentures	200.00	1,577.60
	Proceeds from loan from Director Payment of lease liability	(690.98)	31.12 (1,233.06)
	Repayment of Borrowing	(10.67)	(2,426.05)
	Net Cash from financing activities	(509.05)	(2,050.39)
	Net cash flows during the year (A+R+C)	(135.91)	0.57
	Net cash flows during the year (A+B+C) Loss of control on Subsidiary	(135.91)	0.57
	Cash balance of subsidiary acquired during the year	` <u>´</u>	1.78
	Cash & cash equivalents (opening balance)	413.53	411.18
	Cash & cash equivalents (closing balance)	55.06	413.53

NOTES TO CASH FLOW STATEMENT

- The above statement has been prepared under indirect method except in case of dividend which has been considered on the basis of actual movement of cash with corresponding adjustments of assets and liabilities.
- Cash & Cash Equivalents include cash & bank balances only. (Except cash at bank held as margin money)

Previous year figures have been regrouped/ recast wherever considered necessary.

As per our report of even date attached **For Shukla Gupta & Arora** Chartered Accountants
Firm Registration No. 027335N

Sd/(Rajnish Kumar Shukla)
Partner
(Membership No. 510965)
UDIN : 21510965AAAABT3214
Place : New Delhi
Dated : 04th Sep, 2021

Sd/-PYUSH GUPTA Director DIN: 03392865 Sd/-ADITI JAIN Company Secretary

Sd/- **AARTI JAIN** Director DIN: 00143244 Sd/-MANBAR RAWAT Chief Financial Officer

For and on behalf of the Board



Notes to the Financial Statements

1. Company Overview

Rollatainers Limited (The Company) operates as an integrated packaging solution organization with business encompassing research, manufacturing and marketing Lined and mono Cartons and Packaging Machines. The company's equity shares are listed for trading on the National Stock Exchange of India Limited and Bombay Stock Exchange Limited.

2. Significant Accounting Policies

2.1 Statement of Compliance Basis of preparation of consolidated financial statements

The consolidated financial statements are prepared in accordance with Indian Accounting Standards ("Ind AS"), under the historical cost conversion on the accrual basis except for certain financial instruments which are measured at fair value, the provisions of the Companies Act, 2013 ("the Companies Act"), as applicable and guidelines issued by the Securities and Exchange Board of India ("SEBI"). The Ind AS are prescribed under Section 133 of the Act read with Rule 3 of the Companies (Indian Accounting Standards) Rules, 2015 and Companies (Indian Accounting Standards) Amendment Rules, 2016.

Accounting policies have been applied consistently to all periods presented in these financial statements.

The Consolidated financial statements comprises of R T Packaging Limited, Boutonniere Hospitality Private Limited and its subsidiary and associates being the entities that it controls. Boutonniere Hospitality was a subsidiary company upto 31st March-2021, thereafter the status has been changed from subsidiary to associate company from 31st March-2021. Controls are assessed in accordance with the requirement of Ind AS 110 - Consolidated Financial Statements.

The Consolidated Financial Statement are presented in Indian Rupees and all values are rounded to the nearest Rupees lacs, except when otherwise indicated.

2.2 Use of estimates

The preparation of the consolidated financial statements in conformity with the recognition and measurement principles of IND AS requires management to make estimates, judgments and assumptions. These estimates, judgments and assumptions affect the application of accounting policies and the reported amounts of assets and liabilities, the disclosures of contingent assets and liabilities at the date of the financial statements and reported amounts of revenues and expenses during the period. Appropriate changes in estimates are made as management becomes aware of changes in circumstances surrounding the estimates. Changes in estimates are reflected in the financial statements in the period in which changes are made and, if material, their effects are disclosed in the notes to the financial statements.

2.3.1 Useful lives of property, plant and equipment & Capital Work in progress

Company reviews the life of property plant and equipment at the end of each reporting period and more frequently. This re-assessment may result in change in depreciation expense in future periods.

2.3.2 Valuation of deferred tax assets / liabilities

The company reviews the carrying amount of deferred tax assets/ Liabilities at the end of each reporting period.

2.3.3 Provisions and contingent liabilities

A provision is recognized when the company has a present obligation as a result of past event and it is probable than an outflow of resources will be required to settle the obligation, in respect of which a reliable estimate can be made. Provisions (excluding retirement benefits and compensated absences) are not discounted to its present value and are determined based on best estimate required to settle the obligation at the balance sheet date. These are reviewed at each balance sheet date adjusted to reflect the current best estimates. Contingent liabilities are not recognized in the financial statements. A contingent asset is neither recognized nor disclosed in the financial statements. However, the detail of existing contingencies as on 31st March, 2021 is provided Note no. 3.27.2.



2.4 Principles of Consolidation and Equity Accounting

Consolidated financial statements are the financial statements of the group in which assets, liabilities, equity, income, expenses and cash flows of the parent and its subsidiaries are presented as those of a single economic entity.

(i) Subsidiaries

Subsidiaries are all entities (including structured entities) over which the group has control. The group controls the entity when the group is exposed to, or has rights to, variable returns from its involvement with the entity and has the ability to affect those returns through its power to direct the relevant activities of the entity. Subsidiaries are fully consolidated from the date on which control is transferred to the group. They are deconsolidated from the date, the control seizes.

The group combines the financial statements of the parent and its subsidiaries line by line, adding together like items of assets, liabilities, equity, income and expenses. Inter-company transactions, balances and unrealized gains all transactions between group companies are eliminated. Unrealized losses are also eliminated unless the transaction provides evidence of impairment of the transferred assets. Accounting policies of subsidiaries have been changed wherever considered necessary to ensure consistency with the policies adopted by the group.

Non-controlling interest in the results and equity of subsidiaries are shown separately in the consolidated statement of the profit and loss, consolidated statement of changes in equity and balance sheet respectively.

(ii) Associates

Associates are all entities over which the group has significant influence but does not have control or joint control. This is generally a case where the group holds between 20%-50% of the voting rights. Investments in associates are accounted for using the equity method of accounting after initially being recognized at cost.

(iii) Joint Ventures

Interest in Joint ventures are accounted for using the equity method, after initially being recognized at cost in the consolidated balance sheet.

(iv) Equity Method

Under the equity method of accounting, the investments are initially recognized at cost and adjusted thereafter to recognize the group's share of the post-acquisition profits or losses of the investee in profit and loss, and the Group's share of other comprehensive income of the investee in other comprehensive income. Dividends received or receivable from associates and joint ventures are recognized as a reduction in the carrying amount of the investment.

When the Group's share of losses in equity-accounted investments equals or exceeds its interest in the entity, including any other unsecured long term receivables, the Group does not recognize further losses, unless it has incurred obligations or made payments on behalf of the other entity.

Unrealized gains on transactions between the Group and its associates and joint ventures are eliminated to the extent of the Group's interest in these entities. Unrealized losses are also eliminated unless the transaction provides evidence of an impairment of the asset transferred.

The carrying amount of equity accounted investments are tested for impairment.

(v) Changes in ownership interests

The Group treats transactions with non-controlling interests which does not result in loss of control as transaction with equity owners of the group. A change in ownership interest results in an adjustment between the carrying amounts of the controlling and non-controlling interests to reflect their relative interests in the subsidiary. Any difference between the amount of adjustment to non-controlling interests and any consideration paid or received is recognized within equity.



When the Group ceases to consolidate or equity account for an investment because of loss of control, joint control or significant influence, any retained interest in the entity is re-measured to its fair value with the change in carrying amount recognized in profit or loss.

The fair value becomes the initial carrying amount for the purposes of subsequent accounting for the retained interest as an associate, joint venture or financial asset. In addition, any amounts previously recognized in other comprehensive income in respect of that entity are accounted for as if the Group had directly disposed of related assets or liabilities.

If the ownership interest in a joint venture or an associate is reduced but joint control or significant influence is retained, only a proportionate share of the amounts previously recognized in other comprehensive income are reclassified to profit or loss where appropriate.

2.5 Foreign currency translations

(i) Functional and Presentation Currency

The Group's consolidated financial statements are presented in INR, which is also the parent company's functional currency. For each entity, the Group determines the functional currency and items included in the financial statements of each entity are measured using that functional currency.

(ii) Transactions and balances

Foreign currency transactions are translated into the functional currency using the exchange rates at the dates of the transactions. Foreign exchange gains and losses resulting from settlement of such transactions and from the translation of monetary assets and liabilities denominated in foreign currencies at year end exchange rates are generally recognized in profit or loss. A monetary item for which settlement is neither planned nor likely to occur in the foreseeable future is considered as part of the entity's net investment in that foreign operation.

Foreign exchange differences regarded as adjustment to borrowing cost are presented within finance cost. All other foreign exchange gains and losses are presented in the statement of profit and loss on a net basis within other gains/losses.

Non-monetary assets and liabilities denominated in foreign currency and measured at historical cost are translated at the exchange rate prevalent at the date of transaction.

(iii) Group Companies

For the purpose of presenting consolidated financial statements, the assets and liabilities of the Company's foreign operations that have a functional currency other than Indian rupees are translated into Indian rupees using exchange rates prevailing at the reporting date. Income and expense items are translated at the average exchange rates for the period. Exchange differences arising, if any, are recognized in other comprehensive income and held in foreign currency translation reserve (FCTR), a component of equity, except to the extent that the translation difference is allocated to non-controlling interest.

2.6 Revenue Recognition

Revenue is measured at the fair value of the consideration received or receivables. Amounts disclosed as revenue are exclusive of excise duty/GST and net of returns, trade allowances, rebates, discounts, and value added taxes.

The Company recognises revenue when the amount of revenue can be reliably measured, it is probable that future economic benefits will flow to the Company and specific criteria have been met for each of the Company's activities as described below.

Sale of goods

Sales are recognised when substantial risk and rewards of ownership are transferred to customer as per the terms of the contract, there is no continuing managerial involvement with the goods. The Group retains no effective control of the goods transferred to a degree usually associated with ownership and no significant uncertainty exists regarding the amount of the consideration that will be derived from the sale of goods., in



case of domestic customer, sales take place when goods are dispatched or delivery is handed over to transporter, in case of export customers, sales takes place when goods are shipped on board based on bill of lading.

Revenue from Services

Revenue from services is recognised in the accounting period in which the services are rendered.

Other operating revenue - Export incentives

 Revenue in respect of export incentives is recognised when such incentives accrue upon export of goods.

2.7 Employee benefits

Long - Term Employee Benefits

The liability for gratuity, leave encashment, pension, superannuation and other benefits is determined using Projected Unit Credit [PUC] Method and is accounted for on the basis of actuarial valuation in Accordance with IND AS - 19. The Group recognizes the net obligation of a defined benefit plan in its balance sheet as an asset or liability. Actuarial Gains and losses through re-measurements of the net defined benefit liability/(asset) are recognized in other comprehensive income. The current servicecost is included in the employee benefit expense in the statement of profit & loss account. The interest cost calculated by applying the discount rate to the net balance of defined benefit obligation, is included in the finance cost in the statement of profit & loss account.

Short-Term Employee Benefits

Short - term employee benefits include performance incentive, salaries & wages, bonus and leave travel allowance. The undiscounted amount of short-term employee benefits expected to be paid in exchange for the services rendered by employees are recognized during the year when the employees render the services.

2.8 Borrowing costs

Borrowing costs consist of interest and other costs that an entity incurs in connection with the borrowing of funds. Borrowing cost also includes exchange differences to the extent regarded as an adjustment to the interest costs. Borrowing costs directly attributable to the acquisition, construction or production of an asset that necessarily takes a substantial period of time to get ready for its intended use are capitalized as part of the cost of the asset.

Processing fee paid for borrowings is amortized over the term of long term loan through statement of profit & loss. All other borrowing costs are expensed in the period in which they occur.

Preference Shares are separated into equity and liability components based on the terms of the issue / contract. Interest on liability component of preference shares is determined using amortized cost method and is charged to the statement of profit & loss.

2.9 Depreciation & Amortization

The group depreciates property, plant and equipment over their estimated useful lives using the straight-line method. Depreciation methods, useful lives and residual values are reviewed at each reporting period. Depreciation on additions/deductions to property, plant and equipment is provided on pro-rata basis from the date of actual installation or up to the date of such sale or disposal, as the case may be.

Leasehold assets are amortized equally over the period of their lease.

2.10 Impairment of Assets

i) Financial assets (other than at fair value)

The group assesses at each balance sheet date whether a financial asset or a group of financial assets is impaired. Ind AS 109 requires expected credit losses to be measured through a loss allowance. The

group recognizes lifetime expected losses for all contract assets and/or all trade receivables that do not constitute a financing transaction.

ii) Non-financial assets

a) Property, Plant & equipment and Intangible Assets

Property, plant and equipment and intangible assets with finite life are evaluated for recoverability whenever there is an indication that their carrying amounts may not be recoverable. If any such indication exists, the recoverable amount (i.e. higher of the fair value less cost to sell and the value-in-use) is determined on an individual asset basis unless the asset does not generate cash flows that are largely independent of those from other assets. In such cases, the recoverable amount is determined for the cash generating unit (CGU) to which the asset belongs. If the recoverable amount of an asset (or CGU) is estimated to be less than its carrying amount, the carrying amount of the asset (or CGU) is reduced to its recoverable amount. An impairment loss is recognized in the statement of profit or loss.

b) Investment in subsidiaries

Investments in subsidiaries are valued at Cost less impairment (In conformity with IND AS 110).

c) Investment in associates / Joint Ventures

Investment held by the company in associates / joint ventures have been valued at Fair Value through Other Comprehensive Income [FVTOCI] (In conformity with IND AS 110).

d) Investment - Others

Current Investments

Quoted financial assets have been classified as FVTOCI and unquoted financial assets have been classified as Fair Value through Profit & Loss [FVTPL].

Non-Current Investments

Quoted long term investments have been classified as FVTOCI and unquoted long term investments are have been classified as FVTPL.

2.11 Non-Current Assets held for sale/ Discontinued Operations

The Group classifies non-current assets and disposal groups as held for sale, if their carrying amounts is likely to be recovered principally through a sale rather than through continuing use and there is a commitment from the management to sale the above assets within one year from the date of classification. The asset is regarded as held for sale only when the assets or disposal group is available for immediate sale in its present condition, subject only to the terms that are usual and customary for salesand its sale is highly probable and also it will genuinely be sold, not abandoned.

Non-current assets held for sale to owners and disposal groups are measured at lower of their carrying amount and the fair value less cost to sell. Assets and liabilities classified as held for sale are presented separately in the balance sheet. Property, plant and equipment and intangible assets held for sale, once classified as held for sale are not further depreciated or amortized. Discontinued operations are excluded from the results of continuing operations and are presented as a single amount as profit or loss after tax from discontinued operations in the statement of profit and loss.

2.12 Income taxes

Income tax expense comprises current and deferred income tax. Income tax expense is recognized in net profit in the statement of profit and loss except to the extent that it relates to items recognized directly in equity, in which case it is recognized in other comprehensive income.

Deferred income tax assets and liabilities are recognized for all temporary differences arising between the tax bases of assets and liabilities and their carrying amounts in the financial statements. Deferred tax assets are reviewed at each reporting date and are reduced to the extent that it is no longer probable that the related tax benefit will be realized.



The group offsets current tax assets and current tax liabilities, where it has a legally enforceable right to set off the recognized amounts and where it intends either to settle on a net basis, or to realize the asset and settle the liability simultaneously.

Minimum Alternative Tax [MAT] paid in accordance with the tax laws, which gives rise to future economic benefits in the form of adjustment of future income tax liability, is considered as an asset if there is convincing evidence that the Group will pay normal income tax in future periods. Accordingly, MAT is recognized as an asset in the balance sheet when it is probable that future economic benefits associated with it flow to the Group and the asset can be measured reliably.

2.13 Property, plant and equipment

Property, plant and equipment are stated at cost, less accumulated depreciation /amortization and impairment, if any. Costs directly attributable to acquisition are capitalized until the property, plant and equipment are ready for use, as intended by management. The cost of property, plant & equipment also includes initial estimates of dismantling cost and restoring the site to its original position, on which the site is located.

2.14 Financial instruments

The group recognizes financial assets and financial liabilities when it becomes a party to the contractual provisions of the instrument. All financial assets (Except Net Investments) and financial liabilities (Except Borrowings) are recognized at fair value on initial recognition, except for trade receivables and security deposits, which are initially measured at transaction price. Transaction costs that are directly attributable to the acquisition or issue of financial assets and financial liabilities that are not at fair value through profit or loss are added to the fair value on initial recognition.

Financial liabilities are subsequently carried at amortized cost using the effective interest method, except for contingent consideration recognized in a business combination, which is subsequently measured at fair value through profit and loss.

For trade and other payables maturing within one year from the balance sheet date, the carrying amounts are approximately at fair value due to the short maturity of these instruments.

Trade receivables, loans and advances which also includes balances from group entities are subject to confirmation and reconciliation.

Fair value of investments have not been considered in the books of account.

De-recognition of financial instruments

The group de-recognizes a financial asset when the contractual rights to the cash flows from the financial asset expire or it transfers the financial asset and the transfer qualifies for de-recognition under IND AS 109. A financial liability (or a part of a financial liability) is de-recognized from the group's balance sheet when the obligation specified in the contract is discharged or cancelled or expires.

2.15 Borrowings

Borrowings are initially measured at fair value, net of transaction costs incurred. Borrowings are subsequently measured at amortized cost. Any difference between the proceeds (net of transaction costs) and the redemption amount is recognized in profit or loss over the period of the borrowings using the effective interest method.

2.16 Investments

a) Investment in subsidiaries

Investment Investments in subsidiaries are valued at Cost less impairment (In conformity with IND AS 110).

b) Investment in associates / Joint Ventures

Investment held by the group in associates / joint ventures have been valued at Fair Value through Other Comprehensive Income [FVTOCI].



c) Investment - Others

Current Investments

Quoted financial assets have been classified as FVTOCI and unquoted financial assets have been classified as Fair Value through Profit & Loss [FVTPL].

Non-Current Investments

Quoted long term investments have been classified as FVTOCI and unquoted long term investments are have been classified as FVTPL.

2.17 Provisions

A provision is recognized if, as a result of a past event, the group has a present legal or constructive obligation that is reasonably estimable, and it is probable that an outflow of economic benefits will be required to settle the obligation. Provisions are determined by discounting the expected future cash flows at a pre-tax rate that reflects current market assessments of the time value of money and the risks specific to the liability.

2.18 Inventories

- Raw Materials, Goods under process and Finished goods are valued at cost (Net of provision for diminution) or *Net Realizable value, whichever is lower.
- Waste and Scrap is valued at Net Realizable Value.
- Cost of inventories of Raw Materials and stores and Spares is ascertained on FIFO basis.
- Cost of goods under process comprise of cost of materials and proportionate production overhead. Cost
 of material for this purpose is ascertained on FIFO basis.
- Provision for obsolescence in inventories is made, whenever required.

*Net Realizable Value is the estimated selling price in the ordinary course of business less any applicable selling expenses.

2.19 Earnings per equity share

Basic earnings per equityshare is computed by dividing the net profit attributable to the equity holders of the Group by the weighted average number of equityshares outstanding during the period. Diluted earnings per equity share is computed by dividing the net profit attributable to the equity holders of the Group by the weighted average number of equity shares considered for deriving basic earnings per equity share and also the weighted average number of equity shares that could have been issued upon conversion of all dilutive potential equityshares. The dilutive potential equity shares are adjusted for the proceeds receivable had the equity shares been actually issued at fair value (i.e. the average market value of the outstanding equity shares). The number of equity shares and potentially dilutive equity shares are adjusted retrospectively for all periods presented for any share splits and bonus shares issues including for changes effected prior to the approval of the financial statements by the Board of Directors.

2.20 Dividends

Final dividends on shares are recorded as a liability on the date of approval by the shareholders and interim dividends are recorded as a liability on the date of declaration by the company's board of directors.

2.21 Leases

Leases under which the Group assumes substantially all the risks and rewards of ownership are classified as finance leases. When acquired, such assets are capitalized at fair value or present value of the minimum lease payments at the inception of the lease, whichever is lower.

Lease payments under operating leases are recognized as an expense on a straight line basis in net profit in the Statement of Profit and Loss over the lease term.



2.22 Offsetting financial instruments

Financial assets and liabilities are offset and the net amount is reported in the balance sheet where there is a legally enforceable right to offset the recognised amounts and there is an intention to settle on a net basis or realise the asset and settle the liability simultaneously.

2.23 Fair Value Measurement

Fair value is the price that would be received to sell an asset or paid to transfer a liability in an orderly transaction between market participants at the measurement date. The fair value measurement is based on the presumption that the transaction to sell the asset or transfer the liability takes place either:

In the principal market for the asset or liability, or in the absence of a principal market, in the most advantageous market for the asset or liability.

The principal or the most advantageous market must be accessible by the Group.

The fair value of an asset or a liability is measured using the assumptions that market participants would use when pricing the asset or liability, assuming that market participants act in their economic best interest.

A fair value measurement of a non-financial asset takes into account a market participant's ability to generate economic benefits by using the asset in its highest and best use or by selling it to another market participant that would use the asset in its highest and best use.

The Group uses valuation techniques that are appropriate in the circumstances and for which sufficient data are available to measure fair value, maximizing the use of relevant observable inputs and minimizing the use of unobservable inputs.

All assets and liabilities for which fair value is measured or disclosed in the Consolidated financial statements are categorized within the fair value hierarchy, described as follows, based on the lowest level input that is significant to the fair value measurement as a whole:

Level 1 — Quoted (unadjusted) market prices in active markets for identical assets or liabilities

Level 2 — Valuation techniques for which the lowest level input that is significant to the fair value measurement is directly or indirectly observable

Level 3 — Valuation techniques for which the lowest level input that is significant to the fair value measurement is Unobservable

For assets and liabilities that are recognized in the Consolidated financial statements on a recurring basis, the Group determines whether transfers have occurred between levels in the hierarchy by re-assessing categorization (based on the lowest level input that is significant to the fair value measurement as a whole) at the end of each reporting period or each case.

For the purpose of fair value disclosures, the Group has determined classes of assets and liabilities on the basis of the nature, characteristics and risks of the asset or liability and the level of the fair value hierarchy as explained above.

This note summarizes accounting policy for fair value. Other fair value related disclosures are given in the relevant notes.

- * Disclosures for valuation methods, significant estimates and assumptions
- * Quantitative disclosures of fair value measurement hierarchy
- * Investment in unquoted equity shares
- * Financial instruments

2.24 Current versus non-current classification

All assets and liabilities have been classified as current or non-current as per company's normal operating cycle and other criteria set out in the Schedule III to the Act.

2.25 Foreign currency translation

Foreign currency translations are translated into the functional currency using the exchange rates at the dates of the transitions. Foreign exchange gains and losses resulting from the settlement of such transactions and from the translation of monetary assets and liabilities denominated in foreign currencies at year end exchange rates are generally recognized in profit or loss.



Statement of Changes in Equity for the year ended 31st March, 2021

A. Equity Share Capital										(Rs. in Lakhs)
As at 31.03.2021 25.01.30.000 (Previous Year 25.01.30.000 fully paid-up of Bs. 1/-	Capital Of fully paid-up		per value) Fourity Shares fully paid-up of Rs. 1/- Per Value	Shares fully p	aid-up of Bs.	1/- Per Value				2501.30
As at 31.03.2020 25,01,30,000 (Previous Year 25,01,30,000 fully paid-up of	00 fully paid-up		per value)) Equity Shares, fully paid-up of Rs. 1/- Per Value	Shares, fully	paid-up of R	s. 1/- Per Value				2501.30
B. Other Equity										(Rs. in Lakhs)
			Reserves and Surplus	d Surplus			Remeasurement		4000	
Particulars	Capital Redumption Reserve	Capital Reserve	Capital Reserve due to Consolidation	Securities Premium Reserve	General Reserve	Retained Earnings	of Employees benefits	FCTR	Equity instruments through OCI	Total
As at 01.04.2020	210.00	119.69	2,478.98	9,149.35	1,710.69	(11,831.64)	(3.34)	127.50	1,523.79	3,485.03
Deconsole of subsidaries	ı	I	ı	ı	I	1	I	ı	ı	1
Profit/(Loss) for the year	ı	ı	ı	ı	I	(615.68)	87.56	(0.41)	1	(528.52)
As at 31.03.2021	210.00	119.69	2,478.98	9,149.35	1,710.69	(12,447.31)	84.22	127.10	1,523.79	2,956.51
			Reserves and Surplus	d Surplus						(2)
Particulars	Capital Redumption Reserve	Capital Reserve	Capital Reserve an due to Consolidation	Securities Premium Reserve	General Reserve	Retained Earnings	Remeasurement of Employees benefits	FCTR	Equity Instruments through OCI	Total
As at 01.04.2019	210.00	119.69	249.99	9,149.35	1,710.69	(9,784.68)	ı	120.96	1,523.79	3,299.79
Additions during the year	ı	I	2,228.99	I	-	1	I	I	1	2,228.99
Profit/(Loss) for the year	1	1	1	ı	-	(2,046.97)	(3.34)	6.54	1	(2,043.76)
As at 31.03.2020	210.00	119.69	2,478.98	9,149.35	1,710.69	(11,831.65)	(3.34)	127.50	1,523.79	3,485.02
As per our report of even date attached For Shukla Gupta & Arora Chartered Accountants Firm Registration No. 027335N	ttached					F	For and on behalf of the Board	of the Boa	<u>r</u>	
Sd/- (Rajnish Kumar Shukla)					PY	Sd/- PYUSH GUPTA		A	Sd/- AARTI JAIN	
Partner (Membership No. 510965) UDIN : 21510965AAAABT3214 Place : New Delhi Dated : 04th Sept, 2021					DIN Al	Director DIN: 03392865 Sd/- ADITI JAIN Company Secretary		DIN MAN Chief	Director DIN: 00143244 Sd/- MANBAR RAWAT Chief Financial Officer	



in Lakhs)
(Rs. i

Note No: 3.1 FIXED ASSETS	D ASSETS											(Rs. ii	(Rs. in Lakhs)
Particulars	Land- Leasehold	Land- Freehold	Building	Plant and Equipment	Fumitures & Fixtures	Vehicles	Office Equipment	Goodwill	Data Processing Units	Computer Software	Capital Work in Progress	Right to use Assets	Total
Gross Block													
As at 01.04.2020 (A)	9,377.71	1,683.59	1,524.72	12,616.67	408.50	30.53	491.23	4,184.77	285.97	94.85	354.19	5,460.03	36,512.76
Additions	ı	I	39.14	13.49	2.88	ı	9.85	I	1.61	ı	I	752.26	819.19
Dismentling Cost	I	I	I	I	I	ı	I	I	I	I	I	I	ı
Deductions	(9,377.71)	(9,377.71) (1,580.68)	34.32	(1,799.13)	(346.76)	(0.91)	(441.72)	(1,954.16)	(278.68)	(44.54)	(354.19)	(6,212.29)	(6,212.29) (22,356.45)
As at 01.04.2021 (B)	1	102.91	1,598.18	10,831.03	64.61	29.61	59.33	2,230.61	8.91	50.31	I	I	14,975.52
Depreciation													
As at 01.04.2020 (C)	2.52	1,258.42	212.56	7,300.90	231.71	19.90	415.01	892.24	270.81	ı	340.32	1,240.24	12,184.64
Additions	I	I	152.68	620.19	19.05	0.31	18.69	432.68	4.55	I	4.18	1,176.24	2,458.54
Adjustments	1	(1,258.42)	239.94	(2,959.32)	(190.51)	6.43	(379.14)	902.69	(266.90)	I	(344.50)	(2,416.48)	(6,631.30)
As at 31.03.2021 (D)	2.52	ı	605.17	4,991.77	60.23	26.64	54.57	2,230.61	8.46	I	I	I	7,979.97
Impairment													
As at 01.04.2020 (E)	15.75	I	ı	I	I	1	1	I	1	I	1	1	15.75
Additions	ı	ı	5.87	54.34	5.66	1.01	4.94	ı	0.17	I	1	I	00.69
Adjustments	18.27	I	(5.87)	(3.68)	(5.66)	I	(3.12)	I	(0.17)	I	I	I	(33.78)
As at 31.03.2021 (F)	(2.52)	1	1	20.66	I	1.01	1.82	1	I	I	I	1	50.98
Net Block													
As at 31.03.2021 (B-D)	I	102.91	993.01	5,788.60	4.39	1.97	2.95	ı	0.45	50.31	I	I	6,944.58
As at 01.04.2020 (A-C)	9,359.43	425.17	1,312.16	5,315.77	176.78	10.62	76.21	3,292.53	15.17	94.85	13.87	4,219.79	24,312.37

During the year period Rollatainers Ltd. carried out assessment of fixed assets and impaired plant and equipment, vehicle and office equipment.

As per our report of even date attached

For Shukla Gupta & Arora Chartered Accountants Firm Registration No. 027335N

(Rajnish Kumar Shukla) Partner

(Membership No. 510965)

UDIN: 21510965AAAABT3214 Place: New Delhi Dated: 04th Sept, 2021

For and on behalf of the Board

Sd/-**PYUSH GUPTA** Director DIN: 03392865

Sd/-**AARTI JAIN** Director DIN: 00143244

Sd/-**ADITI JAIN** Company Secretary

Sd/-MANBAR RAWAT Chief Financial Officer



NON-CURRENT FINANCIAL ASSETS

Note No: 3.2	INVESTMENTS	(Rs. in Lakhs)
--------------	-------------	----------------

Particulars	As at 31.03.2021	As at 31.03.2020
Investment in Joint Venture		
10,00,000 Equity Shares (10,00,000 in FY 2019-20)		
of Rs 10/- each in Rollatainers Toyo Machines Pvt Ltd	24.33	24.33
Investment In Associates	3,887.22	1,070.34
Nil Equity Shares(PY 50000) in Welgrow hotels concepts pvt ltd. of 10 each 20,00,000 Equity Shares (PY 20,00,000)	_	1,070.34
of Rs 10/- each in Boutonniere Hospitality Pvt Ltd*	3,887.22	-
43,66,310 Equity Shares @Rs.10 each in Oliver Engineering Pvt. Ltd.**	436.63	-
Less: Provision for Impairment	(436.63)	-
Balance	_	_
In Equity shares (Quoted) (At FVTPL)		345.99
Nil Equity shares (PY 53850) @10 in Adbhut Infrastructure Limited	_	90.84
Nil Equity shares (PY 3155) @2 in Amtek India Limited [formerly Castex Tech	Limited] -	0.01
Nil Equity shares (PY 500000) @1 in IFSL Limited	_	113.00
Nil Equity shares (PY 6198277) @1 in MVL Limited	_	11.78
Nil Equity shares (PY 517500) @1 in REI Agro Limited	_	129.45
Nil Equity shares (PY 234000) @10 in SRS Limited Nil Equity shares (PY 93800) @1 in Virtual Global Education Limited	_	0.44 0.16
Nil Equity shares (PY 2477) @10 in Zee Learn Limited	_	0.30
In Equity shares (Unquoted) (At cost)	_	2,507.96
Nil Equity shares (PY 1000000) @10 in Amezen Technologies Private Limited	_	100.00
Nil Equity shares (PY 4000) @10 in Atambhu Buildwell Private Limited	_	20.00
Nil Equity shares (PY 1346940) @10 in Live Star Marketing Private Limited	_	968.45
Nil Equity shares (PY 126380) @10 in Vishwas Marketing	_	126.38
Nil Equity shares (PY 43000) @10 in Agni Securities Private Limited	_	43.00
Nil Equity shares (PY 282487) @10 in VNG Impex Private Limited Nil Equity shares (PY 40000) @10 in Adonis Buildcon Private Limited	_	281.66
Nil Equity shares (PY 500000) @10 in Sonali Buildcon Private Limited	_	31.00 500.00
Nil Equity shares (PY 8400) @10 in Amtek Defence Technologies Limited	_	0.84
Equity Shares (PY 43,66,310) @Rs.10 each in Oliver Engineering Pvt. Ltd.	_	436.63
In Preference shares (Unquoted) (At FVTAC)	_	2,328.69
Nil Equity shares (PY 92000) @100 in Aakriti Buildprop Private Limited	_	313.69
Nil Equity shares (PY 33500) @100 in Next Generation Advisory Private Limite	d –	114.22
Nil Equity shares (PY 124135) @100 in Siyona Advisory Service Private Limite		423.26
Nil Equity shares (PY 57508) @10 in Solution with style Consultants Private Li	mited –	61.37
Nil Equity shares (PY 7500000) @10 in Garima Buildprop Private Limited	_	690.46
Nil Equity shares (PY 10000) @100 in Birbal Advisor Private Limited	_	34.10 662.36
Nil Equity shares (PY 198845) @10 in Independent Infra Projects Pvt. Ltd. Nil Equity shares (PY 52000) @10 in Prolific Constructions Private Limited	_	17.73
Nil Equity shares (PY 18631) @100 in Pert Developers Private Limited	_	6.03
Nil Equity shares (PY 12800) @100 in Excel Hosiery Private Limited	_	5.46
Tatal	2044 55	6 277 24
Total	3,911.55	6,277.31

* During the year ended 31.03.2021, on 31.03.2021 the CCDs issued by the subsidiary company Boutonniere Hospitality Private Limited have been converted into equity shares of the Company and accordingly Boutonniere Hospitality Private Limited has become an associate of the Company. Conversion of CCDs was done as per the terms of issuance based on the fair valuation done by the SEBI registered merchant banker.

**Oliver Engineering Pvt. Ltd. has become Assocate w.e.f 1.10.2020.

Note No: 3.3 OTHER FINANCIAL ASSETS

(Rs. in Lakhs)

Particulars	As at 31.03.2021	As at 31.03.2020
- Security Deposits	_	466.97
- Fixed deposits	-	9.43
Total		476.41
Note No: 3.4 DEFERRED TAX ASSETS		(Rs. in Lakhs)
Particulars	As at 31.03.2021	As at 31.03.2020
On account of carry forward losses/amortisation of expenses	969.62	1,376.42
Total Deferred Tax (Assets)/Liabilities	969.62	1,376.42

Deferred Tax Assets and Deferred Tax Liabilities have been offset wherever the company has legally enforceable right to set off Deferred tax assets against Deferred tax liabilities and wherever the deferred tax assets and deferred tax liabilities relate to income taxes levied by the same taxation authority.

Note No: 3.5 OTHER NON-CURRENT ASSETS

(Rs. in Lakhs)

Particulars	As at 31.03.2021	As at 31.03.2020
(i) Loans & Advances		
Unsecured Considered Good		
- Security Deposits	9.82	6.40
- Capital advances	_	1.28
- Prepaid Expenses	_	13.56
- Deposit with Govt. Deptt.	101.10	310.38
Total	110.92	331.62

Note: No loan is given to any directors or other officers of the company.



CURRENT ASSETS

Note No: 3.6 INVENTORIES (AS CERTIFIED BY THE MANAGEMENT)

(Rs. in Lakhs)

Particulars	As at 31.03.2021	As at 31.03.2020
Inventories*		
Raw Materials	219.32	546.53
Work in Progress	130.78	139.47
Finished Goods	93.16	137.57
Stores, Spares & Dies	65.63	267.52
Stock-in-trade	1,098.36	1,098.36
Total	1,607.25	2,189.45

^{*}Refer Point No. 2.18 of Significant Accounting Policies for Mode of valuation of inventories.

Note No: 3.7 TRADE RECEIVABLES

(Rs. in Lakhs)

Particulars	As at 31.03.2021	As at 31.03.2020
UNSECURED		
Outstanding for more than six months		
- Considered Good	1,402.81	2,856.46
- Considered Doubtful	13.55	_
Less: Provision for Bad & Doubtful Debts	(13.55)	_
Outstanding for less than six months		
- Considered Good	334.30	1,651.36
Total	1,737.10	4,507.82
Note No: 3.8 CASH AND CASH EQUIVALENTS		(Rs. in Lakhs)
Particulars	As at 31.03.2021	As at 31.03.2020
Balance with Schedule Banks:		
– Current Accounts	48.21	282.27
Cash On Hand	6.85	38.48
- Fixed Deposits (Maturing with 3 Months)	_	92.78
– Fixed Deposits (held as margin money against Letter		
of Credits/Bank Guarantees)	45.60	87.21
Total	100.66	500.74

^{*}Cash and cash equivalents, as on 31st March 2021 and 31st March 2020 includes restricted bank balances of Rs.45.60 lakhs and Rs.87.21 lakhs respectively. The restriction is primarily on account of cash and bank balances held as margin money deposited against guarantee/LC's issued by bank and earmarked balances.



Note No: 3.9	OTHER CURRENT FINANCIAL ASSETS	(Rs. in Lakhs)

Particulars	As at 31.03.2021	As at 31.03.2020
(i) Other Current Financial Assets		
- Staff Advance	9.43	9.22
Insurance claim receivable	_	160.26
Interest Accrued on Deposits	_	0.20
Recoverable from related party	_	190.00
Unbilled revenue	_	136.46
Interest accrued but not due on FD		
- Security Deposit	_	62.63
Total	9.43	558.77
Note No: 3.10 CURRENT TAX ASSETS (NET)		(Rs. in Lakhs)
Particulars	As at 31.03.2021	As at 31.03.2020
TDS Receivable	34.45	142.23
TCS Receivable	0.72	_
Income tax Receivable	57.50	57.50
Total	92.67	199.73
Note No: 3.11 OTHER CURRENT ASSETS		(Rs. in Lakhs)
Particulars	As at 31.03.2021	As at 31.03.2020
Loans & Advances recoverable in cash or in kind or for value to be	received	
Unsecured, Considered Good:		
(I) Advances other than capital advances		
Advances to related parties	886.85	2,013.40
(II) Others		
Balances with GST Authorities .	0.69	3.00
Total	887.54	2,016.40
Note No: 3.12 SHARE CAPITAL		
AUTHORISED SHARE CAPITAL		(Rs. in Lakhs)
Particulars	As at 31.03.2021	As at 31.03.2020
47,00,00,000 (47,00,00,000 in FY 2019-20), Equity Shares, Rs. 1/- Par Value	4,700.00	4,700.00
18,00,000 (18,00,000in FY 2019-20) Preference Shares, Rs. 100/- Par Value	1,800.00	1,800.00
Total	6,500.00	6,500.00

Closing Balance at the end of the year



CONSOLIDAI	TED FINANCIAL STATE				EMERGING EVERYDAY
ISSUED, SUBSCRI	IBED AND PAID-UP EQUITY SH	ARE CAPITAL		(R	s. in Lakhs)
Particulars			31.0	As at 03.2021	As at 31.03.2020
25,01,30,000 (25,0 of Rs. 1/- Par Valu	01,30,000 in FY 2019-20), Equity ue	Shares, fully paid-up		2,501.30	2,501.30
Total			2	,501.30	2,501.30
Note No: 3.12.1	The reconciliation of the n capital as at 31.03.2021 ar		_		ınt of share
EQUITY SHARES				(R	s. in Lakhs)
Particulars		As at 31	03.2021	As at 31.0	3.2020
		Number of Shares	Amount	Number o Share	
Number of shares	face value of Rs.1/- each	250,130,000	2,501.30	250,084,00	0 2,500.84
Number of Share	es at the end	250,130,000	2,501.30	250,084,00	0 2,500.84
Note : 3.12.2 D	etails of Shareholders Holdin	g more than 5% S	hare Capita	ıl	
Particulars		As at 31	03.2021	As at 31.0	3.2020
		Number of Shares	% of Holding	Number of Shares	% of Holding
WLD INVESTMENTS PRIVATE LIMITED	S	187,460,400	74.95%	187,460,400	74.95%
Note No: 3.13 O	THER EQUITY				
Other Reserves	-			(F	Rs. in Lakhs
Particulars			31.0	As at 03.2021	As at 31.03.2020
Securities Premie	um Reserve				
Opening Balance a	t the begining of the year		9	9,149.35	9,149.35
Closing Ba	lance at the end of the year		9	,149.35	9,149.35
Capital Reserve Opening Balance a	t the begining of the year			119.69	119.69
Closing Ba	lance at the end of the year			119.69	119.69
	y Translation Reserve It the begining of the year Ing the period			127.50 (0.41)	120.96 6.54
			· · · · · · · · · · · · · · · · · · ·		

127.50

127.10





Note No: 3.14		(Rs. in Lakhs)
Particulars	As at 31.03.2021	As at 31.03.2020
Opening Balance at the begnng of the year	404.63	686.20
Deduction Due to Loss of control Add: Addition during the period	(832.81) (324.09)	(281.57)
Closing Balance at the end of the year	(752.27)	404.63
NON-CURRENT FINANCIAL LIABILITIES		
Note No: 3.15 BORROWINGS		(Rs. in Lakhs)
Particulars	As at 31.03.2021	As at 31.03.2020
UNSECURED LOANS Unsecured Loans from Related Party	1,150.92	1,150.92
Liability component of Preference Share Capital	·	•
1,00,000 (Previous Year 1,00,000) Preference Shares, Fully paid up	764.40	678.37
40,000 (Previous Year 40,000) Preference Shares, Fully paid up	101.60	97.25
2% Redeemable, Non Cumulative, Non Convertible Preference shares of Rs. 100/- each placed with WLD Investments Ltd 10,00,000 (Previous Year 10,00,000) Preference Shares, Fully paid up	456.10	398.14
Liability component of compound financial instrument 20,37,550 0.01% Non Convertible Non Cumulative Redeemable Preference 8*Discount rate applicable as 10% p.a.	Shares –	4,872.17
Total	2,473.02	7,196.85
Note No: 3.16 OTHER FINANCIAL LIABILITIES		(Rs. in Lakhs)
Particulars	As at 31.03.2021	As at 31.03.2020
Lease Liabilities	_	2,934.62
Security Deposits	40.00	132.42
Total	40.00	3,067.04
Note No: 3.17 PROVISIONS		(Rs. in Lakhs)
Particulars	As at 31.03.2021	As at 31.03.2020
	31.03.2021	31.03.2020
Provision for Employee Benefits Gratuity	65.96	239.81
Leave Encashment	27.85	118.35
Total	93.81	358.16



Particulars	As at 31.03.2021	As at 31.03.2020
Loans Repayable on Demand		
SECURED LOANS		
Debenture		
10,00,000 0% Compulsory Convertible Debenture of Rs.10/- Each*	_	100.00
64,40,000 0.01% Compulsory Convertible Debenture of Rs.10/- Each*	_	644.00
16,50,000 0.01% Compulsory Convertible Debenture of Rs.10/- Each*	_	165.00
7,00,000 0.01% Compulsory Convertible Debenture of Rs.10/- Each*	_	70.00
7,00,000 0.01% Compulsory Convertible Debenture of Rs.10/- Each*	_	70.00
7,00,000 0.01% Compulsory Convertible Debenture of Rs.10/- Each*	_	70.00
20,89,82,77 0.01% Compulsory Convertible Debenture of Rs.10/- Each*	_	2,089.83
14,02,74,10 0.01% Compulsory Convertible Debenture of Rs.10/- Each*	_	1,402.74
14,02,74,10 0.01% Compulsory Convertible Debenture of Rs.10/- Each*	_	1,402.74
10685956 0.01% Compulsory Convertible Debenture of Rs.10/- Each*	_	1,068.60
11277410 0.01% Compulsory Convertible Debenture of Rs.10/- Each*	_	1,127.74
83537 0.01% Compulsory Convertible Debenture of Rs.10/- Each*	_	8.35
1478928 0.01% Compulsory Convertible Debenture of Rs.10/- Each*	_	147.89
3107070 0.01% Compulsory Convertible Debenture of Rs.10/- Each*	_	310.71
UNSECURED LOANS		
- Unsecured Loans from Corporates	_	478.53
- From other	_	31.12
Total		9,187.25

^{*} During the year ended 31.03.2021, on 31.03.2021 the CCDs issued by the subsidiary company Boutonniere Hospitality Private Limited have been converted into euity shares of the Company and accordingly Boutonniere has become an associate of the Company. Conversion of CCDs was done as per the terms of issuance based on the fair valuation done by the SEBI regestered merchant banker.

Note No: 3.19 TRADE PAYABLES (Rs. in Lakhs)

Part	iculars	As at 31.03.2021	As at 31.03.2020
Tota	Il outstanding dues of Micro enterprises & small enterprises		
(to b	principal amount and the interest due thereon e shown separately) remaining unpaid ny supplier at the end of each accounting year;	51.85	82.71
(a)	the amount of interest paid by the buyer in terms of section 16 of the Micro, Small and Medium Enterprises Development Act, 2006, along with the amount of the payment made to the supplier beyond the appointed day during each accounting year;	-	-
(b)	the amount of interest due and payable for the period of delay in making payment (which have been paid but beyond the appointed day during the year) but without adding the interest specified under the Micro, Small and Medium Enterprises Development Act, 2006;	-	-



(c) the amount of interest accrued and remaining unpo	aid at the end of —	_
each accounting year; and (d) the amount of further interest remaining due and proceeding years, until such date when the interest actually paid to the small enterprise, for the purpos of a deductible expenditure under section 23 of the Medium Enterprises Development Act, 2006.	t dues above are – se of disallowance	-
Total outstanding dues other than Micro enterprises small enterprises	s & 1,723.18	5,330.81
Total	1,775.03	5,413.52
Note No: 3.20 OTHER FINANCIAL LIABILITIES		(Rs. in Lakhs)
Particulars	As at 31.03.2021	As at 31.03.2020
Creditors for capital goods Salary and bonus payable Expenses payables Other Advances	- - - -	13.49 161.07 202.02 5.17
Advances from customers - From Related Party - From Others Security deposits Finance Lease Liability Advances received from Custmors Other Liability	6,183.04 717.59 - - - -	6,478.04 811.68 0.15 1,300.78 43.73 6.06
Total	6,901.53	9,022.19
Note No: 3.21 OTHER CURRENT LIABILITIES		(Rs. in Lakhs)
Particulars	As at 31.03.2021	As at 31.03.2020
Personnel Expenses Payable Other Expenses Payable Deferred revenue Statutory Dues Advance From Customers Total	114.39 26.79 - 98.02 135.54 	96.02 32.73 14.97 136.13 6,774.51
Total		
Note No: 3.22 PROVISIONS		(Rs. in Lakhs)
Particulars	As at 31.03.2021	As at 31.03.2020
Provision for Employee Benefits - Gratuity - Leave Encashment - Provision for Expected Claim Provision for income tax (net of TDS receivable) Total	5.53 2.07 — — ————————————————————————————————	2.03 4.27 199.84 0.69 ————

2,819.68

3,366.22

3,031.06

335.16

7,174.32

7,757.48

7,210.95

546.53



Note No: 3.23 REVENUE FROM OPERATIONS		(Rs. in Lakhs)
Particulars	For the Year Ended 31.03.2021	For the Year Ended 31.03.2020
Sales of Products	4,835.21	11,886.67
Sale of service	937.27	2,215.95
Total	5,772.48	14,102.62
Other Operating Revenues		
- Scrap	51.43	93.81
Freight Income	13.99	32.41
Total	5,837.91	14,228.84
Note No: 3.24 OTHER INCOME		(Rs. in Lakhs)
Particulars	For the Year Ended 31.03.2021	For the Year Ended 31.03.2020
Interest Received TDS refunds	6.24	51.56
Interest income from financial assets	249.37	94.49
Interest On Bank Deposit	14.73	7.59
Discount received	1.66	1.24
Profit on sale of fixed assets	3.33	_
Gain on settlement/remesurement of Lease liablity	635.69	_
Gain on settlement/remesurement of financial asset	64.89	8.36
Miscellaneous income	9.96	19.18
Excess Provisions written Back	49.85	61.75
Total	1,035.73	244.17
Note No: 3.25 COST OF MATERIALS CONSUMED		(Rs. in Lakhs)
Particulars	For the Year Ended 31.03.2021	For the Year Ended 31.03.2020
Opening Stock of Raw Material	546.53	583.16

Add: Purchase of Raw Material

Total

Less: Closing Stock of Raw Material



Note No: 3.25.1 IMPORTED AND INDIGENOUS RAW MATERIAL		(Rs. in Lakhs)	
Particulars	For the Year Ended 31.03.2021	For the Year Ended 31.03.2020	
	Rupees (% of Total Consumption of Raw Material)	Rupees (% of Total Consumption of Raw Material)	
Raw material			
Consumption of imported Raw material	_	_	
(Percentage of Consumption of Raw Material)	0%	0%	
Consumption of similar domestic Raw material	3,031.06	7,210.95	
(Percentage of Consumption of Raw Material)	100%	100%	
Total Consumption of Raw material	3,031.06	7,210.95	

Note No: 3.26 CHANGE IN INVENTORIES OF FINISHED GOODS, WORK IN PROGRESS & STOCK IN TRADE

(Rs. in Lakhs)

Particulars	For the Year Ended 31.03.2021	For the Year Ended 31.03.2020
Opening Stock as on 01-04-2020		
- Work in Progress	139.50	269.48
- Finished Goods	137.58	196.68
Total Opening stock	277.08	466.17
Less : Closing Stock as on 31-03-2021		
- Work in Progress	130.78	139.47
- Finished Goods	212.75	137.57
Total Closing stock	343.53	277.04
Net (Increase)/ Decrease in Inventories	(66.45)	189.13

Note No: 3.27 EXPENSES

Employee Benefits Expenses (Rs. in Lakhs)

Particulars	For the Year Ended 31.03.2021	For the Year Ended 31.03.2020
Salaries & Wages	1,323.90	2,511.94
Other Contribution	146.12	244.44
Staff Welfare Expenses	44.23	86.03
Total	1,514.26	2,842.41



Finance Costs (Rs. in Lakhs)

	Particulars	For the Year Ended 31.03.2021	For the Year Ended 31.03.2020
Inte	rest on Redeemable Preference Shares*	148.35	131.65
Inte	rest on MSME	3.48	1.71
Inte	rest on Employee Benefits	879.54	553.78
Inte	rest on vendor liability IND AS 116	7.40	_
*Int	erest Rate applied 10% p.a.		
	Total	1,038.77	687.14
Dep	preciation and Amortisation Expenses		(Rs. in Lakhs)
	Particulars	For the Year Ended 31.03.2021	For the Year Ended 31.03.2020
Dep	reciation & Amortisation	2,458.54	2,575.06
	Total	2,458.54	2,575.06
Oth	er Expenses		(Rs. in Lakhs)
	Particulars	For the Year Ended 31.03.2021	For the Year Ended 31.03.2020
A)	Manufacturing Expenses		
	Consumption of Stores & Spare Parts	71.79	135.91
	Packing Material Consumed	61.84	198.27
	Loading & unloading	_	_
	Job wok Charges Paid	9.06	23.98
	Power & Fuel	323.13	691.66
	Freight Inwards	72.65	117.97
	Workman Compensation Insurance Policy	_	-
	Repairs to Plant and Machinery	30.20	116.36
	Total Manufacturing Expenses (A)	568.66	1,284.15
B)	Administrative & Selling Expenses		
	Advertisement & Publicity	25.32	53.82
	Auditor's Remuneration	26.03	24.95
	Balances written off	33.36	29.46
	Bank Charges	8.18	7.04
	Books & Periodicals	_	0.02
	Charity & Donation	- 0.03	0.11
	Customer Relation Expenses	0.82	25.70
	Cash Discount and Collection charges	_	27.11
	Directors Remuneration & Perquisites	33.03	5.50
	Collection charges	33.03	3.77
	Foreign fluctuation House keeping expenses	3.87	12.23
	Director Sitting Fees	1.00	12.23
	Insurance Charges	5.52	10.63
	Impairment loss on fixed assets	J.J2 _	15.75
	impairment 1000 off fixed doocto		15.75



Legal & Professional	104.88	98.33
Loss on sale of property plant and equipment	22.83	3.07
Miscellaneous expenses	53.21	137.69
Office and Factory	1.24	6.68
Printing & Stationery	12.47	32.60
Prior Period Expenses	1.64	3.46
Provision for Bad & Doubtful Debts	57.54	34.00
Rate, Fee & Taxes	110.54	69.10
Rent	416.63	825.33
Repairs & Maintenance		
– Others	188.16	328.57
– Building	0.95	1.93
Running & Maintenance of Vehicle	5.08	6.39
Security Charges	0.20	7.94
Staff Uniform	0.12	1.40
Telephone, Communication and Postage	27.83	25.03
Travelling & Conveyance	64.36	101.23
Watch & ward	19.40	22.64
Selling & Distribution Expenses Packing, Forwarding, discounts, Warranty Claims,		
freight outwards & Other selling expenses	38.61	53.24
Total Administrative & Selling Expenses (B)	1,262.81	1,974.74
Total (A + B)	1,831.47	3,258.90
		

Note No: 3.27.1 AUDITORS' REMUNERATION

(Rs. in Lakhs)

Particulars	For the Year Ended 31.03.2021	For the Year Ended 31.03.2020
Auditors Payments		
As Auditor	23.73	22.65
For Taxation matters	1.65	1.75
For reimbursement expenses	0.65	0.55
Total	26.03	24.95

Note No: 3.27.2 CONTINGENT LIABILITIES AND COMMITMENTS (To The Extent Not Provided For)

(Rs. in Lakhs)

Particulars	For the Year Ended 31.03.2021	For the Year Ended 31.03.2020
Corporate Guarantee Issued by Company# *Estimated amount of contracts remaining to be executed	5,500.00	5,500.00
on capital account and not provided for		
Provident Fund**	142.68	142.68
Central Excise and Other matters	6.47	6.47
Income tax demand	18.10	_
Liabilities in respect of legal cases by and against the company	Amount not	Amount not
, , , , , , , , , , , , , , , , , , , ,	ascertainable	ascertainable
Any amount that the Company may be liable to pay on	Amount not	Amount not
finalisation of legal cases pending against the company	ascertainable	ascertainable



The Company has done an assessment of its obligation under the guarantee issued and based on the certificate received from the principal debtor, which shows that principal security cover is sufficient to repay the obligation of the principal debtor, the Company has disclosed the amount under contingent liability.

Note No: 3.28 Exceptional Items [Income/(Expense)]

(Rs. in Lakhs)

Particulars	For the Year Ended 31.03.2021	For the Year Ended 31.03.2020
Profit (Loss) on Sale of Fixed Assets	(58.84)	(57.82)
Provision for doubtful debts	(19.45)	<u> </u>
Gain on disposal of subsidiry	3,173.80	_
Impairment of Fixed Assets	(50.98)	_
Impairment of Investments	(À36.63)	_
Perishable Stock	` (5.32)	_
Provision for expected credit loss	(12 <u>9.45</u>)	_
Misc Income	` 16.00	58.37
Total	2,489.14	0.55

Note No: 3.29 OTHER COMPREHENSIVE INCOME (OCI)

(Rs. in Lakhs)

Particulars	For the Year Ended 31.03.2021	For the Year Ended 31.03.2020
Effects of transition of Ind AS on Defined Benefit Plans: i) Reclassification of actual gains/(losses),		
arising in respect of Earned Leave	87.56	(3.34)
ii) Foreign translation reserves through OCI	(0.41)	6.54
Total	87.15	3.21

Note No: 3.30 BASIC EPS & DILUTED EPS & EXCEPTIONAL ITEM

(Rs. in Lakhs)

Calculation of EPS (Basic and Diluted)	For the Year Ended 31.03.2021	For the Year Ended 31.03.2020
Basic		
Opening number of Shares	250,130,000	250,084,000
Share issued during the year	_	_
Shares bought back during the year	_	_
Closing number of shares	250,130,000	250,084,000
Weighted Average No of Shares	250,130,000	250,084,000
Profit/(Loss) after Tax (Rs.)	(528.52)	(2,043.76)
EPS (Rs.Per Share)	(0.21)	(0.82)

^{*} Contingent Assets are neither recognised nor disclosed

^{**} The company has deposited 62.26 lacs against above demand.



Diluted		
Number of shares considered as basic weighted		
average shares outstanding	250,130,000	250,084,000
Add: Weighted Average of Dilutive Equity	_	-
Number of shares considered as diluted for		
calculating of Earning per share Weighted Average	250,130,000	250,084,000
Profit/(Loss) after Tax (Rs.)	(528.52)	(2,043.76)
Add: Effective Cost of Dilutive Equity	_	-
Profit/(Loss) after Tax (Rs.) for Dilution	(528.52)	(2,043.76)
Earning Per Share	(0.21)	(0.82)



Note No. 3.30.1 EMPLOYEE BENEFITS (Ind AS-19)

The following data are based on the report of the actuary
The principal assumptions used in the actuarial valuations are as below:-

Particulars	For the Year Ended 31.03.2021	For the Year Ended 31.03.2020
Discount rate	6.67 - 6.76 P.A.	6.67 – 6.76 P.A.
Future Salary Escalation Rate	5 - 8%	5 - 8%
Average Remaining working life (Years)	12.29-28.79	15.53-29.98
Retirement Age	58	58

GRATUITY (UNFUNDED)

i. Change in Net Defined Benefit obligations:

Particulars	For the Year Ended 31.03.2021	For the Year Ended 31.03.2020
Net Defined Benefit liablity as at the start of the period	261.10	229.78
Acquisition adjustment	(4.85)	1.60
Adjustment due to loss of control	(107.53)	_
Service Cost	28.69	41.57
Net Interest Cost (Income)	17.52	17.56
Actuarial (Gain) /Loss on obligation	(68.09)	(5.01)
Benefits Paid directly by the enterprise	(55.34)	(24.40)
Present Value of Obligations as at the end of the period	71.49	261.10

ii. The Amount Recognised in the Income Statement.

Particulars	For the Year Ended 31.03.2021	For the Year Ended 31.03.2020
Service Cost	28.69	41.57
Net Interest Cost	17.52	17.56
Acquisition adjustment	(4.85)	1.60
Expected Return on plan assets	` _	(1.13)
Expenses recognised in the Income Statement	(41.35)	59.60

iii. Other Comprehensive Income (OCI)

Particulars	For the Year Ended 31.03.2021	For the Year Ended 31.03.2020
Net cumulative unrecognized actuarial gain/(loss) opening Actuarial gain / (loss) for the year on DBO	(68.09)	5.01
Actuarial gain /(loss) for the year on Asset Net Actuarial (Gain)/ Loss recognized in the year	(1.13) —	(0.39)
Unrecognized actuarial gain/(loss) at the end of the yea	r (69.22)	(5.40)



iii. Balance Sheet and related analyses

Particulars	For the Year Ended 31.03.2021	For the Year Ended 31.03.2020
Present Value of Obligation at the end of the year Fair Value of Plan Assets	71.49 -	261.10 19.25
Unfunded Liability/Provision in Balance Sheet Unrecognised Actuarial (Gain) / Losses	71.49 -	241.85
Unfunded Liability Recognised in the Balance Sheet	71.49	241.85

iv. Bifuracation of PBO at the end of year in current and non current.

Particulars	For the Year Ended 31.03.2021	For the Year Ended 31.03.2020
Current Liability (Amount due within one year)	5.53	26.93
Non Current Liability (Amount due over one year)	65.96	214.92
Total PBO at the end of year	71.49	241.85

LEAVE ENCASHMENT (UNFUNDED)

i. Table Showing Change in Benefit obligations:

Particulars	For the Year Ended 31.03.2021	For the Year Ended 31.03.2020
Present value of obligation as at the start of the period	122.62	89.82
Acquisition adjustment	(2.24)	47.97
Adjustment due to loss of control	(65.69)	_
Current Service Cost	21.76	14.73
Interest Cost	8.24	20.73
Actuarial (Gain) /Loss on obligation	(6.96)	7.95
Benefits Paid	(47.80)	(58.58)
Present Value of Obligations as at the end of the period	29.92	122.62

ii. The Amount Recognised in the Income Statement.

Particulars	For the Year Ended 31.03.2021	For the Year Ended 31.03.2020
Service Cost	21.76	14.73
Net Interest Cost	8.24	20.73
Acquisition adjustment	_	47.97
Net Actuarial (Gain)/ Loss recognized in the period	(6.96)	7.95
Expenses (Income) recognised in the Income Statement	23.04	91.38



iii. Balance Sheet and related analyses

Particulars	For the Year Ended 31.03.2021	For the Year Ended 31.03.2020
Present Value of Obligation at the end of the year	29.92	122.62
Unfunded Liability/Provision in Balance Sheet	(29.92)	(122.62)
Unfunded Liability Recognised in the Balance Sheet	(29.92)	(122.62)

iv. Bifuracation of PBO at the end of year in current and non current.

Particulars	For the Year Ended 31.03.2021	For the Year Ended 31.03.2020
Current Liability (Amount due within one year)	2.07	12.98
Non Current Liability (Amount due over one year)	27.85	216.19
Total PBO at the end of year	29.92	229.17



Note No. 3.31 Related Party Disclosures & Transactions

Regulation 23 (9) of SEBI (Listing Obligations and disclosure requirements): Related Party Transactions

In accordance with the requirements of Indian Accounting Standard (Ind AS-24) the names of the related parties where control exists and /or with whom transactions have been taken place during the period and description of relationships as identified and certified by the management are as hereunder:

A) Names of related parties & description of relationship

1)	Holding Company	WLD Investments Pvt Ltd
----	-----------------	-------------------------

2) Subsidiary RT Packaging Ltd

Boutonniere Hospitality Pvt Ltd. upto 31.03.2021 Barista Coffee company Ltd. upto 31.03.2021 Barista Coffee Mauritius Ltd. upto 31.03.2021 Kaizen restaurants Pvt Ltd upto 31.03.2021

3) Joint Venture Rollatainers Toyo Machines Pvt Ltd.

4) Associate Oliver Engineering Pvt Ltd

Boutonniere Hospitality Pvt Ltd. W.e.f. 31.03.2021 Barista Coffee company Ltd. W.e.f. 31.03.2021 Barista Coffee Mauritius Ltd. We.f. 31.03.2021 Kaizen restaurants Pvt Ltd w.e.f. 31.03.2021

Primus Real Estates Private Limited up to 31.03.2021

5) Private Limited Companies due

to common DirectorshipGateway Impex Private Limited
Terrasoft Infosystem Private Limited

LTPL Travels Private Limited

6) Key Management Personnel Ms. Aarti Jain Mr. Amit Gupta Mr. Pyush Gupta Mr. Anupam Jain

Ms. Aditi Jain Mr. Manbar Rawat

B) Transactions (Rupees in Lakhs)

	ciate/Holding/Subsidiaries Associate/Joint Ventures of Holding Company	Key Management Personnel	For the Year Ended 31.03.2021
Purchase of Good	0.43	_	0.43
Sale of Goods	6.86	_	6.86
Advance Given (Net)	202.00	_	202.00
Amount Paid	2.50	_	2.50
Amount Received	5.50	_	5.50
Settlement/ Assignment of Balance	417.90	_	417.90
Advance given Returned	2.00	_	2.00
Remuneration of Key Management personne	el –	129.45	129.45
Balance Receivable at the year end	746.79	_	746.79
-Boutonniere Hospitality Pvt. Ltd.	293.53		293.53
-Oliver Engineering Pvt. Ltd.	364.76		0.00
-Gateway Impex (P) Ltd.	88.50		88.50
Balance Payable at the year end	6,219.42	_	6,219.42



-Barista Coffee Company Ltd.	2.00	2.00
-WLD Investment Pvt. Ltd.	6182.86	6182.86
-Rollatainers Toyo Machines Pvt. Ltd.	1.09	1.09
-Terrasoft Infoasystem (P) Ltd.	33.32	33.32
-LTPL Travels (P) Ltd.	0.15	0.15

C) Transactions (Rupees in Lakhs)

Particulars	Associate/Holding/Subsidiaries or Associate/Joint Ventures of Holding Company	Key Management Personnel	For the Year Ended 31.03.2020
Purchase of Goods	_		_
Advance Given (Net)	2,181.00		2,181.00
Receipts against advance/loan given	168.37		168.37
Services Rendered	_		_
Remuneration of Key Management per	sonnel –	214.76	214.76
Balance Receivable at the year er	nd –		_
Balance Payable at the year end	5,550.07		5,550.07



Note No. 3.32 SEGMENT REPORTING

The Company has disclosed business segment as the primary segment. The segment have been identified taking into account the nature of the products, the differing risks and returns, the organisation structure and internal reporting system.

The company's operation predominantly relate to manufacturing of Cartons and Flexible packaging products. Other business segment reported is Food business through retail chains.

The Company has primarily opeates in domestic market therefore it has not any secondary segment.

Segment revenue, segment results, segment assets and segment liabilities includes the respective amounts identifiable to each of the segment as also amounts allocated on a reasonable basis.

The expenses, which are not directly attributable to the business segment, are shown as unallocated corporate cost.

Assets and liabilities that can not be allocated between the segments are shown as a part of the unallocated corporate assets and liabilities respectively.

Segment Revenue, Results & Other Information

(INR/Lacs)

	Current Year		Previous Year			
Particulars	External Sales	Other Income (Excluding Interest Income)	Total Current Year	External Sales	Other Income (Excluding Interest Income)	Previous Year
REVENUE: Packaging Business Food business Unallocated	2,300.90 3,537.01 –	765.39 -	2,300.90 4,302.39 –	6,417.49 7,811.35	48.74 195.43 –	
Total	5,837.91	765.39	6,603.30	14,228.84	244.18	14,473.02
RESULTS: Segment Profit/-Loss before interest and tax Packaging Business Food business Unallocated			1,162.10 (829.22)			(1,563.49) (193.04)
Total			332.88			(1,602.42)
Unallocated Head Office Expenses Interest Expenses etcNot allocable to Segments Exceptional items Interest Income Profit / -Loss before Tax			(1,038.77) - 270.34 (444.87)			(687.14) - 153.64 (2,290.02)
OTHER INFORMATION: Segment Assets Packaging Business Food business			6,944.58 –			17,082.96 25,756.43
Total			6,944.58			42,839.40
Segment Liabilities Packaging Business Food business Unallocated			11,665.73 - -			13,559.27 22,889.63
Total			11,665.73			36,448.90
Capital Expenditure Packaging Business Food business Unallocated			0.42 818.77 –			14.20 14,958.72 -
Total			819.19			14,972.92
Depreciation & amortisation Packaging Business Food business Unallocated			1,066.39 1,392.15 –			1,083.04 1,492.01 -
Total			2,458.54			2,575.06



Note No.: 3.33 Financial assets and liabilities

The carrying value of financial instruments by categories as of March 31, 2021 is as follows: (Rupees in Lakhs)

	Fair Value Through Profit & Loss A/C	Fair value through other comprehensive income	Amortised cost	Total carrying value
FFinancial Assets				
Cash and cash equivalents	_	_	100.66	100.66
Trade receivables	_	_	1,737.10	1,737.10
Investment	3,911.48	_	_	3,911.48
Other current financial assets	-	_	9.43	9.43
Total	3,911.48	-	1,847.20	5,758.68
Financial Liabilities				
Trade payables	_	_	1,775.03	1,775.03
Borrowings	_	_	2,473.02	2,473.02
Other financial liabilities	_	_	6,901.53	6,901.53
Total	_	-	11,149.59	11,149.59

The carrying value of financial instruments by categories as of March 31, 2020 is as follows: (Rupees in Lakhs)

	Fair Value Through Profit & Loss A/C	Fair value through other comprehensive income	Amortised cost	Total carrying value
Financial Assets				
Cash and cash equivalents	_	_	500.74	500.74
Trade receivables	_	_	4,507.82	4,507.82
Investment	6,277.26	_	_	6,277.26
Other current financial assets	_	_	558.77	558.77
Total	6,277.26	-	5,567.33	11,844.59
Financial Liabilities				
Trade payables	_	_	5,413.52	5,413.52
Borrowings	_	_	7,196.85	7,196.85
Other financial liabilities	_	_	9,022.19	9,022.19
Total	-	-	21,632.56	21,632.56

Fair value hierarchy

The fair value hierarchy is based on inputs to valuation techniques that are used to measure fair value that are either observable or unobservable and consists of the following three levels:

Level 1 — Inputs are quoted prices (unadjusted) in active markets for identical assets or liabilities.

Level 2 — Inputs are other than quoted prices included within Level 1 that are observable for the asset or liability, either directly (i.e. as prices) or indirectly (i.e. derived from prices).



Level 3 — Inputs are not based on observable market data (unobservable inputs). Fair values are determined in whole or in part using a valuation model based on assumptions that are neither supported by prices from observable current market transactions in the same instrument nor are they based on available market data.

The financial instruments included in Level 2 of fair value hierarchy have been valued using quotes available for similar assets and liabilities in the active market. The investments included in Level 3 of fair value hierarchy have been valued using the cost approach to arrive at their fair value. The cost of unquoted investments approximate the fair value because there is a range of possible fair value measurements and the cost represents estimate of fair value within that range.

The following table summarises financial assets and liabilities measured at fair value on a recurring basis and financial assets that are not measured at fair value on a recurring basis (but fair value disclosure are required):

As at March 31, 2021

(Rupees in Lakhs)

	Level 1	Level 2	Level 3	Level 4
Financial Assets				
Cash and cash equivalents	_	_	100.66	100.66
Trade receivables	_	_	1,737.10	1,737.10
Investment	_	_	3,911.48	3,911.48
Other current financial assets			9.43	9.43
Financial Liabilities				
Trade payables	_	_	1,775.03	1,775.03
Borrowings	_	_	2,473.02	2,473.02
Other financial liabilities	_	_	6,901.53	6,901.53

As at March 31, 2020

(Rupees in Lakhs)

Particulars	Level 1	Level 2	Level 3	Total
Financial Assets				
Cash and cash equivalents	-	-	500.74	500.74
Trade receivables	-	-	4,507.82	4,507.82
Investment	-	-	6,277.26	6,277.26
Other current financial assets			558.77	558.77
Financial Liabilities				
Trade payables	_	_	5,413.52	5,413.52
Borrowings	-	-	7,196.85	7,196.85
Other financial liabilities	-	_	9,022.19	9,022.19

NNote No.: 3.34 Financial risk Management objectives and policies

The Company's principal financial liabilities comprise loans and borrowings, trade and other payables. The main purpose of these financial liabilities is to finance the Company's operations and to support its operations. The Company's financial assets include investment, loans, trade and other receivables, and cash & cash equivalents that derive directly from its operations.

The company is exposed to credit risk and liquidity risk. The Company's senior management overseas the management of these risks. The Board of Directors reviews and agrees policies for managing each risk, which are summarised as below:



(A) Market Risk:

Market risk is the risk that the fair value of future cash flows of a financial instrument will fluctuate because of changes in market prices. Market risk comprises two types of risk: Interest rate risk and currency risk. Financial instruments affected by market risk include loans and borrowings, deposits and payables/ receivables in foreign currencies.

-Interest Rate Risk

Interest rate risk is the risk that the fair value or future cash flows of a financial instrument will fluctuate because of changes in market interest rates. The Company has no borowings and hence not exponsed to interest Rate Risk.

-Foreign currency risks

Foreign risk is the risk that the fair value of future cash flows of an exposure will fluctuate because of changes in foreign exchange rates. The Company is not dealing in foreign currency transaction therefore the Company is not exposed to foreign currency risks.

(B) Credit risk

Credit risk is the risk that counterparty will not meet its obligations under a financial instrument or customer contract, leading to a financial loss. The Company is exposed to credit risk from its operating activities (primarily trade receivables) and from its financing activities, including loans to related parties, deposits with banks and other financial instruments.

(C) Liquidity risk

Liquidity risk refers to the risk that the Company cannot meet its financial obligations. The objective of liquidity risk management is to maintain sufficient liquidity and ensure funds are available for use as per requirements. The Company's prime source of liquidity is cash and cash equivalents and the cash generated from operations. The Company has no outstanding bank borrowings. The Company invests its surplus funds in bank, fixed deposit and mutual funds, which carry minimal mark to market risks. The table below summarises the maturity profile of the Company's financial liabilities based on contractual undiscounted payments.

The table below summarises the maturity profile of the Company's financial liabilities based on contractual undiscounted payments:

(Rupees in Lakhs)

Particulars	0 to 1 year	1 to 2 years	2 to 5 years	More than 5 years	Total
As at 31st March, 2021					
Trade and Other Payables	1,775.03	_	_	_	1,775.03
Other Financial Liabilities	6,901.53	140.00	_	2,333.02	9,374.55
TOTAL	8,676.56	140.00	_	2,333.02	11,149.59
As at 31st March, 2020					
Trade and Other Payables	5,413.52	_	_	_	5,413.52
Other Financial Liabilities	9,022.19	_	_	7,196.85	16,219.04
TOTAL	14,435.71	-	-	7,196.85	21,632.56

Note No.: 3.35 Capital Management

For the purpose of the Company's capital management, capital includes issued equity capital, share premium and all other equity reserves attributable to the equity holders of the Company. The Company monitors capital using a gearing ratio, which is net debt divided by total capital plus net debt. The Company includes within net debt, interest bearing loans and borrowings less cash and cash equivalents.



(Rupees in Lakhs)

Particulars	As at 31.03.2021	As at 31.03.2020
Financial liabilities in Note - 3.15, 3.16,3.18 and 3.20.	9,414.55	28,473.33
Less: Cash and cash equivalents	100.66	500.74
Net debt	9,313.89	27,972.59
Equity	2,501.30	2,500.84
Capital and net debt	11,815.19	30,473.43
Gearing ratio	78.83%	91.79%

Note No.: 3.36 Events after the Reporting Period

- a) Subsequent to the year end, the board of directors of the Company in their meeting held on 23rd August 2021 have approved a proposal for disposal of its investment in Boutonniere Hospitality Private Limited (Associate Company).
- b) 40,000, 10% redeemable non convertible and cumulative preference shares were due for redemption on 30-June-2021. The Company isin the process of getting the tenure of preference shares extended.

Note No.: 3.37 The management has considered the possible impact of disruption caused by restriction imposed to contain COVID-19 spread, on the Company, including of assessment of liquidity and going concern assumption and carrying value of assets, as at 31st March 2021. Based on such assumption, it has concluded that carrying value of assets is recoverable. The company will continue to monitor the future economic conditions and its consequent impact on the business operations, given the nature of the pandemic.

Note No. : 3.38 The previous year figures have been regrouped/ reclassified, wherever considered necessary to conform to the current year figures.

As per our report of even date attached

For and on behalf of the Board

For Shukla Gupta & Arora

Chartered Accountants

Firm Registration No. 027335N

(Rajnish Kumar Shukla) Partner

(Membership No. 510965) UDIN: 21510965AAAABT3214

Place: New Delhi Dated: 04th Sep., 2021 Sd/-**PYUSH GUPTA**


Director DIN: 03392865 Sd/-

ADITI JAINCompany Secretary

Sd/-

Director
DIN: 00143244
Sd/-

MANBAR RAWAT Chief Financial Officer





ROLLATAINERS LIMITED

Registered Office: 73-74, Phase III, Industrial Area, Dharuhera, Distt. Rewari, Haryana - 123106 Tel.: 01274-243326,242220, E-mail: cs.rollatainers@gmail.com Web: www.rollatainers.in, CIN No.: L21014HR1968PLC004844

FORM MGT-11 PROXY FORM

(Pursuant to Section 105(6) of the Companies Act, 2013 and Rule 19(3) of the Companies (Management and Administration) Rules, 2014)

CIN:	Company	L21014HR1968PLC004844 Rollatainers Limited			
	Name of the Company: Rollatainers Limited Registered Office: 73-74, Phase III, Industrial Area, Dharuhera, Distt. Rewari, Haryana - 1231				
Registered Of	nice .	73-74, Fliase III, Illiustilai Alea, Dilaitillera, Distt. Rewall, Haiyalla - 123			
Name of the n	nember(s)	E-mail id :			
Registered ad	Registered address Member' Folio No/DP-ID-Client Id				
I / We, being thereby appoint		(s) of Shares of	the above n	named company	
1. Name	:	E-mail Id:			
				•	
		or failing him / her			
		E-mail Id:			
		or failing him / hor	***************************************		
		or failing him / her E-mail Id:			
		L-Mail Id.			
		or failing him / her			
indicated below: Resolution Descri		otion		Optional, see e note	
1			FOR	AGAINST	
Ordinary Bu	siness				
1.	Compof Bo (b) To re the C	ceive, consider and adopt the Audited Standalone Financial Statements of the any for the financial year ended 31 March 2021 together with the Reports and of Directors and Auditors thereon. ceive, consider and adopt the Audited Consolidated Financial Statements of ompany for the financial year ended 31 March 2021 together with the Report iditors thereon.			
2.	Appointme	nt of Mr. Aditya Malhotra (DIN: 02191303) as a director, who is liable by rotation.			
Special Busi	ness				
3.		or Related Party Transaction entered with the Company for Financial Year			
4.		or the variation in the Issue and Redemption of Non-Convertible Redeemable Shares (NCRPS)			
		day of of 2021 Signature of Proxy Holder(s)		Affix Revenue Stamp of	

Note:

X

1. This form of proxy in order to be effective should be duly completed and deposited at the Registered Office of the Company, not

Re.1/-

less than 48 hours before the commencement of the Meeting.

2. It is optional to indicate your preference. If you leave the For or Against column blank against any or all resolutions, your proxy will be entitled to vote in the manner as he/she may deem appropriate.



ROLLATAINERS LIMITED

Registered Office: 73-74, Phase III, Industrial Area, Dharuhera, Distt. Rewari, Haryana - 123106 Tel.: 01274-243326,242220, E-mail: cs.rollatainers@gmail.com Web: www.rollatainers.in, CIN No.: L21014HR1968PLC004844


ATTENDANCE SLIP

(to be handed over at the Registration Counter)

Fol	lio No.				DP ID -	
No	. of Shares:				Client ID No.:	
30 th						y being held on Tuesday, th rea, Dharuhera, Distt. Rewar
1.	Name(s) of the Member:	1.	Mr./Ms.			
	and Joint Holder(s)	2.	Mr./Ms			
	(in block letters)	3.	Mr./Ms			
2.	Address:					
3.	Father's/Husband's Name (of the	Member)	: Mr		
4.	Name of Proxy : Mr./Ms					
			1.			
			2.			
			3.			
	Signature of the Proxy	_			ignature(s) of Mem	ber and Joint Holder(s)

Notes:

- 1. Please complete the Attendance slip and hand it over at the Registration Counter at the venue.
- $2.**** \ \textbf{Applicable for Investors holding Shares in electronic form.}$



BOOK POST/U.P.C.

(Printed Matter)

If undelivered, please return to :

ROLLATAINERS LIMITED Plot No. 73-74, Phase-III, Industrial Area, Dharuhera, Distt. - Rewari, Haryana - 123106