

July 23, 2020

BSE Limited (BSE) Scrip Code - 542057 Phiroze Jeejeebhoy Towers Dalal Street, Mumbai – 400 001

Dear Sir/Madam,

### Sub: Submission of Annual Report of the Company for the financial year ended 31<sup>st</sup> March, 2020

Pursuant to Regulation 34 of the SEBI (Listing Obligations and Disclosure Requirements) Regulations 2015 (LODR Regulations), we submit the Annual Report of the Company for the financial year ended 31<sup>st</sup> March, 2020.

This is for your information and records.

Thanking you.

Yours faithfully, For BCPL Railway Infrastructure Ltd

Devshree Sinha Company Secretary & Compliance Officer ACS 21786

Contact: +91 9674911121

REGISTERED OFFICE

## BCPL RAILWAY INFRASTRUCTURE LIMITED ANNUAL REPORT 2019-20





CONTRIBUTING TO POLLUTION FREE NATIONAL DEVELOPMENT THROUGH RAILWAY ELECTRIFICATION

BCPL ANNUAL REPORT - 2019-20-1

## **BOARD OF DIRECTORS**

|     | Aparesh Nandi, Chairman  |
|-----|--|
|     | Jayanta Kumar Ghosh, Managing Director                           |
| R T | Uday Narayan Singh, Executive Director & Chief Financial Officer |
|     | Vijay Mehta, Independent Director                                |
| 6   | Sanghamitra Mukherjee, Independent Director                      |
| Co- | Swapan Kumar Chakraborty, Independent Director                   |

## INDEX

| 4<br>5<br>6 |
|-------------|
|             |
| 6           |
|             |
| 7           |
| 8           |
| 9           |
| 10 - 18     |
| 19 - 46     |
| 47 - 55     |
| 56 - 76     |
|             |



#### Dear Fellow Shareholders,

It gives us immense pleasure to congratulate BCPL family in surpassing the Rs. 125 cr turnover mark and registering the highest business volume of its life amounting to Rs. 127.16 cr for 2019-20. With the support of our members, stakeholders, employees and our strategic management abilities we have been able to achieve commendable business volume. The year 2019-20 also witnessed BCPL being on the verge of completing various tough and challenging projects of Railway electrification. During 2019-20, BCPL endorsed new avenues of business opportunities by participating in various tenders of State Electricity Board. Our undaunted efforts and willingness would enable us to further expand our avenues and migrate BCPL on the Main Board of BSE Limited in the year 2020-21.

The year 2019-20 served as inspiration that would further encourage us to continue to strive for achieving higher milestones in the years to come, in our journey towards contributing to pollution free railway traction. A happier future for the country and the world at large, requires an efficient business environment which in turn emanates from a disciplined society of which we are a part. My entire team at BCPL is always striving to deliver electrification projects within the stipulated timelines, if not earlier, thereby winning the confidence and trust of the Railways. In our small way we are confident that we would be able to contribute towards fast reduction of pollution through the Electrification of Railway Traction, currently run by fossil fuels.

The year 2020 has witnessed an outbreak of Covid-19 pandemic, followed by the Government of India's Lockdown directions to prevent and contain the spread of the virus. BCPL being engaged in the activities of national importance, certain relaxations were provided by the Ministry of Home Affairs permitting us to resume operations at work sites maintaining all measures of social distancing, health & hygiene protocols.

Safety is of paramount importance in our area of work and we, at BCPL, are ever focussed on improving the safety of our workers and the safety of lives and property that are transported on the tracks electrified by us. During 2019-2020, we have reviewed our health and safety policy and framed the rules thereunder. A special monitoring cell has added new parameters in our safety related exercises and would continue to do so under the guidance of our experienced safety trainers. BCPL is taking utmost care of its staff and work force during the pandemic crisis period following all norms of sanitization, social distancing, mandatory mask wearing, thermal check before entry and maintaining proper hygiene. We are increasing the use of digital means in our business operation through virtual meetings at all levels, be it internal and/or client or stakeholders meetings.

BCPL has no liquidity concerns as we have sufficient Banking limits available.

Further the Ministry of Railways during the pandemic period, has taken extra initiative of releasing the Bank Guarantees against the running projects in proportion to the works completed, thereby providing further impetus to your Company's finances.

We consider our stakeholders as partners in our growth and as a token of acknowledgement of the same, our directors have already declared and paid interim dividend of Re. 0.40 per share and further decided to propose a final dividend of Re. 0.20 per share for the financial year 2019-20.

With these words, I would once again thank all our associates for deciding to be a part of our progressive journey and pray to God that everybody remains safe and sound and will overcome this difficult situation created by the Covid-19 pandemic.

#### Jayanta Kumar Ghosh

Managing Director, BCPL Railway Infrastructure Limited.

## **ENHANCING EMPLOYEE EFFICIENCY**





On the Job constant interaction with seniors and Railway Officials help employees in achieving skills that increase efficiency because of real time decision making



\* All pictures are prior Lockdown period due to Covid-19 pandemic.

## **ENSURING SAFE WORKING CULTURE**





BCPL EMPLOYEES ARE MANDATORILY REQUIRED TO USE ALL SAFETY GEARS WHILE ON "PROJECT LOCATIONS.




REGULAR TRAINING SESSIONS FOR ENSURING ADHERENCE TO SAFETY STANDARDS ARE CONDUCTED

\* All pictures are prior Lockdown period due to Covid-19 pandemic.

## **IMPROVING EMPLOYEE RELATIONSHIP**



BCPL encourages employee inputs for making the work environment amicable and also imparting a sense of belonging amongst the employees. In order to propel the staff to achieve bigger goals, BCPL encourages its staff to come up with new ideas and initiatives.





\* All pictures are prior Lockdown period due to Covid-19 pandemic.

## **CORPORATE INFORMATION**

#### BOARD OF DIRECTORS

| Name of Director            | DIN      | Designation                 |
|-----------------------------|----------|-----------------------------|
| Aparesh Nandi               | 00722439 | Chairman                    |
| Jayanta Kumar Ghosh         | 00722445 | Managing Director           |
| Uday Narayan Singh          | 00722449 | Executive Director<br>& CFO |
| Sanghamitra Mukherjee       | 07203827 | Independent<br>Director     |
| Vijay Mehta                 | 07203788 | Independent<br>Director     |
| Swapan Kumar<br>Chakraborty | 00458410 | Independent<br>Director     |

#### **BOARD COMMITTEES**

| Audit Committee          |             |  |  |  |
|--------------------------|-------------|--|--|--|
| Name of Member           | Designation |  |  |  |
| Vijay Mehta              | Chairman    |  |  |  |
| Swapan Kumar Chakraborty | Member      |  |  |  |
| Uday Narayan Singh       | Member      |  |  |  |

#### Nomination & Remuneration Committee

| Name of Member        | Designation |
|-----------------------|-------------|
| Sanghamitra Mukherjee | Chairperson |
| Vijay Mehta           | Member      |
| Aparesh Nandi         | Member      |

#### Stakeholders Relationship & Investor Grievance Committee

| Name of Member           | Designation |
|--------------------------|-------------|
| Swapan Kumar Chakraborty | Chairman    |
| Vijay Mehta              | Member      |
| Jayanta Kumar Ghosh      | Member      |

#### **Internal Complaints Committee**

| Name of Member        | Designation |
|-----------------------|-------------|
| Sanghamitra Mukherjee | Chairperson |
| Jayanta Kumar Ghosh   | Member      |
| Saakshi Singh         | Member      |

#### **Corporate Social Responsibility Committee**

| Name of Member           | Designation |
|--------------------------|-------------|
| Swapan Kumar Chakraborty | Chairman    |
| Vijay Mehta              | Member      |
| Aparesh Nandi            | Member      |

#### AUDITORS

M/s. Jain Seth & Co. Chartered Accountants 12/1, Lindsay Street, 1st Floor, Kolkata 700087

#### BANKERS Bank of India

Bank of Baroda HDFC Bank

WEBSITE www.bcril.com

INVESTOR MAIL ID investors@bcril.com

## corp@bcril.com

#### CORPORATE IDENTIFICATION NUMBER L51109WB1995PLC075801

REGISTERED OFFICE

112 Raja Ram Mohan Roy Sarani, Kolkata 700009

#### **GODOWN & WORKSHOP**

Village: Talbanda, P.O.: Jugberia, P.S. New Barrackpore, Dist 24 Parganas(North), West Bengal - 700110

#### **REGISTRAR & TRANSFER AGENTS**

Bigshare Services Pvt. Ltd, 1st floor, Bharat Tin works Building, Opp. Vasant Oasis, Makwana Road, Marol, Andheri (East), Mumbai - 400059, Direct No: 022-62638269, Fax No:022-62638299

#### COMPLIANCE OFFICER

Ms Devshree Sinha 033-22190085, 033-22411814

#### LISTING OF EQUITY SHARES (Listing Fees paid)

BSE Limited, SME Exchange

#### FINANCIAL YEAR

1<sup>st</sup> April to 31<sup>st</sup> March

| <b>5 - YEAR FINANCIAL HIGHLIGHTS</b>                   |           |          |          |          |          |  |  |
|--|-----------|----------|----------|----------|----------|--|--|
| In ₹ Lacs (Except otherwise stated)                    |           |          |          |          |          |  |  |
| Results  | 2019-20   | 2018-19  | 2017-18  | 2016-17  | 2015-16  |  |  |
| Operating Revenue                                      | 12,716.77 | 8,244.88 | 4,985.80 | 3,426.13 | 2,488.01 |  |  |
| Earnings Before Interest, Depreciation & Tax (EBIDTA)* | 1,468.98  | 1,251.32 | 726.91   | 355.86   | 332.79   |  |  |
| Other Income   | 148.16    | 88.79    | 77.79    | 72.63    | 85.91    |  |  |
| Interest   | 126.72    | 138.88   | 144.74   | 160.78   | 190.64   |  |  |
| Depreciation   | 15.55     | 10.86    | 8.47     | 10.26    | 9.02     |  |  |
| Profit Before Tax (PBT)                                | 1,315.23  | 1,007.64 | 557.41   | 184.82   | 133.13   |  |  |
| Тах  | 342.44    | 303.27   | 152.86   | 57.61    | 37.02    |  |  |
| Profit After Tax                                       | 972.79    | 704.37   | 404.55   | 127.21   | 96.11    |  |  |

\* Before Exceptional Items

## Balance Sheet & Cash Flow Statement

| Equity Capital                         | 1,672.36 | 1,672.36 | 1,252.36 | 626.18   | 626.18   |
|--|----------|----------|----------|----------|----------|
|  |          |          |          |          |          |
| Reserves and Surplus                   | 4,810.39 | 4,039.21 | 2,477.64 | 2,706.67 | 2,579.46 |
|  |          |          |          |          |          |
| Total Shareholders' Funds              | 6,482.75 | 5,711.58 | 3,730.00 | 3,332.85 | 3,205.64 |
|  |          |          |          |          |          |
| Borrowed Funds                         | 982.64   | 59.69    | 886.51   | 967.13   | 1,303.38 |
| Return on Average Equity (%)           | 15.95%   | 14.92%   | 11.46%   | 3.89%    | 3.04%    |
| Return on Average Capital Employed (%) | 22.20%   | 24.09%   | 16.30%   | 8.08%    | 7.63%    |
|  |          |          |          |          |          |
| Operating Cash Flow                    | (424.97) | (7.74)   | 218.74   | 289.26   | 16.10    |

## Data per share

| Earning per Share (₹)    | 5.82 | 4.21 | 3.23 | 2.03 | 1.53 |
|--------------------------|------|------|------|------|------|
|                          |      |      |      |      |      |
| Dividend per Share (₹)** | 0.60 | 0.60 | -    | -    | -    |

\*\* Proposed final dividend Re.20 for FY 19-20

| New Contracts awarded                     | 15,246.31 | 18,040.22 | 8,901.62 | 2,810.61 | 5,300.87 |
|---|-----------|-----------|----------|----------|----------|
| Market Capitalisation as at March Closing | 6,689.45  | 6,104.13  | NA       | NA       | NA       |
| No of Employees                           | 84        | 89        | 59       | 38       | 33       |

#### Dear Members,

Your Directors are pleased to present their report and financial statements for the year ended 31<sup>st</sup> March, 2020.


#### **Financial Results**

|                                | (         | In ₹ Lacs) |
|--------------------------------|-----------|------------|
| Particulars                    | 2019-20   | 2018-19    |
| Operating Revenue              | 12,716.77 | 8,244.88   |
| Add: Other Incomes             | 148.16    | 88.79      |
| Total Income                   | 12,864.93 | 8,333.67   |
| Less Total Expenses            | 11,549.70 | 7,326.04   |
| Profit Before Tax              | 1,315.23  | 1,007.64   |
| Less Tax Expense               | 342.44    | 303.27     |
| Profit After Tax               | 972.79    | 704.37     |
|                                |           |            |
| Opening Balance in             | 3,039.69  | 2,335.31   |
| Retained Earnings              |           |            |
| Amount available for           | 3,810.86  | 3,039.69   |
| appropriation                  |           |            |
|                                |           |            |
| Key Ratios                     |           |            |
| Earnings per share ( <b>₹)</b> | 5.82      | 4.21       |
| Dividend per share ( <b>₹)</b> | 0.60      | 0.60       |

#### **Operating Revenue**

Total Operating Revenue for the year increased by 54.24%.

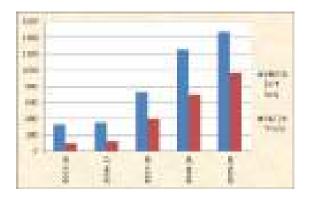
Your Company has been able to register CAGR of **36.63%** in the Operating Revenue during the last three years. This has been made possible because of the extreme hard work, dedication and sincerity of the Company's work force, and efficient completion of Railway Electrification Projects.



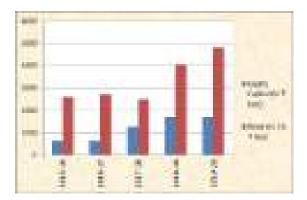
#### Earnings

PAT for the year increased by 38.11%.

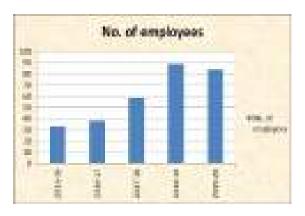
Your Company has been able to achieve extraordinary growth in all the earning parameters, during the last three years, such as **EBIDTA** (Earnings Before Interest, Depreciation & Tax) (CAGR-26.43%) and PAT (CAGR – 33.97%). This has been made possible through the policy of complete focus on the Company's core competency.



#### **Shareholders' Funds**



#### **Employee Base**



BCPL ANNUAL REPORT - 2019-20-10


#### **Dividends**

The Board has recommended and paid interim dividend of  $\gtrless$  0.40 per share during the year 2019-20. The outflow on account of interim dividend, is  $\gtrless$  66.89 lacs and that on account of Dividend Distribution Tax would be  $\gtrless$  13.75 lacs, thus aggregating to an amount of  $\gtrless$  80.64 lacs.

The Board has recommended a dividend of  $\mathbf{R}$  0.20 per share subject to approval of shareholders. The outflow on account of dividend, if approved, would be  $\mathbf{R}$  33.45 lacs.

#### **Contribution to Exchequer**

Your Company over the years has been making significant contribution in the form various taxes. During the year 2019-20, the Company through its business, enabled tax collections at Central and State level close to ₹ 2047 Lacs, in aggregate.



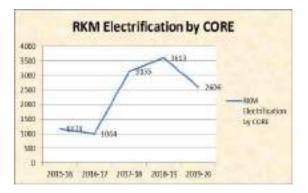
Significant rise taxes collections is attributable to introduction of GST.

### Management Discussion & Analysis

#### Review of Economic Scenario and outlook

With the insurgence of the spread of Novel Corona virus (COVID-19) during the last quarter of the year 2019-20, and the lockdown measures adopted by the Government of India from March 25, 2020 till 31<sup>st</sup> May, 2020, the last quarter of the year 2019-20 witnessed a temporary slowdown. In 2019-20, the Indian economy grew by 4.2% against 6.1% expansion in 2018-19. In the final quarter of the year, that is January-March 2020, slower growth rate in the overall economy is reflected due to the impact of fear factor for COVID-19 pandemic. Further, slowdown in the last quarter of 2019-20, was due to the lockdown measures which began on March 25, 2020. Economic activity continued to recover after the unlock 1.0 directions of the Government of India, with gradually increasing domestic demand and increase in consumption contributing to the overall growth.

In order to cater to the ever increasing consumption in the Indian Economy because of the inclusive nature of growth experienced in the last few years, the leadership of the Country has realised that the transportation sector has to be strengthened keeping in mind the dependence of the country on imported fossil fuels. Moving towards the 'Atmanirbhar' stance taken by the Government, Electrification of Indian Railways has been able to attract top priority from the Government because of its direct and indirect benefits for the country. As a result, this sector has been able to achieve stupendous growth in getting new routes electrified. Further the Government has also set a target of converting the Indian Railways into a 100% electrified service. The results of the Government's plans have started getting noticed which can be easily understood from the following data from the Central Organisation for Railway Electrification (CORE).



Growth in Electrification of routes in terms of Route Kilo meters (RKM) increased from 1174 RKM in 2015-16 to 3613 RKM in FY 2018-19. In FY 2019-20, 2606 RKM routes were electrified. The total tentative target for 2020-21 is set at 4000 RKM.

As of 1 April 2020, Indian Railways has electrified 39,866 route kms which accounts for 58.49% of total route kms and 62.65% of total broad-gauge route kms. It is planned to electrify all routes of IR by 2024 of their existing non electrified routes.

The aim of the Government is to make Indian Railways the growth engine of the economy. The

emphasis is on continued capacity enhancement through accelerated investments and execution. Five measures relating to Railways have been highlighted in Budget speech on Feb 2020.

- i. Setting up a large solar power capacity alongside the rail tracks, on the land owned by the railways. A proposal is under consideration.
- ii. Four station re-development projects and operation of 150 passenger trains would be done through PPP mode. The process of inviting private participation is underway.
- iii. More Tejas type trains will connect iconic tourist destinations.
- iv. High speed train between Mumbai to Ahmedabad would be actively pursued.
- v. 148 km long Bengaluru Suburban transport project at a cost of Rs 18600 crore, would have fares on metro model. Central Government would provide 20% of equity and facilitate external assistance up to 60% of the project cost.

To this end, Government has increased investment and introduced modern technology while focusing on safety, speed and service to passengers. Capex of Indian Railways for 2020-21 has been pegged at an all time high of Rs 1,61,042 crore. Capex for the year 2019-20 is Rs 1,56,352 crore (RE), which is 17.2% higher than the previous year. Electrification of the entire Broad Gauge network is to be completed by 2023-24.

The Indian Railways Railways also plan to induct latest technology for Signalling ጼ Telecommunication Under system. modernization plan of Railway signaling system, it has been decided to implement Centralized Traffic Control (CTC) system on Indian Railways. This will increase operational efficiency. Government has initiated the upgradation of the decades old signalling system into an Automatic Train Protection System, which will be a mix of proven international technology as well as indigenously developed systems with an impetus to Make in India. Facilitating private participation in Railways to build a seamless national cold supply chain for perishables, inclusive of milk, meat and fish, the Indian Railways will set up a "Kisan Rail" - through PPP arrangements. There shall be refrigerated coaches in Express and Freight trains as well.

The Government has adopted a holistic approach for reaping the benefits from electrification. This step of the Railways will help the country in saving precious foreign exchange in two ways. The requirement of fossil fuels for ignition of the Diesel Locos would come down and the cost of manufacturing fully new electric locos can be effectively reduced because of comparatively lower investments in converting diesel to electric. Further since the process would be indigenous, the country's 'Make in India' stance would also register substantial savings in foreign exchange.

#### **Opportunities and Risks**

Central Organisation for Railway Electrification (CORE) was set up in 1979 under Ministry of Railways with the prime objective of electrification of railway tracks under the Indian Railways. Almost 40 years since its inception; the organization is marching ahead in the field of electrification by contributing to 58.49% of total route kms and 62.65% of total broad-gauge route kms of total electrified sections of Indian Railway.

A lot of emphasis is given to Railway Electrification in recent years with a view to reduce the Nation's dependence on imported petroleum based energy and to enhance the country's energy security, with a vision of providing eco-friendly, faster and energy efficient mode of transportation. During the last five years, total 204 electrification projects consisting of 30964 RKM have been sanctioned by Government of India and keeping in mind the huge cost savings and considerable reduction in carbon foot print, Indian Railway has identified electrification of all BG routes as a mission area.

Total 38,000 RKM has been identified for electrification of BG network by 2021.

As per a study total greenhouse gases emission from electric traction will become less than the diesel traction from 2020-21 onwards.

A blue print has been prepared by Indian Railways to electrify network with an estimated annual saving of the order of savings of Rs. 13500 crore post 100% electrification. As per the analysis approximately 5.5 lakh man years will be generated during execution period of Mission Electrification. It has been established that electric trains have several advantages over diesel-powered ones. These advantages include

- Reduced dependence on imported petroleum based fuels.
- It provides energy efficient friendly mode of transports besides improving the system throughput.
- Faster and environment eco-friendly.
- Reduced line fuel cost.
- Increased sectional capacity by about 18% due to higher average speeds.
- Reduced capital, operating and maintenance costs.
- Offers regenerative breaking resulting in saving of energy by around 20% in locomotives and around 30% in electric multiple units.

A Study by CORE has estimated that with 100% electrification of Indian Railways, a cumulative saving of ₹ 81000 crores would be realised by 2027.

Aided by the Government policy and initiatives your Company foresees a very bright future for organisations which are providing dedicated services for the Railway Electrification Eco System.

BCPL because of its focus on Railway Electrification has been able to carve a niche for itself in the field, whereby it has become a highly acceptable partner for the Railways. This has been possible because of the Company's focus on efficient execution management system.

Your Company is endeavouring to export related products outside India. Your Company is expected to cater to the needs of the importing countries by supplying them standard products with adequate quality checks.

Your Company is exploring new avenues of business opportunities by participating in various tenders of State Electricity Board.

With the surge in spread of Novel Corona virus (COVID-19), demand for sanitizers and other health care products is increasing. Your Company is venturing into a partnership business to manufacture the sanitizers and other health care products to cater to such demands.

Your Company faces fluctuation in prices of raw materials, unpredictable lead time in procurement of such supplies and increasing rates of freight. During the recent Covid 19 pandemic, availability of labour and their movement from one site to another within India following the health protocols is also a challenge for the Company. However, your Company is expected to mitigate such problems through efficient management and internal control system.

#### **Operational Efficiency**

Your Company is constantly directing its efforts towards efficiency enhancement in all fronts starting from administrative office to project locations.

Your Company has also started various programmes for training the work force in achieving improvements in micro level efficiency through training and workshops.

Your Company also encourages leadership skills amongst its employees which has helped maintaining a loyal and efficient work force.

The continuous lock down of more than 2 months would impact the revenue of the company in the short term. But with the help of better use of technology and staff productivity we hope to come out of the universal pandemic without a drastic negative impact.

Your Company's capital and Banking facilities remain intact. There are no liquidity concerns as your Company has sufficient unutilised Banking limits available. Even during the Lockdown period, your Company has been able to manage its resources and ensure collection of its receivables from the Indian Railways.

Further the Railways have taken the initiative of releasing the Bank Guarantees against the running projects in proportion to the works completed, thereby providing further impetus to your Company's finances.

#### Safety

Your Company has, as a policy, always strived to ensure safety and security of its work force. With a view to achieve this your Company constantly organises training programmes for educating about the ways and means of working under

BCPL ANNUAL REPORT – 2019-20-13

strict safe conditions. Your Company procures the best safety gears comprising of helmets, safety belts and undertakes regular safety checks to ensure that the rules are followed. The Company has a dedicated safety officer to ensure compliance of the rules.

#### **Quality Control**

Your Company is aware about its responsibility in terms of delivery of safe Railway Electrification Eco System for the safety of lives and property that use the services of the Railways for meeting their transport requirements.

With a view to achieving the best standards in its construction efforts the Company has in place a system of checks and balances whereby the work performed by its employees is thoroughly checked by trained engineers in terms of safety standards set by the Railway Administration.

Further your Company has a system of identifying its vendors based on their credibility in terms of delivering quality products within committed time.

Your Company depends on vendors approved by RESEARCH DESIGNS & STANDARDS ORGANISATION (RDSO) for procuring equipment required in execution of projects. Considering the ambitious plans of the Government towards Railway Electrification, timely procurement may play out as a considerable risk in future. In order to mitigate the risk, your Company is constantly developing new vendor base so that any challenge on this front can be effectively dealt with in case an occasion for scarcity of supply of equipment arises.

#### Environment

The aim of your Company is to develop business while improving its environmental performance in order to create a more sustainable future. In order to achieve this, your Company continues to focus on measures for the conservation and optimal utilization of energy in all the areas of its operations. Work Sites are encouraged to consistently improve operational efficiencies, minimize consumption of natural resources and reduce water, energy consumption and carbon emissions while maximizing productivity.

Following the Covid 19 protocol, employees in work sites are encouraged to ensure that social

distancing and health and hygiene protocols are maintained.

Increasing the use of digital means in our business operation is encouraged by arranging virtual meetings at all levels, be it internal with the employees and work sites or Railway personnel, client or other stakeholders.

#### Health of Employees

Your Company recognises the importance of maintaining health of its employees who work away from home for considerable period of time. With a view to providing the best medical facilities to its employees, whenever required, your Company has tied up with Medical Insurance provider for its employees to avail the best medical attention without worrying about the cost.

In compliance of Government's directions to prevent and contain the spread of Novel Corona virus (COVID-19) and to ensure the health and safety of employees, associates and other stakeholders, your Company has resumed operations at work sites maintaining all measures of social distancing, health & hygiene protocols as per Government instructions.

Your Company is taking utmost care of its staff and work force like sanitization, social distancing, mandatory mask wearing, thermal check before entering the gate and maintaining proper hygiene.

### **Cautionary Statement**

Statements in this Report, particularly those which relate to Management Discussion and Analysis, describing the Company's objectives, projections, estimates and expectations may constitute 'forward looking statements' within the meaning of applicable laws and regulations. Actual results might differ materially from those either expressed or implied in the statement depending on the circumstances.

#### Directors' Responsibility Statement

The Directors state that:

 in the preparation of the annual accounts, the applicable accounting standards have been followed and no material departures were made from the same;

- ii. they have selected such accounting policies and applied them consistently and made judgments and estimates that are reasonable and prudent so as to give a true and fair view of the state of affairs of the Company at the end of the financial year and of the profits of the Company for that period;
- iii. they have taken proper and sufficient care for the maintenance of adequate accounting records in accordance with the provisions of the Act for safeguarding the assets of the Company and for preventing and detecting fraud and other irregularities;
- iv. they have prepared the Annual Accounts on a going concern basis;
- v. they have laid down internal financial controls to be followed by the Company and that such internal financial controls are adequate and were operating effectively; and
- vi. they have devised proper systems to ensure compliance with the provisions of all applicable laws and that such systems were adequate and operating effectively.

#### **Corporate Governance**

In terms of Regulation 34 of the Securities Exchange Board of India (Listing Obligations and Disclosure Requirements) Regulations, 2015 (hereinafter "Listing Regulations"), a Report on Corporate Governance along with Compliance Certificate issued by Statutory Auditors of the Company is attached as Annexure - 5 and forms integral part of this Report (hereinafter "Corporate Governance Report").

Directors and Key Managerial Personnel Directors

Mr Aparesh Nandi retires by rotation and being eligible offers himself for re-appointment.

Mr Aparesh Nandi is a graduate from Calcutta University and a promoter and Chairman of the Company. He has considerable experience in Electrification and other allied works.

#### Structure of the Board of Directors

| Name of<br>Director    | Executive/<br>Non-Executive | Inde<br>pend<br>ent | Lady |
|------------------------|-----------------------------|---------------------|------|
| Aparesh Nandi          | Non-Executive               | No                  | No   |
| Jayanta Kumar<br>Ghosh | Executive                   | No                  | No   |

| Uday Narayan | Executive     | No  | No  |
|--------------|---------------|-----|-----|
| Singh        |               |     |     |
| Vijay Mehta  | Non-Executive | Yes | No  |
| Sanghamitra  | Non-Executive | Yes | Yes |
| Mukherjee    |               |     |     |
| Swapan Kumar | Non-Executive | Yes | No  |
| Chakraborty  |               |     |     |

#### Independent Directors

The following are the independent directors of the Company:

- 1. Mr Vijay Mehta
- 2. Dr Sanghamitra Mukherjee
- 3. Mr Swapan Kumar Chakraborty

The Company has received declarations from all Independent Directors confirming that they meet the criteria for independence in the required format under the Companies Act, 2013.

The Company arranges detailed presentation on various business aspects to ensure familiarising the Independent directors about the different aspects of the prevailing business environment, economy, performance of the Company and its strategies.

#### Business Responsibility

Creating shared value is your Company's fundamental way of working and contributing to society while ensuring long-term business success. Your Company has been conducting business in a way that delivers long-term shareholder value and benefits to society.

#### **Statutory Auditors**

M/s. Jain Seth & Co., Chartered Accountants was appointed as Statutory Auditors of the Company in the AGM held on 28<sup>th</sup> June 2019 for a period of 5 years till 2023-24.

Further, the report of the Statutory Auditors M/s. Jain Seth & Co. alongwith notes to Schedules is enclosed to this report. The observations made in the Auditors' Report are self-explanatory and therefore do not call for any further comments.

The Auditors have highlighted, through reporting under Key Audit Matters, the Company's standing with regard to Contracts under Joint Venture with EMC Ltd., because of slow BCPL ANNUAL REPORT – 2019-20-15 movement of the projects. In this regard the Board would like to assure that your Company is in the final stages of completion of the venture with EMC Ltd. and the amounts recoverable by your Company would not be jeopardised. The Board anticipates that the amount recoverable by your Company would be fully realized sooner than later.

With regard to the issue of non preparation of accounts of the Joint Ventures for the FY 2019-20, the Board has analysed the matter and does not foresee any material impact on the finances of the Company once the accounts are available.

#### **Cost Accounts and Cost Auditors**

Cost audit applicability provisions are contained under rule 4 of the Companies (Cost Records and Audit) Rules, 2014 are not applicable to the Company. Hence no cost accounts are required to be maintained nor Cost Auditors are required to be appointed by the Company.

#### Secretarial Auditors and Secretarial Standards

Mr Arvind Bajpai, Practising Company Secretaries, have been re-appointed as the Secretarial Auditor of the Company with effect from 4<sup>th</sup> February, 2020.

Further, the report of the Secretarial Auditor is enclosed to this report and forms part of this report.

#### Meetings of the Board

During the year 2019-2020, the Board of Directors met 6 (Six) times. For details of the meetings of the Board of Directors, please refer to the Corporate Governance Report.

#### **Extract of Annual Return**

The extract of annual return in Form MGT 9 as required under Section 92(3) of the Companies Act, 2013 and Rule 12 of the Companies (Management and Administration) Rules, 2014 is Annexed as **Annexure 1**.

#### Details of Loans and Investments

Details of the loans given by your Company under Section 186 of the Act during the financial year ended 31<sup>st</sup> March, 2020 are as follows:

**Doharia Ispat Pvt. Ltd.** – Non Related Party, Loan Given ₹ 50 Lacs, at 12% p.a. interest for general business purpose. Loan outstanding as at  $31^{st}$  March 2020 – ₹ 54.50 Lacs

SMTC Steel & Power Pvt. Ltd. – Non Related Party, Loan Given ₹ 40 Lacs, at 12% p.a. interest for general business purpose. Loan outstanding as at  $31^{st}$  March 2020 – ₹ 44.33 Lacs

**Trident Texofab Ltd.** – Non Related Party, Loan Given ₹ 100 Lacs, at 12% p.a. interest for general business purpose. Loan outstanding as at 31<sup>st</sup> March 2020 – ₹ 115.78 Lacs

Phoenix Overseas Limited – Related Company with common promoters – Guarantee Given against loan from Bank of India amounting to ₹ 32.26 Crores.

#### **Related Party Transactions**

Members may refer to note no. 26 to the financial statement which sets out related party disclosures.

#### **Risk Management**

The Management of the Company endeavours to identify elements of risk in different areas of operations and to develop mechanism for initiating actions required to mitigate the risks.

The Management on a timely basis informs the Board about risks that may threaten the existence of the Company and also about measures that they propose to take in order to mitigate the risks.

#### **Public Deposits**

Your Company has not accepted any Public Deposits under Chapter V of the Companies Act, 2013.

Significant and Material orders passed by the Regulators/Courts/ Tribunals

No significant or material orders were passed by the Regulators or Courts or Tribunals which impacts the going concern status and Company's operations in future.

#### Internal Financial Controls and their adequacy

The Directors had laid down internal financial controls to be followed by your Company and

BCPL ANNUAL REPORT – 2019-20-16

such policies and procedures adopted by your Company for ensuring the orderly and efficient conduct of its business, including adherence to your Company's policies, the safeguarding of its assets, the prevention and detection of frauds and errors, the accuracy and completeness of the accounting records, and the timely preparation of reliable financial information. The Audit Committee evaluates the internal financial control system periodically.

#### Audit Committee

During the year under review, the Audit Committee comprised Independent Directors, namely, Mr. Vijay Mehta (Chairman), Mr. Swapan Kumar Chakraborty (Member) and Mr. Uday Narayan Singh, Executive Director cum CFO. Powers and role of the Audit Committee are included in Corporate Governance Report. All the recommendations made by the Audit Committee were accepted by the Board of Directors.

#### Vigil Mechanism

The Vigil Mechanism of your Company is governed by the document **"Whistle Blower Policy & Vigil Mechanism"**. The said mechanism is available to the directors and employees, who can report to the Company Secretary, on a confidential basis, any practices or actions believed to be inappropriate or illegal.

The Mechanism provides for adequate safeguards against victimization of director(s)/ employee(s) who avail of the mechanism and also provides for direct access to the Chairman of the Audit Committee in exceptional cases.

Information regarding Conservation of Energy, Technology Absorption and Foreign Exchange Earnings and Outgo

The Company's activities during the year do not entail disclosure with respect to conservation of energy, technology absorption, etc. in accordance with the provisions of Section 134(3)(m) of the Company Act, 2013.

The Company does not have any foreign exchange earning and outgo.

Information regarding Employees and related disclosures

Your Company considers people as its biggest assets and 'Believing in People' is at the heart of its human resource strategy. Concerted efforts have been put in talent management, and strong performance management and learning and training initiatives to ensure that your Company consistently develops inspiring, strong and credible leadership. Your Company also organises employee felicitation events wherein well performing employees are rewarded.

The statement of Disclosure of Remuneration under Section 197 of the Act and Rule 5(1) of the Companies (Appointment and Remuneration of Managerial Personnel) Rules, 2014 ("Rules"), is appended as Annexure – 6 to the Report. The information as per Rule 5(2) of the Rules, forms part of this Report.

Ratio of remuneration of Director/ KMP to the median of the employees:

| Name of     | Remunerat | Ratio as   | Percen  |
|-------------|-----------|------------|---------|
| Director    | ion       | to that of | tage    |
| /КМР        |           | the        | increas |
|             |           | median     | e in    |
|             |           | employe    | remun   |
|             |           | е          | eratio  |
|             |           |            | n       |
| Mr Jayanta  | 4,521,712 | 15.55:1    | 23.82   |
| Kumar Ghosh |           |            |         |
| Mr Uday     | 3,751,712 | 12.90:1    | 23.58   |
| Narayan     |           |            |         |
| Singh       |           |            |         |
| Mr Debasis  | 1,317,612 | 4.53:1     | -9.80   |
| Sircar      |           |            |         |
| Ms Devshree | 838,586   | 2.88:1     | 19.09   |
| Sinha       |           |            |         |

Note: The median employee remuneration for 2019-20 is Rs 2,90,760/-.

#### Appreciation

Your Company has been able to operate efficiently because of the culture of professionalism, creativity, integrity and continuous improvement in all functions and areas as well as the efficient utilization of the Company's resources for sustainable and profitable growth.

The Directors hereby wish to place on record their appreciation for the efficient and loyal services rendered by each and every employee, BCPL ANNUAL REPORT – 2019-20-17 without whose whole-hearted efforts, the overall satisfactory performance would not have been possible. Your Directors look forward to the long term future with confidence.

Your Company continued to receive co-operation and unstinted support from the Railways, Suppliers, and others associated with the Company as its business partners. The Directors wish to place on record their appreciation for the same and your Company will continue in its endeavour to build and nurture strong links with concerned parties, based on mutuality, respect and co-operation with each other and consistent with National interest.

On behalf of the Board of Directors

Jayanta Kumar Ghosh Managing Director

Uday Narayan Singh Executive Director & CFO

Date - 30/06/2020 Place - Kolkata

#### Annexure 1

#### Form No. MGT-9

EXTRACT OF ANNUAL RETURN

as on the financial year ended on 31<sup>st</sup> March, 2020

of

BCPL RAILWAY INFRASTRUCTURE LIMITED

[Pursuant to Section 92(1) of the Companies Act, 2013 and rule 12(1) of the Companies (Management and Administration) Rules, 2014]

#### I. REGISTRATION AND OTHER DETAILS:

- i) CIN U51109WB1995PLC075801
- ii) Registration Date 8.12.1995
- iii) Name of the Company BCPL RAILWAY INFRASTRUCTURE LIMITED
- iv) Category / Sub-Category of the Company Public Limited Company registered in India

 v) Address of the Registered Office and contact details -112 Raja Ram Mohan Roy Sarani, Kolkata-700009 Ph:033-22190085 Fax: 033-22418401 E-Mail – corp@bcril.com, investors@bcril.com Website – www.bcril.com

vi) Whether listed company Yes – BSE Limited, SME Exchange

 vii) Name, Address and contact details of Registrar & Transfer Agents (RTA), if any – Bigshare Services Pvt. Ltd, 1<sup>st</sup> floor, Bharat Tin works Building, Opp. Vasant Oasis, Makwana Road, Marol, Andheri (East),Mumbai 400059 Direct No: 022-62638269,Fax No:022-62638299

#### II. PRINCIPAL BUSINESS ACTIVITIES OF THE COMPANY

All the business activities contributing 10 % or more of the total turnover of the company shall be stated:-

| SI. No. | Name and Description<br>of main products /<br>services | NIC Code of the<br>Product/ service | % to total turnover<br>of the company |
|---------|--|-------------------------------------|---------------------------------------|
| 1.      | Railway Overhead Electrification work                  | 45303                               | 100%                                  |

### III. PARTICULARS OF HOLDING, SUBSIDIARY AND ASSOCIATE COMPANIES - NIL

| S.<br>NO | NAME AND<br>ADDRESS OF THE<br>COMPANY | CIN/GLN        | HOLDING/<br>SUBSIDIARY/<br>ASSOCIATE | % of<br>shares<br>held | Applicable<br>Section |
|----------|---------------------------------------|----------------|--------------------------------------|------------------------|-----------------------|
|          |                                       | NOT APPLICABLE |                                      |                        |                       |

### VI. SHARE HOLDING PATTERN (Equity Share Capital Breakup as percentage of Total Equity)

| (i) Category-wise Share                         | No         | o. of Shai   | res held at the | è             | No.      | of Shares he | ld at the end | of            | %           |
|---|------------|--------------|-----------------|---------------|----------|--------------|---------------|---------------|-------------|
| Holding Category of                             | ł          |              | g of the year   |               |          | the y        | /ear          |               | Change      |
| Shareholders                                    | <b>.</b> . |              | 4.2018)         | 04 C          | <u> </u> |              |               | o             | during      |
|   | Demat      | Physi<br>cal | Total           | % of<br>Total | Demat    | Physical     | Total         | % of<br>Total | the<br>year |
|   |            | Cal          |                 | Shares        |          |              |               | Shares        | ycui        |
| A. Promoters                                    |            |              |                 | 51101 05      |          |              |               | Shares        |             |
| (1) Indian                                      |            |              |                 |               |          |              |               |               |             |
| (a)Individual/HUF                               | 10740908   | 0            | 10740908        | 64.23         | 10740908 | 0            | 10740908      | 64.23         | 0.0         |
| (b) Central Govt                                |            |              |                 |               |          |              |               |               |             |
| (c) State Govt (s)                              |            |              |                 |               |          |              |               |               |             |
| (d) Bodies Corp.                                | 1122730    | 0            | 1122730         | 6.71          | 1122730  | 0            | 1122730       | 6.71          | 0.0         |
| (e) Banks / Fl                                  |            |              |                 |               |          |              |               |               |             |
| (f) Any Other                                   |            |              |                 |               |          |              |               |               |             |
| Sub-total(A)(1):-                               | 11863638   | 0            | 11863638        | 70.94         | 11863638 | 0            | 11863638      | 70.94         | 0.0         |
| (2) Foreign                                     |            |              |                 |               |          |              |               |               |             |
| (a) NRIs - Individuals                          |            |              |                 |               |          |              |               |               |             |
| (b) Other– Individuals                          |            |              |                 |               |          |              |               |               |             |
| (c) Bodies Corp.                                |            |              |                 |               |          |              |               |               |             |
| (d) Banks / FI                                  |            |              |                 |               |          |              |               |               |             |
| (e) Any Other                                   |            |              |                 |               |          |              |               |               |             |
| Sub-total (A) (2):- Total                       | 11863638   | 0            | 11863638        | 70.94         | 11863638 | 0            | 11863638      | 70.94         | 0.0         |
| shareholding of Promoter<br>(A) = (A)(1)+(A)(2) | 11003030   |              | 11003030        | 70.34         | 11003030 |              | 11003030      | 70.34         | 0.0         |
| B. Public Shareholding<br>1. Institutions       |            |              |                 |               |          |              |               |               |             |
| (a) Mutual Funds                                |            |              |                 |               |          |              |               |               |             |
| (b) Banks / FI                                  |            |              |                 |               |          |              |               |               |             |

BCPL ANNUAL REPORT - 2019-20-20

| (c) Central Govt   |                    |   |                    |               |                    |   |                    |               |         |
|--|--------------------|---|--------------------|---------------|--------------------|---|--------------------|---------------|---------|
| (d) State Govt(s)  |                    |   |                    |               |                    |   |                    |               |         |
| (e) Venture Capital Funds  |                    |   |                    |               |                    |   |                    |               |         |
| (f)Insurance Companies   |                    |   |                    |               |                    |   |                    |               |         |
| (g) FIIs   |                    |   |                    |               |                    |   |                    |               |         |
| (h) Foreign Venture<br>CapitalFunds  |                    |   |                    |               |                    |   |                    |               |         |
| (i) Others (specify)   |                    |   |                    |               |                    |   |                    |               |         |
| Sub-total (B)(1):-   |                    |   |                    |               |                    |   |                    |               |         |
| 2. Non-Institutions  |                    |   |                    |               |                    |   |                    |               |         |
| (a) Bodies Corp.   |                    |   |                    |               |                    |   |                    |               |         |
| (i) Indian   |                    |   |                    |               |                    |   |                    |               |         |
| (ii) Overseas  |                    |   |                    |               |                    |   |                    |               |         |
| (b) Individuals  |                    |   |                    |               |                    |   |                    |               |         |
| (i) Individual shareholders<br>holding nominal share<br>capital upto Rs. 1 lakh    | 883965             | 0 | 883965             | 5.29          | 692000             | 0 | 692000             | 4.14          | (-)1.15 |
| (ii)Individual shareholders<br>holding nominal share<br>capital in excess of Rs. 1 |                    |   |                    |               |                    |   |                    |               | (-)1.22 |
| lakh<br>(c)Others (specify)  | 1288298<br>2687737 | 0 | 1288298<br>2687737 | 7.70<br>16.07 | 1084000<br>3084000 | 0 | 1084000<br>3084000 | 6.48<br>18.44 | 2.37    |
| Sub-total (B)(2):-<br>Total Public Shareholding<br>(B)=(B)(1)+(B)(2)               | 4860000            | 0 | 4860000            | 29.06         | 4860000            | 0 | 4860000            | 29.06         | 0       |
| C. Shares held by<br>Custodian for<br>GDRs & ADRs                                  | 0                  | 0 | 0                  | 0             | 0                  | 0 | 0                  | 0             | 0       |
| Grand Total<br>(A+B+C)   | 16723638           | 0 | 16723638           | 100.0         | 16723638           | 0 | 16723638           | 100.0         | 0       |

## (ii) Shareholding of Promoters

| SI<br>No. | Shareholder's<br>Name | Shareholding at the beginning of the year | Shareholding at the end of the year | % change in share<br>Holding during |
|-----------|-----------------------|---|-------------------------------------|-------------------------------------|
|           |                       |   |                                     | the year                            |

|    |                              | No. of<br>Shares | % of<br>total<br>Shares<br>of the<br>compan<br>Y | %of<br>Shares<br>Pledged /<br>encumber<br>ed<br>to total<br>shares | No. of<br>Shares | % of<br>total<br>Shares<br>of the<br>compan<br>Y | % of<br>Shares<br>Pledged /<br>encumber<br>ed<br>to total<br>shares |      |
|----|------------------------------|------------------|--|--|------------------|--|---|------|
| 1. | Aparesh Nandi                | 1319574          | 7.89   | 0  | 1319574          | 7.89   | 2.20  | 0.00 |
| 2. | Jayanta Kumar<br>Ghosh       | 1364006          | 8.15   | 0  | 1364006          | 8.15   | 0   | 0.00 |
| 3. | Uday Narayan<br>Singh        | 326054           | 1.95   | 0  | 326054           | 1.95   | 0   | 0.00 |
| 4. | Kanhai Singh                 | 2685152          | 16.05  | 0  | 2685152          | 16.05  | 5.09  | 0.00 |
| 5. | Kum Kum Nandi                | 1365672          | 8.16   | 0  | 1365672          | 8.16   | 2.89  | 0.00 |
| 6. | Aparajita Ghosh              | 1321250          | 7.90   | 0  | 1321250          | 7.90   | 5.09  | 0.00 |
| 7. | Mina Singh                   | 2359200          | 14.10  | 0  | 2359200          | 14.10  | 5.09  | 0.00 |
| 8. | Resilient Exports<br>Pvt Ltd | 1122730          | 6.71   | 0  | 1122730          | 6.71   | 6.71  | 0.00 |

## (iii) Change in Promoters' Shareholding (please specify, if there is no change)

| SI.<br>No. |   | Shareholding at the<br>beginning<br>of the year |  | Cumulative Shareholding during the year |  |
|------------|---|---|--|---|--|
|            |   | No. of<br>shares                                | % of total<br>shares of the<br>company | No. of<br>shares                        | % of total shares<br>of<br>the company |
| 1          | Aparesh Nandi   |   |  |   |  |
|            | At the beginning of the year  | 1319574   | 7.89                                   |   |  |
|            | Date wise Increase / Decrease in Promoters<br>Shareholding during the Year specifying the reasons<br>for increase / decrease (e.g.allotment / transfer /<br>bonus/ sweat equity etc): nil | -   |  |   |  |
|            | At the end of the year  |   |  | 1319574                                 | 7.89                                   |
| 2.         | Jayanta Kumar Ghosh   |   |  |   |  |
|            | At the beginning of the year  | 1364006   | 8.15                                   |   |  |
|            | Decrease in Promoters Shareholding during the<br>Year : nil   | -   |  |   |  |
|            | At the end of the year  |   |  | 1364006                                 | 8.15                                   |
| 3.         | Uday Narayan Singh  |   |  |   |  |
|            | At the beginning of the year  | 326054  | 1.95                                   |   |  |
|            | Decrease in Promoters Shareholding during the<br>Year : nil   | -   |  |   |  |
|            | At the end of the year  |   |  | 326054                                  | 1.95                                   |
| 4.         | Kanhai Singh  |   |  |   |  |
|            | At the beginning of the year  | 2685152   | 16.05                                  |   |  |

| nil<br>e end of the year<br>Cum Nandi<br>e beginning of the year<br>ase/Decrease in Promoters Shareholding during<br>ear :<br>e end of the year<br>jita Ghosh<br>e beginning of the year<br>ase/Decrease in Promoters Shareholding during | -<br>1365672<br>-<br>1321250                | 10.90   | 2685152  | 8.16  |
|---|---|---|--|---|
| Kum Nandi<br>e beginning of the year<br>ase/Decrease in Promoters Shareholding during<br>ear :<br>e end of the year<br>jita Ghosh<br>e beginning of the year<br>ase/Decrease in Promoters Shareholding during                             | -   |   |  |   |
| e beginning of the year<br>ase/Decrease in Promoters Shareholding during<br>ear :<br>e end of the year<br>jita Ghosh<br>e beginning of the year<br>ase/Decrease in Promoters Shareholding during  | -   |   | 1365672  | 8.16  |
| e beginning of the year<br>ase/Decrease in Promoters Shareholding during<br>ear :<br>e end of the year<br>jita Ghosh<br>e beginning of the year<br>ase/Decrease in Promoters Shareholding during  | -   |   | 1365672  | 8.16  |
| ase/Decrease in Promoters Shareholding during<br>ear :<br>e end of the year<br>jita Ghosh<br>e beginning of the year<br>ase/Decrease in Promoters Shareholding during   |   |   | 1365672  | 8.16  |
| jita Ghosh<br>e beginning of the year<br>ise/Decrease in Promoters Shareholding during  | 1321250                                     | 10.55   | 1365672  | 8.16  |
| beginning of the year<br>se/Decrease in Promoters Shareholding during   | 1321250                                     | 10.55   |  |   |
| se/Decrease in Promoters Shareholding during  | 1321250                                     | 10.55   |  |   |
|   |   |   |  |   |
| ear :   | -   |   |  |   |
| e end of the year   |   |   | 1321250  | 7.90  |
| Singh   |   |   |  |   |
| e beginning of the year   | 2359200                                     | 18.84   |  |   |
| ase/Decrease in Promoters Shareholding during ear:  | -   |   |  |   |
| e end of the year   |   |   | 2359200  | 14.10   |
| ent Exports Pvt Ltd   |   |   |  |   |
| baginning of the year   | 1122730                                     | 8.96  |  |   |
| e beginning of the year   |   |   |  |   |
| ase/Decrease in Promoters Shareholding during   |   |   |  |   |
| eı  | nt Exports Pvt Ltd<br>beginning of the year | nt Exports Pvt Ltd<br>beginning of the year 1122730 | nt Exports Pvt Ltd beginning of the year 1122730 8.96 se/Decrease in Promoters Shareholding during | nt Exports Pvt Ltd beginning of the year 1122730 8.96 |

### (iv) Shareholding Pattern of top ten Shareholders (other than Directors, Promoters and Holders of GDRs and ADRs):

| SI.<br>No <b>.</b> | For Each of the Top<br>10 Shareholders | Shareh   | olding at the l | Cumulative shareholding during the year |   |                  |   |
|--------------------|--|----------|-----------------|---|---|------------------|---|
|                    |  | Date     | Reason          | No. of<br>shares                        | % of total<br>shares of<br>the<br>company | No. of<br>shares | % of total<br>shares of<br>the<br>company |
| 1                  | GRETEX SHARE BROKING PRIVATE           |          |                 |   |   |                  |   |
|                    | At the beginning of the year           | 01.04.19 |                 | 0                                       | 0   | 0                | 0   |
|                    | Date wise Increase / Decrease in       | 18.10.19 | Buy             | 452000                                  | 2.70                                      | 452000           | 2.70                                      |
|                    | Shareholding                           | 25.10.19 | Buy             | 84000                                   | 0.50                                      | 536000           | 3.20                                      |
|                    | At the end of the year                 | 31.03.20 |                 |   |   | 536000           | 3.20                                      |
|                    |  |          |                 |   |   |                  |   |
| 2                  | SMC GLOBAL SECURITIES LIMITED          |          |                 |   |   |                  |   |
|                    | At the beginning of the year           | 01.04.19 |                 | 0                                       | 0   | 0                | 0   |
|                    | Date wise Increase / Decrease in       | 25.10.19 | Buy             | 272000                                  | 1.62                                      | 272000           | 1.62                                      |
|                    | Shareholding                           | 01.11.19 | Buy             | 4000                                    | 0.03                                      | 276000           | 1.65                                      |
|                    |  | 08.11.19 | Buy             | 8000                                    | 0.05                                      | 284000           | 1.70                                      |
|                    |  | 15.11.19 | Buy             | 16000                                   | 0.09                                      | 300000           | 1.79                                      |
|                    |  | 29.11.19 | Buy             | 4000                                    | 0.03                                      | 304000           | 1.81                                      |
|                    |  | 06.12.19 | Sell            | -12000                                  | -0.07                                     | 292000           | 1.74                                      |
|                    |  | 13.12.19 | Buy             | 12000                                   | 0.07                                      | 304000           | 1.81                                      |
|                    |  | 20.12.19 | Buy             | 8000                                    | 0.05                                      | 312000           | 1.86                                      |
|                    |  | 03.01.20 | Sell            | -4000                                   | -0.02                                     | 308000           | 1.84                                      |
|                    |  | 10.01.20 | Buy             | 8000                                    | 0.05                                      | 316000           | 1.89                                      |
|                    |  | 17.01.20 | Buy             | 4000                                    | 0.02                                      | 320000           | 1.91                                      |

BCPL ANNUAL REPORT - 2019-20-23

|       |  | 31.01.20             | Buy  | 16000          | 0.09         | 336000         | 2.01         |
|-------|--|----------------------|------|----------------|--------------|----------------|--------------|
|       |  | 14.02.20             | Buy  | 4000           | 0.03         | 340000         | 2.01         |
|       |  | 21.02.20             | Buy  | 4000           | 0.02         | 344000         | 2.05         |
|       |  | 28.02.20             | Sell | -8000          | -0.04        | 336000         | 2.01         |
|       |  | 13.03.20             | Buy  | 20000          | 0.12         | 356000         | 2.01         |
|       |  | 27.03.20             | Buy  | 4000           | 0.02         | 360000         | 2.15         |
| At    | the end of the year  | 31.03.20             | Вау  | 4000           | 0.02         | 360000         | 2.15         |
|       |  |                      |      |                |              |                |              |
|       | ABHAT TELECOMS INDIA<br>/IITED                             |                      |      |                |              |                |              |
| At    | the beginning of the year                                  | 01.04.19             |      | 0              | 0            | 0              | 0            |
|       | te wise Increase / Decrease in                             | 27.03.20             | Buy  | 196000         | 1.17         | 196000         | 1.17         |
|       | areholding   | 31.03.20             |      |                |              | 106000         | 1.17         |
| At    | the end of the year  | 31.03.20             |      |                |              | 196000         | 1.17         |
|       | TILAL OSWAL FINANCIAL<br>VICES LTD - CLIENT                |                      |      |                |              |                |              |
|       | the beginning of the year                                  | 01.04.19             |      | 415111         | 2.48         | 415111         | 2.48         |
| Da    | te wise Increase /Decrease in                              | 05.04.19             | Sell | -3417          | -0.02        | 411694         | 2.46         |
| Sh    | areholding   | 12.04.19             | Sell | -3989          | -0.02        | 407705         | 2.44         |
|       |  | 17.05.19             | Sell | -71715         | -0.43        | 335990         | 2.01         |
|       |  | 24.05.19             | Sell | -99998         | -0.60        | 235992         | 1.41         |
|       |  | 07.06.19             | Sell | -7             | 0.00         | 235985         | 1.41         |
|       |  | 21.06.19             | Sell | -7             | 0.00         | 235978         | 1.41         |
|       |  | 28.06.19             | Sell | -7             | 0.00         | 235978         | 1.41         |
|       |  | 05.07.19             | Sell | -4             | 0.00         | 235967         | 1.41         |
|       |  | 23.08.19             | Sell | -99992         | -0.60        | 135975         | 0.81         |
|       |  | 27.09.19             | Sell | -135975        | -0.80        | 0              | 0.01         |
|       |  | 13.12.19             | Buy  | 364000         | 2.17         | 364000         | 2.17         |
|       |  |                      |      |                |              |                |              |
|       |  | 03.01.20             | Sell | -100000        | -0.60        | 264000         | 1.57         |
|       |  | 27.03.20             | Sell | -128000        | -0.76        | 136000         | 0.81         |
| At    | the end of the year  | 31.03.20             |      |                |              | 136000         | 0.81         |
| 5 AL  | IPTA PARAG MALDE   |                      |      |                |              |                |              |
| At    | the beginning of the year                                  | 01.04.19             |      | 0              | 0            | 0              | 0            |
|       | te wise Increase / Decrease in<br>areholding               | 10.01.20             | Buy  | 100000         | 0.6          | 100000         | 0.6          |
|       | the end of the year  | 31.03.20             |      |                |              | 100000         | 0.6          |
| 6 BIK | ASH SHARMA   |                      |      |                |              |                |              |
|       | the beginning of the year                                  | 01.04.19             |      | 100000         | 0.6          | 100000         | 0.6          |
| Da    | te wise Increase /Decrease in areholding                   |                      |      |                |              |                |              |
|       | the end of the year  | 31.03.20             |      |                |              | 100000         | 0.6          |
|       |  |                      |      |                |              |                |              |
| LIN   | C VASTU NIRMAN PRIVATE<br>MITED                            |                      |      |                |              |                |              |
|       | the beginning of the year                                  | 01.04.19             |      | 68000          | 0.40         | 68000          | 0.40         |
|       | te wise Increase / Decrease in<br>areholding               | 05.04.19             | Buy  | 20000          | 0.12         | 88000          | 0.52         |
| At    | the End of the year  | 31.03.20             |      |                |              | 88000          | 0.52         |
| 0     |  |                      |      | +              |              |                |              |
|       | RTI ENTERPRISES LLP  | 01.04.10             |      | 40000          | 0.24         | 40000          | 0.04         |
| Da    | the beginning of the year<br>te wise Increase /Decrease in | 01.04.19<br>05.04.19 | Buy  | 40000<br>40000 | 0.24<br>0.24 | 40000<br>80000 | 0.24<br>0.48 |
|       | areholding<br>the End of the year                          | 21 02 20             |      | + +            |              | 80000          | 0.48         |
| At    | the Life of the year                                       | 31.03.20             |      |                |              | NNUAL REPO     |              |

BCPL ANNUAL REPORT – 2019-20-24

| 9  | ARC AGRICULTURE LLP              |          |       |      |       |      |
|----|----------------------------------|----------|-------|------|-------|------|
|    | At the beginning of the year     | 01.04.19 | 80000 | 0.48 | 80000 | 0.48 |
|    | Date wise Increase / Decrease in |          |       |      |       |      |
|    | Shareholding                     |          |       |      |       |      |
|    | At the End of the year           | 31.03.20 |       |      | 80000 | 0.48 |
|    |                                  |          |       |      |       |      |
| 10 | ARC AGROCHEMICAL LLP             |          |       |      |       |      |
|    | At the beginning of the year     | 01.04.19 | 72000 | 0.43 | 72000 | 0.43 |
|    | Date wise Increase / Decrease in |          |       |      |       |      |
|    | Shareholding                     |          |       |      |       |      |
|    | At the End of the year           | 31.03.20 |       |      | 72000 | 0.43 |
|    |                                  |          |       |      |       |      |

## (v). Shareholding of Directors and Key Managerial Personnel:

| SI.<br>No. | For Each of the Directors and KMP  | Shareholding at<br>of the | 0 0                                    | Cumulative Shareholding<br>during the year |  |  |
|------------|--|---------------------------|--|--|--|--|
|            |  | No. of shares             | % of total<br>shares of the<br>company | No. of shares                              | % of total<br>shares of<br>the company |  |
| 1          | Aparesh Nandi  |                           |  |  |  |  |
|            | At the beginning of the year   | 1319574                   | 7.89                                   |  |  |  |
|            | Date wise Increase / Decrease in Directors<br>Shareholding during the Year specifying the<br>reasons for increase / decrease (e.g. allotment /<br>transfer / bonus/ sweat equity etc): nil | -                         |  |  |  |  |
|            | At the end of the year   |                           |  | 1319574                                    | 7.89                                   |  |
| 2.         | Jayanta Kumar Ghosh  |                           |  |  |  |  |
|            | At the beginning of the year   | 1364006                   | 8.15                                   |  |  |  |
|            | Decrease in Directors Shareholding during the<br>Year : nil  | -                         |  |  |  |  |
|            | At the end of the year   |                           |  | 1364006                                    | 8.15                                   |  |
| 3.         | Uday Narayan Singh   |                           |  |  |  |  |
|            | At the beginning of the year   | 326054                    | 1.95                                   |  |  |  |
|            | Decrease in Directors Shareholding during the<br>Year : nil  |                           |  |  |  |  |
|            | At the end of the year   |                           |  | 326054                                     | 1.95                                   |  |

#### V. INDEBTEDNESS

## Indebtedness of the Company including interest outstanding/accrued but not due for payment

|   | Secured Loans<br>Excluding deposits | Unsecured<br>Loans | Deposits | Total Indebtedness |
|---|-------------------------------------|--------------------|----------|--------------------|
| Indebtedness at the beginning<br>of the financial year<br>i) Principal Amount<br>ii) Interest due but not paid<br>iii) Interest accrued but not due | 5,969,267                           | -                  | -        | 5,969,267          |
| Total (i+ii+iii)  | 5,969,267                           | -                  | -        | 5,969,267          |

| Change in Indebtedness during<br>the financial year<br>• Addition | 92,295,321 |   |   |            |
|---|------------|---|---|------------|
| Reduction   |            | - | - |            |
| Net Change  | 92,295,321 |   |   |            |
| Indebtedness at the end of the                                    |            | - | - | 98,264,588 |
| financial year  |            |   |   |            |
| i) Principal Amount   |            |   |   |            |
| ii) Interest due but not paid                                     |            |   |   |            |
| iii) Interest accrued but not due                                 |            |   |   |            |
| Total (i+ii+iii)  | 98,264,588 | - | - | 98,264,588 |

#### VI. REMUNERATION OF DIRECTORS AND KEY MANAGERIAL PERSONNEL

A. Remuneration to Managing Director, Whole-time Directors and/or Manager:

| SI.<br>No. | Particulars of Remuneration   | Name of MD/          | Name of MD/WTD/Manager |                        |  |
|------------|---|----------------------|------------------------|------------------------|--|
|            |   | Jayanta Kumar Ghosh  | Uday Narayan Singh     |                        |  |
| 1.         | Gross salary<br>(a) Salary as per provisions contained in section<br>17(1) of the Income-tax Act, 1961<br>(b) Value of perquisites u/s 17(2) Income-tax<br>Act, 1961<br>(c) Profits in lieu of salary under | 3,071,712<br>850,000 | 2,471,712<br>6,80,000  | 5,543,424<br>1,530,000 |  |
| 2.         | Stock Option  |                      |                        |                        |  |
| 3.         | Sweat Equity  |                      |                        |                        |  |
| 4.         | . Commission<br>- as % of profit<br>- others, specify   | 600,000              | 600,000                | 1,200,000              |  |
| 5.         | Others, please specify  |                      |                        |                        |  |
|            | Total (A)   | 4,521,712            | 3,751,712              | 8,273,424              |  |
|            | Ceiling as per the Act  |                      |                        |                        |  |

#### B. Remuneration to other directors:

| SI. No | Particulars of Remuneration  |                  | Name of Directors        |             |                       |         |  |
|--------|--|------------------|--------------------------|-------------|-----------------------|---------|--|
| 1      | Independent Directors  |                  | Sanghamitra<br>Mukherjee | Vijay Mehta | Swapan<br>Chakraborty |         |  |
|        | <ul> <li>Fee for attending board /<br/>committee meetings</li> <li>Commission</li> <li>Others, please specify</li> </ul> |                  | 78,000                   | 134,000     | 137,000               | 349,000 |  |
|        | Total (1)  |                  |                          |             |                       |         |  |
| 2      | Other Non-Executive Directors  | Aparesh<br>Nandi |                          |             |                       |         |  |
|        | <ul> <li>Fee for attending board /<br/>committee meetings</li> <li>Commission</li> <li>Others, please specify</li> </ul> | 85,000           |                          |             |                       | 85,000  |  |
|        | Total (2)  |                  |                          |             |                       |         |  |
|        | Total (B)=(1+2)  |                  |                          |             |                       |         |  |
|        | Total Managerial Remuneration  | 85,000           | 78,000                   | 134,000     | 137,000               | 434,000 |  |
|        | Overall Ceiling as per the Act   |                  |                          |             |                       |         |  |

### C. REMUNERATION TO KEY MANAGERIAL PERSONNEL OTHER THAN MD / MANAGER/WTD

| SI. No. | Particulars of Remuneration                       |           | Key Managerial Per | rsonnel   |           |
|---------|---|-----------|--------------------|-----------|-----------|
|         |   | CO0       | Company Secretary  | CFO       | Total     |
|         |   |           |                    |           |           |
| 1       | Gross salary                                      |           |                    |           |           |
|         | (a) Salary as per provisions contained in section | 1,317,612 | 838,586            | 2,471,712 | 4,627,910 |
|         | 17(1) of the Income-tax Act, 1961                 |           |                    |           |           |
|         | (b) Value of perquisites u/s 17(2) Income-tax     |           |                    | 6,80,000  | 6,80,000  |
|         | Act, 1961   |           |                    |           |           |
|         | (c) Profits in lieu of salary under section 17(3) |           |                    |           |           |
|         | Income-tax Act, 1961                              |           |                    |           |           |
| 2       | Stock Option                                      |           |                    |           |           |
| 3       | Sweat Equity                                      |           |                    |           |           |
| 4       | Commission  |           |                    |           |           |
|         | - as % of profit                                  |           |                    | 600,000   | 600,000   |
|         | - others, specify                                 |           |                    |           |           |
| 5       | Others, please specify                            |           |                    |           |           |
|         | Total   | 1,317,612 | 838,586            | 3,751,712 | 5,907,910 |

## VII. PENALTIES / PUNISHMENT/ COMPOUNDING OF OFFENCES: NIL

| Туре                   | Section of the | Brief       | Details of Penalty /   | Authority | Appeal made, |
|------------------------|----------------|-------------|------------------------|-----------|--------------|
|                        | Companies Act  | Description | Punishment/Compounding | [RD/ NCLT | if any (give |
|                        |                |             | fees imposed           | /COURT]   | Details)     |
| A.COMPANY              |                |             |                        |           |              |
| Penalty                |                |             |                        |           |              |
| Punishment             |                |             |                        |           |              |
| Compounding            |                |             |                        |           |              |
| B. DIRECTORS           |                |             |                        |           |              |
| Penalty                |                |             |                        |           |              |
| Punishment             |                |             |                        |           |              |
| Compounding            |                |             |                        |           |              |
| C. OTHER OFFICERS IN D | DEFAULT        |             |                        |           |              |
| Penalty                |                |             |                        |           |              |
| Punishment             |                |             |                        |           |              |
| Compounding            |                |             |                        |           |              |

#### Statement containing salient features of the financial statement of subsidiaries/ associate companies/ joint ventures

Part "A": Subsidiaries

| Name of the subsidiary  | nil |  |
|---|-----|--|
| 1. Reporting period for the subsidiary concerned, if different from the |     |  |
| holding company's reporting period                                      |     |  |
| 2. Reporting currency and Exchange rate as on the last date of the      |     |  |
| relevant Financial year in the case of foreign subsidiaries.            |     |  |
| 3. Share capital  |     |  |
| 4. Reserves & surplus   |     |  |
| 5. Total assets   |     |  |
| 6. Total Liabilities  |     |  |
| 7. Investments  |     |  |
| 8. Turnover   |     |  |
| 9. Profit before taxation   |     |  |
| 10. Provision for taxation  |     |  |
| 11. Profit after taxation   |     |  |
| 12. Proposed Dividend   |     |  |
| 13. % of shareholding   |     |  |

The following information shall be furnished:-

1. Names of subsidiaries which are yet to commence operations - NIL

2. Names of subsidiaries which have been liquidated or sold during the year. - NIL

### Part "B": Associates and Joint Ventures – Details given in balance sheet vide note no 29.

| Name of Associates/ Joint Ventures   |  |
|--|--|
| 1. Latest audited Balance Sheet Date   |  |
| 2. Shares of Associate/Joint Ventures held by the company on the year end    |  |
| No. Amount of Investment in Associates/ Joint Venture Extend of Holding %    |  |
| 3. Description of how there is significant influence                         |  |
| 4. Reason why the associate/joint venture is not consolidated                |  |
| 6. Networth attributable to Shareholding as per latest audited Balance Sheet |  |
| 7. Profit / Loss for the year  |  |
| i. Considered in Consolidation   |  |
| ii. Not Considered in Consolidation  |  |

The following information shall be furnished:-

1. Names of associates or joint ventures which are yet to commence operations -NA

2. Names of associates or joint ventures which have been liquidated or sold during the year.-NA

#### Annexure 2

Disclosure of particulars of contracts/arrangements entered into by the company with related parties referred to in sub-section (1) of section 188 of the Companies Act, 2013 including certain arms length transactions under third proviso thereto

- 1. Details of contracts or arrangements or transactions not at arm's length basis -NA
  - (a) Name(s) of the related party and nature of relationship
  - (b) Nature of contracts/arrangements/transactions
  - (c) Duration of the contracts / arrangements/transactions
  - (d) Salient terms of the contracts or arrangements or transactions including the value, if any
  - (e) Justification for entering into such contracts or arrangements or transactions
  - (f) Date(s) of approval by the Board
  - (g) Amount paid as advances, if any:
  - (h) Date on which the special resolution was passed in general meeting as required under first proviso to section 188
- 2. Details of material contracts or arrangement or transactions at arm's length basis
  - (a) Name(s) of the related party and nature of relationship 1. EMC-BCPL-SUBIR JV 5. BCPL-EMC JV 6. Consultancy service Ms Saakshi Singh
  - (b) Nature of contracts/arrangements/transactions Advance against Work Contracts and Consultancy service
  - (c) Duration of the contracts / arrangements/transactions : 1 year
  - (d) Salient terms of the contracts or arrangements or transactions including the value, if any:
  - (e) Date(s) of approval by the Board, if any: 10.05.2019
  - (f) Amount paid as advances, if any: Details provided in the financial statements

#### ANNEXURE 3

# PARTICULARS OF EMPLOYEES PURSUANT TO SECTION 134(3)(Q) OF THE COMPANIES ACT, 2013 READ WITH RULE 5(2) & 5(3) OF THE COMPANIES (APPOINTMENT AND REMUNERATION OF MANAGERIAL PERSONNEL) RULES, 2014

| Nar | ne  | Designation/ | Remunera | Nature of     | Qualification | Experience | Date of   | Age       | Previous |
|-----|---|--------------|----------|---------------|---------------|------------|-----------|-----------|----------|
|     |   | Nature of    | tion     | employment    |               | (years)    | commence  |           | employm  |
|     |   | Duties       |          | (whether      |               |            | ment of   |           | ent or   |
|     |   |              |          | contractual   |               |            | employme  |           | Position |
|     |   |              |          | or otherwise) |               |            | nt in the |           | held     |
|     |   |              |          |               |               |            | Company   |           |          |
|     |   |              |          |               |               |            |           |           |          |
| Α.  | A. Employed Throughout the year and in receipt of remuneration aggregating Rs 1,02,00,000/- or more -NIL      |              |          |               |               |            |           |           |          |
| В.  | B. Employed Throughout the year and in receipt of remuneration aggregating Rs 8,50, 000/- or more per month – |              |          |               |               |            |           | r month – |          |
|     | NIL   |              |          |               |               |            |           |           |          |
| С.  | Employed Throughout the year or part thereof and in receipt of remuneration in the year which in aggregate is |              |          |               |               |            |           |           |          |
|     | in excess of that drawn by the Managing Director or Whole Time Director or Manager - NIL                      |              |          |               |               |            |           |           |          |

Annexure 4

#### SECRETARIAL AUDIT REPORT

FOR THE FINANCIAL YEAR ENDED 31<sup>ST</sup> MARCH 2020 [Pursuant to section 204(1) of the Companies Act, 2013 and rule No.9 of the Companies (Appointment and Remuneration Personnel) Rules, 2014]

#### SECRETARIAL AUDIT REPORT

FOR THE FINANCIAL YEAR ENDED 31<sup>ST</sup> MARCH 2020

To, The Members, BCPL Railway Infrastructure Limited

I/We have conducted the secretarial audit of the compliance of applicable statutory provisions and the adherence to good corporate practices by BCPL Railway Infrastructure Limited (hereinafter called the company). Secretarial Audit was conducted in a manner that provided me/us a reasonable basis for evaluating the corporate conducts/statutory compliances and expressing my opinion thereon.

Based on my / our verification of the BCPL Railway Infrastructure Limited books, papers, minute books, forms and returns filed and other records maintained by the company and also the information provided by the Company, its officers, agents and authorized representatives during the conduct of secretarial audit, I/We hereby report that in my/our opinion, the company has, during the audit period covering the financial year ended on 31<sup>st</sup>, March 2020 complied with the statutory provisions listed hereunder and also that the Company has proper Board processes and compliance-mechanism in place to the extent, in the manner and subject to the reporting made hereinafter:

I/we have examined the books, papers, minute books, forms, returns and filings/submissions with stock exchanges, and other records maintained by BCPL Railway Infrastructure Limited ("the Company") for the financial year ended on 31<sup>st</sup>, March 2020 according to the provisions of:

- (i) The Companies Act, 2013 (the Act) and the rules made thereunder;
- (ii) The Securities Contracts (Regulation) Act, 1956 ('SCRA') and the rules made thereunder;
- (iii) The Depositories Act, 1996 and the Regulations and Bye-laws framed thereunder;
- (iv) Foreign Exchange Management Act, 1999 and the rules and regulations made thereunder to the extent of Foreign Direct Investment, Overseas Direct Investment and External Commercial Borrowings;
- (v) The following Regulations and Guidelines prescribed under the Securities and Exchange Board of India Act, 1992 ('SEBI Act'):-
  - (a) The Securities and Exchange Board of India (Substantial Acquisition of Shares and Takeovers) Regulations, 2011;
  - (b) The Securities and Exchange Board of India (Prohibition of Insider Trading) Regulations, 2015;
  - (c) The Securities and Exchange Board of India (Issue of Capital and Disclosure Requirements) Regulations, 2009;
  - (d) The Securities and Exchange Board of India (Listing Obligations and Disclosure Requirements) Regulations, 2015
  - (e) The Securities and Exchange Board of India (Share based employee benefits) Regulations, 2014;
  - (f) The Securities and Exchange Board of India (Issue and Listing of Debt Securities) Regulations, 2008;
  - (g) The Securities and Exchange Board of India (Registrars to an Issue and Share Transfer Agents) Regulations, 1993 regarding the Companies Act and dealing with client;
  - (h) The Securities and Exchange Board of India (Delisting of Equity Shares) Regulations, 2009; and
  - (i) The Securities and Exchange Board of India (Buyback of Securities) Regulations, 1998;
- (vi) Other laws as may be applicable specifically to the company.
  - a. The Contract Labour (Regulation and Abolition) Act-1970
  - b. The Indian Electricity Act, 2003, Indian Electricity Rules, 1956 and regulations made thereunder

BCPL ANNUAL REPORT - 2019-20-31

- c. The Trade Marks Act, 1999
- d. The Workmen's Compensation Act, 1923
- e. The Minimum Wages Act, 1948 and Rules 1950
- f. General conditions of contract and Provisions Regarding Safety At Work Site in Contracts under Indian Railways.

I/we have also examined compliance with the applicable clauses of the following:

- (i) Secretarial Standards issued by The Institute of Company Secretaries of India.
- (ii) Being an listed company the Listing Agreements with Stock Exchange(s), are applicable;

I/We have checked the compliance with the provisions of the Standard Listing Agreement entered by the Company with BSE Limited and also with the provisions of the Securities and Exchange Board of India (Listing Obligations and Disclosure Requirements) Regulations, 2015, to the extent applicable during the period under review and to the best of our knowledge, belief and understanding, we are of the view that the Company has complied with the secretarial functions and board processes complied with the applicable provisions thereof during the period under review.

During the period under review, the Company has complied with the provisions of the Act, Rules, Regulations, Guidelines, Standards, etc. mentioned above subject to the following observations:

**I/we further report that** The Board of Directors of the Company is duly constituted with proper balance of Executive Directors, Non-Executive Directors and Independent Directors and a Woman Director. The changes in the composition of the Board of Directors that took place during the period under review were carried out in compliance with the provisions of the Act.

Adequate notice is given to all directors to schedule the Board Meetings, agenda and detailed notes on agenda were sent at least seven days in advance, and a system exists for seeking and obtaining further information and clarifications on the agenda items before the meeting and for meaningful participation at the meeting.

Majority decision is carried through and recorded as part of the minutes.

**I/we further report that** there are adequate systems and processes in the company commensurate with the size and operations of the company to monitor and ensure compliance with applicable laws, rules, regulations and guidelines.

**I/we further report that** during the audit period the company has complied with all the relevant provisions as may be applicable relating to share issue and other specific events / actions having a major bearing on the company's affairs in pursuance of the above referred laws, rules, regulations, guidelines, standards, etc. referred to above. The Company did not have the following issues during the year under consideration-

- (i) Right/Preferential issue of shares / debentures/sweat equity /, etc.
- (ii) Redemption / buy-back of securities
- (iii) Major decisions taken by the members in pursuance to section 180 of the Companies Act, 2013
- (iv) Merger / amalgamation / reconstruction, etc.
- (v) Foreign technical collaborations

**I/we further report that** during the audit period the company has complied with all the relevant provisions as may be applicable relating to Public issue in pursuance of the above referred laws, rules, regulations, guidelines, standards, etc. referred to above.

Signature Name of Company Secretary in practice / Firm – Arvind Bajpai Address: 1<sup>st</sup> Floor Room No. 30, 161/1, M.G. Road, Kolkata 700007 ACS/FCS No.: A30634 C P No.: 11186

Place : Kolkata Date : 30-06-2020

#### CERTIFICATE OF NON-DISQUALIFICATION OF DIRECTORS (Pursuant to Regulation 34(3) and Schedule V Para C clause (10)(i) of the SEBI (Listing Obligations and Disclosure Requirements) Regulations, 2015)

To, The Members of BCPL Railway Infrastructure Limited 112 Raja Ram Mohan Roy Sarani, Kolkata 700009

I/We have examined the relevant registers, records, forms, returns and disclosures received from the Directors of BCPL Railway Infrastructure Limited having CIN L51109WB1995PLC075801 and having registered office at 112 Raja Ram Mohan Roy Sarani, Kolkata 700009 (hereinafter referred to as 'the Company'), produced before me/us by the Company for the purpose of issuing this Certificate, in accordance with Regulation 34(3) read with Schedule V Para-C Sub clause 10(i) of the Securities Exchange Board of India (Listing Obligations and Disclosure Requirements) Regulations, 2015.

In my/our opinion and to the best of my/our information and according to the verifications (including Directors Identification Number (DIN) status at the portal www.mca.gov.in) as considered necessary and explanations furnished to me / us by the Company & its officers, I/We hereby certify that none of the Directors on the Board of the Company as stated below for the Financial Year ending on 31st March, 2020 have been debarred or disqualified from being appointed or continuing as Directors of companies by the Securities and Exchange Board of India, Ministry of Corporate Affairs, or any such other Statutory Authority.

| Sr. No. | Name of Director      | DIN      | Date of appointment in Company |
|---------|-----------------------|----------|--------------------------------|
| 1       | Aparesh Nandi         | 00722439 | 08.12.1995                     |
| 2       | Jayanta Kumar Ghosh   | 00722445 | 26.11.2001                     |
| 3       | Sanghamitra Mukherjee | 07203827 | 28.02.2018                     |
| 4       | Swapan Chakraborty    | 00458410 | 28.02.2018                     |
| 5       | Uday Narayan Singh    | 00722449 | 19.06.2008                     |
| 6       | Vijay Mehta           | 07203788 | 28.02.2018                     |

Ensuring the eligibility of for the appointment / continuity of every Director on the Board is the responsibility of the management of the Company. Our responsibility is to express an opinion on these based on our verification. This certificate is neither an assurance as to the future viability of the Company nor of the efficiency or effectiveness with which the management has conducted the affairs of the Company.

Place: Kolkata Date : 30-06-2020 Signature Name: Arvind Bajpai Membership No.: A30634 CP No.: 11186

### ANNEXURE – 5

#### CORPORATE GOVERNANCE REPORT

### For the year ended 31<sup>st</sup> March, 2020

In accordance with the provisions of Regulations 17 to 27, 46(2)(b) to (i) and Para C, D and E of Schedule V of the Securities and Exchange Board of India (Listing and Disclosure Requirements) Regulations, 2015 ("Listing Regulations") the report containing the details of Corporate Governance at BCPL Railway Infrastructure Limited is as follows:

Corporate Governance provides that at Company is directed in such a way that it performs efficiently and effectively, keeping in view the long term interest of the stakeholders, while respecting laws and regulations of the land and contributing, as a responsible corporate citizen, to the national exchequers.

The Company believes that credibility vests in Corporate Governance procedures which help maintain professional, transparent, ethical and perpetual business. It encourages all its stakeholders' co-operation is enhanced as the Company adheres to the best governance practices.

#### BOARD OF DIRECTORS

The Board has an optimum combination of Executive and Non-Executive Directors.

The Board comprises of 6 Directors of which, 2 are Executive Promoter Directors, 1 is Non-Executive Promoter Director and 3 are Non-Executive Independent Directors.

The Chairman of the Board is a Non-Executive Promoter Director.

Pursuant to the Companies Act, 2013 ("the Act"), the terms of Independent Directors would extend to a period of 5 years from the date of appointment.

The names, designation, directorships and committee membership held by them as on 31<sup>st</sup> March, 2020 in other companies are as follows:

| Name of<br>Director       | Status/ Designation                                      | Directorship<br>in other<br>companies<br>incorporated | Membership/Chairmanship across all other companiesin which acting as a DirectorCommitteeChairmanshipMembership |   |   |
|---------------------------|--|---|--|---|---|
| Mr Aparesh<br>Nandi       | Non-Executive<br>Director/Promoter                       | in India<br>3   | 1  | 0 | 1 |
| Mr Jayanta<br>Kumar Ghosh | (Non-Independent)<br>Managing<br>Director/Promoter       | 3   | 1  | 0 | 1 |
| Mr Uday                   | (Executive, Non-<br>Independent)<br>Executive Director & | 5   | 0  | 0 | 0 |

| Narayan     | CFO /Promoter (Non-    |   |   |   |   |
|-------------|------------------------|---|---|---|---|
| Singh       | Independent)           |   |   |   |   |
|             |                        |   |   |   |   |
| Mr Vijay    | Non-Executive Director | 1 | 3 | 0 | 0 |
| Mehta       | (Independent)          |   |   |   |   |
|             |                        |   |   |   |   |
| Dr          | Non-Executive Director | 1 | 2 | 1 | 1 |
| Sanghamitra | (Independent, Lady     |   |   |   |   |
| Mukherjee   | Director)              |   |   |   |   |
|             |                        |   |   |   |   |
| Mr Swapan   | Non-Executive Director | 2 | 0 | 0 | 0 |
| Kumar       | (Independent)          |   |   |   |   |
| Chakraborty |                        |   |   |   |   |
|             |                        |   |   |   |   |

Notes:

- Includes directorships in private companies also but does not include body corporate incorporated outside India.
- The status of Independence is as per the requirement of the provisions of the Act as well as the Listing Regulations.

As per Regulation 46(2)(b) of the Listing Regulations, the Company has issued formal letters of appointment to the Independent Directors.

#### MEETINGS AND ATTENDANCE:

Pursuant to Section 173(1) of Companies Act, 2013, Six Board Meetings were held during the year 2019-20 and the intervening period between two consecutive meetings did not exceed one hundred and twenty days.

The dates of Board Meetings were as follows :

| Date of the meeting | No. of Directors attended the meeting |
|---------------------|---------------------------------------|
| 10.05.2019          | 4                                     |
| 26.07.2019          | 5                                     |
| 06.11.2019          | 6                                     |
| 30.11.2019          | 6                                     |
| 04.02.2020          | 6                                     |
| 17.03.2020          | 5                                     |

The number of Board Meetings attended and the attendance of Directors at the last Annual General Meeting during the Financial Year 2019-20 are as mentioned below :

| SR NO. | NAME OF DIRECTOR            | NO. OF MEETINGS | ATTENDANCE AT THE AGM<br>HELD ON 28 <sup>TH</sup> JUNE, 2019 |
|--------|-----------------------------|-----------------|--|
| 1      | Aparesh Nandi               | 5               | Yes  |
| 2      | Uday Narayan Singh          | 5               | Yes  |
| 3      | Jayanta Kumar Ghosh         | 6               | Yes  |
| 4      | Mr Vijay Mehta              | 5               | Yes  |
| 5      | Dr Sanghamitra Mukherjee    | 5               | Yes  |
| 6      | Mr Swapan Kumar Chakraborty | 6               | Yes  |

#### NOTES :

A. Dr Sanghamitra Mukherjee, Mr Vijay Mehta and Mr Swapan Chakraborty are the Independent Directors of the Company.

B. Compensation paid/payable to Executive Directors and to Non – Executive Directors is given under "Remuneration" section of the report.

C. Other than the Executive Directors, Independent Directors are entitled to a sitting fee of Rs 10,000/- for every Board Meeting and Rs 7,000/- for every committee meetings attended by them.

D. Required quorum was present in all the meetings.

#### COMMITTEES OF BOARD

#### a. Audit Committee

The details of composition of the Audit Committees of the Board of Directors are as under:-

| SI. | Name                     | Chairman/ |
|-----|--------------------------|-----------|
| No. |                          | Members   |
| 1   | Vijay Mehta              | Chairman  |
| 2   | Swapan Kumar Chakraborty | Member    |
| 3   | Uday Narayan Singh       | Member    |

The powers of the Audit Committee shall include the following: 1.To investigate any activity within its terms of reference; 2. To seek information from any employee; 3. To obtain outside legal or other professional advice; 4. To secure attendance of outsiders with relevant expertise, if it considers necessary.

The role of the Audit Committee shall include the following:

- 1. Overview of the company's financial reporting process and the disclosure of its financial information to ensure that the financial statement is correct, sufficient and credible.
- 2. Recommending to the Board, the appointment, re-appointment and, if required, the replacement BCPL ANNUAL REPORT 2019-20- 36

or removal of the statutory auditor and the fixation of audit fees.

- 3. Approval of payment to statutory auditors for any other services rendered by the statutory auditors.
- 4. Reviewing, with the management, the annual financial statements before submission to the board for approval, with particular reference to:
  - a) Matters required to be included in the Director's Responsibility Statement to be included in the Board's report;
  - b) Changes, if any, in accounting policies and practices and reasons for the same;
  - Major accounting entries involving estimates based on the exercise of judgment by management;
  - d) Significant adjustments made in the financial statements arising out of audit findings;
  - e) Compliance with listing and other legal requirements relating to financial statements;
  - f) Disclosure of any related party transactions; g. Qualifications in the draft audit report.
- 5. Reviewing, with the management, the quarterly financial statements before submission to the board for approval
- 6. Reviewing, with the management, the statement of uses / application of funds raised through an issue (public issue, rights issue, preferential issue, etc.), the statement of funds utilized for purposes other than those stated in the offer document/prospectus/notice and the report submitted by the monitoring agency monitoring the utilisation of proceeds of a public or rights issue, and making appropriate recommendations to the Board to take up steps in this matter.
- 7. Review and monitor the auditor's independence and performance, and effectiveness of audit process.
- 8. Reviewing, with the management, performance of statutory and internal auditors, and adequacy of the internal control systems.
- 9. Reviewing the adequacy of internal audit function, if any, including the structure of the internal audit department, staffing and seniority of the official heading the department, reporting structure coverage and frequency of internal audit.
- 10. Discussion with internal auditors any significant findings and follow up there on.
- 11. Reviewing the findings of any internal investigations by the internal auditors into matters where there is suspected fraud or irregularity or a failure of internal control systems of a material nature and reporting the matter to the board.
- 12. Discussion with statutory auditors before the audit commences, about the nature and scope of audit as well as post-audit discussion to ascertain any area of concern.
- 13. To look into the reasons for substantial defaults in the payment to the depositors, debenture

holders, shareholders (in case of non payment of declared dividends) and creditors.

- 14. To review the functioning of the Whistle Blower mechanism, if any.
- 15. Approval of appointment of CFO (or, the whole-time Finance Director or any other person heading the finance function or discharging that function) after assessing the qualifications, experience & background, etc. of the candidate.
- 16. Approval or any subsequent modification of transactions with related parties.
- 17. Scrutiny of inter-corporate loans and investments.
- 18. Valuation of undertakings or assets of the Company, whenever necessary.
- 19. Evaluation of internal financial controls and risk management systems.
- 20. Review of management discussion and analysis report, management letters issued by the statutory auditors, etc.
- 21. Carrying out any other function as is mentioned in the terms of reference of the Audit Committee.

The Audit Committee shall mandatorily review the following information:

- 1. Management discussion and analysis of financial condition and results of operations;
- 2. Statement of significant related party transactions (as defined by the audit committee), submitted by management;
- 3. Management letters / letters of internal control weaknesses issued by the statutory auditors;
- 4. Internal audit reports relating to internal control weaknesses; and
- 5. The appointment, removal and terms of remuneration of the Chief internal auditor, Peer Review Auditor, if any.

#### During the year 2019-20, five Audit committee meetings were held :

| Date of the meeting | No. of Directors attended<br>the meeting |
|---------------------|--|
| 10.05.2019          | 2  |
| 26.07.2019          | 3  |
| 06.11.2019          | 3  |
| 04.02.2020          | 3  |
| 17.03.2020          | 2  |

The number of Audit Committee Meetings attended by the Directors during the Financial Year 2019-20 are as mentioned below :

| SR NO. | NAME OF DIRECTOR            | POSITION | NO. OF<br>MEETINGS<br>ATTENDED |
|--------|-----------------------------|----------|--------------------------------|
| 1      | Mr Vijay Mehta              | Chairman | 4                              |
| 2      | Mr Swapan Kumar Chakraborty | Member   | 5                              |
| 3      | Uday Narayan Singh          | Member   | 4                              |

Notes :

- i) Other than the Executive Director, Independent Directors are entitled to a sitting fee of Rs 7,000/for every committee meetings attended by them.
- ii) The quorum for the Independent Directors was complied with during the year.

#### b. Nomination & Remuneration Committee

The details of composition of the Nomination & Remuneration Committee of the Board of Directors are as under:-

| SI. | Name                  | Chairman/ Members |
|-----|-----------------------|-------------------|
| No. |                       |                   |
| 1   | Sanghamitra Mukherjee | Chairperson       |
|     |                       |                   |
| 2   | Vijay Mehta           | Member            |
|     |                       |                   |
| 3   | Aparesh Nandi         | Member            |
|     |                       |                   |

During the year 2019-20, four Nomination and Remuneration committee meetings were held :

| Date of the meeting | No. of Directors attended the meeting |
|---------------------|---------------------------------------|
| 09.05.2019          | 2                                     |
| 26.07.2019          | 2                                     |
| 06.11.2019          | 3                                     |
| 04.02.2020          | 3                                     |

The number of Nomination and Remuneration Meetings attended by the Directors during the Financial Year 2019-20 are as mentioned below :

| SR NO. | NAME OF DIRECTOR      | POSITION    | NO. OF<br>MEETINGS<br>ATTENDED |
|--------|-----------------------|-------------|--------------------------------|
| 1      | Sanghamitra Mukherjee | Chairperson | 3                              |
| 2      | Vijay Mehta           | Member      | 3                              |
| 3      | Aparesh Nandi         | Member      | 4                              |

#### Notes :

- i) All Directors are entitled to a sitting fee of Rs 7,000/- for every committee meetings attended by them.
- ii) The quorum for the Independent Directors was complied with during the year.

#### c. Stakeholders' Relationship and Investor Grievance Committee

The details of composition of the Stakeholders' Relationship and Investor Grievance Committee of the Board of Directors are as under:-

| SI. | Name                     | Chairman/ Members |
|-----|--------------------------|-------------------|
| No. |                          |                   |
| 1   | Swapan Kumar Chakraborty | Chairman          |
| 2   | Vijay Mehta              | Member            |
| 3   | Jayanta Kumar Ghosh      | Member            |

During the year 2019-20, four Stakeholders' Relationship and Investor Grievance Committee meetings were held :

| Date of the meeting | No. of Directors attended the meeting |
|---------------------|---------------------------------------|
| 10.05.2019          | 2                                     |
| 26.07.2019          | 3                                     |
| 06.11.2019          | 3                                     |
| 04.02.2020          | 3                                     |

The number of Stakeholders' Relationship and Investor Grievance Committee meetings attended by the Directors during the Financial Year 2019-20 are as mentioned below :

| SR NO. | NAME OF DIRECTOR         | POSITION | NO. OF<br>MEETINGS<br>ATTENDED |
|--------|--------------------------|----------|--------------------------------|
| 1      | Swapan Kumar Chakraborty | Chairman | 4                              |
| 2      | Vijay Mehta              | Member   | 3                              |
| 3      | Jayanta Kumar Ghosh      | Member   | 4                              |

#### Notes :

- i) All Directors are entitled to a sitting fee of Rs 7,000/- for every committee meetings attended by them.
- ii) The quorum for the Independent Directors was complied with during the year.

#### SHAREHOLDERS' COMPLIANTS RECEIVED DURING THE YEAR:

• No of Complaints received during the year

| • | No of Complaints resolved during the year                       | : | NIL |
|---|---|---|-----|
| • | No of Complaints not solved to the satisfaction of shareholders | : | NIL |
| • | Pending Complaints as on 31 <sup>st</sup> March 2020            | : | NIL |

#### d. Internal Complaints Committee

The Company's Internal Complaints Committee has a policy to address internal complaints regarding Sexual Harassment of Women at Workplace as required under the Sexual Harassment of Women at Workplace (Prevention, Prohibition and Redressal) Act 2013.

Composition of the Internal Complaints Committee is as under:

| SI. | Name                  | Chairman/ Members |
|-----|-----------------------|-------------------|
| No. |                       |                   |
| 1   | Sanghamitra Mukherjee | Chairman          |
| 2   | Jayanta Kumar Ghosh   | Member            |
| 3   | Saakshi Singh         | Member            |

During the year 2019-20, no complaint was raised; as such no meetings were held by the Committee members.

#### e. Corporate Social Responsibility Committee

The details of composition of the Corporate Social Responsibility Committee of the Board of Directors are as under:-

| SI. | Name                     | Chairman/ Members |
|-----|--------------------------|-------------------|
| No. |                          |                   |
| 1   | Swapan Kumar Chakraborty | Chairman          |
|     |                          |                   |
| 2   | Vijay Mehta              | Member            |
| 3   | Aparesh Nandi            | Member            |

The Company constituted its Corporate Social Responsibility (CSR) Committee and the policy for discharge of its CSR activities. During the year 2019-20, one committee meeting was held on 26.07.2019. All three members attended the committee meeting.

Notes:

- Mr Swapan Kumar Chakraborty (Chairman), Mr Vijay Mehta (Member) and Aparesh Nandi (Member) attended the meeting on 26.07.2019.
- All Directors are entitled to a sitting fee of Rs 7,000/- for every committee meetings attended by them.
- The quorum for the Independent Directors was complied with during the year.
- Your Company during the current year 2020-21, contributed to CSR activities, through donation of Rs 2,00,000/- to PM Cares Fund and Rs. 50,000/- to the West Bengal State Emergency Relief Fund.

#### GENERAL BODY MEETINGS

| Financial Year | Venue   | Meeting | Date       |
|----------------|---|---------|------------|
| 2018-19        | New Town Business Club Street, No<br>90, Action Area - 1A, Block-AE, New<br>Town, Kolkata - 700 156 | AGM     | 28.06.2019 |
| 2017-18        | 112 Raja Ram Mohan Roy Sarani,<br>Kolkata 700009  | EGM     | 10.05.2018 |
|                |   | AGM     | 02.08.2018 |
| 2016-17        | 112 Raja Ram Mohan Roy Sarani,<br>Kolkata 700009  | AGM     | 26.09.2017 |
|                |   | EGM     | 26.02.2018 |

Date, time and venue of the last three General Meetings are as follows:

#### DISCLOSURES:

- 1. The Company has not entered into any materially significant related party transaction which would have potential conflict with the interest of the Company at large.
- 2. The Company has complied with all the applicable requirements of the Listing Regulations.
- 3. Whistle Blower Policy has been framed by the Company and the Audit Committee is monitoring compliance
- 4. The Company has complied with all the mandatory requirements of Regulation 27(2) of the Listing Regulations and the following non-mandatory requirement has been adopted by the entity:

Non-Executive Chairman's office: Chairman's office is separate from that of Managing Director, CEO & CFO. The chairman is a Non-Executive Promoter Director.

- 5. No penalties or strictures have been imposed on the Company by the SEBI/BSE OR any other statutory authorities on any matter related to capital market.
- 6. The half yearly and annual financial performance of the Company are notified to BSE Ltd and also posted on the Company's website
- 7. The Board has laid down a Code of Conduct for all Board members and the same is uploaded on the Company's website
- 8. The Board has adopted a Code of Practices and Procedures for fair disclosure of Unpublished Price Sensitive information and code of conduct for Prohibition of Insider Trading and the same is uploaded on the Company's website.
- 9. The Board has adopted a policy on Corporate Social Responsibility, Policy on Preservation of Documents and Archival of Documents, Policy on Prevention of Sexual Harassment, Related Party Transaction Policy, Risk Management Policy, Whistle Blower Policy, Remuneration Policy and Policy on Materiality for Disclosure of Events. All the aforesaid policies are uploaded on the Company's website.

# DECLARATION UNDER REGULATION 34(3) READ WITH PART D OF SCHEDULE V OF THE SECURITIES AND EXCHANGE BOARD OF INDIA (LISTING OBLIGATIONS AND DISCLOSURE REQUIREMENTS) REGULATIONS, 2015:

As provided under Regulation 34(3) read with Part D of Schedule V of the Listing Regulations, Board Members have affirmed with the Code of Conduct of the Company for the year ended 31<sup>st</sup> March, 2020. The said Code of Conduct has also been uploaded by the Company in its website : <u>www.bcril.com</u>

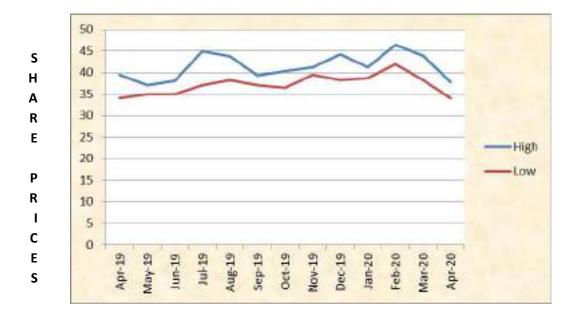
Place: Kolkata Dated: 30/06/2020 Jayanta Kumar Ghosh Managing Director

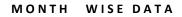
| ANNEXURE – C<br>(Annexure to Corporate Governa | ance Report)  |  |  |  |  |
|--|---|--|--|--|--|
|  | GENERAL SHAREHOLDERS' INFORMATION   |  |  |  |  |
| ANNUAL GENERAL MEETING :                       | Date – 14 <sup>th</sup> August, 2020 (Friday)<br>Time – 4.00 pm<br>VC/OAVM facility provided by CDSL<br>Venue – Registered office of the Company,<br>112 Raja Ram Mohan Roy Sarani,<br>Kolkata 700009.  |  |  |  |  |
| FINANCIAL YEAR 2020 :                          | The accounting year covers the period from 1 <sup>st</sup> April, 2019 to 31 <sup>st</sup> March, 2020<br>Financial Reporting for the half year ending on:<br>30 <sup>th</sup> September, 2019(unaudited) - by 14 <sup>th</sup> November, 2019<br>31 <sup>st</sup> March, 2020 (Audited) – by 30 <sup>th</sup> June, 2020 |  |  |  |  |
| Book Closure Dates                             | : 8 <sup>th</sup> August, 2020 to 14 <sup>th</sup> August, 2020   |  |  |  |  |
| Dividend Payment date                          | : 31 <sup>st</sup> August, 2020   |  |  |  |  |
| Listing on Stock Exchanges                     | : The shares of the Company are listed on:<br>BSE Limited (SME Exchange)<br>Scrip Code-542057<br>Phiroze Jeejeebhoy Towers,<br>Dalal Street, Mumbai -400001   |  |  |  |  |
| DEPOSITORIES :                                 | <ol> <li>The National Securities Depositories Limited</li> <li>4<sup>th</sup> Floor, Trade World, Kamala Mill Compound</li> <li>Senapati Bapat Marg, Lower Parel, Mumbai-400013</li> </ol>  |  |  |  |  |
|  | <ol> <li>Central Depository Services (India) Limited</li> <li>Phiroze Jeejeebhoy Towers, 17<sup>th</sup> Floor, Dalal Street</li> <li>Mumbai - 400001</li> </ol>  |  |  |  |  |
| ISIN   | : INE00SW01015  |  |  |  |  |
| Registrar and Share Transfer A                 | gents :   |  |  |  |  |
| Opp. Vasant Oasis, Makv                        | d, 1 <sup>st</sup> floor, Bharat Tin works Building,<br>vana Road,Marol, Andheri (East),<br>No: 022-62638269,Fax No:022-62638299  |  |  |  |  |

#### COMPLIANCE OFFICER : Ms Devshree Sinha, Company Secretary, Contact: +9674911100, 033-22190085, Fax: 033-22411814; E-MAIL : investors@bcril.com

| Month  | High  | Low   |
|--------|-------|-------|
| Apr-19 | 39.5  | 34    |
| May-19 | 37    | 35    |
| Jun-19 | 38.15 | 35    |
| Jul-19 | 45    | 37    |
| Aug-19 | 43.8  | 38.2  |
| Sep-19 | 39.3  | 37    |
| Oct-19 | 40.4  | 36.5  |
| Nov-19 | 41.2  | 39.5  |
| Dec-19 | 44.25 | 38.25 |
| Jan-20 | 41.25 | 38.65 |
| Feb-20 | 46.5  | 41.9  |
| Mar-20 | 43.95 | 38.3  |
| Apr-20 | 37.85 | 34    |

MARKET PRICE (HIGH/LOW) AT BSE DURING EACH MONTH FOR THE FINANCIAL YEAR 2019-20:





SHAREHOLDING PATTERN AS ON 31<sup>ST</sup> MARCH, 2020:

| SI No. | Category of shareholder        | No of Share<br>holders | No. of fully<br>paid up equity<br>shares held | Shareholding<br>as a % of total<br>no. of shares |
|--------|--------------------------------|------------------------|---|--|
| (1)    | Promoter & Promoter Group      | 8                      | 11863638                                      | 70.9393  |
| (2)    | Public                         | 167                    | 4860000                                       | 29.0607  |
| (3)    | Non Promoter-Non Public        | 0                      | 0   | 0  |
| (4)    | Shares underlying DRs          | 0                      | 0   | 0  |
| (5)    | Shares held by Employee Trusts | 0                      | 0   | 0  |
|        | Total                          | 175                    | 16723638                                      | 100.00   |

BCPL ANNUAL REPORT - 2019-20-45

DEMATERIALIZATION OF SHARES AS ON 31<sup>ST</sup> MARCH 2020: 100% of the Company's shares is held in electronic form.

DISTRIBUTION OF SHAREHOLDING AS AT 31<sup>ST</sup> MARCH, 2020

| Shareholding<br>in quantity | Number of<br>shareholders | No of shares | % to total |
|-----------------------------|---------------------------|--------------|------------|
| 0-5000                      | 58                        | 231983       | 1.39       |
| 5001-10000                  | 19                        | 152000       | 0.91       |
| 10001-20000                 | 34                        | 528000       | 3.16       |
| 20001-30000                 | 13                        | 340000       | 2.03       |
| 30001-40000                 | 9                         | 332000       | 1.99       |
| 40001-50000                 | 4                         | 176017       | 1.05       |
| 50001-100000                | 28                        | 1872000      | 11.19      |
| 100001 &<br>above           | 12                        | 13091638     | 78.28      |
|                             | 177                       | 16723638     | 100.00     |

STORE LOCATION: Vill: Talbanda, P.O. Jugberia, P.S. New Barrackpore, Dist 24 Parganas(North), West Bengal 700110.

FOR ANY QUERY RELATING TO SHAREHOLDING , PLEASE SEND YOUR QUERY /EMAIL AT:

- BCPL Railway Infrastructure Ltd. 112 Raja Ram Mohan Roy Sarani, 113 Kolkata 700009 Contact: +9674911100, 033-22190085, Fax: 033-22411814; E-mail : investors@bcril.com
- 2. Bigshare Services Pvt. Ltd,

1<sup>st</sup> floor, Bharat Tin works Building, Opp. Vasant Oasis, Makwana Road, Marol, Andheri (East), Mumbai 400059, Direct No : 022-62638269, Fax No : 022-62638299 E-mail : info@bigshareonline.com Independent Auditor's Report

To the Shareholders of BCPL Railway Infrastructure Limited.

Report on the Audit of the Standalone Financial Statements

#### Opinion

We have audited the standalone financial statements of **BCPL Railway Infrastructure Limited.** ("the Company"), which comprise the balance sheet as at 31st March 2020, and the statement of profit and loss, and statement of cash flows for the year then ended, and notes to the financial statements, including a summary of significant accounting policies and other explanatory information.

In our opinion and to the best of our information and according to the explanations given to us, the aforesaid standalone financial statements give the information required by the Companies Act, 2013 in the manner so required and give a true and fair view in conformity with the accounting principles generally accepted in India, of the state of affairs of the Company as at March 31, 2020, and its profit, and its cash flows for the year ended on that date.

#### **Basis for Opinion**

We conducted our audit in accordance with the Standards on Auditing (SAs) specified under section 143(10) of the Companies Act, 2013. Our responsibilities under those Standards are further described in the Auditor's Responsibilities for the Audit of the Financial Statements section of our report. We are independent of the Company in accordance with the Code of Ethics issued by the Institute of Chartered Accountants of India together with the ethical requirements that are relevant to our audit of the financial statements under the provisions of the Companies Act, 2013 and the Rules thereunder, and we have fulfilled our other ethical responsibilities in accordance with these requirements and the Code of Ethics. We believe that the audit evidence we have obtained is sufficient and appropriate to provide a basis for our opinion.

#### **Key Audit Matters**

Key audit matters are those matters that, in our professional judgment, were of most significance in our audit of the financial statements of the current period. These matters were addressed in the context of our audit of the financial statements as a whole, and in forming our opinion thereon, and we, based on the information and explanations given to us by the Management, are of the opinion that the Management of the Company is taking adequate steps to address the matters and the stance taken by the Management are not detrimental to the interest of the Company.

| Key Audit Matter   | Response to Key Audit     |  |  |  |
|--------------------|---------------------------|--|--|--|
|                    | Matter                    |  |  |  |
| Slow Movement      | An amount of Rs.          |  |  |  |
| in projects under  | 5,64,,59,225, Pv. Yr.     |  |  |  |
| Joint Venture      | Rs.5,66,81,969 is         |  |  |  |
| with Joint         | involved in three Railway |  |  |  |
| Venture Partner –  | Contracts in which BCPL   |  |  |  |
| M/S. EMC Limited   | is a partner with M/S.    |  |  |  |
| – Note 30(f) of    | EMC Limited. Out of Rs.   |  |  |  |
| Notes to Financial | 5,64,,59,225, Rs.         |  |  |  |
| Statements         | 50,00,000 is due from     |  |  |  |
|                    | M/S. EMC Limited          |  |  |  |
|                    | against the invocation of |  |  |  |
|                    | Bank Guarantee, that      |  |  |  |
|                    | was mobilised by BCPL     |  |  |  |
|                    | on behalf of the Joint    |  |  |  |
|                    | Venture, by the Railways  |  |  |  |
|                    | against termination of    |  |  |  |
|                    | one contract . As         |  |  |  |

|   | explained by the<br>Management, two out of<br>the three contracts are in<br>the final stages of<br>completion and can be<br>completed if M/S. EMC<br>executes the pending<br>works, post which the<br>dues of BCPL can be<br>realised.                            |  |
|---|---|--|
|   | In the opinion of the<br>Management and as per<br>the Minutes of the<br>Meetings between BCPL<br>and EMC, EMC would<br>complete the work.   |  |
|   | <u>Conclusion</u>   |  |
|   | Keeping in view the<br>understanding of the<br>Management in the<br>matter and documentary<br>evidence of discussion<br>with M/S. EMC Ltd., we<br>agree with the<br>Management's<br>perception.   |  |
| As informed by<br>the Management,<br>accounts of the<br>Joint Ventures in<br>which BCPL is a<br>partner have not<br>been prepared for<br>the financial year<br>2019-2020. | The Management is of<br>the view that in absence<br>of any major activities in<br>the Joint Ventures, the<br>financial position or<br>profitability of BCPL is<br>unlikely to experience<br>any major change<br>because of the workings<br>of the Joint Ventures. |  |
|   | <u>Conclusion</u>   |  |
|   | Keeping in view the<br>understanding of the<br>Management in the<br>matter and details of the   |  |

activities in the Joint Ventures produced before us, we agree with the Management's perception.

# Information Other than the Financial Statements and Auditor's Report Thereon

The Company's Board of Directors is responsible for the other information. The other information comprises the Directors' Report but does not include the financial statements and our audit report thereon.

Our opinion on the financial statements does not cover the other information and we do not express any form of assurance conclusion thereon.

In connection with our audit of the financial statements, our responsibility is to read the other information and, in doing so, consider whether the other information is materially inconsistent with the financial statements or our knowledge obtained in the audit or otherwise appears to be materially misstated. If, based on the work we have performed, we that there is conclude а material misstatement of this other information, we are required to report that fact. We have nothing to report in this regard.

#### Responsibilities of Management and Those Charged with Governance for the Financial Statements

The Company's Board of Directors is responsible for the matters stated in section 134(5) of the Companies Act, 2013 ("the Act") with respect to the preparation of these standalone financial statements that give a true and fair view of the financial position, financial performance, and cash flows of the Company in accordance with the accounting principles generally accepted in India,

including the accounting Standards specified under section 133 of the Act. This responsibility also includes maintenance of adequate accounting records in accordance with the provisions of the Act for safeguarding of the assets of the Company and for preventing and detecting frauds and other irregularities; selection and application of appropriate implementation and maintenance of accounting policies; making judgments and estimates that are reasonable and prudent; and design, implementation and maintenance of adequate internal financial controls, that were operating effectively for ensuring the accuracy and completeness of the accounting records, relevant to the preparation and presentation of the financial statement that give a true and fair view and are free from material misstatement. whether due to fraud or error.

In preparing the financial statements, management is responsible for assessing the Company's ability to continue as a going concern, disclosing, as applicable, matters related to going concern and using the going concern basis of accounting unless management either intends to liquidate the Company or to cease operations, or has no realistic alternative but to do so.

The Board of Directors are also responsible for overseeing the company's financial reporting process.

# Auditor's Responsibility for the Audit of the Financial Statements

Our objectives are to obtain reasonable assurance about whether the financial statements as a whole are free from material misstatement, whether due to fraud or error, and to issue an auditor's report that includes our opinion. Reasonable assurance is a high level of assurance, but is not a guarantee that an audit conducted in accordance with SAs will always detect a material misstatement when it exists. Misstatements can arise from fraud or error and are considered material if, individually or in the aggregate, they could reasonably be expected to influence the economic decisions of users taken on the basis of these financial statements.

As part of an audit in accordance with SAs, we exercise professional judgment and maintain professional skepticism throughout the audit. We also:

Identify and assess the risks of material misstatement of the financial statements, whether due to fraud or error, design and perform audit procedures responsive to those risks, and obtain audit evidence that is sufficient and appropriate to provide a basis for our opinion. The risk of not detecting a material misstatement resulting from fraud is higher than for one resulting from error, as fraud may involve collusion, forgery, intentional omissions, misrepresentations, or the override of internal control.

Obtain an understanding of internal control relevant to the audit in order to design audit procedures that are appropriate in the circumstances. The company being a private limited company and also not meeting the criteria for internal financial control over financial reporting , we are not liable for expressing our opinion on whether the company has internal financial controls with reference to Financial Statements in place and the operating effectiveness of such controls.

Evaluate the appropriateness of accounting policies used and the reasonableness of accounting estimates and related disclosures made by management.

Conclude on the appropriateness of management's use of the going concern basis of accounting and, based on the audit evidence obtained, whether a material uncertainty exists related to events or conditions that may cast significant doubt on the Company's ability to continue as a going concern. If we conclude that a material uncertainty exists, we are required to draw attention in our auditor's report to the related disclosures in the financial statements or, if such disclosures are inadequate, to modify our opinion. Our conclusions are based on the audit evidence obtained up to the date of our auditor's report. However, future events or conditions may cause the Company to cease to continue as a going concern.

Evaluate the overall presentation, structure and content of the financial statements, including the disclosures, and whether the financial statements represent the underlying transactions and events in a manner that achieves fair presentation.

Materiality is the magnitude of misstatements in the financial statements that, individually or in aggregate, makes it probable that the economic decisions of a reasonably knowledgeable user of the financial statements may be influenced. We consider quantitative materiality and qualitative factors in (i) planning the scope of our audit work and in evaluating the results of our work; and (ii) to evaluate the effect of any identified misstatements in the financial statements.

We communicate with those charged with governance regarding, among other matters, the planned scope and timing of the audit and significant audit findings, including any significant deficiencies in internal control that we identify during our audit.

We also provide those charged with governance with a statement that we have complied with relevant ethical requirements regarding independence, and to communicate with them all relationships and other matters that may reasonably be thought to bear on our independence, and where applicable, related safeguards.

#### **Other Matter**

We draw attention to the following matters in the Notes to the Standalone financial statements for which no provision has been made in the Accounts:

- a) Note No 30a. to the financial statements which describes the disputed demands in the matter of indirect taxes totalling Rs. 4,14,32,687 plus applicable interest.
- b) An Amount of Rs. 34,07,494 has been claimed by the Company as refund from Income Tax Department but the Income Tax Department has a counter claim of Rs. 42,65,938 against non credit of TDS as reflected in Note No. 30e to the financial statements.
- c) Provision for interest due to MSME against overdue amounts has not been made in the Accounts. The amount of Interest stands at 1,36,810.

Our opinion is not modified in respect of this matter.

# Report on Other Legal and Regulatory Requirements

- As required by the Companies (Auditor's Report) Order, 2016 ("the Order"), as amended, issued by the Central Government of India in terms of sub-section (11) of section 143 of the Act, we give in the "Annexure A" a statement on the matters specified in paragraphs 3 and 4 of the Order.
- 2. As required by section 143 (3) of the Act, we report that:
  - a. we have sought and obtained all the information and explanations which to the best of our knowledge and belief were necessary for the purpose of our audit;
  - b. in our opinion proper books of account as required by law have been kept by the Company so far as it appears from our examination of those books;
  - C. the Balance Sheet, the Statement of Profit and Loss and the Cash Flow Statement dealt with by this Report are in agreement with the books of account

- d. in our opinion, the aforesaid Standalone financial statements comply with the Accounting Standards specified under section 133 of the Act, read with Rule 7 of the Companies (Accounts) Rules,2014.
- e. On the basis of written representations received from the directors as on March 31, 2020 taken on record by the Board of Directors, none of the directors is disqualified as on March 31, 2020 from being appointed as a director in terms of Section 164 (2) of the Act
- f. With respect to the adequacy of the internal financial controls over financial reporting of the Company and the operating effectiveness of such controls, refer to our separate Report in "Annexure B".
- g. In our opinion and to the best of our information and according to the explanations given to us, we report as under with respect to other matters to be included in the Auditor's Report in accordance with Rule 11 of the Companies (Audit and Auditors) Rules, 2014:
- The Company has disclosed the impact of pending litigations on its financial position in its financial statements – Refer Note No.30 to the financial statements;
- II. The Company did not have any long-term contracts including derivatives contracts for which there were any material foreseeable losses.
- III. There were no amounts which required to be transferred by the Company to the Investor Education and Protection Fund.

For Jain Seth & Co. Chartered Accountants

Sd/-

R.K. Sureka Partner Membership No.056451 Firm Regn. No. 002069W Kolkata, June, 30, 2020

"Annexure A" to the Independent Auditors' Report

Referred to in paragraph 1 under the heading 'Report on Other Legal & Regulatory Requirement' of our report of even date to the financial statements of the Company for the year ended March 31,2020.

 (a) The Company has maintained proper records showing full particulars, including quantitative details and situation of fixed assets;

> (b) The Fixed Assets have been physically verified by the management in a phased manner, designed to cover all the items over a period of three years, which in our opinion, is reasonable having regard to the size of the company and nature of its business. Pursuant to the program, a portion of the fixed asset has been physically verified by the management during the year and no material discrepancies between the books records and the physical fixed assets have been noticed.

(C) The title deeds of immovable properties are held in the name of the erstwhile partnership firms M/S. Bapi Construction and M/S. U.K. Construction, which have been taken over by the Company w.e.f 01/04/2008.

 (a) The management has conducted the physical verification of inventory at reasonable intervals.

- b) The discrepancies noticed on physical verification of the inventory as compared to books records which have been properly dealt with in the books of account were not material.
- 3) The Company has not granted any loans, secured or unsecured to companies, firms, Limited Liability partnerships or other parties covered in the Register maintained under section 189 of the Act. Accordingly, the provisions of clause 3 (iii) (a) to (C) of the Order are not applicable to the Company and hence not commented upon.
- 4) In our opinion and according to the information and explanations given to us, the company has complied with the provisions of section 185 and 186 of the Companies Act, 2013 in respect of loans, investments, guarantees, and security with the exception of the facilities availed by Phoenix Overseas Ltd., from Bank of India for which Corporate Guarantee of the Company has been given to Bank of India.
- 5) The Company has not accepted any deposits from the public and hence the directives issued by the Reserve Bank of India and the provisions of Sections 73 to 76 or any other relevant provisions of the Act and the Companies (Acceptance of Deposit) Rules, 2015 with regard to the deposits accepted from the public are not applicable.
- As informed to us, the maintenance of Cost Records has not been specified by the Central Government under sub-section (1) of Section 148 of the Act, in respect of the activities carried on by the company.
- 7) (a) According to information and explanations given to us and on the

basis of our examination of the books of account, and records, the Company has been generally regular in depositing undisputed statutory dues including Provident Fund, Employees State Insurance, Income-Tax, Sales tax, Service Tax, Duty of Customs, Duty of Excise, Value added Tax, Cess and any other statutory dues with the appropriate authorities. According to the information and explanations given to us, no undisputed amounts payable in respect of the above were in arrears as at March 31, 2020 for a period of more than six months from the date on which they became payable.

 b) According to the information and explanation given to us, dues amounting to Rs. 4,14,32,687 on account of , sales tax, service tax, value added tax are outstanding on account of disputes. (Refer Note – No. 30a.)

| Forum<br>where<br>disputes<br>are<br>pending                  | Period<br>to<br>which<br>dispute<br>s relate | Demand<br>As at 31<br>March<br>2020(Rs.) | Demand<br>As at 31<br>March<br>2019(Rs.) |
|---|--|--|--|
| 1) W.B.<br>Appellate<br>&<br>Revisiona<br>I Board,<br>Kolkata | FY<br>2006-<br>07                            | 1,940,811                                | 1,940,811                                |
| 2) W.B.<br>Appellate<br>&<br>Revisiona<br>I Board,<br>Kolkata | FY<br>2005-<br>06                            | 9,224,466                                | 9,224,466                                |
| 3)<br>Commissi<br>oner of<br>Sales Tax,<br>Bhubane<br>swar,   | 01.04.2<br>005 to<br>30.11.2<br>008          | 4,747,350                                | 4,747,350                                |

| Orissa        |       |           |           |
|---------------|-------|-----------|-----------|
| 4)            |       |           |           |
| Customs,      |       |           |           |
| Excise &      |       |           |           |
| Service       |       |           |           |
| Тах           |       |           |           |
| Appelate      | FY    |           |           |
| Tribunal,     | 2008- |           |           |
| Kolkata       | 09    | 4,036,522 | 4,036,522 |
| 5)            | 0.5   | 1,000,022 | 1,000,022 |
| Customs,      |       |           |           |
| Excise &      |       |           |           |
| Service       | FY    |           |           |
| Tax           | 2006- |           |           |
| Appelate      | 07 to | 645,824   | 645,824   |
| Tribunal,     | FY    |           |           |
| Kolkata       | 2011- |           |           |
| **            | 12    |           |           |
| 6)            |       |           |           |
| ,<br>Customs, |       |           |           |
| Excise &      |       |           |           |
| Service       | FY    |           |           |
| Тах           | 2012- | 16,283,25 | 16,283,25 |
| Appelate      | 13 to | 6         | 6         |
| Tribunal,     | FY    |           |           |
| Kolkata       | 2016- |           |           |
| **            | 17    |           |           |
| 7) Asst.      |       |           |           |
| Comm of       |       |           |           |
| Commerc       |       |           |           |
| ial Taxes,    | FY    |           |           |
| Uttar         | 2014- |           |           |
| Pradesh       | 15    | 1,189,478 | 1,189,478 |
| 7) Asst.      | FY    |           |           |
| Comm of       | 2008- |           |           |
| Sales Tax,    | 09 to |           |           |
| Cuttack,      | 2011- |           |           |
| Odisha        | 12    | 3,364,980 | 3,364,980 |

\*\* Excluding Interest and Penalty not yet determined

8) In our opinion and according to the information and explanations given to us, the Company has not defaulted in the repayment of dues to banks. The Company has not taken any loan either from financial institutions other than Banks or from the government and has not issued any debentures.

- 9) In our opinion and according to the information and explanations given to us, the Company has used the funds for the purpose for which the funds were raised through public issue in the earlier year.
- 10) Based upon the audit procedures performed and the information and explanations given by the management, we report that no fraud by the Company or on the company by its officers or employees has been noticed or reported during the year.
- 11) Based upon the audit procedures performed and the information and explanations given by the management, the managerial remuneration has been paid or provided in accordance with the requisite approvals mandated by the provisions of section 197 read with Schedule V to the Companies Act;
- 12) In our opinion, the Company is not a Nidhi Company. Therefore, the provisions of clause 4 (xii) of the Order are not applicable to the Company.
- 13) In our opinion, all transactions with the related parties are in compliance with section 177 and 188 of Companies Act, 2013 and the details have been disclosed in the Financial Statements as required by the applicable accounting standards.
- 14) Based upon the audit procedures performed and the information and explanations given by the management, the company has not made any preferential allotment or private placement of shares or fully or partly convertible debentures during the year under review.

Accordingly, the provisions of clause 3 (xiv) of the Order are not applicable to the Company and hence not commented upon.

- 15) Based upon the audit procedures performed and the information and explanations given by the management, the company has not entered into anv non-cash transactions with directors or persons connected with then. Accordingly, the provisions of clause 3 (xv) of the Order are not applicable to the Company and hence not commented upon.
- 16) In our opinion, the company is not required to be registered under section 45 IA of the Reserve Bank of India Act, 1934 and accordingly, the provisions of clause 3 (xvi) of the Order are not applicable to the Company and hence not commented upon.

For Jain Seth & Co. Chartered Accountants Sd/-R.K. Sureka Partner Membership No.056451 Firm Regn. No. 002069W

Kolkata, June, 30 , 2020

#### Annexure - B to the Auditors' Report Dated – 30/06/2020

Report on the Internal Financial Controls under Clause (i) of Sub-section 3 of Section 143 of the Companies Act, 2013 ("the Act")

We have audited the the internal financial controls over financial reporting of **BCPL RAILWAY INFRASTRUCTURE LIMITED** ('the Company') as of 31-03-2020 in conjunction with our audit of the standalone financial statements of the Company for the year ended on that date.

### Management's Responsibility for Internal Financial Controls

The Company's Management is responsible for establishing and maintaining Internal Financial Control based on "the Internal Control over Financial Reporting criteria established by the Company considering the essential components of internal control stated in the Guidance Note on Audit of Internal Financial Controls over Financial Reporting issued by the Institute of Chartered Accountants of India (ICAI)". These include responsibilities the Design, and Maintenance Implementation of Adequate Internal Financial Controls that were Operating Effectively for ensuring the orderly and efficient conduct of business, including adherence to Company's policies, the safeguarding of its assets, the Prevention and Detection of Frauds and Errors, the accuracy and completeness of the Accounting Records, and the Timely Preparation of Reliable Financial Information, as required under the Act.

#### **Auditors' Responsibility**

Our responsibility is to express an opinion on the Company's Internal Financial Controls over Financial Reporting based on our audit. We conducted our audit in accordance with the Guidance Note on Audit of Internal Financial Control over Financial Reporting (the "Guidance Note") and the Standards on Auditing, issued by ICAI and deemed to be prescribed under section 143(10) of the Companies Act, 2013, to the extent applicable to an audit of Internal Financial Controls, both applicable to an audit of Internal Financial Controls and, both issued by the Institute of Chartered Accountants of India. Those Standards and the Guidance Note require that we comply with ethical requirements and plan and perform the audit to obtain reasonable assurance about whether adequate Internal Financial Controls over Financial Reporting was established and maintained and if such controls operated effectively in all material respects.

Our audit involves performing procedures to obtain audit evidence about the adequacy of the Internal Financial Controls System over Financial Reporting and their Operating Effectiveness. Our audit of Internal Financial Controls over Financial Reporting included obtaining an understanding of Internal Financial Controls over Financial Reporting, assessing the risk that a material weakness exists and testing and evaluating the design and operating effectiveness of Internal Control based on the assessed risk. The procedures selected depend on the Auditor's Judgement, including the Assessment of the Risks of Material Misstatement of the Financial Statements, whether due to Fraud or Error.

We believe that the Audit Evidence we have obtained is sufficient and appropriate to provide a basis for our audit opinion on the Company's Internal Financial Controls System over Financial Reporting.

#### Meaning of Internal Financial Controls over Financial Reporting

A company's Internal Financial Control over Financial Reporting is a process designed to provide reasonable assurance regarding the reliability of financial reporting and the preparation of Financial Statements for External Purposes in accordance with Generally Accepted Accounting Principles. A company's Internal Financial Control over Financial Reporting includes those policies and procedures that:

- Pertain to the maintenance of records that, in reasonable detail, accurately and fairly reflect the transactions and dispositions of the assets of the company;
- (2) Provide reasonable assurance that transactions are recorded as necessary to permit preparation of Financial Statements in accordance with Generally Accepted Accounting Principles, and that receipts and expenditures of the Company are being made only in accordance with authorizations of management and directors of the company; and
- (3) Provide reasonable assurance regarding prevention or timely detection of unauthorized acquisition, use, or disposition of the Company's Assets that could have a material effect on the Financial Statements.

Inherent Limitations of Internal Financial Controls over Financial Reporting

Because of the inherent Limitations of Internal Financial Controls over Financial Reporting, including the possibility of collusion or improper management override of controls, material misstatements due to error or fraud may occur and not be detected. Also, projections of any evaluation of the internal financial controls over financial reporting to future periods are subject to the risk that the internal financial controls over financial reporting may become inadequate because of changes in conditions, or that the degree of compliance with the policies or procedures may deteriorate.

#### Opinion

In our opinion, the Company has, in all material respects, an adequate Internal Financial Controls System over Financial Reporting and such Internal Financial Controls over Financial Reporting were operating effectively as at 31st March 2020, based on "the Internal Financial Controls over Financial Reporting criteria established by the Company considering the essential components of Internal Control stated in the Guidance Note on Audit of Internal Financial Controls Over Financial Reporting issued by the Institute of Chartered Accountants of India."

For Jain Seth & Co. Chartered Accountants

R.K. Sureka Partner Membership No.056451 Firm Regn. No. 002069W

Kolkata, June, 30 , 2020

#### BCPL RAILWAY INFRASTRUCTURE LIMITED BALANCE SHEET AS AT 31 MARCH, 2020

| BREANCE ONLET AS AT ST MARCH, 2020   |           |                     | (Amount in Rs.)     |
|--|-----------|---------------------|---------------------|
| Particulars  | Note No.  | As at 31 March 2020 | As at 31 March 2019 |
| I. EQUITY AND LIABILITIES<br>(1) Shareholders' Funds   |           |                     |                     |
| (a) Share capital  | 2         | 167,236,380         | 167,236,380         |
| ., .   |           |                     |                     |
| (b) Reserves and Surplus   | 3         | 481,038,969         | 403,921,294         |
| (2) Non Current Liabilities  |           |                     |                     |
| (a) Long Term Borrowings   | 4         | 1,172,412           | 1,045,907           |
| (3) Current Liabilities  |           |                     |                     |
| (a) Short Term Borrowings  | 5         | 97,092,176          | 4,923,360           |
| (b) Trade Payables   | 6         | 29,599,868          | 12,130,077          |
| (c) Other Current Liabilities  | 7         | 26,485,552          | 42,174,236          |
| (d) Short Term Provisions  | 8         | 28,321              | 7,044,117           |
| Total  |           | 802,653,678         | 638,475,371         |
| II. ASSETS   |           |                     |                     |
| (1) Non-current Assets   |           |                     |                     |
| (a) Property, Plant & Equipment  | 9         |                     |                     |
| (i) Tangible Assets  |           | 8,965,617           | 8,885,595           |
| (ii) Intangible Assets   |           | 76,598              | 70,762              |
| (b) Non Current Investments  | 10        | 37,990,167          | 38,226,586          |
| (c) Deferred Tax Assets  | 11        | 911,051             | 1,527,549           |
|  | 40        |                     |                     |
| (d) Long Term Loans & Advances   | 12        | 15,877,769          | 15,056,888          |
| (2) Current Assets   |           |                     |                     |
| (a) Inventories  | 13        | 174,810,144         | 168,241,385         |
| (b) Trade Receivables  | 14        | 136,720,971         | 107,974,334         |
| (c) Cash and cash equivalents  | 15        | 1,633,791           | 1,162,387           |
| (d) Short-Term loans and advances  | 16        | 47,364,115          | 52,884,878          |
| (e) Other Current Assets   | 17        | 378,303,455         | 244,445,007         |
| Total -  |           | 802,653,678         | 638,475,371         |
| -  |           | 002,003,070         | 000,470,071         |
| Significant Accounting Policies<br>Note Nos 1 to 34 form an integral part of the Financial<br>Statements | 1         |                     |                     |
| As per our report of even date   |           |                     |                     |
| For Jain Seth & Co.<br>Chartered Accountants   |           |                     |                     |
|  | Managing  | Director            |                     |
| PK Suraka  |           |                     |                     |
| R.K. Sureka<br>Partner   |           |                     |                     |
|  |           |                     |                     |
| Mem.No. 056451   |           |                     |                     |
| Firm Regn. No. 002069W<br>Kolkata  |           |                     |                     |
| June 30, 2020  | Executive | Director & CFO      | Company Secretary   |
|  |           |                     |                     |

| BCPL RAILWAY INFRASTRUCTURE LIMITED                           |
|---|
| STATEMENT OF PROFIT AND LOSS FOR THE YEAR ENDED 31 MARCH 2020 |

| STATEMENT OF PROFIT AND LOSS F   |             | I LIDED ST MARCH                | (Amount in Rs.)             |
|--|-------------|---------------------------------|-----------------------------|
| Particulars  | Note No.    | Year ended 31<br>March 2020     | Year ended 31 March<br>2019 |
| REVENUE  |             |                                 |                             |
| Revenue From Operations  | 18          | 1,271,677,364                   | 824,488,244                 |
| Other Income   | 19          | 14,816,526                      | 8,879,143                   |
| Increase / (Decrease) in Work-in-Progress  | 20          | 6,568,759                       | (15,052,666)                |
| Total Revenue  |             | 1,293,062,649                   | 818,314,721                 |
| EXPENSES   | -           |                                 |                             |
| Construction & Operating Expenses  | 21          | 1,076,399,528                   | 639,413,109                 |
| Employee Expenses  | 22          | 45,309,835                      | 34,365,545                  |
| Administrative & Other Expenses  | 23          | 24,454,777                      | 19,404,159                  |
| Finance expenses   | 24          | 12,672,047                      | 13,887,980                  |
|  |             | 1,158,836,187                   | 707,070,792                 |
| Profit/(Loss) Before Depreciation & Tax  |             | 134,226,463                     | 111,243,929                 |
| Depreciation expense   |             | 1,554,852                       | 1,085,824                   |
| Profit/(Loss) before exceptional items and tax   |             | 132,671,611                     | 110,158,104                 |
| Exceptional Items - Ref Note 33<br>Profit before tax   |             | <u>1,148,446</u><br>131,523,165 | <u> </u>                    |
| Tax Expenses   |             | 131,323,103                     | 100,704,044                 |
| Current Tax  |             | 33,053,334                      | 30,734,968                  |
| For Earlier Year   |             | 574.197                         |                             |
| Deferred Tax   |             | 616,498                         | (408,391)                   |
|  |             | 34,244,029                      | 30,326,577                  |
| Profit after tax for the year<br>Earnings per equity share   |             | 97,279,136                      | 70,437,467                  |
| (1) Basic  |             | 5.82                            | 4.21                        |
| (2) Diluted  |             | 5.82                            | 4.21                        |
| Significant Accounting Policies<br>Note Nos 1 to 34 form an integral part of the Financial<br>Statements | 1           |                                 |                             |
| As per our report of even date<br>For Jain Seth & Co.<br>Chartered Accountants                           |             |                                 |                             |
|  | Managing [  | Director                        |                             |
| R.K. Sureka<br>Partner<br>Mem.No. 056451<br>Firm Regn. No. 002069W                                       |             |                                 |                             |
| Kolkata<br>June 30, 2020   | Executive [ | Director & CFO                  | Company Secretary           |

#### BCPL RAILWAY INFRASTRUCTURE LIMITED Cash Flow Statement for the year ended March 31, 2019

| ······································                       | 2019-2020                  | 2018-2019                   |
|--|----------------------------|-----------------------------|
| A. Cash Flow from Operating Activities:                      |                            |                             |
| Net Profit Before Tax  | 131,523,165                | 100,764,044                 |
| Adjustments for:   |                            |                             |
| Profit on Sale of Fixed Assets                               | -                          | -                           |
| Write Off/Loss of Investment in Joint Venture                | 320,135                    | 1,590,707                   |
| Profit on Sale of Investments                                | -                          | (13,694)                    |
| Interest Paid  | 12,672,047                 | 13,887,980                  |
| Depreciation, amortisation and impairment                    | 1,554,852                  | 1,085,824                   |
| Operating profit before working capital changes              | 146,070,199                | 117,314,861                 |
| Adjustments for:   |                            |                             |
| (Increase)/Decrease in trade and other receivables           | (156,190,520)              | (121,556,153)               |
| (Increase)/Decrease in inventories                           | (6,568,759)                | 15,052,666                  |
| (Increase)/Decrease in miscellaneous expenditure             | -                          | -                           |
| Increase/(Decrease in Trade Payables)                        | 1,781,108                  | 2,422,603                   |
| Cash generated from operations                               | (14,907,972)               | 13,233,976                  |
| Direct taxes refund/(paid)-net                               | (40,643,328)               | (28,436,391)                |
| Net Cash Flow from operating activities                      | (55,551,300)               | (15,202,414)                |
| B. Cash Flow from Investing Activities:                      |                            |                             |
| Purchase of Fixed Assets                                     | (1 640 700)                | (2 110 150)                 |
| Advance to Bodies Corporate                                  | (1,640,709)<br>(1,714,682) | (2,118,159)<br>(19,746,827) |
| Sale of Fixed Assets   | (1,714,002)                | (19,740,027)                |
| Investment in Joint Venture                                  | -                          | -<br>735,000                |
| Profit on Sale of Investments                                |                            | 13,694                      |
| Purchase of Investments                                      | (02.746)                   |                             |
| Purchase of investments                                      | (83,716)                   | (24,560)                    |
| Net cash (used in) from investing activities                 | (3,439,107)                | (21,140,852)                |
| C. Cash Flow from Financing Activities                       |                            |                             |
| Public Issue Proceeds  | -                          | 147,000,000                 |
| Expenses for Authorised Capital Increase                     | -                          | -                           |
| Expenses for Capital raising                                 | -                          | (19,279,789)                |
| Proceeds from long term borrowings                           | 126,504                    | -                           |
| Repayment of long term borrowings                            | -                          | (4,845,372)                 |
| (Repayments)/Proceeds from short term borrowings (net)       | 92,168,816                 | (77,836,332)                |
| Dividend Paid (Including Dividend Distribution Tax)          | (20,161,461)               | -                           |
| Interest Paid  | (12,672,047)               | (13,887,980)                |
| Net cash (used in) from financing activities                 | 59,461,812                 | 31,150,527                  |
|  |                            |                             |
| Net (decrease)/increase in cash and cash equivalents (A+B+C) | 471,405                    | (5,192,739)                 |
| Cash and cash equivalents at beginning of the year           | 1,162,387                  | 6,355,125                   |
| Cash and cash equivalents at end of the year                 | 1,633,791                  | 1,162,387                   |
|  |                            |                             |

#### Notes

1. Cash Flow statement has been prepared under the indirect method as set out in the Accounting Standard (AS) 3, "Cash Flow Statements" issued by the Institute of Chartered Accountants of India.

2. Previous year figures have been regrouped/reclassified wherever applicable.

As per our Report of even date annexed. FOR JAIN SETH & CO. Chartered Accountants

**Managing Director** 

R.K. Sureka Partner Membership No. 056451 Kolkata June 30, 2020

**Executive Director & CFO** 

**Company Secretary** 

#### **Notes to Financial Statements**

#### Note No.1

#### SIGNIFICANT ACCOUNTING POLICIES:

#### 1.1 Basis of Accounting

The financial statements have been prepared on a going concern basis under the historical cost convention, in accordance, in material respects, with the generally accepted accounting principles in India), the applicable Accounting Standards under sec 133 of the Companies Act, 2013, read with para 7 of the Companies (Accounts) Rules 2014 (as amended) and the relevant provisions of the Companies Act 2013("the 2013 Act") as applicable..

The Company follows mercantile system of accounting and recognises significant items of income and expenditure on accrual basis. Where it is not possible to determine the quantum of accrual with reasonable certainty e.g. insurance and other claims, refund of custom/excise duty etc., these continue to be accounted for on settlement basis.

#### **1.2 Revenue Recognition**

The Company follows the percentage of completion method, as per Accounting Standard -7 on "Construction Contracts" issued by the Institute of Chartered Accountants of India, to recognize revenue in respect of contracts executed. Contract revenue is accounted for on the basis of the bills submitted to clients/bills certified by the clients and does not include material supplied by the clients, free of cost. Other revenue and expenses are accounted for on accrual basis. Insurance premium is fully charged to expense account in year of payment.

#### **1.3 Employee Benefits**

#### (a) Short Term Employee Benefit

All employee benefit payable wholly within twelve months of rendering the services are classified as short term employee benefit. Benefits such as salaries, wages, short- term compensated absences, etc. and the expected cost of bonuss, ex-gratia are recognised in the period in which the employee renders the related services.

#### (b) Post- Employment Benefits

Defined Contribution Plans: The State governed provident fund scheme, employee state insurance scheme and employee pension scheme are defined contribution plans. The contribution paid / payable under the schemes is recognised during the period in which the employee renders the related service.

#### 1.4 Fixed Assets

Fixed assets are stated at original cost, including all incidental expenses incurred upto the installation and commissioning, net of tax/duty credits availed, if any, less accumulated depreciation, accumulated amortisation and cumulative impairment. Assets acquired on hire purchase basis are stated at their cash values, Specific know-how fees paid, if any, relating to plant and machinery is treated as part of cost thereof.

#### Significant Accounting Policies (Contd..)

#### **1.5 Depreciation**

#### Assets carried at historical cost:

Depreciation on fixed assets has been provided on SLM method on prorata basis over the useful life prescribed in schedule II to the Companies Act, 2013 after considering salvage value of five percent of original cost. The Company has considered useful life of assets same as prescribed under the Companies Act, 2013.

#### **1.6 Impairment of Assets**

An asset is treated as impaired when the carrying cost of the asset exceeds its recoverable value. Impairment loss is charged to Profit & Loss A/C. in the year in which the impairment is identified.

#### 1.7 Investment

Long term investment are carried at cost, after providing for any diminution in value, if such diminution is of other than temporary nature. Current investments are carried at lower of cost or market value. The determination of carrying amount of such investments is done on the basis of specific identification.

#### 1.8 Inventories

Inventories comprise of Work in Progress are valued, as under:

Project and construction related work-in-progress at cost till such time the outcome of the job cannot be ascertained reliably and at realizable value thereafter.

#### **1.9 Borrowing costs**

Borrowing costs that are attributable to the acquisition construction or production qualifying asset are capitalized as part of cost of such asset till such time as the asset is ready for its intended use. A qualifying asset is an asset that necessarily requires a substantial/period of time to get ready for its intended use or sale. All other borrowing costs are recognised as an expense in the period in which they are incurred.

#### 1.10 Miscellaneous Expenditure

Preliminary expenditure/share issue expenses are being written off over a period of five years.

#### **1.11 Segments Accounting**

#### (a) Segment Assets and Liabilities

Segment assets include all operating assets used by a segment and consists principally of operating cash, debtors, inventories and fixed assets, net of allowances and provisions which are reported as direct offsets in the Balance Sheet. Segment liabilities include all operating liabilities and consists principally of creditors and accrued liabilities. Segment assets and liabilities do not include deferred income taxes, share capital, reserves, loans, investments, miscellaneous expenditure and profit & loss appropriation account. While most of the assets/liabilities can be directly attributed to the individual segments, the carrying amount of certain assets/liabilities pertaining to both segments are allocated to the segments on a reasonable basis.

#### (b) Segment Revenues and Expenses

All segment revenues and expenses are directly attributable to the segments.

#### 1.12 Taxes on income

Tax on income for the current period is determined on the basis of taxable income and tax credits computed in accordance with the provisions of the income Tax Act, 1961, and based on the expected outcome of assessments/appeals. Deferred tax is recognised on differences between the accounting income and the taxable income for the year, and quantified using the tax rates and laws enacted or substantively enacted as on the Balance sheet date. TDS claim for the year has been made on the basis of the Bills and documents placed before clients and same has not been fully reconciled with form No. 26AS.

Deferred tax assets are recognised and carried forward to the extent that there is a

reasonable certainty that sufficient future taxable income will be available against which such deferred assets can be realised.

#### 1.13 Provisions, Contingent Liabilities and Contingent Assets

Provisions are recognised for liabilities that can be measured only by using a substantial degree of estimation, if

- (a) the Company has a present obligation as a result of a past event,
- (b) a probable outflow of resources is expected to settle the obligation; and
- (c) the amount of the obligation can be reliably estimated.

Reimbursement expected in respect of expenditure required to settle a provision is recognised only when it is virtually certain that the reimbursement will be received.

#### Contingent liability is disclosed in case of

- (a) a present obligation arising from events, when it is not probable that an outflow of resources will be required to settle the obligation,
- (b) a present obligation when no reliable estimate is possible; and
- (c) a present obligation arising from past events where the probability of outflow of resources is not remote.

Contingent Assets are neither recognised, nor disclosed.

Provisions, Contingent Liabilities and Contingent Assets are reviewed at each Balance Sheet date.

#### 1.14 Earnings Per Share

The Company reports Basic and Diluted Earnings per Equity Share in accordance with Accounting Standard – 20 issued by the Institute of Chartered Accountants of India. Basic Earning Per Share has been computed by dividing the net profit after tax attributable to Equity Shareholders by the weighted average number of Equity Per Share outstanding during the year. Diluted Earning Per Share is computed by dividing the net profit after tax attributable to Equity Shareholders by the weighted average number of equity shares and potential new equity shares outstanding during the year. For Basic and Diluted earning per share before extra-ordinary items, the amount of extraordinary items and tax thereon is excluded.

#### 2. SHARE CAPITAL

2.1 Schedule

loound

| No. of Sh  | nares      | Class of Shares | Par Value (Rs.) |          |               |               |
|------------|------------|-----------------|-----------------|----------|---------------|---------------|
| 31.03.20 3 | 31.03.19   | Class of Shares | 31.03.20        | 31.03.19 | 31.03.20(Rs.) | 31.03.19(Rs.) |
| Authorised |            |                 |                 |          |               |               |
| 18,000,000 | 18,000,000 | Equity Shares   | 10              | 10       | 180,000,000   | 180,000,000   |
| · · · · ·  |            |                 |                 |          | 180,000,000   | 180,000,000   |

|   | issueu     |            |               |    |    |             |             |
|---|------------|------------|---------------|----|----|-------------|-------------|
| ſ | 16,723,638 | 16,723,638 | Equity Shares | 10 | 10 | 167,236,380 | 167,236,380 |
| ſ |            |            |               |    |    | 167,236,380 | 167,236,380 |

#### Subscribed & fully paid up

| 16,723,638 | 16,723,638 | Equity Shares | 10 | 10 | 167,236,380 | 167,236,380 |
|------------|------------|---------------|----|----|-------------|-------------|
|            |            |               |    |    | 167,236,380 | 167,236,380 |

**2.2** Equity Shares carry voting rights at the General Meeting of the Company and are entitled to dividend and to participate in surplus, if any, in the event of winding up.

**2.3** The Company does not have any holding company. As such the question of the holding company and ultimate holding company and their subsidiaries/associates holding shares in the Company does not arise.

**2.4** As at the date of signing of the Balance Sheet, the Company does not have any shares reserved for issue under options and contracts.

**2.5** As at the date of signing of the Balance Sheet, the Company has not made any commitments for sale of shares/disinvestment.

**2.6** The Company has made 62,61,819 allotment of equity shares, as bonus shares, by issuing fully paid up bonus shares in ratio of 1:1 on 28/02/2018.

2.7 The Company has not bought back any of its shares during the period of five years from 01.04.15 to 31.03.20

2.8 The Company has not issued any securities convertible into equity/preference shares.

#### 2.9 Reconciliation of number of equity shares outstanding at the beginning and at the end of the year

|   | 31.03                           | .2020        | 31.03                           | 3.2019       |
|---|---------------------------------|--------------|---------------------------------|--------------|
| Particulars   | No. of Shares of<br>Rs. 10 each | Amount (Rs.) | No. of Shares<br>of Rs. 10 each | Amount (Rs.) |
| Number of shares outstanding as at the  |                                 |              |                                 |              |
| beginning of the year   | 16,723,638                      | 167,236,380  | 12,523,638                      | 125,236,380  |
| Add:  |                                 |              |                                 |              |
| Number of shares alloted as fully paid-up bonus shares during the year  |                                 |              |                                 |              |
| Number of shares alloted during the year as fully<br>paid-up pursuant to a contract without payment<br>being received in cash | -                               | -            | -                               | -            |
| Number of shares alloted to employees pursuant to ESOPs/ESPs  | -                               | -            | _                               | -            |
| Number of shares alloted for cash pursuant to public issue  |                                 |              | 4,200,000                       | 42,000,000   |
|   | 16,723,638                      | 167,236,380  | 16,723,638                      | 167,236,380  |
| Less:   |                                 | -            |                                 |              |
| Number of shares bought back during the year  | -                               |              |                                 |              |
| Number of shares outstanding as at the end of the year  | 16,723,638                      | 167,236,380  | 16,723,638                      | 167,236,380  |

**2.10** Share Holders holding more than 5% shares in the Company Equity Shares of Rs. 10 each

|                             | Number of s            | Number of shares held  |                        | Percentage of shares held |  |
|-----------------------------|------------------------|------------------------|------------------------|---------------------------|--|
| Name of shareholder         | As at 31 March<br>2020 | As at 31 March<br>2019 | As at 31 March<br>2020 | As at 31 March<br>2019    |  |
| Aparesh Nandi               | 1,319,574              | 1,319,574              | 7.89                   | 7.89                      |  |
| Kum Kum Nandi               | 1,365,672              | 1,365,672              | 8.17                   | 8.17                      |  |
| Jayanta Kumar Ghosh         | 1,364,006              | 1,364,006              | 8.16                   | 8.16                      |  |
| Aparajita Ghosh             | 1,321,250              | 1,321,250              | 7.90                   | 7.90                      |  |
| Mina Singh                  | 2,359,200              | 2,359,200              | 14.11                  | 14.11                     |  |
| Kanhai Singh                | 2,685,152              | 2,685,152              | 16.06                  | 16.06                     |  |
| Resilient Exports Pvt. Ltd. | 1,122,730              | 1,122,730              | 6.71                   | 6.71                      |  |

#### 3. Reserves & Surplus

| Particulars   | As at<br>31.03.18(Rs.) | Addition during 2018-19 |             | Addition during<br>2019-20 | As at<br>31.03.20(Rs.) |
|---|------------------------|-------------------------|-------------|----------------------------|------------------------|
| Securities Premium Account                                      | 14,232,120             | 85,720,211              | 99,952,331  | -                          | 99,952,331             |
| Surplus in Profit & Loss<br>Account (As per Account<br>annexed) | 233,531,495            | 70,437,467              | 303,968,962 | 77,117,675                 | 381,086,638            |
|   | 247,763,615            | 156,157,679             | 403,921,294 | 77,117,675                 | 481,038,969            |

| Details of Change in Securities Premium Accou           | Int During 2018-19 |              |
|---|--------------------|--------------|
| Utilisation for   | 2019-20            | 2018-19      |
| 1) Issue of Bonus Shares                                | -                  | -            |
| 2) Realised through Public Issue                        |                    | 105,000,000  |
| 3) Capital Issue Expenses                               |                    | (19,279,789) |
| <ol> <li>Authorised Capital Increase Expense</li> </ol> |                    | -            |
|   | -                  | 85,720,211   |

#### **Details of Surplus in Profit & Loss Account**

| Particulars                        | As at 31 March<br>2020(Rs.) | As at 31 March<br>2019(Rs.) |
|------------------------------------|-----------------------------|-----------------------------|
| Balance as per Last Account        | 303,968,962                 | 233,531,495                 |
| Add: Profit for the year           | 97,279,136                  | 70,437,467                  |
| Profit available for appropriation | 401,248,098                 | 303,968,962                 |
| Appropriation                      | -                           | -                           |
| Dividend                           | 16,723,638                  | -                           |
| Dividend Distribution Tax          | 3,437,823                   | -                           |
|                                    | 20,161,461                  | -                           |
| Balance as at the end of the year  | 381,086,638                 | 303,968,962                 |
| 4. Long Term Borrowings            |                             |                             |
| Particulars                        | As at 31 March<br>2020(Rs.) | As at 31 March 2019(Rs.)    |
| Secured                            |                             |                             |
| Term Loans from Banks              | 1,172,412                   | 1,045,907                   |
|                                    | 1,172,412                   | 1,045,907                   |

\*\* Term Loan from Bank is secured by hypothecation of the vehicle financed. The loan is repayable in monthly installments from the date of the loan, by 31.12.2024

#### 5. Short Term Borrowings

| Particulars                                   | As at 31 March<br>2020(Rs.) | As at 31 March<br>2019(Rs.) |
|---|-----------------------------|-----------------------------|
| Secured                                       |                             |                             |
| Working Capital Loan from Banks (Cash Credit) | 97,092,176                  | 4,923,360                   |
|   | 97,092,176                  | 4,923,360                   |

[Secured by hypothecation of all present/future stock and receivables , all present/future fixed assets and personal guarantee of the promoter directors.

6. Trade Payables

| Particulars | As at 31 March<br>2020(Rs.) | As at 31 March<br>2019(Rs.) |
|-------------|-----------------------------|-----------------------------|
| Others      | 29,599,868                  | 12,130,077                  |
|             | 29,599,868                  | 12,130,077                  |

There are 3 nos of micro, small and medium enterprises, to which the company owes an amount of Rs.57,96,861 outstanding for more than 45 days as at 31.03.2020. The interest accrued on the outstanding and calculated as per provisions of MSMED Act amounts to Rs.1,36,810 and the same has not been provided for. This information, as required to be disclosed under the micro, small and medium enterprises development Act, 2006, has been determined to the extent such parties have been identified on the basis of information available to the company.

#### 7. Other Current Liabilities

| Particulars                             | As at 31 March<br>2020(Rs.) | As at 31 March 2019(Rs.) |
|---|-----------------------------|--------------------------|
| Current maturities of long term loans   | 737,393                     | 721,673                  |
| Advance from Customers                  | 11,772,173                  | 28,654,803               |
| Employees benefit liabilities           | 3,643,490                   | 5,625,403                |
| Unpaid Dividend Account - 2018-19       | 4,800                       | -                        |
| Unpaid Dividend Account - 2019-20       | 67,200                      | -                        |
| Statutory dues                          | 3,390,759                   | 2,086,705                |
| Expenses payable                        | 1,729,884                   | 3,953,772                |
| Security Deposit from Sub - Contractors | 5,139,853                   | 1,131,881                |
|   | 26,485,552                  | 42,174,236               |

#### NOTES TO FINANCIAL STATEMENTS

#### 9. PROPERTY, PLANT & EQUIPMENTS TANGIBLE ASSETS

|                        |                          | Gross Carryi                     | ng Amount                           | -                        | Ac                       | cumulated Dep                    | preciation/Impair                  | rment                    | Net Carry                | ing Amount               |
|------------------------|--------------------------|----------------------------------|-------------------------------------|--------------------------|--------------------------|----------------------------------|------------------------------------|--------------------------|--------------------------|--------------------------|
| Description            | As at 31st<br>March 2018 | Addition<br>during the<br>Period | Deduction<br>s during<br>the Period | As at 31st<br>March 2019 | As at 31st<br>March 2018 | Provided<br>During the<br>Period | Deductions<br>during the<br>Period | As at 31st<br>March 2019 | As at 31st<br>March 2019 | As at 31st<br>March 2018 |
| 1. Land                |                          |                                  |                                     |                          |                          |                                  |                                    |                          |                          |                          |
| Free Hold              | 611,582                  | -                                | -                                   | 611,582                  | -                        | -                                | -                                  | -                        | 611,582                  | 611,582                  |
| 2. Building            |                          |                                  |                                     |                          |                          |                                  |                                    |                          |                          |                          |
| Owned                  | 3,282,095                | -                                | -                                   | 3,282,095                | 887,130                  | 115,894                          |                                    | 1,003,023                | 2,279,071.54             | 2,394,965                |
| Lease Hold             | 850,593                  | -                                | -                                   | 850,593                  | 317,824                  | 25,802                           |                                    | 343,626                  | 506,967                  | 532,769                  |
| 3.Furniture & Fixtures | 693,306                  | 68,927                           | -                                   | 762,233                  | 528,307                  | 44,724                           |                                    | 573,031                  | 189,202                  | 164,999                  |
| 4. Office Equipments   | 2,042,996                | 40,889                           |                                     | 2,083,885                | 1,861,878                | 37,101                           |                                    | 1,898,979                | 184,907                  | 181,118                  |
| 5. Plant and Tools     | 2,376,280                | 297,740                          |                                     | 2,674,020                | 813,181                  | 125,379                          |                                    | 938,559                  | 1,735,461                | 1,563,100                |
| 6. Vehicles            | 4,994,108                | 954,828                          |                                     | 5,948,937                | 1,925,807                | 882,687                          |                                    | 2,808,494                | 3,140,443                | 3,068,301                |
| 7. Computers           | 2,024,518                | 190,934                          |                                     | 2,215,452                | 1,655,757                | 241,712                          |                                    | 1,897,468                | 317,984                  | 368,761                  |
|                        |                          |                                  |                                     |                          |                          |                                  |                                    |                          |                          |                          |
| Total                  | 16,875,479               | 1,553,318                        | -                                   | 18,428,797               | 7,989,883                | 1,473,297                        | -                                  | 9,463,180                | 8,965,617                | 8,885,595                |
| Previous Year          | 14,757,320               | 2,118,159                        | -                                   | 16,875,479               | 6,958,967                | 1,030,917                        | -                                  | 7,989,883                | 8,885,595                | 7,798,353                |
| INTANGIBLE ASSETS      |                          |                                  |                                     | 1                        |                          |                                  |                                    |                          |                          | 1                        |
| 1. Computer Software   | 285,680                  | 87,391                           |                                     | 373,071                  | 214,918                  | 81,555                           | -                                  | 296,473                  | 76,598                   | 70,762                   |
| Total                  | 285,680                  | 87,391                           | -                                   | 373,071                  | 214,918                  | 81,555                           | -                                  | 296,473                  | 76,598                   |                          |
| Previous Year          | 285,680                  | -                                | -                                   | 285,680                  | 160,010                  | 54,908                           | -                                  | 214,918                  | 70,762                   | 125,670                  |

Free Hold Land & Lease Hold Building are in the names of the erstwhile Partnership Firms - M/S. Bapi Construction & M/S. U.K. Construction

#### 8. Short Term Provisions

| Particulars   | As at 31 March 2020(Rs.)    | As at 31 March<br>2019(Rs.) |
|---|-----------------------------|-----------------------------|
| Short Term Provisions   |                             |                             |
| Provision For Income Tax(Net of Advance Income Tax/TDS)   | 28,321                      | 7,044,117                   |
|   | 28,321                      | 7,044,117                   |
| 10.Non Current Investments  |                             |                             |
| Particulars   | As at 31 March<br>2020(Rs.) | As at 31 March<br>2019(Rs.) |
| Investment in Integrated Joint Venture(valued at cost unless stated otherwise)  |                             |                             |
| M/S. Unity-Triveni-BCPL Joint Venture - (Ref- Note 30(g))   | -                           | -                           |
| M/S. BCPL-EMC Joint Venture - (Ref- Note 30(f))   | 3,588,159<br>4,533,813      | 3,692,865<br>4,462,271      |
| M/S. EMC-BCPL Joint Venture - (Ref- Note 30(f))<br>M/S. EMC-BCPL-Subir Joint Venture - (Ref- Note 30(f))  | 4,535,615                   | 4,402,271                   |
|   | 4,515,502                   | 4,002,333                   |
| <b>Unquoted Investments</b> (valued at cost unless stated otherwise)<br>In 5,11,335 (5,11,335)equity shares of Rs. 10/ each in Phoenix Overseas Ltd., a |                             |                             |
| Company having common control.  | 24,333,812                  | 24,333,812                  |
| Investment in 320 gms Gold Coins (Unquoted)   | 742,989                     | 659,273                     |
| Investment in Quoted Gold Bonds (100 gms)   | 276,032                     | 276,032                     |
|   | 37,990,167                  | 38,226,586                  |
| Aggregate Book Value of unquoted investments  | 47,997,703                  | 45,470,192                  |
| Aggregate Market Value of quoted investments  | 392,000                     | 296,638                     |

#### 11. Deferred Tax Liability/(Asset)

| Particulars   | As at 31 March<br>2019(Rs.) | For the Period<br>(Rs.) | As at 31 March<br>2020(Rs.) |
|---|-----------------------------|-------------------------|-----------------------------|
| Tax effect of Items constituting Deferred Tax Liability   |                             |                         |                             |
| On difference between depreciation allowable under Companies Act and that allowable under Income Tax Act. | (582,605)                   | 314,475                 | (268,130)                   |
| Provision for Central Sales Tax   | -                           |                         | -                           |
| All Provisions for Gratuity disallowed under Income Tax Act.  | (944,944)                   | 302,023                 | <u>(642,921)</u>            |
|   | (1,527,549)                 | 616,498                 | <u>(911,051)</u>            |

#### 12. Long Term Loans & Advances

|  | As at 31 March | As at 31 March |
|--|----------------|----------------|
| Particulars  | 2020(Rs.)      | 2019(Rs.)      |
| Security Deposits  | 2,708,319      | 1,887,438      |
| Sales Tax Deposits   | 3,067,574      | 3,067,574      |
| (Deposits against cases under appeal as per note no.30a.)        |                |                |
| Service tax Deposit  | 1,694,382      | 1,694,382      |
| (Deposits against cases under appeal as per note no.30a.)        |                |                |
| Income Tax Refundable (Ref- Note 30(e))                          | 3,407,494      | 3,407,494      |
| Recoverable from EMC Ltd. Against BG invocation(Ref- Note 30(f)) | 5,000,000      | 5,000,000      |
|  | 15,877,769     | 15,056,888     |

| 13. Inventories   |                |             |
|---|----------------|-------------|
|   | As at 31 March |             |
| Particulars   | 2020(Rs.)      | 2019(Rs.)   |
| Work - in - Progress                                    | 174,810,144    | 168,241,385 |
| (As technically valued and certified by the Management) | 174,810,144    | 168,241,385 |

#### 14. Trade Receivables

(Unsecured, considered good)

| Particulars  | As at 31 March<br>2020(Rs.)              | As at 31 March<br>2019(Rs.)              |
|--|--|--|
| Outstanding for a period exceeding 6 months from the date they are due for payment | 1,219,883                                | 4,743,164                                |
| Others (Including retention money Rs. 4,43,96,241 PY. Rs. 6,32,30,098)             | <u>135,501,088</u><br><b>136,720,971</b> | <u>103,231,170</u><br><b>107,974,334</b> |
| 15. Cash & Cash Equivalents  |  |  |

| Particulars                       | As at 31 March<br>2020(Rs.) | As at 31 March<br>2019(Rs.) |
|-----------------------------------|-----------------------------|-----------------------------|
| Balance with Banks                |                             |                             |
| In Current Accounts               | 883,776                     | 891,089                     |
| In Unpaid Dividend Escrow Account | 90,282                      |                             |
| Cash on Hand                      | 659,733                     | 271,297                     |
| (As certified by the Management)  |                             |                             |
|                                   | 1,633,791                   | 1,162,387                   |

#### 16. Short Term Loans & Advances

| Particulars  | As at 31 March<br>2020(Rs.) | As at 31 March<br>2019(Rs.) |
|--|-----------------------------|-----------------------------|
| Unsecured, Considered Good   |                             |                             |
| Advance recoverable in cash or in kind or for value to be received | 8,417,910                   | 23,943,845                  |
| Loans to Body Corporates (Bearing interest @12% p.a.)              | 21,461,509                  | 19,746,827                  |
| Balance in GST Account   | 17,484,695                  | 9,194,206                   |
|  | 47,364,115                  | <u>52,884,878</u>           |

\*\*Security Deposit with clients amounting to Rs. 664110/(664110) has been held by the Railways pending settlement of the death claim of a labourer.

#### 17. Other Current Assets

| Derticulare  | As at 31 March | As at 31 March |
|--|----------------|----------------|
| Particulars  | 2020(Rs.)      | 2019(Rs.)      |
| Security/Earnest Deposits with Clients                                   | 277,881,662    | 157,077,233    |
| Bank Fixed Deposits maturing after 12 months                             | 100,421,793    | 87,367,774     |
|  | 378,303,455    | 244,445,007    |
| - Deposits held by Bank as Margin for Bank Guarantees & Letter of Credit | 48,703,796     | 39,791,678     |
| <ul> <li>Deposits held by Bank as Collateral Security</li> </ul>         | 51,717,997     | 47,576,096     |

#### 18. Revenue from Operations

|  | As at 31 March | As at 31 March |
|--|----------------|----------------|
| Particulars  | 2020(Rs.)      | 2019(Rs.)      |
| Contractual Income   | 1,271,677,364  | 824,488,244    |
| Company's share in profit of integrated joint venture(Ref- Note 30(f) & 30(g)) | -              | -              |

<u>1,271,677,364 824,488,244</u>

#### 19. Other Income

| Particulars                                 | As at 31 March<br>2020(Rs.) | As at 31 March<br>2019(Rs.) |
|---|-----------------------------|-----------------------------|
| Rental Income                               | 2,618,700                   | 2,514,975                   |
| Interest                                    | 8,777,972                   | 6,291,521                   |
| Profit on Sale of Mutual Fund Investment    | -                           | 13,694                      |
| Insurance Claim                             | 3,343,334                   | -                           |
| Miscellaneous Receipts                      | 76,520                      | 58,952                      |
|   | 14,816,526                  | <u>8,879,143</u>            |
| 20. Increase/(Decrease) in Work in Progress |                             |                             |
| Particulars                                 | As at 31 March<br>2020(Rs.) | As at 31 March<br>2019(Rs.) |
| Closing Stock                               | 171.010.111                 | 400.044.005                 |
| Work -in-Progress<br>Less : Opening Stock   | 174,810,144                 | 168,241,385                 |
| <u> </u>                                    |                             |                             |
| Work-in-Progress                            | 168,241,385                 |                             |
|   | 6,568,759                   | (15,052,666)                |

#### 21. Construction and Operating Expenses

| Particulars            | As at 31 March<br>2020(Rs.) | As at 31 March<br>2019(Rs.) |
|------------------------|-----------------------------|-----------------------------|
| Material Consumed      | 785,352,258                 | 485,148,254                 |
| Freight                | 36,560,201                  | 23,232,090                  |
| Government Cess        | 1,273,859                   | 1,091,677                   |
| Work Contract Expenses | 243,402,813                 | 124,982,704                 |
| Fuel Charges           | 8,577,640                   | 3,872,936                   |
| Insurance              | 1,232,757                   | 1,085,447                   |
|                        | <u>1,076,399,528</u>        | 639,413,109                 |

#### 22. Employees Expenses

|  | As at 31 March | As at 31 March |
|--|----------------|----------------|
| Particulars  | 2020(Rs.)      | 2019(Rs.)      |
| Salary, Wages & Bonus                                      | 32,608,742     | 23,565,068     |
| Managerial Remuneration                                    | 8,130,000      | 6,544,000      |
| Performance Awards/Incentives                              | -              | 625,750        |
| Workmen & Staff Welfare Expenses                           | 750,517        | 664,363        |
| Provision/Contribution for Group Gratuity Scheme under LIC | 1,937,168      | 1,305,000      |
| Contribution to P.F & Other Funds                          | 1,883,408      | 1,661,364      |
|  | 45,309,835     | 34,365,545     |

#### 23. Administrative & Other Expenses

| Particulars  | As at 31 March<br>2020(Rs.) | As at 31 March<br>2019(Rs.) |
|--|-----------------------------|-----------------------------|
| Advertisement                                      | 19,010                      | 36,397                      |
| Xerox Charges                                      | 48,556                      | 28,955                      |
| Business promotion Expenses                        | 1,208,051                   | 1,028,380                   |
| Repairs & Maintenance others                       | 863,214                     | 463,423                     |
| Consultancy Charges                                | 7,951,670                   | 1,879,430                   |
| Electricity Charges (Net)                          | 1,052,006                   | 982,285                     |
| Filing Fees  | 12,000                      | 57,850                      |
| Lease Rent   | 41,529                      | 26,014                      |
| Legal Charges                                      | 434,951                     | 1,031,772                   |
| License Fees                                       | 30,700                      | 96,143                      |
| Office Expenses                                    | 2,917,049                   | 2,149,438                   |
| Vehicle Expenses                                   | 639,907                     | 754,133                     |
| Postage, Telephone & Telex                         | 604,185                     | 448,207                     |
| Travelling & Conveyance                            | 3,586,262                   | 4,352,675                   |
| Printing & Stationery                              | 450,522                     | 346,625                     |
| Miscellaneous Claims/Liquidated Demages by Clients | -                           | 1,953,369                   |
| Auditors Remuneration                              | 125,000                     | 125,000                     |
| Directors' Sitting Fees                            | 434,000                     | 347,000                     |
| Rates & Taxes                                      | 45,075                      | 2,500                       |
| Rent   | 2,922,954                   | 2,229,504                   |
| Tender Fees  | 191,800                     | 110,000                     |
| Vat, Entry Tax & Sales Tax                         | 1,650                       | -                           |
| Miscellaneous Expenses                             | 874,685                     | 955,057                     |
|  | 24,454,777                  | 19,404,159                  |
| 24. Finance Expenses                               |                             |                             |

| Particulars                              | As at 31 March<br>2020(Rs.) | As at 31 March<br>2019(Rs.) |
|--|-----------------------------|-----------------------------|
| Interest on Working Capital Bank Finance | 6,462,939                   | 7,868,252                   |
| Interest on Vehicle Finance              | 216,712                     | 63,594                      |
| Interest on Unsecured Loans              | -                           | 794,161                     |
| Bank Charges & Commission                | 5,992,396                   | 5,161,973                   |
|  | 12,672,047                  | 13,887,980                  |

25. Segment wise details as per AS 17

Since the Company deals only in one segment, reporting on this front is not required.

#### 26. Related Party disclosures

(In terms of AS 18)

# **A.** Enterprise in which Management or Directors have Significant Influence ASSOCIATES ENTITIES

SL. NO. NAME OF ASSOCIATES ENTITIES 1 PHOENIX OVERSEAS LTD. 2 RESILIENT EXPORTS PVT. LTD. (FORMERLY AVISAN VINIMAY PVT. LTD.) 3 A.N. DEALERS LLP 4 J.K.G. COMMERCIAL LLP 5 K.S.VINIMAY LLP 6 U.N.S. COMMERCIAL LLP 7 KBC AGROPRODUCTS PVT. LTD 8 KBC SOLVEX PVT. LTD 9 TRICON LOGISTICS ENGINEERING CONSULTANCY PVT. LTD 10 D.S. Engineering

#### **B. JOINT VENTURES**

| SL. NO. | NAME OF JOINT VENTURE ENTITY     |
|---------|----------------------------------|
| 1       | BCPL - EMC - Joint Venture       |
| 2       | EMC - BCPL - Joint Venture       |
| 3       | EMC - BCPL - SUBIR Joint Venture |

#### C. Key Management Personnel

| SL. NO. | Name & Designation   |
|---------|--|
| 1       | Jayanta Kumar Ghosh, Managing Director, Promoter                                 |
| 2       | Uday Narayan Singh, Executive Director & Chief Financial Officer (CFO), Promoter |
| 3       | Debasis Sircar, Chief operating officer  |
| 4       | Devshree Sinha, Company Secretary & Compliance Officer                           |

#### **D.** Non Executive/Independent Directors

| SL. NO. | Name & Designation                              |
|---------|---|
| 1       | Aparesh Nandi, Non Executive Director, Promoter |
| 2       | Sanghamitra Mukherkee, Independent Director     |
| 3       | Vijay Mehtta, Independent Director              |
| 4       | Swapan Kumar Chakraborty, Independent Director  |

#### E. Relatives Of Key Management Personnel & Promoter Directors

| SL. NO. | Name Of Relative | Relationship                       |
|---------|------------------|------------------------------------|
| 1       | Kum Kum Nandi    | Wife of Mr. Aparesh Nandi          |
| 2       | Aparajita Ghosh  | Wife of Mr. Jayanta Kumar Ghosh    |
| 3       | Mina Singh       | Wife of Mr. Uday Narayan Singh     |
| 4       | Madhumita Sircar | Wife of Mr. Debasis Sircar         |
| 5       | Bikramjit Sinha  | Husband of Ms. Devshree Sinha      |
| 6       | Saakshi Singh    | Daughter of Mr. Uday Narayan Singh |

| BCPL RAILWAY INFRASTRUCTURE LIMITED |
|-------------------------------------|
| NOTES TO FINANCIAL STATEMENTS       |

| Name of Related Party      | Nature of Transaction             | (Rs.)      | 2018-19 Amount<br>(Rs.) |
|----------------------------|-----------------------------------|------------|-------------------------|
| 1) Sri Aparesh Nandi       | a) Directors' Sitting Fees        | 85,000     | 91,000                  |
|                            | a) Managerial Remuneration        | 3,000,000  | 2,400,000               |
| 2) Sri Jayanta Kumar Ghosh | b) Perquisites                    | 850,000    | 680,000                 |
|                            | c) Commission                     | 600,000    | 500,000                 |
|                            | d) Contribution to Provident Fund | 71,712     | 71,712                  |
|                            | a) Managerial Remuneration        | 2,400,000  | 1,920,000               |
| 3) Sri Uday Narayan Singh  | b) Perquisites                    | 680,000    | 544,000                 |
|                            | c) Commission                     | 600,000    | 500,000                 |
|                            | d) Contribution to Provident Fund | 71,712     | 71,712                  |
|                            | a) Remuneration                   | 1,296,012  | 1,085,010               |
| 4) Sri Debasis Sircar      | b) Performance Incentive          | -          | 350,000                 |
|                            | c) Contribution to Provident Fund | 21,600     | 25,800                  |
| 5) Ms. Devshree Sinha      | a) Remuneration                   | 817,102    | 713,902                 |
|                            | b) Contribution to Provident Fund | 21,484     | 22,764                  |
| 6) JKG Commercial LLP      | a) Interest Paid                  | -          | 312,043                 |
| 7) UNS Commercial LLP      | a) Interest Paid                  | -          | 311,918                 |
|                            | a) Contractual Income Received    | -          | 15,288,228              |
| 8) EMC - BCPL - JV         | b) Dues against Bills             | -          | 12,936,086              |
|                            | a) Receivable against Bank        |            |                         |
| 9) EMC-BCPL-SUBIR - JV     | Guarantee Encashment              | 5,000,000  | 5,000,000               |
|                            | b) Dues against Bills             | 265,136    | 265,136                 |
|                            | a) Contractual Income Received    | -          | -                       |
| 10) BCPL - EMC - JV        | b) Bank Guarantee Issued          | 13,700,000 | 13,700,000              |
| *                          | b) Dues against Bills             | (623,941)  | (623,941)               |
| 11) Saakshi Singh          | a) Consultancy Charges Paid       | 358,000    | 254,000                 |
| 12) Vijay Mehta            | a) Directors' Sitting Fees        | 134,000    | 88,000                  |
| 13) Sanghamitra Mukherjee  | a) Directors' Sitting Fees        | 78,000     | 67,000                  |
| 14) Swapan Kr. Chakraborty | a) Directors' Sitting Fees        | 137,000    | 101,000                 |

Total Managerial Remuneration paid Rs. 82,73,424 (Including Provident fund contribution of Rs.143,424) against maxium allowability of Rs. 1,53,77,625

(Being 11% of the Net Profits of the Company as calculated under Section 198 of the Companies Act, 2013)

#### 27. Earning Per Share (EPS)

| Particulars                                       | Year Ended 31<br>March 2019(Rs.) | Year Ended 31<br>March 2018(Rs.) |
|---|----------------------------------|----------------------------------|
| Net Profit after tax                              | 97,279,136                       | 70,437,467                       |
| No of shares                                      | 16,723,638                       | 16,723,638                       |
| Earning per share - Basic and diluted (in Rupees) | 5.82                             | 4.21                             |
| Face value per share (in Rupees)                  | 10/                              | 10/                              |

#### BCPL RAILWAY INFRASTRUCTURE LIMITED

#### NOTES TO FINANCIAL STATEMENTS

28. Earning & Expenditure in Foreign Currency - Nil

| Auditor's Remuneration | FY 2019-120 | FY 2018-19 |
|------------------------|-------------|------------|
| Audit Fees             | 113,500     | 113,500    |
| Tax Audit Fees         | 11,500      | 11,500     |

## 29. Disclosures in respect of joint ventures pursuant to Accounting Standard (AS) 27 "Financial Reporting of Interests in Joint Ventures"

| - Name of the Joint Venture         | - Description of<br>interest/(Description of Job)   | - Proportion of<br>ownership | - Country of<br>residence |
|-------------------------------------|---|------------------------------|---------------------------|
| Unity-Triveni-BCPL Joint Venture ** | Railway Overhead Electrificfation<br>work under Chakradharpur Division<br>of South Eastern Railway  | 15%                          | India                     |
| BCPL-EMC Joint Venture              | Railway Overhead Electrificfation<br>work awarded by Cetral<br>Organisation for Railway<br>Electrification in the Waltier Division<br>of East Coast Railway     | 51%                          | India                     |
| EMC-BCPL Joint Venture              | Railway Overhead Electrificfation<br>work awarded by Cetral<br>Organisation for Railway<br>Electrification in the Kathiar Division<br>of North Frontier Railway | 49%                          | India                     |
| EMC-BCPL -Subir - Joint Venture     | work awarded by Cetral<br>Organisation for Railway<br>Electrification in the Dhanbad<br>Division of East Central<br>Railway                                     | 29%                          | India                     |

Country of incorporation is not applicable for the above joint ventures as they are unincorporated joint venture.

\*\* BCPL has withdrawn from the Joint Venture

Financial interest in jointly controlled entity

|                       | As at 31.08.2020(Rs.)                   |                           |                              | As at 31.08.2019(Rs.)                 |   |                           |                              |                                       |
|-----------------------|---|---------------------------|------------------------------|---------------------------------------|---|---------------------------|------------------------------|---------------------------------------|
| Company's<br>share in | Unity-Triveni-<br>BCPL Joint<br>Venture | BCPL-EMC<br>Joint Venture | EMC - BCPL-<br>Joint Venture | EMC - BCPL-<br>Subir Joint<br>Venture | Unity-Triveni-<br>BCPL Joint<br>Venture | BCPL-EMC<br>Joint Venture | EMC - BCPL-<br>Joint Venture | EMC - BCPL-<br>Subir Joint<br>Venture |
| Assets                |   |                           | -                            | •                                     |   | 31,168,061                | 14,370,570                   | 29,144,257                            |
| Liabilities           | ]                                       |                           |                              |                                       |   | 27,579,902                | 9,836,756                    | 24,628,896                            |
| Income                |   |                           |                              |                                       |   | 23,047                    | 6,665,564                    | 3,159,782                             |
| Expenses              |   |                           |                              |                                       |   | 104,636                   | 6,568,885                    | 3,446,753                             |
| Тах                   | ACCOUNTS<br>NOT<br>PROVIDED             | ACCO                      | OUNTS NOT PRO                | VIDED                                 | ACCOUNTS<br>NOT PROVIDED                | _                         | 25,137                       | _                                     |
|                       |   |                           |                              |                                       |   |                           |                              |                                       |
| Net Profit            |   |                           |                              |                                       |   | (81,589)                  | 71,542                       | (286,971)                             |

Notes

1. Audited/Unaudited Accounts have not been provided for any of the Joint Ventures for the year ended 31/03/2020

#### 30. Contingent Liabilities a) Under Commercial Tax Laws

| Forum where disputes are pending                                  | Period to which disputes relate | Demand As at<br>31 March<br>2020(Rs.) | Demand As at<br>31 March<br>2019(Rs.) |
|---|---------------------------------|---------------------------------------|---------------------------------------|
| 1) W.B. Appellate & Revisional Board, Kolkata                     | FY 2006-07                      | 1,940,811                             | 1,940,811                             |
| 2) W.B. Appellate & Revisional Board, Kolkata                     | FY 2005-06                      | 9,224,466                             | 9,224,466                             |
| 3) Commissioner of Sales Tax, Bhubaneswar, Orissa                 | 01.04.2005 to<br>30.11.2008     | 4,747,350                             | 4,747,350                             |
| 4) Customs, Excise & Service Tax Appelate Tribunal, Kolkata       | FY 2008-09                      | 4,036,522                             | 4,036,522                             |
| 5) Customs, Excise & Service Tax Appelate Tribunal, Kolkata<br>** | FY 2006-07 to FY<br>2011-12     | 645,824                               | 645,824                               |
| 6) Customs, Excise & Service Tax Appelate Tribunal, Kolkata<br>** | FY 2012-13 to FY<br>2016-17     | 16,283,256                            | 16,283,256                            |
| 7) Asst. Comm of Commercial Taxes, Uttar Pradesh                  | FY 2014-15                      | 1,189,478                             | 1,189,478                             |
| 7) Asst. Comm of Sales Tax, Cuttack, Odisha                       | FY 2008-09 to<br>2011-12        | 3,364,980                             | 3,364,980                             |

\*\* Excluding Interest and Penalty not yet determined

#### b) Disputes with Clients

i) An amount of Rs. 44,66,582(44,66,582), due from South Eastern Railway is under dispute and the matter had been referred for Arbitration. The Arbitration award has been published on 08.04.2011, directing South Eastern Railway to release the amount of Rs. 44,66,582 after deduction of Rs. 448387 on account of excess payment received by the Company. The South Eastern Railway authorities challenged the arbitration award before the High Court, Calcutta on 12.7.11 for setting aside the aforesaid order and order of injunction restraining the respondent from giving effect to the said order.

#### BCPL RAILWAY INFRASTRUCTURE LIMITED

#### NOTES TO FINANCIAL STATEMENTS

#### c) Claims under Labour Laws

Claims amounting to Rs. 81,58,054, plus interest, (P.Y. Rs. 73,76,852) have been raised against the Company on account of accidents involving labourers duly covered under Workmen compensation insurance policies. The matters have been referred to labour courts and the final outcome is pending. In the opinion of the management, the possibility of any adverse impact on the Company's financials on account of these claims is not likely to materialise, as they are adequately covered by insurance.

|   | FY 2019-20  | FY 2018-19  |
|---|-------------|-------------|
| d) Counter Indemnities given to Banks in respect of contracts in India. | 333,300,000 | 252,846,188 |

#### e) Under Income Tax Law

The Company had taken over the businesses of M/S. Bapi Construction and M/S. U.K. Construction on a Going Concern Basis with effect from 01.04.2008. Consequently all the Contracts in the names of M/S. Bapi Construction and M/S. U.K. Construction as at 31.03.2008 were adopted by the Company and the Company accounted for all the incomes and expenses of such contracts. The Company also has been taking the credits for the Income Tax Deducted against these contracts in its Return of Income. The Income Tax Authorities have disallowed the Company's claim for the TDS Certificates in the names of M/S. Bapi Construction and M/S. U.K. Construction. As a result the Income tax Authorities have recovered an amount of Rs. 16,14,870 towards paymernt of demand raised on account of TDS disallowance. The amount has been shown under Income Tax refundable. The Company has taken up the matter with the higher authorities at the Income Tax Office and in the opinion of the Mnagement the matter would be resolved in favour of the Company. Credits for TDS in the names of Bapi Construction & U.K. Construction have already been allowed vide Rectification Orders for Asst. Year 2009-10 to 2014-15. A sum of Rs. 42,65,938 is being demand by the Income Tax department because of non credit of remaining TDS.

#### f) Exposure in Projects under Joint Venture Partner - M/S. EMC Limited

The Company had been awarded three projects under Joint Venture with EMC Limited, details of which are as per Note No. 29 supra. Out of the three projects, the Railways have terminated one project because of non performance on the part of EMC Limited and have invoked Bank Guarantees provided. One of the Bank Guarantees amounting to Rs. 50,00,000 was issued on behalf of BCPL and the Bank has recovered the amount from the account of BCPL. The other two projects are in the final stages of completion, pending which BCPL is exposed to the risk of non recovery of its dues, investments and Bank Guarantees. M/S. EMC Limited has come out of CIRP vide Order of the Hon. NCLT, Kolkata, dated .21/10/2019 The accounts of the Joint Venture Contracts for the year ended 31st March 2020, have not been prepared.

| The deatails of BCPL's exposure in the Projects is as follows |             |             |
|---|-------------|-------------|
| Particulars   | FY 2019-20  | FY 2018-19  |
| Security Deposit with Railways                                | 11,179,140  | 11,179,140  |
| BG Encashment (To be reimbursed by EMC Ltd.)                  | 5,000,000   | 5,000,000   |
| Retention Money with Railays                                  | 3,377,787   | 3,377,787   |
| Capital Investment in Joint Ventures                          | 12,637,334  | 12,957,469  |
| Due against Bills   | (1,979,646) | (1,979,646) |
| Bank Guarantee issued by Bank                                 | 13,700,000  | 13,700,000  |
| Work in Progress  | 12,544,609  | 12,447,219  |
| Total   | 56,459,225  | 56,681,969  |

31. In the opinion of the management, since no reasonable estimates of probable outflow, on account of present obligations, of the Company can be made, no provision has been made under the stipulations of AS-29 issued by the ICAI.

#### 32. Disclosures pursuant to accounting Standard (AS) 7 (Revised):

|   | FY 2019-20    | FY 2018-19  |
|---|---------------|-------------|
| 1)Contract revenue recognised for the year  | 1,271,677,364 | 824,488,244 |
| 2)Aggregate amount of contract costs incurred during the year                       | 1,076,399,528 | 639,413,109 |
| <ol><li>Recognised profits for the year for works in progress</li></ol>             | 17,323,528    | 15,892,090  |
| <ol><li>Amount of customer advances outstanding for contracts in progress</li></ol> | 11,086,014    | 26,078,766  |
| 5) Retention amounts due from customers   | 64,440,487    | 63,230,098  |

#### 33. Details of Exceptional Items

| Particulars   | FY 2019-20  | FY 2018-19   |
|---|-------------|--------------|
|   |             |              |
| Investment in Unity-Triveni-BCPL Joint Venture Written Off *          |             | 1,590,707    |
| Excess Provision for Gratuity Written Back                            | (3,245,000) |              |
| Profit from Joint Ventures - Earlier years                            | 320,135     |              |
| VAT/Entry Tax/Expenses for earlier years                              |             | 1,060,709    |
| Advance from Customers Written Back **                                |             | (15,000,000) |
| Sundry Liabilities Written Back                                       |             | (33,973)     |
| Sundry Advances Written Off ***                                       |             | 1,006,442    |
| Old Dues/Security Deposits Considered Non Recoverable Written Off *** | 4,073,311   | 20,770,175   |
|   | 1,148,446   | 9,394,060    |

\* BCPL was a partner in the Joint Venture. Because of lack of transparency on the part of the lead partner, BCPL has decided to withdraw from the Venture and write off the capital invested in the firm.

\*\* The write back represents mobilisation advance received against which BCPL was unable to start work due to inability of the clients to provide the infrastructure in their scope. The management of BCPL is of the opinion that the transaction has surpassed the period of limitation and future claim, if any from the clients would not be enforceable in law.

\*\*\* Dues receivable by BCPL against projects/advances which are old and in the opinion of the management may not be recoverable.

34. a) The Company has accounted for liability on account of Indirect Taxes to the extent the management considers applicable to the Company.

b) Previous year figures have been regrouped/reclassified wherever necessary to correspond with the current year's classification/disclosure.

c) The Company has provided for Gratuity of Employees based on Actuarial valuation done by Life Insurance Corporation of India. The details of the Provision are as follows:

| Present Value of Past Service Benefits | 1,558,959 |
|--|-----------|
| Current Service Cost                   | 354,761   |
|  | 1,913,720 |
| Less Contribution made to LIC          | 900,000   |
| Liability Recognised                   | 1,013,720 |

#### d) Estimation of uncertainties arising as an outcome of the Covid – 19, Pandemic.

In assessing the recoverability of trade receivables and unbilled revenue, the Company has considered internal and external information up to the date of approval of these financial statements, including macro economic forecasts. As the Company's revenue is based on Railway Orders, the Company does not foresee any constraints in recoverability of these assets.